

Compliance Workpapers Woodhill Super Fund Financial Year - 2023



Fund Details

Fund Name	Woodhill Super Fund
Contact no	
Financial Year	2023
Established Date	01/01/2001
ABN	26 975 797 708
TFN	862405748
Trustee Type	Individual
Trustees	Ian Woodhill Susan Woodwill
ACN	



Statement of Financial Position

Assets	Qty	2023	2022	Change (\$)	Change (%)	
Investments	0.00	937,666.47	68,039.24	869,627.23	1,278.13	<u>WP-1</u> <u>WP-2</u>
Cash and Cash Equivalents	0.00	856,153.42	0.00	856,153.42	100.00	
CBA Term Deposit maturing 7 September 2023 @ 3.75% p.a.	253,490.41	253,490.41	0.00	253,490.41	100.00	<u>WP-1</u>
Macquarie Term Deposit	202,663.01	202,663.01	0.00	202,663.01	100.00	<u>WP-1</u>
NAB Term Deposit maturing 17 August 2023 @ 4.30% p.a.	400,000.00	400,000.00	0.00	400,000.00	100.00	<u>WP-1</u>
Other Assets	0.00	81,513.05	68,039.24	13,473.81	19.80	<u>WP-1</u>
Bitcoin	1.47	67,603.60	56,107.08	11,496.52	20.49	<u>WP-1</u>
Ethereum	4.76	13,909.45	11,932.16	1,977.29	16.57	<u>WP-1</u>
Other Assets	0.00	99,831.95	974,399.24	-874,567.29	89.75	
Cash At Bank	0.00	99,573.52	972,318.78	-872,745.26	89.76	
Macquarie CMA	0.00	98,838.26	881,377.56	-782,539.30	88.79	<u>WP-1</u>
Pending Withdrawal Account	0.00	0.00	832.17	-832.17	100.00	
Praemium Cash Account	0.00	0.00	7.42	-7.42	100.00	
Vanguard Cash Account	0.00	735.24	90,101.63	-89,366.39	99.18	<u>WP-1</u>
Westpac eSaver	0.00	0.02	0.00	0.02	100.00	<u>WP-1</u>
Current Tax Assets	0.00	258.43	2,080.46	-1,822.03	87.58	<u>WP-1</u> <u>WP-2</u>
Excessive Foreign Tax Credit Writeoff	0.00	0.00	-1,099.92	1,099.92	100.00	
Foreign Tax Credits	0.00	-6.57	1,099.92	-1,106.49	100.60	
Managed Investments	0.00	0.00	18.05	-18.05	100.00	



Assets	Qty
Vanguard Active Global Growth Fund	0.0
Vanguard High Growth Index Fund	0.0
Shares in Listed Companies - Foreign	0.0
ЗМ Со	0.0
ABB Ltd.	0.0
Activision Blizzard Inc	0.0
Amada Holdings Co.Ltd	0.0
American Tower Corp	0.0
Amgen Inc	0.0
Apple Inc	0.0
Applied Materials Inc	0.0
Assicurazioni Generali SPA	0.0
Astellas Pharma Inc	0.0
Bristol-Myers Squibb Co	0.0
CDW Corp (New)	0.0
Cisco Systems Inc	0.0
Citizens Financial Group Inc	0.0
Cognizant Technology Solutions Corp	0.0
Daito Trust Construction Co Ltd	0.0
eBay Inc	0.0
EDP-Energias de Portugal SA	0.0



ty	2023	2022	Change (\$)	Change (%)	
00	0.00	5.97	-5.97	100.00	
00	0.00	12.08	-12.08	100.00	
00	-6.57	1,081.87	-1,088.44	100.61	
00	0.00	21.05	-21.05	100.00	
00	0.00	34.85	-34.85	100.00	
00	0.00	2.57	-2.57	100.00	
00	-2.49	7.15	-9.64	134.83	
00	0.00	28.73	-28.73	100.00	
00	0.00	3.93	-3.93	100.00	
00	0.00	10.26	-10.26	100.00	
00	0.00	4.96	-4.96	100.00	
00	0.00	54.97	-54.97	100.00	
00	0.00	8.09	-8.09	100.00	
00	0.00	24.96	-24.96	100.00	
00	0.00	4.06	-4.06	100.00	
00	0.00	13.26	-13.26	100.00	
00	0.00	39.28	-39.28	100.00	
00	0.00	8.53	-8.53	100.00	
00	-2.00	5.04	-7.04	139.68	
00	0.00	8.86	-8.86	100.00	
00	0.00	36.12	-36.12	100.00	

Assets	Qty	2023	2022	Change (\$)	Change (%)
Endesa SA	0.00	0.00	60.81	-60.81	100.00
ENGIE SA	0.00	0.00	45.02	-45.02	100.00
Hitachi Ltd	0.00	0.00	12.68	-12.68	100.00
HOYA CORP	0.00	0.00	1.11	-1.11	100.00
Illinois Tool Works Inc	0.00	0.00	17.38	-17.38	100.00
Intel Corp	0.00	0.00	10.61	-10.61	100.00
JM Smucker Co	0.00	0.00	29.08	-29.08	100.00
Johnson & Johnson	0.00	0.00	20.72	-20.72	100.00
JPMorgan Chase & Co	0.00	0.00	20.12	-20.12	100.00
KDDI CORP	0.00	0.00	24.30	-24.30	100.00
Kimberly-Clark Corp	0.00	0.00	9.40	-9.40	100.00
Kirin Holdings Co., Ltd.	0.00	0.00	2.69	-2.69	100.00
Koninklijke Ahold Delhaize N.V.	0.00	0.00	32.67	-32.67	100.00
L3Harris Technologies Inc	0.00	0.00	4.65	-4.65	100.00
Merck & Co Inc	0.00	0.00	26.29	-26.29	100.00
Michelin (CGDE)-B - Registered Shares	0.00	0.00	28.72	-28.72	100.00
Microsoft Corp	0.00	0.00	28.03	-28.03	100.00
Moncler SPA	0.00	0.00	4.97	-4.97	100.00
NetApp Inc	0.00	0.00	22.85	-22.85	100.00
Newmont Mining Corp	0.00	0.00	10.66	-10.66	100.00
Nintendo Co Ltd	0.00	0.00	19.73	-19.73	100.00



Assets	Qty	2023	2022	Change (\$)	Change (%)
Novo Nordisk - Ordinary Shares - Class B	0.00	0.00	34.43	-34.43	100.00
Paychex Inc	0.00	0.00	31.15	-31.15	100.00
Public Storage	0.00	0.00	15.83	-15.83	100.00
Recordati SpA	0.00	0.00	16.53	-16.53	100.00
Robert Half International Inc	0.00	0.00	15.55	-15.55	100.00
Roche Holding AG	0.00	0.00	28.98	-28.98	100.00
Sanofi SA	0.00	0.00	42.22	-42.22	100.00
Schneider Electric SE	0.00	0.00	19.61	-19.61	100.00
SONY CORP	0.00	0.00	2.66	-2.66	100.00
Sumitomo Heavy Industries Ltd.	0.00	-2.08	0.00	-2.08	100.00
Sundrug Co Ltd	0.00	0.00	4.96	-4.96	100.00
Taisei Corporation	0.00	0.00	3.75	-3.75	100.00
Telenor ASA	0.00	0.00	95.37	-95.37	100.00
Vinci SA	0.00	0.00	12.39	-12.39	100.00
Visa Inc - Ordinary Shares - Class A	0.00	0.00	7.58	-7.58	100.00
Zoetis Inc	0.00	0.00	1.70	-1.70	100.00
Franking Credits	0.00	265.00	2,080.46	-1,815.46	87.26
Managed Investments	0.00	0.00	93.35	-93.35	100.00
Vanguard High Growth Index Fund	0.00	0.00	93.35	-93.35	100.00
Shares in Listed Companies	0.00	265.00	1,983.27	-1,718.27	86.64
ANZ Group Holdings Limited	0.00	147.19	101.21	45.98	45.43



	Assets	Qt
	Aristocrat Leisure Limited	0.0
	BHP Group Limited	0.0
	Brambles Limited	0.0
	Coles Group Limited.	0.0
	Commonwealth Bank Of Australia.	0.0
	Computershare Limited.	0.0
	CSL Limited	0.0
	Endeavour Group Limited	0.0
	Magellan Financial Group Limited	0.0
	National Australia Bank Limited	0.0
	Northern Star Resources Ltd	0.0
	Sonic Healthcare Limited	0.0
	Treasury Wine Estates Limited	0.0
	Wesfarmers Limited	0.0
	Westpac Banking Corporation	0.0
	Wisetech Global Limited	0.0
	Woodside Petroleum Ltd	0.0
	Woolworths Group Limited	0.0
	Stapled Securities	0.0
	Transurban Group - Fully Paid Ordinary/Units Stapled Securities	0.0
	Total Assets	0.0
1.		



ty	2023	2022	Change (\$)	Change (%)	
00	44.91	100.73	-55.82	55.42	
00	0.00	359.97	-359.97	100.00	
00	0.00	25.17	-25.17	100.00	
00	0.00	124.15	-124.15	100.00	
00	0.00	150.11	-150.11	100.00	
00	0.00	44.21	-44.21	100.00	
00	0.00	5.52	-5.52	100.00	
00	0.00	42.24	-42.24	100.00	
00	0.00	40.34	-40.34	100.00	
00	72.90	62.88	10.02	15.94	
00	0.00	46.97	-46.97	100.00	
00	0.00	68.44	-68.44	100.00	
00	0.00	66.40	-66.40	100.00	
00	0.00	174.47	-174.47	100.00	
00	0.00	337.16	-337.16	100.00	
00	0.00	5.61	-5.61	100.00	
00	0.00	127.56	-127.56	100.00	
00	0.00	100.13	-100.13	100.00	
00	0.00	3.84	-3.84	100.00	
00	0.00	3.84	-3.84	100.00	
00	1,037,498.42	1,042,438.48	-4,940.06	0.47	

Liabilities	Qty
Total Liabilities	0.0
Member Entitlements	Qty
Member Entitlement Accounts	0.0
Mr Ian Woodhill	0.0
Account Based Pension (12.43% Tax Free)	0.0
Ms Susan Woodwill	0.0
Account Based Pension (91.64% Tax Free)	0.0
Total Member Entitlements	0.0



ty	2023	2022	Change (\$)	Change (%)	
.00	0.00	0.00	0.00	0.00	
ty	2023	2022	Change (\$)	Change (%)	
.00	1,037,498.42	1,042,438.48	-4,940.06	0.47	<u>WP-1</u>
					<u>WP-2</u>
.00	727,070.54	731,663.04	-4,592.50	0.63	
.00	727,070.54	731,663.04	-4,592.50	0.63	
.00	310,427.88	310,775.44	-347.56	0.11	
.00	310,427.88	310,775.44	-347.56	0.11	
.00	1,037,498.42	1,042,438.48	-4,940.06	0.47	

Operating Statement

Income	2023	2022	Change (\$)	Change (%)	
Investment Gains	8,473.81	109,545.32	-101,071.51	92.26	
Increase in Market Value	8,473.81	98,641.60	-90,167.79	91.41	<u>WP-1</u>
Managed Investments	0.00	3.18	-3.18	100.00	
Vanguard Active Global Growth Fund	0.00	-12.17	12.17	100.00	
Vanguard International Shares Index Fund (Hedged)	0.00	15.35	-15.35	100.00	
Other Assets	8,473.81	15,998.88	-7,525.07	47.03	
Bitcoin	6,496.52	9,757.88	-3,261.36	33.42	
Ethereum	1,977.29	6,241.00	-4,263.71	68.32	
Other Fixed Interest Securities	0.00	4,619.64	-4,619.64	100.00	
Australian Government Treasury Bonds - Treasury Bond 2.75% 21-11-28 Semi	0.00	500.00	-500.00	100.00	
Australian Government Treasury Bonds - Treasury Bond 3.25% 21-04-25 Semi	0.00	500.00	-500.00	100.00	
Australian Government Treasury Bonds - Treasury Bond 3.25% 21-04-29 Semi	0.00	500.00	-500.00	100.00	
Australian Government Treasury Bonds - Treasury Bond 3.75% 21-04-37 Semi	0.00	500.00	-500.00	100.00	
Australian Government Treasury Bonds - Treasury Bond 4.50% 21-04-33 Semi	0.00	500.00	-500.00	100.00	
Australian Government Treasury Bonds - Treasury Bond 5.75% 15-07-22 Semi	0.00	500.00	-500.00	100.00	
Australian Government Treasury Indexed Bonds - Treas Indexed Bond Cpi+1.25% 21-02-22 Qly	0.00	528.49	-528.49	100.00	
Australian Government Treasury Indexed Bonds - Treas Indexed Bond Cpi+2.50% 20-09-30 Qly	0.00	517.12	-517.12	100.00	
Australian Government Treasury Indexed Bonds - Treas Indexed Bond Cpi+3.00% 20-09-25 Qly	0.00	574.03	-574.03	100.00	
Shares in Listed Companies	0.00	27,362.25	-27,362.25	100.00	
ANZ Group Holdings Limited	0.00	741.40	-741.40	100.00	



Income	2023	2022	Change (\$)	Change (%)	
Aristocrat Leisure Limited	0.00	5,026.06	-5,026.06	100.00	
BHP Group Limited	0.00	1,341.17	-1,341.17	100.00	
Bluescope Steel Limited	0.00	500.00	-500.00	100.00	
Brambles Limited	0.00	500.00	-500.00	100.00	
Coles Group Limited.	0.00	500.00	-500.00	100.00	
Commonwealth Bank Of Australia.	0.00	1,371.69	-1,371.69	100.00	
Computershare Limited.	0.00	500.00	-500.00	100.00	
CSL Limited	0.00	500.00	-500.00	100.00	
Endeavour Group Limited	0.00	500.00	-500.00	100.00	
Flight Centre Travel Group Limited	0.00	2,828.05	-2,828.05	100.00	
Magellan Financial Group Limited	0.00	500.00	-500.00	100.00	
National Australia Bank Limited	0.00	654.41	-654.41	100.00	
Northern Star Resources Ltd	0.00	2,378.01	-2,378.01	100.00	
Qantas Airways Limited	0.00	2,693.33	-2,693.33	100.00	
Sonic Healthcare Limited	0.00	500.00	-500.00	100.00	
Treasury Wine Estates Limited	0.00	500.00	-500.00	100.00	
Wesfarmers Limited	0.00	1,439.09	-1,439.09	100.00	
Westpac Banking Corporation	0.00	2,697.08	-2,697.08	100.00	
Wisetech Global Limited	0.00	500.00	-500.00	100.00	
Woodside Petroleum Ltd	0.00	691.96	-691.96	100.00	
Woolworths Group Limited	0.00	500.00	-500.00	100.00	



ome	2023	2022	Change (\$)	Change (%)
hares in Listed Companies - Foreign	0.00	47,906.60	-47,906.60	100.00
3M Co	0.00	500.00	-500.00	100.00
Allianz SE - Registered Shares	0.00	846.09	-846.09	100.00
Amada Holdings Co.Ltd	0.00	1,037.34	-1,037.34	100.00
American Tower Corp	0.00	500.00	-500.00	100.00
Amgen Inc	0.00	500.00	-500.00	100.00
Apple Inc	0.00	1,587.22	-1,587.22	100.00
Applied Materials Inc	0.00	519.07	-519.07	100.00
Booking Holdings Inc	0.00	500.00	-500.00	100.00
Bristol-Myers Squibb Co	0.00	827.05	-827.05	100.00
CDW Corp (New)	0.00	668.28	-668.28	100.00
Cisco Systems Inc	0.00	500.00	-500.00	100.00
Citizens Financial Group Inc	0.00	2,215.60	-2,215.60	100.00
Cognizant Technology Solutions Corp	0.00	1,368.20	-1,368.20	100.00
Daito Trust Construction Co Ltd	0.00	1,093.35	-1,093.35	100.00
DBS Group Holdings Ltd	0.00	1,542.48	-1,542.48	100.00
Direct Line Insurance Group PLC	0.00	730.27	-730.27	100.00
eBay Inc	0.00	500.00	-500.00	100.00
EDP-Energias de Portugal SA	0.00	500.00	-500.00	100.00
Endesa SA	0.00	793.51	-793.51	100.00
ENGIE SA	0.00	1,202.70	-1,202.70	100.00



ncome	2023	2022	Change (\$)	Change (%)
Expedia Inc Del	0.00	500.00	-500.00	100.00
FleetCor Technologies Inc	0.00	673.68	-673.68	100.00
Google Inc	0.00	1,455.71	-1,455.71	100.00
HOYA CORP	0.00	681.88	-681.88	100.00
Illinois Tool Works Inc	0.00	742.19	-742.19	100.00
Intel Corp	0.00	500.00	-500.00	100.00
Intertek Group PLC	0.00	972.95	-972.95	100.00
JM Smucker Co	0.00	906.59	-906.59	100.00
Johnson & Johnson	0.00	500.00	-500.00	100.00
JPMorgan Chase & Co	0.00	500.00	-500.00	100.00
KDDI CORP	0.00	500.00	-500.00	100.00
Kimberly-Clark Corp	0.00	500.00	-500.00	100.00
Kirin Holdings Co., Ltd.	0.00	500.00	-500.00	100.00
Koninklijke Ahold Delhaize N.V.	0.00	500.00	-500.00	100.00
Meiji Holdings Co.Ltd.	0.00	500.00	-500.00	100.00
Merck & Co Inc	0.00	500.00	-500.00	100.00
Meta Platforms Inc	0.00	4,126.78	-4,126.78	100.00
Microsoft Corp	0.00	500.00	-500.00	100.00
Moncler SPA	0.00	674.68	-674.68	100.00
NetApp Inc	0.00	1,410.37	-1,410.37	100.00
Newmont Mining Corp	0.00	500.00	-500.00	100.00



ncome	2023	2022	Change (\$)	Change (%)
Novo Nordisk - Ordinary Shares - Class B	0.00	500.00	-500.00	100.00
O'Reilly Automotive Inc	0.00	500.00	-500.00	100.00
Paychex Inc	0.00	500.00	-500.00	100.00
Public Storage	0.00	1,225.47	-1,225.47	100.00
Recordati SpA	0.00	500.00	-500.00	100.00
Robert Half International Inc	0.00	500.00	-500.00	100.00
Roche Holding AG	0.00	500.00	-500.00	100.00
Royal Dutch Shell PLC	0.00	500.00	-500.00	100.00
Sanofi SA	0.00	500.00	-500.00	100.00
SONY CORP	0.00	807.77	-807.77	100.00
Southwest Airlines Co	0.00	500.00	-500.00	100.00
Sundrug Co Ltd	0.00	981.83	-981.83	100.00
Taisei Corporation	0.00	573.39	-573.39	100.00
Telenor ASA	0.00	1,330.15	-1,330.15	100.00
Unilever PLC	0.00	1,182.29	-1,182.29	100.00
Vinci SA	0.00	729.71	-729.71	100.00
Visa Inc - Ordinary Shares - Class A	0.00	500.00	-500.00	100.00
Zoetis Inc	0.00	500.00	-500.00	100.00
Stapled Securities	0.00	2,251.05	-2,251.05	100.00
Sydney Airport - Fully Paid Ordinary/Units Stapled Securities	0.00	1,751.05	-1,751.05	100.00
Transurban Group - Fully Paid Ordinary/Units Stapled Securities	0.00	500.00	-500.00	100.00



Income	2023	2022	Change (\$)	Change (%)	
Units In Listed Unit Trusts	0.00	500.00	-500.00	100.00	
Betashares U.S. Dollar ETF - Betashares U.S. Dollar ETF	0.00	500.00	-500.00	100.00	
Realised Capital Gains	0.00	38,347.64	-38,347.64	100.00	<u>WP-1</u>
Managed Investments	0.00	-17,888.69	17,888.69	100.00	
Vanguard Active Global Growth Fund	0.00	-11,931.30	11,931.30	100.00	
Vanguard High Growth Index Fund	0.00	-2,840.58	2,840.58	100.00	
Vanguard International Shares Index Fund (Hedged)	0.00	-3,116.81	3,116.81	100.00	
Shares in Listed Companies	0.00	17,671.26	-17,671.26	100.00	
ANZ Group Holdings Limited	0.00	-1,963.75	1,963.75	100.00	
Aristocrat Leisure Limited	0.00	3,409.82	-3,409.82	100.00	
BHP Group Limited	0.00	979.10	-979.10	100.00	
Bluescope Steel Limited	0.00	812.16	-812.16	100.00	
Brambles Limited	0.00	88.57	-88.57	100.00	
Coles Group Limited.	0.00	837.12	-837.12	100.00	
Commonwealth Bank Of Australia.	0.00	2,387.84	-2,387.84	100.00	
Computershare Limited.	0.00	4,071.06	-4,071.06	100.00	
CSL Limited	0.00	-1,352.98	1,352.98	100.00	
Endeavour Group Limited	0.00	456.12	-456.12	100.00	
Flight Centre Travel Group Limited	0.00	-427.03	427.03	100.00	
Magellan Financial Group Limited	0.00	-4,316.80	4,316.80	100.00	
National Australia Bank Limited	0.00	683.95	-683.95	100.00	



Income	2023	2022	Change (\$)	Change (%)
Northern Star Resources Ltd	0.00	-1,704.45	1,704.45	100.00
Qantas Airways Limited	0.00	-504.49	504.49	100.00
Sonic Healthcare Limited	0.00	1,733.58	-1,733.58	100.00
Transurban Group - Rights-Appsclose 08Oct2021 Us Prohibited	0.00	23.10	-23.10	100.00
Treasury Wine Estates Limited	0.00	2,653.80	-2,653.80	100.00
Wesfarmers Limited	0.00	577.40	-577.40	100.00
Westpac Banking Corporation	0.00	5,138.19	-5,138.19	100.00
Wisetech Global Limited	0.00	2,348.71	-2,348.71	100.00
Woodside Energy Group Ltd	0.00	1,510.82	-1,510.82	100.00
Woodside Petroleum Ltd	0.00	-206.35	206.35	100.00
Woolworths Group Limited	0.00	435.77	-435.77	100.00
Shares in Listed Companies - Foreign	0.00	34,463.42	-34,463.42	100.00
3M Co	0.00	347.43	-347.43	100.00
ABB Ltd.	0.00	-278.50	278.50	100.00
Activision Blizzard Inc	0.00	-2,170.74	2,170.74	100.00
Allianz SE - Registered Shares	0.00	-135.90	135.90	100.00
Amada Holdings Co.Ltd	0.00	-477.56	477.56	100.00
American Tower Corp	0.00	765.43	-765.43	100.00
Amgen Inc	0.00	322.65	-322.65	100.00
Apple Inc	0.00	5,015.05	-5,015.05	100.00
Applied Materials Inc	0.00	2,453.27	-2,453.27	100.00



Income	2023	2022	Change (\$)	Change (%)
Assicurazioni Generali SPA	0.00	-748.57	748.57	100.00
Astellas Pharma Inc	0.00	-120.62	120.62	100.00
Booking Holdings Inc	0.00	2,612.35	-2,612.35	100.00
Bridgestone Corp	0.00	159.53	-159.53	100.00
Bristol-Myers Squibb Co	0.00	188.62	-188.62	100.00
CDW Corp (New)	0.00	861.64	-861.64	100.00
Cisco Systems Inc	0.00	1,013.17	-1,013.17	100.00
Citizens Financial Group Inc	0.00	2,082.41	-2,082.41	100.00
Cognizant Technology Solutions Corp	0.00	215.71	-215.71	100.00
Daito Trust Construction Co Ltd	0.00	-676.83	676.83	100.00
DBS Group Holdings Ltd	0.00	1,402.49	-1,402.49	100.00
Direct Line Insurance Group PLC	0.00	-119.78	119.78	100.00
eBay Inc	0.00	141.59	-141.59	100.00
EDP-Energias de Portugal SA	0.00	677.33	-677.33	100.00
Endesa SA	0.00	-852.49	852.49	100.00
ENGIE SA	0.00	-592.35	592.35	100.00
Euroapi S.A.	0.00	12.83	-12.83	100.00
Expedia Inc Del	0.00	-1,069.91	1,069.91	100.00
FleetCor Technologies Inc	0.00	-332.34	332.34	100.00
Google Inc	0.00	4,223.14	-4,223.14	100.00
Hitachi Ltd	0.00	-248.58	248.58	100.00



			-	
Income	2023	2022	Change (\$)	Change (%)
HOYA CORP	0.00	221.86	-221.86	100.00
Illinois Tool Works Inc	0.00	713.51	-713.51	100.00
Intel Corp	0.00	-259.40	259.40	100.00
Intertek Group PLC	0.00	-862.00	862.00	100.00
JM Smucker Co	0.00	794.57	-794.57	100.00
Johnson & Johnson	0.00	1,344.02	-1,344.02	100.00
JPMorgan Chase & Co	0.00	-517.25	517.25	100.00
KDDI CORP	0.00	511.73	-511.73	100.00
Kimberly-Clark Corp	0.00	-250.69	250.69	100.00
Kirin Holdings Co., Ltd.	0.00	-305.99	305.99	100.00
Koninklijke Ahold Delhaize N.V.	0.00	491.37	-491.37	100.00
L3Harris Technologies Inc	0.00	238.54	-238.54	100.00
Meiji Holdings Co.Ltd.	0.00	-581.32	581.32	100.00
Merck & Co Inc	0.00	431.80	-431.80	100.00
Meta Platforms Inc	0.00	514.80	-514.80	100.00
Meta Platforms Inc - Ordinary Shares - Class A	0.00	-3,502.01	3,502.01	100.00
Michelin (CGDE)-B - Registered Shares	0.00	-79.86	79.86	100.00
Microsoft Corp	0.00	7,584.73	-7,584.73	100.00
Moncler SPA	0.00	454.76	-454.76	100.00
NetApp Inc	0.00	1,882.89	-1,882.89	100.00
Newmont Mining Corp	0.00	884.17	-884.17	100.00



ncome	2023	2022	Change (\$)	Change (%)
Nintendo Co Ltd	0.00	-459.80	459.80	100.00
Novo Nordisk - Ordinary Shares - Class B	0.00	5,308.18	-5,308.18	100.00
O'Reilly Automotive Inc	0.00	1,782.09	-1,782.09	100.00
Paychex Inc	0.00	2,814.28	-2,814.28	100.00
Public Storage	0.00	1,508.89	-1,508.89	100.00
Recordati SpA	0.00	330.30	-330.30	100.00
Robert Half International Inc	0.00	3,322.65	-3,322.65	100.00
Roche Holding AG	0.00	750.52	-750.52	100.00
Royal Dutch Shell PLC	0.00	40.77	-40.77	100.00
Sanofi SA	0.00	157.98	-157.98	100.00
Schneider Electric SE	0.00	-904.31	904.31	100.00
SONY CORP	0.00	1,242.76	-1,242.76	100.00
Southwest Airlines Co	0.00	-650.98	650.98	100.00
Sundrug Co Ltd	0.00	-1,691.39	1,691.39	100.00
Taisei Corporation	0.00	-331.68	331.68	100.00
Telenor ASA	0.00	-1,326.22	1,326.22	100.00
Unilever PLC	0.00	-1,880.03	1,880.03	100.00
Vinci SA	0.00	-241.15	241.15	100.00
Visa Inc - Ordinary Shares - Class A	0.00	381.92	-381.92	100.00
Willis Towers Watson Public Limited Co	0.00	-327.42	327.42	100.00
Zoetis Inc	0.00	255.36	-255.36	100.00



Income

Stapled Securities

Sydney Airport - Fully Paid Ordinary/Units Stapled Securities

Transurban Group - Fully Paid Ordinary/Units Stapled Securities

Units In Listed Unit Trusts

Betashares Australian High Interest Cash ETF - Betashares Australian High Interest Cash ETF

Betashares U.S. Dollar ETF - Betashares U.S. Dollar ETF

Realised Traditional Security Gains

Other Fixed Interest Securities

Australian Government Treasury Bonds - Treasury Bond 1.00% 21-11-31 Semi

Australian Government Treasury Bonds - Treasury Bond 2.75% 21-11-28 Semi

Australian Government Treasury Bonds - Treasury Bond 3.25% 21-04-25 Semi

Australian Government Treasury Bonds - Treasury Bond 3.25% 21-04-29 Semi

Australian Government Treasury Bonds - Treasury Bond 3.75% 21-04-37 Semi

Australian Government Treasury Bonds - Treasury Bond 4.50% 21-04-33 Semi

Australian Government Treasury Bonds - Treasury Bond 5.75% 15-07-22 Semi

Australian Government Treasury Indexed Bonds - Treas Indexed Bond Cpi+1.25% 21-02-22 Qly

Australian Government Treasury Indexed Bonds - Treas Indexed Bond Cpi+2.50% 20-09-30 Qly

Australian Government Treasury Indexed Bonds - Treas Indexed Bond Cpi+3.00% 20-09-25 Qly

Investment Income

Distributions

2023	2022	Change (\$)	Change (%)	
0.00	2,665.05	-2,665.05	100.00	
0.00	2,282.00	-2,282.00	100.00	
0.00	383.05	-383.05	100.00	
0.00	1,436.60	-1,436.60	100.00	
0.00	-69.72	69.72	100.00	
0.00	1,506.32	-1,506.32	100.00	
0.00	-27,443.92	27,443.92	100.00	
0.00	-27,443.92	27,443.92	100.00	
0.00	-5,524.96	5,524.96	100.00	
0.00	-1,198.67	1,198.67	100.00	
0.00	-2,166.16	2,166.16	100.00	
0.00	-2,386.76	2,386.76	100.00	
0.00	-7,830.26	7,830.26	100.00	
0.00	-7,770.58	7,770.58	100.00	
0.00	-185.27	185.27	100.00	
0.00	1.75	-1.75	100.00	
0.00	-307.30	307.30	100.00	
0.00	-75.71	75.71	100.00	
18,440.03	20,153.98	-1,713.95	8.50	<u>WP-1</u> <u>WP-2</u>
0.00	2,241.81	-2,241.81	100.00	<u>WP-1</u>

ncome	2023	2022	Change (\$)	Change (%)
Managed Investments	0.00	1,714.26	-1,714.26	100.00
Vanguard Active Global Growth Fund	0.00	1,077.42	-1,077.42	100.00
Vanguard High Growth Index Fund	0.00	636.84	-636.84	100.00
Shares in Listed Companies - Foreign	0.00	327.61	-327.61	100.00
American Tower Corp	0.00	191.53	-191.53	100.00
Daito Trust Construction Co Ltd	0.00	30.51	-30.51	100.00
Public Storage	0.00	105.57	-105.57	100.00
Stapled Securities	0.00	106.70	-106.70	100.00
Transurban Group - Fully Paid Ordinary/Units Stapled Securities	0.00	106.70	-106.70	100.00
Units In Listed Unit Trusts	0.00	93.24	-93.24	100.00
Betashares Australian High Interest Cash ETF - Betashares Australian High Interest Cash ETF	0.00	93.24	-93.24	100.00
Dividends	883.31	7,250.89	-6,367.58	87.82
Shares in Listed Companies	883.31	7,250.89	-6,367.58	87.82 <u>WP-1</u>
ANZ Group Holdings Limited	490.63	337.37	153.26	45.43
Aristocrat Leisure Limited	149.69	335.77	-186.08	55.42
BHP Group Limited	0.00	1,199.91	-1,199.91	100.00
Bluescope Steel Limited	0.00	96.80	-96.80	100.00
Brambles Limited	0.00	220.90	-220.90	100.00
Coles Group Limited.	0.00	413.83	-413.83	100.00
Commonwealth Bank Of Australia.	0.00	500.36	-500.36	100.00
Computershare Limited.	0.00	235.19	-235.19	100.00



Income	202)23	2022	Change (\$)	Change (%)
CSL Limited	0.0	00	228.19	-228.19	100.00
Endeavour Group Limited	0.0	00	140.80	-140.80	100.00
Magellan Financial Group Limited	0.0	00	165.85	-165.85	100.00
National Australia Bank Limited	24	12.99	209.61	33.38	15.92
Northern Star Resources Ltd	0.0	00	188.88	-188.88	100.00
Sonic Healthcare Limited	0.0	00	272.99	-272.99	100.00
Treasury Wine Estates Limited	0.0	00	221.32	-221.32	100.00
Wesfarmers Limited	0.0	00	581.57	-581.57	100.00
Westpac Banking Corporation	0.0	00	1,123.88	-1,123.88	100.00
Wisetech Global Limited	0.0	00	18.70	-18.70	100.00
Woodside Petroleum Ltd	0.0	00	425.19	-425.19	100.00
Woolworths Group Limited	0.0	00	333.78	-333.78	100.00
Foreign Income	19	9.87	6,472.17	-6,452.30	99.69
Foreign Dividend	19	9.87	6,472.17	-6,452.30	99.69
Shares in Listed Companies - Foreign	19	9.87	6,472.17	-6,452.30	99.69
3M Co	0.0	00	140.35	-140.35	100.00
ABB Ltd.	0.0	00	99.58	-99.58	100.00
Activision Blizzard Inc	0.0	00	17.17	-17.17	100.00
Amada Holdings Co.Ltd	0.0	00	71.51	-71.51	100.00
Amgen Inc	0.0	00	26.21	-26.21	100.00
Apple Inc	0.0	00	68.43	-68.43	100.00



come	2023	2022	Change (\$)	Change (%)	
Applied Materials Inc	0.00	33.06	-33.06	100.00	
Assicurazioni Generali SPA	0.00	211.42	-211.42	100.00	
Astellas Pharma Inc	0.00	80.84	-80.84	100.00	
Bristol-Myers Squibb Co	0.00	166.29	-166.29	100.00	
CDW Corp (New)	0.00	27.04	-27.04	100.00	
Cisco Systems Inc	0.00	88.41	-88.41	100.00	
Citizens Financial Group Inc	0.00	261.84	-261.84	100.00	
Cognizant Technology Solutions Corp	0.00	56.86	-56.86	100.00	
Daito Trust Construction Co Ltd	19.87	0.00	19.87	100.00	<u>WP-1</u>
DBS Group Holdings Ltd	0.00	269.80	-269.80	100.00	
Direct Line Insurance Group PLC	0.00	53.50	-53.50	100.00	
eBay Inc	0.00	59.16	-59.16	100.00	
EDP-Energias de Portugal SA	0.00	144.49	-144.49	100.00	
Endesa SA	0.00	342.92	-342.92	100.00	
ENGIE SA	0.00	180.06	-180.06	100.00	
Hitachi Ltd	0.00	126.87	-126.87	100.00	
HOYA CORP	0.00	11.14	-11.14	100.00	
Illinois Tool Works Inc	0.00	115.86	-115.86	100.00	
Intel Corp	0.00	70.74	-70.74	100.00	
Intertek Group PLC	0.00	48.05	-48.05	100.00	
JM Smucker Co	0.00	193.86	-193.86	100.00	



				1
me	2023	2022	Change (\$)	Change (%)
Johnson & Johnson	0.00	138.07	-138.07	100.00
JPMorgan Chase & Co	0.00	134.10	-134.10	100.00
KDDI CORP	0.00	243.00	-243.00	100.00
Kimberly-Clark Corp	0.00	62.63	-62.63	100.00
Kirin Holdings Co., Ltd.	0.00	26.89	-26.89	100.00
Koninklijke Ahold Delhaize N.V.	0.00	217.82	-217.82	100.00
L3Harris Technologies Inc	0.00	31.04	-31.04	100.00
Merck & Co Inc	0.00	175.32	-175.32	100.00
Michelin (CGDE)-B - Registered Shares	0.00	114.88	-114.88	100.00
Microsoft Corp	0.00	186.87	-186.87	100.00
Moncler SPA	0.00	19.12	-19.12	100.00
NetApp Inc	0.00	152.37	-152.37	100.00
Newmont Mining Corp	0.00	71.10	-71.10	100.00
Nintendo Co Ltd	0.00	197.24	-197.24	100.00
Novo Nordisk - Ordinary Shares - Class B	0.00	127.52	-127.52	100.00
Paychex Inc	0.00	207.66	-207.66	100.00
Recordati SpA	0.00	63.60	-63.60	100.00
Robert Half International Inc	0.00	103.64	-103.64	100.00
Roche Holding AG	0.00	82.80	-82.80	100.00
Royal Dutch Shell PLC	0.00	14.39	-14.39	100.00
Sanofi SA	0.00	169.10	-169.10	100.00

ncome	2023	2022	Change (\$)	Change (%)	
Schneider Electric SE	0.00	78.45	-78.45	100.00	
SONY CORP	0.00	26.61	-26.61	100.00	
Sundrug Co Ltd	0.00	49.58	-49.58	100.00	
Taisei Corporation	0.00	37.39	-37.39	100.00	
Telenor ASA	0.00	381.48	-381.48	100.00	
Unilever PLC	0.00	253.48	-253.48	100.00	
Vinci SA	0.00	48.82	-48.82	100.00	
Visa Inc - Ordinary Shares - Class A	0.00	50.55	-50.55	100.00	
Willis Towers Watson PLC	0.00	29.90	-29.90	100.00	
Zoetis Inc	0.00	11.29	-11.29	100.00	
Interest	17,536.85	4,189.11	13,347.74	318.63	
Cash and Cash Equivalents	12,442.49	0.00	12,442.49	100.00	
CBA Term Deposit maturing 13 May 2023 @ 3.30% p.a.	1,850.71	0.00	1,850.71	100.00	<u>WP-1</u>
CBA Term Deposit maturing 7 April 2023	3,490.41	0.00	3,490.41	100.00	<u>WP-1</u>
Macquarie Term Deposit maturing 07/02/2023 @ 2.55% p.a.	2,663.01	0.00	2,663.01	100.00	<u>WP-1</u>
Macquarie Term Deposit maturing 17 May 2023 @ 3.6% p.a.	4,438.36	0.00	4,438.36	100.00	<u>WP-1</u>
Cash At Bank	5,094.36	199.30	4,895.06	2,456.13	
Macquarie CMA	2,444.59	84.56	2,360.03	2,790.95	
Praemium Cash Account	0.00	72.67	-72.67	100.00	
Vanguard Cash Account	633.61	42.07	591.54	1,406.09	
Westpac eSaver	2,016.16	0.00	2,016.16	100.00	WP-1

Income

Other Fixed Interest Securities

Australian Government Treasury Bonds - Treasury Bond 1.00% 21-11-31 Semi

Australian Government Treasury Bonds - Treasury Bond 2.75% 21-11-28 Semi

Australian Government Treasury Bonds - Treasury Bond 3.25% 21-04-25 Semi

Australian Government Treasury Bonds - Treasury Bond 3.25% 21-04-29 Semi

Australian Government Treasury Bonds - Treasury Bond 3.75% 21-04-37 Semi

Australian Government Treasury Bonds - Treasury Bond 4.50% 21-04-33 Semi

Australian Government Treasury Bonds - Treasury Bond 5.75% 15-07-22 Semi

Australian Government Treasury Indexed Bonds - Treas Indexed Bond Cpi+1.25% 21-02-22 Qly

Australian Government Treasury Indexed Bonds - Treas Indexed Bond Cpi+2.50% 20-09-30 Qly

Australian Government Treasury Indexed Bonds - Treas Indexed Bond Cpi+3.00% 20-09-25 Qly

Other Income

ATO Interest Payments

Total Income

Expenses

Member Payments

Pensions Paid

Mr Ian Woodhill

Account Based Pension (12.43% Tax Free)

Ms Susan Woodwill

2023	2022	Change (\$)	Change (%)	
0.00	3,989.81	-3,989.81	100.00	
0.00	432.50	-432.50	100.00	
0.00	188.36	-188.36	100.00	
0.00	623.99	-623.99	100.00	
0.00	445.23	-445.23	100.00	
0.00	794.99	-794.99	100.00	
0.00	1,149.75	-1,149.75	100.00	
0.00	181.11	-181.11	100.00	
0.00	40.15	-40.15	100.00	
0.00	61.70	-61.70	100.00	
0.00	72.03	-72.03	100.00	
0.60	0.00	0.60	100.00	
0.60	0.00	0.60	100.00	<u>WP-1</u>
26,914.44	129,699.30	-102,784.86	79.25	
2023	2022	Change (\$)	Change (%)	
30,028.00	26,520.00	3,508.00	13.23	
30,028.00	26,520.00	3,508.00	13.23	<u>WP-1</u>
22,258.00	19,460.00	2,798.00	14.38	
22,258.00	19,460.00	2,798.00	14.38	
7,770.00	7,060.00	710.00	10.06	

Expenses	2023	2022	Change (\$)	Change (%)	
Account Based Pension (91.64% Tax Free)	7,770.00	7,060.00	710.00	10.06	
Other Expenses	1,826.50	9,854.58	-8,028.08	81.47	
Accountancy Fee	1,100.00	660.00	440.00	66.67	<u>WP-1</u>
Auditor Fee	330.00	440.00	-110.00	25.00	<u>WP-1</u>
Bank Fees	0.00	39.07	-39.07	100.00	
Cash At Bank	0.00	39.07	-39.07	100.00	
Vanguard Cash Account	0.00	39.07	-39.07	100.00	
Fund Administration Fee	137.50	137.50	0.00	0.00	<u>WP-1</u>
Investment Management Fee	0.00	8,319.01	-8,319.01	100.00	
SMSF Supervisory Levy	259.00	259.00	0.00	0.00	<u>WP-1</u>
Total Expenses	31,854.50	36,374.58	-4,520.08	12.43	
ncome Tax	2023	2022	Change (\$)	Change (%)	
Income Tax Expense	0.00	1,099.92	-1,099.92	100.00	<u>WP-1</u> <u>WP-2</u>
Excessive Foreign Tax Credit Writeoff Expense	0.00	1,099.92	-1,099.92	100.00	
Prior Years Under Provision for Income Tax	0.00	-259.00	259.00	100.00	
otal Income Tax	0.00	840.92	-840.92	100.00	

Net Profit(Loss) Total

Powered By CloudOffis

-4,940.06 92,483.80

Pension Limit

		C	urrent Status : Good to Go Prior Status : N/A	Prepared By : N/A	Reviewed By : N/A
	Account Name	Age	Year To Date	Minimum	Maximum
Mr Ian	Woodhill				
	Account Based Pension (12.43% Tax Free)	76	22,258.00	21,950.00	
Ms Sus	san Woodwill				
	Account Based Pension (91.64% Tax Free)	75	7,770.00	7,770.00	



Tax Effective Allocation of Pension Payment (Member Level)

		Current Status : Good to Go Prior Status : N/A	Prepared By : N/A	Reviewed By : N/A
	Account Name	Drawdown To Date	Minimum	Tax Free %
Mr Ian W	Voodhill (Age: 76 at 30/06/2023)			
	Account Based Pension (12.43% Tax Free)	22,258.00	21,950.00	12.43
Ms Susa	an Woodwill (Age: 75 at 30/06/2023)			
	Account Based Pension (91.64% Tax Free)	7,770.00	7,770.00	91.64



Preservation Components for Member above 65

		Cur	rent Status : Good to Go Prior Status : N/A	Prepared By : N/A	Reviewed By : N/A
	Account Name	Account Type	Preserved Amount	Restricted Non- Preserved Amount	Unrestricted Non- Preserved Amount
Mr Iar	n Woodhill (Age: 76 at 30/06/2023)				
	Account Based Pension (12.43% Tax Free)	Pension	0.00	0.00	727,070.54
Ms Su	usan Woodwill (Age: 75 at 30/06/2023)				
	Account Based Pension (91.64% Tax Free)	Pension	0.00	0.00	310,427.88



Lump Sum Payment - Good to Go

Great news! After review there is nothing that requires your attention.



Tax Component Verification (Pension)

		Current Status : Good to Go Prior Status : N/A	Prepared By : N/A	Reviewed By : N/A
	Account Name	Calculated tax free %	Current year tax free %	Prior year tax free %
Mr Ian V	Voodhill (Age: 76 at 30/06/2023)			
	Account Based Pension (12.43% Tax Free)	12.43	12.43	12.43
Ms Susa	an Woodwill (Age: 75 at 30/06/2023)			
	Account Based Pension (91.64% Tax Free)	91.64	91.64	91.64



Work Test - Good to Go

Great news! After review there is nothing that requires your attention.



Contribution Cap Limit

Current Status : Good Prior Statu **Current Year Contributions** Mr Ian Woodhill Date of Birth: 04/02/1947 (Age: 75 at 30/06/2023) Caps Cumulative available unused cap Maximum cap available Contributions made (to this fund) Contributions made (to other fund) Contributions as allocated Amount above caps Ms Susan Woodwill Date of Birth: 19/06/1948 (Age: 74 at 30/06/2023) Caps Cumulative available unused cap Maximum cap available Contributions made (to this fund) Contributions made (to other fund) Contributions as allocated Amount above caps



od to Go tus : N/A	Prepared By : N/A	Reviewed By : N/A
	Concessional	Non-Concessional

0.00	27,500.00
0.00	0.00
0.00	27,500.00
0.00	0.00
0.00	0.00
0.00	0.00
0.00	0.00

110,000.00	27,500.00
0.00	102,500.00
110,000.00	130,000.00
0.00	0.00
0.00	0.00
0.00	0.00
0.00	0.00

Negative Balance - Good to Go

Great news! After review there is nothing that requires your attention.



Contra Bank Entries

		(Current Status : Good to Go Prior Status : Warning	Prepared By : N/A	Reviewed By : N/A
	Date	Description	Debits	Credits	Balance
Vangu	ard Cash Account				
•	24/10/2022	Withdrawal	90,000.00	0.00	587.87
Pendir	ng Withdrawal Account				
•	01/07/2022	Transfer to Main Cash account to fund payment (Pay Ref 1331048373)	688.95	0.00	591.44
•	04/07/2022	Transfer to Main Cash account to fund payment (Pay Ref 1331181472)	102.00	0.00	489.44
P.	05/07/2022	Transfer to Main Cash account to fund payment (Pay Ref 1331280789)	41.22	0.00	618.31
P.	01/08/2022	Transfer to Main Cash account to fund payment (Pay Ref 1332964320)	638.18	0.00	0.00
P.	28/12/2022	(Residual payout) transfer from cash account in preparation for payment (Pay Ref 1370102340)	0.00	7.42	7.42
P.	28/12/2022	Transfer to Main Cash account to fund payment (Pay Ref 1370102340)	7.42	0.00	0.00
•	01/06/2023	(Residual payout) transfer from cash account in preparation for payment (Pay Ref 1379225421)	0.00	6.57	6.57
•	01/06/2023	Transfer to Main Cash account to fund payment (Pay Ref 1379225421)	6.57	0.00	0.00
Macqu	arie CMA				
•	01/07/2022	SMA OPERATIONS SMA00365912	0.00	688.95	882,066.51
•	04/07/2022	SMA OPERATIONS SMA00365912	0.00	102.00	882,168.51



		C	urrent Status : Good to Go Prior Status : Warning	Prepared By : N/A	Reviewed By : N/A
	05/07/2022	SMA OPERATIONS SMA00365912	0.00	41.22	882,209.73
•	01/08/2022	SMA OPERATIONS SMA00365912	0.00	638.18	880,909.17
•	24/10/2022	Vanguard86436888 1314743	0.00	90,000.00	264,358.59
•	18/11/2022	MACQUARIE BANK MACQUARIE PERSONAL	250,000.00	0.00	12,462.72
•	08/12/2022	SUSAN WOODHILL From Westpac for Pension	0.00	5,000.00	17,658.34
•	08/12/2022	TRANSACT FUNDS TFR TO COINSPOT	5,000.00	0.00	12,658.34
•	10/02/2023	SUSAN WOODHILL From Westpac Acc	0.00	246,760.40	255,038.69
•	02/05/2023	DEPOSIT	0.00	255.74	17,234.30
Praem	ium Cash Account				
•	01/07/2022	ALL Dividend (Pay Ref 1332964320)	0.00	104.78	112.20
•	01/07/2022	ANZ Dividend (Pay Ref 1332964320)	0.00	343.44	455.64
•	01/07/2022	Transfer from Pending Withdrawals account to fund payment (Pay Ref 1331048373)	0.00	688.95	1,144.59
P.	01/07/2022	Dividend payment, Transfer to Pending Withdrawal Account in preparation for payment on 01/08/2022 (Pay Ref 1332964320)	104.78	0.00	1,039.81
P.	01/07/2022	Dividend payment, Transfer to Pending Withdrawal Account in preparation for payment on 01/08/2022 (Pay Ref 1332964320)	343.44	0.00	696.37
•	01/07/2022	Dividend payment, paid via Direct Entry, (Ref=1331048373)	688.95	0.00	7.42
•	04/07/2022	Transfer from Pending Withdrawals account to fund payment (Pay Ref 1331181472)	0.00	102.00	109.42
	04/07/2022	Dividend payment, paid via Direct Entry, (Ref=1331181472)	102.00	0.00	7.42



			nt Status : Good to Go Prior Status : Warning	Prepared By : N/A	Reviewed By : N/A
P	05/07/2022	Transfer from Pending Withdrawals account to fund payment (Pay Ref 1331280789)	0.00	41.22	48.64
	05/07/2022	NAB Dividend (Pay Ref 1332964320)	0.00	170.09	218.73
	05/07/2022	Dividend payment, paid via Direct Entry, (Ref=1331280789)	41.22	0.00	177.51
•	05/07/2022	Dividend payment, Transfer to Pending Withdrawal Account in preparation for payment on 01/08/2022 (Pay Ref 1332964320)	170.09	0.00	7.42
	19/07/2022	1878 Dividend (Pay Ref 1332964320)	0.00	19.87	27.29
•	19/07/2022	Dividend payment, Transfer to Pending Withdrawal Account in preparation for payment on 01/08/2022 (Pay Ref 1332964320)	19.87	0.00	7.42
•	01/08/2022	Transfer from Pending Withdrawals account to fund payment (Pay Ref 1332964320)	0.00	638.18	645.60
	01/08/2022	Dividend payment, paid via Direct Entry, (Ref=1332964320)	638.18	0.00	7.42
•	28/12/2022	Transfer from Pending Withdrawals account to fund payment (Pay Ref 1370102340)	0.00	7.42	14.84
•	28/12/2022	Residual payout, transfer to pending withdrawal account in preparation for payment (Pay Ref 1370102340)	7.42	0.00	7.42
•	01/06/2023	Transfer from Pending Withdrawals account to fund payment (Pay Ref 1379225421)	0.00	6.57	13.14
P.	01/06/2023	Residual payout, transfer to pending withdrawal account in preparation for payment (Pay Ref 1379225421)	6.57	0.00	6.57
Westp	ac eSaver				
•	04/10/2022	Deposit Balmain NSW	0.00	250,000.00	250,000.00
•	10/02/2023	Withdrawal Online 1381384 Tfr Westpac 55+ to 55+ and Retired	246,760.40	0.00	100.00
	01/05/2023	Withdrawal Cash Balmain NSW	255.74	0.00	0.00



Income Comparison - Good to Go

Great news! After review there is nothing that requires your attention.



Benefits Paid to Member < 60 - Good to Go

Great news! After review there is nothing that requires your attention.



Retirement Condition - Good to Go

Great news! After review there is nothing that requires your attention.



Tax Effective Allocation of Pension Payment (Pension Account Level)

		Current Status : Good to Go Prior Status : N/A	Prepared By : N/A	Reviewed By : N/A
	Account Name	Drawdown To Date	Minimum	Tax Free %
Mr Ian Woodhill (Age: 76 at 30/06/2023)				
	Account Based Pension (12.43% Tax Free)	22,258.00	21,950.00	12.43
Ms Susa	an Woodwill (Age: 75 at 30/06/2023)			
	Account Based Pension (91.64% Tax Free)	7,770.00	7,770.00	91.64



Market Value - Not Applicable

The system did not find any data to process.



Preservation Components - Not Applicable

The system did not find any data to process.



Tax Component Verification (Accumulation) - Not Applicable

The system did not find any data to process.



General Ledger

Date	Description	Quantity	Debits	Credits	Balance
Investment Gains	/ Increase in Market Value / Other Assets / Bi	tcoin			
01/07/2022	Opening Balance	0.00	0.00	0.00	0.00
30/06/2023	Market Value Adjustment	0.00	0.00	6,496.52	6,496.52
30/06/2023	Closing Balance	0.00	0.00	0.00	6,496.52
Investment Gains	/ Increase in Market Value / Other Assets / Et	hereum			
01/07/2022	Opening Balance	0.00	0.00	0.00	0.00
30/06/2023	Market Value Adjustment	0.00	0.00	1,977.29	1,977.29
30/06/2023	Closing Balance	0.00	0.00	0.00	1,977.29
Investment Incom	e / Dividends / Shares in Listed Companies /	ANZ Group Holdings Limited			
01/07/2022	Opening Balance	0.00	0.00	0.00	0.00
01/07/2022	ANZ Dividend (Pay Ref 1332964320)	0.00	0.00	490.63	490.63
30/06/2023	Closing Balance	0.00	0.00	0.00	490.63
Investment Incom	e / Dividends / Shares in Listed Companies /	Aristocrat Leisure Limited			
01/07/2022	Opening Balance	0.00	0.00	0.00	0.00
01/07/2022	ALL AUD 0.26 FRANKED, 30% CTR, DRP SUSP	0.00	0.00	149.69	149.69
30/06/2023	Closing Balance	0.00	0.00	0.00	149.69
Investment Incom	e / Dividends / Shares in Listed Companies /	National Australia Bank Limited	d		
01/07/2022	Opening Balance	0.00	0.00	0.00	0.00



Date	Description	Quantity	Debits	Credits	Balance
05/07/2022	NAB Dividend (Pay Ref 1332964320)	0.00	0.00	242.99	242.99
30/06/2023	Closing Balance	0.00	0.00	0.00	242.99
Investment Income	/ Foreign Income / Foreign Dividend / Sha	ares in Listed Companies -	Foreign / Amada Holdings Co.L	.td	
01/07/2022	Opening Balance	0.00	0.00	0.00	0.00
19/04/2023	6113 Ex 27/09/2019 Tax refund	0.00	0.00	0.00	0.00
30/06/2023	Closing Balance	0.00	0.00	0.00	0.00
Investment Income	/ Foreign Income / Foreign Dividend / Sha	ares in Listed Companies -	Foreign / Daito Trust Construct	ion Co Ltd	
01/07/2022	Opening Balance	0.00	0.00	0.00	0.00
19/07/2022	1878 Dividend (Pay Ref 1332964320)	0.00	0.00	19.87	19.87
19/04/2023	1878 Ex 27/09/2019 Tax refund	0.00	0.00	0.00	19.87
30/06/2023	Closing Balance	0.00	0.00	0.00	19.87
Investment Income	/ Foreign Income / Foreign Dividend / Sha	ares in Listed Companies -	Foreign / Sumitomo Heavy Indu	ustries Ltd.	
01/07/2022	Opening Balance	0.00	0.00	0.00	0.00
19/04/2023	6302 Ex 27/09/2019 Tax refund	0.00	0.00	0.00	0.00
30/06/2023	Closing Balance	0.00	0.00	0.00	0.00
Investment Income	/ Interest / Cash and Cash Equivalents / C	CBA Term Deposit maturing	13 May 2023 @ 3.30% p.a.		
01/07/2022	Opening Balance	0.00	0.00	0.00	0.00
15/05/2023	CBA - NetBank	0.00	0.00	1,850.71	1,850.71
30/06/2023	Closing Balance	0.00	0.00	0.00	1,850.71
Investment Income	/ Interest / Cash and Cash Equivalents / C	CBA Term Deposit maturing	7 April 2023		



Date	Description	Quantity	Debits	Credits	Balance
01/07/2022	Opening Balance	0.00	0.00	0.00	0.00
07/04/2023	Investment Income	0.00	0.00	3,490.41	3,490.41
30/06/2023	Closing Balance	0.00	0.00	0.00	3,490.41
Investment Incon	ne / Interest / Cash and Cash Equivalents / M	acquarie Term Deposit ma	turing 07/02/2023 @ 2.55% p.a	•	
01/07/2022	Opening Balance	0.00	0.00	0.00	0.00
07/02/2023	Investment Income	0.00	0.00	2,663.01	2,663.01
30/06/2023	Closing Balance	0.00	0.00	0.00	2,663.01
Investment Incon	ne / Interest / Cash and Cash Equivalents / M	acquarie Term Deposit ma	turing 17 May 2023 @ 3.6% p.a	a.	
01/07/2022	Opening Balance	0.00	0.00	0.00	0.00
17/05/2023	MACQUARIE BANK MACQUARIE PERSONAL	0.00	0.00	4,438.36	4,438.36
30/06/2023	Closing Balance	0.00	0.00	0.00	4,438.36
Investment Incon	ne / Interest / Macquarie CMA				
01/07/2022	Opening Balance	0.00	0.00	0.00	0.00
29/07/2022	MACQUARIE CMA INTEREST PAID	0.00	0.00	271.26	271.26
31/08/2022	MACQUARIE CMA INTEREST PAID	0.00	0.00	488.89	760.15
30/09/2022	MACQUARIE CMA INTEREST PAID	0.00	0.00	598.53	1,358.68
31/10/2022	MACQUARIE CMA INTEREST PAID	0.00	0.00	314.13	1,672.81
30/11/2022	MACQUARIE CMA INTEREST PAID	0.00	0.00	195.62	1,868.43
30/12/2022	MACQUARIE CMA INTEREST PAID	0.00	0.00	16.93	1,885.36



Date	Description	Quantity	Debits	Credits	Balance
31/01/2023	MACQUARIE CMA INTEREST PAID	0.00	0.00	15.60	1,900.96
28/02/2023	MACQUARIE CMA INTEREST PAID	0.00	0.00	66.02	1,966.98
31/03/2023	MACQUARIE CMA INTEREST PAID	0.00	0.00	38.96	2,005.94
28/04/2023	MACQUARIE CMA INTEREST PAID	0.00	0.00	32.39	2,038.33
31/05/2023	MACQUARIE CMA INTEREST PAID	0.00	0.00	196.90	2,235.23
30/06/2023	MACQUARIE CMA INTEREST PAID	0.00	0.00	209.36	2,444.59
30/06/2023	Closing Balance	0.00	0.00	0.00	2,444.59
Investment Income	/ Interest / Vanguard Cash Account				
01/07/2022	Opening Balance	0.00	0.00	0.00	0.00
02/07/2022	Interest	0.00	0.00	32.36	32.36
02/08/2022	Interest	0.00	0.00	109.89	142.25
02/09/2022	Interest	0.00	0.00	152.05	294.30
04/10/2022	Interest	0.00	0.00	191.94	486.24
02/11/2022	Interest	0.00	0.00	136.26	622.50
02/12/2022	Interest	0.00	0.00	1.19	623.69
04/01/2023	Interest	0.00	0.00	1.68	625.37
02/02/2023	Interest	0.00	0.00	1.44	626.81
02/03/2023	Interest	0.00	0.00	1.51	628.32
04/04/2023	Interest	0.00	0.00	1.89	630.21
02/05/2023	Interest	0.00	0.00	1.54	631.75

Date	Description	Quantity	Debits	Credits	Balance
31/01/2023	MACQUARIE CMA INTEREST PAID	0.00	0.00	15.60	1,900.96
28/02/2023	MACQUARIE CMA INTEREST PAID	0.00	0.00	66.02	1,966.98
31/03/2023	MACQUARIE CMA INTEREST PAID	0.00	0.00	38.96	2,005.94
28/04/2023	MACQUARIE CMA INTEREST PAID	0.00	0.00	32.39	2,038.33
31/05/2023	MACQUARIE CMA INTEREST PAID	0.00	0.00	196.90	2,235.23
30/06/2023	MACQUARIE CMA INTEREST PAID	0.00	0.00	209.36	2,444.59
30/06/2023	Closing Balance	0.00	0.00	0.00	2,444.59
Investment Income	Interest / Vanguard Cash Account				
01/07/2022	Opening Balance	0.00	0.00	0.00	0.00
02/07/2022	Interest	0.00	0.00	32.36	32.36
02/08/2022	Interest	0.00	0.00	109.89	142.25
02/09/2022	Interest	0.00	0.00	152.05	294.30
04/10/2022	Interest	0.00	0.00	191.94	486.24
02/11/2022	Interest	0.00	0.00	136.26	622.50
02/12/2022	Interest	0.00	0.00	1.19	623.69
04/01/2023	Interest	0.00	0.00	1.68	625.37
02/02/2023	Interest	0.00	0.00	1.44	626.81
02/03/2023	Interest	0.00	0.00	1.51	628.32
04/04/2023	Interest	0.00	0.00	1.89	630.21
02/05/2023	Interest	0.00	0.00	1.54	631.75



Date	Description	Quantity	Debits	Credits	Balance
02/06/2023	Interest	0.00	0.00	1.86	633.61
30/06/2023	Closing Balance	0.00	0.00	0.00	633.61
Investment Incom	ne / Interest / Westpac eSaver				
01/07/2022	Opening Balance	0.00	0.00	0.00	0.00
31/10/2022	Interest Paid - Introductory	0.00	0.00	425.34	425.34
30/11/2022	Interest Paid - Introductory	0.00	0.00	473.02	898.36
30/12/2022	Interest Paid - Introductory	0.00	0.00	466.56	1,364.92
31/01/2023	Interest Paid - Introductory	0.00	0.00	495.48	1,860.40
28/02/2023	Interest Paid	0.00	0.00	57.38	1,917.78
28/02/2023	Interest Paid - Introductory	0.00	0.00	97.89	2,015.67
31/03/2023	Interest Paid	0.00	0.00	0.20	2,015.87
31/03/2023	Interest Paid - Introductory	0.00	0.00	0.06	2,015.93
28/04/2023	Interest Paid	0.00	0.00	0.21	2,016.14
31/05/2023	Interest Paid	0.00	0.00	0.02	2,016.16
30/06/2023	Closing Balance	0.00	0.00	0.00	2,016.16
Other Income / A	TO Interest Payments				
01/07/2022	Opening Balance	0.00	0.00	0.00	0.00
17/05/2023	ATO ATO004000017634710	0.00	0.00	0.60	0.60
30/06/2023	Closing Balance	0.00	0.00	0.00	0.60
Member Payment	ts / Pensions Paid / Mr Ian Woodhill / Ac	count Based Pension (12.43% T	ax Free)		



Date	Description	Quantity	Debits	Credits	Balance
01/07/2022	Opening Balance	0.00	0.00	0.00	0.00
07/10/2022	Pension Drawdown - Gross	0.00	1,008.00	0.00	1,008.00
10/10/2022	Pension Drawdown - Gross	0.00	1,070.00	0.00	2,078.00
10/11/2022	Pension Drawdown - Gross	0.00	2,210.00	0.00	4,288.00
09/12/2022	Pension Drawdown - Gross	0.00	2,210.00	0.00	6,498.00
10/01/2023	Pension Drawdown - Gross	0.00	2,210.00	0.00	8,708.00
10/02/2023	Pension Drawdown - Gross	0.00	2,210.00	0.00	10,918.00
10/03/2023	Pension Drawdown - Gross	0.00	2,210.00	0.00	13,128.00
06/04/2023	Pension Drawdown - Gross	0.00	2,210.00	0.00	15,338.00
09/05/2023	Pension Drawdown - Gross	0.00	2,500.00	0.00	17,838.00
10/05/2023	Pension Drawdown - Gross	0.00	2,210.00	0.00	20,048.00
09/06/2023	Pension Drawdown - Gross	0.00	2,210.00	0.00	22,258.00
30/06/2023	Closing Balance	0.00	0.00	0.00	22,258.00
01/07/2022	Opening Balance	0.00	0.00	0.00	0.00
07/10/2022	Pension Drawdown - Net	0.00	0.00	1,008.00	1,008.00
07/10/2022	Pension Drawdown - Paid	0.00	1,008.00	0.00	0.00
10/10/2022	Pension Drawdown - Net	0.00	0.00	1,070.00	1,070.00
10/10/2022	Pension Drawdown - Paid	0.00	1,070.00	0.00	0.00
10/11/2022	Pension Drawdown - Net	0.00	0.00	2,210.00	2,210.00
10/11/2022	Pension Drawdown - Paid	0.00	2,210.00	0.00	0.00



Date	Description	Quantity	Debits	Credits	Balance
09/12/2022	Pension Drawdown - Net	0.00	0.00	2,210.00	2,210.00
09/12/2022	Pension Drawdown - Paid	0.00	2,210.00	0.00	0.00
10/01/2023	Pension Drawdown - Net	0.00	0.00	2,210.00	2,210.00
10/01/2023	Pension Drawdown - Paid	0.00	2,210.00	0.00	0.00
10/02/2023	Pension Drawdown - Net	0.00	0.00	2,210.00	2,210.00
10/02/2023	Pension Drawdown - Paid	0.00	2,210.00	0.00	0.00
10/03/2023	Pension Drawdown - Net	0.00	0.00	2,210.00	2,210.00
10/03/2023	Pension Drawdown - Paid	0.00	2,210.00	0.00	0.00
06/04/2023	Pension Drawdown - Net	0.00	0.00	2,210.00	2,210.00
06/04/2023	Pension Drawdown - Paid	0.00	2,210.00	0.00	0.00
09/05/2023	Pension Drawdown - Net	0.00	0.00	2,500.00	2,500.00
09/05/2023	Pension Drawdown - Paid	0.00	2,500.00	0.00	0.00
10/05/2023	Pension Drawdown - Net	0.00	0.00	2,210.00	2,210.00
10/05/2023	Pension Drawdown - Paid	0.00	2,210.00	0.00	0.00
09/06/2023	Pension Drawdown - Net	0.00	0.00	2,210.00	2,210.00
09/06/2023	Pension Drawdown - Paid	0.00	2,210.00	0.00	0.00
30/06/2023	Closing Balance	0.00	0.00	0.00	0.00
Member Payments / P	ensions Paid / Ms Susan Woodwill / Accou	Int Based Pension (91.64	4% Tax Free)		
01/07/2022	Opening Balance	0.00	0.00	0.00	0.00
08/07/2022	Pension Drawdown - Gross	0.00	2,210.00	0.00	2,210.00

Date	Description	Quantity	Debits	Credits	Balance
10/08/2022	Pension Drawdown - Gross	0.00	2,210.00	0.00	4,420.00
09/09/2022	Pension Drawdown - Gross	0.00	2,210.00	0.00	6,630.00
10/10/2022	Pension Drawdown - Gross	0.00	1,140.00	0.00	7,770.00
30/06/2023	Closing Balance	0.00	0.00	0.00	7,770.00
01/07/2022	Opening Balance	0.00	0.00	0.00	0.00
08/07/2022	Pension Drawdown - Net	0.00	0.00	2,210.00	2,210.00
08/07/2022	Pension Drawdown - Paid	0.00	2,210.00	0.00	0.00
10/08/2022	Pension Drawdown - Net	0.00	0.00	2,210.00	2,210.00
10/08/2022	Pension Drawdown - Paid	0.00	2,210.00	0.00	0.00
09/09/2022	Pension Drawdown - Net	0.00	0.00	2,210.00	2,210.00
09/09/2022	Pension Drawdown - Paid	0.00	2,210.00	0.00	0.00
10/10/2022	Pension Drawdown - Net	0.00	0.00	1,140.00	1,140.00
10/10/2022	Pension Drawdown - Paid	0.00	1,140.00	0.00	0.00
30/06/2023	Closing Balance	0.00	0.00	0.00	0.00
Other Expenses / Acc	ountancy Fee				
01/07/2022	Opening Balance	0.00	0.00	0.00	0.00
01/05/2023	TRANSACT FUNDS TFR TO SMSF AUSTRALIA PTY	0.00	1,100.00	0.00	1,100.00
30/06/2023	Closing Balance	0.00	0.00	0.00	1,100.00
Other Expenses / Aud	itor Fee				

Date	Description	Quantity	Debits	Credits	Balance
10/08/2022	Pension Drawdown - Gross	0.00	2,210.00	0.00	4,420.00
09/09/2022	Pension Drawdown - Gross	0.00	2,210.00	0.00	6,630.00
10/10/2022	Pension Drawdown - Gross	0.00	1,140.00	0.00	7,770.00
30/06/2023	Closing Balance	0.00	0.00	0.00	7,770.00
01/07/2022	Opening Balance	0.00	0.00	0.00	0.00
08/07/2022	Pension Drawdown - Net	0.00	0.00	2,210.00	2,210.00
08/07/2022	Pension Drawdown - Paid	0.00	2,210.00	0.00	0.00
10/08/2022	Pension Drawdown - Net	0.00	0.00	2,210.00	2,210.00
10/08/2022	Pension Drawdown - Paid	0.00	2,210.00	0.00	0.00
09/09/2022	Pension Drawdown - Net	0.00	0.00	2,210.00	2,210.00
09/09/2022	Pension Drawdown - Paid	0.00	2,210.00	0.00	0.00
10/10/2022	Pension Drawdown - Net	0.00	0.00	1,140.00	1,140.00
10/10/2022	Pension Drawdown - Paid	0.00	1,140.00	0.00	0.00
30/06/2023	Closing Balance	0.00	0.00	0.00	0.00
Other Expenses / Ac	countancy Fee				
01/07/2022	Opening Balance	0.00	0.00	0.00	0.00
01/05/2023	TRANSACT FUNDS TFR TO SMSF AUSTRALIA PTY	0.00	1,100.00	0.00	1,100.00
30/06/2023	Closing Balance	0.00	0.00	0.00	1,100.00
Other Expenses / Au	iditor Fee				



Date	Description	Quantity	Debits	Credits	Balance
01/07/2022	Opening Balance	0.00	0.00	0.00	0.00
01/05/2023	TRANSACT FUNDS TFR TO SMSF AUSTRALIA PTY	0.00	330.00	0.00	330.00
30/06/2023	Closing Balance	0.00	0.00	0.00	330.00
Other Expenses / F	und Administration Fee				
01/07/2022	Opening Balance	0.00	0.00	0.00	0.00
06/04/2023	SUPERCENTRAL SUPERCENT 00189856	0.00	137.50	0.00	137.50
30/06/2023	Closing Balance	0.00	0.00	0.00	137.50
Other Expenses / S	MSF Supervisory Levy				
01/07/2022	Opening Balance	0.00	0.00	0.00	0.00
17/05/2023	ATO ATO004000017634710	0.00	259.00	0.00	259.00
30/06/2023	Closing Balance	0.00	0.00	0.00	259.00
Investments - CBA	Term Deposit maturing 13 May 2023 @ 3.309	% p.a.			
01/07/2022	Opening Balance	0.00	0.00	0.00	0.00
13/02/2023	CHEQUE WITHDRAWAL 000018	230,000.00	230,000.00	0.00	230,000.00
15/05/2023	CBA - NetBank	-230,000.00	0.00	230,000.00	0.00
30/06/2023	Closing Balance	0.00	0.00	0.00	0.00
Investments - CBA	Term Deposit maturing 7 April 2023				
01/07/2022	Opening Balance	0.00	0.00	0.00	0.00
07/10/2022	CHEQUE WITHDRAWAL 000016	250,000.00	250,000.00	0.00	250,000.00

Date	Description	Quantity	Debits	Credits	Balance
07/04/2023	Term Deposit Redemption	-250,000.00	0.00	250,000.00	0.00
30/06/2023	Closing Balance	0.00	0.00	0.00	0.00
Investments - CB	A Term Deposit maturing 7 September 202	23 @ 3.75% p.a.			
01/07/2022	Opening Balance	0.00	0.00	0.00	0.00
07/04/2023	Term Deposit Acquisition	253,490.41	253,490.41	0.00	253,490.41
30/06/2023	Closing Balance	253,490.41	0.00	0.00	253,490.41
Investments - Ma	cquarie Term Deposit				
01/07/2022	Opening Balance	0.00	0.00	0.00	0.00
07/02/2023	Term Deposit Acquisition	202,663.01	202,663.01	0.00	202,663.01
30/06/2023	Closing Balance	202,663.01	0.00	0.00	202,663.01
Investments - Ma	cquarie Term Deposit maturing 07/02/2023	8 @ 2.55% p.a.			
01/07/2022	Opening Balance	0.00	0.00	0.00	0.00
11/08/2022	MACQUARIE BANK MACQUARIE PERSONAL	200,000.00	200,000.00	0.00	200,000.00
07/02/2023	Term Deposit Redemption	-200,000.00	0.00	200,000.00	0.00
30/06/2023	Closing Balance	0.00	0.00	0.00	0.00
Investments - Ma	cquarie Term Deposit maturing 17 May 202	23 @ 3.6% p.a.			
01/07/2022	Opening Balance	0.00	0.00	0.00	0.00
18/11/2022	MACQUARIE BANK MACQUARIE PERSONAL	250,000.00	250,000.00	0.00	250,000.00



Date	Description	Quantity	Debits	Credits	Balance
17/05/2023	MACQUARIE BANK MACQUARIE PERSONAL	-250,000.00	0.00	250,000.00	0.00
30/06/2023	Closing Balance	0.00	0.00	0.00	0.00
Investments - NAB Ter	m Deposit maturing 17 August 2023 @ 4.3	30% p.a.			
01/07/2022	Opening Balance	0.00	0.00	0.00	0.00
19/05/2023	CHEQUE WITHDRAWAL 000019	400,000.00	400,000.00	0.00	400,000.00
30/06/2023	Closing Balance	400,000.00	0.00	0.00	400,000.00
Investments - Bitcoin					
01/07/2022	Opening Balance	1.35	0.00	0.00	56,107.08
26/04/2023	TRANSACT FUNDS TFR TO COINSPOT	0.12	5,000.00	0.00	61,107.08
30/06/2023	Market Value Adjustment	0.00	6,496.52	0.00	67,603.60
30/06/2023	Closing Balance	1.47	0.00	0.00	67,603.60
Investments - Ethereu	m				
01/07/2022	Opening Balance	4.76	0.00	0.00	11,932.16
30/06/2023	Market Value Adjustment	0.00	1,977.29	0.00	13,909.45
30/06/2023	Closing Balance	4.76	0.00	0.00	13,909.45
Cash At Bank - Macquarie CMA					
01/07/2022	Opening Balance	0.00	0.00	0.00	881,377.56
01/07/2022	SMA OPERATIONS SMA00365912	0.00	688.95	0.00	882,066.51
04/07/2022	SMA OPERATIONS SMA00365912	0.00	102.00	0.00	882,168.51



Date	Description	Quantity	Debits	Credits	Balance
05/07/2022	SMA OPERATIONS SMA00365912	0.00	41.22	0.00	882,209.73
08/07/2022	PP TO CBA IM & SE WOODHILL	0.00	0.00	2,210.00	879,999.73
29/07/2022	MACQUARIE CMA INTEREST PAID	0.00	271.26	0.00	880,270.99
01/08/2022	SMA OPERATIONS SMA00365912	0.00	638.18	0.00	880,909.17
10/08/2022	PP TO CBA IM & SE WOODHILL	0.00	0.00	2,210.00	878,699.17
11/08/2022	MACQUARIE BANK MACQUARIE PERSONAL	0.00	0.00	200,000.00	678,699.17
31/08/2022	MACQUARIE CMA INTEREST PAID	0.00	488.89	0.00	679,188.06
09/09/2022	PP TO CBA IM & SE WOODHILL	0.00	0.00	2,210.00	676,978.06
30/09/2022	MACQUARIE CMA INTEREST PAID	0.00	598.53	0.00	677,576.59
04/10/2022	CHEQUE WITHDRAWAL 000016	0.00	0.00	250,000.00	427,576.59
07/10/2022	CHEQUE WITHDRAWAL 000017	0.00	0.00	250,000.00	177,576.59
07/10/2022	TRANSACT FUNDS TFR TO I M & S E WOODHILL	0.00	0.00	1,008.00	176,568.59
10/10/2022	PP TO CBA IM & SE WOODHILL	0.00	0.00	2,210.00	174,358.59
24/10/2022	Vanguard86436888 1314743	0.00	90,000.00	0.00	264,358.59
31/10/2022	MACQUARIE CMA INTEREST PAID	0.00	314.13	0.00	264,672.72
10/11/2022	PP TO CBA IM & SE WOODHILL	0.00	0.00	2,210.00	262,462.72
18/11/2022	MACQUARIE BANK MACQUARIE PERSONAL	0.00	0.00	250,000.00	12,462.72
30/11/2022	MACQUARIE CMA INTEREST PAID	0.00	195.62	0.00	12,658.34



Date	Description	Quantity	Debits	Credits	Balance
08/12/2022 SUSAN WOODHILL From Westpac for Pension		0.00	5,000.00	0.00	17,658.34
08/12/2022	TRANSACT FUNDS TFR TO COINSPOT	0.00	0.00	5,000.00	12,658.34
09/12/2022	PP TO CBA IM & SE WOODHILL	0.00	0.00	2,210.00	10,448.34
28/12/2022	SMA OPERATIONS SMA00365912	0.00	7.42	0.00	10,455.76
30/12/2022	MACQUARIE CMA INTEREST PAID	0.00	16.93	0.00	10,472.69
10/01/2023	PP TO CBA IM & SE WOODHILL	0.00	0.00	2,210.00	8,262.69
31/01/2023	MACQUARIE CMA INTEREST PAID	0.00	15.60	0.00	8,278.29
10/02/2023	PP TO CBA IM & SE WOODHILL	0.00	0.00	2,210.00	6,068.29
10/02/2023	SUSAN WOODHILL From Westpac Acc	0.00	246,760.40	0.00	252,828.69
13/02/2023	CHEQUE WITHDRAWAL 000018	0.00	0.00	230,000.00	22,828.69
28/02/2023	MACQUARIE CMA INTEREST PAID	0.00	66.02	0.00	22,894.71
10/03/2023	PP TO CBA IM & SE WOODHILL	0.00	0.00	2,210.00	20,684.71
31/03/2023	MACQUARIE CMA INTEREST PAID	0.00	38.96	0.00	20,723.67
06/04/2023	PP TO CBA IM & SE WOODHILL	0.00	0.00	2,210.00	18,513.67
06/04/2023	SUPERCENTRAL SUPERCENT 00189856	0.00	0.00	137.50	18,376.17
28/04/2023	MACQUARIE CMA INTEREST PAID	0.00	32.39	0.00	18,408.56
01/05/2023	TRANSACT FUNDS TFR TO SMSF AUSTRALIA PTY	0.00	0.00	1,430.00	16,978.56
02/05/2023	DEPOSIT	0.00	255.74	0.00	17,234.30
09/05/2023	TRANSACT FUNDS TFR TO I M & S E WOODHILL	0.00	0.00	2,500.00	14,734.30



Date	Description	Quantity	Debits	Credits	Balance
10/05/2023	PP TO CBA IM & SE WOODHILL	0.00	0.00	2,210.00	12,524.30
15/05/2023	CBA - NetBank	0.00	231,850.71	0.00	244,375.01
17/05/2023	ATO ATO004000017634710	0.00	1,822.06	0.00	246,197.07
17/05/2023	MACQUARIE BANK MACQUARIE PERSONAL	0.00	254,438.36	0.00	500,635.43
19/05/2023	CHEQUE WITHDRAWAL 000019	0.00	0.00	400,000.00	100,635.43
31/05/2023	MACQUARIE CMA INTEREST PAID	0.00	196.90	0.00	100,832.33
01/06/2023	SMA OPERATIONS SMA00365912	0.00	6.57	0.00	100,838.90
09/06/2023	PP TO CBA IM & SE WOODHILL	0.00	0.00	2,210.00	98,628.90
30/06/2023	MACQUARIE CMA INTEREST PAID	0.00	209.36	0.00	98,838.26
30/06/2023	Closing Balance	0.00	0.00	0.00	98,838.26
Cash At Bank - Pend	ling Withdrawal Account				
01/07/2022	Opening Balance	0.00	0.00	0.00	832.17
01/07/2022	(Dividend) Transfer from Cash Account in preparation for payment on 01/08/2022 (Pay Ref 1332964320)	0.00	104.78	0.00	936.95
01/07/2022	(Dividend) Transfer from Cash Account in preparation for payment on 01/08/2022 (Pay Ref 1332964320)	0.00	343.44	0.00	1,280.39
01/07/2022	Transfer to Main Cash account to fund payment (Pay Ref 1331048373)	0.00	0.00	688.95	591.44
04/07/2022	Transfer to Main Cash account to fund payment (Pay Ref 1331181472)	0.00	0.00	102.00	489.44

Date	Description	Quantity	Debits	Credits	Balance
10/05/2023	PP TO CBA IM & SE WOODHILL	0.00	0.00	2,210.00	12,524.30
15/05/2023	CBA - NetBank	0.00	231,850.71	0.00	244,375.01
17/05/2023	ATO ATO004000017634710	0.00	1,822.06	0.00	246,197.07
17/05/2023	MACQUARIE BANK MACQUARIE PERSONAL	0.00	254,438.36	0.00	500,635.43
19/05/2023	CHEQUE WITHDRAWAL 000019	0.00	0.00	400,000.00	100,635.43
31/05/2023	MACQUARIE CMA INTEREST PAID	0.00	196.90	0.00	100,832.33
01/06/2023	SMA OPERATIONS SMA00365912	0.00	6.57	0.00	100,838.90
09/06/2023	PP TO CBA IM & SE WOODHILL	0.00	0.00	2,210.00	98,628.90
30/06/2023	MACQUARIE CMA INTEREST PAID	0.00	209.36	0.00	98,838.26
30/06/2023	Closing Balance	0.00	0.00	0.00	98,838.26
Cash At Bank - Pendir	ng Withdrawal Account				
01/07/2022	Opening Balance	0.00	0.00	0.00	832.17
01/07/2022	(Dividend) Transfer from Cash Account in preparation for payment on 01/08/2022 (Pay Ref 1332964320)	0.00	104.78	0.00	936.95
01/07/2022	(Dividend) Transfer from Cash Account in preparation for payment on 01/08/2022 (Pay Ref 1332964320)	0.00	343.44	0.00	1,280.39
01/07/2022	Transfer to Main Cash account to fund payment (Pay Ref 1331048373)	0.00	0.00	688.95	591.44
04/07/2022	Transfer to Main Cash account to fund payment (Pay Ref 1331181472)	0.00	0.00	102.00	489.44



Date	Description	Quantity	Debits	Credits	Balance
05/07/2022	(Dividend) Transfer from Cash Account in preparation for payment on 01/08/2022 (Pay Ref 1332964320)	0.00	170.09	0.00	659.53
05/07/2022	Transfer to Main Cash account to fund payment (Pay Ref 1331280789)	0.00	0.00	41.22	618.31
19/07/2022	(Dividend) Transfer from Cash Account in preparation for payment on 01/08/2022 (Pay Ref 1332964320)	0.00	19.87	0.00	638.18
01/08/2022	Transfer to Main Cash account to fund payment (Pay Ref 1332964320)	0.00	0.00	638.18	0.00
28/12/2022	(Residual payout) transfer from cash account in preparation for payment (Pay Ref 1370102340)	0.00	7.42	0.00	7.42
28/12/2022	Transfer to Main Cash account to fund payment (Pay Ref 1370102340)	0.00	0.00	7.42	0.00
01/06/2023	(Residual payout) transfer from cash account in preparation for payment (Pay Ref 1379225421)	0.00	6.57	0.00	6.57
01/06/2023	Transfer to Main Cash account to fund payment (Pay Ref 1379225421)	0.00	0.00	6.57	0.00
30/06/2023	Closing Balance	0.00	0.00	0.00	0.00
Cash At Bank - P	raemium Cash Account				
01/07/2022	Opening Balance	0.00	0.00	0.00	7.42
01/07/2022	ALL Dividend (Pay Ref 1332964320)	0.00	104.78	0.00	112.20
01/07/2022	ANZ Dividend (Pay Ref 1332964320)	0.00	343.44	0.00	455.64
01/07/2022	Dividend payment, paid via Direct Entry, (Ref=1331048373)	0.00	0.00	688.95	233.31

Date	Description	Quantity	Debits	Credits	Balance
05/07/2022	(Dividend) Transfer from Cash Account in preparation for payment on 01/08/2022 (Pay Ref 1332964320)	0.00	170.09	0.00	659.53
05/07/2022	Transfer to Main Cash account to fund payment (Pay Ref 1331280789)	0.00	0.00	41.22	618.31
19/07/2022	(Dividend) Transfer from Cash Account in preparation for payment on 01/08/2022 (Pay Ref 1332964320)	0.00	19.87	0.00	638.18
01/08/2022	Transfer to Main Cash account to fund payment (Pay Ref 1332964320)	0.00	0.00	638.18	0.00
28/12/2022	(Residual payout) transfer from cash account in preparation for payment (Pay Ref 1370102340)	0.00	7.42	0.00	7.42
28/12/2022	Transfer to Main Cash account to fund payment (Pay Ref 1370102340)	0.00	0.00	7.42	0.00
01/06/2023	(Residual payout) transfer from cash account in preparation for payment (Pay Ref 1379225421)	0.00	6.57	0.00	6.57
01/06/2023	Transfer to Main Cash account to fund payment (Pay Ref 1379225421)	0.00	0.00	6.57	0.00
30/06/2023	Closing Balance	0.00	0.00	0.00	0.00
Cash At Bank - Pr	aemium Cash Account				
01/07/2022	Opening Balance	0.00	0.00	0.00	7.42
01/07/2022	ALL Dividend (Pay Ref 1332964320)	0.00	104.78	0.00	112.20
01/07/2022	ANZ Dividend (Pay Ref 1332964320)	0.00	343.44	0.00	455.64
01/07/2022	Dividend payment, paid via Direct Entry, (Ref=1331048373)	0.00	0.00	688.95	233.31



Date	Description	Quantity	Debits	Credits	Balance
01/07/2022	Dividend payment, Transfer to Pending Withdrawal Account in preparation for payment on 01/08/2022 (Pay Ref 1332964320)	0.00	0.00	104.78	338.09
01/07/2022	Dividend payment, Transfer to Pending Withdrawal Account in preparation for payment on 01/08/2022 (Pay Ref 1332964320)	0.00	0.00	343.44	681.53
01/07/2022	Transfer from Pending Withdrawals account to fund payment (Pay Ref 1331048373)	0.00	688.95	0.00	7.42
04/07/2022	Dividend payment, paid via Direct Entry, (Ref=1331181472)	0.00	0.00	102.00	94.58
04/07/2022	Transfer from Pending Withdrawals account to fund payment (Pay Ref 1331181472)	0.00	102.00	0.00	7.42
05/07/2022	Dividend payment, paid via Direct Entry, (Ref=1331280789)	0.00	0.00	41.22	33.80
05/07/2022	Dividend payment, Transfer to Pending Withdrawal Account in preparation for payment on 01/08/2022 (Pay Ref 1332964320)	0.00	0.00	170.09	203.89
05/07/2022	NAB Dividend (Pay Ref 1332964320)	0.00	170.09	0.00	33.80
05/07/2022	Transfer from Pending Withdrawals account to fund payment (Pay Ref 1331280789)	0.00	41.22	0.00	7.42
19/07/2022	1878 Dividend (Pay Ref 1332964320)	0.00	19.87	0.00	27.29
19/07/2022	Dividend payment, Transfer to Pending Withdrawal Account in preparation for payment on 01/08/2022 (Pay Ref 1332964320)	0.00	0.00	19.87	7.42
01/08/2022	Dividend payment, paid via Direct Entry, (Ref=1332964320)	0.00	0.00	638.18	630.76
01/08/2022	Transfer from Pending Withdrawals account to fund payment (Pay Ref 1332964320)	0.00	638.18	0.00	7.42



28/12/2022 Residual payout, transfer to pending withdrawals account in preparation for payment (Pay Ref 1370102340) 0.00 0.00 7.42 0.00 28/12/2022 Transfer from Pending Withdrawals account to preparation for payment (Pay Ref 1370102340) 0.00 7.42 0.00 7.42 0.00 7.42 0.00 7.42 0.00 7.42 0.00 7.42 0.00 7.42 0.00 7.42 0.00 7.42 0.00 0.00 7.42 0.00 7.42 0.00 7.42 0.00 0.00 7.42 0.00 0.00 7.42 0.00 0.00 7.42 0.00 0.00 7.42 0.00 0.0	Date	Description	Quantity	Debits	Credits	Balance
withdrawal account in preparation for payment residue (Pay Ref 1370102340) 0.00 7.42 0.00 7.42 28/12/2022 Transfer from Pending Withdrawals account to Lund payment (Pay Ref 1370102340) 0.00 0.00 7.42 0.00 7.42 0.00 0.00 7.42 0.00 0.00 7.42 0.00	Dale	Description	Quantity	Debits	Credits	Dalance
Ind payment (Pay Ref 1370102340) Indext (Pay Ref 1370102340)	28/12/2022	withdrawal account in preparation for payment	0.00	0.00	7.42	0.00
Intry, (Ref=1370102340) ¹¹ Intry (Ref=1370102340) ¹¹ Intry Intry <thintry< th=""> Intry <thintry< th=""></thintry<></thintry<>	28/12/2022		0.00	7.42	0.00	7.42
Image: Note of the second se	28/12/2022		0.00	0.00	7.42	0.00
Image: Note of the system of the sy	19/04/2023	1878 Ex 27/09/2019 Tax refund	0.00	2.00	0.00	2.00
No. ConstructionNo. C	19/04/2023	6113 Ex 27/09/2019 Tax refund	0.00	2.49	0.00	4.49
withdrawal account in preparation for payment (Pay Ref 1379225421)one can be c	19/04/2023	6302 Ex 27/09/2019 Tax refund	0.00	2.08	0.00	6.57
fund payment (Pay Ref 1379225421)fund payment (Pay Ref 1379225421)01/06/2023Withdrawal from the SMA, paid via Direct Entry, (Ref=1379225421)0.0030/06/2023Closing Balance0.000.000.000.000.000.00	01/06/2023	withdrawal account in preparation for payment	0.00	0.00	6.57	0.00
Entry, (Ref=1379225421) Entry Ref=1379225421) 30/06/2023 Closing Balance 0.00 0.00 0.00	01/06/2023	Transfer from Pending Withdrawals account to fund payment (Pay Ref 1379225421)	0.00	6.57	0.00	6.57
	01/06/2023		0.00	0.00	6.57	0.00
Cash At Bank - Vanguard Cash Account	30/06/2023	Closing Balance	0.00	0.00	0.00	0.00
	Cash At Bank - V	anguard Cash Account				

01/07/2022	Opening Balance	0.00	
02/07/2022	Interest	0.00	
02/08/2022	Interest	0.00	
02/09/2022	Interest	0.00	
04/10/2022	Interest	0.00	
24/10/2022	Withdrawal	0.00	

0.00	0.00	90,101.63
32.36	0.00	90,133.99
109.89	0.00	90,243.88
152.05	0.00	90,395.93
191.94	0.00	90,587.87
0.00	90,000.00	587.87

Date	Description	Quantity	Debits	Credits	Balance
02/11/2022	Interest	0.00	136.26	0.00	724.13
02/12/2022	Interest	0.00	1.19	0.00	725.32
04/01/2023	Interest	0.00	1.68	0.00	727.00
02/02/2023	Interest	0.00	1.44	0.00	728.44
02/03/2023	Interest	0.00	1.51	0.00	729.95
04/04/2023	Interest	0.00	1.89	0.00	731.84
02/05/2023	Interest	0.00	1.54	0.00	733.38
02/06/2023	Interest	0.00	1.86	0.00	735.24
30/06/2023	Closing Balance	0.00	0.00	0.00	735.24
Cash At Bank - Westpac eSaver					

01/07/2022	Opening Balance	0.00	0.00	0.00	0.00
04/10/2022	Deposit Balmain NSW	0.00	250,000.00	0.00	250,000.00
31/10/2022	Interest Paid	0.00	157.19	0.00	250,157.19
31/10/2022	Interest Paid - Introductory	0.00	268.15	0.00	250,425.34
31/10/2022	Withholding Tax 47.00% On Total Interest Paid 425.34	0.00	0.00	199.00	250,226.34
30/11/2022	Interest Paid	0.00	174.81	0.00	250,401.15
30/11/2022	Interest Paid - Introductory	0.00	298.21	0.00	250,699.36
30/11/2022	Withholding Tax 47.00% On Total Interest Paid 473.02	0.00	0.00	222.00	250,477.36
08/12/2022	Withdrawal Online 1237468 Tfr Westpac 55+ For Pension	0.00	0.00	5,000.00	245,477.36



Date	Description	Quantity	Debits	Credits	Balance
30/12/2022	Interest Paid	0.00	172.42	0.00	245,649.78
30/12/2022	Interest Paid - Introductory	0.00	294.14	0.00	245,943.92
30/12/2022	Withholding Tax 47.00% On Total Interest Paid 466.56	0.00	0.00	219.00	245,724.92
31/01/2023	Interest Paid	0.00	183.11	0.00	245,908.03
31/01/2023	Interest Paid - Introductory	0.00	312.37	0.00	246,220.40
31/01/2023	Withholding Tax 47.00% On Total Interest Paid 495.48	0.00	0.00	232.00	245,988.40
07/02/2023	Deposit Tfnwt Refund Sys Tfn Wt Refund- 2020	0.00	872.00	0.00	246,860.40
10/02/2023	Withdrawal Online 1381384 Tfr Westpac 55+ to 55+ and Retired	0.00	0.00	246,760.40	100.00
28/02/2023	Interest Paid	0.00	57.38	0.00	157.38
28/02/2023	Interest Paid - Introductory	0.00	97.89	0.00	255.27
31/03/2023	Interest Paid	0.00	0.20	0.00	255.47
31/03/2023	Interest Paid - Introductory	0.00	0.06	0.00	255.53
28/04/2023	Interest Paid	0.00	0.21	0.00	255.74
01/05/2023	Withdrawal Cash Balmain NSW	0.00	0.00	255.74	0.00
31/05/2023	Interest Paid	0.00	0.02	0.00	0.02
30/06/2023	Closing Balance	0.00	0.00	0.00	0.02
Other Assets - Unset	Other Assets - Unsettled Trades / Acquisitions / Cash and Cash Equivalents / CBA Term Deposit maturing 13 May 2023 @ 3.30% p.a.				
01/07/2022	Opening Balance	0.00	0.00	0.00	0.00



Date	Description	Quantity	Debits	Credits	Balance
13/02/2023	Paid - CHEQUE WITHDRAWAL 000018	0.00	230,000.00	0.00	230,000.00
13/02/2023	CHEQUE WITHDRAWAL 000018	0.00	0.00	230,000.00	0.00
30/06/2023	Closing Balance	0.00	0.00	0.00	0.00
Other Assets - Unsett	led Trades / Acquisitions / Cash and Cash	Equivalents / CBA Term	Deposit maturing 7 April 2023		
01/07/2022	Opening Balance	0.00	0.00	0.00	0.00
07/10/2022	Paid - CHEQUE WITHDRAWAL 000016	0.00	250,000.00	0.00	250,000.00
07/10/2022	CHEQUE WITHDRAWAL 000016	0.00	0.00	250,000.00	0.00
30/06/2023	Closing Balance	0.00	0.00	0.00	0.00
Other Assets - Unsett	led Trades / Acquisitions / Cash and Cash	Equivalents / CBA Term	Deposit maturing 7 Septembe	er 2023 @ 3.75% p.a.	
01/07/2022	Opening Balance	0.00	0.00	0.00	0.00
07/04/2023	Paid - Term Deposit Acquisition	0.00	3,490.41	0.00	3,490.41
07/04/2023	Paid - Term Deposit Acquisition	0.00	250,000.00	0.00	253,490.41
07/04/2023	Term Deposit Acquisition	0.00	0.00	253,490.41	0.00
30/06/2023	Closing Balance	0.00	0.00	0.00	0.00
Other Assets - Unsett	led Trades / Acquisitions / Cash and Cash	Equivalents / Macquarie	Term Deposit		
01/07/2022	Opening Balance	0.00	0.00	0.00	0.00
07/02/2023	Paid - Term Deposit Acquisition	0.00	2,663.01	0.00	2,663.01
07/02/2023	Paid - Term Deposit Acquisition	0.00	200,000.00	0.00	202,663.01
07/02/2023	Term Deposit Acquisition	0.00	0.00	202,663.01	0.00
30/06/2023	Closing Balance	0.00	0.00	0.00	0.00



Date	Description	Quantity	Debits	Credits	Balance			
	Other Assets - Unsettled Trades / Acquisitions / Cash and Cash Equivalents / Macquarie Term Deposit maturing 07/02/2023 @ 2.55% p.a.							
01/07/2022	Opening Balance	0.00	0.00	0.00	0.00			
11/08/2022	Paid - MACQUARIE BANK MACQUARIE PERSONAL	0.00	200,000.00	0.00	200,000.00			
11/08/2022	MACQUARIE BANK MACQUARIE PERSONAL	0.00	0.00	200,000.00	0.00			
30/06/2023	Closing Balance	0.00	0.00	0.00	0.00			
Other Assets - Unsett	ed Trades / Acquisitions / Cash and Cash	Equivalents / Macquarie	Term Deposit maturing 17 Ma	y 2023 @ 3.6% p.a.				
01/07/2022	Opening Balance	0.00	0.00	0.00	0.00			
18/11/2022	Paid - MACQUARIE BANK MACQUARIE PERSONAL	0.00	250,000.00	0.00	250,000.00			
18/11/2022	MACQUARIE BANK MACQUARIE PERSONAL	0.00	0.00	250,000.00	0.00			
30/06/2023	Closing Balance	0.00	0.00	0.00	0.00			
Other Assets - Unsett	ed Trades / Acquisitions / Cash and Cash	Equivalents / NAB Term	Deposit maturing 17 August 2	2023 @ 4.30% p.a.				
01/07/2022	Opening Balance	0.00	0.00	0.00	0.00			
19/05/2023	Paid - CHEQUE WITHDRAWAL 000019	0.00	400,000.00	0.00	400,000.00			
19/05/2023	CHEQUE WITHDRAWAL 000019	0.00	0.00	400,000.00	0.00			
30/06/2023	Closing Balance	0.00	0.00	0.00	0.00			
Other Assets - Unsett	Other Assets - Unsettled Trades / Acquisitions / Other Assets / Bitcoin							
01/07/2022	Opening Balance	0.00	0.00	0.00	0.00			
08/12/2022	TRANSACT FUNDS TFR TO COINSPOT	0.00	5,000.00	0.00	5,000.00			



Date	Description	Quantity	Debits	Credits	Balance		
26/04/2023	TRANSACT FUNDS TFR TO COINSPOT	0.00	0.00	5,000.00	0.00		
30/06/2023	Closing Balance	0.00	0.00	0.00	0.00		
Other Assets - Unsettled Trades / Disposals / Cash and Cash Equivalents / CBA Term Deposit maturing 13 May 2023 @ 3.30% p.a.							
01/07/2022	Opening Balance	0.00	0.00	0.00	0.00		
15/05/2023	Paid - CBA - NetBank	0.00	0.00	230,000.00	230,000.00		
15/05/2023	CBA - NetBank	0.00	230,000.00	0.00	0.00		
30/06/2023	Closing Balance	0.00	0.00	0.00	0.00		
Other Assets - Unsettled Trades / Disposals / Cash and Cash Equivalents / CBA Term Deposit maturing 7 April 2023							
01/07/2022	Opening Balance	0.00	0.00	0.00	0.00		
07/04/2023	Paid - Term Deposit Redemption	0.00	0.00	250,000.00	250,000.00		
07/04/2023	Term Deposit Redemption	0.00	250,000.00	0.00	0.00		
30/06/2023	Closing Balance	0.00	0.00	0.00	0.00		
Other Assets - Uns	settled Trades / Disposals / Cash and Cash B	Equivalents / Macquarie T	erm Deposit maturing 07/02/202	.3 @ 2.55% p.a.			
01/07/2022	Opening Balance	0.00	0.00	0.00	0.00		
07/02/2023	Paid - Term Deposit Redemption	0.00	0.00	200,000.00	200,000.00		
07/02/2023	Term Deposit Redemption	0.00	200,000.00	0.00	0.00		
30/06/2023	Closing Balance	0.00	0.00	0.00	0.00		
Other Assets - Uns	settled Trades / Disposals / Cash and Cash B	Equivalents / Macquarie T	erm Deposit maturing 17 May 2	023 @ 3.6% p.a.			
01/07/2022	Opening Balance	0.00	0.00	0.00	0.00		

Date	Description	Quantity	Debits	Credits	Balance			
26/04/2023	TRANSACT FUNDS TFR TO COINSPOT	0.00	0.00	5,000.00	0.00			
30/06/2023	Closing Balance	0.00	0.00	0.00	0.00			
Other Assets - Unsettled Trades / Disposals / Cash and Cash Equivalents / CBA Term Deposit maturing 13 May 2023 @ 3.30% p.a.								
01/07/2022	Opening Balance	0.00	0.00	0.00	0.00			
15/05/2023	Paid - CBA - NetBank	0.00	0.00	230,000.00	230,000.00			
15/05/2023	CBA - NetBank	0.00	230,000.00	0.00	0.00			
30/06/2023	Closing Balance	0.00	0.00	0.00	0.00			
Other Assets - Unsettled Trades / Disposals / Cash and Cash Equivalents / CBA Term Deposit maturing 7 April 2023								
01/07/2022	Opening Balance	0.00	0.00	0.00	0.00			
07/04/2023	Paid - Term Deposit Redemption	0.00	0.00	250,000.00	250,000.00			
07/04/2023	Term Deposit Redemption	0.00	250,000.00	0.00	0.00			
30/06/2023	Closing Balance	0.00	0.00	0.00	0.00			
Other Assets - Unsettle	ed Trades / Disposals / Cash and Cash Ed	quivalents / Macquarie Te	rm Deposit maturing 07/02/20	23 @ 2.55% p.a.				
01/07/2022	Opening Balance	0.00	0.00	0.00	0.00			
07/02/2023	Paid - Term Deposit Redemption	0.00	0.00	200,000.00	200,000.00			
07/02/2023	Term Deposit Redemption	0.00	200,000.00	0.00	0.00			
30/06/2023	Closing Balance	0.00	0.00	0.00	0.00			
Other Assets - Unsettle	ed Trades / Disposals / Cash and Cash Ed	quivalents / Macquarie Te	rm Deposit maturing 17 May 2	2023 @ 3.6% p.a.				
01/07/2022	Opening Balance	0.00	0.00	0.00	0.00			
01/07/2022	Opening Balance	0.00	0.00	0.00	0.00			

Date	Description	Quantity	Debits	Credits	Balance			
26/04/2023	TRANSACT FUNDS TFR TO COINSPOT	0.00	0.00	5,000.00	0.00			
30/06/2023	Closing Balance	0.00	0.00	0.00	0.00			
Other Assets - Unsettled Trades / Disposals / Cash and Cash Equivalents / CBA Term Deposit maturing 13 May 2023 @ 3.30% p.a.								
01/07/2022	Opening Balance	0.00	0.00	0.00	0.00			
15/05/2023	Paid - CBA - NetBank	0.00	0.00	230,000.00	230,000.00			
15/05/2023	CBA - NetBank	0.00	230,000.00	0.00	0.00			
30/06/2023	Closing Balance	0.00	0.00	0.00	0.00			
Other Assets - Unse	ttled Trades / Disposals / Cash and Cash Ed	quivalents / CBA Term De	eposit maturing 7 April 2023					
01/07/2022	Opening Balance	0.00	0.00	0.00	0.00			
07/04/2023	Paid - Term Deposit Redemption	0.00	0.00	250,000.00	250,000.00			
07/04/2023	Term Deposit Redemption	0.00	250,000.00	0.00	0.00			
30/06/2023	Closing Balance	0.00	0.00	0.00	0.00			
Other Assets - Unse	ttled Trades / Disposals / Cash and Cash Ed	quivalents / Macquarie Te	erm Deposit maturing 07/02/20	23 @ 2.55% p.a.				
01/07/2022	Opening Balance	0.00	0.00	0.00	0.00			
07/02/2023	Paid - Term Deposit Redemption	0.00	0.00	200,000.00	200,000.00			
07/02/2023	Term Deposit Redemption	0.00	200,000.00	0.00	0.00			
30/06/2023	Closing Balance	0.00	0.00	0.00	0.00			
Other Assets - Unse	ttled Trades / Disposals / Cash and Cash Ed	quivalents / Macquarie Te	erm Deposit maturing 17 May 2	2023 @ 3.6% p.a.				
01/07/2022	Opening Balance	0.00	0.00	0.00	0.00			

Date	Description	Quantity	Debits	Credits	Balance		
26/04/2023	TRANSACT FUNDS TFR TO COINSPOT	0.00	0.00	5,000.00	0.00		
30/06/2023	Closing Balance	0.00	0.00	0.00	0.00		
Other Assets - Un	settled Trades / Disposals / Cash and Cash E	quivalents / CBA Term De	eposit maturing 13 May 2023 @	2 3.30% p.a.			
01/07/2022	Opening Balance	0.00	0.00	0.00	0.00		
15/05/2023	Paid - CBA - NetBank	0.00	0.00	230,000.00	230,000.00		
15/05/2023	CBA - NetBank	0.00	230,000.00	0.00	0.00		
30/06/2023	Closing Balance	0.00	0.00	0.00	0.00		
Other Assets - Unsettled Trades / Disposals / Cash and Cash Equivalents / CBA Term Deposit maturing 7 April 2023							
01/07/2022	Opening Balance	0.00	0.00	0.00	0.00		
07/04/2023	Paid - Term Deposit Redemption	0.00	0.00	250,000.00	250,000.00		
07/04/2023	Term Deposit Redemption	0.00	250,000.00	0.00	0.00		
30/06/2023	Closing Balance	0.00	0.00	0.00	0.00		
Other Assets - Una	settled Trades / Disposals / Cash and Cash E	quivalents / Macquarie Te	erm Deposit maturing 07/02/202	23 @ 2.55% p.a.			
01/07/2022	Opening Balance	0.00	0.00	0.00	0.00		
07/02/2023	Paid - Term Deposit Redemption	0.00	0.00	200,000.00	200,000.00		
07/02/2023	Term Deposit Redemption	0.00	200,000.00	0.00	0.00		
30/06/2023	Closing Balance	0.00	0.00	0.00	0.00		
Other Assets - Un	settled Trades / Disposals / Cash and Cash E	quivalents / Macquarie Te	erm Deposit maturing 17 May 2	023 @ 3.6% p.a.			
01/07/2022	Opening Balance	0.00	0.00	0.00	0.00		

01/07/2022	Opening Balance	0.00	



Date	Description	Quantity	Debits	Credits	Balance
17/05/2023	Paid - MACQUARIE BANK MACQUARIE PERSONAL	0.00	0.00	250,000.00	250,000.00
17/05/2023	MACQUARIE BANK MACQUARIE PERSONAL	0.00	250,000.00	0.00	0.00
30/06/2023	Closing Balance	0.00	0.00	0.00	0.00
Other Assets - Receiva	ables / Investment Income Receivable / D	ividends / Shares in Liste	ed Companies / ANZ Group Hold	ings Limited	
01/07/2022	Opening Balance	0.00	0.00	0.00	0.00
01/07/2022	ANZ Dividend (Pay Ref 1332964320)	0.00	0.00	343.44	343.44
01/07/2022	ANZ Dividend (Pay Ref 1332964320)	0.00	343.44	0.00	0.00
30/06/2023	Closing Balance	0.00	0.00	0.00	0.00
Other Assets - Receiva	ables / Investment Income Receivable / D	ividends / Shares in Liste	ed Companies / Aristocrat Leisu	re Limited	
01/07/2022	Opening Balance	0.00	0.00	0.00	0.00
01/07/2022	ALL AUD 0.26 FRANKED, 30% CTR, DRP SUSP	0.00	0.00	104.78	104.78
01/07/2022	ALL AUD 0.26 FRANKED, 30% CTR, DRP SUSP	0.00	104.78	0.00	0.00
30/06/2023	Closing Balance	0.00	0.00	0.00	0.00
Other Assets - Receiva	ables / Investment Income Receivable / D	ividends / Shares in Liste	ed Companies / National Austral	ia Bank Limited	
01/07/2022	Opening Balance	0.00	0.00	0.00	0.00
05/07/2022	NAB Dividend (Pay Ref 1332964320)	0.00	0.00	170.09	170.09
05/07/2022	NAB Dividend (Pay Ref 1332964320)	0.00	170.09	0.00	0.00
30/06/2023	Closing Balance	0.00	0.00	0.00	0.00



Date	Description	Quantity	Debits	Credits	Balance
Other Assets - Receiv	ables / Investment Income Receivable /	Foreign Income / Fore	eign Dividend / Shares in Listed Com	panies - Foreign / Amada Hol	ldings Co.Ltd
01/07/2022	Opening Balance	0.00	0.00	0.00	0.00
19/04/2023	6113 Ex 27/09/2019 Tax refund	0.00	0.00	2.49	2.49
19/04/2023	6113 Ex 27/09/2019 Tax refund	0.00	2.49	0.00	0.00
30/06/2023	Closing Balance	0.00	0.00	0.00	0.00
Other Assets - Receiv	ables / Investment Income Receivable /	Foreign Income / Fore	eign Dividend / Shares in Listed Com	panies - Foreign / Daito Trust	t Construction Co Ltd
01/07/2022	Opening Balance	0.00	0.00	0.00	0.00
19/07/2022	1878 Dividend (Pay Ref 1332964320)	0.00	0.00	19.87	19.87
19/07/2022	1878 Dividend (Pay Ref 1332964320)	0.00	19.87	0.00	0.00
19/04/2023	1878 Ex 27/09/2019 Tax refund	0.00	0.00	2.00	2.00
19/04/2023	1878 Ex 27/09/2019 Tax refund	0.00	2.00	0.00	0.00
30/06/2023	Closing Balance	0.00	0.00	0.00	0.00
Other Assets - Receiv	ables / Investment Income Receivable /	Foreign Income / Fore	eign Dividend / Shares in Listed Com	panies - Foreign / Sumitomo	Heavy Industries Ltd.
01/07/2022	Opening Balance	0.00	0.00	0.00	0.00
19/04/2023	6302 Ex 27/09/2019 Tax refund	0.00	0.00	2.08	2.08
19/04/2023	6302 Ex 27/09/2019 Tax refund	0.00	2.08	0.00	0.00
30/06/2023	Closing Balance	0.00	0.00	0.00	0.00
Other Assets - Receiv	ables / Investment Income Receivable /	Interest / Cash and Ca	ash Equivalents / CBA Term Deposit	maturing 13 May 2023 @ 3.30	0% p.a.
01/07/2022	Opening Balance	0.00	0.00	0.00	0.00
15/05/2023	CBA - NetBank	0.00	0.00	1,850.71	1,850.71



Date	Description	Quantity	Debits	Credits	Balance
15/05/2023	CBA - NetBank	0.00	1,850.71	0.00	0.00
30/06/2023	Closing Balance	0.00	0.00	0.00	0.00
Other Assets - Receiva	ables / Investment Income Receivable / Int	erest / Cash and Cash E	quivalents / CBA Term Deposi	t maturing 7 April 2023	
01/07/2022	Opening Balance	0.00	0.00	0.00	0.00
07/04/2023	Investment Income	0.00	0.00	3,490.41	3,490.41
07/04/2023	Investment Income	0.00	3,490.41	0.00	0.00
30/06/2023	Closing Balance	0.00	0.00	0.00	0.00
Other Assets - Receivables / Investment Income Receivable / Interest / Cash and Cash Equivalents / Macquarie Term Deposit maturing 07/02/2023 @ 2.55% p.a.					2.55% p.a.
01/07/2022	Opening Balance	0.00	0.00	0.00	0.00
07/02/2023	Investment Income	0.00	0.00	2,663.01	2,663.01
07/02/2023	Investment Income	0.00	2,663.01	0.00	0.00
30/06/2023	Closing Balance	0.00	0.00	0.00	0.00
Other Assets - Receiva	ables / Investment Income Receivable / Int	erest / Cash and Cash E	quivalents / Macquarie Term D	eposit maturing 17 May 2023	@ 3.6% p.a.
01/07/2022	Opening Balance	0.00	0.00	0.00	0.00
17/05/2023	MACQUARIE BANK MACQUARIE PERSONAL	0.00	0.00	4,438.36	4,438.36
17/05/2023	MACQUARIE BANK MACQUARIE PERSONAL	0.00	4,438.36	0.00	0.00
30/06/2023	Closing Balance	0.00	0.00	0.00	0.00
Other Assets - Receiva	ables / Investment Income Receivable / Int	erest / Macquarie CMA			
01/07/2022	Opening Balance	0.00	0.00	0.00	0.00

Date	Description	Quantity	Debits	Credits	Balance
15/05/2023	CBA - NetBank	0.00	1,850.71	0.00	0.00
30/06/2023	Closing Balance	0.00	0.00	0.00	0.00
Other Assets - Receiv	ables / Investment Income Receivable / Int	erest / Cash and Cash E	quivalents / CBA Term Deposit	t maturing 7 April 2023	
01/07/2022	Opening Balance	0.00	0.00	0.00	0.00
07/04/2023	Investment Income	0.00	0.00	3,490.41	3,490.41
07/04/2023	Investment Income	0.00	3,490.41	0.00	0.00
30/06/2023	Closing Balance	0.00	0.00	0.00	0.00
Other Assets - Receiv	ables / Investment Income Receivable / Int	erest / Cash and Cash E	quivalents / Macquarie Term D	eposit maturing 07/02/2023 @	2.55% p.a.
01/07/2022	Opening Balance	0.00	0.00	0.00	0.00
07/02/2023	Investment Income	0.00	0.00	2,663.01	2,663.01
07/02/2023	Investment Income	0.00	2,663.01	0.00	0.00
30/06/2023	Closing Balance	0.00	0.00	0.00	0.00
Other Assets - Receiv	ables / Investment Income Receivable / Int	erest / Cash and Cash E	quivalents / Macquarie Term D	eposit maturing 17 May 2023	@ 3.6% p.a.
01/07/2022	Opening Balance	0.00	0.00	0.00	0.00
17/05/2023	MACQUARIE BANK MACQUARIE PERSONAL	0.00	0.00	4,438.36	4,438.36
17/05/2023	MACQUARIE BANK MACQUARIE PERSONAL	0.00	4,438.36	0.00	0.00
30/06/2023	Closing Balance	0.00	0.00	0.00	0.00
Other Assets - Receiv	ables / Investment Income Receivable / Int	erest / Macquarie CMA			
01/07/2022	Opening Balance	0.00	0.00	0.00	0.00

Date	Description	Quantity	Debits	Credits	Balance
15/05/2023	CBA - NetBank	0.00	1,850.71	0.00	0.00
30/06/2023	Closing Balance	0.00	0.00	0.00	0.00
Other Assets - Receiva	ables / Investment Income Receivable	/ Interest / Cash and Cash E	quivalents / CBA Term Deposi	t maturing 7 April 2023	
01/07/2022	Opening Balance	0.00	0.00	0.00	0.00
07/04/2023	Investment Income	0.00	0.00	3,490.41	3,490.41
07/04/2023	Investment Income	0.00	3,490.41	0.00	0.00
30/06/2023	Closing Balance	0.00	0.00	0.00	0.00
Other Assets - Receivables / Investment Income Receivable / Interest / Cash and Cash Equivalents / Macquarie Term Deposit maturing 07/02/2023 @ 2.55% p.a.					
01/07/2022	Opening Balance	0.00	0.00	0.00	0.00
07/02/2023	Investment Income	0.00	0.00	2,663.01	2,663.01
07/02/2023	Investment Income	0.00	2,663.01	0.00	0.00
30/06/2023	Closing Balance	0.00	0.00	0.00	0.00
Other Assets - Receiva	ables / Investment Income Receivable	/ Interest / Cash and Cash E	Equivalents / Macquarie Term D	eposit maturing 17 May 2023	@ 3.6% p.a.
01/07/2022	Opening Balance	0.00	0.00	0.00	0.00
17/05/2023	MACQUARIE BANK MACQUARIE PERSONAL	0.00	0.00	4,438.36	4,438.36
17/05/2023	MACQUARIE BANK MACQUARIE PERSONAL	0.00	4,438.36	0.00	0.00
30/06/2023	Closing Balance	0.00	0.00	0.00	0.00
Other Assets - Receiva	ables / Investment Income Receivable	/ Interest / Macquarie CMA			
01/07/2022	Opening Balance	0.00	0.00	0.00	0.00

Date	Description	Quantity	Debits	Credits	Balance
15/05/2023	CBA - NetBank	0.00	1,850.71	0.00	0.00
30/06/2023	Closing Balance	0.00	0.00	0.00	0.00
Other Assets - Receiva	ables / Investment Income Receivable / Inte	erest / Cash and Cash E	quivalents / CBA Term Deposi	t maturing 7 April 2023	
01/07/2022	Opening Balance	0.00	0.00	0.00	0.00
07/04/2023	Investment Income	0.00	0.00	3,490.41	3,490.41
07/04/2023	Investment Income	0.00	3,490.41	0.00	0.00
30/06/2023	Closing Balance	0.00	0.00	0.00	0.00
Other Assets - Receivables / Investment Income Receivable / Interest / Cash and Cash Equivalents / Macquarie Term Deposit maturing 07/02/2023 @ 2.55% p.a.					2.55% p.a.
01/07/2022	Opening Balance	0.00	0.00	0.00	0.00
07/02/2023	Investment Income	0.00	0.00	2,663.01	2,663.01
07/02/2023	Investment Income	0.00	2,663.01	0.00	0.00
30/06/2023	Closing Balance	0.00	0.00	0.00	0.00
Other Assets - Receiva	ables / Investment Income Receivable / Inte	erest / Cash and Cash E	quivalents / Macquarie Term D	Deposit maturing 17 May 2023	@ 3.6% p.a.
01/07/2022	Opening Balance	0.00	0.00	0.00	0.00
17/05/2023	MACQUARIE BANK MACQUARIE PERSONAL	0.00	0.00	4,438.36	4,438.36
17/05/2023	MACQUARIE BANK MACQUARIE PERSONAL	0.00	4,438.36	0.00	0.00
30/06/2023	Closing Balance	0.00	0.00	0.00	0.00
Other Assets - Receiva	ables / Investment Income Receivable / Inte	erest / Macquarie CMA			
01/07/2022	Opening Balance	0.00	0.00	0.00	0.00

Date	Description	Quantity	Debits	Credits	Balance
15/05/2023	CBA - NetBank	0.00	1,850.71	0.00	0.00
30/06/2023	Closing Balance	0.00	0.00	0.00	0.00
Other Assets - Receiva	ables / Investment Income Receivable / Int	erest / Cash and Cash E	quivalents / CBA Term Deposit	t maturing 7 April 2023	
01/07/2022	Opening Balance	0.00	0.00	0.00	0.00
07/04/2023	Investment Income	0.00	0.00	3,490.41	3,490.41
07/04/2023	Investment Income	0.00	3,490.41	0.00	0.00
30/06/2023	Closing Balance	0.00	0.00	0.00	0.00
Other Assets - Receiva	ables / Investment Income Receivable / Inte	erest / Cash and Cash E	quivalents / Macquarie Term D	eposit maturing 07/02/2023 @	2.55% p.a.
01/07/2022	Opening Balance	0.00	0.00	0.00	0.00
07/02/2023	Investment Income	0.00	0.00	2,663.01	2,663.01
07/02/2023	Investment Income	0.00	2,663.01	0.00	0.00
30/06/2023	Closing Balance	0.00	0.00	0.00	0.00
Other Assets - Receiva	ables / Investment Income Receivable / Inte	erest / Cash and Cash E	quivalents / Macquarie Term D	eposit maturing 17 May 2023	@ 3.6% p.a.
01/07/2022	Opening Balance	0.00	0.00	0.00	0.00
17/05/2023	MACQUARIE BANK MACQUARIE PERSONAL	0.00	0.00	4,438.36	4,438.36
17/05/2023	MACQUARIE BANK MACQUARIE PERSONAL	0.00	4,438.36	0.00	0.00
30/06/2023	Closing Balance	0.00	0.00	0.00	0.00
Other Assets - Receiva	ables / Investment Income Receivable / Int	erest / Macquarie CMA			
01/07/2022	Opening Balance	0.00	0.00	0.00	0.00



Date	Description	Quantity	Debits	Credits	Balance
29/07/2022	MACQUARIE CMA INTEREST PAID	0.00	0.00	271.26	271.26
29/07/2022	MACQUARIE CMA INTEREST PAID	0.00	271.26	0.00	0.00
31/08/2022	MACQUARIE CMA INTEREST PAID	0.00	0.00	488.89	488.89
31/08/2022	MACQUARIE CMA INTEREST PAID	0.00	488.89	0.00	0.00
30/09/2022	MACQUARIE CMA INTEREST PAID	0.00	0.00	598.53	598.53
30/09/2022	MACQUARIE CMA INTEREST PAID	0.00	598.53	0.00	0.00
31/10/2022	MACQUARIE CMA INTEREST PAID	0.00	0.00	314.13	314.13
31/10/2022	MACQUARIE CMA INTEREST PAID	0.00	314.13	0.00	0.00
30/11/2022	MACQUARIE CMA INTEREST PAID	0.00	0.00	195.62	195.62
30/11/2022	MACQUARIE CMA INTEREST PAID	0.00	195.62	0.00	0.00
30/12/2022	MACQUARIE CMA INTEREST PAID	0.00	0.00	16.93	16.93
30/12/2022	MACQUARIE CMA INTEREST PAID	0.00	16.93	0.00	0.00
31/01/2023	MACQUARIE CMA INTEREST PAID	0.00	0.00	15.60	15.60
31/01/2023	MACQUARIE CMA INTEREST PAID	0.00	15.60	0.00	0.00
28/02/2023	MACQUARIE CMA INTEREST PAID	0.00	0.00	66.02	66.02
28/02/2023	MACQUARIE CMA INTEREST PAID	0.00	66.02	0.00	0.00
31/03/2023	MACQUARIE CMA INTEREST PAID	0.00	0.00	38.96	38.96
31/03/2023	MACQUARIE CMA INTEREST PAID	0.00	38.96	0.00	0.00
28/04/2023	MACQUARIE CMA INTEREST PAID	0.00	0.00	32.39	32.39
28/04/2023	MACQUARIE CMA INTEREST PAID	0.00	32.39	0.00	0.00

Date	Description	Quantity	Debits	Credits	Balance
31/05/2023	MACQUARIE CMA INTEREST PAID	0.00	0.00	196.90	196.90
31/05/2023	MACQUARIE CMA INTEREST PAID	0.00	196.90	0.00	0.00
30/06/2023	MACQUARIE CMA INTEREST PAID	0.00	0.00	209.36	209.36
30/06/2023	MACQUARIE CMA INTEREST PAID	0.00	209.36	0.00	0.00
30/06/2023	Closing Balance	0.00	0.00	0.00	0.00
Other Assets - Rece	ivables / Investment Income Receivable	/ Interest / Vanguard Cash /	Account		
01/07/2022	Opening Balance	0.00	0.00	0.00	0.00
02/07/2022	Interest	0.00	0.00	32.36	32.36
02/07/2022	Interest	0.00	32.36	0.00	0.00
02/08/2022	Interest	0.00	0.00	109.89	109.89
02/08/2022	Interest	0.00	109.89	0.00	0.00
02/09/2022	Interest	0.00	0.00	152.05	152.05
02/09/2022	Interest	0.00	152.05	0.00	0.00
04/10/2022	Interest	0.00	0.00	191.94	191.94
04/10/2022	Interest	0.00	191.94	0.00	0.00
02/11/2022	Interest	0.00	0.00	136.26	136.26
02/11/2022	Interest	0.00	136.26	0.00	0.00
02/12/2022	Interest	0.00	0.00	1.19	1.19
02/12/2022	Interest	0.00	1.19	0.00	0.00
04/01/2023	Interest	0.00	0.00	1.68	1.68

Date	Description	Quantity	Debits	Credits	Balance
31/05/2023	MACQUARIE CMA INTEREST PAID	0.00	0.00	196.90	196.90
31/05/2023	MACQUARIE CMA INTEREST PAID	0.00	196.90	0.00	0.00
30/06/2023	MACQUARIE CMA INTEREST PAID	0.00	0.00	209.36	209.36
30/06/2023	MACQUARIE CMA INTEREST PAID	0.00	209.36	0.00	0.00
30/06/2023	Closing Balance	0.00	0.00	0.00	0.00
Other Assets - Receiva	ables / Investment Income Receivable / Inte	erest / Vanguard Cash A	ccount		
01/07/2022	Opening Balance	0.00	0.00	0.00	0.00
02/07/2022	Interest	0.00	0.00	32.36	32.36
02/07/2022	Interest	0.00	32.36	0.00	0.00
02/08/2022	Interest	0.00	0.00	109.89	109.89
02/08/2022	Interest	0.00	109.89	0.00	0.00
02/09/2022	Interest	0.00	0.00	152.05	152.05
02/09/2022	Interest	0.00	152.05	0.00	0.00
04/10/2022	Interest	0.00	0.00	191.94	191.94
04/10/2022	Interest	0.00	191.94	0.00	0.00
02/11/2022	Interest	0.00	0.00	136.26	136.26
02/11/2022	Interest	0.00	136.26	0.00	0.00
02/12/2022	Interest	0.00	0.00	1.19	1.19
02/12/2022	Interest	0.00	1.19	0.00	0.00
04/01/2023	Interest	0.00	0.00	1.68	1.68



Date	Description	Quantity	Debits	Credits	Balance
04/01/2023	Interest	0.00	1.68	0.00	0.00
02/02/2023	Interest	0.00	0.00	1.44	1.44
02/02/2023	Interest	0.00	1.44	0.00	0.00
02/03/2023	Interest	0.00	0.00	1.51	1.51
02/03/2023	Interest	0.00	1.51	0.00	0.00
04/04/2023	Interest	0.00	0.00	1.89	1.89
04/04/2023	Interest	0.00	1.89	0.00	0.00
02/05/2023	Interest	0.00	0.00	1.54	1.54
02/05/2023	Interest	0.00	1.54	0.00	0.00
02/06/2023	Interest	0.00	0.00	1.86	1.86
02/06/2023	Interest	0.00	1.86	0.00	0.00
30/06/2023	Closing Balance	0.00	0.00	0.00	0.00
Other Assets - Re	eceivables / Investment Income Receivab	ole / Interest / Westpac eSaver			
01/07/2022	Opening Balance	0.00	0.00	0.00	0.00
31/10/2022	Interest Paid - Introductory	0.00	0.00	226.34	226.34
31/10/2022	Interest Paid - Introductory	0.00	226.34	0.00	0.00

01/07/2022	Opening Balance	0.00	
31/10/2022	Interest Paid - Introductory	0.00	
31/10/2022	Interest Paid - Introductory	0.00	
30/11/2022	Interest Paid - Introductory	0.00	
30/11/2022	Interest Paid - Introductory	0.00	
30/12/2022	Interest Paid - Introductory	0.00	
30/12/2022	Interest Paid - Introductory	0.00	
30/12/2022	Interest Paid - Introductory	0.00	

0.00	0.00	
251.02	251.02	0.00
0.00	0.00	251.02
247.56	247.56	0.00
0.00	0.00	247.56

Date	Description	Quantity	Debits	Credits	Balance
31/01/2023	Interest Paid - Introductory	0.00	0.00	263.48	263.48
31/01/2023	Interest Paid - Introductory	0.00	263.48	0.00	0.00
07/02/2023	Deposit Tfnwt Refund Sys Tfn Wt Refund- 2020	0.00	0.00	872.00	872.00
07/02/2023	Deposit Tfnwt Refund Sys Tfn Wt Refund- 2020	0.00	872.00	0.00	0.00
28/02/2023	Interest Paid	0.00	0.00	57.38	57.38
28/02/2023	Interest Paid	0.00	57.38	0.00	0.00
28/02/2023	Interest Paid - Introductory	0.00	0.00	97.89	97.89
28/02/2023	Interest Paid - Introductory	0.00	97.89	0.00	0.00
31/03/2023	Interest Paid	0.00	0.00	0.20	0.20
31/03/2023	Interest Paid	0.00	0.20	0.00	0.00
31/03/2023	Interest Paid - Introductory	0.00	0.00	0.06	0.06
31/03/2023	Interest Paid - Introductory	0.00	0.06	0.00	0.00
28/04/2023	Interest Paid	0.00	0.00	0.21	0.21
28/04/2023	Interest Paid	0.00	0.21	0.00	0.00
31/05/2023	Interest Paid	0.00	0.00	0.02	0.02
31/05/2023	Interest Paid	0.00	0.02	0.00	0.00
30/06/2023	Closing Balance	0.00	0.00	0.00	0.00
Other Assets - Currer	nt Tax Assets / Income Tax Payable				
01/07/2022	Opening Balance	0.00	0.00	0.00	0.00

Date	Description	Quantity	Debits	Credits	Balance
01/07/2022	Fund Tax Finalisation	0.00	2,080.46	0.00	2,080.46
17/05/2023	ATO ATO004000017634710	0.00	0.00	2,080.46	0.00
30/06/2023	Closing Balance	0.00	0.00	0.00	0.00
Other Assets - Curre	ent Tax Assets / Cash At Bank / Westpac e	Saver			
01/07/2022	Opening Balance	0.00	0.00	0.00	0.00
31/10/2022	Interest Paid - Introductory	0.00	199.00	0.00	199.00
30/11/2022	Interest Paid - Introductory	0.00	222.00	0.00	421.00
30/12/2022	Interest Paid - Introductory	0.00	219.00	0.00	640.00
31/01/2023	Interest Paid - Introductory	0.00	232.00	0.00	872.00
07/02/2023	Deposit Tfnwt Refund Sys Tfn Wt Refund- 2020	0.00	0.00	872.00	0.00
30/06/2023	Closing Balance	0.00	0.00	0.00	0.00
Other Assets - Curre	ent Tax Assets / Franking Credits / Manage	ed Investments / Vanguar	d High Growth Index Fund		
01/07/2022	Opening Balance	0.00	0.00	0.00	93.35
01/07/2022	Fund Tax Finalisation	0.00	0.00	93.35	0.00
30/06/2023	Closing Balance	0.00	0.00	0.00	0.00
Other Assets - Curre	ent Tax Assets / Franking Credits / Shares	in Listed Companies / AN	NZ Group Holdings Limited		
01/07/2022	Opening Balance	0.00	0.00	0.00	101.21
01/07/2022	ANZ Dividend (Pay Ref 1332964320)	0.00	147.19	0.00	248.40
01/07/2022	Fund Tax Finalisation	0.00	0.00	101.21	147.19



Date	Description	Quantity	Debits	Credits	Balance				
30/06/2023	Closing Balance	0.00	0.00	0.00	147.19				
Other Assets - Current	Other Assets - Current Tax Assets / Franking Credits / Shares in Listed Companies / Aristocrat Leisure Limited								
01/07/2022	Opening Balance	0.00	0.00	0.00	100.73				
01/07/2022	ALL AUD 0.26 FRANKED, 30% CTR, DRP SUSP	0.00	44.91	0.00	145.64				
01/07/2022	Fund Tax Finalisation	0.00	0.00	100.73	44.91				
30/06/2023	Closing Balance	0.00	0.00	0.00	44.91				
Other Assets - Current	Tax Assets / Franking Credits / Shares in	n Listed Companies / BH	P Group Limited						
01/07/2022	Opening Balance	0.00	0.00	0.00	359.97				
01/07/2022	Fund Tax Finalisation	0.00	0.00	359.97	0.00				
30/06/2023	Closing Balance	0.00	0.00	0.00	0.00				
Other Assets - Current	Tax Assets / Franking Credits / Shares in	n Listed Companies / Bra	mbles Limited						
01/07/2022	Opening Balance	0.00	0.00	0.00	25.17				
01/07/2022	Fund Tax Finalisation	0.00	0.00	25.17	0.00				
30/06/2023	Closing Balance	0.00	0.00	0.00	0.00				
Other Assets - Current	Tax Assets / Franking Credits / Shares in	n Listed Companies / Col	es Group Limited.						
01/07/2022	Opening Balance	0.00	0.00	0.00	124.15				
01/07/2022	Fund Tax Finalisation	0.00	0.00	124.15	0.00				
30/06/2023	Closing Balance	0.00	0.00	0.00	0.00				
Other Assets - Current	Tax Assets / Franking Credits / Shares in	n Listed Companies / Cor	nmonwealth Bank Of Australia	-					



Date	Description	Quantity	Debits	Credits	Balance
01/07/2022	Opening Balance	0.00	0.00	0.00	150.11
01/07/2022	Fund Tax Finalisation	0.00	0.00	150.11	0.00
30/06/2023	Closing Balance	0.00	0.00	0.00	0.00
Other Assets - Curr	ent Tax Assets / Franking Credits / Shares	n Listed Companies / Cor	nputershare Limited.		
01/07/2022	Opening Balance	0.00	0.00	0.00	44.21
01/07/2022	Fund Tax Finalisation	0.00	0.00	44.21	0.00
30/06/2023	Closing Balance	0.00	0.00	0.00	0.00
Other Assets - Curr	ent Tax Assets / Franking Credits / Shares	n Listed Companies / CS	L Limited		
01/07/2022	Opening Balance	0.00	0.00	0.00	5.52
01/07/2022	Fund Tax Finalisation	0.00	0.00	5.52	0.00
30/06/2023	Closing Balance	0.00	0.00	0.00	0.00
Other Assets - Curr	ent Tax Assets / Franking Credits / Shares	n Listed Companies / End	leavour Group Limited		
01/07/2022	Opening Balance	0.00	0.00	0.00	42.24
01/07/2022	Fund Tax Finalisation	0.00	0.00	42.24	0.00
30/06/2023	Closing Balance	0.00	0.00	0.00	0.00
Other Assets - Curr	ent Tax Assets / Franking Credits / Shares	n Listed Companies / Mag	gellan Financial Group Limited		
01/07/2022	Opening Balance	0.00	0.00	0.00	40.34
01/07/2022	Fund Tax Finalisation	0.00	0.00	40.34	0.00
30/06/2023	Closing Balance	0.00	0.00	0.00	0.00
Other Assets - Curr	ent Tax Assets / Franking Credits / Shares	n Listed Companies / Nat	ional Australia Bank Limited		



Date	Description	Quantity	Debits	Credits	Balance
01/07/2022	Opening Balance	0.00	0.00	0.00	62.88
01/07/2022	Fund Tax Finalisation	0.00	0.00	62.88	0.00
05/07/2022	NAB Dividend (Pay Ref 1332964320)	0.00	72.90	0.00	72.90
30/06/2023	Closing Balance	0.00	0.00	0.00	72.90
Other Assets - Cu	urrent Tax Assets / Franking Credits / Share	s in Listed Companies / No	rthern Star Resources Ltd		
01/07/2022	Opening Balance	0.00	0.00	0.00	46.97
01/07/2022	Fund Tax Finalisation	0.00	0.00	46.97	0.00
30/06/2023	Closing Balance	0.00	0.00	0.00	0.00
Other Assets - Cu	urrent Tax Assets / Franking Credits / Share	s in Listed Companies / So	nic Healthcare Limited		
01/07/2022	Opening Balance	0.00	0.00	0.00	68.44
01/07/2022	Fund Tax Finalisation	0.00	0.00	68.44	0.00
30/06/2023	Closing Balance	0.00	0.00	0.00	0.00
Other Assets - Cu	urrent Tax Assets / Franking Credits / Share	s in Listed Companies / Tre	easury Wine Estates Limited		
01/07/2022	Opening Balance	0.00	0.00	0.00	66.40
01/07/2022	Fund Tax Finalisation	0.00	0.00	66.40	0.00
30/06/2023	Closing Balance	0.00	0.00	0.00	0.00
Other Assets - Cu	urrent Tax Assets / Franking Credits / Share	s in Listed Companies / We	esfarmers Limited		
01/07/2022	Opening Balance	0.00	0.00	0.00	174.47
01/07/2022	Fund Tax Finalisation	0.00	0.00	174.47	0.00
30/06/2023	Closing Balance	0.00	0.00	0.00	0.00



Date	Description	Quantity	Debits	Credits	Balance			
Other Assets - Current Tax Assets / Franking Credits / Shares in Listed Companies / Westpac Banking Corporation								
01/07/2022	Opening Balance	0.00	0.00	0.00	337.16			
01/07/2022	Fund Tax Finalisation	0.00	0.00	337.16	0.00			
30/06/2023	Closing Balance	0.00	0.00	0.00	0.00			
Other Assets - Current	t Tax Assets / Franking Credits / Shares in	Listed Companies / Wis	etech Global Limited					
01/07/2022	Opening Balance	0.00	0.00	0.00	5.61			
01/07/2022	Fund Tax Finalisation	0.00	0.00	5.61	0.00			
30/06/2023	Closing Balance	0.00	0.00	0.00	0.00			
Other Assets - Current	t Tax Assets / Franking Credits / Shares in	Listed Companies / Woo	odside Petroleum Ltd					
01/07/2022	Opening Balance	0.00	0.00	0.00	127.56			
01/07/2022	Fund Tax Finalisation	0.00	0.00	127.56	0.00			
30/06/2023	Closing Balance	0.00	0.00	0.00	0.00			
Other Assets - Current	t Tax Assets / Franking Credits / Shares in	Listed Companies / Woo	olworths Group Limited					
01/07/2022	Opening Balance	0.00	0.00	0.00	100.13			
01/07/2022	Fund Tax Finalisation	0.00	0.00	100.13	0.00			
30/06/2023	Closing Balance	0.00	0.00	0.00	0.00			
Other Assets - Current	t Tax Assets / Franking Credits / Stapled S	ecurities / Transurban G	roup - Fully Paid Ordinary/Uni	ts Stapled Securities				
01/07/2022	Opening Balance	0.00	0.00	0.00	3.84			
01/07/2022	Fund Tax Finalisation	0.00	0.00	3.84	0.00			
30/06/2023	Closing Balance	0.00	0.00	0.00	0.00			



Date	Description	Quantity	Debits	Credits	Balance
	nt Tax Assets / Foreign Tax Credits / Manag				
					E 07
01/07/2022	Opening Balance	0.00	0.00	0.00	5.97
01/07/2022	Fund Tax Finalisation	0.00	0.00	5.97	0.00
30/06/2023	Closing Balance	0.00	0.00	0.00	0.00
Other Assets - Currer	nt Tax Assets / Foreign Tax Credits / Manag	jed Investments / Vangu	ard High Growth Index Fund		
01/07/2022	Opening Balance	0.00	0.00	0.00	12.08
01/07/2022	Fund Tax Finalisation	0.00	0.00	12.08	0.00
30/06/2023	Closing Balance	0.00	0.00	0.00	0.00
Other Assets - Currer	nt Tax Assets / Foreign Tax Credits / 3M Co				
01/07/2022	Opening Balance	0.00	0.00	0.00	21.05
01/07/2022	Fund Tax Finalisation	0.00	0.00	21.05	0.00
30/06/2023	Closing Balance	0.00	0.00	0.00	0.00
Other Assets - Currer	nt Tax Assets / Foreign Tax Credits / ABB L	.td.			
01/07/2022	Opening Balance	0.00	0.00	0.00	34.85
01/07/2022	Fund Tax Finalisation	0.00	0.00	34.85	0.00
30/06/2023	Closing Balance	0.00	0.00	0.00	0.00
Other Assets - Currer	nt Tax Assets / Foreign Tax Credits / Activis	sion Blizzard Inc			
01/07/2022	Opening Balance	0.00	0.00	0.00	2.57
01/07/2022	Fund Tax Finalisation	0.00	0.00	2.57	0.00
30/06/2023	Closing Balance	0.00	0.00	0.00	0.00



Date	Description	Quantity	Debits	Credits	Balance
Other Assets - C	urrent Tax Assets / Foreign Tax Credits / /	Amada Holdings Co.Ltd			
01/07/2022	Opening Balance	0.00	0.00	0.00	7.15
01/07/2022	Fund Tax Finalisation	0.00	0.00	7.15	0.00
19/04/2023	6113 Ex 27/09/2019 Tax refund	0.00	0.00	2.49	2.49
30/06/2023	Closing Balance	0.00	0.00	0.00	2.49
Other Assets - C	urrent Tax Assets / Foreign Tax Credits /	American Tower Corp			
01/07/2022	Opening Balance	0.00	0.00	0.00	28.73
01/07/2022	Fund Tax Finalisation	0.00	0.00	28.73	0.00
30/06/2023	Closing Balance	0.00	0.00	0.00	0.00
Other Assets - C	urrent Tax Assets / Foreign Tax Credits /	Amgen Inc			
01/07/2022	Opening Balance	0.00	0.00	0.00	3.93
01/07/2022	Fund Tax Finalisation	0.00	0.00	3.93	0.00
30/06/2023	Closing Balance	0.00	0.00	0.00	0.00
Other Assets - C	urrent Tax Assets / Foreign Tax Credits / /	Apple Inc			
01/07/2022	Opening Balance	0.00	0.00	0.00	10.26
01/07/2022	Fund Tax Finalisation	0.00	0.00	10.26	0.00
30/06/2023	Closing Balance	0.00	0.00	0.00	0.00
Other Assets - C	urrent Tax Assets / Foreign Tax Credits / /	Applied Materials Inc			
01/07/2022	Opening Balance	0.00	0.00	0.00	4.96
01/07/2022	Fund Tax Finalisation	0.00	0.00	4.96	0.00



Date	Description	Quantity	Debits	Credits	Balance
30/06/2023	Closing Balance	0.00	0.00	0.00	0.00
Other Assets - Currer	nt Tax Assets / Foreign Tax Credits / Assicu	urazioni Generali SPA			
01/07/2022	Opening Balance	0.00	0.00	0.00	54.97
01/07/2022	Fund Tax Finalisation	0.00	0.00	54.97	0.00
30/06/2023	Closing Balance	0.00	0.00	0.00	0.00
Other Assets - Currer	nt Tax Assets / Foreign Tax Credits / Astella	as Pharma Inc			
01/07/2022	Opening Balance	0.00	0.00	0.00	8.09
01/07/2022	Fund Tax Finalisation	0.00	0.00	8.09	0.00
30/06/2023	Closing Balance	0.00	0.00	0.00	0.00
Other Assets - Currer	nt Tax Assets / Foreign Tax Credits / Bristo	I-Myers Squibb Co			
01/07/2022	Opening Balance	0.00	0.00	0.00	24.96
01/07/2022	Fund Tax Finalisation	0.00	0.00	24.96	0.00
30/06/2023	Closing Balance	0.00	0.00	0.00	0.00
Other Assets - Currer	nt Tax Assets / Foreign Tax Credits / CDW (Corp (New)			
01/07/2022	Opening Balance	0.00	0.00	0.00	4.06
01/07/2022	Fund Tax Finalisation	0.00	0.00	4.06	0.00
30/06/2023	Closing Balance	0.00	0.00	0.00	0.00
Other Assets - Currer	nt Tax Assets / Foreign Tax Credits / Cisco	Systems Inc			
01/07/2022	Opening Balance	0.00	0.00	0.00	13.26
01/07/2022	Fund Tax Finalisation	0.00	0.00	13.26	0.00



			· · · · · · · · · · · · · · · · · · ·				
Date	Description	Quantity	Debits	Credits	Balance		
30/06/2023	Closing Balance	0.00	0.00	0.00	0.00		
Other Assets - Current	t Tax Assets / Foreign Tax Credits / Citizer	s Financial Group Inc					
01/07/2022	Opening Balance	0.00	0.00	0.00	39.28		
01/07/2022	Fund Tax Finalisation	0.00	0.00	39.28	0.00		
30/06/2023	Closing Balance	0.00	0.00	0.00	0.00		
Other Assets - Current	t Tax Assets / Foreign Tax Credits / Cogniz	zant Technology Solutio	ns Corp				
01/07/2022	Opening Balance	0.00	0.00	0.00	8.53		
01/07/2022	Fund Tax Finalisation	0.00	0.00	8.53	0.00		
30/06/2023	Closing Balance	0.00	0.00	0.00	0.00		
Other Assets - Current	t Tax Assets / Foreign Tax Credits / Daito	Frust Construction Co L	d				
01/07/2022	Opening Balance	0.00	0.00	0.00	5.04		
01/07/2022	Fund Tax Finalisation	0.00	0.00	5.04	0.00		
19/04/2023	1878 Ex 27/09/2019 Tax refund	0.00	0.00	2.00	2.00		
30/06/2023	Closing Balance	0.00	0.00	0.00	2.00		
Other Assets - Current	t Tax Assets / Foreign Tax Credits / eBay I	nc					
01/07/2022	Opening Balance	0.00	0.00	0.00	8.86		
01/07/2022	Fund Tax Finalisation	0.00	0.00	8.86	0.00		
30/06/2023	Closing Balance	0.00	0.00	0.00	0.00		
Other Assets - Current	Other Assets - Current Tax Assets / Foreign Tax Credits / EDP-Energias de Portugal SA						
01/07/2022	Opening Balance	0.00	0.00	0.00	36.12		



Date	Description	Quantity	Debits	Credits	Balance
01/07/2022	Fund Tax Finalisation	0.00	0.00	36.12	0.00
30/06/2023	Closing Balance	0.00	0.00	0.00	0.00
Other Assets - Current	Tax Assets / Foreign Tax Credits / Endesa	a SA			
01/07/2022	Opening Balance	0.00	0.00	0.00	60.81
01/07/2022	Fund Tax Finalisation	0.00	0.00	60.81	0.00
30/06/2023	Closing Balance	0.00	0.00	0.00	0.00
Other Assets - Current	Tax Assets / Foreign Tax Credits / ENGIE	SA			
01/07/2022	Opening Balance	0.00	0.00	0.00	45.02
01/07/2022	Fund Tax Finalisation	0.00	0.00	45.02	0.00
30/06/2023	Closing Balance	0.00	0.00	0.00	0.00
Other Assets - Current	Tax Assets / Foreign Tax Credits / Hitach	i Ltd			
01/07/2022	Opening Balance	0.00	0.00	0.00	12.68
01/07/2022	Fund Tax Finalisation	0.00	0.00	12.68	0.00
30/06/2023	Closing Balance	0.00	0.00	0.00	0.00
Other Assets - Current	Tax Assets / Foreign Tax Credits / HOYA	CORP			
01/07/2022	Opening Balance	0.00	0.00	0.00	1.11
01/07/2022	Fund Tax Finalisation	0.00	0.00	1.11	0.00
30/06/2023	Closing Balance	0.00	0.00	0.00	0.00
Other Assets - Current	Tax Assets / Foreign Tax Credits / Illinois	Tool Works Inc			
01/07/2022	Opening Balance	0.00	0.00	0.00	17.38



Date	Description	Quantity	Debits	Credits	Balance
01/07/2022	Fund Tax Finalisation	0.00	0.00	17.38	0.00
30/06/2023	Closing Balance	0.00	0.00	0.00	0.00
Other Assets - Current	Tax Assets / Foreign Tax Credits / Intel C	orp			
01/07/2022	Opening Balance	0.00	0.00	0.00	10.61
01/07/2022	Fund Tax Finalisation	0.00	0.00	10.61	0.00
30/06/2023	Closing Balance	0.00	0.00	0.00	0.00
Other Assets - Current	Tax Assets / Foreign Tax Credits / JM Sm	ucker Co			
01/07/2022	Opening Balance	0.00	0.00	0.00	29.08
01/07/2022	Fund Tax Finalisation	0.00	0.00	29.08	0.00
30/06/2023	Closing Balance	0.00	0.00	0.00	0.00
Other Assets - Current	Tax Assets / Foreign Tax Credits / Johnso	on & Johnson			
01/07/2022	Opening Balance	0.00	0.00	0.00	20.72
01/07/2022	Fund Tax Finalisation	0.00	0.00	20.72	0.00
30/06/2023	Closing Balance	0.00	0.00	0.00	0.00
Other Assets - Current	Tax Assets / Foreign Tax Credits / JPMor	gan Chase & Co			
01/07/2022	Opening Balance	0.00	0.00	0.00	20.12
01/07/2022	Fund Tax Finalisation	0.00	0.00	20.12	0.00
30/06/2023	Closing Balance	0.00	0.00	0.00	0.00
Other Assets - Current	Tax Assets / Foreign Tax Credits / KDDI C	CORP	·		
01/07/2022	Opening Balance	0.00	0.00	0.00	24.30



Date	Description	Quantity	Debits	Credits	Balance
01/07/2022	Fund Tax Finalisation	0.00	0.00	24.30	0.00
30/06/2023	Closing Balance	0.00	0.00	0.00	0.00
Other Assets - Current	Tax Assets / Foreign Tax Credits / Kimbe	rly-Clark Corp			
01/07/2022	Opening Balance	0.00	0.00	0.00	9.40
01/07/2022	Fund Tax Finalisation	0.00	0.00	9.40	0.00
30/06/2023	Closing Balance	0.00	0.00	0.00	0.00
Other Assets - Current	Tax Assets / Foreign Tax Credits / Kirin H	oldings Co., Ltd.			
01/07/2022	Opening Balance	0.00	0.00	0.00	2.69
01/07/2022	Fund Tax Finalisation	0.00	0.00	2.69	0.00
30/06/2023	Closing Balance	0.00	0.00	0.00	0.00
Other Assets - Current	Tax Assets / Foreign Tax Credits / Konink	klijke Ahold Delhaize N.V			
01/07/2022	Opening Balance	0.00	0.00	0.00	32.67
01/07/2022	Fund Tax Finalisation	0.00	0.00	32.67	0.00
30/06/2023	Closing Balance	0.00	0.00	0.00	0.00
Other Assets - Current	Tax Assets / Foreign Tax Credits / L3Harr	is Technologies Inc			
01/07/2022	Opening Balance	0.00	0.00	0.00	4.65
01/07/2022	Fund Tax Finalisation	0.00	0.00	4.65	0.00
30/06/2023	Closing Balance	0.00	0.00	0.00	0.00
Other Assets - Current	Tax Assets / Foreign Tax Credits / Merck	& Co Inc			
01/07/2022	Opening Balance	0.00	0.00	0.00	26.29



Date	Description	Quantity	Debits	Credits	Balance
01/07/2022	Fund Tax Finalisation	0.00	0.00	26.29	0.00
30/06/2023	Closing Balance	0.00	0.00	0.00	0.00
Other Assets - Current	Tax Assets / Foreign Tax Credits / Michel	in (CGDE)-B - Registere	d Shares		
01/07/2022	Opening Balance	0.00	0.00	0.00	28.72
01/07/2022	Fund Tax Finalisation	0.00	0.00	28.72	0.00
30/06/2023	Closing Balance	0.00	0.00	0.00	0.00
Other Assets - Current	Tax Assets / Foreign Tax Credits / Micros	oft Corp			
01/07/2022	Opening Balance	0.00	0.00	0.00	28.03
01/07/2022	Fund Tax Finalisation	0.00	0.00	28.03	0.00
30/06/2023	Closing Balance	0.00	0.00	0.00	0.00
Other Assets - Current	Tax Assets / Foreign Tax Credits / Moncle	er SPA			
01/07/2022	Opening Balance	0.00	0.00	0.00	4.97
01/07/2022	Fund Tax Finalisation	0.00	0.00	4.97	0.00
30/06/2023	Closing Balance	0.00	0.00	0.00	0.00
Other Assets - Current	Tax Assets / Foreign Tax Credits / NetApp	p Inc			
01/07/2022	Opening Balance	0.00	0.00	0.00	22.85
01/07/2022	Fund Tax Finalisation	0.00	0.00	22.85	0.00
30/06/2023	Closing Balance	0.00	0.00	0.00	0.00
Other Assets - Current	Tax Assets / Foreign Tax Credits / Newmo	ont Mining Corp			
01/07/2022	Opening Balance	0.00	0.00	0.00	10.66



Description	Quantity	Debits	Credits	Balance
Fund Tax Finalisation	0.00	0.00	10.66	0.00
Closing Balance	0.00	0.00	0.00	0.00
Tax Assets / Foreign Tax Credits / Ninten	do Co Ltd			
Opening Balance	0.00	0.00	0.00	19.73
Fund Tax Finalisation	0.00	0.00	19.73	0.00
Closing Balance	0.00	0.00	0.00	0.00
Tax Assets / Foreign Tax Credits / Novo N	lordisk - Ordinary Share	es - Class B		
Opening Balance	0.00	0.00	0.00	34.43
Fund Tax Finalisation	0.00	0.00	34.43	0.00
Closing Balance	0.00	0.00	0.00	0.00
Tax Assets / Foreign Tax Credits / Payche	ex Inc			
Opening Balance	0.00	0.00	0.00	31.15
Fund Tax Finalisation	0.00	0.00	31.15	0.00
Closing Balance	0.00	0.00	0.00	0.00
Tax Assets / Foreign Tax Credits / Public	Storage			
Opening Balance	0.00	0.00	0.00	15.83
Fund Tax Finalisation	0.00	0.00	15.83	0.00
Closing Balance	0.00	0.00	0.00	0.00
Tax Assets / Foreign Tax Credits / Record	lati SpA			
Opening Balance	0.00	0.00	0.00	16.53
	Fund Tax Finalisation Closing Balance Tax Assets / Foreign Tax Credits / Ninten Opening Balance Fund Tax Finalisation Closing Balance Tax Assets / Foreign Tax Credits / Novo N Opening Balance Fund Tax Finalisation Closing Balance Tax Assets / Foreign Tax Credits / Payche Opening Balance Fund Tax Finalisation Closing Balance Fund Tax Finalisation	Fund Tax Finalisation0.00Closing Balance0.00Tax Assets / Foreign Tax Credits / Nintertor Co LtdOpening Balance0.00Fund Tax Finalisation0.00Closing Balance0.00Closing Balance0.00Tax Assets / Foreign Tax Credits / Novo Tridisk - Ordinary ShareOpening Balance0.00Closing Balance0.00Closing Balance0.00Closing Balance0.00Closing Balance0.00Closing Balance0.00Closing Balance0.00Closing Balance0.00Closing Balance0.00Closing Balance0.00Fund Tax Finalisation0.00Closing Balance0.00Closing Balance<	Fund Tax Finalisation0.000.00Closing Balance0.000.00Tax Assets / Foreign Tax Credits / Nintextor0.000.00Fund Tax Finalisation0.000.00Closing Balance0.000.00Closing Balance0.000.00Closing Balance0.000.00Closing Balance0.000.00Tax Assets / Foreign Tax Credits / NovoVertick - Ordinary Shares - Class BOpening Balance0.000.00Fund Tax Finalisation0.000.00Closing Balance0.000.00Closing Balance0.000.00Closing Balance0.000.00Closing Balance0.000.00Fund Tax Finalisation0.000.00Closing Balance0.000.00Closing Balance0.000.00Closing Balance0.000.00Closing Balance0.000.00Closing Balance0.000.00Closing Balance0.000.00Closing Balance0.000.00Closing Balance0.000.00Closing Balance <td< td=""><td>Fund Tax Finalisation0.000.000.00Closing Balance0.000.000.00Tax Assets / Foreign Tax Credits / NinteeC Util0.000.00Fund Tax Finalisation0.000.000.00Fund Tax Finalisation0.000.000.00Tax Assets / Foreign Tax Credits / NovoClosing Balance0.000.00Tax Assets / Foreign Tax Credits / NovoClosing Balance0.000.00Tax Assets / Foreign Tax Credits / NovoClosing Balance0.000.00Fund Tax Finalisation0.000.000.00Fund Tax Finalisation0.000.00<td< td=""></td<></td></td<>	Fund Tax Finalisation0.000.000.00Closing Balance0.000.000.00Tax Assets / Foreign Tax Credits / NinteeC Util0.000.00Fund Tax Finalisation0.000.000.00Fund Tax Finalisation0.000.000.00Tax Assets / Foreign Tax Credits / NovoClosing Balance0.000.00Tax Assets / Foreign Tax Credits / NovoClosing Balance0.000.00Tax Assets / Foreign Tax Credits / NovoClosing Balance0.000.00Fund Tax Finalisation0.000.000.00Fund Tax Finalisation0.000.00 <td< td=""></td<>



Date	Description	Quantity	Debits	Credits	Balance
01/07/2022	Fund Tax Finalisation	0.00	0.00	16.53	0.00
30/06/2023	Closing Balance	0.00	0.00	0.00	0.00
Other Assets - Current	Tax Assets / Foreign Tax Credits / Robert	Half International Inc			
01/07/2022	Opening Balance	0.00	0.00	0.00	15.55
01/07/2022	Fund Tax Finalisation	0.00	0.00	15.55	0.00
30/06/2023	Closing Balance	0.00	0.00	0.00	0.00
Other Assets - Current	Tax Assets / Foreign Tax Credits / Roche	Holding AG			
01/07/2022	Opening Balance	0.00	0.00	0.00	28.98
01/07/2022	Fund Tax Finalisation	0.00	0.00	28.98	0.00
30/06/2023	Closing Balance	0.00	0.00	0.00	0.00
Other Assets - Current	Tax Assets / Foreign Tax Credits / Sanofi	SA			
01/07/2022	Opening Balance	0.00	0.00	0.00	42.22
01/07/2022	Fund Tax Finalisation	0.00	0.00	42.22	0.00
30/06/2023	Closing Balance	0.00	0.00	0.00	0.00
Other Assets - Current	Tax Assets / Foreign Tax Credits / Schnei	ider Electric SE			
01/07/2022	Opening Balance	0.00	0.00	0.00	19.61
01/07/2022	Fund Tax Finalisation	0.00	0.00	19.61	0.00
30/06/2023	Closing Balance	0.00	0.00	0.00	0.00
Other Assets - Current	Tax Assets / Foreign Tax Credits / SONY	CORP			
01/07/2022	Opening Balance	0.00	0.00	0.00	2.66



Date	Description	Quantity	Debits	Credits	Balance
01/07/2022	Fund Tax Finalisation	0.00	0.00	2.66	0.00
30/06/2023	Closing Balance	0.00	0.00	0.00	0.00
				0.00	0.00
Other Assets - Current	Tax Assets / Foreign Tax Credits / Sumito	omo Heavy Industries Lt	d.		
01/07/2022	Opening Balance	0.00	0.00	0.00	0.00
19/04/2023	6302 Ex 27/09/2019 Tax refund	0.00	0.00	2.08	2.08
30/06/2023	Closing Balance	0.00	0.00	0.00	2.08
Other Assets - Current	Tax Assets / Foreign Tax Credits / Sundru	ug Co Ltd			
01/07/2022	Opening Balance	0.00	0.00	0.00	4.96
01/07/2022	Fund Tax Finalisation	0.00	0.00	4.96	0.00
30/06/2023	Closing Balance	0.00	0.00	0.00	0.00
Other Assets - Current	Tax Assets / Foreign Tax Credits / Taisei	Corporation			
01/07/2022	Opening Balance	0.00	0.00	0.00	3.75
01/07/2022	Fund Tax Finalisation	0.00	0.00	3.75	0.00
30/06/2023	Closing Balance	0.00	0.00	0.00	0.00
Other Assets - Current	Tax Assets / Foreign Tax Credits / Teleno	or ASA			
01/07/2022	Opening Balance	0.00	0.00	0.00	95.37
01/07/2022	Fund Tax Finalisation	0.00	0.00	95.37	0.00
30/06/2023	Closing Balance	0.00	0.00	0.00	0.00
Other Assets - Current	Tax Assets / Foreign Tax Credits / Vinci S	SA			
01/07/2022	Opening Balance	0.00	0.00	0.00	12.39



Date	Description	Quantity	Debits	Credits	Balance
01/07/2022	Fund Tax Finalisation	0.00	0.00	12.39	0.00
30/06/2023	Closing Balance	0.00	0.00	0.00	0.00
Other Assets - Current	t Tax Assets / Foreign Tax Credits / Visa In	c - Ordinary Shares - Cl	ass A		
01/07/2022	Opening Balance	0.00	0.00	0.00	7.58
01/07/2022	Fund Tax Finalisation	0.00	0.00	7.58	0.00
30/06/2023	Closing Balance	0.00	0.00	0.00	0.00
Other Assets - Current	t Tax Assets / Foreign Tax Credits / Zoetis	Inc			
01/07/2022	Opening Balance	0.00	0.00	0.00	1.70
01/07/2022	Fund Tax Finalisation	0.00	0.00	1.70	0.00
30/06/2023	Closing Balance	0.00	0.00	0.00	0.00
Other Assets - Current	t Tax Assets / Excessive Foreign Tax Cred	it Writeoff			
01/07/2022	Opening Balance	0.00	0.00	0.00	1,099.92
01/07/2022	Fund Tax Finalisation	0.00	1,099.92	0.00	0.00
30/06/2023	Closing Balance	0.00	0.00	0.00	0.00
Other Creditors and A	ccruals / Accountancy Fee				
01/07/2022	Opening Balance	0.00	0.00	0.00	0.00
01/05/2023	TRANSACT FUNDS TFR TO SMSF AUSTRALIA PTY	0.00	0.00	1,100.00	1,100.00
01/05/2023	TRANSACT FUNDS TFR TO SMSF AUSTRALIA PTY	0.00	1,100.00	0.00	0.00
30/06/2023	Closing Balance	0.00	0.00	0.00	0.00



Date	Description	Quantity	Debits	Credits	Balance
Other Creditors and	d Accruals / Auditor Fee				
01/07/2022	Opening Balance	0.00	0.00	0.00	0.00
01/05/2023	TRANSACT FUNDS TFR TO SMSF AUSTRALIA PTY	0.00	0.00	330.00	330.00
01/05/2023	TRANSACT FUNDS TFR TO SMSF AUSTRALIA PTY	0.00	330.00	0.00	0.00
30/06/2023	Closing Balance	0.00	0.00	0.00	0.00
Other Creditors and	d Accruals / Fund Administration Fee				
01/07/2022	Opening Balance	0.00	0.00	0.00	0.00
06/04/2023	SUPERCENTRAL SUPERCENT 00189856	0.00	0.00	137.50	137.50
06/04/2023	SUPERCENTRAL SUPERCENT 00189856	0.00	137.50	0.00	0.00
30/06/2023	Closing Balance	0.00	0.00	0.00	0.00
Income Tax Susper	ISE				
01/07/2022	Opening Balance	0.00	0.00	0.00	0.00
17/05/2023	ATO ATO004000017634710	0.00	0.00	1,822.06	1,822.06
17/05/2023	ATO ATO004000017634710	0.00	1,822.06	0.00	0.00
30/06/2023	Closing Balance	0.00	0.00	0.00	0.00
Fund Suspense / M	acquarie CMA				
01/07/2022	Opening Balance	0.00	0.00	0.00	0.00
01/07/2022	SMA OPERATIONS SMA00365912	0.00	0.00	688.95	688.95
01/07/2022	SMA OPERATIONS SMA00365912	0.00	688.95	0.00	0.00

Balance	Credits	Debits	Quantity	Description	Date
102.00	102.00	0.00	0.00	SMA OPERATIONS SMA00365912	04/07/2022
0.00	0.00	102.00	0.00	SMA OPERATIONS SMA00365912	04/07/2022
41.22	41.22	0.00	0.00	SMA OPERATIONS SMA00365912	05/07/2022
0.00	0.00	41.22	0.00	SMA OPERATIONS SMA00365912	05/07/2022
2,210.00	2,210.00	0.00	0.00	PP TO CBA IM & SE WOODHILL	08/07/2022
0.00	0.00	2,210.00	0.00	PP TO CBA IM & SE WOODHILL	08/07/2022
271.26	271.26	0.00	0.00	MACQUARIE CMA INTEREST PAID	29/07/2022
0.00	0.00	271.26	0.00	MACQUARIE CMA INTEREST PAID	29/07/2022
638.18	638.18	0.00	0.00	SMA OPERATIONS SMA00365912	01/08/2022
0.00	0.00	638.18	0.00	SMA OPERATIONS SMA00365912	01/08/2022
2,210.00	2,210.00	0.00	0.00	PP TO CBA IM & SE WOODHILL	10/08/2022
0.00	0.00	2,210.00	0.00	PP TO CBA IM & SE WOODHILL	10/08/2022
200,000.00	200,000.00	0.00	0.00	MACQUARIE BANK MACQUARIE PERSONAL	11/08/2022
0.00	0.00	200,000.00	0.00	MACQUARIE BANK MACQUARIE PERSONAL	11/08/2022
488.89	488.89	0.00	0.00	MACQUARIE CMA INTEREST PAID	31/08/2022
0.00	0.00	488.89	0.00	MACQUARIE CMA INTEREST PAID	31/08/2022
2,210.00	2,210.00	0.00	0.00	PP TO CBA IM & SE WOODHILL	09/09/2022
0.00	0.00	2,210.00	0.00	PP TO CBA IM & SE WOODHILL	09/09/2022
598.53	598.53	0.00	0.00	MACQUARIE CMA INTEREST PAID	30/09/2022



Balance	Credits	Debits	Quantity	Description	Date
0.00	0.00	598.53	0.00	MACQUARIE CMA INTEREST PAID	30/09/2022
250,000.00	250,000.00	0.00	0.00	CHEQUE WITHDRAWAL 000016	04/10/2022
0.00	0.00	250,000.00	0.00	CHEQUE WITHDRAWAL 000016	04/10/2022
250,000.00	250,000.00	0.00	0.00	CHEQUE WITHDRAWAL 000017	07/10/2022
0.00	0.00	250,000.00	0.00	CHEQUE WITHDRAWAL 000017	07/10/2022
1,008.00	1,008.00	0.00	0.00	TRANSACT FUNDS TFR TO I M & S E WOODHILL	07/10/2022
0.00	0.00	1,008.00	0.00	TRANSACT FUNDS TFR TO I M & S E WOODHILL	07/10/2022
2,210.00	2,210.00	0.00	0.00	PP TO CBA IM & SE WOODHILL	10/10/2022
0.00	0.00	2,210.00	0.00	PP TO CBA IM & SE WOODHILL	10/10/2022
90,000.00	90,000.00	0.00	0.00	Vanguard86436888 1314743	24/10/2022
0.00	0.00	90,000.00	0.00	Vanguard86436888 1314743	24/10/2022
314.13	314.13	0.00	0.00	MACQUARIE CMA INTEREST PAID	31/10/2022
0.00	0.00	314.13	0.00	MACQUARIE CMA INTEREST PAID	31/10/2022
2,210.00	2,210.00	0.00	0.00	PP TO CBA IM & SE WOODHILL	10/11/2022
0.00	0.00	2,210.00	0.00	PP TO CBA IM & SE WOODHILL	10/11/2022
250,000.00	250,000.00	0.00	0.00	MACQUARIE BANK MACQUARIE PERSONAL	18/11/2022
0.00	0.00	250,000.00	0.00	MACQUARIE BANK MACQUARIE PERSONAL	18/11/2022
195.62	195.62	0.00	0.00	MACQUARIE CMA INTEREST PAID	30/11/2022

Date	Description	Quantity	Debits	Credits	Balance
30/11/2022	MACQUARIE CMA INTEREST PAID	0.00	195.62	0.00	0.00
08/12/2022	SUSAN WOODHILL From Westpac for Pension	0.00	0.00	5,000.00	5,000.00
08/12/2022	SUSAN WOODHILL From Westpac for Pension	0.00	5,000.00	0.00	0.00
08/12/2022	TRANSACT FUNDS TFR TO COINSPOT	0.00	0.00	5,000.00	5,000.00
08/12/2022	TRANSACT FUNDS TFR TO COINSPOT	0.00	5,000.00	0.00	0.00
09/12/2022	PP TO CBA IM & SE WOODHILL	0.00	0.00	2,210.00	2,210.00
09/12/2022	PP TO CBA IM & SE WOODHILL	0.00	2,210.00	0.00	0.00
28/12/2022	SMA OPERATIONS SMA00365912	0.00	0.00	7.42	7.42
28/12/2022	SMA OPERATIONS SMA00365912	0.00	7.42	0.00	0.00
30/12/2022	MACQUARIE CMA INTEREST PAID	0.00	0.00	16.93	16.93
30/12/2022	MACQUARIE CMA INTEREST PAID	0.00	16.93	0.00	0.00
10/01/2023	PP TO CBA IM & SE WOODHILL	0.00	0.00	2,210.00	2,210.00
10/01/2023	PP TO CBA IM & SE WOODHILL	0.00	2,210.00	0.00	0.00
31/01/2023	MACQUARIE CMA INTEREST PAID	0.00	0.00	15.60	15.60
31/01/2023	MACQUARIE CMA INTEREST PAID	0.00	15.60	0.00	0.00
10/02/2023	PP TO CBA IM & SE WOODHILL	0.00	0.00	2,210.00	2,210.00
10/02/2023	PP TO CBA IM & SE WOODHILL	0.00	2,210.00	0.00	0.00
10/02/2023	SUSAN WOODHILL From Westpac Acc	0.00	0.00	246,760.40	246,760.40
10/02/2023	SUSAN WOODHILL From Westpac Acc	0.00	246,760.40	0.00	0.00

Date	Description	Quantity	Debits	Credits	Balance
13/02/2023	CHEQUE WITHDRAWAL 000018	0.00	0.00	230,000.00	230,000.00
13/02/2023	CHEQUE WITHDRAWAL 000018	0.00	230,000.00	0.00	0.00
28/02/2023	MACQUARIE CMA INTEREST PAID	0.00	0.00	66.02	66.02
28/02/2023	MACQUARIE CMA INTEREST PAID	0.00	66.02	0.00	0.00
10/03/2023	PP TO CBA IM & SE WOODHILL	0.00	0.00	2,210.00	2,210.00
10/03/2023	PP TO CBA IM & SE WOODHILL	0.00	2,210.00	0.00	0.00
31/03/2023	MACQUARIE CMA INTEREST PAID	0.00	0.00	38.96	38.96
31/03/2023	MACQUARIE CMA INTEREST PAID	0.00	38.96	0.00	0.00
06/04/2023	PP TO CBA IM & SE WOODHILL	0.00	0.00	2,210.00	2,210.00
06/04/2023	PP TO CBA IM & SE WOODHILL	0.00	2,210.00	0.00	0.00
06/04/2023	SUPERCENTRAL SUPERCENT 00189856	0.00	0.00	137.50	137.50
06/04/2023	SUPERCENTRAL SUPERCENT 00189856	0.00	137.50	0.00	0.00
28/04/2023	MACQUARIE CMA INTEREST PAID	0.00	0.00	32.39	32.39
28/04/2023	MACQUARIE CMA INTEREST PAID	0.00	32.39	0.00	0.00
01/05/2023	TRANSACT FUNDS TFR TO SMSF AUSTRALIA PTY	0.00	0.00	330.00	330.00
01/05/2023	TRANSACT FUNDS TFR TO SMSF AUSTRALIA PTY	0.00	0.00	1,100.00	1,430.00
01/05/2023	TRANSACT FUNDS TFR TO SMSF AUSTRALIA PTY	0.00	1,430.00	0.00	0.00
02/05/2023	DEPOSIT	0.00	0.00	255.74	255.74
02/05/2023	DEPOSIT	0.00	255.74	0.00	0.00



Balance	Credits	Debits	Quantity	Description	Date
2,500.00	2,500.00	0.00	0.00	TRANSACT FUNDS TFR TO I M & S E WOODHILL	09/05/2023
0.00	0.00	2,500.00	0.00	TRANSACT FUNDS TFR TO I M & S E WOODHILL	09/05/2023
2,210.00	2,210.00	0.00	0.00	PP TO CBA IM & SE WOODHILL	10/05/2023
0.00	0.00	2,210.00	0.00	PP TO CBA IM & SE WOODHILL	10/05/2023
231,850.71	231,850.71	0.00	0.00	CBA - NetBank	15/05/2023
230,000.00	0.00	1,850.71	0.00	CBA - NetBank	15/05/2023
0.00	0.00	230,000.00	0.00	CBA - NetBank	15/05/2023
1,822.06	1,822.06	0.00	0.00	ATO ATO004000017634710	17/05/2023
0.00	0.00	1,822.06	0.00	ATO ATO004000017634710	17/05/2023
254,438.36	254,438.36	0.00	0.00	MACQUARIE BANK MACQUARIE PERSONAL	17/05/2023
250,000.00	0.00	4,438.36	0.00	MACQUARIE BANK MACQUARIE PERSONAL	17/05/2023
0.00	0.00	250,000.00	0.00	MACQUARIE BANK MACQUARIE PERSONAL	17/05/2023
400,000.00	400,000.00	0.00	0.00	CHEQUE WITHDRAWAL 000019	19/05/2023
0.00	0.00	400,000.00	0.00	CHEQUE WITHDRAWAL 000019	19/05/2023
196.90	196.90	0.00	0.00	MACQUARIE CMA INTEREST PAID	31/05/2023
0.00	0.00	196.90	0.00	MACQUARIE CMA INTEREST PAID	31/05/2023
6.57	6.57	0.00	0.00	SMA OPERATIONS SMA00365912	01/06/2023
0.00	0.00	6.57	0.00	SMA OPERATIONS SMA00365912	01/06/2023



Date	Description	Quantity	Debits	Credits	Balance
09/06/2023	PP TO CBA IM & SE WOODHILL	0.00	0.00	2,210.00	2,210.00
09/06/2023	PP TO CBA IM & SE WOODHILL	0.00	2,210.00	0.00	0.00
30/06/2023	MACQUARIE CMA INTEREST PAID	0.00	0.00	209.36	209.36
30/06/2023	MACQUARIE CMA INTEREST PAID	0.00	209.36	0.00	0.00
30/06/2023	Closing Balance	0.00	0.00	0.00	0.00
Fund Suspense / Pend	ling Withdrawal Account				
01/07/2022	Opening Balance	0.00	0.00	0.00	0.00
01/07/2022	(Dividend) Transfer from Cash Account in preparation for payment on 01/08/2022 (Pay Ref 1332964320)	0.00	0.00	104.78	104.78
01/07/2022	(Dividend) Transfer from Cash Account in preparation for payment on 01/08/2022 (Pay Ref 1332964320)	0.00	0.00	343.44	448.22
01/07/2022	(Dividend) Transfer from Cash Account in preparation for payment on 01/08/2022 (Pay Ref 1332964320)	0.00	104.78	0.00	343.44
01/07/2022	(Dividend) Transfer from Cash Account in preparation for payment on 01/08/2022 (Pay Ref 1332964320)	0.00	343.44	0.00	0.00
01/07/2022	Transfer to Main Cash account to fund payment (Pay Ref 1331048373)	0.00	0.00	688.95	688.95
01/07/2022	Transfer to Main Cash account to fund payment (Pay Ref 1331048373)	0.00	688.95	0.00	0.00
04/07/2022	Transfer to Main Cash account to fund payment (Pay Ref 1331181472)	0.00	0.00	102.00	102.00
04/07/2022	Transfer to Main Cash account to fund payment (Pay Ref 1331181472)	0.00	102.00	0.00	0.00



Date	Description	Quantity	Debits	Credits	Balance
05/07/2022	(Dividend) Transfer from Cash Account in preparation for payment on 01/08/2022 (Pay Ref 1332964320)	0.00	0.00	170.09	170.09
05/07/2022	(Dividend) Transfer from Cash Account in preparation for payment on 01/08/2022 (Pay Ref 1332964320)	0.00	170.09	0.00	0.00
05/07/2022	Transfer to Main Cash account to fund payment (Pay Ref 1331280789)	0.00	0.00	41.22	41.22
05/07/2022	Transfer to Main Cash account to fund payment (Pay Ref 1331280789)	0.00	41.22	0.00	0.00
19/07/2022	(Dividend) Transfer from Cash Account in preparation for payment on 01/08/2022 (Pay Ref 1332964320)	0.00	0.00	19.87	19.87
19/07/2022	(Dividend) Transfer from Cash Account in preparation for payment on 01/08/2022 (Pay Ref 1332964320)	0.00	19.87	0.00	0.00
01/08/2022	Transfer to Main Cash account to fund payment (Pay Ref 1332964320)	0.00	0.00	638.18	638.18
01/08/2022	Transfer to Main Cash account to fund payment (Pay Ref 1332964320)	0.00	638.18	0.00	0.00
28/12/2022	(Residual payout) transfer from cash account in preparation for payment (Pay Ref 1370102340)	0.00	0.00	7.42	7.42
28/12/2022	(Residual payout) transfer from cash account in preparation for payment (Pay Ref 1370102340)	0.00	7.42	0.00	0.00
28/12/2022	Transfer to Main Cash account to fund payment (Pay Ref 1370102340)	0.00	0.00	7.42	7.42
28/12/2022	Transfer to Main Cash account to fund payment (Pay Ref 1370102340)	0.00	7.42	0.00	0.00



Date	Description	Quantity	Debits	Credits	Balance
01/06/2023	(Residual payout) transfer from cash account in preparation for payment (Pay Ref 1379225421)	0.00	0.00	6.57	6.57
01/06/2023	(Residual payout) transfer from cash account in preparation for payment (Pay Ref 1379225421)	0.00	6.57	0.00	0.00
01/06/2023	Transfer to Main Cash account to fund payment (Pay Ref 1379225421)	0.00	0.00	6.57	6.57
01/06/2023	Transfer to Main Cash account to fund payment (Pay Ref 1379225421)	0.00	6.57	0.00	0.00
30/06/2023	Closing Balance	0.00	0.00	0.00	0.00
Fund Suspense / I	Praemium Cash Account				
01/07/2022	Opening Balance	0.00	0.00	0.00	0.00
01/07/2022	ALL Dividend (Pay Ref 1332964320)	0.00	0.00	104.78	104.78
01/07/2022	ALL Dividend (Pay Ref 1332964320)	0.00	104.78	0.00	0.00
01/07/2022	ANZ Dividend (Pay Ref 1332964320)	0.00	0.00	343.44	343.44
01/07/2022	ANZ Dividend (Pay Ref 1332964320)	0.00	343.44	0.00	0.00
01/07/2022	Dividend payment, paid via Direct Entry, (Ref=1331048373)	0.00	0.00	688.95	688.95
01/07/2022	Dividend payment, paid via Direct Entry, (Ref=1331048373)	0.00	688.95	0.00	0.00
01/07/2022	Dividend payment, Transfer to Pending Withdrawal Account in preparation for payment on 01/08/2022 (Pay Ref 1332964320)	0.00	0.00	104.78	104.78
01/07/2022	Dividend payment, Transfer to Pending Withdrawal Account in preparation for payment on 01/08/2022 (Pay Ref 1332964320)	0.00	0.00	343.44	448.22

Date	Description	Quantity	Debits	Credits	Balance
01/06/2023	(Residual payout) transfer from cash account in preparation for payment (Pay Ref 1379225421)	0.00	0.00	6.57	6.57
01/06/2023	(Residual payout) transfer from cash account in preparation for payment (Pay Ref 1379225421)	0.00	6.57	0.00	0.00
01/06/2023	Transfer to Main Cash account to fund payment (Pay Ref 1379225421)	0.00	0.00	6.57	6.57
01/06/2023	Transfer to Main Cash account to fund payment (Pay Ref 1379225421)	0.00	6.57	0.00	0.00
30/06/2023	Closing Balance	0.00	0.00	0.00	0.00
Fund Suspense / I	Praemium Cash Account				
01/07/2022	Opening Balance	0.00	0.00	0.00	0.00
01/07/2022	ALL Dividend (Pay Ref 1332964320)	0.00	0.00	104.78	104.78
01/07/2022	ALL Dividend (Pay Ref 1332964320)	0.00	104.78	0.00	0.00
01/07/2022	ANZ Dividend (Pay Ref 1332964320)	0.00	0.00	343.44	343.44
01/07/2022	ANZ Dividend (Pay Ref 1332964320)	0.00	343.44	0.00	0.00
01/07/2022	Dividend payment, paid via Direct Entry, (Ref=1331048373)	0.00	0.00	688.95	688.95
01/07/2022	Dividend payment, paid via Direct Entry, (Ref=1331048373)	0.00	688.95	0.00	0.00
01/07/2022	Dividend payment, Transfer to Pending Withdrawal Account in preparation for payment on 01/08/2022 (Pay Ref 1332964320)	0.00	0.00	104.78	104.78
01/07/2022	Dividend payment, Transfer to Pending Withdrawal Account in preparation for payment on 01/08/2022 (Pay Ref 1332964320)	0.00	0.00	343.44	448.22

Date	Description	Quantity	Debits	Credits	Balance
01/07/2022	Dividend payment, Transfer to Pending Withdrawal Account in preparation for payment on 01/08/2022 (Pay Ref 1332964320)	0.00	104.78	0.00	343.44
01/07/2022	Dividend payment, Transfer to Pending Withdrawal Account in preparation for payment on 01/08/2022 (Pay Ref 1332964320)	0.00	343.44	0.00	0.00
01/07/2022	Transfer from Pending Withdrawals account to fund payment (Pay Ref 1331048373)	0.00	0.00	688.95	688.95
01/07/2022	Transfer from Pending Withdrawals account to fund payment (Pay Ref 1331048373)	0.00	688.95	0.00	0.00
04/07/2022	Dividend payment, paid via Direct Entry, (Ref=1331181472)	0.00	0.00	102.00	102.00
04/07/2022	Dividend payment, paid via Direct Entry, (Ref=1331181472)	0.00	102.00	0.00	0.00
04/07/2022	Transfer from Pending Withdrawals account to fund payment (Pay Ref 1331181472)	0.00	0.00	102.00	102.00
04/07/2022	Transfer from Pending Withdrawals account to fund payment (Pay Ref 1331181472)	0.00	102.00	0.00	0.00
05/07/2022	Dividend payment, paid via Direct Entry, (Ref=1331280789)	0.00	0.00	41.22	41.22
05/07/2022	Dividend payment, paid via Direct Entry, (Ref=1331280789)	0.00	41.22	0.00	0.00
05/07/2022	Dividend payment, Transfer to Pending Withdrawal Account in preparation for payment on 01/08/2022 (Pay Ref 1332964320)	0.00	0.00	170.09	170.09
05/07/2022	Dividend payment, Transfer to Pending Withdrawal Account in preparation for payment on 01/08/2022 (Pay Ref 1332964320)	0.00	170.09	0.00	0.00



Date	Description	Quantity	Debits	Credits	Balance
Date	Description		Debits	Credits	Dalalice
05/07/2022	NAB Dividend (Pay Ref 1332964320)	0.00	0.00	170.09	170.09
05/07/2022	NAB Dividend (Pay Ref 1332964320)	0.00	170.09	0.00	0.00
05/07/2022	Transfer from Pending Withdrawals account to fund payment (Pay Ref 1331280789)	0.00	0.00	41.22	41.22
05/07/2022	Transfer from Pending Withdrawals account to fund payment (Pay Ref 1331280789)	0.00	41.22	0.00	0.00
19/07/2022	1878 Dividend (Pay Ref 1332964320)	0.00	0.00	19.87	19.87
19/07/2022	1878 Dividend (Pay Ref 1332964320)	0.00	19.87	0.00	0.00
19/07/2022	Dividend payment, Transfer to Pending Withdrawal Account in preparation for payment on 01/08/2022 (Pay Ref 1332964320)	0.00	0.00	19.87	19.87
19/07/2022	Dividend payment, Transfer to Pending Withdrawal Account in preparation for payment on 01/08/2022 (Pay Ref 1332964320)	0.00	19.87	0.00	0.00
01/08/2022	Dividend payment, paid via Direct Entry, (Ref=1332964320)	0.00	0.00	638.18	638.18
01/08/2022	Dividend payment, paid via Direct Entry, (Ref=1332964320)	0.00	638.18	0.00	0.00
01/08/2022	Transfer from Pending Withdrawals account to fund payment (Pay Ref 1332964320)	0.00	0.00	638.18	638.18
01/08/2022	Transfer from Pending Withdrawals account to fund payment (Pay Ref 1332964320)	0.00	638.18	0.00	0.00
28/12/2022	Residual payout, transfer to pending withdrawal account in preparation for payment (Pay Ref 1370102340)	0.00	0.00	7.42	7.42
28/12/2022	Residual payout, transfer to pending withdrawal account in preparation for payment (Pay Ref 1370102340)	0.00	7.42	0.00	0.00



Date	Description	Quantity	Debits	Credits	Balance
28/12/2022	Transfer from Pending Withdrawals account to fund payment (Pay Ref 1370102340)	0.00	0.00	7.42	7.42
28/12/2022	Transfer from Pending Withdrawals account to fund payment (Pay Ref 1370102340)	0.00	7.42	0.00	0.00
28/12/2022	Withdrawal from the SMA, paid via Direct Entry, (Ref=1370102340)	0.00	0.00	7.42	7.42
28/12/2022	Withdrawal from the SMA, paid via Direct Entry, (Ref=1370102340)	0.00	7.42	0.00	0.00
19/04/2023	1878 Ex 27/09/2019 Tax refund	0.00	0.00	2.00	2.00
19/04/2023	1878 Ex 27/09/2019 Tax refund	0.00	2.00	0.00	0.00
19/04/2023	6113 Ex 27/09/2019 Tax refund	0.00	0.00	2.49	2.49
19/04/2023	6113 Ex 27/09/2019 Tax refund	0.00	2.49	0.00	0.00
19/04/2023	6302 Ex 27/09/2019 Tax refund	0.00	0.00	2.08	2.08
19/04/2023	6302 Ex 27/09/2019 Tax refund	0.00	2.08	0.00	0.00
01/06/2023	Residual payout, transfer to pending withdrawal account in preparation for payment (Pay Ref 1379225421)	0.00	0.00	6.57	6.57
01/06/2023	Residual payout, transfer to pending withdrawal account in preparation for payment (Pay Ref 1379225421)	0.00	6.57	0.00	0.00
01/06/2023	Transfer from Pending Withdrawals account to fund payment (Pay Ref 1379225421)	0.00	0.00	6.57	6.57
01/06/2023	Transfer from Pending Withdrawals account to fund payment (Pay Ref 1379225421)	0.00	6.57	0.00	0.00
01/06/2023	Withdrawal from the SMA, paid via Direct Entry, (Ref=1379225421)	0.00	0.00	6.57	6.57



Date	Description	Quantity	Debits	Credits	Balance
01/06/2023	Withdrawal from the SMA, paid via Direct Entry, (Ref=1379225421)	0.00	6.57	0.00	0.00
30/06/2023	Closing Balance	0.00	0.00	0.00	0.00
Fund Suspense /	Vanguard Cash Account				
01/07/2022	Opening Balance	0.00	0.00	0.00	0.00
02/07/2022	Interest	0.00	0.00	32.36	32.36
02/07/2022	Interest	0.00	32.36	0.00	0.00
02/08/2022	Interest	0.00	0.00	109.89	109.89
02/08/2022	Interest	0.00	109.89	0.00	0.00
02/09/2022	Interest	0.00	0.00	152.05	152.05
02/09/2022	Interest	0.00	152.05	0.00	0.00
04/10/2022	Interest	0.00	0.00	191.94	191.94
04/10/2022	Interest	0.00	191.94	0.00	0.00
24/10/2022	Withdrawal	0.00	0.00	90,000.00	90,000.00
24/10/2022	Withdrawal	0.00	90,000.00	0.00	0.00
02/11/2022	Interest	0.00	0.00	136.26	136.26
02/11/2022	Interest	0.00	136.26	0.00	0.00
02/12/2022	Interest	0.00	0.00	1.19	1.19
02/12/2022	Interest	0.00	1.19	0.00	0.00
04/01/2023	Interest	0.00	0.00	1.68	1.68



Date	Description	Quantity	Debits	Credits	Balance
04/01/2023	Interest	0.00	1.68	0.00	0.00
02/02/2023	Interest	0.00	0.00	1.44	1.44
02/02/2023	Interest	0.00	1.44	0.00	0.00
02/03/2023	Interest	0.00	0.00	1.51	1.51
02/03/2023	Interest	0.00	1.51	0.00	0.00
04/04/2023	Interest	0.00	0.00	1.89	1.89
04/04/2023	Interest	0.00	1.89	0.00	0.00
02/05/2023	Interest	0.00	0.00	1.54	1.54
02/05/2023	Interest	0.00	1.54	0.00	0.00
02/06/2023	Interest	0.00	0.00	1.86	1.86
02/06/2023	Interest	0.00	1.86	0.00	0.00
30/06/2023	Closing Balance	0.00	0.00	0.00	0.00
Fund Suspense / W	lestpac eSaver				
01/07/2022	Opening Balance	0.00	0.00	0.00	0.00
04/10/2022	Deposit Balmain NSW	0.00	0.00	250,000.00	250,000.00
04/10/2022	Deposit Balmain NSW	0.00	250,000.00	0.00	0.00
31/10/2022	Interest Paid	0.00	0.00	157.19	157.19
31/10/2022	Interest Paid	0.00	157.19	0.00	0.00
31/10/2022	Interest Paid - Introductory	0.00	0.00	157.19	157.19

0.00

268.15

0.00

31/10/2022

Interest Paid - Introductory

SMSF AUSTRALIA

425.34

Date	Description	Quantity	Debits	Credits	Balance
31/10/2022	Interest Paid - Introductory	0.00	199.00	0.00	226.34
31/10/2022	Interest Paid - Introductory	0.00	226.34	0.00	0.00
31/10/2022	Withholding Tax 47.00% On Total Interest Paid 425.34	0.00	0.00	199.00	199.00
31/10/2022	Withholding Tax 47.00% On Total Interest Paid 425.34	0.00	199.00	0.00	0.00
30/11/2022	Interest Paid	0.00	0.00	174.81	174.81
30/11/2022	Interest Paid	0.00	174.81	0.00	0.00
30/11/2022	Interest Paid - Introductory	0.00	0.00	174.81	174.81
30/11/2022	Interest Paid - Introductory	0.00	0.00	298.21	473.02
30/11/2022	Interest Paid - Introductory	0.00	222.00	0.00	251.02
30/11/2022	Interest Paid - Introductory	0.00	251.02	0.00	0.00
30/11/2022	Withholding Tax 47.00% On Total Interest Paid 473.02	0.00	0.00	222.00	222.00
30/11/2022	Withholding Tax 47.00% On Total Interest Paid 473.02	0.00	222.00	0.00	0.00
08/12/2022	Withdrawal Online 1237468 Tfr Westpac 55+ For Pension	0.00	0.00	5,000.00	5,000.00
08/12/2022	Withdrawal Online 1237468 Tfr Westpac 55+ For Pension	0.00	5,000.00	0.00	0.00
30/12/2022	Interest Paid	0.00	0.00	172.42	172.42
30/12/2022	Interest Paid	0.00	172.42	0.00	0.00
30/12/2022	Interest Paid - Introductory	0.00	0.00	172.42	172.42
30/12/2022	Interest Paid - Introductory	0.00	0.00	294.14	466.56



Balance	Credits	Debits	Quantity	Description	Date
247.56	0.00	219.00	0.00	Interest Paid - Introductory	30/12/2022
0.00	0.00	247.56	0.00	Interest Paid - Introductory	30/12/2022
219.00	219.00	0.00	0.00	Withholding Tax 47.00% On Total Interest Paid 466.56	30/12/2022
0.00	0.00	219.00	0.00	Withholding Tax 47.00% On Total Interest Paid 466.56	30/12/2022
183.11	183.11	0.00	0.00	Interest Paid	31/01/2023
0.00	0.00	183.11	0.00	Interest Paid	31/01/2023
183.11	183.11	0.00	0.00	Interest Paid - Introductory	31/01/2023
495.48	312.37	0.00	0.00	Interest Paid - Introductory	31/01/2023
263.48	0.00	232.00	0.00	Interest Paid - Introductory	31/01/2023
0.00	0.00	263.48	0.00	Interest Paid - Introductory	31/01/2023
232.00	232.00	0.00	0.00	Withholding Tax 47.00% On Total Interest Paid 495.48	31/01/2023
0.00	0.00	232.00	0.00	Withholding Tax 47.00% On Total Interest Paid 495.48	31/01/2023
872.00	872.00	0.00	0.00	Deposit Tfnwt Refund Sys Tfn Wt Refund- 2020	07/02/2023
0.00	0.00	872.00	0.00	Deposit Tfnwt Refund Sys Tfn Wt Refund- 2020	07/02/2023
246,760.40	246,760.40	0.00	0.00	Withdrawal Online 1381384 Tfr Westpac 55+ to 55+ and Retired	10/02/2023
0.00	0.00	246,760.40	0.00	Withdrawal Online 1381384 Tfr Westpac 55+ to 55+ and Retired	10/02/2023
57.38	57.38	0.00	0.00	Interest Paid	28/02/2023



		1			
Date	Description	Quantity	Debits	Credits	Balance
28/02/2023	Interest Paid	0.00	57.38	0.00	0.00
28/02/2023	Interest Paid - Introductory	0.00	0.00	97.89	97.89
28/02/2023	Interest Paid - Introductory	0.00	97.89	0.00	0.00
31/03/2023	Interest Paid	0.00	0.00	0.20	0.20
31/03/2023	Interest Paid	0.00	0.20	0.00	0.00
31/03/2023	Interest Paid - Introductory	0.00	0.00	0.06	0.06
31/03/2023	Interest Paid - Introductory	0.00	0.06	0.00	0.00
28/04/2023	Interest Paid	0.00	0.00	0.21	0.21
28/04/2023	Interest Paid	0.00	0.21	0.00	0.00
01/05/2023	Withdrawal Cash Balmain NSW	0.00	255.74	0.00	255.74
02/05/2023	Withdrawal Cash Balmain NSW	0.00	0.00	255.74	0.00
31/05/2023	Interest Paid	0.00	0.00	0.02	0.02
31/05/2023	Interest Paid	0.00	0.02	0.00	0.00
30/06/2023	Closing Balance	0.00	0.00	0.00	0.00
Member Entitlement A	ccounts / Mr Ian Woodhill / Account Based	d Pension (12.43% Tax F	ree)		
01/07/2022	Opening Balance	0.00	0.00	0.00	731,663.04
07/10/2022	Pension Drawdown - Gross	0.00	1,008.00	0.00	730,655.04
10/10/2022	Pension Drawdown - Gross	0.00	1,070.00	0.00	729,585.04
10/11/2022	Pension Drawdown - Gross	0.00	2,210.00	0.00	727,375.04
09/12/2022	Pension Drawdown - Gross	0.00	2,210.00	0.00	725,165.04

Dete	Decemination	Oursettitu	Dahita	One dite	Delever	
Date	Description	Quantity	Debits	Credits	Balance	
28/02/2023	Interest Paid	0.00	57.38	0.00	0.00	
28/02/2023	Interest Paid - Introductory	0.00	0.00	97.89	97.89	
28/02/2023	Interest Paid - Introductory	0.00	97.89	0.00	0.00	
31/03/2023	Interest Paid	0.00	0.00	0.20	0.20	
31/03/2023	Interest Paid	0.00	0.20	0.00	0.00	
31/03/2023	Interest Paid - Introductory	0.00	0.00	0.06	0.06	
31/03/2023	Interest Paid - Introductory	0.00	0.06	0.00	0.00	
28/04/2023	Interest Paid	0.00	0.00	0.21	0.21	
28/04/2023	Interest Paid	0.00	0.21	0.00	0.00	
01/05/2023	Withdrawal Cash Balmain NSW	0.00	255.74	0.00	255.74	
02/05/2023	Withdrawal Cash Balmain NSW	0.00	0.00	255.74	0.00	
31/05/2023	Interest Paid	0.00	0.00	0.02	0.02	
31/05/2023	Interest Paid	0.00	0.02	0.00	0.00	
30/06/2023	Closing Balance	0.00	0.00	0.00	0.00	
Member Entitlement Accounts / Mr Ian Woodhill / Account Based Pension (12.43% Tax Free)						
01/07/2022	Opening Balance	0.00	0.00	0.00	731,663.04	
07/10/2022	Pension Drawdown - Gross	0.00	1,008.00	0.00	730,655.04	
10/10/2022	Pension Drawdown - Gross	0.00	1,070.00	0.00	729,585.04	
10/11/2022	Pension Drawdown - Gross	0.00	2,210.00	0.00	727,375.04	
09/12/2022	Pension Drawdown - Gross	0.00	2,210.00	0.00	725,165.04	



Date	Description	Quantity	Debits	Credits	Balance	
10/01/2023	Pension Drawdown - Gross	0.00	2,210.00	0.00	722,955.04	
10/02/2023	Pension Drawdown - Gross	0.00	2,210.00	0.00	720,745.04	
10/03/2023	Pension Drawdown - Gross	0.00	2,210.00	0.00	718,535.04	
06/04/2023	Pension Drawdown - Gross	0.00	2,210.00	0.00	716,325.04	
09/05/2023	Pension Drawdown - Gross	0.00	2,500.00	0.00	713,825.04	
10/05/2023	Pension Drawdown - Gross	0.00	2,210.00	0.00	711,615.04	
09/06/2023	Pension Drawdown - Gross	0.00	2,210.00	0.00	709,405.04	
30/06/2023	Investment Profit or Loss	0.00	0.00	17,665.50	727,070.54	
30/06/2023	Closing Balance	0.00	0.00	0.00	727,070.54	
Member Entitlement Accounts / Ms Susan Woodwill / Account Based Pension (91.64% Tax Free)						
01/07/2022	Opening Balance	0.00	0.00	0.00	310,775.44	
08/07/2022	Pension Drawdown - Gross	0.00	2,210.00	0.00	308,565.44	
10/08/2022	Pension Drawdown - Gross	0.00	2,210.00	0.00	306,355.44	
09/09/2022	Pension Drawdown - Gross	0.00	2,210.00	0.00	304,145.44	
10/10/2022	Pension Drawdown - Gross	0.00	1,140.00	0.00	303,005.44	
30/06/2023	Investment Profit or Loss	0.00	0.00	7,422.44	310,427.88	
30/06/2023	Closing Balance	0.00	0.00	0.00	310,427.88	

Date	Description	Quantity	Debits	Credits	Balance	
10/01/2023	Pension Drawdown - Gross	0.00	2,210.00	0.00	722,955.04	
10/02/2023	Pension Drawdown - Gross	0.00	2,210.00	0.00	720,745.04	
10/03/2023	Pension Drawdown - Gross	0.00	2,210.00	0.00	718,535.04	
06/04/2023	Pension Drawdown - Gross	0.00	2,210.00	0.00	716,325.04	
09/05/2023	Pension Drawdown - Gross	0.00	2,500.00	0.00	713,825.04	
10/05/2023	Pension Drawdown - Gross	0.00	2,210.00	0.00	711,615.04	
09/06/2023	Pension Drawdown - Gross	0.00	2,210.00	0.00	709,405.04	
30/06/2023	Investment Profit or Loss	0.00	0.00	17,665.50	727,070.54	
30/06/2023	Closing Balance	0.00	0.00	0.00	727,070.54	
Member Entitlement Accounts / Ms Susan Woodwill / Account Based Pension (91.64% Tax Free)						
01/07/2022	Opening Balance	0.00	0.00	0.00	310,775.44	
08/07/2022	Pension Drawdown - Gross	0.00	2,210.00	0.00	308,565.44	
10/08/2022	Pension Drawdown - Gross	0.00	2,210.00	0.00	306,355.44	
09/09/2022	Pension Drawdown - Gross	0.00	2,210.00	0.00	304,145.44	
10/10/2022	Pension Drawdown - Gross	0.00	1,140.00	0.00	303,005.44	
30/06/2023	Investment Profit or Loss	0.00	0.00	7,422.44	310,427.88	
30/06/2023	Closing Balance	0.00	0.00	0.00	310,427.88	



Permanent Documents

OCR_SMSF Engagement Letter Signed.pdf

OCR_WoodhillSuperFund Investment Strategy.pdf



Additional Documents

2023 ATO ICA.pdf



Self-managed superannuation fund annual return

Who should complete this annual return?

Only self-managed superannuation funds (SMSFs) can complete this annual return. All other funds must complete the Fund income tax return 2023 (NAT 71287).

1

The Self-managed superannuation fund annual return instructions 2023 (NAT 71606) (the instructions) can assist you to complete this annual return.

The SMSF annual return cannot be used to notify us of a
change in fund membership. You must update fund details
via ABR.gov.au or complete the Change of details for
superannuation entities form (NAT 3036).

To complete this annual return

- Print clearly, using a BLACK pen only.
- Use BLOCK LETTERS and print one character per box.



Place |X| in ALL applicable boxes.

Postal address for annual returns: Australian Taxation Office **GPO Box 9845** [insert the name and postcode of your capital city]

> For example; Australian Taxation Office **GPO Box 9845** SYDNEY NSW 2001

Section A: Fund information

******* Tax file number (TFN)

Yes

Yes

To assist processing, write the fund's TFN at the top of pages 3, 5, 7 and 9.

The ATO is authorised by law to request your TFN. You are not obliged to quote your TFN but not quoting it could increase the chance of delay or error in processing your annual return. See the Privacy note in the Declaration.

2 Name of self-managed superannuation fund (SMSF)

Woodhill Super Fund 3 Australian business number (ABN) (if applicable) 26975797708 **Current postal address** 4 PO Box 230 Suburb/town State/territory Postcode Glen Osmond 5064 SA 5 Annual return status Is this an amendment to the SMSF's 2023 return? No

Is this the first required return for a newly registered SMSF?

B No

1000%+' \$' MS

Fund's tax file number (TFN) ********

6 SMSF auditor

Auditor's name		
Title: MR		
Family name		
Boys		
First given name Other given names		
Anthony		
SMSF Auditor Number Auditor's phone number		
100014140 04 10702708		
Postal address		
PO Box 3376		
Suburb/town	State/territory	Postcode
Rundle Mall	SA	5000
Date audit was completed A		
Was Part A of the audit report qualified? B No X Yes		
Was Part B of the audit report qualified? C No X Yes		
f Part B of the audit report was qualified, nave the reported issues been rectified? D No Yes		

7 Electronic funds transfer (EFT)

We need your self-managed super fund's financial institution details to pay any super payments and tax refunds owing to you.

A Fund's financial institution account details

This account is used for super contributions and rollovers. Do not provide a tax agent account here.

Fund BSB number	186200	Fund account number	122686678
Fund account name			
Susan Woodwill & la	n Woodhill ATF Wood	Ihill Super Fund	

I would like my tax refunds made to this account. \square Go to C.

B Financial institution account details for tax refunds

This account is used for tax refunds. You can provide a tax agent account here.

BSB number	Account number	
Account name		

C Electronic service address alias

Provide the electronic service address alias (ESA) issued by your SMSF messaging provider. (For example, SMSFdataESAAlias). See instructions for more information.

smsfdataflow

	1000%+' \$' MS
	Fund's tax file number (TFN)
8	Status of SMSF Australian superannuation fund A No Yes X Fund benefit structure B A Code
	Does the fund trust deed allow acceptance of the Government's Super Co-contribution and Low Income Super Amounts?
9	Was the fund wound up during the income year? No X Yes) If yes, provide the date on which the fund was wound up No X Yes) If yes, provide the date on which the fund was wound up
10	Exempt current pension income Did the fund pay retirement phase superannuation income stream benefits to one or more members in the income year?
	To claim a tax exemption for current pension income, you must pay at least the minimum benefit payment under the law. Record exempt current pension income at Label A.
	No Go to Section B: Income.
	Yes X Exempt current pension income amount A \$ 18439-00
	Which method did you use to calculate your exempt current pension income?
	Segregated assets method B
	Unsegregated assets method C Was an actuarial certificate obtained? D Yes
	Did the fund have any other income that was assessable?
	E Yes Go to Section B: Income.
	No X Choosing 'No' means that you do not have any assessable income, including no-TFN quoted contributions. Go to Section C: Deductions and non-deductible expenses. (Do not complete Section B: Income.)
	If you are entitled to claim any tax offsets, you can list these at Section D: Income tax calculation statement.

Section E	: Income
-----------	----------

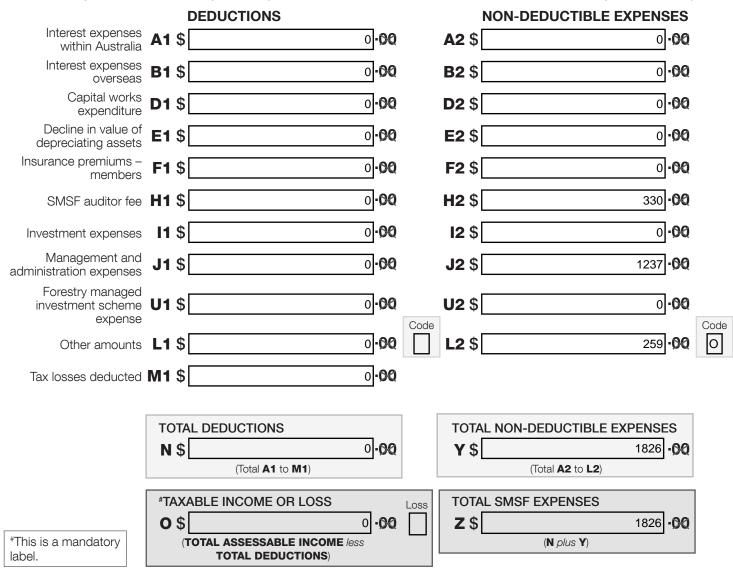
Do not complete this section if all superannuation interests in the SMSF were supporting superannuation income streams in the retirement phase for the entire year, there was no other income that was assessable, and you have not realised a deferred notional gain. If you are entitled to claim any tax offsets, you can record these at Section D: Income tax calculation statement.

			If the total capital loss c	r total capital gain is greater than to use the transitional CGT relief in
Did you have a capit (CGT) event durin	ng the year? G	No Yes	2017 and the deferred	notional gain has been realised, Capital gains tax (CGT) schedule 20
	applied an or rollover?	No Yes	Code	
		Net capital gain	A \$	·00
Gross rer	nt and other leasi	ng and hiring income	в\$	•00
		Gross interest	C \$.00
	Forestry	managed investment scheme income	X \$	-00
Gross foreign inc D1 \$	come	Net foreign income	D \$	•00
Australian franking	credits from a Ne	ew Zealand company	E \$	•00
		Transfers from foreign funds	F \$	•00 Number
	Gr	ross payments where ABN not quoted	H \$.00
Calculation of assessable Assessable employer co		Gross distribution from partnerships	I \$	• 00
R1 \$	-90	*Unfranked dividend amount	J \$	-00
lus Assessable personal co	ontributions	*Franked dividend	κ \$	-00
lus #*No-TFN-quoted con		amount *Dividend franking	L \$	-00
(an amount must be include	0 •00 ed even if it is zero)	credit *Gross trust		Code
ess Transfer of liability to life company or PS		distributions Assessable		
R6 \$	·00	contributions (R1 plus R2 plus R3 less R6)	R \$.00
Calculation of non-arm's leader non-arm's leader non-arm's length private co		*Other income	S \$	Code
/us *Net non-arm's length trus	st distributions	*Assessable income due to changed tax status of fund	Т \$.00
<i>Ius</i> *Net other non-arm's ler	ngth income	Net non-arm's length income (subject to 45% tax rate) (U1 plus U2 plus U3)	U \$	-00
[#] This is a mandatory label.		GROSS INCOME (Sum of labels A to U)	W \$	Loss
*If an amount is entered at this label,	Exempt cu	rrent pension income	Y \$.00
check the instructions to ensure the correct tax treatment has		SESSABLE /IE (W less Y) V \$		

Section C: Deductions and non-deductible expenses

12 Deductions and non-deductible expenses

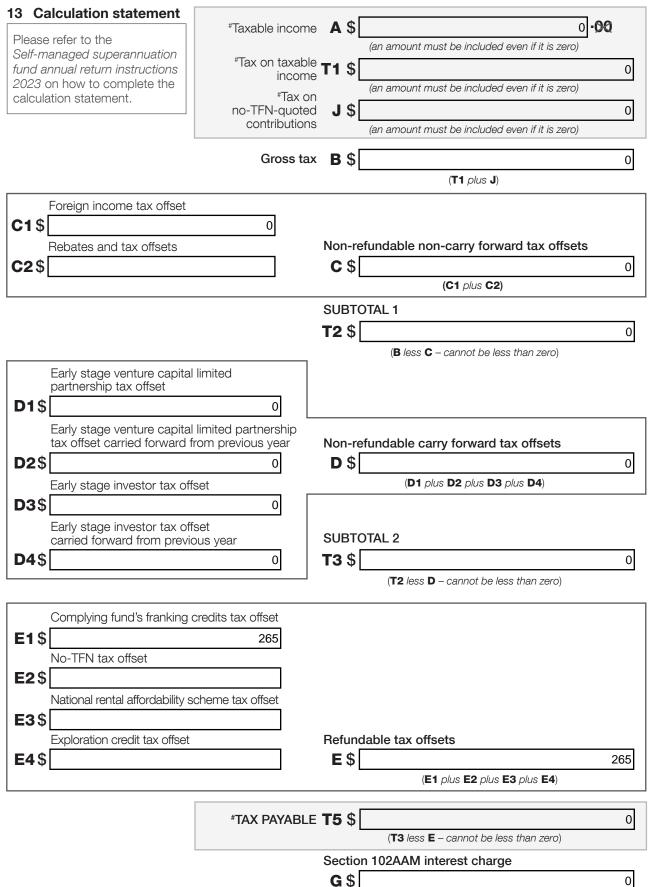
Under 'Deductions' list all expenses and allowances you are entitled to claim a deduction for. Under 'Non-deductible expenses', list all other expenses or normally allowable deductions that you cannot claim as a deduction (for example, all expenses related to exempt current pension income should be recorded in the 'Non-deductible expenses' column).



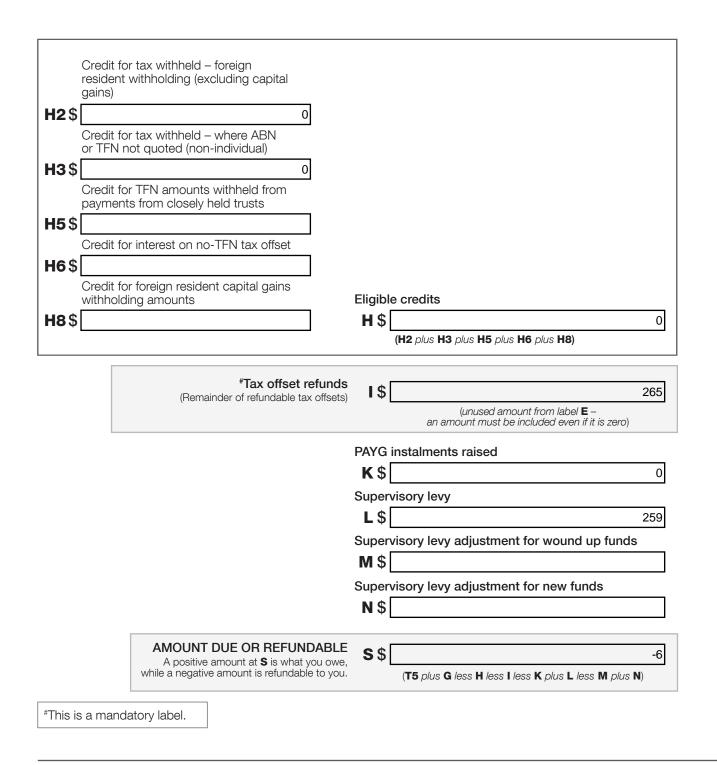
Section D: Income tax calculation statement

#Important:

Section B label R3, Section C label O and Section D labels A,T1, J, T5 and I are mandatory. If you leave these labels blank, you will have specified a zero amount.




1000%+' \$' MS



Section E: Losses

14 Losses

If total loss is greater than \$100,000, complete and attach a *Losses schedule 2023*. Tax losses carried forward to later income years Net capital losses carried forward to later income years



Section F: Member information

MEMBER 1

Title: MR		
Family name		
Woodhill		
First given name	Other given names	
lan	Meredith	Year
Member's TFN See the Privacy note in the Declaration.	Date of birth 04/02/1947	100
Contributions OPENING ACCOL	JNT BALANCE \$ 731663.04	
Refer to instructions for completing these labeled	els. Proceeds from primary residence disposal	
Employer contributions A \$ ABN of principal employer A1 Personal contributions	0 Receipt date Day Month Year 0 H1	
B \$ CGT small business retirement exemption	0 J \$ 0 Transfer from reserve: assessable amount	
C \$ CGT small business 15-year exemption am D \$	0 K \$ 0	
Personal injury election E \$ Spouse and child contributions	OContributions from non-complying funds and previously non-complying fundsT\$OAny other contributions	
 F \$ Other third party contributions G \$ 	0 Any other contributions (including Super Co-contributions and Low Income Super Amounts) 0 M \$	
TOTAL CONTRIBUTIONS	S N \$ 0 (Sum of labels A to M)	
Other transactions Allo	or losses O \$	Loss
Accumulation phase account balance S1 \$ 0	Inward rollovers and transfers Outward	
Retirement phase account balance - Non CDBIS	rollovers and Q\$0	Code
S2 \$ 727070.54 Retirement phase account balance – CDBIS		
S3 \$0	stream R2 \$ 22258	М
0 TRIS Count CLOSING ACCO	UNT BALANCE \$ (S1 plus S2 plus S3)	
	on phase value X1 \$	
	ent phase value X2 \$	
Outstanding li borrowing arrang	imited recourse gement amount	

1000%+' \$' MS

Fund's tax file number (TFN)

MEMBER 2

Title: MS		
Family name		
Woodwill		
First given name	Other given names	
Susan	Elizabeth	onth Year
Member's TFN	Date of birth 19/06/1948	Jilli Tear
See the Privacy note in the Declaration.		
Contributions OPENING ACCOU		75.44
Contributions OPENING ACCOU	STOR	75.44
	Proceeds from primary residence disposal	
Refer to instructions for completing these labe	IS. H \$ 0	1
Employer contributions	Receipt date Day Month Year	1
A \$ 0	H1	
ABN of principal employer	Assessable foreign superannuation fund amount	ł
A1		
Personal contributions	Non-assessable foreign superannuation fund amo	unt
B \$ 0	J \$ 0	
CGT small business retirement exemption	Transfer from reserve: assessable amount	
C \$0	K \$ 0	
CGT small business 15-year exemption amount	Transfer from reserve: non-assessable amount	
D \$ 0	L \$ 0	
Personal injury election	Contributions from non-complying funds	
E \$0	and previously non-complying funds	
Spouse and child contributions	T \$ 0 Any other contributions	
	(including Super Co-contributions and Low Income Super Amounts)	
Other third party contributions G \$ 0	Low Income Super Amounts)	
G \$ 0		
TOTAL CONTRIBUTIONS N	0	
	(Sum of labels A to M)	
		Loss
Other transactions Allo	cated earnings O \$	22.44
	or losses	
Accumulation phase account balance	rollovers and P \$	0
S1 \$ 0	transfers	
Retirement phase account balance	Outward rollovers and Q \$	0
– Non CDBIS	transfers	Code
S2 \$ 310427.88	Lump Sum R1 \$	
Retirement phase account balance	payments	
- CDBIS	Income stream R2 \$	7770 M
S3 \$0	payments	
0 TRIS Count CLOSING ACCOU	JNT BALANCE S S 3104	27.88
	(S1 plus S2 plus S3)	
Accumulation	on phase value X1 \$	
Ratiromo	nt phase value X2 \$	
]
Outstanding li borrowing arrang	nited recourse ement amount	
5 0		

0**-00**

0.00

0-00

5a Australian managed investments		Listed trusts	A	\$
		Unlisted trusts	В	\$[
		Insurance policy	С	\$
	Other	managed investments	D	\$[
5b Australian direct investments	C	Cash and term deposits	Е	\$
Limited recourse borrowing arrang Australian residential real property	ements	Debt securities	F	\$[
J1 \$	0 .00	Loans	G	\$
Australian non-residential real propert	0 -00	Listed shares	H	\$[
Overseas real property		Unlisted shares	I	\$
J3 \$ Australian shares	0.00	Limited recourse orrowing arrangements	J	\$[
J4 \$	0 .00	Non-residential real property	κ	\$[
J5 \$	0 0-00	Residential real property	L	\$
Other J6 \$	0.00	Collectables and personal use assets	Μ	\$[
Property count J7 0		Other assets	0	\$[
5c Other investments		I Crypto-Currency	N	\$[
5d Overseas direct investments		Overseas shares	Ρ	\$[
Over		residential real property	0	¢٢

Othe	er managed investments	D \$	0	00
b Australian direct investments	Cash and term deposits	E \$	955726	00
Limited recourse borrowing arrangements Australian residential real property	Debt securities	F \$	0	00
J1 \$ 0.00	Loans	G \$	0	00
Australian non-residential real property	Listed shares	Н\$	0	00
	Unlisted shares	I \$	0	00
Overseas real property J3 \$ 0	Limited recourse	·		
Australian shares	corrowing arrangements	J \$	0	00
J4 \$O	Non-residential real property	К\$	0	00
J5 \$0.00	Residential real property		0	00
Other	Collectables and personal use assets	М \$	0	00
J6 \$0 • 00	Other assets	. —	259	00
c Other investments	 Crypto-Currency	N¢	81513	.00
	Crypto-Currency	Νφ	01313	QQ
d Overseas direct investments	Overseas shares	Р\$	0	00
Overseas non	-residential real property	Q \$	0	00
Overseas	residential real property	R \$	0	00
Oversea	is managed investments	S \$	0	00
	Other overseas assets	т \$	0	00
TOTAL AUSTRALIAN ANE (Sum of label		U \$	1037498	00
e In-house assets Did the fund have a loan to, lease to or investment in, related parties (known as in-house assets) at the end of the income year?	A No 🔀 Yes 🗍	\$		00

	Fund	d's tax file number (TF	N) ********	1000%+	' \$' MS
15f	financial institution?	A No Yes B No Yes				
16	LIABILITIES					
	Borrowings for limited recourse borrowing arrangements V1 \$00 Permissible temporary borrowings V2 \$00 Other borrowings					
	V3 \$00	Borrowings	V	\$	0 -00	
	Total member closi (total of all CLOSING ACCOUNT BALANCEs fro	ing account balances om Sections F and G) Reserve accounts	w x		1037498 -00 0 -00	
		Other liabilities	Y		00.00	
		TOTAL LIABILITIES	Z	\$	1037498 -00	

Section I: Taxation of financial arrangements

17	Taxation	of financial	arrangements	(TOFA)
----	----------	--------------	--------------	--------

Total TOFA gains	Н\$	-00
Total TOFA losses	Ι\$	-00

Section J: Other information

Family trust election status

If the trust or fund has made, or is making, a family trust election, write the four-digit **income year specified** of the election (for example, for the 2022–23 income year, write **2023**).

If revoking or varying a family trust election, print **R** for revoke or print **V** for variation, and complete and attach the *Family trust election, revocation or variation 2023.*

Interposed entity election status

If the trust or fund has an existing election, write the earliest income year specified. If the trust or fund is making one or more elections this year, write the earliest income year being specified and complete an *Interposed entity election or revocation 2023* for each election.

> If revoking an interposed entity election, print **R**, and complete and attach the *Interposed entity election or revocation 2023*.

Α	
В	

С	

D	

Section K: Declarations

Penalties may be imposed for false or misleading information in addition to penalties relating to any tax shortfalls.

Important

Before making this declaration check to ensure that all income has been disclosed and the annual return, all attached schedules and any additional documents are true and correct in every detail. If you leave labels blank, you will have specified a zero amount or the label was not applicable to you. If you are in doubt about any aspect of the annual return, place all the facts before the ATO.

Privacy

The ATO is authorised by the *Taxation Administration Act 1953* to request the provision of tax file numbers (TFNs). We will use the TFN to identify the entity in our records. It is not an offence not to provide the TFN. However if you do not provide the TFN, the processing of this form may be delayed.

Taxation law authorises the ATO to collect information and disclose it to other government agencies. For information about your privacy go to **ato.gov.au/privacy**

TRUSTEE'S OR DIRECTOR'S DECLARATION:

I declare that, the current trustees and directors have authorised this annual return and it is documented as such in the SMSF's records. I have received a copy of the audit report and are aware of any matters raised therein. The information on this annual return, including any attached schedules and additional documentation is true and correct.

Authorised trustee's, director's or public officer's signature

	<u> </u>	Day Date	Month Year / /
Preferred trustee or director contact deta	nils:	Date	1 1
Title: MR			
Family name			
Woodhill			7
First given name	Other given names		_
lan	Meredith		
Phone number 13 00392544 Email address			
Non-individual trustee name (if applicable)			
ABN of non-individual trustee Time taken to prepar The Commissioner of Taxation, as Registrar of t	e and complete this annual return	Hrs	
provide on this annual return to maintain the interpretermination of th	nd annual return 2023 has been prep	ared in accorda	nce with information
provided by the trustees, that the trustees have giv correct, and that the trustees have authorised me t		nformation provi	ded to me is true and
Tax agent's signature	C		
		Day Date	Month Year
Tax agent's contact details Title: MS Family name			
Cooper			7
First given name	Other given names		_
Emily			
Tax agent's practice			
SMSF Australia			
Tax agent's phone number	Reference number	Tavia	agent number
13 00392544	WOODHILL		57257



Woodhill Super Fund Investment Revaluation as at 30 June 2023

Investment			Price Date	Market Price	Quantity	Market Value	Change in Market Value
Unlisted M	Market						
BTCCOIN	Bitcoin		30 Jun 2023	46,071.58434	1.46736	67,603.60	6,496.52
ETHEREUM	Ethereum		30 Jun 2023	2,922.46034	4.75950	13,909.45	1,977.29
Unlisted M	Market Total					81,513.05	8,473.81
Fund Tota	al					81,513.05	8,473.81



Woodhill Super Fund Investment Income Comparison Report For the period 1 July 2022 to 30 June 2023

		Ledge	[.] Data	_	Announcement Data					
Payment Date	Income Type	Total Income	Tax Credits+	Diff *	Quantity	Held < 45 Days	Amount Per Unit	Total Income	Тах	Credits+
Cash and	Cash Equivalents	5								
CBATD: CB	A Term Deposit ma	turing 7 April 202	3							
07/04/2023	Interest	3,490.41	0.00							
		3,490.41	0.00							
CBATD3: CI	BA Term Deposit m	aturing 13 May 2	023 @ 3.30% p.a	I.						
15/05/2023	Interest	1,850.71	0.00							
		1,850.71	0.00							
MACQTD: M	lacquarie Term Dep	osit maturing 07	02/2023 @ 2.55	% p.a.						
07/02/2023		2,663.01	0.00	•						
		2,663.01	0.00							
МАСОТОЗ	Macquarie Term De	nosit maturing 1	7 May 2023 @ 3	6% n a						
17/05/2023		4,438.36	0.00	070 p.u.						
		4,438.36	0.00							
Total		12,442.49	0.00							
Cash At Ba	ank									
6000: Macqu	uarie CMA									
29/07/2022		271.26	0.00							
31/08/2022	Interest	488.89	0.00							
30/09/2022	Interest	598.53	0.00							
31/10/2022	Interest	314.13	0.00							
30/11/2022	Interest	195.62	0.00							
30/12/2022	Interest	16.93	0.00							
31/01/2023	Interest	15.60	0.00							
28/02/2023	Interest	66.02	0.00							
31/03/2023	Interest	38.96	0.00							
28/04/2023	Interest	32.39	0.00							
31/05/2023	Interest	196.90	0.00							
30/06/2023	Interest	209.36	0.00							
		2,444.59	0.00							
ANZ.BACCT	: Vanguard Cash A	ccount								
02/07/2022	-	32.36	0.00							
02/08/2022	Interest	109.89	0.00							
02/09/2022	Interest	152.05	0.00							
04/10/2022	Interest	191.94	0.00							
02/11/2022	Interest	136.26	0.00							
02/12/2022	Interest	1.19	0.00							
04/01/2023	Interest	1.68	0.00							
02/02/2023	Interest	1.44	0.00							
02/03/2023	Interest	1.51	0.00							
04/04/2023	Interest	1.89	0.00							
02/05/2023	Interest	1.54	0.00							
02/06/2023	Interest	1.86	0.00							

+Note: Tax Credits refer to franking credits for domestic income and foreign tax credits where the income is foreign in nature.

Woodhill Super Fund Investment Income Comparison Report For the period 1 July 2022 to 30 June 2023

		Ledge	r Data		Announcement Data				
Payment Date	Income Type	Total Income	Tax Credits+	Diff *	Quantity	Held < 45 Days	Amount Per Unit	Total Income	Tax Credits+
		633.61	0.00						
WBC.BACC	T: Westpac eSaver								
31/10/2022	Interest	425.34	0.00						
30/11/2022	Interest	473.02	0.00						
30/12/2022	Interest	466.56	0.00						
31/01/2023	Interest	495.48	0.00						
28/02/2023	Interest	155.27	0.00						
31/03/2023	Interest	0.26	0.00						
28/04/2023	Interest	0.21	0.00						
31/05/2023	Interest	0.02	0.00						
		2,016.16	0.00						
Total		5,094.36	0.00						
Total		0.00	0.00				-	0.00	0.00
Total		0.00	0.00				-	0.00	0.00
Shares in I	Listed Companies	;							
ALL: Aristo	crat Leisure Limited	(ASX:ALL)							
01/07/2022	Dividend	104.78	44.91		403	0	0.2600	104.78	44.91
		104.78	44.91				-	104.78	44.91
ANZ: ANZ G	roup Holdings Limi	ted (ASX:ANZ)							
01/07/2022	Dividend	343.44	147.19		477	0	0.7200	343.44	147.19
		343.44	147.19				_	343.44	147.19
NAB: Natior	nal Australia Bank L	imited (ASX:NAE	3)						
05/07/2022	Dividend	170.09	72.90		233	0	0.7300	170.09	72.90
		170.09	72.90				_	170.09	72.90
Total		618.31	265.00				-	618.31	265.00
Shares in I	Listed Companies	- Foreign							
1878.TSE: D	aito Trust Construc	tion Co Ltd (TSE	:1878)						
	Foreign Income	19.87	0.00	*					
19/04/2023	Foreign Income	0.00	(2.00)	*					
		19.87	(2.00)				-	0.00	0.00
19/04/2023	Foreign Income	0.00	(2.49)	*					
19/04/2023	Foreign Income	0.00	(2.08)	*					
Total		19.87	(6.57)				-	0.00	0.00
Total		0.00	0.00				-	0.00	0.00
Total		0.00	0.00				-	0.00	0.00

+Note: Tax Credits refer to franking credits for domestic income and foreign tax credits where the income is foreign in nature.



Tax Accounting Reconciliation

For the period 1 July 2022 to 30 June 2023

Operating Statement Profit vs. Provision for In	2023 \$	
Benefits Accrued as a Result of Operations before Income	Тах	(4,940.06)
<u>ADD:</u>		
Pension Non-deductible Expenses Pensions Paid		1,826.50 30,028.00
LESS:		
Increase in Market Value		8,473.81
Pension Exempt Income Rounding		18,439.00 1.63
Taxable Income or Loss	-	0.00
	Income Amount	Tax Amount
Gross Tax @ 15% for Concessional Income	0.00	0.00
Gross Tax @ 45% for Net Non-Arm's Length Income	0.00	0.00
No-TFN Quoted Contributions @ 32%	0.00	0.00
Change in Carried Forward Losses	0.00	0.00
Provision for Income Tax	-	0.00
Provision for Income Tax vs. Income Tax Expe	ense	
Provision for Income Tax		0.00
Income Tax Expense	-	0.00

Provision for Income Tax vs. Income Tax Payable	
Provision for Income Tax	0.00
ADD: Foreign Tax Credits	6.57
LESS: Franking Credits	265.00
Income Tax Payable (Receivable)	(258.43)

Exempt Current Pension Income Settings

Pension Exempt % (Actuarial)
Pension Exempt % (Expenses)
Assets Segregated For Pensions



		F	Tax Return	
Description	Investment Reference	Date	Ref.	Amoun
Income		Se		
Net Capital Gain				
Deferred Capital Gain Realised		30 Jun 2023	А	0.00
Less Capital Losses Applied		30 Jun 2023	А	0.00
Less Discount		30 Jun 2023	А	0.00
To <mark>ta</mark> l Net Capital Gain			Α	0.00
Total Gross Rent and Other Leasing & H	Hiring Income		В	0.00
Gross Interest				
ATO ATO004000017634710		17 May 2023	С	0.60
MACQUARIE CMA INTEREST PAID	6000: Macquarie CMA	29 Jul 2022	С	271.26
MACQUARIE CMA INTEREST PAID	6000: Macquarie CMA	31 Aug 2022	С	488.89
MACQUARIE CMA INTEREST PAID	6000: Macquarie CMA	30 Sep 2022	С	598.53
MACQUARIE CMA INTEREST PAID	6000: Macquarie CMA	31 Oct 2022	С	314.13
MACQUARIE CMA INTEREST PAID	6000: Macquarie CMA	30 Nov 2022	С	195.62
MACQUARIE CMA INTEREST PAID	6000: Macquarie CMA	30 Dec 2022	С	16.93
MACQUARIE CMA INTEREST PAID	6000: Macquarie CMA	31 Jan 2023	С	15.60
MACQUARIE CMA INTEREST PAID	6000: Macquarie CMA	28 Feb 2023	С	66.02
MACQUARIE CMA INTEREST PAID	6000: Macquarie CMA	31 Mar 2023	С	38.96
MACQUARIE CMA INTEREST PAID	6000: Macquarie CMA	28 Apr 2023	С	32.39
MACQUARIE CMA INTEREST PAID	6000: Macquarie CMA	31 May 2023	С	196.90
MACQUARIE CMA INTEREST PAID	6000: Macquarie CMA	30 Jun 2023	С	209.36
nterest	ANZ.BACCT: Vanguard Cash Account	02 Jul 2022	С	32.36
nterest	ANZ.BACCT: Vanguard Cash Account	02 Aug 2022	С	109.89
nterest	ANZ.BACCT: Vanguard Cash Account	02 Sep 2022	С	152.05
nterest	ANZ.BACCT: Vanguard Cash Account	04 Oct 2022	С	191.94
Interest	ANZ.BACCT: Vanguard Cash Account	02 Nov 2022	С	136.26
Interest	ANZ.BACCT: Vanguard Cash Account	02 Dec 2022	С	1.19
Interest	ANZ.BACCT: Vanguard Cash Account	04 Jan 2023	С	1.68
nterest	ANZ.BACCT: Vanguard Cash Account	02 Feb 2023	С	1.44
nterest	ANZ.BACCT: Vanguard Cash Account	02 Mar 2023	С	1.51
nterest	ANZ.BACCT: Vanguard Cash Account	04 Apr 2023	С	1.89
nterest	ANZ.BACCT: Vanguard Cash Account	02 May 2023	С	1.54
nterest	ANZ.BACCT: Vanguard Cash Account	02 Jun 2023	С	1.86
Investment Income	CBATD: CBA Term Deposit maturing 7 April 2023	07 Apr 2023	С	3,490.41
CBA - NetBank	CBATD3: CBA Term Deposit maturing 13 May 2023 @ 3.30% p.a.	15 May 2023	С	1,850.71
Investment Income	MACQTD: Macquarie Term Deposit maturing 07/02/2023 @ 2.55% p.a.	07 Feb 2023	С	2,663.01
MACQUARIE BANK MACQUARIE PERSONAL	MACQTD3: Macquarie Term Deposit maturing 17 May 2023 @ 3.6% p.a.	17 May 2023	С	4,438.36
nterest Paid - Introductory	WBC.BACCT: Westpac eSaver	31 Oct 2022	С	425.34
nterest Paid - Introductory	WBC.BACCT: Westpac eSaver	30 Nov 2022	С	473.02
Interest Paid - Introductory	WBC.BACCT: Westpac eSaver	30 Dec 2022	С	466.56

			Tax Return	
Description	Investment Reference	Date	Ref.	Amount
Interest Paid - Introductory	WBC.BACCT: Westpac eSaver	31 Jan 2023	С	495.48
Interest Paid	WBC.BACCT: Westpac eSaver	28 Feb 2023	С	57.38
Interest Paid - Introductory	WBC.BACCT: Westpac eSaver	28 Feb 2023	С	97.89
Interest Paid	WBC.BACCT: Westpac eSaver	31 Mar 2023	С	0.20
Interest Paid - Introductory	WBC.BACCT: Westpac eSaver	31 Mar 2023	С	0.06
Interest Paid	WBC.BACCT: Westpac eSaver	28 Apr 2023	С	0.21
Interest Paid	WBC.BACCT: Westpac eSaver	31 May 2023	С	0.02
			С	(0.45)
Total Gross Interest			С	17,537.00
Total Forestry Managed Investment Scheme	Income		X	0.00
Net Foreign Income			_	
1878 Dividend (Pay Ref 1332964320)	1878.TSE: Daito Trust Construction Co Ltd	19 Jul 2022	D	19.87
1878 Ex 27/09/2019 Tax refund	1878.TSE: Daito Trust Construction Co Ltd	19 Apr 2023	D	0.00
6113 Ex 27/09/2019 Tax refund 6302 Ex 27/09/2019 Tax refund	6113.TSE: Amada Holdings Co.Ltd 6302.TSE: Sumitomo Heavy Industries Ltd.	19 Apr 2023 19 Apr 2023	D	0.00
Less Rounding	0502. TSE. Sumitomo rieavy industries Etc.	19 Apr 2023	D	(0.87)
-			D	19.00
Total Net Foreign Income				
Total Australian Franking Credits from a New	v Zealand Company		E	0.00
Total Transfers from Foreign Funds			F	0.00
Total Gross Payments where ABN not quoted	d		Н	0.00
Total Gross Distribution from Partnerships			1	0.00
Total Unfranked Dividend Amount			J	0.00
Franked Dividend Amount ALL AUD 0.26 FRANKED, 30% CTR, DRP SUSP	ALL: Aristocrat Leisure Limited	01 Jul 2022	K	104.78
ANZ Dividend (Pay Ref 1332964320)	ANZ: ANZ Group Holdings Limited	01 Jul 2022	К	343.44
NAB Dividend (Pay Ref 1332964320)	NAB: National Australia Bank Limited	05 Jul 2022	К	170.09
Less Rounding			К	(0.31)
Total Franked Dividend Amount			К	618.00
Dividend Franking Credit				
ALL AUD 0.26 FRANKED, 30% CTR, DRP SUSP	ALL: Aristocrat Leisure Limited	01 Jul 2022	L	44.91
ANZ Dividend (Pay Ref 1332964320)	ANZ: ANZ Group Holdings Limited NAB: National Australia Bank Limited	01 Jul 2022 05 Jul 2022	L	147.19 72.90
NAB Dividend (Pay Ref 1332964320) Total Dividend Franking Credit		05 Jul 2022	L	265.00
Total Gross Trust Distributions			M	0.00
			R1	0.00
Total Assessable Employer Contributions				0.00
Total Assessable Employer Contributions			R2	0 00
Total Assessable Personal Contributions			R2	0.00
Total Assessable Personal Contributions Total No-TFN quoted contributions	ompany or PST		R3	0.00 0.00 0.00
Total Assessable Personal Contributions	ompany or PST			0.00
Total Assessable Personal Contributions Total No-TFN quoted contributions Total Transfer of Liability to life insurance co	ompany or PST		R3	0.00
Total Assessable Personal Contributions Total No-TFN quoted contributions Total Transfer of Liability to life insurance co Total Assessable Contributions			R3 R6 R	0.00 0.00 0.00

Description	Investment Reference	Date	Tax Return Ref.	Amount
Exempt Current Pension Income		2410		
Exempt Current Pension Income	Dividend Franking Credit	30 Jun 2023	Y	(265.00)
Exempt Current Pension Income	Franked Dividend Amount	30 Jun 2023	Υ	(618.00)
Exempt Current Pension Income	Gross Interest	30 Jun 2023	Υ	(17,537.00)
Exempt Current Pension Income	Net Foreign Income	30 Jun 2023	Y	(19.00)
Total Exempt Current Pension Income			Υ	(18,439.00)
Total Assessable Income				0.00
<u>Deductions</u>		<u>S</u> (ection C	-
Total Interest Expenses within Australia			Α	0.00
Total Interest Expenses Overseas			В	0.00
Total Capital Works Deductions			D	0.00
Total Deduction for Decline in Value of De	epreciating Assets		Ε	0.00
Total Death or Disability Premiums			F	0.00
Total Death Benefit Increase			G	0.00
Approved Auditor Fee				
TRANSACT FUNDS TFR TO SMSF AUSTRALIA PTY		01 May 2023	Η	330.00
Less Current Pension Deductions		30 Jun 2023	Н	(330.00)
Total Approved Auditor Fee			Н	0.00
Total Investment Expenses			I	0.00
Management and Administration Expense	es			
SUPERCENTRAL SUPERCENT 00189856		06 Apr 2023	J	137.50
TRANSACT FUNDS TFR TO SMSF AUSTRALIA PTY		01 May 2023	J	1,100.00
Less Current Pension Deductions		30 Jun 2023	J	(1,237.50)
Total Management and Administration Ex	penses		J	0.00
Total Forestry Managed Investment Scher	me Deduction		U	0.00
Other Deductions				
ATO ATO004000017634710		17 May 2023	L	259.00
Less Current Pension Deductions		30 Jun 2023	L	(259.00)
Total Other Deductions			L	0.00
Tax Losses Deducted				
Tax Losses Brought Forward		30 Jun 2023	Μ	0.00
Less Net Exempt Income		30 Jun 2023	Μ	0.00
Total Tax Losses Deducted			M	0.00
Total Deductions				0.00
Taxable Income or Loss		(V - N)	0	0.00
Income Tax Calculation Statement		Se	ection D	

Gross Tax

			Tax Return	
Description	Investment Reference	Date	Ref.	Amount
Gross Tax @ 15% for Concessional Income		30 Jun 2023	T1	0.00
Gross Tax @ 45% for Net Non-Arm's Length Income		30 Jun 2023	T1 J	0.00
No-TFN Quoted Contributions @ 32%		30 Jun 2023	J	0.00
Total Gross Tax				0.00
Credit: Foreign Tax Income Offset				
1878 Ex 27/09/2019 Tax refund	1878.TSE: Daito Trust Construction Co Ltd	19 Apr 2023	C1	(2.00)
6113 Ex 27/09/2019 Tax refund 6302 Ex 27/09/2019 Tax refund	6113.TSE: Amada Holdings Co.Ltd	19 Apr 2023	C1	(2.49)
Less Rounding	6302.TSE: Sumitomo Heavy Industries Ltd.	19 Apr 2023	C1 C1	(2.08) (6.57)
Total Credit: Foreign Tax Income Offset			C1	0.00
Total Credit: Rebates and Tax Offset			C2	0.00
Rebates and Offsets			С	0.00
SUBTOTAL				0.00
Credit: Refundable Franking Credits				
ALL AUD 0.26 FRANKED, 30% CTR, DRP SUSP	ALL: Aristocrat Leisure Limited	01 Jul 2022	E1	44.91
ANZ Dividend (Pay Ref 1332964320)	ANZ: ANZ Group Holdings Limited	01 Jul 2022	E1	147.19
NAB Dividend (Pay Ref 1332964320)	NAB: National Australia Bank Limited	05 Jul 2022	E1	72.90
Total Credit: Refundable Franking Credits			E1	265.00
Total Credit: No-TFN Tax Offset			E2	0.00
Total Credit: Refundable National Rental Af	fordability Scheme Tax Offset		E3	0.00
Total Credit: Interest on Early Payments			H1	0.00
Total Credit: Foreign Resident Withholding			H2	0.00
Credit: ABN/TFN Not Quoted (Non-Individua Interest Paid - Introductory	al) WBC.BACCT: Westpac eSaver	31 Oct 2022	H3	199.00
Interest Paid - Introductory	WBC.BACCT: Westpac eSaver	30 Nov 2022	H3	222.00
Interest Paid - Introductory	WBC.BACCT: Westpac eSaver	30 Dec 2022	H3	219.00
Interest Paid - Introductory	WBC.BACCT: Westpac eSaver	31 Jan 2023	H3	232.00
Deposit Tfnwt Refund Sys Tfn Wt Refund-2020	WBC.BACCT: Westpac eSaver	07 Feb 2023	H3	(872.00)
Total Credit: ABN/TFN Not Quoted (Non-Ind	lividual)		H3	0.00
Total Credit: Interest on No-TFN Tax Offset			H6	0.00
Total Eligible Credits				0.00
Net Tax Payable				(265.00)
Total PAYG Instalments Raised			K	0.00
Total Supervisory Levy				259.00
Total Supervisory Levy Adjustment for Wou	Ind Up Funds		Μ	0.00
			M N	0.00



Member's De	etail	Opening Balance		Incre	ases		Decreases					Closing Balance
			Contrib	Tran In	Profit	Ins Proc	Тах	Ехр	Ins Prem	Tran Out	Ben Paid	
Mr Ian Woo	odhill											
59 Elliott Stre BALMAIN N												
Pension	Account Based Pension (12.43% T	731,663.04	0.00	0.00	17,665.50	0.00	0.00	0.00	0.00	0.00	(22,258.00)	727,070.54
	_	731,663.04	0.00	0.00	17,665.50	0.00	0.00	0.00	0.00	0.00	(22,258.00)	727,070.54
Ms Susan \	Woodwill											
59 Elliott Stro BALMAIN N												
Pension	Account Based Pension (91.64% T	310,775.44	0.00	0.00	7,422.44	0.00	0.00	0.00	0.00	0.00	(7,770.00)	310,427.88
	—	310,775.44	0.00	0.00	7,422.44	0.00	0.00	0.00	0.00	0.00	(7,770.00)	310,427.88
	—	1,042,438.48	0.00	0.00	25,087.94	0.00	0.00	0.00	0.00	0.00	(30,028.00)	1,037,498.42

Members Summary Report - For the period 1/07/2022 to 30/06/2023



Woodhill Super Fund Investment Summary as at 30 June 2023 Unrealised Units Average Market Market Accounting Portfolio Investment Accounting Weight Cost Price Cost Value Accounting Gain/(Loss) Price Gain/(Loss) (%) (%) Bank Macquarie CMA 98,838.26 98,838.26 9.53% Vanguard Cash Account 735.24 0.07% 735.24 Westpac eSaver 0.02 0.02 - % 99,573.52 99,573.52 9.60% Term <u>Deposits</u> CBA Term Deposit maturing 7 September 253,490.41 253,490.41 0.00 0.00% 24.44% 2023 @ 3.75% p.a. Macquarie Term Deposit 202.663.01 202.663.01 0.00 0.00% 19.54% NAB Term Deposit maturing 17 August 2023 400,000.00 400,000.00 0.00 0.00% 38.56% @ 4.30% p.a. 856,153.42 856,153.42 0.00 0.00% 82.54% **Unlisted Market** Bitcoin 1.46736 16.028.7387 46,071.5843 23.519.93 67,603.60 44,083.67 187.43% 6.52% 4.75950 2,665.8851 Ethereum 2,922.4603 12,688.28 13,909.45 1,221.17 9.62% 1.34% 36,208.21 81,513.05 45,304.84 125.12% 7.86% 991.935.15 1,037,239.99 45.304.84 4.57% 100.00%

The accounting cost is the original cost base adjusted by any subsequent capital call/improvement or capital return transactions. In many cases, it is not the same as the adjusted or reduced cost base, or the reset cost base resulting from the CGT relief. To view the tax cost base and unrealised gain/(loss) for tax purposes refer to the Unrealised Capital Gains Report or change the report parameter to tax cost base.



Woodhill Super Fund Investment Income Summary For the period 1 July 2022 to 30 June 2023

		Add				Less			Taxable Income	Indexed Capital	Discounted Capital	Other Capital	CGT Concession
Total Income	Franking Credits	Foreign Credits	TFN Credits	Tax Free			Distributed Capital Gains	GST	(excluding Capital Gains)	Gains *	Gains *	Gains *	Amount *
<u>Bank</u> Macquarie CMA													
2,444.59	0.00	0.00	0.00	0.00	0.00	0.00	0.00	0.00	2,444.59	0.00	0.00	0.00	0.00
Vanguard Cash Account													
633.61	0.00	0.00	0.00	0.00	0.00	0.00	0.00	0.00	633.61	0.00	0.00	0.00	0.00
Westpac eSaver													
2,016.16	0.00	0.00	0.00	0.00	0.00	0.00	0.00	0.00	2,016.16	0.00	0.00	0.00	0.00
5,094.36	0.00	0.00	0.00	0.00	0.00	0.00	0.00	0.00	5,094.36	0.00	0.00	0.00	0.00
Foreign Investment Asse Amada Holdings Co.Ltd (TSE: 2.49 Daito Trust Construction Co Lt 21.87 Sumitomo Heavy Industries Lt 2.08	6113) 0.00 td (TSE:1878) 0.00	(2.49) (2.00) (2.08)	0.00 0.00 0.00	0.00 0.00 0.00	0.00	0.00	0.00 0.00 0.00	0.00	0.00 19.87 0.00	0.00 0.00 0.00	0.00 0.00 0.00	0.00 0.00 0.00	0.00
26.44	0.00	(6.57)	0.00	0.00	0.00	0.00	0.00	0.00	19.87	0.00	0.00	0.00	0.00
<u>isted Securities Market</u> ANZ Group Holdings Limited (
343.44	147.19	0.00	0.00	0.00	0.00	0.00	0.00	0.00	490.63	0.00	0.00	0.00	0.00
Aristocrat Leisure Limited (AS)	X:ALL)												
104.78	44.91	0.00	0.00	0.00	0.00	0.00	0.00	0.00	149.69	0.00	0.00	0.00	0.00
National Australia Bank Limite	d (ASX:NAB)												
170.09	72.90	0.00	0.00	0.00	0.00	0.00	0.00	0.00	242.99	0.00	0.00	0.00	0.00

Woodhill Super Fund Investment Income Summary For the period 1 July 2022 to 30 June 2023

	Add					Less			Taxable Income	Indexed Capital	Discounted Capital	Other Capital	CGT Concession
Total Income	Franking Credits	Foreign Credits	TFN Credits	Tax Free	Tax Exempt	Tax Deferred	Distributed Capital Gains	GST	(excluding Capital Gains)	Gains *	Gains *	Gains *	Amount *
618.31	265.00	0.00	0.00	0.00	0.00	0.00	0.00	0.00	883.31	0.00	0.00	0.00	0.00
Term Deposits CBA Term Deposit maturing 13 I	May 2023 @ 3.	30% p.a.											
1,850.71	0.00	0.00	0.00	0.00	0.00	0.00	0.00	0.00	1,850.71	0.00	0.00	0.00	0.00
CBA Term Deposit maturing 7 A	pril 2023												
3,490.41	0.00	0.00	0.00	0.00	0.00	0.00	0.00	0.00	3,490.41	0.00	0.00	0.00	0.00
Macquarie Term Deposit maturin	ng 07/02/2023 (@ 2.55% p.a.											
2,663.01	0.00	0.00	0.00	0.00	0.00	0.00	0.00	0.00	2,663.01	0.00	0.00	0.00	0.00
Macquarie Term Deposit maturin	ng 17 May 2023	3 @ 3.6% p.a.											
4,438.36	0.00	0.00	0.00	0.00	0.00	0.00	0.00	0.00	4,438.36	0.00	0.00	0.00	0.00
12,442.49	0.00	0.00	0.00	0.00	0.00	0.00	0.00	0.00	12,442.49	0.00	0.00	0.00	0.00
18,181.60	265.00	(6.57)	0.00	0.00	0.00	0.00	0.00	0.00	18,440.03	0.00	0.00	0.00	0.00

* Distributed capital gains components correspond to the cash amount received. You should refer to Realised Capital Gains or Distribution Reconciliation Reports for tax and capital gain reporting purpose.



Woodhill Super Fund Distribution Reconciliation Report For the period 1 July 2022 to 30 June 2023

	Australian Income			Australian Income Other Non-Assessable Amounts				Foreign	Foreign Income Capital Gains					ΑΜΙΤ	Gross Distribution	
Net Distribution	NPP Income	Franking Credits	Witholding Tax	Tax Exempt	Tax Free	Tax Deferred	Capital Returns	Assesable Amounts	Foreign Tax Credits	Discounted Capital Gains	CGT Concession Amount	Indexed Capital Gains	Other Capital Gains	Net Cost Base Increase/ (Decrease)	Accounting	Tax

Reconciliation

	Australian Income		Ot	Other Non-Assessable Amounts			Foreign Income		Capital Gains				Gross Distr	
	NPP Income	Franking Credits	Tax Exempt	Tax Free	Tax Deferred	Assesable Amounts	Foreign Tax Credits	Disc. Capital Gains	CGT Concession Amount	Indexed Capital Gains	Other Capital Gains		Accounting	Тах
Gross Accountin	ng Distribution													
	-	-	-		-	-	-		-	-	-		-	-
Gross Tax Distri	bution													
	-	-	-	-	-	-	-	-	-	-	-		-	-
Net Foreign Inco	ome													
	-	-	-	-	-	-	-	-	-	-	-		-	-
Net Distributed C	Capital Gain													
	-	-	-	-	-	-	-	-	N/A	-	-		-	-



Realised Capital Gains For the period from 1 July 2022 to 30 June 2023

		Acco	ounting Treat	ment		Taxation Treatment							
	Quantity	Proceeds	Excess	Original	Accounting _ Profit/(Loss)	Cost Base Calculation							
			Tax Value*	Cost		Adjusted	Reduced	Indexation	Discounted	Other	Deferred	Capital Loss	
Grand Total													

* Where there is an Excess Tax Value Amount, the Accounting Profit/(Loss) figure takes account of this. Accounting Profit/(Loss) equals Proceeds less Excess Tax Value less Original Cost.

Woodhill Super Fund Realised Capital Gains For the period from 1 July 2022 to 30 June 2023

Capital Gains Tax Return Summary

Current Year Capital Gains	Indexation	Discount	Other	Deferred	Total Capital Gains	Capital Losses
Shares & Units - Listed Shares	0.00	0.00	0.00	0.00	0.00	0.00
Shares & Units - Other Shares	0.00	0.00	0.00	0.00	0.00	0.00
Shares & Units - Listed Trusts	0.00	0.00	0.00	0.00	0.00	0.00
Shares & Units - Other Units	0.00	0.00	0.00	0.00	0.00	0.00
Australian Real Estate	0.00	0.00	0.00	0.00	0.00	0.00
Other Real Estate	0.00	0.00	0.00	0.00	0.00	0.00
Collectables	0.00	0.00	0.00	0.00	0.00	0.00
Other CGT Assets & Other CGT Events	0.00	0.00	0.00	0.00	0.00	0.00
Distributed Capital Gains from Trusts	0.00	0.00	0.00	0.00	0.00	0.00
-	0.00	0.00	0.00	0.00	0.00	0.00
Capital Losses Applied						
Current Year	0.00	0.00	0.00	0.00	0.00	
Prior Years	0.00	0.00	0.00	0.00	0.00	
	0.00	0.00	0.00	0.00	0.00	
Net Capital Gains				·		
Net Gain after applying losses	0.00	0.00	0.00	0.00	0.00	
Discount applicable		0.00				
Net Gain after applying discount	0.00	0.00	0.00	0.00	0.00	



(ABN: 26 975 797 708)

Consolidated Member Benefit Totals

Period		Member Account Details		
	1 July 2022 - 30 June 2023		Residential Address:	59 Elliott Street BALMAIN, NSW 2041
Member	Nur	mber: 1	Date of Birth:	4 February 1947
	Mr Ian Meredith Woodhill		Date Joined Fund: Eligible Service Date:	1 January 2001 1 January 2001
			Tax File Number Held:	Yes

Note: this report provides a consolidated view of the Member's interests in the SMSF Refer to the Member Benefit Statements produced for each member account for further details

Your Accounts	
Withdrawal Benefit as at 1 Jul 2022	
Account Based Pension (12.43% Tax Free)	731,663.04
Total as at 1 Jul 2022	731,663.04
Withdrawal Benefit as at 30 Jun 2023	
Account Based Pension (12.43% Tax Free)	727,070.54
Total as at 30 Jun 2023	727,070.54

Your Tax Components	
Tax Free	90,374.89
Taxable - Taxed	636,695.65
Taxable - Untaxed	-
Your Preservation Components	
Preserved	-
Restricted Non Preserved	-
Unrestricted Non Preserved	727,070.54
Your Insurance Benefits	
No insurance details have been recorded	
Your Bonoficiarias	

Your Beneficiaries

No beneficiary details have been recorded

For Enquiries: mail Woodhill Super Fund, 59 Elliott Street, Balmain NSW 2041



(ABN: 26 975 797 708)

Member Benefit Statement

Period		Member Account Details		
1 July 2022 - 30 June 2	023	Residential Address:	59 Elliott Street BALMAIN, NSW 2041	
Member	Number: 1	Date of Birth:	4 February 1947	
Mr Ian Meredith Woodhill		Date Joined Fund:	1 January 2001	
Pension Account	Eligible Service Date:	1 January 2001		
Account Based Pension (12.43% Tax Free)		Tax File Number Held:	Yes	
		Account Start Date: 24 August 2007		
Your Account Summary		Your Tax Compon	ents	
Withdrawal Benefit as at 1 Jul 2022	731,663.04	Tax Free	12.4300 %	90,374.89
Increases to your account:		Taxable - Taxed		636,695.65
Share Of Net Fund Income	17,665.50	Taxable - Untaxed		-
<u>Total Increases</u>	17,665.50	Your Preservation	Components	
Decreases to your account:		Preserved		-
Pension Payments	22,258.00	Restricted Non Preser	ved	-
Total Decreases	22,258.00	Unrestricted Non Pres	served	727,070.54
Withdrawal Benefit as at 30 Jun 2023	727,070.54	Your Insurance Be	enefits	

Your Beneficiaries

No beneficiary details have been recorded



Trustees

The Trustees of the Fund are as follows:

Susan Woodwill and Ian Woodhill

Availability of Other Fund Information

Additional information regarding your membership is available on request. What your Fund can do is governed by the provisions of its Trust Deed, which is available for inspection. If you require further information or clarification of any aspect of your membership of the Fund, please contact your Fund's Administrator or Trustees.

Trustees Disclaimer

This statement has been prepared by the Trustees for the member whose name appears at the top of this statement. While every effort has been made by the Trustees to ensure the accuracy and completeness of this statement, the Trustees do not accept any liability for any errors, omissions or misprints.

Signed on behalf of the Trustees of the Fund

Susan Woodwill Trustee

Ian Woodhill Trustee

Statement Date: 30 June 2023



(ABN: 26 975 797 708)

Consolidated Member Benefit Totals

Period			Member Account De	etails
	1 July 2022 - 30 June 2023		Residential Address:	59 Elliott Street BALMAIN, NSW 2041
Member		Number: 2	Date of Birth:	19 June 1948
	Ms Susan Elizabeth Woodwill		Date Joined Fund: Eligible Service Date:	1 January 2001 1 January 2001
			Tax File Number Held:	Yes

Note: this report provides a consolidated view of the Member's interests in the SMSF Refer to the Member Benefit Statements produced for each member account for further details

Your Accounts	
Withdrawal Benefit as at 1 Jul 2022	
Account Based Pension (91.64% Tax Free)	310,775.44
Total as at 1 Jul 2022	310,775.44
Withdrawal Benefit as at 30 Jun 2023 Account Based Pension (91.64% Tax Free)	310,427.88
Total as at 30 Jun 2023	310,427.88

Your Tax Components	
Tax Free	284,476.12
Taxable - Taxed	25,951.76
Taxable - Untaxed	-
Your Preservation Components	
Preserved	-
Restricted Non Preserved	-
Unrestricted Non Preserved	310,427.88
Your Insurance Benefits	
No insurance details have been recorded	
Very Developing	

Your Beneficiaries

No beneficiary details have been recorded



(ABN: 26 975 797 708)

Member Benefit Statement

Period		Member Account De	tails	
1 July 2022 - 30 June 2023		Residential Address:	59 Elliott Street BALMAIN, NSW 2041	
Member	Number: 2	Date of Birth:	19 June 1948	
Ms Susan Elizabeth Woodwill		Date Joined Fund:	1 January 2001	
Pension Account	Eligible Service Date:	1 January 2001		
Account Based Pension (91.64% Tax Free)		Tax File Number Held:	Yes	
		Account Start Date: 24 August 2007		
Your Account Summary		Your Tax Compon	onto	
		· · · ·		004 470 40
Withdrawal Benefit as at 1 Jul 2022	310,775.44	Tax Free	91.6400 %	284,476.12
Increases to your account:		Taxable - Taxed		25,951.76
Share Of Net Fund Income	7,422.44	Taxable - Untaxed		-
<u>Total Increases</u>	7,422.44	Your Preservation	Components	
<u>Total Increases</u> Decreases to your account:	7,422.44	Your Preservation Preserved	Components	-
	7,422.44			-
Decreases to your account:	<u>`</u>	Preserved	ved	- - 310,427.88
Decreases to your account: Pension Payments	7,770.00	Preserved Restricted Non Preser	ved served	- - 310,427.88

Your Beneficiaries

No beneficiary details have been recorded



Trustees

The Trustees of the Fund are as follows:

Susan Woodwill and Ian Woodhill

Availability of Other Fund Information

Additional information regarding your membership is available on request. What your Fund can do is governed by the provisions of its Trust Deed, which is available for inspection. If you require further information or clarification of any aspect of your membership of the Fund, please contact your Fund's Administrator or Trustees.

Trustees Disclaimer

This statement has been prepared by the Trustees for the member whose name appears at the top of this statement. While every effort has been made by the Trustees to ensure the accuracy and completeness of this statement, the Trustees do not accept any liability for any errors, omissions or misprints.

Signed on behalf of the Trustees of the Fund

Susan Woodwill Trustee

Ian Woodhill Trustee

Statement Date: 30 June 2023



Woodhill Super Fund Pension Withdrawal Limits For the Period 1 July 2022 to 30 June 2023

YTD Summaries	1							
	Drawdowns to date	Rqd. for Minimum	Minimum	Rqd for Plan	Plan*	Remaining until Max	Maximum	Tax Free %
Account Based Pension (12.43% Tax Free)	22,258.00	OK!	21,950.00	OK!	21,950.00	-		- 12.43%
Totals								
Gross Drawdowns	22,258.00	0.00	21,950.00	0.00	21,950.00			
PAYG Tax	0.00	0.00	0.00	0.00	0.00			
Net Drawdowns	22,258.00	0.00	21,950.00	0.00	21,950.00			

Footnotes:

*The plan amount is the annual pension review amount or the minimum amount where no review amount is recorded.

Pension Payments

Mr Ian Woodhill

i ension i aymenta			
Account Based Pensi	on (12.43% Tax Free)		
Date	Gross Amount	PAYG	Net Amount Description
07/10/2022	1,008.00	0.00	1,008.00 TRANSACT FUNDS TFR TO I M & S E WOODHILL
10/10/2022	1,070.00	0.00	1,070.00 part of \$2,210.00 PP TO CBA IM & SE WOODHILL
10/11/2022	2,210.00	0.00	2,210.00 PP TO CBA IM & SE WOODHILL
09/12/2022	2,210.00	0.00	2,210.00 PP TO CBA IM & SE WOODHILL
10/01/2023	2,210.00	0.00	2,210.00 PP TO CBA IM & SE WOODHILL
10/02/2023	2,210.00	0.00	2,210.00 PP TO CBA IM & SE WOODHILL
10/03/2023	2,210.00	0.00	2,210.00 PP TO CBA IM & SE WOODHILL
06/04/2023	2,210.00	0.00	2,210.00 PP TO CBA IM & SE WOODHILL
09/05/2023	2,500.00	0.00	2,500.00 TRANSACT FUNDS TFR TO I M &
			S E WOODHILL
10/05/2023	2,210.00	0.00	2,210.00 PP TO CBA IM & SE WOODHILL
09/06/2023	2,210.00	0.00	2,210.00 PP TO CBA IM & SE WOODHILL
Totals:	22,258.00	0.00	22,258.00

Woodhill Super Fund Pension Withdrawal Limits For the Period 1 July 2022 to 30 June 2023

Ms Susan Woodwill YTD Summaries

	Drawdowns to date	Rqd. for Minimum	Minimum	Rqd for Plan	Plan*	Remaining until Max	Maximum	Tax Free %
Account Based Pension (91.64% Tax Free)	7,770.00	OK!	7,770.00	OK!	7,770.00	-		- 91.64%
Totals								
Gross Drawdowns	7,770.00	0.00	7,770.00	0.00	7,770.00			
PAYG Tax	0.00	0.00	0.00	0.00	0.00			
Net Drawdowns	7,770.00	0.00	7,770.00	0.00	7,770.00			

Footnotes:

*The plan amount is the annual pension review amount or the minimum amount where no review amount is recorded.

Pension Payments

rension rayine	1113			
Account Based Pe	ension (91.64% Tax Free)			
Date	Gross Amount	PAYG	Net Amount	Description
08/07/2022	2,210.00	0.00	2,210.00	PP TO CBA IM & SE WOODHILL
10/08/2022	2,210.00	0.00	2,210.00	PP TO CBA IM & SE WOODHILL
09/09/2022	2,210.00	0.00	2,210.00	PP TO CBA IM & SE WOODHILL
10/10/2022	1,140.00	0.00	1,140.00	part of \$2,210.00 PP TO CBA IM &
				SE WOODHILL
Totals:	7,770.00	0.00	7,770.00	_
	·			



Woodhill Super Fund

Investment Movement Summary For the period 1 July 2022 to 30 June 2023

	Openin	g Balance	Acqu	isitions		Disposa	ls			Closing Bala	ance
Investment	Qty	Cost	Qty	Cost	Qty	Proceeds	Pro	ofit/(Loss)	Qty	Cost	Market Value
<u>Bank</u>											
Macquarie CMA		881,377.56		834,056.20		1,616,595	5.50	0.00		98,838.26	98,838.26
Pending Withdrawal Account		832.17		652.17		1,484	.34	0.00		0.00	0.00
Praemium Cash Account		7.42		2,129.09		2,136	5.51	0.00		0.00	0.00
Vanguard Cash Account		90,101.63		633.61		90,000	0.00	0.00		735.24	735.24
Westpac eSaver		0.00		252,888.16		252,888	8.14	0.00		0.02	0.02
		972,318.78	-	1,090,359.23		1,963,104	.49	0.00	-	99,573.52	99,573.52
Term Deposits											
CBA Term Deposit maturing 13 May 2023 @ 3.30% p.a.		0.00		230,000.00		230,000	0.00	0.00		0.00	0.00
CBA Term Deposit maturing 7 April 2023		0.00		250,000.00		250,000	0.00	0.00		0.00	0.00
CBA Term Deposit maturing 7 September 2023 @ 3.75% p.a.		0.00		253,490.41		0	0.00	0.00		253,490.41	253,490.41
Macquarie Term Deposit		0.00		202,663.01		0	0.00	0.00		202,663.01	202,663.01
Macquarie Term Deposit maturing 07/02/2023 @ 2.55% p.a.		0.00		200,000.00		200,000	0.00	0.00		0.00	0.00
Macquarie Term Deposit maturing 17 May 2023 @ 3.6% p.a.		0.00		250,000.00		250,000	0.00	0.00		0.00	0.00
NAB Term Deposit maturing 17 August 2023 @ 4.30% p.a.		0.00		400,000.00		0	0.00	0.00		400,000.00	400,000.00
		0.00	-	1,786,153.42		930,000	0.00	0.00	-	856,153.42	856,153.42
Unlisted Market											
Bitcoin	1.35	18,519.93	0.12	5,000.00	0.0	0 0	0.00	0.00	1.47	23,519.93	67,603.60
Ethereum	4.76	12,688.28	0.00	0.00	0.00	0 0	0.00	0.00	4.76	12,688.28	13,909.45
		31,208.21	-	5,000.00		0	0.00	0.00	-	36,208.21	81,513.05

Woodhill Super Fund Investment Movement Summary For the period 1 July 2022 to 30 June 2023 **Opening Balance** Acquisitions Disposals **Closing Balance** Investment Qty Cost Qty Cost Qty Proceeds Profit/(Loss) Qty Cost Market Value 1,003,526.99 2,881,512.65 2,893,104.49 0.00 991,935.15 1,037,239.99 Fund Total



Due Date: 19 Apr 2023

TAX INVOICE

Trustee for Woodhill Super Fund
59 Elliott St
BALMAIN NSW 2041
AUSTRALIA

Invoice Number INV-1311 Invoice Date 12 Apr 2023

Description	GST	Amount
For Professional Services including:		
Accounting time completing entry, reconciliations, members statements, financials and tax reform the fund	turn 10%	825.00
Class Super Software costs oncharged	10%	275.00
Audit costs including disbursement to independent auditor	10%	330.00
	Subtotal	1,300.00
	Total GST 10%	130.00
	Invoice Total	1,430.00
Paym	nents Received	0.00
	Amount Due	\$1,430.00

Account payment terms are STRICTLY 7 days net accounts@smsfaustralia.com

How to Pay



EFT directly into our bank account: Account: SMSF Australia Pty Ltd BSB: 065-004 Account No: 1108 1117 Reference: Name and INV-1311



Credit card payment via Stripe VISA or MasterCard Accepted *3% surcharge oncharged*



Australian Government Australian Taxation Office

Income tax 551

Date generated	31 July 2023
Overdue	\$0.00
Not yet due	\$0.00
Balance	\$0.00

Transactions

5 results found - from 31 July 2021 to 31 July 2023 sorted by processed date ordered newest to oldest

Processed date	Effective date	Description	Debit (DR)	Credit (CR)	Balance
12 May 2023	17 May 2023	EFT refund for Income Tax for the period from 01 Jul 21 to 30 Jun 22	\$1,822.06		\$0.00
12 May 2023	12 May 2023	Interest on overpayment for Income Tax for the period from 01 Jul 21 to 30 Jun 22	_	\$0.60	\$1,822.06 CR
12 May 2023	12 May 2023	Tax return Self Man Superfund - Income Tax for the period from 01 Jul 21 to 30 Jun 22	•	\$1,821.46	\$1,821.46 CR
5 Jan 2022	10 Jan 2022	EFT refund for Income Tax for the period from 01 Jul 20 to 30 Jun 21	\$2,291.67		\$0.00
5 Jan 2022	5 Jan 2022	Tax return Self Man Superfund - Income Tax for the period from 01 Jul 20 to 30 Jun 21		\$2,291.67	\$2,291.67 CR

BSB 186200 Account No. 000122686678

Account Name IAN MEREDITH WOODHILL & SUSAN ELIZABETH WOODHILL ATF WOODHILL SUPER FUND

Susan Woodhill 59 ELLIOTT STREET BALMAIN NSW 2041



Cash Management Account Transaction Listing Report

From 1 July 2022 to 30 June 2023

Overview of this transaction listing report

Opening balance	- Total debits	+ Total credits	= Closing balance
\$881,377.56 CR	\$1,616,595.50	\$834,056.20	\$98,838.26 CR



Cash Management Account Transaction Listing Report

From 1 July 2022 to 30 June 2023

Your transactions

Please check each entry on this report. If you think there is an error or unauthorised transaction, please contact us right away.

Jul 1 SMA OPERATIONS SMA00366912 688.96 882.068.5 Jul 4 SMA OPERATIONS SMA00366912 102.00 882.168.5 Jul 4 SMA OPERATIONS SMA00366912 41.22 882.200.7 Jul 8 PP TO CBA IM & SE WOODHILL 2,210.00 879.999.7 Jul 9 MACQUARIE CMA INTEREST PAID 271.26 802.070.7 Aug 11 SMA OPERATIONS SMA00365912 638.18 890.000.1 Aug 202 MACQUARIE CMA INTEREST PAID 271.26 802.700.0 Aug 11 MACQUARIE CMA INTEREST PAID 271.26 802.700.0 Aug 31 MACQUARIE CMA INTEREST PAID 2,210.00 678.698.1 Aug 31 MACQUARIE CMA INTEREST PAID 2,210.00 676.678.00 Sep 300 MACQUARIE CMA INTEREST PAID 588.03 677.676.5 Cot 202 C 2 589.600.0 427.576.5 Cot 202 C 176.658.5 674.776.5 674.776.5 Cot 202 C 176.658.5 674.776.5 674.776.5 Cot 21 CHEQUE WITHDRAWAL 000016 2,210.	Date	Description	Debits	Credits	Balance
Jul 1 SMA OPERATIONS SMA00365912 668.95 882.068.5 Jul 4 SMA OPERATIONS SMA00365912 102.00 882.168.5 Jul 5 SMA OPERATIONS SMA00365912 212.00 879.999.7 Jul 8 PP TO CBA IM & SE WOODHILL 2,210.00 879.999.7 Jul 9 MACQUARIE CMA INTEREST PAID 271.26 880.200.1 Aug 10 SMA OPERATIONS SMA00365912 638.18 880.300.1 Aug 11 SMA OPERATIONS SMA00365912 638.18 880.300.1 Aug 11 MACQUARIE CMA INTEREST PAID 200.000.00 678.690.1 Aug 11 MACQUARIE CMA INTEREST PAID 280.900.00 678.697.1 Aug 11 MACQUARIE CMA INTEREST PAID 280.900.00 427.576.5 Seg 30 MACQUARIE CMA INTEREST PAID 280.900.00 427.576.5 Cet 4 CHEQUE WITHDRAWAL 00016 250.000.00 427.576.5 Cet 7 TRANSACT FUNDS TFR TO I M & S E WOODHILL 1,008.00 174.3658.5 Cet 4 CHEQUE WITHDRAWAL 000017 290.000.00 244.972.7 Nor 10 PP TO CBA IM & SE WOODHILL	Jul 2022				
Date Date Date Data SMA OPERATIONS SMA00065912 102.00 882.1685.208.7 Jul 5 SMA OPERATIONS SMA00065912 41.22 882.208.7 Jul 8 PP TO OBA IM & SE WOODHILL 2.210.00 879.999.7 Jul 90 MACOUARIE CMA INTEREST PAID 2.210.00 878.699.1 Aug 10 PP TO CBA IM & SE WOODHILL 2.210.00 878.699.1 Aug 11 MACOUARIE CMA INTEREST PAID 200.000.00 676.899.1 Aug 11 MACOUARIE CMA INTEREST PAID 2.210.00 676.978.0 Sep 9 PP TO CBA IM & SE WOODHILL 2.210.00 676.978.0 Sep 9 PP TO CBA IM & SE WOODHILL 2.210.00 676.978.0 Sep 9 PP TO CBA IM & SE WOODHILL 2.210.00 427.576.5 Soc 7 TRANSACT FUNDS TPR TO IM & S E WOODHILL 1.008.00 428.685.5 Soc 7 CHEQUE WITHDRAWAL 000017 250.000.00 176.585.5 Soc 10 PP TO CBA IM & SE WOODHILL 2.210.00 174.385.6 Soc 11 MACOUARIE CMA INTEREST PAID 2.210.00 124.687.7		Opening balance			881,377.56 CF
Juli 5 SMA OPERATIONS SMA00365912 41.22 882,208.7 Juli 8 PP TO GBA IM & SE WOODHILL 2,210.00 879,998.7 Juli 29 MACOUARIE CMA INTEREST PAID 271.26 880,270.9 Aug 10 PP TO GBA IM & SE WOODHILL 2,210.00 878,699.1 Aug 11 MACOUARIE CMA INTEREST PAID 2,210.00 678,699.1 Aug 11 MACOUARIE CMA INTEREST PAID 468.80 679,189.0 Sep 2022 589.9 PP TO CBA IM & SE WOODHILL 2,210.00 676,576.0 Sep 30 MACOUARIE CMA INTEREST PAID 598.53 677,576.5 Sep 30 MACOUARIE CMA INTEREST PAID 598.53 677,576.5 Sep 30 MACOUARIE CMA INTEREST PAID 1,038.00 428,585.5 Cot 7 CHEQUE WITHDRAWAL 000017 260,000.00 176,568.5 Cot 7 CHEQUE WITHDRAWAL 000017 260,000.00 124,855.5 Cot 31 MACOUARIE CMA INTEREST PAID 1,038.00 124,855.5 Cot 42 VanguardB64,8688.1314.743 9,000.00 242,568.3 Cot 31 MACOUARIE CMA INTERE	Jul 1	SMA OPERATIONS SMA00365912		688.95	882,066.51 CR
Jul 8 PP TO CBA IM & SE WOODHILL 2,210.00 879.999.7 Jul 29 MAGOLJARIE CMA INTEREST PAID 271.26 880,270.9 Aug 2022 SMA OPERATIONS SMA00386912 638.18 880,909.1 Aug 10 PP TO CBA IM & SE WOODHILL 2,210.00 678,999.1 Aug 11 MACQUARIE BANK MACQUARIE PERSONAL 200.000.00 678,999.1 Aug 31 MACQUARIE CMA INTEREST PAID 2,210.00 676,973.0 Sep 30 MACQUARIE CMA INTEREST PAID 2,210.00 676,973.0 Sep 30 MACQUARIE CMA INTEREST PAID 589.53 677,576.5 Oct 4 CHEQUE WITHDRAWAL 000016 2,50,000.00 427,576.5 Oct 7 TRANSACT FUNDS TER TO I M & S E WOODHILL 1,008.00 426,686.5 Oct 4 CHEQUE WITHDRAWAL 000017 2,20.00 174,386.5 Oct 4 VAR9.WIGMS4888 131.474.3 90,000.00 2,44,366.5 Oct 4 VAR9.WIGMS4888 131.474.3 90,000.00 2,44,366.5 Oct 4 VAR9.WIGMS4888 131.474.3 90,000.00 12,462.7 Nov 10 PP TO CBA IM & SE WOODHILL	Jul 4	SMA OPERATIONS SMA00365912		102.00	882,168.51 CR
Jul 29 MACQUARIE CMA INTEREST PAID 271.26 880,270.9 Aug 2022 638.18 880,000.1 2,210.00 878,699.1 Aug 10 PP TO CBA IM & SE WOODHILL 2,210.00 678,699.1 Aug 31 MACQUARIE BANK MACQUARIE PERSONAL 200,000.00 678,699.1 Aug 31 MACQUARIE CMA INTEREST PAID 488.89 679,180.00 Sep 202 Sep 202 598,53 677,576.5 Cot 202 Cot 202 598,53 677,576.5 Cot 4 CHEQUE WITHDRAWAL 000016 250,000.00 426,686.5 Cot 7 CHEQUE WITHDRAWAL 000017 250,000.00 176,568.5 Cot 7 CHEQUE WITHDRAWAL 000017 250,000.00 174,358.5 Cot 10 PP TO CBA IM & SE WOODHILL 2,210.00 174,358.5 Cot 3 Cot 4 Vanguard86,436888 1314.743 90,000.00 12,462.7 Nov 102 PP TO CBA IM & SE WOODHILL 2,210.00 12,462.7 Nov 18 MACQUARIE DANK MACQUARIE PERSONAL 260,000.00 12,462.7 Nov 18 MACQUARIE DANK MACQUARIE PERSONAL </td <td>Jul 5</td> <td>SMA OPERATIONS SMA00365912</td> <td></td> <td>41.22</td> <td>882,209.73 CR</td>	Jul 5	SMA OPERATIONS SMA00365912		41.22	882,209.73 CR
Aug 2022 Aug 1 SMA OPERATIONS SMA00365912 638.18 980,009.1 Aug 10 PP TO CBA IM & SE WOODHILL 2,210.00 678,699.1 Aug 11 MACQUARIE BANK MACQUARIE PERSONAL 200,000.00 678,699.1 Aug 31 MACQUARIE CMA INTEREST PAID 2,210.00 676,679.0 Sep 2022 Sep 2022 Sep 2023 677,576.5 Cot 2023 MACQUARIE CMA INTEREST PAID 5,200.00 676,678.0 Cot 202 Sep 30 MACQUARIE CMA INTEREST PAID 598.53 677,576.5 Cot 202 CHEQUE WITHDRAWAL 000016 2,200.00.00 426,568.5 Cot 7 TRANSACT FUNDS TER TO IM & S E WOODHILL 1,008.00 426,568.5 Cot 7 CHEQUE WITHDRAWAL 000017 250,000.00 176,568.5 Cot 10 PP TO CBA IM & SE WOODHILL 2,210.00 174,358.5 Cot 24 Vanguard86436888 1314.743 90,000.00 12,462.7 Nov 102 PP TO CBA IM & SE WOODHILL 2,210.00 12,462.7 Nov 103 MACQUARIE CMA INTEREST PAID 195.62 12,658.3 Dec 8 <td>Jul 8</td> <td>PP TO CBA IM & SE WOODHILL</td> <td>2,210.00</td> <td></td> <td>879,999.73 CR</td>	Jul 8	PP TO CBA IM & SE WOODHILL	2,210.00		879,999.73 CR
Aug 1 SMA OPERATIONS SMA00365912 638.18 880,009.1 Aug 10 PP TO CBA IM & SE WOODHILL 2,210.00 878,699.1 Aug 11 MACQUARIE BANK MACQUARIE PERSONAL 200,000.00 678,699.1 Aug 31 MACQUARIE CMA INTEREST PAID 488.89 679,180.0 Sep 30 PP TO CBA IM & SE WOODHILL 2,210.00 676,978.0 Sep 30 MACQUARIE CMA INTEREST PAID 598.53 677,976.5 Oct 40 CHEQUE WITHDRAWAL 000016 250,000.00 427,576.5 Oct 47 TRANSACT FUNDS TER TO I M & SE WOODHILL 1,008.00 426,680.5 Cct 7 CHEQUE WITHDRAWAL 000017 250,000.00 176,686.5 Cct 7 CHEQUE WITHDRAWAL 000017 250,000.00 264,336.5 Cct 10 PP TO CBA IM & SE WOODHILL 2,210.00 174,335.5 Cct 24 VanguardB6436888 1314743 90,000.00 264,4362.7 Nov 10 PP TO CBA IM & SE WOODHILL 2,210.00 12,462.7 Nov 202 SMA CQUARIE CMA INTEREST PAID 5,000.00 12,462.7 Nov 10 PP TO CBA IM & SE WOOD	Jul 29	MACQUARIE CMA INTEREST PAID		271.26	880,270.99 CR
Number of the set of	Aug 2022				
Aug 11 MACQUARIE BANK MACQUARIE PERSONAL 200,000.00 678,699.1 Aug 31 MACQUARIE CMA INTEREST PAID 488.89 679,188.0 Sep 302 Sep 300 MACQUARIE CMA INTEREST PAID 598,53 677,676.5 Sep 30 MACQUARIE CMA INTEREST PAID 598,53 677,676.5 Oct 2022 Cot 4 CHEQUE WITHDRAWAL 000016 250,000.00 426,566.5 Oct 7 TRANSACT FUNDS TRT T0 1 M & S E WOODHILL 1,008.00 426,566.5 Oct 7 CHEQUE WITHDRAWAL 000017 250,000.00 176,568.5 Oct 7 CHEQUE WITHDRAWAL 000017 250,000.00 176,568.5 Oct 10 PP TO CBA IM & S E WOODHILL 2,210.00 174,368.5 Oct 24 Vanguard86436888 1314743 90,000.00 264,358.5 Oct 31 MACQUARIE CMA INTEREST PAID 314.13 264,672.7 Nov 202 Nov 30 MACQUARIE CMA INTEREST PAID 195,62 12,656.3 Dec 202 Dec 202 195,62 12,656.3 12,656.3 Dec 202 Dec 202 19,62 12,656.3 12,656.3<	Aug 1	SMA OPERATIONS SMA00365912		638.18	880,909.17 CR
Aug 31 MACQUARIE CMA INTEREST PAID 488.89 679.188.0 Sep 2022 V V V Sep 30 MACQUARIE CMA INTEREST PAID 598.53 677.576.5 Oct 40202 CHEQUE WITHDRAWAL 000016 250,000.00 427.576.5 Oct 41 CHEQUE WITHDRAWAL 000016 250,000.00 426.668.5 Oct 7 TRANSACT FUNIDS TRT T0 IM & S E WOODHILL 1,008.00 426.668.5 Oct 7 CHEQUE WITHDRAWAL 000017 250,000.00 176.568.5 Oct 10 PP TO CBA IM & SE WOODHILL 2,210.00 174.358.5 Oct 31 MACQUARIE CMA INTEREST PAID 314.13 264.672.7 Nov 202 V 90,000.00 262.462.7 Nov 10 PP TO CBA IM & SE WOODHILL 2,210.00 12.462.7 Nov 30 MACQUARIE CMA INTEREST PAID 250,000.00 12.663.3 Dec 202 V 90.000.00 262.626.7 Dec 202 V 90.000.00 12.663.3 Dec 202 V 90.000.00 12.663.3 Dec 202 90.000.00	Aug 10	PP TO CBA IM & SE WOODHILL	2,210.00		878,699.17 CR
Sep 2022 Sep 2022 Sep 9 PP TO CBA IM & SE WOODHILL 2,210.00 676,978.0 Sep 30 MACQUARIE CMA INTEREST PAID 598.53 677,576.5 Oct 4 CHEQUE WITHDRAWAL 000016 250,000.00 427,576.5 Oct 4 CHEQUE WITHDRAWAL 000017 250,000.00 426,568.5 Oct 7 CHEQUE WITHDRAWAL 000017 250,000.00 176,568.5 Oct 7 CHEQUE WITHDRAWAL 000017 250,000.00 176,568.5 Oct 10 PP TO CBA IM & SE WOODHILL 2,210.00 174,358.5 Oct 31 MACQUARIE CMA INTEREST PAID 314.13 266,672.7 Nov 10 PP TO CBA IM & SE WOODHILL 2,210.00 262,462.7 Nov 10 PP TO CBA IM & SE WOODHILL 2,210.00 12,462.7 Nov 18 MACQUARIE CMA INTEREST PAID 195.62 12,658.3 Dec 8 SUSAN WOODHILL From Westpac for Pension 5,000.00 12,462.7 Nov 18 MACQUARIE CMA INTEREST PAID 195.62 12,658.3 Dec 8 SUSAN WOODHILL From Westpac for Pension 5,000.00 12,658.3	Aug 11	MACQUARIE BANK MACQUARIE PERSONAL	200,000.00		678,699.17 CR
Sep 9 PP TO CBA IM & SE WOODHILL 2,210.00 676.978.0 Sep 30 MACQUARIE CMA INTEREST PAID 598.53 677.576.5 Oct 2022 Cot 2022 Cot 2022 Cot 2022 Cot 2022 200.00 427.576.5 Oct 7 TRANSACT FUNDS TFR TO I M & S E WOODHILL 1,008.00 426,568.5 426,568.5 Oct 7 CHEQUE WITHDRAWAL 000017 250,000.00 176,568.5 426,568.5 Oct 10 PP TO CBA IM & SE WOODHILL 2,210.00 174,358.5 426,568.5 Oct 31 MACQUARIE CMA INTEREST PAID 314.13 266,727.7 426,427.7 Nov 10 PP TO CBA IM & SE WOODHILL 2,210.00 12,462.7 426,427.7 Nov 10 PP TO CBA IM & SE WOODHILL 2,210.00 12,462.7 426,427.7 Nov 10 PP TO CBA IM & SE WOODHILL 2,210.00 12,462.7 426,427.7 Nov 10 PP TO CBA IM & SE WOODHILL 2,210.00 12,462.7 426,427.7 Nov 10 PP TO CBA IM & SE WOODHILL 2,210.00 12,462.7 426,563.5 Dec 20 SUSAN WOODHI	Aug 31	MACQUARIE CMA INTEREST PAID		488.89	679,188.06 CR
NACQUARIE CMA INTEREST PAID 598.53 677.576.57 Oct 2022 Cot 2020 176.568.5 Cot 2020 176.568.5 Cot 2020 176.568.5 Cot 2020 176.568.5 Cot 2020 174.358.5 Cot 2020 20.000.00 264.358.5 Cot 20.25 Cot 20.25 Cot 20.25 Cot 20.25 20.25 20.25 20.25 20.25 20.25 20.25 20.25 20.25 20.25 20.25 20.25 20.25 20.25 <t< td=""><td>Sep 2022</td><td></td><td></td><td></td><td></td></t<>	Sep 2022				
Oct 2022 Oct 2022 Oct 4 CHEQUE WITHDRAWAL 000016 250,000.00 427,576.5 Oct 7 TRANSACT FUNDS TFR TO I M & S E WOODHILL 1,008.00 426,568.5 Oct 7 CHEQUE WITHDRAWAL 000017 250,000.00 176,568.5 Oct 10 PP TO CBA IM & SE WOODHILL 2,210.00 174,358.5 Oct 24 Vanguard86436888 1314743 90,000.00 264,358.5 Oct 31 MACQUARIE CMA INTEREST PAID 314.13 264,672.7 Nov 2022 Nov 10 PP TO CBA IM & SE WOODHILL 2,210.00 262,462.7 Nov 10 PP TO CBA IM & SE WOODHILL 2,210.00 12,462.7 Nov 30 MACQUARIE PERSONAL 250,000.00 12,462.7 Nov 30 MACQUARIE CMA INTEREST PAID 195.62 12,658.3 Dec 2022 Dec 8 SUSAN WOODHILL From Westpac for Pension 5,000.00 12,4658.3 Dec 8 SUSAN WOODHILL From Westpac for Pension 5,000.00 12,4568.3 Dec 8 SUSAN WOODHILL From Westpac for Pension 5,000.00 12,4568.3 Dec 28 SMA OPERATIONS SMA003	Sep 9	PP TO CBA IM & SE WOODHILL	2,210.00		676,978.06 CR
Oct 4 CHEQUE WITHDRAWAL 000016 250,000.00 427,576.5 Oct 7 TRANSACT FUNDS TFR TO I M & S E WOODHILL 1,008.00 426,568.5 Oct 7 CHEQUE WITHDRAWAL 000017 250,000.00 176,568.5 Oct 10 PP TO CBA IM & SE WOODHILL 2,210.00 174,358.5 Oct 24 Vanguard86436888 1314743 90,000.00 264,358.5 Oct 31 MACQUARIE CMA INTEREST PAID 314.13 264,672.7 Nov 2022 Vancoularie BANK MACQUARIE PERSONAL 2,210.00 262,462.7 Nov 10 PP TO CBA IM & SE WOODHILL 2,210.00 262,462.7 Nov 30 MACQUARIE CMA INTEREST PAID 196,62 12,462.7 Nov 30 MACQUARIE CMA INTEREST PAID 195,62 12,668.3 Dec 80 SUSAN WOODHILL From Westpac for Pension 5,000.00 12,658.3 Dec 8 SUSAN WOODHILL From Westpac for Pension 5,000.00 12,658.3 Dec 8 SUSAN WOODHILL From Westpac for Pension 5,000.00 12,658.3 Dec 8 SUSAN WOODHILL From Westpac for Pension 5,000.00 12,658.3 De	Sep 30	MACQUARIE CMA INTEREST PAID		598.53	677,576.59 CR
Oct 7 TRANSACT FUNDS TFR TO I M & S E WOODHILL 1,008.00 426,568.5 Oct 7 CHEQUE WITHDRAWAL 000017 250,000.00 176,568.5 Oct 10 PP TO CBA IM & SE WOODHILL 2,210.00 174,358.5 Oct 24 Vanguard86436888 1314743 90,000.00 264,358.5 Oct 31 MACQUARIE CMA INTEREST PAID 314.13 264,672.7 Nov 2022 Nov 10 PP TO CBA IM & SE WOODHILL 2,210.00 12,462.7 Nov 10 PP TO CBA IM & SE WOODHILL 2,210.00 262,462.7 Nov 10 PP TO CBA IM & SE WOODHILL 2,210.00 12,462.7 Nov 13 MACQUARIE DANK MACQUARIE PERSONAL 250,000.00 12,462.7 Nov 10 PP TO CBA IM & SE WOODHILL 2,210.00 12,462.7 Nov 30 MACQUARIE CMA INTEREST PAID 195.62 12,658.3 Dec 8 SUSAN WOODHILL From Westpac for Pension 5,000.00 17,658.3 Dec 9 PP TO CBA IM & SE WOODHILL 2,210.00 10,448.3 Dec 28 SMA OPERATIONS SMA00365912 7.42 10,455.7 Dec 30	Oct 2022				
Oct 7 OHEQUE WITHDRAWAL 000017 250,000.00 176,568.5 Oct 10 PP TO CBA IM & SE WOODHILL 2,210.00 174,358.5 Oct 24 Vanguard86436888 1314743 90,000.00 264,358.5 Oct 31 MACQUARIE CMA INTEREST PAID 314.13 264,672.7 Nov 2022 Nov 2022 Vanguard86436888 1314.743 262,462.7 Nov 10 PP TO CBA IM & SE WOODHILL 2,210.00 262,462.7 Nov 13 MACQUARIE BANK MACQUARIE PERSONAL 250,000.00 12,462.7 Nov 13 MACQUARIE CMA INTEREST PAID 195.62 12,658.3 Dec 2022 Image: CMA INTEREST PAID 195.62 12,658.3 Dec 8 SUSAN WOODHILL From Westpac for Pension 5,000.00 12,658.3 Dec 8 SUSAN WOODHILL From Westpac for Pension 5,000.00 12,658.3 Dec 9 PP TO CBA IM & SE WOODHILL 2,210.00 10,448.3 Dec 28 SMA OPERATIONS SMA00365912 7.42 10,455.7 Dec 30 MACQUARIE CMA INTEREST PAID 16.93 10,472.6 Jan 10 PP TO CBA	Oct 4	CHEQUE WITHDRAWAL 000016	250,000.00		427,576.59 CR
Oct 10 PP TO CBA IM & SE WOODHILL 2,210.00 174,358.5 Oct 24 Vanguard86436888 1314743 90,000.00 264,358.5 Oct 31 MACQUARIE CMA INTEREST PAID 314.13 264,672.7 Nov 2022 Nov 10 PP TO CBA IM & SE WOODHILL 2,210.00 262,462.7 Nov 10 PP TO CBA IM & SE WOODHILL 2,210.00 262,462.7 Nov 10 PP TO CBA IM & SE WOODHILL 2,000.00 12,462.7 Nov 30 MACQUARIE DANK MACQUARIE PERSONAL 250,000.00 12,462.7 Nov 30 MACQUARIE CMA INTEREST PAID 195.62 12,658.3 Dec 2022 Dec 8 SUSAN WOODHILL From Westpac for Pension 5,000.00 12,658.3 Dec 8 SUSAN WOODHILL From Westpac for Pension 5,000.00 12,658.3 Dec 9 PP TO CBA IM & SE WOODHILL 2,210.00 10,448.3 Dec 28 SMA OPERATIONS SMA00365912 7.42 10,455.7 Dec 30 MACQUARIE CMA INTEREST PAID 16.93 10,472.6 Jan 10 PP TO CBA IM & SE WOODHILL 2,210.00 8,262.6 <t< td=""><td>Oct 7</td><td>TRANSACT FUNDS TFR TO I M & S E WOODHILL</td><td>1,008.00</td><td></td><td>426,568.59 CR</td></t<>	Oct 7	TRANSACT FUNDS TFR TO I M & S E WOODHILL	1,008.00		426,568.59 CR
Oct 24 Vanguard86436888 1314743 90,000.00 264,358.5 Oct 31 MACQUARIE CMA INTEREST PAID 314.13 264,672.7 Nov 2022 Nov 10 PP TO CBA IM & SE WOODHILL 2,210.00 262,462.7 Nov 10 PP TO CBA IM & SE WOODHILL 2,210.00 12,462.7 Nov 30 MACQUARIE BANK MACQUARIE PERSONAL 250,000.00 12,462.7 Nov 30 MACQUARIE CMA INTEREST PAID 195.62 12,668.3 Dec 2022 Image: Comparison of the compa	Oct 7	CHEQUE WITHDRAWAL 000017	250,000.00		176,568.59 CR
Oct 31 MACQUARIE CMA INTEREST PAID 314.13 264,672.7 Nov 2022 Nov 10 PP TO CBA IM & SE WOODHILL 2,210.00 262,462.7 Nov 10 PP TO CBA IM & SE WOODHILL 2,210.00 262,462.7 Nov 10 PP TO CBA IM & SE WOODHILL 2,000.00 12,462.7 Nov 30 MACQUARIE CMA INTEREST PAID 195.62 12,658.3 Dec 2022 Dec 8 SUSAN WOODHILL From Westpac for Pension 5,000.00 17,658.3 Dec 8 SUSAN WOODHILL From Westpac for Pension 5,000.00 12,658.3 Dec 9 PP TO CBA IM & SE WOODHILL 2,210.00 10,448.3 Dec 8 SMA OPERATIONS SMA00365912 7,42 10,455.7 Dec 30 MACQUARIE CMA INTEREST PAID 16.93 10,472.6 Jan 10 PP TO CBA IM & SE WOODHILL 2,210.00 8,262.6 Jan 31 MACQUARIE CMA INTEREST PAID 15.60 8,278.2 Feb 2023 Feb 2023 15.60 8,278.2 Feb 10 SUSAN WOODHILL From Westpac Acc 246,760.40 255,038.6 Feb 10	Oct 10	PP TO CBA IM & SE WOODHILL	2,210.00		174,358.59 CR
Nov 2022 Nov 10 PP TO CBA IM & SE WOODHILL 2,210.00 262,462.7 Nov 18 MACQUARIE BANK MACQUARIE PERSONAL 250,000.00 12,462.7 Nov 30 MACQUARIE CMA INTEREST PAID 195.62 12,668.3 Dec 2022 Dec 8 SUSAN WOODHILL From Westpac for Pension 5,000.00 12,668.3 Dec 8 SUSAN WOODHILL From Westpac for Pension 5,000.00 12,658.3 Dec 9 PP TO CBA IM & SE WOODHILL 2,210.00 10,448.3 Dec 28 SMA OPERATIONS SMA00365912 7.42 10,455.7 Dec 30 MACQUARIE CMA INTEREST PAID 16.93 10,472.6 Jan 10 PP TO CBA IM & SE WOODHILL 2,210.00 8,262.6 Jan 10 PP TO CBA IM & SE WOODHILL 2,210.00 8,262.6 Jan 10 PP TO CBA IM & SE WOODHILL 2,210.00 8,262.6 Jan 10 PP TO CBA IM & SE WOODHILL 2,210.00 8,262.6 Jan 10 PP TO CBA IM & SE WOODHILL 2,210.00 8,262.6 Jan 10 PP TO CBA IM & SE WOODHILL 2,210.00 8,262.6 Jeb 1	Oct 24	Vanguard86436888 1314743		90,000.00	264,358.59 CR
Nov 10 PP TO CBA IM & SE WOODHILL 2,210.00 262,462.7 Nov 18 MACQUARIE BANK MACQUARIE PERSONAL 250,000.00 12,462.7 Nov 30 MACQUARIE CMA INTEREST PAID 195.62 12,668.3 Dec 2022 Dec 8 SUSAN WOODHILL From Westpac for Pension 5,000.00 17,658.3 Dec 8 SUSAN WOODHILL From Westpac for Pension 5,000.00 12,658.3 Dec 9 PP TO CBA IM & SE WOODHILL 2,210.00 10,448.3 Dec 28 SMA OPERATIONS SMA00365912 7.42 10,455.7 Dec 30 MACQUARIE CMA INTEREST PAID 16.93 10,472.6 Jan 10 PP TO CBA IM & SE WOODHILL 2,210.00 8,262.6 Jan 10 PP TO CBA IM & SE WOODHILL 2,210.00 8,262.6 Jan 10 PP TO CBA IM & SE WOODHILL 2,210.00 8,262.6 Jan 31 MACQUARIE CMA INTEREST PAID 15.60 8,278.2 Feb 2023 Feb 2023 15.60 246,760.40 255,038.6 Feb 10 SUSAN WOODHILL From Westpac Acc 2,40.00 246,760.40 255,038.6	Oct 31	MACQUARIE CMA INTEREST PAID		314.13	264,672.72 CR
Nov 18 MACQUARIE BANK MACQUARIE PERSONAL 250,000.00 12,462.7 Nov 30 MACQUARIE CMA INTEREST PAID 195.62 12,658.3 Dec 2022 Dec 8 SUSAN WOODHILL From Westpac for Pension 5,000.00 17,658.3 Dec 8 TRANSACT FUNDS TFR TO COINSPOT 5,000.00 12,658.3 Dec 9 PP TO CBA IM & SE WOODHILL 2,210.00 10,448.3 Dec 28 SMA OPERATIONS SMA00365912 7.42 10,455.7 Dec 30 MACQUARIE CMA INTEREST PAID 16.93 10,472.6 Jan 10 PP TO CBA IM & SE WOODHILL 2,210.00 8,262.6 Jan 10 PP TO CBA IM & SE WOODHILL 2,210.00 8,262.6 Jan 10 PP TO CBA IM & SE WOODHILL 2,210.00 8,262.6 Jan 31 MACQUARIE CMA INTEREST PAID 15.60 8,278.2 Feb 10 SUSAN WOODHILL From Westpac Acc 246,760.40 255,038.6 Feb 10 SUSAN WOODHILL From Westpac Acc 246,760.40 255,038.6	Nov 2022				
Nov 30 MACQUARIE CMA INTEREST PAID 195.62 12,658.3 Dec 2022 Dec 30 SUSAN WOODHILL From Westpac for Pension 5,000.00 17,658.3 Dec 8 SUSAN WOODHILL From Westpac for Pension 5,000.00 12,658.3 Dec 9 PP TO CBA IM & SE WOODHILL 2,210.00 10,448.3 Dec 28 SMA OPERATIONS SMA00365912 7.42 10,455.7 Dec 30 MACQUARIE CMA INTEREST PAID 16.93 10,472.6 Jan 10 PP TO CBA IM & SE WOODHILL 2,210.00 8,262.6 Jan 10 PP TO CBA IM & SE WOODHILL 2,210.00 8,262.6 Jan 31 MACQUARIE CMA INTEREST PAID 15.60 8,278.2 Feb 10 SUSAN WOODHILL From Westpac Acc 246,760.40 255,038.6 Feb 10 SUSAN WOODHILL From Westpac Acc 246,760.40 255,038.6	Nov 10	PP TO CBA IM & SE WOODHILL	2,210.00		262,462.72 CR
Dec 2022 Jan 201 Jan 201 Jan 201 Dec 8 SUSAN WOODHILL From Westpac for Pension 5,000.00 17,658.3 Dec 8 TRANSACT FUNDS TFR TO COINSPOT 5,000.00 12,658.3 Dec 9 PP TO CBA IM & SE WOODHILL 2,210.00 10,448.3 Dec 28 SMA OPERATIONS SMA00365912 7.42 10,455.7 Dec 30 MACQUARIE CMA INTEREST PAID 16.93 10,472.6 Jan 10 PP TO CBA IM & SE WOODHILL 2,210.00 8,262.6 Jan 31 MACQUARIE CMA INTEREST PAID 15.60 8,278.2 Feb 2023 Feb 2023 246,760.40 255,038.6 Feb 10 SUSAN WOODHILL From Westpac Acc 2,210.00 255,038.6	Nov 18	MACQUARIE BANK MACQUARIE PERSONAL	250,000.00		12,462.72 CR
Dec 8 SUSAN WOODHILL From Westpac for Pension 5,000.00 17,658.3 Dec 8 TRANSACT FUNDS TFR TO COINSPOT 5,000.00 12,658.3 Dec 9 PP TO CBA IM & SE WOODHILL 2,210.00 10,448.3 Dec 28 SMA OPERATIONS SMA00365912 7.42 10,455.7 Dec 30 MACQUARIE CMA INTEREST PAID 16.93 10,472.6 Jan 2023 Jan 10 PP TO CBA IM & SE WOODHILL 2,210.00 8,262.6 Jan 31 MACQUARIE CMA INTEREST PAID 15.60 8,278.2 Feb 2023 Feb 200 SUSAN WOODHILL From Westpac Acc 246,760.40 255,038.6 Feb 10 SUSAN WOODHILL From Westpac Acc 2,210.00 246,760.40 255,038.6	Nov 30	MACQUARIE CMA INTEREST PAID		195.62	12,658.34 CR
Dec 8 TRANSACT FUNDS TFR TO COINSPOT 5,000.00 12,658.3 Dec 9 PP TO CBA IM & SE WOODHILL 2,210.00 10,448.3 Dec 28 SMA OPERATIONS SMA00365912 7.42 10,455.7 Dec 30 MACQUARIE CMA INTEREST PAID 16.93 10,472.6 Jan 2023 Jan 10 PP TO CBA IM & SE WOODHILL 2,210.00 8,262.6 Jan 31 MACQUARIE CMA INTEREST PAID 15.60 8,278.2 Feb 2023 Feb 2023 Zuman Set Woodhill From Westpac Acc 246,760.40 255,038.6 Feb 10 SUSAN WOODHILL From Westpac Acc 246,760.40 255,038.6 Feb 10 PP TO CBA IM & SE WOODHILL 2,210.00 255,038.6	Dec 2022				
Dec 9 PP TO CBA IM & SE WOODHILL 2,210.00 10,448.3 Dec 28 SMA OPERATIONS SMA00365912 7.42 10,455.7 Dec 30 MACQUARIE CMA INTEREST PAID 16.93 10,472.6 Jan 2023 Jan 10 PP TO CBA IM & SE WOODHILL 2,210.00 8,262.6 Jan 31 MACQUARIE CMA INTEREST PAID 2,210.00 8,278.2 Feb 2023 Feb 2023 Zum 200 2,210.00 2,25,038.6 Feb 10 SUSAN WOODHILL From Westpac Acc 2,210.00 246,760.40 255,038.6 Feb 10 PP TO CBA IM & SE WOODHILL 2,210.00 246,760.40 255,038.6	Dec 8	SUSAN WOODHILL From Westpac for Pension		5,000.00	17,658.34 CR
Dec 28 SMA OPERATIONS SMA00365912 7.42 10,455.7 Dec 30 MACQUARIE CMA INTEREST PAID 16.93 10,472.6 Jan 2023 Jan 10 PP TO CBA IM & SE WOODHILL 2,210.00 8,262.6 Jan 31 MACQUARIE CMA INTEREST PAID 15.60 8,278.2 Feb 2023 Feb 2023 Jan 10 PP TO CBA IM & SE WOODHILL PO CBA IM & SE WOODHILL 246,760.40 255,038.6 Feb 10 SUSAN WOODHILL From Westpac Acc 2,210.00 252,828.6	Dec 8	TRANSACT FUNDS TFR TO COINSPOT	5,000.00		12,658.34 CR
Dec 30 MACQUARIE CMA INTEREST PAID 16.93 10,472.6 Jan 2023 Jan 10 PP TO CBA IM & SE WOODHILL 2,210.00 8,262.6 Jan 31 MACQUARIE CMA INTEREST PAID 15.60 8,278.2 Feb 2023 Feb 2023 246,760.40 255,038.6 Feb 10 PP TO CBA IM & SE WOODHILL From Westpac Acc 2,210.00 252,828.6	Dec 9	PP TO CBA IM & SE WOODHILL	2,210.00		10,448.34 CR
Jan 2023 2,210.00 8,262.6 Jan 10 PP TO CBA IM & SE WOODHILL 2,210.00 8,262.6 Jan 31 MACQUARIE CMA INTEREST PAID 15.60 8,278.2 Feb 2023 E	Dec 28	SMA OPERATIONS SMA00365912		7.42	10,455.76 CR
Jan 10 PP TO CBA IM & SE WOODHILL 2,210.00 8,262.6 Jan 31 MACQUARIE CMA INTEREST PAID 15.60 8,278.2 Feb 2023 Feb 10 SUSAN WOODHILL From Westpac Acc 246,760.40 255,038.6 Feb 10 PP TO CBA IM & SE WOODHILL 2,210.00 252,828.6	Dec 30	MACQUARIE CMA INTEREST PAID		16.93	10,472.69 CR
Jan 31 MACQUARIE CMA INTEREST PAID 15.60 8,278.2 Feb 2023 Feb 2023 246,760.40 255,038.6 Feb 10 SUSAN WOODHILL From Westpac Acc 246,760.40 252,828.6 Feb 10 PP TO CBA IM & SE WOODHILL 2,210.00 252,828.6	Jan 2023				
Feb 2023 SUSAN WOODHILL From Westpac Acc 246,760.40 255,038.6 Feb 10 PP TO CBA IM & SE WOODHILL 2,210.00 252,828.6	Jan 10	PP TO CBA IM & SE WOODHILL	2,210.00		8,262.69 CR
Feb 10 SUSAN WOODHILL From Westpac Acc 246,760.40 255,038.6 Feb 10 PP TO CBA IM & SE WOODHILL 2,210.00 252,828.6	Jan 31	MACQUARIE CMA INTEREST PAID		15.60	8,278.29 CR
Feb 10 PP TO CBA IM & SE WOODHILL 2,210.00 252,828.6	Feb 2023				
	Feb 10	SUSAN WOODHILL From Westpac Acc		246,760.40	255,038.69 CR
Feb 13 CHEQUE WITHDRAWAL 000018 230,000.00 22,828.6	Feb 10	PP TO CBA IM & SE WOODHILL	2,210.00		252,828.69 CR
	Feb 13	CHEQUE WITHDRAWAL 000018	230,000.00		22,828.69 CR



Cash Management Account Transaction Listing Report

From 1 July 2022 to 30 June 2023

Date	Description	Debits	Credits	Balance
Feb 28	MACQUARIE CMA INTEREST PAID		66.02	22,894.71 CR
Mar 2023				
Mar 10	PP TO CBA IM & SE WOODHILL	2,210.00		20,684.71 CR
Mar 31	MACQUARIE CMA INTEREST PAID		38.96	20,723.67 CR
Apr 2023				
Apr 6	PP TO CBA IM & SE WOODHILL	2,210.00		18,513.67 CR
Apr 6	SUPERCENTRAL SUPERCENT 00189856	137.50		18,376.17 CR
Apr 28	MACQUARIE CMA INTEREST PAID		32.39	18,408.56 CR
May 2023				
May 1	TRANSACT FUNDS TFR TO SMSF AUSTRALIA PTY	1,430.00		16,978.56 CR
May 2	DEPOSIT		255.74	17,234.30 CR
May 9	TRANSACT FUNDS TFR TO I M & S E WOODHILL	2,500.00		14,734.30 CR
May 10	PP TO CBA IM & SE WOODHILL	2,210.00		12,524.30 CR
May 15	CBA - NetBank		231,850.71	244,375.01 CR
May 17	MACQUARIE BANK MACQUARIE PERSONAL		254,438.36	498,813.37 CR
May 17	ATO ATO004000017634710		1,822.06	500,635.43 CR
May 19	CHEQUE WITHDRAWAL 000019	400,000.00		100,635.43 CR
May 31	MACQUARIE CMA INTEREST PAID		196.90	100,832.33 CR
Jun 2023				
Jun 1	SMA OPERATIONS SMA00365912		6.57	100,838.90 CR
Jun 9	PP TO CBA IM & SE WOODHILL	2,210.00		98,628.90 CR
Jun 30	MACQUARIE CMA INTEREST PAID		209.36	98,838.26 CR
	Closing balance			98,838.26 CR

Check we have your latest details

New contact details? Contact us to update them.

End of transaction listing report

This information is provided by Macquarie Bank Limited ABN 46 008 583 542 AFSL 237502 for the date ranges you entered. It is not a statement and we recommend you use your periodic statement to conduct any reconciliations on your account. This document may not include all transactions, including pending transactions and cheque payments awaiting clearance.



Term Deposit

MACQUARIEBANK LIMITED ABN 46 008 583 542 AFSL 237502 enquiries 1300 739 980 fax 1300 736 967 www.macquarie.com.au

> GPO Box 2520 Sydney, NSW 2001

> 1 Shelley Street Sydney, NSW 2000

հվկելվելիներուներեր

Private & Confidential SUSAN ELIZABETH WOODHILL & IAN MEREDITH WOODHILL ATF 59 Elliott Street **BALMAIN NSW 2041**

	account name SUSAN ELIZABETH WOODHILL & IAN MEREDITH WOODHILL SUPER FUND account no. 269485306	WOODHILL ATF	account balance	\$202,663.01 as at 30 Jun 23
	transactions	debits	credits	balance
31.12.22	OPENING BALANCE			200,000.00
07.02.23	Interest Paid		2,663.01	202,663.01
	CLOSING BALANCE AS AT 30 JUN 23	0.00	2,663.01	202,663.01

annual interest summary 2022/2023

Interest Paid to Account

Withholding Tax (non-provision of TFN/ABN)

2,663.01 0.00

Term Deposit

enquiries 1300 739 980

account name SUSAN ELIZABETH WOODHILL & IAN MEREDITH WOODHILL ATF WOODHILL SUPER FUND account no. 269485306

about your account

- Interest rate effective 7 February 2023 : 3.75% pa.
- For more information about your account including fees and charges, mistaken payments or unauthorised transactions, please read the terms and conditions for your account, available at <u>macquarie.com.au</u> or by contacting us. If you have a complaint about our service, or to find out more about our dispute resolution procedures, please refer to <u>macquarie.com.au/feedback-and-complaints.html</u> or contact us.
- If your statement displays a transaction with the description "Withholding tax" then
 withholding tax has been deducted from your interest at the applicable rate. This is deducted
 if you have indicated to us that you are a non-resident of Australia for taxation purpose or if
 you have not provided all Tax File Numbers, an Australian Business Number or an
 appropriate exemption reason.

changing your personal details

• If your personal details change, please let us know by completing the appropriate form from our website.

Please check each entry on this statement. If you think there is an error or unauthorised transaction, please contact us right away.

Vanguard®

WOODHILL SUPER FUND 59 ELLIOTT STREET BALMAIN NSW 2041

Vanguard Personal Investor Quarterly Statement

Period ending 30 September 2022

Investor name:	WOODHILL SUPER FUND
Account number:	86436888
Tax file number status:	Supplied
Account type:	Smsf

Your portfolio summary

Portfolio opening value as at 1 July 2022	\$90,101.63
Deposits into Vanguard Cash Account	\$0.00
Withdrawals from Vanguard Cash Account	\$0.00
Assets transferred in	\$0.00
Assets transferred out	\$0.00
Change in investment value	\$0.00
Income from your investments	\$294.30
Withholding tax	\$0.00
Direct fees and costs	\$0.00
Portfolio closing value as at 30 September 2022	\$90,395.93
Return after withholding tax and fees	\$294.30

A tax statement, providing you with details of your income for tax purposes, will be issued separately. The information in this statement does not provide details of the gain or loss on disposal for tax purposes and should not be relied on for your tax position.

Contact us



Log in to Vanguard Online vanguard.com.au/personal



Your portfolio valuation as at 30 September 2022

Summary

Investment type	Value (\$)
Vanguard Cash Account	90,395.93
Income on investments due not yet received	0.00
Total cash and investment value	90,395.93

Vanguard Cash Account

Investment	Value date	Value (\$)
Vanguard Cash Account	30-Sep-22	90,395.93
Total Vanguard Cash Account		90,395.93

Notes:

- If you sell shares or ETFs, the investment value you receive will be net of any applicable brokerage fee charged on the sale. Prices listed represent the market closing price provided by the relevant exchange on the last business day of the statement period and do not account for brokerage fees.
- Prices listed for managed funds are the "sell" price as at the price date, which is the price that would have been received on sale of the units. This is normally less than the "buy price", as a result of buy/sell spreads charged by managed funds to cover transaction costs.
- The portfolio valuation includes transactions that are confirmed, not yet settled up to and including those on the last day of the reporting period.
- Income on investments due not yet received includes accrued income that is due to settle after this statement reporting period.
- The price for managed funds is rounded to four decimal places. For shares and ETFs, the price is rounded to three decimal places.



Your Vanguard Cash Account transaction details

BSB:	013936
Account number:	066607011

Effective date	Transaction description	Debits (\$)	Credits (\$)	Balance (\$)
1-Jul-2022	Opening balance			90,101.63
02-Jul-2022	Cash Account Interest		32.36	90,133.99
02-Aug-2022	Cash Account Interest		109.89	90,243.88
02-Sep-2022	Cash Account Interest		152.05	90,395.93
30-Sep-2022	Closing balance			90,395.93

Note:

• The cash account transaction details exclude managed funds 'sell' transactions placed (not settled) up to and including the last day of the statement reporting period.

Vanguard Cash Account interest rate

1-Jul-2022 to 5-Jul-2022 1.00% p.a.

6-Jul-2022 to 2-Aug-2022 1.50% p.a.

3-Aug-2022 to 6-Sep-2022 2.00% p.a.

7-Sep-2022 to 5-Oct-2022 2.50% p.a.

The interest rates listed above are net of the Interest Rate Charge. Please refer to the Vanguard Personal Investor Guide for further information.



Total fees and costs you paid for the period 01-Jul-2022 to 30-Sep-2022

Fees and costs deducted directly from your account	Amount (\$)
Brokerage Fee	0.00
Account Fee	0.00
Total	0.00
Fees and costs deducted from your investment	Amount (\$)
Indirect Cost	0.00
Total fees and costs you paid	0.00

Notes:

- The Account Fee (if applicable) is deducted from your Vanguard Cash Account quarterly in arrears.
- The fees and costs deducted from your investment include a reasonable estimate of the fees costs deducted from your investment(s) in any Vanguard Funds and ETFs you held during the period. It includes (as applicable) Vanguard's management fees and costs (including any applicable indirect costs), performance fees, transaction costs and buy-sell spread applicable on the transactions during the reported period. For more information on these fees and costs please refer to the relevant Product Disclosure Statement
- Vanguard receives an Indirect Cash Management Fee of up to 0.50% from the financial institution where your Cash Account
 funds are held on deposit. This amount is calculated daily on the value of your Cash Account and is received monthly by Vanguard
 prior to interest payments being credited to your Vanguard Cash Account (monthly in arrears). It is not a fee deducted from your
 account and therefore has not been included in the above total. Please refer to the Vanguard Personal Investor Guide for further
 information.

Further information about Vanguard Personal Investor is available on request. You can obtain a copy of this information on the Vanguard website at the following location www.vanguard.com.au. The latest version of the Investor Guide can be found at www.vanguard.com.au/ offerdocuments.

Vanguard has a dispute resolution process for resolving complaints. If you have a complaint, please contact us on 1300 655 101, or send us a secure message via Vanguard Online. We will respond as soon as possible (and always within 30 days for standard complaints). Complex complaints may have a different maximum timeframe for responding. We will notify you if a different maximum timeframe will apply to your complaint.

If an issue has not been resolved to your satisfaction, you can lodge a complaint with the Australian Financial Complaints Authority.

Website:	www.afca.org.au
Email:	info@afca.org.au
Telephone:	1800 931 678 (free call)
In writing to:	Australian Financial Complaints Authority, GPO Box 3, Melbourne VIC 3001.

You can view a copy of your Vanguard Personal Investor Statement for the relevant financial year on Vanguard Online.

Vanguard obtains the information in this report from a number of sources believed to be reliable as at the report date. While Vanguard makes best endeavours to ensure the accuracy of the information in this report, Vanguard cannot warrant or guarantee the accuracy of information provided by third parties.

Vanguard®

WOODHILL SUPER FUND 59 ELLIOTT STREET BALMAIN NSW 2041

Vanguard Personal Investor Quarterly Statement Period ending 31 December 2022

Investor name:	WOODHILL SUPER FUND
	86436888
Tax file number status:	Supplied
Account type:	Smsf

Your portfolio summary

Portfolio opening value as at 1 October 2022	\$90,395.93
Deposits into Vanguard Cash Account	\$0.00
Withdrawals from Vanguard Cash Account	-\$90,000.00
Assets transferred in	\$0.00
Assets transferred out	\$0.00
Change in investment value	\$0.00
Income from your investments	\$329.69
Withholding tax	\$0.00
Direct fees and costs	\$0.00
Portfolio closing value as at 31 December 2022	\$725.62
Return after withholding tax and fees	\$329.69

A tax statement, providing you with details of your income for tax purposes, will be issued separately. The information in this statement does not provide details of the gain or loss on disposal for tax purposes and should not be relied on for your tax position.

Contact us



Log in to Vanguard Online vanguard.com.au/personal



Your portfolio valuation as at 31 December 2022

Summary

Investment type	Value (\$)
Vanguard Cash Account	725.62
Income on investments due not yet received	0.00
Total cash and investment value	725.62

Vanguard Cash Account

Investment	Value date	Value (\$)
Vanguard Cash Account	31-Dec-22	725.62
Total Vanguard Cash Account		725.62

Notes:

- If you sell shares or ETFs, the investment value you receive will be net of any applicable brokerage fee charged on the sale. Prices listed represent the market closing price provided by the relevant exchange on the last business day of the statement period and do not account for brokerage fees.
- Prices listed for managed funds are the "sell" price as at the price date, which is the price that would have been received on sale of the units. This is normally less than the "buy price", as a result of buy/sell spreads charged by managed funds to cover transaction costs.
- The portfolio valuation includes transactions that are confirmed, not yet settled up to and including those on the last day of the reporting period.
- Income on investments due not yet received includes accrued income that is due to settle after this statement reporting period.
- The price for managed funds is rounded to four decimal places. For shares and ETFs, the price is rounded to three decimal places.



Your Vanguard Cash Account transaction details

BSB:	013936
Account number:	066607011

Effective date	Transaction description	Debits (\$)	Credits (\$)	Balance (\$)
1-Oct-2022	Opening balance			90,395.93
04-Oct-2022	Cash Account Interest		191.94	90,587.87
24-Oct-2022	One-off Cash Withdrawal to 122686678 on 24-Oct-2022	90,000.00		587.87
02-Nov-2022	Cash Account Interest		136.26	724.13
02-Dec-2022	Cash Account Interest		1.49	725.62
31-Dec-2022	Closing balance			725.62

Note:

• The cash account transaction details exclude managed funds 'sell' transactions placed (not settled) up to and including the last day of the statement reporting period.

Vanguard Cash Account interest rate

1-Oct-2022 to 4-Oct-2022 2.50% p.a.

5-Oct-2022 to 29-Oct-2022 2.75% p.a.

30-Oct-2022 to 1-Nov-2022 2.25% p.a.

2-Nov-2022 to 6-Dec-2022 2.50% p.a.

7-Dec-2022 to 14-Dec-2022 2.75% p.a.

15-Dec-2022 to 31-Dec-2022 2.50% p.a.

The interest rates listed above are net of the Indirect Cash Management Fee. Please refer to the Vanguard Personal Investor Guide for further information.



Total fees and costs you paid for the period 01-Oct-2022 to 31-Dec-2022

Fees and costs deducted directly from your account	Amount (\$)
Brokerage Fee	0.00
Account Fee	0.00
Total	0.00
Fees and costs deducted from your investment	Amount (\$)
Indirect Cost	0.00
Total fees and costs you paid	0.00

Notes:

- The Account Fee (if applicable) is deducted from your Vanguard Cash Account quarterly in arrears.
- The fees and costs deducted from your investment include a reasonable estimate of the fees costs deducted from your investment(s) in any Vanguard Funds and ETFs you held during the period. It includes (as applicable) Vanguard's management fees and costs (including any applicable indirect costs), performance fees, transaction costs and buy-sell spread applicable on the transactions during the reported period. For more information on these fees and costs please refer to the relevant Product Disclosure Statement
- Vanguard receives an Indirect Cash Management Fee which ranges between 0.00% and 1.50% p.a. from the financial institution where your Cash Account funds are held on deposit. It is the difference between the amount of interest earned on the pooled cash held in the omnibus accounts at our authorised deposit-taking institution and the interest we credit to your Vanguard Cash Account. This amount is calculated daily on the value of your Vanguard Cash Account and is received monthly by Vanguard before the Vanguard Cash Account Interest Rate to investors is declared. It is not a fee deducted from your account and therefore has not been included in the above total. The current Interest Rate and Indirect Cash Management Fee is published on our website in the Cash Account Interest Rate notice. Please refer to the Vanguard Personal Investor Guide for further information.

Further information about Vanguard Personal Investor is available on request. You can obtain a copy of this information on the Vanguard website at the following location www.vanguard.com.au. The latest version of the Investor Guide can be found at www.vanguard.com.au/ offerdocuments.

Vanguard has a dispute resolution process for resolving complaints. If you have a complaint, please contact us on 1300 655 101, or send us a secure message via Vanguard Online. We will respond as soon as possible (and always within 30 days for standard complaints). Complex complaints may have a different maximum timeframe for responding. We will notify you if a different maximum timeframe will apply to your complaint.

If an issue has not been resolved to your satisfaction, you can lodge a complaint with the Australian Financial Complaints Authority.

Website:	www.afca.org.au
Email:	info@afca.org.au
Telephone:	1800 931 678 (free call)
In writing to:	Australian Financial Complaints Authority, GPO Box 3, Melbourne VIC 3001.

You can view a copy of your Vanguard Personal Investor Statement for the relevant financial year on Vanguard Online.

Vanguard obtains the information in this report from a number of sources believed to be reliable as at the report date. While Vanguard makes best endeavours to ensure the accuracy of the information in this report, Vanguard cannot warrant or guarantee the accuracy of information provided by third parties.

Vanguard®

WOODHILL SUPER FUND 59 ELLIOTT STREET BALMAIN NSW 2041

Vanguard Personal Investor Quarterly Statement Period ending 31 March 2023

Investor name: WOODHILL SUPER FUND Account number: 86436888 Tax file number status: Supplied Account type: Smsf

Your portfolio summary

Portfolio opening value as at 1 January 2023	\$725.62
Deposits into Vanguard Cash Account	\$0.00
Withdrawals from Vanguard Cash Account	\$0.00
Assets transferred in	\$0.00
Assets transferred out	\$0.00
Change in investment value	\$0.00
Income from your investments	\$4.63
Withholding tax	\$0.00
Direct fees and costs	\$0.00
Portfolio closing value as at 31 March 2023	\$730.25
Return after withholding tax and fees	\$4.63

A tax statement, providing you with details of your income for tax purposes, will be issued separately. The information in this statement does not provide details of the gain or loss on disposal for tax purposes and should not be relied on for your tax position.

Contact us



Log in to Vanguard Online vanguard.com.au/personal



Your portfolio valuation as at 31 March 2023

Summary

Investment type	Value (\$)
Vanguard Cash Account	730.25
Income on investments due not yet received	0.00
Total cash and investment value	730.25

Vanguard Cash Account

Investment	Value date	Value (\$)
Vanguard Cash Account	31-Mar-23	730.25
Total Vanguard Cash Account		730.25

Notes:

- If you sell shares or ETFs, the investment value you receive will be net of any applicable brokerage fee charged on the sale. Prices listed represent the market closing price provided by the relevant exchange on the last business day of the statement period and do not account for brokerage fees.
- Prices listed for managed funds are the "sell" price as at the price date, which is the price that would have been received on sale of the units. This is normally less than the "buy price", as a result of buy/sell spreads charged by managed funds to cover transaction costs.
- The portfolio valuation includes transactions that are confirmed, not yet settled up to and including those on the last day of the reporting period.
- Income on investments due not yet received includes accrued income that is due to settle after this statement reporting period.
- The price for managed funds is rounded to four decimal places. For shares and ETFs, the price is rounded to three decimal places.



Your Vanguard Cash Account transaction details

BSB:	013936
Account number:	066607011

Effective date	Transaction description	Debits (\$)	Credits (\$)	Balance (\$)
1-Jan-2023	Opening balance			725.62
04-Jan-2023	Cash Account Interest		1.68	727.30
02-Feb-2023	Cash Account Interest		1.44	728.74
02-Mar-2023	Cash Account Interest		1.51	730.25
31-Mar-2023	Closing balance			730.25

Note:

• The cash account transaction details exclude managed funds 'sell' transactions placed (not settled) up to and including the last day of the statement reporting period.

Vanguard Cash Account interest rate

1-Jan-2023 to 7-Feb-2023 2.50% p.a.

8-Feb-2023 to 7-Mar-2023 2.75% p.a.

8-Mar-2023 to 22-Mar-2023 3.00% p.a.

23-Mar-2023 to 31-Mar-2023 2.75% p.a.

The interest rates listed above are net of the Indirect Cash Management Fee. Please refer to the Vanguard Personal Investor Guide for further information.



Total fees and costs you paid for the period 01-Jan-2023 to 31-Mar-2023

Fees and costs deducted directly from your account	Amount (\$)
Brokerage Fee	0.00
Account Fee	0.00
Total	0.00
Fees and costs deducted from your investment	Amount (\$)
Indirect Cost	0.00
Total fees and costs you paid	0.00

Notes:

- The Account Fee (if applicable) is deducted from your Vanguard Cash Account quarterly in arrears.
- The fees and costs deducted from your investment include a reasonable estimate of the fees costs deducted from your investment(s) in any Vanguard Funds and ETFs you held during the period. It includes (as applicable) Vanguard's management fees and costs (including any applicable indirect costs), performance fees, transaction costs and buy-sell spread applicable on the transactions during the reported period. For more information on these fees and costs please refer to the relevant Product Disclosure Statement
- Vanguard receives an Indirect Cash Management Fee which ranges between 0.00% and 1.50% p.a. from the financial institution where your Cash Account funds are held on deposit. It is the difference between the amount of interest earned on the pooled cash held in the omnibus accounts at our authorised deposit-taking institution and the interest we credit to your Vanguard Cash Account. This amount is calculated daily on the value of your Vanguard Cash Account and is received monthly by Vanguard before the Vanguard Cash Account Interest Rate to investors is declared. It is not a fee deducted from your account and therefore has not been included in the above total. The current Interest Rate and Indirect Cash Management Fee is published on our website in the Cash Account Interest Rate notice. Please refer to the Vanguard Personal Investor Guide for further information.

Further information about Vanguard Personal Investor is available on request. You can obtain a copy of this information on the Vanguard website at the following location www.vanguard.com.au. The latest version of the Investor Guide can be found at www.vanguard.com.au/ offerdocuments.

Vanguard has a dispute resolution process for resolving complaints. If you have a complaint, please contact us on 1300 655 101, or send us a secure message via Vanguard Online. We will respond as soon as possible (and always within 30 days for standard complaints). Complex complaints may have a different maximum timeframe for responding. We will notify you if a different maximum timeframe will apply to your complaint.

If an issue has not been resolved to your satisfaction, you can lodge a complaint with the Australian Financial Complaints Authority.

Website:	www.afca.org.au
Email:	info@afca.org.au
Telephone:	1800 931 678 (free call)
In writing to:	Australian Financial Complaints Authority, GPO Box 3, Melbourne VIC 3001.

You can view a copy of your Vanguard Personal Investor Statement for the relevant financial year on Vanguard Online.

Vanguard obtains the information in this report from a number of sources believed to be reliable as at the report date. While Vanguard makes best endeavours to ensure the accuracy of the information in this report, Vanguard cannot warrant or guarantee the accuracy of information provided by third parties.

Vanguard®

WOODHILL SUPER FUND 59 ELLIOTT STREET BALMAIN NSW 2041

Vanguard Personal Investor Quarterly Statement Period ending 30 June 2023

WOODHILL SUPER FUND
86436888
Supplied
Smsf

Your portfolio summary

Portfolio opening value as at 1 April 2023	\$730.25
Deposits into Vanguard Cash Account	\$0.00
Withdrawals from Vanguard Cash Account	\$0.00
Assets transferred in	\$0.00
Assets transferred out	\$0.00
Change in investment value	\$0.00
Income from your investments	\$5.29
Withholding tax	\$0.00
Direct fees and costs	\$0.00
Portfolio closing value as at 30 June 2023	\$735.54
Return after withholding tax and fees	\$5.29

A tax statement, providing you with details of your income for tax purposes, will be issued separately. The information in this statement does not provide details of the gain or loss on disposal for tax purposes and should not be relied on for your tax position.

Contact us



Log in to Vanguard Online vanguard.com.au/personal



Your portfolio valuation as at 30 June 2023

Summary

Investment type	Value (\$)
Vanguard Cash Account	735.54
Income on investments due not yet received	0.00
Total cash and investment value	735.54

Vanguard Cash Account

Investment	Value date	Value (\$)
Vanguard Cash Account	30-Jun-23	735.54
Total Vanguard Cash Account		735.54

Notes:

- If you sell shares or ETFs, the investment value you receive will be net of any applicable brokerage fee charged on the sale. Prices listed represent the market closing price provided by the relevant exchange on the last business day of the statement period and do not account for brokerage fees.
- Prices listed for managed funds are the "sell" price as at the price date, which is the price that would have been received on sale of the units. This is normally less than the "buy price", as a result of buy/sell spreads charged by managed funds to cover transaction costs.
- The portfolio valuation includes transactions that are confirmed, not yet settled up to and including those on the last day of the reporting period.
- Income on investments due not yet received includes accrued income that is due to settle after this statement reporting period.
- The price for managed funds is rounded to four decimal places. For shares and ETFs, the price is rounded to three decimal places.



Your Vanguard Cash Account transaction details

BSB:	013936
Account number:	066607011

Effective date	Transaction description	Debits (\$)	Credits (\$)	Balance (\$)
1-Apr-2023	Opening balance			730.25
04-Apr-2023	Cash Account Interest		1.89	732.14
02-May-2023	Cash Account Interest		1.54	733.68
02-Jun-2023	Cash Account Interest		1.86	735.54
30-Jun-2023	Closing balance			735.54

Note:

• The cash account transaction details exclude managed funds 'sell' transactions placed (not settled) up to and including the last day of the statement reporting period.

Vanguard Cash Account interest rate

1-Apr-2023 to 2-May-2023 2.75% p.a.

3-May-2023 to 6-Jun-2023 3.00% p.a.

7-Jun-2023 to 30-Jun-2023 3.25% p.a.

The interest rates listed above are net of the Indirect Cash Management Fee. Please refer to the Vanguard Personal Investor Guide for further information.



Total fees and costs you paid for the period 01-Apr-2023 to 30-Jun-2023

Fees and costs deducted directly from your account	Amount (\$)
Brokerage Fee	0.00
Account Fee	0.00
Total	0.00
Fees and costs deducted from your investment	Amount (\$)
Indirect Cost	0.00
Total fees and costs you paid	0.00

Notes:

- The Account Fee (if applicable) is deducted from your Vanguard Cash Account quarterly in arrears.
- The fees and costs deducted from your investment include a reasonable estimate of the fees costs deducted from your investment(s) in any Vanguard Funds and ETFs you held during the period. It includes (as applicable) Vanguard's management fees and costs (including any applicable indirect costs), performance fees, transaction costs and buy-sell spread applicable on the transactions during the reported period. For more information on these fees and costs please refer to the relevant Product Disclosure Statement
- Vanguard receives an Indirect Cash Management Fee which ranges between 0.00% and 1.50% p.a. from the financial institution where your Cash Account funds are held on deposit. It is the difference between the amount of interest earned on the pooled cash held in the omnibus accounts at our authorised deposit-taking institution and the interest we credit to your Vanguard Cash Account. This amount is calculated daily on the value of your Vanguard Cash Account and is received monthly by Vanguard before the Vanguard Cash Account Interest Rate to investors is declared. It is not a fee deducted from your account and therefore has not been included in the above total. The current Interest Rate and Indirect Cash Management Fee is published on our website in the Cash Account Interest Rate notice. Please refer to the Vanguard Personal Investor Guide for further information.

Further information about Vanguard Personal Investor is available on request. You can obtain a copy of this information on the Vanguard website at the following location www.vanguard.com.au. The latest version of the Investor Guide can be found at www.vanguard.com.au/ offerdocuments.

Vanguard has a dispute resolution process for resolving complaints. If you have a complaint, please contact us on 1300 655 101, or send us a secure message via Vanguard Online. We will respond as soon as possible (and always within 30 days for standard complaints). Complex complaints may have a different maximum timeframe for responding. We will notify you if a different maximum timeframe will apply to your complaint.

If an issue has not been resolved to your satisfaction, you can lodge a complaint with the Australian Financial Complaints Authority.

Website:	www.afca.org.au
Email:	info@afca.org.au
Telephone:	1800 931 678 (free call)
In writing to:	Australian Financial Complaints Authority, GPO Box 3, Melbourne VIC 3001.

You can view a copy of your Vanguard Personal Investor Statement for the relevant financial year on Vanguard Online.

Vanguard obtains the information in this report from a number of sources believed to be reliable as at the report date. While Vanguard makes best endeavours to ensure the accuracy of the information in this report, Vanguard cannot warrant or guarantee the accuracy of information provided by third parties.



Term Deposit

MACQUARIE BANK LIMITED ABN 46 008 583 542 AFSL 237502

Private & Confidential WOODHILL SUPER FUND 59 ELLIOTT STREET BALMAIN NSW 2041 GPO Box 2520 Sydney, NSW 2001

1 Shelley Street Sydney, NSW 2000

4,438.36

0.00

	account name IAN MEREDITH WOODHILL & SUSAN ELIZABETH WOODHILL ATF WOODHILL SUPER FUND account no. 226230449		account t	as at 17 May 23
	transactions	debits	credits	balance
31.12.22	OPENING BALANCE			250,000.00
17.05.23	Interest Paid		4,438.36	254,438.36
17.05.23	Closing Entry - 226230449	254,438.36		0.00
	CLOSING BALANCE AS AT 17 MAY 23	254,438.36	4,438.36	0.00

annual interest summary 2022/2023

Interest Paid to Account

Withholding Tax (non-provision of TFN/ABN)



Statement Period 04 October 2022 - 04 April 2023

Westpac eSaver

Account Name MRS SUSAN ELIZABETH WOODHILL & MR IAN MEREDITH WOODHILL ATF WOODHILL SUPER FUND

Customer ID 1195 3476 WOODHILL, SUSAN ELIZABETH 9235 3812 WOODHILL, IAN MEREDITH Account Number BSB 032-020 386 840 **Opening Balance** \$0.00 **Total Credits** + \$252,887.93 **Total Debits** - \$252,632.40 **Closing Balance** + \$255.53

INTEREST RATES (PER ANNUM) ON CREDIT BALANCES

Effective Date	Over \$0
04 Oct 2022	0.85 %
17 Mar 2023	1.10 %

TRANSACTIONS

Please check all entries on this statement and promptly inform Westpac of any possible error or unauthorised transaction

DATE	TRANSACTION DESCRIPTION	DEBIT	CREDIT	BALANCE	
04/10/22	STATEMENT OPENING BALANCE			0.00	
04/10/22	Deposit Balmain NSW		250,000.00	250,000.00	
31/10/22	Interest Paid		157.19	250,157.19	
31/10/22	Interest Paid - Introductory		268.15	250,425.34	
31/10/22	Withholding Tax 47.00% On Total Interest Paid				
	425.34	199.00		250,226.34	
30/11/22	Interest Paid		174.81	250,401.15	
30/11/22	Interest Paid - Introductory		298.21	250,699.36	
30/11/22	Withholding Tax 47.00% On Total Interest Paid				
	473.02	222.00		250,477.36	
08/12/22	Withdrawal Online 1237468 Tfr Westpac 55+				
	For Pension	5,000.00		245,477.36	
30/12/22	Interest Paid		172.42	245,649.78	
30/12/22	Interest Paid - Introductory		294.14	245,943.92	

TRANSACTIONS

Please check all entries on this statement and promptly inform Westpac of any possible error or unauthorised transaction			ansaction	
DATE	TRANSACTION DESCRIPTION	DEBIT	CREDIT	BALANCE
30/12/22	Withholding Tax 47.00% On Total Interest Paid			
	466.56	219.00		245,724.92
31/01/23	Interest Paid		183.11	245,908.03
31/01/23	Interest Paid - Introductory		312.37	246,220.40
31/01/23	Withholding Tax 47.00% On Total Interest Paid			
	495.48	232.00		245,988.40
07/02/23	Deposit Tfnwt Refund Sys Tfn Wt Refund-2020		872.00	246,860.40
10/02/23	Withdrawal Online 1381384 Tfr Westpac 55+ to			
	55+ and Retired	246,760.40		100.00
28/02/23	Interest Paid		57.38	157.38
28/02/23	Interest Paid - Introductory		97.89	255.27
31/03/23	Interest Paid - Introductory		0.06	255.33
31/03/23	Interest Paid		0.20	255.53
04/04/23	CLOSING BALANCE			255.53

CONVENIENCE AT YOUR FINGERTIPS

Use Online, Mobile or Tablet Banking to pay bills, transfer funds, check your account balances and much more

MORE INFORMATION

Further information in relation to your account, including details of product benefits and applicable fees and charges, is available on request. That information is also contained in the Product Disclosure Statement (PDS) or other disclosure document for your account. For a copy of that document, or if you have any other enquiries, you can call Telephone Banking on 132 032 from Australia or +61 2 9155 7700 from overseas.

The above Closing Balance amount may not be the same as the balance payable to you on closure of your account (the 'termination value'). Details of the termination value can be obtained by calling Telephone Banking on the numbers quoted above. Further information on how to close accounts, including calculation of the termination value, is contained in the Product Disclosure Statement (PDS) booklet or other disclosure document for your account.

We have an internal process for handling and resolving any problem you may have with, or complaints relating to, your account or this product. Information about this process can be found in the Product Disclosure Statement (PDS) or other disclosure document for your account, or you can contact us on 1300 130 467.

Remember, if you have a card, always keep your passcode (PIN) secret - don't tell anyone or let them see it. Never write your passcode on your card or on anything that could be lost or stolen. If you do need to record a reminder, you must make every effort to disguise it. You may be liable for losses if you don't protect your passcode. To help you learn how you can protect your card against unauthorised transactions, you can find more information at westpac.com.au/dispute. If you are a business customer, please go to westpac.com.au/businessdispute

Information for customers that have a Westpac Transaction account for personal use, and have a Commonwealth Concession or Health Care card (Concession card).

The Westpac Choice Concession account is a transaction account designed for Concession card holders and offers no monthly service fees, no outward dishonour fees, no account overdrawn fees and there are no informal overdrafts



(except where it is impossible or reasonably impractical for us to prevent your account from being overdrawn).

To be eligible for this account, you must have your government payments paid into the account. There is a limit of one Westpac Choice Concession account per customer, this includes joint account holders. All account holders must be eligible.

If you would like more information or would like to apply for the Westpac Choice Concession account please visit www.westpac.com.au/personal-banking/bank-accounts/transaction/choice/basic/, call 132 032 or visit your local branch.

Before making a decision about any of our products, please read all the terms and conditions available at westpac.com.au and consider whether the product is right for you. Please consider that the features of the Concession account may differ to the features and benefits of your existing account. To view our full range of transaction accounts visit www.westpac.com.au/personal-banking/bank-accounts/transaction/

If any loan you hold with us is secured by a real property mortgage; the mortgage terms require the property to be insured. Please review the replacement value of the property and check with your insurer to ensure you have adequate cover. For general information on property insurance, visit the Australian Securities and Investments Commission's MoneySmart website: www.moneysmart.gov.au.

Understanding comprehensive credit reporting

It's more important than ever to pay on time as this is shown on your consumer credit report as part of comprehensive credit reporting (CCR).

CCR provides you with a more complete picture of your credit history including your on time and late repayments. You can also see your consumer credit account open and closed dates, type of credit, credit limit and it now includes whether you are in a financial hardship arrangement.

For more information please see our website, our Privacy Statement or visit CreditSmart.org.au.

We've updated our Privacy Statement and Notices

Our Privacy Statement combines important details about how we handle your personal and credit-related information. We've also introduced new supplementary privacy notices that provide more specific information when collecting your personal information for certain purposes e.g., if you choose to provide your identity information online.

We're making it clearer for you to understand what information we collect, how and why we collect, hold, and use your information. This may mean you could receive offers for products and services provided by us or our third-party partners that we think may be of interest and value to you.

If you'd like to learn more, our frequently asked questions, the full Privacy Statement, and supplementary privacy notices can be found at: www.westpac.com.au/privacy/privacy-statement

This statement applies to our Australian financial products and services.

Complaints

If you have a complaint, contact our dedicated Customer Solutions team on 132 032 or write to us at Westpac Customer Solutions, Reply Paid 5265, Sydney NSW 2001. If an issue has not been resolved to your satisfaction, you can lodge a complaint with the Australian Financial Complaints Authority (AFCA). AFCA provides fair and independent financial services complaint resolution that is free to consumers.

Online: www.afca.org.au Email: info@afca.org.au Phone 1800 931 678 Mail: Australian Financial Complaints Authority GPO Box 3 Melbourne VIC 3001



Westpac Live

Find out about Online Banking

at westpac.com.au/westpaclive

Telephone Banking







Find branches and ATMs at westpac.com.au/locateus

THANK YOU FOR BANKING WITH WESTPAC

Call us on 132 032

+61 2 9155 7700 if overseas



Statement Period 04 April 2023 - 21 July 2023

Westpac eSaver

Account Name MRS SUSAN ELIZABETH WOODHILL & MR IAN MEREDITH WOODHILL ATF WOODHILL SUPER FUND

Customer ID 1195 3476 9235 3812 BSB 032-020	WOODHILL, SUSAN ELIZABETH WOODHILL, IAN MEREDITH Account Number 386 840
Opening Balanc	e + \$255.53
Total Credits	+ \$0.23
Total Debits	- \$255.74

Closing Balance + \$0.02

INTEREST RATES (PER ANNUM) ON CREDIT BALANCES

Effective Date	Over \$0
17 Mar 2023	1.10 %

Tax File Number/Australian Business Number Information: Tax File Numbers or Australian Business Numbers are not held and Pay As You Go withholding tax may be deducted from interest.

TRANSACTIONS

Please check all entries on this statement and promptly inform Westpac of any possible error or unauthorised transaction

21/07/23	CLOSING BALANCE			0.02
31/05/23	Interest Paid		0.02	0.02
01/05/23	Withdrawal Cash Balmain NSW	255.74		0.00
28/04/23	Interest Paid		0.21	255.74
04/04/23	STATEMENT OPENING BALANCE			255.53
DATE	TRANSACTION DESCRIPTION	DEBIT	CREDIT	BALANCE

CONVENIENCE AT YOUR FINGERTIPS

Use Online, Mobile or Tablet Banking to pay bills, transfer funds, check your account balances and much more



ANNUAL INFORMATION FOR THE PERIOD 1 JULY 2022 TO 30 JUNE 2023

For account: 2020/386840	
Total interest credited	\$2,016.16
Withholding tax deducted	\$872.00
Withholding tax refunded	\$872.00

These details are provided for your records and taxation purposes

MORE INFORMATION

Further information in relation to your account, including details of product benefits and applicable fees and charges, is available on request. That information is also contained in the Product Disclosure Statement (PDS) or other disclosure document for your account. For a copy of that document, or if you have any other enquiries, you can call Telephone Banking on 132 032 from Australia or +61 2 9155 7700 from overseas.

The above Closing Balance amount may not be the same as the balance payable to you on closure of your account (the 'termination value'). Details of the termination value can be obtained by calling Telephone Banking on the numbers quoted above. Further information on how to close accounts, including calculation of the termination value, is contained in the Product Disclosure Statement (PDS) booklet or other disclosure document for your account.

We have an internal process for handling and resolving any problem you may have with, or complaints relating to, your account or this product. Information about this process can be found in the Product Disclosure Statement (PDS) or other disclosure document for your account, or you can contact us on 1300 130 467.

Remember, if you have a card, always keep your passcode (PIN) secret - don't tell anyone or let them see it. Never write your passcode on your card or on anything that could be lost or stolen. If you do need to record a reminder, you must make every effort to disguise it. You may be liable for losses if you don't protect your passcode. To help you learn how you can protect your card against unauthorised transactions, you can find more information at westpac.com.au/dispute. If you are a business customer, please go to westpac.com.au/businessdispute

Information for customers that have a Westpac Transaction account for personal use, and have a Commonwealth Concession or Health Care card (Concession card).

The Westpac Choice Concession account is a transaction account designed for Concession card holders and offers no monthly service fees, no outward dishonour fees, no account overdrawn fees and there are no informal overdrafts (except where it is impossible or reasonably impractical for us to prevent your account from being overdrawn).

To be eligible for this account, you must have your government payments paid into the account. There is a limit of one Westpac Choice Concession account per customer, this includes joint account holders. All account holders must be eligible.

If you would like more information or would like to apply for the Westpac Choice Concession account please visit www.westpac.com.au/personal-banking/bank-accounts/transaction/choice/basic/, call 132 032 or visit your local branch.

Before making a decision about any of our products, please read all the terms and conditions available at westpac.com.au and consider whether the product is right for you. Please consider that the features of the Concession account may differ to the features and benefits of your existing account. To view our full range of transaction accounts visit www.westpac.com.au/personal-banking/bank-accounts/transaction/

If any loan you hold with us is secured by a real property mortgage; the mortgage terms require the property to be



insured. Please review the replacement value of the property and check with your insurer to ensure you have adequate cover. For general information on property insurance, visit the Australian Securities and Investments Commission's MoneySmart website: www.moneysmart.gov.au.

Understanding comprehensive credit reporting

It's more important than ever to pay on time as this is shown on your consumer credit report as part of comprehensive credit reporting (CCR).

CCR provides you with a more complete picture of your credit history including your on time and late repayments. You can also see your consumer credit account open and closed dates, type of credit, credit limit and it now includes whether you are in a financial hardship arrangement.

For more information please see our website, our Privacy Statement or visit CreditSmart.org.au.

We've updated our Privacy Statement and Notices

Our Privacy Statement combines important details about how we handle your personal and credit-related information. We've also introduced new supplementary privacy notices that provide more specific information when collecting your personal information for certain purposes e.g., if you choose to provide your identity information online.

We're making it clearer for you to understand what information we collect, how and why we collect, hold, and use your information. This may mean you could receive offers for products and services provided by us or our third-party partners that we think may be of interest and value to you.

If you'd like to learn more, our frequently asked questions, the full Privacy Statement, and supplementary privacy notices can be found at: www.westpac.com.au/privacy/privacy-statement

This statement applies to our Australian financial products and services.

Complaints

If you have a complaint, contact our dedicated Customer Solutions team on 132 032 or write to us at Westpac Customer Solutions, Reply Paid 5265, Sydney NSW 2001. If an issue has not been resolved to your satisfaction, you can lodge a complaint with the Australian Financial Complaints Authority (AFCA). AFCA provides fair and independent financial services complaint resolution that is free to consumers.

Online: www.afca.org.au Email: info@afca.org.au Phone 1800 931 678

Mail: Australian Financial Complaints Authority GPO Box 3 Melbourne VIC 3001

Westpac Live



Find out about Online Banking at westpac.com.au/westpaclive

Telephone Banking



Call us on 132 032 +61 2 9155 7700 if overseas Local Branch



Find branches and ATMs at westpac.com.au/locateus

THANK YOU FOR BANKING WITH WESTPAC



Woodhill Super Fund 23A Grant Street Cottesloe WA 6011

Invoice #:	00189856		
Date [.]	6/03/2023		

TAX INVOICE

ABN 18 117 736 160

DUE AND PAYABLE BY: 6/04/2023 NO PAYMENT REQUIRED, WE WILL DIRECT DEBIT YOUR BANK ACCOUNT	ON THE DUE DATE	\$137.50	
	GST:	\$12.50	
SMSF Deed update subscription for the year ending 6 Apr 2024	SC9277	\$125.00	

IMPORTANT DEED UPDATE NOTICE

SMSF deeds need to be updated regularly to comply with changes in legislation.

Your SUPERCentral automatic deed update subscription allows you to rest at ease knowing your deed's governing rules will always be updated in line with any regulatory amendments, thereby securing full compliance with the law.

Payment methods: ***PLEASE QUOTE INVOICE NUMBER IF PAYING BY EFT***

- * Direct debit download and return our Direct Debit Agreement form available from: www.supercentral.com.au/payments
- * Secure on line payment by Mastercard or Visa go to www.supercentral.com.au/payments
- * Bank transfer to BSB 062 000 Account No: 1177 2950 quoting reference: 00189856
- * Credit card complete details below
- * Cheque payable to SUPERCentral Pty Ltd

Remittance advice:Please detach this slip and return it with your remit mail:fax:SUPERCentral Pty Ltd02 8296 6267	Credit card details - Mastercard or Visa only: tance via Number: Expiry date:
Level 9, 65 York Street SYDNEY NSW 2000	Name on card:
Woodhill Super Fund	SC9277 6/03/2023 00189856 \$137.50
NO PAYMENT REQUIRED, WE WILL DIRECT DE	EBIT YOUR BANK ACCOUNT ON THE DUE DATE

SUPERCentral Pty Ltd | ABN 18 117 736 160

Level 9, 65 York Street Sydney NSW 2000 | ph: (02) 8296 6266 | fax: (02) 8296 6267 | info@supercentral.com.au | www.supercentral.com.au Australian Patent Number 2006230764

Proudly supported by Townsends Business & Corporate Lawyers

265 DARLING ST BALMAIN NSW 2041 T: 13 13 12 nab.com.au From overseas: +61 3 8641 9083 2-125

22 May 2023



Hi Trustees

HERE ARE THE DETAILS OF YOUR NEW NAB TERM DEPOSIT

Please check the details below. If you would like to make any changes or withdraw your money without cost, you need to let us know by 26 May 2023.

NAB Term Deposit account 33-739-7832			
Account name	Ian Meredith Woodhill & Susan Elizabeth Woodhill A		
Amount	\$400,000.00		
Term	90 days		
Interest rate p.a.	4.30%		
Interest frequency	At maturity		
Interest	\$4,241.10		
Start date	19 May 2023		
Maturity date	17 August 2023		



What you've instructed us to do at maturity

Term Deposit and interest \$404,241.10 As we don't have any maturity instructions recorded for you, we will reinvest as a new NAB Term Deposit for the same term, with the interest rate that applies at maturity and on the same terms and conditions



If you need to withdraw part or all of your NAB Term Deposit before maturity you must give 31 days' notice and a reduction in interest will apply

We will send you a reminder letter before your NAB Term Deposit matures

At maturity you have 7 calendar days to make any changes to you new NAB Term Deposit or withdraw your money without cost

The current terms and conditions for NAB Term Deposits are available at nab.com.au/termdeposits

andemistory-4

(Tetal (inc GST)	OUA IntoT	GUA TED	(T2D onl) GUA ##1		Bate ex. fee	eet .oni stsR	annomA	Market	adifit	eted notoeanan
23000'00 YND	23000.00	20.70	21.725	OUA S2655115511551,155	06188683629,63029	et.0555h	P202250510	BTC/AUD	Ang	MA 95:80 6505\70\8
GUA 00.0006S	23000.00	20.70	27,722	OUM 526557755775577557	0059905999691.61699	AC.88615	5919058910	BTC:NUD	Ang	Wei 22:00 0202/20/0
GUA 00.0008	60,0008	29°0	00'5	QIJA 8182099799025618 ALID	19679	000289112995/08629	11160550911.0	B1CIMID	Ang.	P/04/5053 15:08 bW
GUA 00.00001	00.00001	00'6	10'66	QUA 69990069006900 66	00915685896059,8155	29.0152	902768.1	GUA/HT3	Ang	WV 98:01 10:54 VW
GUA ARSECTEEE8ABA.958	99.958	96.0	66.6	QUA 691021138524086,8	1010101010104965.0	0.252064	86468484,1950	OUNUNB	ING	Wd 95°20 05°22 bW
UVE 2584854408484.resp	99'192	69.0	6912	33/54/351660168559 EV1	0/3+99/2/92 L069 906	303,6242740187820	10.84422274	SECKERN	INS	Wd 91-20 6102/20/8
0.1392322796866685878 BTC	1279991	\$9°L	02'91	0.001406536666356036226 BTC	0.00245304	0.0024286696	FC8965565.58	518/104	IPS.	Wd 00:90 9102/90/2
GUA 66-ENOS	2013.90	98'1	\$0.24	OUA SCARECARECARES OS	08195107950795.85	99'90	10880200.58	FCT/MUD	Ang	MA 25:00 8105\M0\E
GUA STSSS98009.0H0S	2043.90	88.1	20.05	GUA #S16076#816#8#6.05	10184.212121212100	10085.37	0'585158998	B1C/MDD	IPS	MA 15:00 8105\40\2
GUA BOJOPER	00'0166	99'21	LC'P6L	GUA 8261069355216.461	13141.715816275200	1340461	0.7393012	BTC/MUD	W B	MA 82:01 8105\20\8
GUA 00.0596	3620.00	29.8	86'02	QUA 81588881596086.01	15285.176691616200	12630.68	0.28666633	BTC/AUD	- Ang	MA 10:00 8105\20\2
QUA 00,00501	10500/00	10,75	561/08	QUA #1110#8812590.792	1201,55339937724700	9/1621	8.24175823	GUA/HT3	Ang	MA 88:80 8105\20\8
QUA 00.0008	00'0009	68.81	92.421	GUA 7886558785785.451	537.174757298152	63.638	10.84422274	SEC/MUD	Ang.	Md 92:00 9102/20/6

CommonwealthBank

Commonwealth Bank of Australia ABN 48 123 123 124 AFSL and Australian credit licence 234945

End of Financial Year Notice

Page 1 of 2

երիիներիներություն

SECRETARY 59 ELLIOTT ST BALMAIN NSW 2041

Date printed	30 June 2023
Term Deposit number	06 2110 50129347
Investment balance	\$253,490.41
Investment term	5 months
At an interest rate of	3.75% p.a.
Invested on	7 April 2023
To mature on	7 September 2023
Interest option	Compound Annually

Interest earned on your Term Deposit

011

Your Term Deposit has earned interest for the financial year ending 30 June 2023. Please keep a record of this information for taxation purposes.

Account name	IAN MEREDITH WOODHILL AND SUSAN ELIZABETH WOODHILL ATF WOODHILL SUPER FUND				
Investment balance at start of the reporting period 7 October 2022	\$250,000.00				
Total interest paid for the financial year ending 30 June 2023	\$3,490.41				

Things you should know


If you had a Term Deposit that was closed during the last financial year, please refer to the information provided in your Closed Account Notice for completing your tax return.

We're here to help

If you want to view our latest Terms and Conditions or have any questions, you can visit **commbank.com.au**, drop into your nearest branch, contact your Relationship Manager or Adviser, or call **13 2221**.

We are required to provide an account statement for thisTerm Deposit. The account statement covering the previous financial year is on the following page.

Date printed 30 June 2023 Term Deposit number 06 2110 50129347 Page 2 of 2



Account statement for the financial year ending 30 June 2023

Important information for Term Deposits opened after 1 July in the last financial year The opening balance of this Term Deposit will display as 'NIL' on this account statement. The opening deposit will be listed as a separate transaction on the date that the Term Deposit was opened or the value date specified for the Term Deposit.

Date	Transaction	Debit	Credit	Balance
07 Oct	OPENING BALANCE			Nil
07 Oct	DEPOSIT CASH \$0.00 CHEQUE \$250000.00 Branch BALMAIN	2001/Drute Vocasional	\$250,000.00	
07 Apr	Credit Interest		\$3,490.41	\$253,490.41 CR
30 Jun	CLOSING BALANCE		Estimation o	\$253,490,41

Important Information:

We try to get things right the first time – but if we don't, we'll do what we can to fix it. You can fix most problems simply by contacting us.

Write to: CBA Group Customer Relations, Reply Paid 41, Sydney NSW 2001

Tell us online: <u>commbank.com.au/support/compliments-and-complaints.html</u> Call: 1800 805 605 (free call)

You can also contact the Australian Financial Complaints Authority, AFCA, an independent external dispute resolution body approved by ASIC - time limits may apply, visit AFCA, afca.org.au, website for more information. Write to: Australian Financial Complaints Authority, GPO Box 3, Melbourne VIC 3001 Email: <u>info@afca.org.au</u>

Call: 1800 931 678, free call Monday to Friday 9am - 5pm, AEST

Tax Report 2023

Date: 12/07/2023 11:38 Period: 1 Jul 2022 to 30 Jun 2023

Content

- 1. Capital gains summary
- 2. Income summary
- 3. Asset Summary
- 4. End of Year Balances
- 5. Capital Gains Transactions
- 6. Income Transactions
- 7. Gifts, donations & lost assets
- 8. Expenses
- 9. Data sources

All fiat values and prices are in AUD unless stated otherwise. Capital gains have been calculated using the FIFO accounting method (universal tax lot for each currency). Trading between cryptocurrencies is treated as a taxable event. Market prices are determined using the average market value at the time of the disposal - unless the price is provided by the trading platform or manually overridden. All dates and times are in the Australia/Lord_Howe timezone.

Capital gains from assets that have a holding period of over 1 year (starting the day after purchase) have been marked as Long Term gains while those with a shorter holding period are Short Term gains.

This report may be used for tax purposes after it has been checked for accuracy and completeness by yourself or your tax advisor.

Capital gains summary

Summary of your profit and loss from crypto disposals/sales/trades.

Number of disposals	0
Short term	0
Long term	0
Proceeds from sales	\$0.00
Short term	\$0.00
Long term	\$0.00
Acquisition costs	\$0.00
Short term	\$0.00
Long term	\$0.00
Profits, before losses	\$0.00
Short term	\$0.00
Long term	\$0.00
Losses	\$0.00
Short term	\$0.00
Long term	\$0.00
Net gains	\$0.00
Short term	\$0.00
Long term	\$0.00

Other gains

Summary of your gains from transactions tagged as Realized P&I (normally from futures or derivatives trades). These gains have NOT been included in your capital gains so you may want to report them separately

Number of trades	0
Total profit	\$0.00
Total loss	\$0.00
Net gains	\$0.00

Income summary

Summary of any income you may have earnt from various crypto events during the tax year.

Airdrop	\$0.00
Fork	\$0.00
Mining	\$0.00
Reward	\$0.00
Loan interest	\$0.00
Other income	\$0.00
Total	\$0.00

Expenses

These costs have not been included in your capital gains but you may be able to deduct them elsewhere on your tax return. Trading fees are already included in the capital gains and will not be shown here.

Cost	\$0.00
Margin trade fee	\$0.00
Margin interest fee	\$0.00
Transfer fees	\$0.00
Total	\$0.00

Gifts, donations & lost assets

This section shows you the value of transactions tagged as Gift, Donation or Lost. No capital gains are realized on such transactions (remove the tags if you need to realize gains on them).

Gift	\$0.00
Lost	\$0.00
Donation	\$0.00
Total	\$0.00

Asset Summary

Asset	Profit (AUD)	Loss (AUD)	Net (AUD)
	0.00	0.00	0.00

End of Year Balances

Asset	Quantity	Cost (AUD)	Value (AUD)	Description
BTC (Bitcoin)	1.46736249	24,158.12	67,603.60	@ \$46,071.50 per BTC
ETH (Ethereum)	4.75950323	12,611.52	13,909.45	@ \$2,922.46 per ETH
AION (Aion)	0.00472500	0.02	0.00	@ \$0.00 per AION
-	_	36,769.66	81,513.05	-

Capital Gains Transactions

Income Transactions

Gifts, donations & lost assets

Expenses

Data sources

The data sources used to generate this report are listed below.

- 1. CoinSpot
- 2. Binance
- 3. Blockchain Wallet
- 4. Blockchain Wallet 2

ConmonwealthBank

Commonwealth Bank of Australia ABN 48 123 123 124 AFSL and Australian credit licence 234945

Closed Account Notice

Page 1 of 1

երիլորինիներություն

WOODHILL SUPER FUND 59 ELLIOTT ST BALMAIN NSW 2041 011

Date printed	16 May 2023
Term Deposit number	06 2110 50130153
Investment balance at start of reporting period 13 February 2023	\$230,000.00
Closing balance at 15 May 2023	\$0.00

Your Term Deposit has been closed

Your Term Deposit was closed on 15 May 2023. Any interest owing on this account was also paid on that date. Closure details are provided below.

Please keep this notice for taxation purposes. The Bank will not issue an End of Financial Year Notice on this Term Deposit.

Accountname	IAN MEREDITH WOODHILL AND SUSAN ELIZABET H WOODHILL AS TRUSTEES FOR WOODHILL SUPE R FUND
Interest paid this financial year	\$1,850.71

We're here to help

If you want to view our latest Terms and Conditions or have any questions, you can visit **commbank.com.au**, drop into your nearest branch, contact your Relationship Manager or Adviser, or call **13 2221**.

Important Information:

We try to get things right the first time – but if we don't, we'll do what we can to fix it. You can fix most problems simply by contacting us. Write to: CBA Group Customer Relations, Reply Paid 41, Sydney NSW 2001 Tell us online: <u>commbank.com.au/support/compliments-and-complaints.html</u>

Call: 1800 805 605 (free call)

You can also contact the Australian Financial Complaints Authority, AFCÅ, an independent external dispute resolution body approved by ASIC - time limits may apply, visit AFCA, afca.org.au, website for more information. Write to: Australian Financial Complaints Authority, GPO Box 3, Melbourne VIC 3001 Email: <u>info@afca.org.au</u>

Call: 1800 931 678, free call Monday to Friday 9am - 5pm, AEST



P: 1300 392 544 A: 435 Fullarton Rd, Highgate SA 5063, Australia

Date:	31/03/2022	
Client:	TAN MEREDITH WOODHILL AND SUSAN ELIZABETH TRUSTEES FOR THE WOODHILL SUPER FUND	WOODH,'LL
Address:	59 ELLIOTT STREET BALMAIN NSW 2041	_

Re: Engagement of SMSF Australia Pty Ltd

Following our discussions, we are pleased to accept your appointment as your SMSF Accountant providing you with specialised Self Managed Super Fund accounting and administration services. Our firm seeks to act in the best interests of our clients at all times and to provide the highest level of professional services.

Professional Fees and Payments

All professional fees for the services provided to you will be based on the time and degree of skill and acumen required to complete the tasks required, including out of pocket expenses and statutory charges, unless otherwise agreed between the parties. This amount will be quoted prior to the start of any major project.

Work completed outside of quoted scope are based on our professional fees being:

Partner	\$ 250.00 per hour
Accountant	\$ 150.00 per hour
Bookkeeper/other staff	\$ 70.00 per hour

For work undertaken for periods of less than an hour, the rate shall be charged in 15 minute blocks, or part thereof. All professional fees are GST exclusive.

Any estimate of the cost of service is only an estimate unless otherwise agreed and the actual cost may vary. It is not always possible to provide an accurate estimate of the total cost, as the total cost may change due to unforeseeable problems and delays, the cooperation or otherwise of third persons and deficiencies in documentation. If the costs are likely to be significantly higher than originally estimated, we will provide you with an additional letter of engagement informing you of this and setting out the reasons for the likely increase.



P: 1300 392 544

A: 435 Fullarton Rd, Highgate SA 5063, Australia

Terms of Payment

Unless other terms have been agreed to, our terms of payment are strictly 7 days from the date of each invoice.

Disclosure of other fees and commissions

We disclose to our clients any commissions or other fees received as a result of work done for that client and will fully comply with any statutory requirements in relation to the disclosure of such information.

Documents

Before we lodge any necessary documentation on your behalf, we will forward draft documentation to you for approval. We shall endeavor to ensure that documentation is lodged with the relevant departments by the due dates, provided all information and documentation is received by in adequate time for preparation and lodgment of the documentation, at least 6 weeks prior to actual lodgment due date.

Responsibility for Accounting and Internal Control Systems

It is important to remember that you are personally responsible for the information contained in any statutory return and that you must retain all necessary supporting documentation to substantiate your transaction. I/we will not take responsibility for any failure on your behalf to maintain adequate records.

Ownership of Documents

The final financial statements, tax return and any other documents which we are specifically engaged to prepare, together with any other original documents given to us, shall remain your property. Any other documents brought into existence by us including general journals, working papers, the general ledger, draft financial statements and/or tax returns, will remain our property at all times. However, we will always provide you with copies of any documents that you may require from time to time.

Lien over Documents

We may invoke a Lien over certain documents held until such time as an outstanding fee has been paid or other satisfactory arrangements are reached. A Lien is a right to hold certain documents or property until the debt incurred in respect of that property/document has been satisfied.

www.smsfaustralia.com



P: 1300 392 544A: 435 Fullarton Rd, Highgate SA 5063, Australia

Quality Review

As the business includes Chartered Tax Advisers, Fellows of the Taxation Institute of Australia and the IPA we are subject to periodic quality assurance reviews. By engaging SMSF Australia Pty Ltd, you are consenting to your files possibly being part of such a quality review.

Standards

We aim to provide the highest standard of professional service and are focused on the concerns of our clients. If for any reason you feel you have not received the level of service expected or have an issue to raise, please contact myself to discuss how the problem may be resolved.

www.smsfaustralia.com



P: 1300 392 544 A: 435 Fullarton Rd, Highgate SA 5063, Australia

If you are in agreement with above terms of engagement please sign and return a copy of the Engagement letter to me and keep a copy for your records.

Should you have any further queries in relation to the above, please do not hesitate to contact me.

Yours faithfully

EMILY COOPER SMSF Australia

Details Required:

Name of Fund: WOODHILL SUPER FUND
Tax File Number: <u>862 405 748</u> IAN MEREDITH WOODHILL
Name of Trustee/s: <u>SUSAN ELIZABETH WOODHILL</u> IAN MEREDITH WOODHILL
Name of Member/s: <u>SUSAN ELIZABETH WOODHILL</u>

18 Woodrill

Signed on behalf of Fund

SUSKN ELIZABETH WOODHILL

31 /03/2022

Signatory Name

Dated

www.smsfaustralia.com

Woodhill SMSF Investment Strategy

The following document details the investment strategy of Woodhill SMSF.

The members of the fund are Ian Woodhill (aged 74) and Susan Woodhill (aged 72). Both members of the fund are in pension stage and the fund has combined assets (as at 30 June 2020) of \$1,060,009.50.

OBJECTIVES

The fund will target an annual return of CPI (currently 1.9%) plus 3% a year.

The overall composition of the fund's assets and their diversification will be given appropriate consideration. When doing so, members' assets held outside of the SMSF will also be taken into consideration.

The fund can invest in equities (both Australian and global), fixed income and cash, cryptocurrency and property.

The fund may, depending on the opportunity, consider alternative-type investments for a small portion of the balance, or derivatives. When investing in derivatives, a derivative risk statement outlining the expertise of the trustee will be attached.

After consideration of the expected risk and return of investments, appropriate diversification, the liquidity of certain investments with regard to the fund's expected cash flow requirements and the fund's ability to discharge its liabilities, the trustees have agreed on the following asset allocation targets:

- Equities 0-70%
 - Australian 0---30%
 - o Global 0-40%
- Cash or fixed income 0–20%
- Property 10%
 - Listed property trusts 5%
 - Unlisted property trusts 5%
- Alternatives (incl.Crypto) 0-5%

If, due to significant market movements, any asset class becomes over allocated, the trustees will rebalance the portfolio at the earliest opportunity or the next trustee meeting, whichever occurs first.

The trustees have agreed that, due to the low returns from term deposits, a relatively high allocation to growth assets such as equities will help maximise their superannuation in order to achieve a beneficial retirement outcome. Within the allocation to Australian equities, the fund will also seek a significant portion of quality companies that prioritise dividends in order to maximise the fund's income as well as capital gains. A maximum 20% allocation to cash or fixed income should provide the fund some security during volatile market periods and up to 15% allocation to property and alternative assets will improve the fund's overall diversity.

POLICIES

The kind of investment vehicle chosen for an asset class – such as a managed fund, direct investment, exchange-traded fund (ETF) – will be at the discretion of the trustees.

The fund will be sufficiently diversified across asset classes and where investing directly in an asset class, such as equities, will invest between 10 % and 20% in equities.

The fund has no intention of investing in real property or listed or unlisted property trusts at this stage.

A sufficient liquid balance will be maintained to meet regular cash-flow requirements of administration expenses and tax. When one, or both of the members, passes away, member benefits and liquidity will be considered as required.

This document will be reviewed annually in June and reviews will be minuted.

Executed by the Trustees

Ian Meredith Woodhill MW-ll-ll a

(Trustee 1)

Susan Elizabeth Woodhill

1. 2. Woodlill

(Trustee 2)

Date: 30-6-2021

Date: 30-6-2021



Australian Government Australian Taxation Office
 Agent
 SMSF AUSTRALIA PTY LTD

 Client
 WOODHILL SUPER FUND

 ABN
 26 975 797 708

 TFN
 862 405 748

Activity statement 001

Overdue \$0.00 Not yet due \$0.00 Balance \$0.00	Date generated	31 July 2023
	Overdue	\$0.00
Balance \$0.00	Not yet due	\$0.00
	Balance	\$0.00

Transactions

0 results found - from 31 July 2021 to 31 July 2023 sorted by processed date ordered newest to oldest

Non-Supported Documents

SMA00365912_03072023_103919_Woodhill_Super_Fund.PDF

