

# **Compliance Workpapers** The Vosnakis Family Superannuation Fund Financial Year - 2022



#### **Fund Details**

| Fund Name        | The Vosnakis Family Superannuation Fund |
|------------------|---|
| Contact no       |   |
| Financial Year   | 2022                                    |
| Established Date | 26/09/2011                              |
| ABN              | 70 376 991 349                          |
| TFN              | 931482581                               |
| Trustee Type     | Individual                              |
| Trustees         | Harry Vosnakis<br>Tina Vosnakis         |
| ACN              |   |



#### **Statement of Financial Position**

| Assets                                 | Qty  | 2022       | 2021       | Change (\$) | Change (%) |             |
|--|------|------------|------------|-------------|------------|-------------|
| Investments                            | 0.00 | 521,703.03 | 542,572.79 | -20,869.76  | 3.85       | WP-1        |
| Direct Property                        | 0.00 | 521,703.03 | 542,572.79 | -20,869.76  | 3.85       | <u>WP-2</u> |
| 7/2 Photinia Crescent, Mountain Creek  | 1.00 | 515,000.00 | 535,000.00 | -20,000.00  | 3.74       | <u>WP-1</u> |
| Furniture                              | 1.00 | 6,703.03   | 7,572.79   | -869.76     | 11.49      |             |
| Other Assets                           | 0.00 | 3,222.57   | 2,508.74   | 713.83      | 28.45      |             |
| Cash At Bank                           | 0.00 | 2,188.90   | 1,015.07   | 1,173.83    | 115.64     |             |
| CBA Business Online Saver              | 0.00 | 2,160.65   | 921.28     | 1,239.37    | 134.53     | <u>WP-1</u> |
| CBA Business Transaction Account       | 0.00 | 28.25      | 93.79      | -65.54      | 69.88      | <u>WP-1</u> |
| Receivables                            | 0.00 | 1,033.67   | 1,493.67   | -460.00     | 30.80      |             |
| Investment Income Receivable           | 0.00 | 1,033.67   | 1,493.67   | -460.00     | 30.80      |             |
| Rent                                   | 0.00 | 1,033.67   | 1,493.67   | -460.00     | 30.80      |             |
| Direct Property                        | 0.00 | 1,033.67   | 1,493.67   | -460.00     | 30.80      |             |
| 7/2 Photinia Crescent, Mountain Creek  | 0.00 | 1,033.67   | 1,493.67   | -460.00     | 30.80      |             |
| Total Assets                           | 0.00 | 524,925.60 | 545,081.53 | -20,155.93  | 3.70       |             |
| Liabilities                            | Qty  | 2022       | 2021       | Change (\$) | Change (%) |             |
| Borrowings                             | 0.00 | 156,932.59 | 171,481.65 | -14,549.06  | 8.48       |             |
| Limited Recourse Borrowing Arrangement | 0.00 | 156,932.59 | 171,481.65 | -14,549.06  | 8.48       |             |
| NAB Loan                               | 0.00 | 156,932.59 | 171,481.65 | -14,549.06  | 8.48       | <u>WP-1</u> |

| Liabilities                           | Qty |
|---------------------------------------|-----|
| Income Tax Payable                    | 0.0 |
| Income Tax Instalments Paid           | 0.0 |
| Income Tax Payable                    | 0.0 |
| Provision for Income Tax              | 0.0 |
| Other Taxes Payable                   | 0.0 |
| Activity Statement Payable/Refundable | 0.0 |
| Total Liabilities                     | 0.0 |
|                                       |     |
| Member Entitlements                   | Qty |
| Member Entitlement Accounts           | 0.0 |

#### Mr Harry Vosnakis

Accumulation

**Total Member Entitlements** 



| ty | 2022       | 2021       | Change (\$) | Change (%) |   |
|----|------------|------------|-------------|------------|---|
| 00 | 5,495.30   | 4,519.50   | 975.80      | 21.59      | <u>WP-1</u><br><u>WP-2</u><br><u>WP-3</u> |
| 00 | -820.00    | 0.00       | -820.00     | 100.00     |   |
| 00 | 4,156.20   | 2,876.10   | 1,280.10    | 44.51      |   |
| 00 | 2,159.10   | 1,643.40   | 515.70      | 31.38      |   |
| 00 | 820.00     | 0.00       | 820.00      | 100.00     |   |
| 00 | 820.00     | 0.00       | 820.00      | 100.00     | <u>WP-1</u>                               |
| 00 | 163,247.89 | 176,001.15 | -12,753.26  | 7.25       |   |

| Qty  | 2022       | 2021       | Change (\$) | Change (%) |                            |
|------|------------|------------|-------------|------------|----------------------------|
| 0.00 | 361,677.71 | 369,080.38 | -7,402.67   | 2.01       | <u>WP-1</u><br><u>WP-2</u> |
| 0.00 | 361,677.71 | 369,080.38 | -7,402.67   | 2.01       |                            |
| 0.00 | 361,677.71 | 369,080.38 | -7,402.67   | 2.01       |                            |
| 0.00 | 361,677.71 | 369,080.38 | -7,402.67   | 2.01       |                            |

# **Operating Statement**

| Income                                | 2022      | 2021        | Change (\$) | Change (%) |   |
|---------------------------------------|-----------|-------------|-------------|------------|---|
| Investment Income                     | 25,774.71 | 27,146.50   | -1,371.79   | 5.05       | <u>WP-1</u><br><u>WP-2</u><br><u>WP-3</u> |
| Other Rental Related Income           | 314.71    | 313.73      | 0.98        | 0.31       |   |
| Direct Property                       | 314.71    | 313.73      | 0.98        | 0.31       |   |
| 7/2 Photinia Crescent, Mountain Creek | 314.71    | 313.73      | 0.98        | 0.31       |   |
| Rent                                  | 25,460.00 | 26,832.77   | -1,372.77   | 5.12       |   |
| Direct Property                       | 25,460.00 | 26,832.77   | -1,372.77   | 5.12       |   |
| 7/2 Photinia Crescent, Mountain Creek | 25,460.00 | 26,832.77   | -1,372.77   | 5.12       |   |
| Member Receipts                       | 13,500.00 | 6,000.00    | 7,500.00    | 125.00     |   |
| Contributions                         | 13,500.00 | 6,000.00    | 7,500.00    | 125.00     | <u>WP-1</u>                               |
| Member                                | 13,500.00 | 6,000.00    | 7,500.00    | 125.00     |   |
| Personal Concessional                 | 13,500.00 | 6,000.00    | 7,500.00    | 125.00     |   |
| Mr Harry Vosnakis                     | 13,500.00 | 6,000.00    | 7,500.00    | 125.00     |   |
| Total Income                          | 39,274.71 | 33,146.50   | 6,128.21    | 18.49      |   |
| Expenses                              | 2022      | 2021        | Change (\$) | Change (%) |   |
| Investment Losses                     | 20,000.00 | -100,000.00 | 120,000.00  | 120.00     |   |
| Decrease in Market Value              | 20,000.00 | -100,000.00 | 120,000.00  | 120.00     | <u>WP-1</u>                               |
| Direct Property                       | 20,000.00 | -100,000.00 | 120,000.00  | 120.00     |   |
| 7/2 Photinia Crescent, Mountain Creek | 20,000.00 | -100,000.00 | 120,000.00  | 120.00     |   |



| xpenses                                | 2022      | 2021      | Change (\$) | Change (%) |                            |
|--|-----------|-----------|-------------|------------|----------------------------|
| Other Expenses                         | 24,881.58 | 22,191.04 | 2,690.54    | 12.12      |                            |
| Bank Fees                              | 221.01    | 221.00    | 0.01        | 0.00       |                            |
| Cash At Bank                           | 125.01    | 125.00    | 0.01        | 0.01       |                            |
| CBA Business Transaction Account       | 125.01    | 125.00    | 0.01        | 0.01       |                            |
| Limited Recourse Borrowing Arrangement | 96.00     | 96.00     | 0.00        | 0.00       |                            |
| NAB Loan                               | 96.00     | 96.00     | 0.00        | 0.00       |                            |
| Depreciation                           | 869.76    | 966.41    | -96.65      | 10.00      | <u>WP-1</u>                |
| Capital Allowances                     | 869.76    | 966.41    | -96.65      | 10.00      |                            |
| Direct Property                        | 869.76    | 966.41    | -96.65      | 10.00      |                            |
| Furniture                              | 869.76    | 966.41    | -96.65      | 10.00      |                            |
| Interest Paid                          | 9,823.78  | 10,508.01 | -684.23     | 6.51       |                            |
| Limited Recourse Borrowing Arrangement | 9,823.78  | 10,508.01 | -684.23     | 6.51       |                            |
| NAB Loan                               | 9,823.78  | 10,508.01 | -684.23     | 6.51       | <u>WP-1</u>                |
| Property Expenses                      | 13,967.03 | 10,495.62 | 3,471.41    | 33.07      | <u>WP-1</u><br><u>WP-2</u> |
| Agents Management Fee                  | 2,138.40  | 2,169.10  | -30.70      | 1.42       |                            |
| Direct Property                        | 2,138.40  | 2,169.10  | -30.70      | 1.42       |                            |
| 7/2 Photinia Crescent, Mountain Creek  | 2,138.40  | 2,169.10  | -30.70      | 1.42       |                            |
| Council Rates                          | 2,361.90  | 3,545.25  | -1,183.35   | 33.38      | <u>WP-1</u>                |
| Direct Property                        | 2,361.90  | 3,545.25  | -1,183.35   | 33.38      |                            |
| 7/2 Photinia Crescent, Mountain Creek  | 2,361.90  | 3,545.25  | -1,183.35   | 33.38      |                            |



| Expenses                              | 2022      | 2021       | Change (\$) | Change (%) |             |
|---------------------------------------|-----------|------------|-------------|------------|-------------|
| Legal Fees                            | 0.00      | 550.00     | -550.00     | 100.00     |             |
| Direct Property                       | 0.00      | 550.00     | -550.00     | 100.00     |             |
| 7/2 Photinia Crescent, Mountain Creek | 0.00      | 550.00     | -550.00     | 100.00     |             |
| Repairs Maintenance                   | 1,740.00  | 1,529.50   | 210.50      | 13.76      |             |
| Direct Property                       | 1,740.00  | 1,529.50   | 210.50      | 13.76      |             |
| 7/2 Photinia Crescent, Mountain Creek | 1,740.00  | 1,529.50   | 210.50      | 13.76      |             |
| Stationery Phone and Postage          | 33.00     | 33.00      | 0.00        | 0.00       |             |
| Direct Property                       | 33.00     | 33.00      | 0.00        | 0.00       |             |
| 7/2 Photinia Crescent, Mountain Creek | 33.00     | 33.00      | 0.00        | 0.00       |             |
| Strata Levy Fee                       | 6,458.82  | 1,369.79   | 5,089.03    | 371.52     | <u>WP-1</u> |
| Direct Property                       | 6,458.82  | 1,369.79   | 5,089.03    | 371.52     |             |
| 7/2 Photinia Crescent, Mountain Creek | 6,458.82  | 1,369.79   | 5,089.03    | 371.52     |             |
| Sundry Expenses                       | 99.12     | 99.12      | 0.00        | 0.00       |             |
| Direct Property                       | 99.12     | 99.12      | 0.00        | 0.00       |             |
| 7/2 Photinia Crescent, Mountain Creek | 99.12     | 99.12      | 0.00        | 0.00       |             |
| Water Rates                           | 1,135.79  | 1,199.86   | -64.07      | 5.34       | <u>WP-1</u> |
| Direct Property                       | 1,135.79  | 1,199.86   | -64.07      | 5.34       |             |
| 7/2 Photinia Crescent, Mountain Creek | 1,135.79  | 1,199.86   | -64.07      | 5.34       |             |
| otal Expenses                         | 44,881.58 | -77,808.96 | 122,690.54  | 157.68     |             |

Income Tax

#### Income Tax Expense

Income Tax Expense

Prior Years Over Provision for Income Tax

Total Income Tax

Net Profit(Loss) Total



| 2022     | 2021       | Change (\$) | Change (%) |                            |
|----------|------------|-------------|------------|----------------------------|
| 2,159.10 | 1,643.40   | 515.70      | 31.38      | <u>WP-1</u><br><u>WP-2</u> |
| 2,159.10 | 1,643.40   | 515.70      | 31.38      |                            |
| -363.30  | 0.00       | -363.30     | 100.00     |                            |
| 1,795.80 | 1,643.40   | 152.40      | 9.27       |                            |
| 7 400 07 | 400 040 00 |             |            |                            |

-7,402.67 109,312.06

# Lump Sum Payment - Good to Go

Great news! After review there is nothing that requires your attention.



# **Preservation Components**

| Current Status : Good to Go<br>Prior Status : N/A |              |                     |                                       |   |                         | Prepared By :<br>N/A                  | Reviewed By :<br>N/A                    |
|---|--------------|---------------------|---------------------------------------|---|-------------------------|---------------------------------------|---|
|   |              | Prior Year          |                                       |   | Prior Year Current Year |                                       |   |
| Account Name                                      | Account Type | Preserved<br>Amount | Restricted<br>Non-Preserved<br>Amount | Unrestricted<br>Non-Preserved<br>Amount | Preserved<br>Amount     | Restricted<br>Non-Preserved<br>Amount | Unrestricted<br>Non-Preserved<br>Amount |
| Mr Harry Vosnakis (Age: 64 at 30/06/2022)         |              |                     |                                       |   |                         |                                       |   |
| Accumulation                                      | Accumulation | 344,890.87          | 0.00                                  | 24,189.51                               | 337,488.20              | 0.00                                  | 24,189.51                               |



# **Tax Component Verification (Accumulation)**

|            | Current Status : Good to C<br>Prior Status : N |                            | Reviewed By : N/A            |
|------------|--|----------------------------|------------------------------|
|            | Account Name                                   | Prior Year Tax Free Amount | Current Year Tax Free Amount |
| Mr Harry V | /osnakis (Age: 64 at 30/06/2022)               |                            |                              |
|            | Accumulation                                   | 102,609.63                 | 102,609.63                   |



#### Work Test - Good to Go

Great news! After review there is nothing that requires your attention.



# **Contribution Cap Limit**

| Current Status : Good to Go<br>Prior Status : N/A                      | Prepared By : N/A | Reviewed By : N/A |
|--|-------------------|-------------------|
| Current Year Contributions   | Concessional      | Non-Concessional  |
| Mr Harry Vosnakis<br>Date of Birth: 30/11/1957 (Age: 63 at 30/06/2022) |                   |                   |
| Caps   | 27,500.00         | 110,000.00        |
| Cumulative available unused cap  | 54,000.00         | 0.00              |
| Maximum cap available  | 81,500.00         | 110,000.00        |
| Contributions made (to this fund)                                      | 13,500.00         | 0.00              |
| Contributions made (to other fund)                                     | 0.00              | 0.00              |
| Contributions as allocated   | 13,500.00         | 0.00              |
| Amount above caps  | 0.00              | 0.00              |



# **Negative Balance**

|          |            | C                | Current Status : Good to Go<br>Prior Status : Warning | Prepared By : N/A | Reviewed By : N/A |
|----------|------------|------------------|---|-------------------|-------------------|
|          | Date       | Description      | Debits  | Credits           | Balance           |
| NAB L    | oan        |                  |   |                   |                   |
| •        | 02/07/2021 | Repayment        | 0.00  | 2,039.07          | -169,442.58       |
| •        | 30/07/2021 | Loan Service Fee | 8.00  | 0.00              | -169,450.58       |
| •        | 30/07/2021 | Interest         | 832.10  | 0.00              | -170,282.68       |
| •        | 03/08/2021 | Repayment        | 0.00  | 2,039.07          | -168,243.61       |
| <b>P</b> | 31/08/2021 | Loan Service Fee | 8.00  | 0.00              | -168,251.61       |
| •        | 31/08/2021 | Interest         | 881.92  | 0.00              | -169,133.53       |
| •        | 02/09/2021 | Repayment        | 0.00  | 2,039.07          | -167,094.46       |
| •        | 30/09/2021 | Loan Service Fee | 8.00  | 0.00              | -167,102.46       |
| •        | 30/09/2021 | Interest         | 820.57  | 0.00              | -167,923.03       |
| •        | 05/10/2021 | Repayment        | 0.00  | 2,039.07          | -165,883.96       |
| •        | 29/10/2021 | Loan Service Fee | 8.00  | 0.00              | -165,891.96       |
| •        | 29/10/2021 | Interest         | 788.50  | 0.00              | -166,680.46       |
| •        | 03/11/2021 | Repayment        | 0.00  | 2,039.07          | -164,641.39       |
| <b>P</b> | 30/11/2021 | Loan Service Fee | 8.00  | 0.00              | -164,649.39       |
| <b>P</b> | 30/11/2021 | Interest         | 863.40  | 0.00              | -165,512.79       |
|          | 03/12/2021 | Repayment        | 0.00  | 2,039.07          | -163,473.72       |
| <b>P</b> | 31/12/2021 | Loan Service Fee | 8.00  | 0.00              | -163,481.72       |



|            | C                | Current Status : Good to Go<br>Prior Status : Warning | Prepared By : N/A | Reviewed By : N/A |
|------------|------------------|---|-------------------|-------------------|
| 31/12/2021 | Interest         | 829.88  | 0.00              | -164,311.60       |
| 05/01/2022 | Repayment        | 0.00  | 2,039.07          | -162,272.53       |
| 31/01/2022 | Loan Service Fee | 8.00  | 0.00              | -162,280.53       |
| 31/01/2022 | Interest         | 824.45  | 0.00              | -163,104.98       |
| 03/02/2022 | Repayment        | 0.00  | 2,039.07          | -161,065.91       |
| 28/02/2022 | Loan Service Fee | 8.00  | 0.00              | -161,073.91       |
| 28/02/2022 | Interest         | 738.64  | 0.00              | -161,812.55       |
| 03/03/2022 | Repayment        | 0.00  | 2,039.07          | -159,773.48       |
| 31/03/2022 | Loan Service Fee | 8.00  | 0.00              | -159,781.48       |
| 31/03/2022 | Interest         | 811.12  | 0.00              | -160,592.60       |
| 29/04/2022 | Loan Service Fee | 8.00  | 0.00              | -160,600.60       |
| 29/04/2022 | Interest         | 761.73  | 0.00              | -161,362.33       |
| 02/05/2022 | Repayment        | 0.00  | 2,039.07          | -159,323.26       |
| 03/05/2022 | Repayment        | 0.00  | 2,039.07          | -157,284.19       |
| 31/05/2022 | Loan Service Fee | 8.00  | 0.00              | -157,292.19       |
| 31/05/2022 | Interest         | 844.95  | 0.00              | -158,137.14       |
| 02/06/2022 | Repayment        | 0.00  | 2,039.07          | -156,098.07       |
| 30/06/2022 | Loan Service Fee | 8.00  | 0.00              | -156,106.07       |
| 30/06/2022 | Interest         | 826.52  | 0.00              | -156,932.59       |
|            |                  |   |                   |                   |



|       |                              | C           | Current Status : Good to Go<br>Prior Status : Warning |      | Reviewed By : N/A |
|-------|------------------------------|-------------|---|------|-------------------|
| CBA E | Business Transaction Account |             |   |      |                   |
| •     | 01/04/2022                   | Account Fee | 10.00   | 0.00 | -7.67             |



### **Contra Bank Entries**

|       |                              | (   | Current Status : Good to Go<br>Prior Status : Warning | Prepared By : N/A | Reviewed By : N/A |
|-------|------------------------------|---|---|-------------------|-------------------|
|       | Date                         | Description                                     | Debits  | Credits           | Balance           |
| NAB L | oan                          |   |   |                   |                   |
|       | 02/07/2021                   | Repayment                                       | 0.00  | 2,039.07          | -169,442.58       |
| CBA E | Business Online Saver        |   |   |                   |                   |
|       | 27/07/2021                   | Transfer - Water Rates                          | 259.18  | 0.00              | 875.52            |
|       | 27/07/2021                   | Transfer - Strata Levy Fee                      | 692.24  | 0.00              | 183.28            |
|       | 13/10/2021                   | Transfer - Council Rates                        | 1,171.30  | 0.00              | 593.96            |
|       | 19/10/2021                   | Transfer - Strata Levy Fee                      | 1,403.94  | 0.00              | 103.39            |
|       | 02/11/2021                   | Transfer - Water Rates                          | 252.70  | 0.00              | 2,336.39          |
|       | 18/01/2022                   | Transfer - Water Rates                          | 300.00  | 0.00              | 666.03            |
|       | 30/03/2022                   | Transfer - Water Rates                          | 323.05  | 0.00              | 6,577.78          |
|       | 30/03/2022                   | Transfer - Council Rates                        | 1,190.00  | 0.00              | 5,387.78          |
|       | 30/03/2022                   | Transfer - Strata Levy Fee                      | 4,362.64  | 0.00              | 1,025.14          |
|       | 02/05/2022                   | Transfer from HARRY VOSNAKIS CREDIT TO ACCOUNT  | 0.00  | 1,000.00          | 3,336.28          |
|       | 02/05/2022                   | Transfer to xx7856 CommBank app                 | 1,000.00  | 0.00              | 2,336.28          |
|       | 02/05/2022                   | Transfer to xx7856 CommBank app                 | 1,100.00  | 0.00              | 1,236.28          |
|       | 01/06/2022                   | Transfer to xx7856 CommBank app Mt Creek        | 2,039.07  | 0.00              | 1,687.68          |
| CBA E | Business Transaction Account |   | ·   |                   |                   |
|       | 01/07/2021                   | Transfer from xx7864 CommBank app Mt creek inst | 0.00  | 2,039.07          | 2,132.86          |



|            | C   | Current Status : Good to Go<br>Prior Status : Warning | Prepared By : N/A | Reviewed By : N/A |
|------------|---|---|-------------------|-------------------|
| 02/07/2021 | Transfer to other Bank NetBank Mt Creek Instalmen | 2,039.07  | 0.00              | 83.79             |
| 27/07/2021 | Transfer - Water Rater                            | 0.00  | 259.18            | 342.97            |
| 27/07/2021 | Transfer from xx7864 CommBank app Strata Payment  | 0.00  | 692.24            | 1,035.21          |
| 02/08/2021 | Transfer from xx7864 CommBank app Mt creek inst   | 0.00  | 2,039.07          | 2,112.86          |
| 03/08/2021 | Transfer to other Bank NetBank Mt Creek Instalmen | 2,039.07  | 0.00              | 73.79             |
| 01/09/2021 | Transfer from xx7864 CommBank app Mt creek inst   | 0.00  | 2,039.07          | 2,112.86          |
| 02/09/2021 | Transfer to other Bank NetBank Mt Creek Instalmen | 2,039.07  | 0.00              | 63.79             |
| 04/10/2021 | Transfer from xx7864 CommBank app Mt creek inst   | 0.00  | 2,039.07          | 2,092.86          |
| 05/10/2021 | Transfer to other Bank NetBank Mt Creek Instalmen | 2,039.07  | 0.00              | 53.79             |
| 13/10/2021 | Transfer - council rates                          | 0.00  | 1,171.30          | 1,225.09          |
| 19/10/2021 | Transfer - Strata Levy Fee                        | 0.00  | 1,403.94          | 1,457.73          |
| 02/11/2021 | Transfer - Water Rates                            | 0.00  | 252.70            | 296.49            |
| 02/11/2021 | Transfer from xx7864 CommBank app Mt creek inst   | 0.00  | 2,039.07          | 2,335.56          |
| 03/11/2021 | Transfer to other Bank NetBank Mt Creek Instalmen | 2,039.07  | 0.00              | 43.79             |
| 02/12/2021 | Transfer from xx7864 CommBank app Mt creek inst   | 0.00  | 2,039.07          | 2,072.86          |
| 03/12/2021 | Transfer to other Bank NetBank Mt Creek Instalmen | 2,039.07  | 0.00              | 33.79             |
| 04/01/2022 | Transfer from xx7864 CommBank app Mt creek inst   | 0.00  | 2,039.07          | 2,062.86          |
| 05/01/2022 | Transfer to other Bank NetBank Mt Creek Instalmen | 2,039.07  | 0.00              | 23.79             |
| 18/01/2022 | Transfer - Water Rates                            | 0.00  | 300.00            | 323.79            |



|          |            | (   | Current Status : Good to Go<br>Prior Status : Warning | Prepared By : N/A | Reviewed By : N/A |
|----------|------------|---|---|-------------------|-------------------|
| <b>P</b> | 02/02/2022 | Transfer from xx7864 CommBank app Mt creek inst   | 0.00  | 2,039.07          | 2,052.00          |
| •        | 03/02/2022 | Transfer to other Bank NetBank Mt Creek Instalmen | 2,039.07  | 0.00              | 12.93             |
| •        | 02/03/2022 | Transfer from xx7864 CommBank app Mt creek inst   | 0.00  | 2,039.07          | 2,042.00          |
| •        | 03/03/2022 | Transfer to other Bank NetBank Mt Creek Instalmen | 2,039.07  | 0.00              | 2.93              |
| •        | 30/03/2022 | Transfer - Water Rates                            | 0.00  | 323.05            | 325.98            |
| •        | 30/03/2022 | Transfer - Council Rates                          | 0.00  | 1,190.00          | 1,515.98          |
| •        | 30/03/2022 | Transfer - Strata Levy Fee                        | 0.00  | 4,362.64          | 5,878.62          |
| •        | 04/04/2022 | Transfer from xx7864 CommBank app Mt creek inst   | 0.00  | 2,039.07          | 2,031.40          |
|          | 02/05/2022 | Transfer from xx7864 CommBank app                 | 0.00  | 1,100.00          | 4,116.39          |
| <b>P</b> | 03/05/2022 | Transfer to other Bank NetBank Mt Creek Instalmen | 2,039.07  | 0.00              | 38.25             |
| •        | 01/06/2022 | Transfer from xx7864 CommBank app Installment     | 0.00  | 2,039.07          | 2,077.32          |
| •        | 02/06/2022 | Transfer to other Bank NetBank Mt Creek Instalmen | 2,039.07  | 0.00              | 28.25             |



#### **Benefits Paid to Member < 60 - Good to Go**

Great news! After review there is nothing that requires your attention.



#### **Retirement Condition - Good to Go**

Great news! After review there is nothing that requires your attention.



### Market Value - Not Applicable

The system did not find any data to process.



# **Pension Limit - Not Applicable**

The system did not find any data to process.



# Tax Effective Allocation of Pension Payment (Member Level) - Not Applicable

The system did not find any data to process.



### Preservation Components for Member above 65 - Not Applicable

The system did not find any data to process.



# **Tax Component Verification (Pension) - Not Applicable**

The system did not find any data to process.



# Income Comparison - Not Applicable

The system did not find any data to process.



# Tax Effective Allocation of Pension Payment (Pension Account Level) - Not Applicable

The system did not find any data to process.



# **General Ledger**

| Date             | Description   | Quantity                   | Debits              | Credits  | Balance   |  |  |  |
|------------------|---|----------------------------|---------------------|----------|-----------|--|--|--|
| Member Receipt   | /lember Receipts / Contributions / Member / Personal Concessional / Mr Harry Vosnakis |                            |                     |          |           |  |  |  |
| 01/07/2021       | Opening Balance   | 0.00                       | 0.00                | 0.00     | 0.00      |  |  |  |
| 02/08/2021       | Transfer From HARRY VOSNAKIS CREDIT<br>TO ACCOUNT                                     | 0.00                       | 0.00                | 1,000.00 | 1,000.00  |  |  |  |
| 01/09/2021       | Transfer From HARRY VOSNAKIS My Creek   | 0.00                       | 0.00                | 1,000.00 | 2,000.00  |  |  |  |
| 13/10/2021       | Transfer from HARRY VOSNAKIS CREDIT<br>TO ACCOUNT                                     | 0.00                       | 0.00                | 1,000.00 | 3,000.00  |  |  |  |
| 02/11/2021       | Transfer From HARRY VOSNAKIS Mt Creek<br>Instalment                                   | 0.00                       | 0.00                | 1,500.00 | 4,500.00  |  |  |  |
| 02/12/2021       | Transfer from HARRY VOSNAKIS CREDIT<br>TO ACCOUNT                                     | 0.00                       | 0.00                | 1,000.00 | 5,500.00  |  |  |  |
| 02/03/2022       | Transfer from HARRY VOSNAKIS CREDIT<br>TO ACCOUNT                                     | 0.00                       | 0.00                | 1,000.00 | 6,500.00  |  |  |  |
| 30/03/2022       | Transfer From HARRY VOSNAKIS My Creek   | 0.00                       | 0.00                | 5,500.00 | 12,000.00 |  |  |  |
| 04/04/2022       | Transfer from HARRY VOSNAKIS CREDIT<br>TO ACCOUNT                                     | 0.00                       | 0.00                | 500.00   | 12,500.00 |  |  |  |
| 02/05/2022       | Transfer from HARRY VOSNAKIS CREDIT<br>TO ACCOUNT                                     | 0.00                       | 0.00                | 1,000.00 | 13,500.00 |  |  |  |
| 30/06/2022       | Closing Balance   | 0.00                       | 0.00                | 0.00     | 13,500.00 |  |  |  |
| Investment Incor | me / Other Rental Related Income / Direct Prope                                       | erty / 7/2 Photinia Cresce | ent, Mountain Creek |          |           |  |  |  |
| 01/07/2021       | Opening Balance   | 0.00                       | 0.00                | 0.00     | 0.00      |  |  |  |
| 30/06/2022       | Excess Water - Reimbursement  | 0.00                       | 0.00                | 314.71   | 314.71    |  |  |  |
| 30/06/2022       | Closing Balance   | 0.00                       | 0.00                | 0.00     | 314.71    |  |  |  |
|                  |   |                            |                     |          |           |  |  |  |



| Date   | Description                              | Quantity         | Debits | Credits   | Balance   |  |  |  |
|--|--|------------------|--------|-----------|-----------|--|--|--|
| Investment Income / Rent / Direct Property / 7/2 Photinia Crescent, Mountain Creek |  |                  |        |           |           |  |  |  |
| 01/07/2021   | Opening Balance                          | 0.00             | 0.00   | 0.00      | 0.00      |  |  |  |
| 30/06/2022   | Rental Statement                         | 0.00             | 0.00   | 25,460.00 | 25,460.00 |  |  |  |
| 30/06/2022   | Closing Balance                          | 0.00             | 0.00   | 0.00      | 25,460.00 |  |  |  |
| Other Expenses / Ban   | k Fees / Cash At Bank / CBA Business Tra | nsaction Account |        |           |           |  |  |  |
| 01/07/2021   | Opening Balance                          | 0.00             | 0.00   | 0.00      | 0.00      |  |  |  |
| 01/07/2021   | Account Fee                              | 0.00             | 10.00  | 0.00      | 10.00     |  |  |  |
| 01/08/2021   | Account Fee                              | 0.00             | 10.00  | 0.00      | 20.00     |  |  |  |
| 01/09/2021   | Account Fee                              | 0.00             | 10.00  | 0.00      | 30.00     |  |  |  |
| 01/10/2021   | Account Fee                              | 0.00             | 10.00  | 0.00      | 40.00     |  |  |  |
| 01/11/2021   | Account Fee                              | 0.00             | 10.00  | 0.00      | 50.00     |  |  |  |
| 01/12/2021   | Account Fee                              | 0.00             | 10.00  | 0.00      | 60.00     |  |  |  |
| 01/01/2022   | Account Fee                              | 0.00             | 10.00  | 0.00      | 70.00     |  |  |  |
| 01/02/2022   | Account Fee                              | 0.00             | 10.00  | 0.00      | 80.00     |  |  |  |
| 01/03/2022   | Account Fee                              | 0.00             | 10.00  | 0.00      | 90.00     |  |  |  |
| 01/04/2022   | Account Fee                              | 0.00             | 10.00  | 0.00      | 100.00    |  |  |  |
| 07/04/2022   | Unpaid NetBank Payment Fee               | 0.00             | 5.00   | 0.00      | 105.00    |  |  |  |
| 01/05/2022   | Account Fee                              | 0.00             | 10.00  | 0.00      | 115.00    |  |  |  |
| 01/05/2022   | Debit Excess Interest                    | 0.00             | 0.01   | 0.00      | 115.01    |  |  |  |
| 01/06/2022   | Account Fee                              | 0.00             | 10.00  | 0.00      | 125.01    |  |  |  |



| Date           | Description                             | Quantity                    | Debits | Credits | Balance |
|----------------|---|-----------------------------|--------|---------|---------|
|                |   |                             |        |         |         |
| 30/06/2022     | Closing Balance                         | 0.00                        | 0.00   | 0.00    | 125.01  |
| Other Expenses | / Bank Fees / Limited Recourse Borroy   | wing Arrangement / NAB Loan |        |         |         |
| 01/07/2021     | Opening Balance                         | 0.00                        | 0.00   | 0.00    | 0.00    |
| 30/07/2021     | Loan Service Fee                        | 0.00                        | 8.00   | 0.00    | 8.00    |
| 31/08/2021     | Loan Service Fee                        | 0.00                        | 8.00   | 0.00    | 16.00   |
| 30/09/2021     | Loan Service Fee                        | 0.00                        | 8.00   | 0.00    | 24.00   |
| 29/10/2021     | Loan Service Fee                        | 0.00                        | 8.00   | 0.00    | 32.00   |
| 30/11/2021     | Loan Service Fee                        | 0.00                        | 8.00   | 0.00    | 40.00   |
| 31/12/2021     | Loan Service Fee                        | 0.00                        | 8.00   | 0.00    | 48.00   |
| 31/01/2022     | Loan Service Fee                        | 0.00                        | 8.00   | 0.00    | 56.00   |
| 28/02/2022     | Loan Service Fee                        | 0.00                        | 8.00   | 0.00    | 64.00   |
| 31/03/2022     | Loan Service Fee                        | 0.00                        | 8.00   | 0.00    | 72.00   |
| 29/04/2022     | Loan Service Fee                        | 0.00                        | 8.00   | 0.00    | 80.00   |
| 31/05/2022     | Loan Service Fee                        | 0.00                        | 8.00   | 0.00    | 88.00   |
| 30/06/2022     | Loan Service Fee                        | 0.00                        | 8.00   | 0.00    | 96.00   |
| 30/06/2022     | Closing Balance                         | 0.00                        | 0.00   | 0.00    | 96.00   |
| Other Expenses | / Depreciation / Capital Allowances / D | Direct Property / Furniture |        |         |         |
| 01/07/2021     | Opening Balance                         | 0.00                        | 0.00   | 0.00    | 0.00    |
| 30/06/2022     | Depreciation Furniture                  | 0.00                        | 869.76 | 0.00    | 869.76  |
| 30/06/2022     | Closing Balance                         | 0.00                        | 0.00   | 0.00    | 869.76  |

| Date                  | Description                                  | Quantity           | Debits | Credits | Balance |
|-----------------------|--|--------------------|--------|---------|---------|
| 30/06/2022            | Closing Balance                              | 0.00               | 0.00   | 0.00    | 125.01  |
| Other Expenses / Bank | K Fees / Limited Recourse Borrowing Arra     | ngement / NAB Loan |        |         |         |
| 01/07/2021            | Opening Balance                              | 0.00               | 0.00   | 0.00    | 0.00    |
| 30/07/2021            | Loan Service Fee                             | 0.00               | 8.00   | 0.00    | 8.00    |
| 31/08/2021            | Loan Service Fee                             | 0.00               | 8.00   | 0.00    | 16.00   |
| 30/09/2021            | Loan Service Fee                             | 0.00               | 8.00   | 0.00    | 24.00   |
| 29/10/2021            | Loan Service Fee                             | 0.00               | 8.00   | 0.00    | 32.00   |
| 30/11/2021            | Loan Service Fee                             | 0.00               | 8.00   | 0.00    | 40.00   |
| 31/12/2021            | Loan Service Fee                             | 0.00               | 8.00   | 0.00    | 48.00   |
| 31/01/2022            | Loan Service Fee                             | 0.00               | 8.00   | 0.00    | 56.00   |
| 28/02/2022            | Loan Service Fee                             | 0.00               | 8.00   | 0.00    | 64.00   |
| 31/03/2022            | Loan Service Fee                             | 0.00               | 8.00   | 0.00    | 72.00   |
| 29/04/2022            | Loan Service Fee                             | 0.00               | 8.00   | 0.00    | 80.00   |
| 31/05/2022            | Loan Service Fee                             | 0.00               | 8.00   | 0.00    | 88.00   |
| 30/06/2022            | Loan Service Fee                             | 0.00               | 8.00   | 0.00    | 96.00   |
| 30/06/2022            | Closing Balance                              | 0.00               | 0.00   | 0.00    | 96.00   |
| Other Expenses / Depr | reciation / Capital Allowances / Direct Prop | oerty / Furniture  |        |         |         |
| 01/07/2021            | Opening Balance                              | 0.00               | 0.00   | 0.00    | 0.00    |
| 30/06/2022            | Depreciation Furniture                       | 0.00               | 869.76 | 0.00    | 869.76  |
| 30/06/2022            | Closing Balance                              | 0.00               | 0.00   | 0.00    | 869.76  |

| Date   | Description  | Quantity                   | Debits                          | Credits | Balance  |  |  |  |  |
|--|--|----------------------------|---------------------------------|---------|----------|--|--|--|--|
| Other Expenses / Int   | Other Expenses / Interest Paid / Limited Recourse Borrowing Arrangement / NAB Loan |                            |                                 |         |          |  |  |  |  |
| 01/07/2021   | Opening Balance  | 0.00                       | 0.00                            | 0.00    | 0.00     |  |  |  |  |
| 30/07/2021   | Interest   | 0.00                       | 832.10                          | 0.00    | 832.10   |  |  |  |  |
| 31/08/2021   | Interest   | 0.00                       | 881.92                          | 0.00    | 1,714.02 |  |  |  |  |
| 30/09/2021   | Interest   | 0.00                       | 820.57                          | 0.00    | 2,534.59 |  |  |  |  |
| 29/10/2021   | Interest   | 0.00                       | 788.50                          | 0.00    | 3,323.09 |  |  |  |  |
| 30/11/2021   | Interest   | 0.00                       | 863.40                          | 0.00    | 4,186.49 |  |  |  |  |
| 31/12/2021   | Interest   | 0.00                       | 829.88                          | 0.00    | 5,016.37 |  |  |  |  |
| 31/01/2022   | Interest   | 0.00                       | 824.45                          | 0.00    | 5,840.82 |  |  |  |  |
| 28/02/2022   | Interest   | 0.00                       | 738.64                          | 0.00    | 6,579.46 |  |  |  |  |
| 31/03/2022   | Interest   | 0.00                       | 811.12                          | 0.00    | 7,390.58 |  |  |  |  |
| 29/04/2022   | Interest   | 0.00                       | 761.73                          | 0.00    | 8,152.31 |  |  |  |  |
| 31/05/2022   | Interest   | 0.00                       | 844.95                          | 0.00    | 8,997.26 |  |  |  |  |
| 30/06/2022   | Interest   | 0.00                       | 826.52                          | 0.00    | 9,823.78 |  |  |  |  |
| 30/06/2022   | Closing Balance  | 0.00                       | 0.00                            | 0.00    | 9,823.78 |  |  |  |  |
| Other Expenses / Pre   | operty Expenses / Agents Management Fee  | / Direct Property / 7/2 Ph | otinia Crescent, Mountain Creek |         |          |  |  |  |  |
| 01/07/2021   | Opening Balance  | 0.00                       | 0.00                            | 0.00    | 0.00     |  |  |  |  |
| 30/06/2022   | Agents Management Fee  | 0.00                       | 2,138.40                        | 0.00    | 2,138.40 |  |  |  |  |
| 30/06/2022   | Closing Balance  | 0.00                       | 0.00                            | 0.00    | 2,138.40 |  |  |  |  |
| Other Expenses / Property Expenses / Council Rates / Direct Property / 7/2 Photinia Crescent, Mountain Creek |  |                            |                                 |         |          |  |  |  |  |



| Date                 | Description                                  | Quantity                    | Debits                         | Credits                               | Balance  |
|----------------------|--|-----------------------------|--------------------------------|---------------------------------------|----------|
| 01/07/2021           | Opening Balance                              | 0.00                        | 0.00                           | 0.00                                  | 0.00     |
| 13/10/2021           | Council Rates                                | 0.00                        | 1,171.30                       | 0.00                                  | 1,171.30 |
| 30/03/2022           | Council Rates                                | 0.00                        | 1,190.60                       | 0.00                                  | 2,361.90 |
| 30/06/2022           | Closing Balance                              | 0.00                        | 0.00                           | 0.00                                  | 2,361.90 |
| Other Expenses / Pro | operty Expenses / Repairs Maintenance / Di   | rect Property / 7/2 Photir  | nia Crescent, Mountain Creek   | · · · · · · · · · · · · · · · · · · · |          |
| 01/07/2021           | Opening Balance                              | 0.00                        | 0.00                           | 0.00                                  | 0.00     |
| 30/06/2022           | General Maintenance                          | 0.00                        | 1,370.00                       | 0.00                                  | 1,370.00 |
| 30/06/2022           | Plumbing                                     | 0.00                        | 337.00                         | 0.00                                  | 1,707.00 |
| 30/06/2022           | Smoke Alarms - Inspection Fee                | 0.00                        | 33.00                          | 0.00                                  | 1,740.00 |
| 30/06/2022           | Closing Balance                              | 0.00                        | 0.00                           | 0.00                                  | 1,740.00 |
| Other Expenses / Pro | operty Expenses / Stationery Phone and Po    | stage / Direct Property /   | 7/2 Photinia Crescent, Mountai | n Creek                               |          |
| 01/07/2021           | Opening Balance                              | 0.00                        | 0.00                           | 0.00                                  | 0.00     |
| 30/06/2022           | Financial Year Statement Fee                 | 0.00                        | 33.00                          | 0.00                                  | 33.00    |
| 30/06/2022           | Closing Balance                              | 0.00                        | 0.00                           | 0.00                                  | 33.00    |
| Other Expenses / Pro | operty Expenses / Strata Levy Fee / Direct P | Property / 7/2 Photinia Cro | escent, Mountain Creek         |                                       |          |
| 01/07/2021           | Opening Balance                              | 0.00                        | 0.00                           | 0.00                                  | 0.00     |
| 27/07/2021           | DEFT PAYMENTS Strata Payment                 | 0.00                        | 692.24                         | 0.00                                  | 692.24   |
| 19/10/2021           | Strata Levy Fee                              | 0.00                        | 1,403.94                       | 0.00                                  | 2,096.18 |
| 30/03/2022           | Strata Levy Fee                              | 0.00                        | 4,362.64                       | 0.00                                  | 6,458.82 |
| 30/06/2022           | Closing Balance                              | 0.00                        | 0.00                           | 0.00                                  | 6,458.82 |



| Date   | Description                                 | Quantity                   | Debits              | Credits | Balance   |  |  |
|--|---|----------------------------|---------------------|---------|-----------|--|--|
| Other Expenses / Property Expenses / Sundry Expenses / Direct Property / 7/2 Photinia Crescent, Mountain Creek |   |                            |                     |         |           |  |  |
| 01/07/2021   | Opening Balance                             | 0.00                       | 0.00                | 0.00    | 0.00      |  |  |
| 30/06/2022   | Administration Fee                          | 0.00                       | 99.12               | 0.00    | 99.12     |  |  |
| 30/06/2022   | Closing Balance                             | 0.00                       | 0.00                | 0.00    | 99.12     |  |  |
| Other Expenses / Prop  | erty Expenses / Water Rates / Direct Prop   | erty / 7/2 Photinia Cresco | ent, Mountain Creek |         |           |  |  |
| 01/07/2021   | Opening Balance                             | 0.00                       | 0.00                | 0.00    | 0.00      |  |  |
| 27/07/2021   | Water Rates                                 | 0.00                       | 259.18              | 0.00    | 259.18    |  |  |
| 02/11/2021   | Water Rates                                 | 0.00                       | 252.70              | 0.00    | 511.88    |  |  |
| 18/01/2022   | Water Rates                                 | 0.00                       | 300.86              | 0.00    | 812.74    |  |  |
| 30/03/2022   | Water Rates                                 | 0.00                       | 323.05              | 0.00    | 1,135.79  |  |  |
| 30/06/2022   | Closing Balance                             | 0.00                       | 0.00                | 0.00    | 1,135.79  |  |  |
| Investment Losses / D  | ecrease in Market Value / Direct Property / | 7/2 Photinia Crescent, N   | Nountain Creek      |         |           |  |  |
| 01/07/2021   | Opening Balance                             | 0.00                       | 0.00                | 0.00    | 0.00      |  |  |
| 30/06/2022   | Market Value Adjustment                     | 0.00                       | 20,000.00           | 0.00    | 20,000.00 |  |  |
| 30/06/2022   | Closing Balance                             | 0.00                       | 0.00                | 0.00    | 20,000.00 |  |  |
| Income Tax Expense /   | Income Tax Expense                          |                            |                     |         |           |  |  |
| 01/07/2021   | Opening Balance                             | 0.00                       | 0.00                | 0.00    | 0.00      |  |  |
| 02/08/2021   | Fund Income Tax                             | 0.00                       | 150.00              | 0.00    | 150.00    |  |  |
| 01/09/2021   | Fund Income Tax                             | 0.00                       | 150.00              | 0.00    | 300.00    |  |  |
| 13/10/2021   | Fund Income Tax                             | 0.00                       | 150.00              | 0.00    | 450.00    |  |  |



| Date              | Description                         | Quantity | Debits | Credits   | Balance    |
|-------------------|-------------------------------------|----------|--------|-----------|------------|
| 02/11/2021        | Fund Income Tax                     | 0.00     | 225.00 | 0.00      | 675.00     |
| 02/12/2021        | Fund Income Tax                     | 0.00     | 150.00 | 0.00      | 825.00     |
| 02/03/2022        | Fund Income Tax                     | 0.00     | 150.00 | 0.00      | 975.00     |
| 30/03/2022        | Fund Income Tax                     | 0.00     | 825.00 | 0.00      | 1,800.00   |
| 04/04/2022        | Fund Income Tax                     | 0.00     | 75.00  | 0.00      | 1,875.00   |
| 02/05/2022        | Fund Income Tax                     | 0.00     | 150.00 | 0.00      | 2,025.00   |
| 30/06/2022        | Fund Income Tax                     | 0.00     | 134.10 | 0.00      | 2,159.10   |
| 30/06/2022        | Closing Balance                     | 0.00     | 0.00   | 0.00      | 2,159.10   |
| Prior Years Over  | Provision for Income Tax            |          |        |           |            |
| 01/07/2021        | Opening Balance                     | 0.00     | 0.00   | 0.00      | 0.00       |
| 30/06/2022        | Fund Income Tax Payment             | 0.00     | 0.00   | 363.30    | 363.30     |
| 30/06/2022        | Closing Balance                     | 0.00     | 0.00   | 0.00      | 363.30     |
| Investments - 7/2 | 2 Photinia Crescent, Mountain Creek |          |        |           |            |
| 01/07/2021        | Opening Balance                     | 1.00     | 0.00   | 0.00      | 535,000.00 |
| 30/06/2022        | Market Value Adjustment             | 0.00     | 0.00   | 20,000.00 | 515,000.00 |
| 30/06/2022        | Closing Balance                     | 1.00     | 0.00   | 0.00      | 515,000.00 |
| Investments - Fu  | Irniture                            |          |        |           |            |
| 01/07/2021        | Opening Balance                     | 1.00     | 0.00   | 0.00      | 7,572.79   |
| 30/06/2022        | Depreciation Furniture              | 0.00     | 0.00   | 869.76    | 6,703.03   |
| 30/06/2022        | Closing Balance                     | 1.00     | 0.00   | 0.00      | 6,703.03   |
|                   |                                     |          |        |           |            |

| Date                | Description                       | Quantity | Debits | Credits   | Balance    |
|---------------------|-----------------------------------|----------|--------|-----------|------------|
| 02/11/2021          | Fund Income Tax                   | 0.00     | 225.00 | 0.00      | 675.00     |
| 02/12/2021          | Fund Income Tax                   | 0.00     | 150.00 | 0.00      | 825.00     |
| 02/03/2022          | Fund Income Tax                   | 0.00     | 150.00 | 0.00      | 975.00     |
| 30/03/2022          | Fund Income Tax                   | 0.00     | 825.00 | 0.00      | 1,800.00   |
| 04/04/2022          | Fund Income Tax                   | 0.00     | 75.00  | 0.00      | 1,875.00   |
| 02/05/2022          | Fund Income Tax                   | 0.00     | 150.00 | 0.00      | 2,025.00   |
| 30/06/2022          | Fund Income Tax                   | 0.00     | 134.10 | 0.00      | 2,159.10   |
| 30/06/2022          | Closing Balance                   | 0.00     | 0.00   | 0.00      | 2,159.10   |
| Prior Years Over P  | Provision for Income Tax          |          |        |           |            |
| 01/07/2021          | Opening Balance                   | 0.00     | 0.00   | 0.00      | 0.00       |
| 30/06/2022          | Fund Income Tax Payment           | 0.00     | 0.00   | 363.30    | 363.30     |
| 30/06/2022          | Closing Balance                   | 0.00     | 0.00   | 0.00      | 363.30     |
| Investments - 7/2 F | Photinia Crescent, Mountain Creek |          |        |           |            |
| 01/07/2021          | Opening Balance                   | 1.00     | 0.00   | 0.00      | 535,000.00 |
| 30/06/2022          | Market Value Adjustment           | 0.00     | 0.00   | 20,000.00 | 515,000.00 |
| 30/06/2022          | Closing Balance                   | 1.00     | 0.00   | 0.00      | 515,000.00 |
| Investments - Furr  | niture                            |          |        |           |            |
| 01/07/2021          | Opening Balance                   | 1.00     | 0.00   | 0.00      | 7,572.79   |
| 30/06/2022          | Depreciation Furniture            | 0.00     | 0.00   | 869.76    | 6,703.03   |
| 30/06/2022          | Closing Balance                   | 1.00     | 0.00   | 0.00      | 6,703.03   |
|                     |                                   |          |        |           |            |

| Date              | Description                       | Quantity | Debits | Credits   | Balance    |
|-------------------|-----------------------------------|----------|--------|-----------|------------|
| 02/11/2021        | Fund Income Tax                   | 0.00     | 225.00 | 0.00      | 675.00     |
| 02/12/2021        | Fund Income Tax                   | 0.00     | 150.00 | 0.00      | 825.00     |
| 02/03/2022        | Fund Income Tax                   | 0.00     | 150.00 | 0.00      | 975.00     |
| 30/03/2022        | Fund Income Tax                   | 0.00     | 825.00 | 0.00      | 1,800.00   |
| 04/04/2022        | Fund Income Tax                   | 0.00     | 75.00  | 0.00      | 1,875.00   |
| 02/05/2022        | Fund Income Tax                   | 0.00     | 150.00 | 0.00      | 2,025.00   |
| 30/06/2022        | Fund Income Tax                   | 0.00     | 134.10 | 0.00      | 2,159.10   |
| 30/06/2022        | Closing Balance                   | 0.00     | 0.00   | 0.00      | 2,159.10   |
| Prior Years Over  | Provision for Income Tax          |          |        |           |            |
| 01/07/2021        | Opening Balance                   | 0.00     | 0.00   | 0.00      | 0.00       |
| 30/06/2022        | Fund Income Tax Payment           | 0.00     | 0.00   | 363.30    | 363.30     |
| 30/06/2022        | Closing Balance                   | 0.00     | 0.00   | 0.00      | 363.30     |
| Investments - 7/2 | Photinia Crescent, Mountain Creek |          |        |           |            |
| 01/07/2021        | Opening Balance                   | 1.00     | 0.00   | 0.00      | 535,000.00 |
| 30/06/2022        | Market Value Adjustment           | 0.00     | 0.00   | 20,000.00 | 515,000.00 |
| 30/06/2022        | Closing Balance                   | 1.00     | 0.00   | 0.00      | 515,000.00 |
| Investments - Fur | niture                            |          |        |           |            |
| 01/07/2021        | Opening Balance                   | 1.00     | 0.00   | 0.00      | 7,572.79   |
| 30/06/2022        | Depreciation Furniture            | 0.00     | 0.00   | 869.76    | 6,703.03   |
| 30/06/2022        | Closing Balance                   | 1.00     | 0.00   | 0.00      | 6,703.03   |
| L                 |                                   |          |        |           |            |

| Date              | Description                         | Quantity | Debits | Credits   | Balance    |
|-------------------|-------------------------------------|----------|--------|-----------|------------|
| 02/11/2021        | Fund Income Tax                     | 0.00     | 225.00 | 0.00      | 675.00     |
| 02/12/2021        | Fund Income Tax                     | 0.00     | 150.00 | 0.00      | 825.00     |
| 02/03/2022        | Fund Income Tax                     | 0.00     | 150.00 | 0.00      | 975.00     |
| 30/03/2022        | Fund Income Tax                     | 0.00     | 825.00 | 0.00      | 1,800.00   |
| 04/04/2022        | Fund Income Tax                     | 0.00     | 75.00  | 0.00      | 1,875.00   |
| 02/05/2022        | Fund Income Tax                     | 0.00     | 150.00 | 0.00      | 2,025.00   |
| 30/06/2022        | Fund Income Tax                     | 0.00     | 134.10 | 0.00      | 2,159.10   |
| 30/06/2022        | Closing Balance                     | 0.00     | 0.00   | 0.00      | 2,159.10   |
| Prior Years Over  | Provision for Income Tax            |          |        |           |            |
| 01/07/2021        | Opening Balance                     | 0.00     | 0.00   | 0.00      | 0.00       |
| 30/06/2022        | Fund Income Tax Payment             | 0.00     | 0.00   | 363.30    | 363.30     |
| 30/06/2022        | Closing Balance                     | 0.00     | 0.00   | 0.00      | 363.30     |
| Investments - 7/2 | 2 Photinia Crescent, Mountain Creek |          |        |           |            |
| 01/07/2021        | Opening Balance                     | 1.00     | 0.00   | 0.00      | 535,000.00 |
| 30/06/2022        | Market Value Adjustment             | 0.00     | 0.00   | 20,000.00 | 515,000.00 |
| 30/06/2022        | Closing Balance                     | 1.00     | 0.00   | 0.00      | 515,000.00 |
| Investments - Fu  | Irniture                            |          |        |           |            |
| 01/07/2021        | Opening Balance                     | 1.00     | 0.00   | 0.00      | 7,572.79   |
| 30/06/2022        | Depreciation Furniture              | 0.00     | 0.00   | 869.76    | 6,703.03   |
| 30/06/2022        | Closing Balance                     | 1.00     | 0.00   | 0.00      | 6,703.03   |
|                   |                                     |          |        |           |            |

| Date             | Description   | Quantity | Debits   | Credits  | Balance  |  |  |  |
|------------------|---|----------|----------|----------|----------|--|--|--|
| Cash At Bank - C | Cash At Bank - CBA Business Online Saver                    |          |          |          |          |  |  |  |
| 01/07/2021       | Opening Balance   | 0.00     | 0.00     | 0.00     | 921.28   |  |  |  |
| 01/07/2021       | Direct Credit 528554 Ocean Property G 07 2<br>Photinia Cres | 0.00     | 1,339.12 | 0.00     | 2,260.40 |  |  |  |
| 01/07/2021       | Transfer to xx7856 CommBank app Mt creek installment        | 0.00     | 0.00     | 2,039.07 | 221.33   |  |  |  |
| 16/07/2021       | Direct Credit 528554 Ocean Property G 07 2<br>Photinia Cres | 0.00     | 913.37   | 0.00     | 1,134.70 |  |  |  |
| 27/07/2021       | Transfer - Strata Levy Fee                                  | 0.00     | 0.00     | 692.24   | 442.46   |  |  |  |
| 27/07/2021       | Transfer - Water Rates                                      | 0.00     | 0.00     | 259.18   | 183.28   |  |  |  |
| 02/08/2021       | Direct Credit 528554 Ocean Property G 07 2<br>Photinia Cres | 0.00     | 956.96   | 0.00     | 1,140.24 |  |  |  |
| 02/08/2021       | Transfer From HARRY VOSNAKIS CREDIT<br>TO ACCOUNT           | 0.00     | 1,000.00 | 0.00     | 2,140.24 |  |  |  |
| 02/08/2021       | Transfer to xx7856 CommBank app Mt creek installment        | 0.00     | 0.00     | 2,039.07 | 101.17   |  |  |  |
| 16/08/2021       | Direct Credit 528554 Ocean Property G 07 2<br>Photinia Cres | 0.00     | 913.37   | 0.00     | 1,014.54 |  |  |  |
| 01/09/2021       | Direct Credit 528554 Ocean Property G 07 2<br>Photinia Cres | 0.00     | 576.37   | 0.00     | 1,590.91 |  |  |  |
| 01/09/2021       | Transfer From HARRY VOSNAKIS My Creek                       | 0.00     | 1,000.00 | 0.00     | 2,590.91 |  |  |  |
| 01/09/2021       | Transfer to xx7856 CommBank app Mt Creek<br>Installment     | 0.00     | 0.00     | 2,039.07 | 551.84   |  |  |  |
| 15/09/2021       | Direct Credit 528554 Ocean Property G 07 2<br>Photinia Cres | 0.00     | 913.37   | 0.00     | 1,465.21 |  |  |  |
| 01/10/2021       | Direct Credit 528554 Ocean Property G 07 2<br>Photinia Cres | 0.00     | 1,339.12 | 0.00     | 2,804.33 |  |  |  |



| Date       | Description   | Quantity | Debits   | Credits  | Balance  |
|------------|---|----------|----------|----------|----------|
| 04/10/2021 | Transfer to xx7856 CommBank app Mt Creek                    | 0.00     | 0.00     | 2,039.07 | 765.26   |
| 13/10/2021 | Transfer - Council Rates                                    | 0.00     | 0.00     | 1,171.30 | 406.04   |
| 13/10/2021 | Transfer from HARRY VOSNAKIS CREDIT<br>TO ACCOUNT           | 0.00     | 1,000.00 | 0.00     | 593.96   |
| 15/10/2021 | Direct Credit 528554 Ocean Property G 07 2<br>Photinia Cres | 0.00     | 913.37   | 0.00     | 1,507.33 |
| 19/10/2021 | Transfer - Strata Levy Fee                                  | 0.00     | 0.00     | 1,403.94 | 103.39   |
| 01/11/2021 | Direct Credit 528554 Ocean Property G 07 2<br>Photinia Cres | 0.00     | 985.70   | 0.00     | 1,089.09 |
| 02/11/2021 | Transfer - Water Rates                                      | 0.00     | 0.00     | 252.70   | 836.39   |
| 02/11/2021 | Transfer From HARRY VOSNAKIS Mt Creek<br>Instalment         | 0.00     | 1,500.00 | 0.00     | 2,336.39 |
| 02/11/2021 | Transfer to xx7856 CommBank app Mt Creek                    | 0.00     | 0.00     | 2,039.07 | 297.32   |
| 15/11/2021 | Direct Credit 528554 Ocean Property G 07 2<br>Photinia Cres | 0.00     | 913.37   | 0.00     | 1,210.69 |
| 01/12/2021 | Direct Credit 528554 Ocean Property G 07 2<br>Photinia Cres | 0.00     | 93.37    | 0.00     | 1,304.06 |
| 02/12/2021 | Transfer from HARRY VOSNAKIS CREDIT<br>TO ACCOUNT           | 0.00     | 1,000.00 | 0.00     | 2,304.06 |
| 02/12/2021 | Transfer to xx7856 CommBank app Mt Creek                    | 0.00     | 0.00     | 2,039.07 | 264.99   |
| 16/12/2021 | Direct Credit 528554 Ocean Property G 07 2<br>Photinia Cres | 0.00     | 913.37   | 0.00     | 1,178.36 |
| 04/01/2022 | Direct Credit 528554 Ocean Property G 07 2<br>Photinia Cres | 0.00     | 1,372.12 | 0.00     | 2,550.48 |
| 04/01/2022 | Transfer to xx7856 CommBank app Mt Creek                    | 0.00     | 0.00     | 2,039.07 | 511.41   |



| Date       | Description   | Quantity | Debits   | Credits  | Balance  |
|------------|---|----------|----------|----------|----------|
| 17/01/2022 | Direct Credit 528554 Ocean Property G 07 2<br>Photinia Cres | 0.00     | 454.62   | 0.00     | 966.03   |
| 18/01/2022 | Transfer - Water Rates                                      | 0.00     | 0.00     | 300.00   | 666.03   |
| 01/02/2022 | Direct Credit 528554 Ocean Property G 07 2<br>Photinia Cres | 0.00     | 1,512.73 | 0.00     | 2,178.76 |
| 02/02/2022 | Transfer to xx7856 CommBank app Mt Creek                    | 0.00     | 0.00     | 2,039.07 | 139.69   |
| 15/02/2022 | Direct Credit 528554 Ocean Property G 07 2<br>Photinia Cres | 0.00     | 400.07   | 0.00     | 539.76   |
| 01/03/2022 | Direct Credit 528554 Ocean Property G 07 2<br>Photinia Cres | 0.00     | 950.07   | 0.00     | 1,489.83 |
| 02/03/2022 | Transfer from HARRY VOSNAKIS CREDIT<br>TO ACCOUNT           | 0.00     | 1,000.00 | 0.00     | 2,489.83 |
| 02/03/2022 | Transfer to xx7856 CommBank app Mt Creek                    | 0.00     | 0.00     | 2,039.07 | 450.76   |
| 15/03/2022 | Direct Credit 528554 Ocean Property G 07 2<br>Photinia Cres | 0.00     | 950.07   | 0.00     | 1,400.83 |
| 30/03/2022 | Transfer - Council Rates                                    | 0.00     | 0.00     | 1,190.00 | 210.83   |
| 30/03/2022 | Transfer - Strata Levy Fee                                  | 0.00     | 0.00     | 4,362.64 | 4,151.81 |
| 30/03/2022 | Transfer - Water Rates                                      | 0.00     | 0.00     | 323.05   | 4,474.86 |
| 30/03/2022 | Transfer From HARRY VOSNAKIS My Creek                       | 0.00     | 5,500.00 | 0.00     | 1,025.14 |
| 01/04/2022 | Direct Credit 528554 Ocean Property G 07 2<br>Photinia Cres | 0.00     | 950.07   | 0.00     | 1,975.21 |
| 04/04/2022 | Transfer from HARRY VOSNAKIS CREDIT<br>TO ACCOUNT           | 0.00     | 500.00   | 0.00     | 2,475.21 |
| 04/04/2022 | Transfer to xx7856 CommBank app Mt Creek                    | 0.00     | 0.00     | 2,039.07 | 436.14   |



| Date             | Description   | Quantity | Debits   | Credits  | Balance  |
|------------------|---|----------|----------|----------|----------|
| 19/04/2022       | Direct Credit 528554 Ocean Property G 07 2<br>Photinia Cres | 0.00     | 950.07   | 0.00     | 1,386.21 |
| 02/05/2022       | Direct Credit 528554 Ocean Property G 07 2<br>Photinia Cres | 0.00     | 950.07   | 0.00     | 2,336.28 |
| 02/05/2022       | Transfer from HARRY VOSNAKIS CREDIT<br>TO ACCOUNT           | 0.00     | 1,000.00 | 0.00     | 3,336.28 |
| 02/05/2022       | Transfer to xx7856 CommBank app                             | 0.00     | 0.00     | 1,000.00 | 2,336.28 |
| 02/05/2022       | Transfer to xx7856 CommBank app                             | 0.00     | 0.00     | 1,100.00 | 1,236.28 |
| 16/05/2022       | Direct Credit 528554 Ocean Property G 07 2<br>Photinia Cres | 0.00     | 1,063.30 | 0.00     | 2,299.58 |
| 01/06/2022       | Direct Credit 528554 Ocean Property G 07 2<br>Photinia Cres | 0.00     | 1,427.17 | 0.00     | 3,726.75 |
| 01/06/2022       | Transfer to xx7856 CommBank app Mt Creek                    | 0.00     | 0.00     | 2,039.07 | 1,687.68 |
| 15/06/2022       | Direct Credit 528554 Ocean Property G 07 2<br>Photinia Cres | 0.00     | 472.97   | 0.00     | 2,160.65 |
| 30/06/2022       | Closing Balance   | 0.00     | 0.00     | 0.00     | 2,160.65 |
| Cash At Bank - C | CBA Business Transaction Account                            |          |          |          |          |
| 01/07/2021       | Opening Balance   | 0.00     | 0.00     | 0.00     | 93.79    |
| 01/07/2021       | Account Fee   | 0.00     | 0.00     | 10.00    | 83.79    |
| 01/07/2021       | Transfer from xx7864 CommBank app Mt creek inst             | 0.00     | 2,039.07 | 0.00     | 2,122.86 |
| 02/07/2021       | Transfer to other Bank NetBank Mt Creek<br>Instalmen        | 0.00     | 0.00     | 2,039.07 | 83.79    |
| 27/07/2021       | DEFT PAYMENTS Strata Payment                                | 0.00     | 0.00     | 692.24   | 608.45   |

| 01/07/2021 | Transfer from xx7864 CommBank app Mt creek inst      | 0.00 |  |
|------------|--|------|--|
| 02/07/2021 | Transfer to other Bank NetBank Mt Creek<br>Instalmen | 0.00 |  |
| 27/07/2021 | DEFT PAYMENTS Strata Payment                         | 0.00 |  |
| 27/07/2021 | Transfer - Water Rater                               | 0.00 |  |

349.27

0.00

259.18

| Date       | Description  | Quantity | Debits   | Credits  | Balance  |
|------------|--|----------|----------|----------|----------|
| 27/07/2021 | Transfer from xx7864 CommBank app Strata<br>Payment  | 0.00     | 692.24   | 0.00     | 342.97   |
| 27/07/2021 | Water Rates  | 0.00     | 0.00     | 259.18   | 83.79    |
| 01/08/2021 | Account Fee  | 0.00     | 0.00     | 10.00    | 73.79    |
| 02/08/2021 | Transfer from xx7864 CommBank app Mt creek inst      | 0.00     | 2,039.07 | 0.00     | 2,112.86 |
| 03/08/2021 | Transfer to other Bank NetBank Mt Creek<br>Instalmen | 0.00     | 0.00     | 2,039.07 | 73.79    |
| 01/09/2021 | Account Fee  | 0.00     | 0.00     | 10.00    | 63.79    |
| 01/09/2021 | Transfer from xx7864 CommBank app Mt creek inst      | 0.00     | 2,039.07 | 0.00     | 2,102.86 |
| 02/09/2021 | Transfer to other Bank NetBank Mt Creek<br>Instalmen | 0.00     | 0.00     | 2,039.07 | 63.79    |
| 01/10/2021 | Account Fee  | 0.00     | 0.00     | 10.00    | 53.79    |
| 04/10/2021 | Transfer from xx7864 CommBank app Mt creek inst      | 0.00     | 2,039.07 | 0.00     | 2,092.86 |
| 05/10/2021 | Transfer to other Bank NetBank Mt Creek<br>Instalmen | 0.00     | 0.00     | 2,039.07 | 53.79    |
| 13/10/2021 | Council Rates  | 0.00     | 0.00     | 1,171.30 | 1,117.51 |
| 13/10/2021 | Transfer - council rates                             | 0.00     | 1,171.30 | 0.00     | 53.79    |
| 19/10/2021 | Strata Levy Fee                                      | 0.00     | 0.00     | 1,403.94 | 1,350.15 |
| 19/10/2021 | Transfer - Strata Levy Fee                           | 0.00     | 1,403.94 | 0.00     | 53.79    |
| 01/11/2021 | Account Fee  | 0.00     | 0.00     | 10.00    | 43.79    |
| 02/11/2021 | Transfer - Water Rates                               | 0.00     | 252.70   | 0.00     | 296.49   |



| Date       | Description  | Quantity | Debits   | Credits  | Balance  |
|------------|--|----------|----------|----------|----------|
| 02/11/2021 | Transfer from xx7864 CommBank app Mt creek inst      | 0.00     | 2,039.07 | 0.00     | 2,335.56 |
| 02/11/2021 | Water Rates  | 0.00     | 0.00     | 252.70   | 2,082.86 |
| 03/11/2021 | Transfer to other Bank NetBank Mt Creek<br>Instalmen | 0.00     | 0.00     | 2,039.07 | 43.79    |
| 01/12/2021 | Account Fee  | 0.00     | 0.00     | 10.00    | 33.79    |
| 02/12/2021 | Transfer from xx7864 CommBank app Mt creek inst      | 0.00     | 2,039.07 | 0.00     | 2,072.86 |
| 03/12/2021 | Transfer to other Bank NetBank Mt Creek<br>Instalmen | 0.00     | 0.00     | 2,039.07 | 33.79    |
| 01/01/2022 | Account Fee  | 0.00     | 0.00     | 10.00    | 23.79    |
| 04/01/2022 | Transfer from xx7864 CommBank app Mt creek inst      | 0.00     | 2,039.07 | 0.00     | 2,062.86 |
| 05/01/2022 | Transfer to other Bank NetBank Mt Creek<br>Instalmen | 0.00     | 0.00     | 2,039.07 | 23.79    |
| 18/01/2022 | Transfer - Water Rates                               | 0.00     | 300.00   | 0.00     | 323.79   |
| 18/01/2022 | Water Rates  | 0.00     | 0.00     | 300.86   | 22.93    |
| 01/02/2022 | Account Fee  | 0.00     | 0.00     | 10.00    | 12.93    |
| 02/02/2022 | Transfer from xx7864 CommBank app Mt creek inst      | 0.00     | 2,039.07 | 0.00     | 2,052.00 |
| 03/02/2022 | Transfer to other Bank NetBank Mt Creek<br>Instalmen | 0.00     | 0.00     | 2,039.07 | 12.93    |
| 01/03/2022 | Account Fee  | 0.00     | 0.00     | 10.00    | 2.93     |
| 02/03/2022 | Transfer from xx7864 CommBank app Mt creek inst      | 0.00     | 2,039.07 | 0.00     | 2,042.00 |



| Date       | Description  | Quantity | Debits   | Credits  | Balance  |
|------------|--|----------|----------|----------|----------|
| 03/03/2022 | Transfer to other Bank NetBank Mt Creek<br>Instalmen | 0.00     | 0.00     | 2,039.07 | 2.93     |
| 30/03/2022 | Council Rates  | 0.00     | 0.00     | 1,190.60 | 1,187.67 |
| 30/03/2022 | Strata Levy Fee                                      | 0.00     | 0.00     | 4,362.64 | 5,550.31 |
| 30/03/2022 | Transfer - Council Rates                             | 0.00     | 1,190.00 | 0.00     | 4,360.31 |
| 30/03/2022 | Transfer - Strata Levy Fee                           | 0.00     | 4,362.64 | 0.00     | 2.33     |
| 30/03/2022 | Transfer - Water Rates                               | 0.00     | 323.05   | 0.00     | 325.38   |
| 30/03/2022 | Water Rates  | 0.00     | 0.00     | 323.05   | 2.33     |
| 01/04/2022 | Account Fee  | 0.00     | 0.00     | 10.00    | 7.67     |
| 04/04/2022 | Transfer from xx7864 CommBank app Mt creek inst      | 0.00     | 2,039.07 | 0.00     | 2,031.40 |
| 07/04/2022 | Unpaid NetBank Payment Fee                           | 0.00     | 0.00     | 5.00     | 2,026.40 |
| 01/05/2022 | Account Fee  | 0.00     | 0.00     | 10.00    | 2,016.40 |
| 01/05/2022 | Debit Excess Interest                                | 0.00     | 0.00     | 0.01     | 2,016.39 |
| 02/05/2022 | Transfer from xx7864 CommBank app                    | 0.00     | 1,000.00 | 0.00     | 3,016.39 |
| 02/05/2022 | Transfer from xx7864 CommBank app                    | 0.00     | 1,100.00 | 0.00     | 4,116.39 |
| 02/05/2022 | Transfer to other Bank NetBank Mt Creek<br>Instalmen | 0.00     | 0.00     | 2,039.07 | 2,077.32 |
| 03/05/2022 | Transfer to other Bank NetBank Mt Creek<br>Instalmen | 0.00     | 0.00     | 2,039.07 | 38.25    |
| 01/06/2022 | Account Fee  | 0.00     | 0.00     | 10.00    | 28.25    |
| 01/06/2022 | Transfer from xx7864 CommBank app<br>Installment     | 0.00     | 2,039.07 | 0.00     | 2,067.32 |



| Date                 | Description  | Quantity               | Debits         | Credits  | Balance  |
|----------------------|--|------------------------|----------------|----------|----------|
| 02/06/2022           | Transfer to other Bank NetBank Mt Creek<br>Instalmen | 0.00                   | 0.00           | 2,039.07 | 28.25    |
| 30/06/2022           | Closing Balance                                      | 0.00                   | 0.00           | 0.00     | 28.25    |
| Other Assets - Unset | tled Trades / Acquisitions / Limited Recour          | se Borrowing Arrangeme | ent / NAB Loan |          |          |
| 01/07/2021           | Opening Balance                                      | 0.00                   | 0.00           | 0.00     | 0.00     |
| 02/07/2021           | Repayment  | 0.00                   | 0.00           | 2,039.07 | 2,039.07 |
| 02/07/2021           | Repayment  | 0.00                   | 2,039.07       | 0.00     | 0.00     |
| 30/07/2021           | Interest   | 0.00                   | 0.00           | 832.10   | 832.10   |
| 30/07/2021           | Interest   | 0.00                   | 832.10         | 0.00     | 0.00     |
| 30/07/2021           | Loan Service Fee                                     | 0.00                   | 0.00           | 8.00     | 8.00     |
| 30/07/2021           | Loan Service Fee                                     | 0.00                   | 8.00           | 0.00     | 0.00     |
| 03/08/2021           | Repayment  | 0.00                   | 0.00           | 2,039.07 | 2,039.07 |
| 03/08/2021           | Repayment  | 0.00                   | 2,039.07       | 0.00     | 0.00     |
| 31/08/2021           | Interest   | 0.00                   | 0.00           | 881.92   | 881.92   |
| 31/08/2021           | Interest   | 0.00                   | 881.92         | 0.00     | 0.00     |
| 31/08/2021           | Loan Service Fee                                     | 0.00                   | 0.00           | 8.00     | 8.00     |
| 31/08/2021           | Loan Service Fee                                     | 0.00                   | 8.00           | 0.00     | 0.00     |
| 02/09/2021           | Repayment  | 0.00                   | 0.00           | 2,039.07 | 2,039.07 |
| 02/09/2021           | Repayment  | 0.00                   | 2,039.07       | 0.00     | 0.00     |
| 30/09/2021           | Interest   | 0.00                   | 0.00           | 820.57   | 820.57   |



| Date       | Description      | Quantity | Debits   | Credits  | Balance  |
|------------|------------------|----------|----------|----------|----------|
| 30/09/2021 | Interest         | 0.00     | 820.57   | 0.00     | 0.00     |
| 30/09/2021 | Loan Service Fee | 0.00     | 0.00     | 8.00     | 8.00     |
| 30/09/2021 | Loan Service Fee | 0.00     | 8.00     | 0.00     | 0.00     |
| 05/10/2021 | Repayment        | 0.00     | 0.00     | 2,039.07 | 2,039.07 |
| 05/10/2021 | Repayment        | 0.00     | 2,039.07 | 0.00     | 0.00     |
| 29/10/2021 | Interest         | 0.00     | 0.00     | 788.50   | 788.50   |
| 29/10/2021 | Interest         | 0.00     | 788.50   | 0.00     | 0.00     |
| 29/10/2021 | Loan Service Fee | 0.00     | 0.00     | 8.00     | 8.00     |
| 29/10/2021 | Loan Service Fee | 0.00     | 8.00     | 0.00     | 0.00     |
| 03/11/2021 | Repayment        | 0.00     | 0.00     | 2,039.07 | 2,039.07 |
| 03/11/2021 | Repayment        | 0.00     | 2,039.07 | 0.00     | 0.00     |
| 30/11/2021 | Interest         | 0.00     | 0.00     | 863.40   | 863.40   |
| 30/11/2021 | Interest         | 0.00     | 863.40   | 0.00     | 0.00     |
| 30/11/2021 | Loan Service Fee | 0.00     | 0.00     | 8.00     | 8.00     |
| 30/11/2021 | Loan Service Fee | 0.00     | 8.00     | 0.00     | 0.00     |
| 03/12/2021 | Repayment        | 0.00     | 0.00     | 2,039.07 | 2,039.07 |
| 03/12/2021 | Repayment        | 0.00     | 2,039.07 | 0.00     | 0.00     |
| 31/12/2021 | Interest         | 0.00     | 0.00     | 829.88   | 829.88   |
| 31/12/2021 | Interest         | 0.00     | 829.88   | 0.00     | 0.00     |
| 31/12/2021 | Loan Service Fee | 0.00     | 0.00     | 8.00     | 8.00     |



| Date       | Description      | Quantity | Debits   | Credits  | Balance  |
|------------|------------------|----------|----------|----------|----------|
| 31/12/2021 | Loan Service Fee | 0.00     | 8.00     | 0.00     | 0.00     |
| 05/01/2022 | Repayment        | 0.00     | 0.00     | 2,039.07 | 2,039.07 |
| 05/01/2022 | Repayment        | 0.00     | 2,039.07 | 0.00     | 0.00     |
| 31/01/2022 | Interest         | 0.00     | 0.00     | 824.45   | 824.45   |
| 31/01/2022 | Interest         | 0.00     | 824.45   | 0.00     | 0.00     |
| 31/01/2022 | Loan Service Fee | 0.00     | 0.00     | 8.00     | 8.00     |
| 31/01/2022 | Loan Service Fee | 0.00     | 8.00     | 0.00     | 0.00     |
| 03/02/2022 | Repayment        | 0.00     | 0.00     | 2,039.07 | 2,039.07 |
| 03/02/2022 | Repayment        | 0.00     | 2,039.07 | 0.00     | 0.00     |
| 28/02/2022 | Interest         | 0.00     | 0.00     | 738.64   | 738.64   |
| 28/02/2022 | Interest         | 0.00     | 738.64   | 0.00     | 0.00     |
| 28/02/2022 | Loan Service Fee | 0.00     | 0.00     | 8.00     | 8.00     |
| 28/02/2022 | Loan Service Fee | 0.00     | 8.00     | 0.00     | 0.00     |
| 03/03/2022 | Repayment        | 0.00     | 0.00     | 2,039.07 | 2,039.07 |
| 03/03/2022 | Repayment        | 0.00     | 2,039.07 | 0.00     | 0.00     |
| 31/03/2022 | Interest         | 0.00     | 0.00     | 811.12   | 811.12   |
| 31/03/2022 | Interest         | 0.00     | 811.12   | 0.00     | 0.00     |
| 31/03/2022 | Loan Service Fee | 0.00     | 0.00     | 8.00     | 8.00     |
| 31/03/2022 | Loan Service Fee | 0.00     | 8.00     | 0.00     | 0.00     |
| 29/04/2022 | Interest         | 0.00     | 0.00     | 761.73   | 761.73   |



| Date                   | Description                                | Quantity                 | Debits                           | Credits                      | Balance  |
|------------------------|--|--------------------------|----------------------------------|------------------------------|----------|
| 29/04/2022             | Interest                                   | 0.00                     | 761.73                           | 0.00                         | 0.00     |
| 29/04/2022             | Loan Service Fee                           | 0.00                     | 0.00                             | 8.00                         | 8.00     |
| 29/04/2022             | Loan Service Fee                           | 0.00                     | 8.00                             | 0.00                         | 0.00     |
| 02/05/2022             | Repayment                                  | 0.00                     | 0.00                             | 2,039.07                     | 2,039.07 |
| 02/05/2022             | Repayment                                  | 0.00                     | 2,039.07                         | 0.00                         | 0.00     |
| 03/05/2022             | Repayment                                  | 0.00                     | 0.00                             | 2,039.07                     | 2,039.07 |
| 03/05/2022             | Repayment                                  | 0.00                     | 2,039.07                         | 0.00                         | 0.00     |
| 31/05/2022             | Interest                                   | 0.00                     | 0.00                             | 844.95                       | 844.95   |
| 31/05/2022             | Interest                                   | 0.00                     | 844.95                           | 0.00                         | 0.00     |
| 31/05/2022             | Loan Service Fee                           | 0.00                     | 0.00                             | 8.00                         | 8.00     |
| 31/05/2022             | Loan Service Fee                           | 0.00                     | 8.00                             | 0.00                         | 0.00     |
| 02/06/2022             | Repayment                                  | 0.00                     | 0.00                             | 2,039.07                     | 2,039.07 |
| 02/06/2022             | Repayment                                  | 0.00                     | 2,039.07                         | 0.00                         | 0.00     |
| 30/06/2022             | Interest                                   | 0.00                     | 0.00                             | 826.52                       | 826.52   |
| 30/06/2022             | Interest                                   | 0.00                     | 826.52                           | 0.00                         | 0.00     |
| 30/06/2022             | Loan Service Fee                           | 0.00                     | 0.00                             | 8.00                         | 8.00     |
| 30/06/2022             | Loan Service Fee                           | 0.00                     | 8.00                             | 0.00                         | 0.00     |
| 30/06/2022             | Closing Balance                            | 0.00                     | 0.00                             | 0.00                         | 0.00     |
| Other Assets - Receiva | ables / Investment Income Receivable / Otl | her Rental Related Incon | ne / Direct Property / 7/2 Photi | nia Crescent, Mountain Creek |          |
| 01/07/2021             | Opening Balance                            | 0.00                     | 0.00                             | 0.00                         | 0.00     |

| Date                 | Description                                       | Quantity                   | Debits                        | Credits   | Balance   |
|----------------------|---|----------------------------|-------------------------------|-----------|-----------|
| 30/06/2022           | Excess Water - Reimbursement                      | 0.00                       | 0.00                          | 314.71    | 314.71    |
| 30/06/2022           | Excess Water - Reimbursement                      | 0.00                       | 314.71                        | 0.00      | 0.00      |
| 30/06/2022           | Closing Balance                                   | 0.00                       | 0.00                          | 0.00      | 0.00      |
| Other Assets - Recei | vables / Investment Income Receivable / Re        | nt / Direct Property / 7/2 | Photinia Crescent, Mountain C | Creek     |           |
| 01/07/2021           | Opening Balance                                   | 0.00                       | 0.00                          | 0.00      | 1,493.67  |
| 01/07/2021           | Rental Income/Disbursements Received              | 0.00                       | 0.00                          | 1,339.12  | 154.55    |
| 16/07/2021           | Rental Income/Disbursements Received              | 0.00                       | 0.00                          | 913.37    | 758.82    |
| 01/02/2022           | Rental Income/Disbursements Received              | 0.00                       | 0.00                          | 19,971.70 | 20,730.52 |
| 30/06/2022           | Rental Income/Disbursements Received              | 0.00                       | 0.00                          | 0.00      | 20,730.52 |
| 30/06/2022           | Rental Income/Disbursements Received              | 0.00                       | 314.71                        | 0.00      | 20,415.81 |
| 30/06/2022           | Rental Statement                                  | 0.00                       | 21,449.48                     | 0.00      | 1,033.67  |
| 30/06/2022           | Closing Balance                                   | 0.00                       | 0.00                          | 0.00      | 1,033.67  |
| Other Assets - Recei | vables / Member Income Receivable / Contr         | ibutions / Mr Harry Vosr   | akis                          |           |           |
| 01/07/2021           | Opening Balance                                   | 0.00                       | 0.00                          | 0.00      | 0.00      |
| 02/08/2021           | Contribution Received                             | 0.00                       | 0.00                          | 1,000.00  | 1,000.00  |
| 02/08/2021           | Transfer From HARRY VOSNAKIS CREDIT<br>TO ACCOUNT | 0.00                       | 1,000.00                      | 0.00      | 0.00      |
| 01/09/2021           | Contribution Received                             | 0.00                       | 0.00                          | 1,000.00  | 1,000.00  |
| 01/09/2021           | Transfer From HARRY VOSNAKIS My Creek             | 0.00                       | 1,000.00                      | 0.00      | 0.00      |
| 13/10/2021           | Contribution Received                             | 0.00                       | 0.00                          | 1,000.00  | 1,000.00  |



| Date                | Description   | Quantity               | Debits   | Credits  | Balance  |
|---------------------|---|------------------------|----------|----------|----------|
| 13/10/2021          | Transfer from HARRY VOSNAKIS CREDIT<br>TO ACCOUNT   | 0.00                   | 1,000.00 | 0.00     | 0.00     |
| 02/11/2021          | Contribution Received                               | 0.00                   | 0.00     | 1,500.00 | 1,500.00 |
| 02/11/2021          | Transfer From HARRY VOSNAKIS Mt Creek<br>Instalment | 0.00                   | 1,500.00 | 0.00     | 0.00     |
| 02/12/2021          | Contribution Received                               | 0.00                   | 0.00     | 1,000.00 | 1,000.00 |
| 02/12/2021          | Transfer from HARRY VOSNAKIS CREDIT<br>TO ACCOUNT   | 0.00                   | 1,000.00 | 0.00     | 0.00     |
| 02/03/2022          | Contribution Received                               | 0.00                   | 0.00     | 1,000.00 | 1,000.00 |
| 02/03/2022          | Transfer from HARRY VOSNAKIS CREDIT<br>TO ACCOUNT   | 0.00                   | 1,000.00 | 0.00     | 0.00     |
| 30/03/2022          | Contribution Received                               | 0.00                   | 0.00     | 5,500.00 | 5,500.00 |
| 30/03/2022          | Transfer From HARRY VOSNAKIS My Creek               | 0.00                   | 5,500.00 | 0.00     | 0.00     |
| 04/04/2022          | Contribution Received                               | 0.00                   | 0.00     | 500.00   | 500.00   |
| 04/04/2022          | Transfer from HARRY VOSNAKIS CREDIT<br>TO ACCOUNT   | 0.00                   | 500.00   | 0.00     | 0.00     |
| 02/05/2022          | Contribution Received                               | 0.00                   | 0.00     | 1,000.00 | 1,000.00 |
| 02/05/2022          | Transfer from HARRY VOSNAKIS CREDIT<br>TO ACCOUNT   | 0.00                   | 1,000.00 | 0.00     | 0.00     |
| 30/06/2022          | Closing Balance                                     | 0.00                   | 0.00     | 0.00     | 0.00     |
| Other Creditors and | Accruals / Bank Fees / Cash At Bank / CBA           | Business Transaction A | ccount   |          |          |
| 01/07/2021          | Opening Balance                                     | 0.00                   | 0.00     | 0.00     | 0.00     |
| 01/07/2021          | Account Fee   | 0.00                   | 0.00     | 10.00    | 10.00    |
|                     |   |                        |          |          |          |



| Date       | Description                | Quantity | Debits | Credits | Balance |
|------------|----------------------------|----------|--------|---------|---------|
| 01/07/2021 | Account Fee                | 0.00     | 10.00  | 0.00    | 0.00    |
| 01/08/2021 | Account Fee                | 0.00     | 0.00   | 10.00   | 10.00   |
| 01/08/2021 | Account Fee                | 0.00     | 10.00  | 0.00    | 0.00    |
| 01/09/2021 | Account Fee                | 0.00     | 0.00   | 10.00   | 10.00   |
| 01/09/2021 | Account Fee                | 0.00     | 10.00  | 0.00    | 0.00    |
| 01/10/2021 | Account Fee                | 0.00     | 0.00   | 10.00   | 10.00   |
| 01/10/2021 | Account Fee                | 0.00     | 10.00  | 0.00    | 0.00    |
| 01/11/2021 | Account Fee                | 0.00     | 0.00   | 10.00   | 10.00   |
| 01/11/2021 | Account Fee                | 0.00     | 10.00  | 0.00    | 0.00    |
| 01/12/2021 | Account Fee                | 0.00     | 0.00   | 10.00   | 10.00   |
| 01/12/2021 | Account Fee                | 0.00     | 10.00  | 0.00    | 0.00    |
| 01/01/2022 | Account Fee                | 0.00     | 0.00   | 10.00   | 10.00   |
| 01/01/2022 | Account Fee                | 0.00     | 10.00  | 0.00    | 0.00    |
| 01/02/2022 | Account Fee                | 0.00     | 0.00   | 10.00   | 10.00   |
| 01/02/2022 | Account Fee                | 0.00     | 10.00  | 0.00    | 0.00    |
| 01/03/2022 | Account Fee                | 0.00     | 0.00   | 10.00   | 10.00   |
| 01/03/2022 | Account Fee                | 0.00     | 10.00  | 0.00    | 0.00    |
| 01/04/2022 | Account Fee                | 0.00     | 0.00   | 10.00   | 10.00   |
| 01/04/2022 | Account Fee                | 0.00     | 10.00  | 0.00    | 0.00    |
| 07/04/2022 | Unpaid NetBank Payment Fee | 0.00     | 0.00   | 5.00    | 5.00    |



| Date                  | Description                               | Quantity               | Debits   | Credits | Balance |
|-----------------------|---|------------------------|----------|---------|---------|
| 07/04/2022            | Unpaid NetBank Payment Fee                | 0.00                   | 5.00     | 0.00    | 0.00    |
| 01/05/2022            | Account Fee                               | 0.00                   | 0.00     | 10.00   | 10.00   |
| 01/05/2022            | Account Fee                               | 0.00                   | 10.00    | 0.00    | 0.00    |
| 01/05/2022            | Debit Excess Interest                     | 0.00                   | 0.00     | 0.01    | 0.01    |
| 01/05/2022            | Debit Excess Interest                     | 0.00                   | 0.01     | 0.00    | 0.00    |
| 01/06/2022            | Account Fee                               | 0.00                   | 0.00     | 10.00   | 10.00   |
| 01/06/2022            | Account Fee                               | 0.00                   | 10.00    | 0.00    | 0.00    |
| 30/06/2022            | Closing Balance                           | 0.00                   | 0.00     | 0.00    | 0.00    |
| Other Creditors and A | ccruals / Bank Fees / Limited Recourse Bo | orrowing Arrangement / | NAB Loan |         |         |
| 01/07/2021            | Opening Balance                           | 0.00                   | 0.00     | 0.00    | 0.00    |
| 30/07/2021            | Loan Service Fee                          | 0.00                   | 0.00     | 8.00    | 8.00    |
| 30/07/2021            | Loan Service Fee                          | 0.00                   | 8.00     | 0.00    | 0.00    |
| 31/08/2021            | Loan Service Fee                          | 0.00                   | 0.00     | 8.00    | 8.00    |
| 31/08/2021            | Loan Service Fee                          | 0.00                   | 8.00     | 0.00    | 0.00    |
| 30/09/2021            | Loan Service Fee                          | 0.00                   | 0.00     | 8.00    | 8.00    |
| 30/09/2021            | Loan Service Fee                          | 0.00                   | 8.00     | 0.00    | 0.00    |
| 29/10/2021            | Loan Service Fee                          | 0.00                   | 0.00     | 8.00    | 8.00    |
| 29/10/2021            | Loan Service Fee                          | 0.00                   | 8.00     | 0.00    | 0.00    |
| 30/11/2021            | Loan Service Fee                          | 0.00                   | 0.00     | 8.00    | 8.00    |
| 30/11/2021            | Loan Service Fee                          | 0.00                   | 8.00     | 0.00    | 0.00    |

| Date                  | Description                                | Quantity               | Debits   | Credits | Balance |
|-----------------------|--|------------------------|----------|---------|---------|
| 07/04/2022            | Unpaid NetBank Payment Fee                 | 0.00                   | 5.00     | 0.00    | 0.00    |
| 01/05/2022            | Account Fee                                | 0.00                   | 0.00     | 10.00   | 10.00   |
| 01/05/2022            | Account Fee                                | 0.00                   | 10.00    | 0.00    | 0.00    |
| 01/05/2022            | Debit Excess Interest                      | 0.00                   | 0.00     | 0.01    | 0.01    |
| 01/05/2022            | Debit Excess Interest                      | 0.00                   | 0.01     | 0.00    | 0.00    |
| 01/06/2022            | Account Fee                                | 0.00                   | 0.00     | 10.00   | 10.00   |
| 01/06/2022            | Account Fee                                | 0.00                   | 10.00    | 0.00    | 0.00    |
| 30/06/2022            | Closing Balance                            | 0.00                   | 0.00     | 0.00    | 0.00    |
| Other Creditors and A | Accruals / Bank Fees / Limited Recourse Bo | orrowing Arrangement / | NAB Loan |         |         |
| 01/07/2021            | Opening Balance                            | 0.00                   | 0.00     | 0.00    | 0.00    |
| 30/07/2021            | Loan Service Fee                           | 0.00                   | 0.00     | 8.00    | 8.00    |
| 30/07/2021            | Loan Service Fee                           | 0.00                   | 8.00     | 0.00    | 0.00    |
| 31/08/2021            | Loan Service Fee                           | 0.00                   | 0.00     | 8.00    | 8.00    |
| 31/08/2021            | Loan Service Fee                           | 0.00                   | 8.00     | 0.00    | 0.00    |
| 30/09/2021            | Loan Service Fee                           | 0.00                   | 0.00     | 8.00    | 8.00    |
| 30/09/2021            | Loan Service Fee                           | 0.00                   | 8.00     | 0.00    | 0.00    |
| 29/10/2021            | Loan Service Fee                           | 0.00                   | 0.00     | 8.00    | 8.00    |
| 29/10/2021            | Loan Service Fee                           | 0.00                   | 8.00     | 0.00    | 0.00    |
| 30/11/2021            | Loan Service Fee                           | 0.00                   | 0.00     | 8.00    | 8.00    |
| 30/11/2021            | Loan Service Fee                           | 0.00                   | 8.00     | 0.00    | 0.00    |

| Date                  | Description                                | Quantity              | Debits     | Credits | Balance |
|-----------------------|--|-----------------------|------------|---------|---------|
| 31/12/2021            | Loan Service Fee                           | 0.00                  | 0.00       | 8.00    | 8.00    |
| 31/12/2021            | Loan Service Fee                           | 0.00                  | 8.00       | 0.00    | 0.00    |
| 31/01/2022            | Loan Service Fee                           | 0.00                  | 0.00       | 8.00    | 8.00    |
| 31/01/2022            | Loan Service Fee                           | 0.00                  | 8.00       | 0.00    | 0.00    |
| 28/02/2022            | Loan Service Fee                           | 0.00                  | 0.00       | 8.00    | 8.00    |
| 28/02/2022            | Loan Service Fee                           | 0.00                  | 8.00       | 0.00    | 0.00    |
| 31/03/2022            | Loan Service Fee                           | 0.00                  | 0.00       | 8.00    | 8.00    |
| 31/03/2022            | Loan Service Fee                           | 0.00                  | 8.00       | 0.00    | 0.00    |
| 29/04/2022            | Loan Service Fee                           | 0.00                  | 0.00       | 8.00    | 8.00    |
| 29/04/2022            | Loan Service Fee                           | 0.00                  | 8.00       | 0.00    | 0.00    |
| 31/05/2022            | Loan Service Fee                           | 0.00                  | 0.00       | 8.00    | 8.00    |
| 31/05/2022            | Loan Service Fee                           | 0.00                  | 8.00       | 0.00    | 0.00    |
| 30/06/2022            | Loan Service Fee                           | 0.00                  | 0.00       | 8.00    | 8.00    |
| 30/06/2022            | Loan Service Fee                           | 0.00                  | 8.00       | 0.00    | 0.00    |
| 30/06/2022            | Closing Balance                            | 0.00                  | 0.00       | 0.00    | 0.00    |
| Other Creditors and A | ccruals / Interest Paid / Limited Recourse | Borrowing Arrangement | / NAB Loan |         |         |
| 01/07/2021            | Opening Balance                            | 0.00                  | 0.00       | 0.00    | 0.00    |
| 30/07/2021            | Interest                                   | 0.00                  | 0.00       | 832.10  | 832.10  |
| 30/07/2021            | Interest                                   | 0.00                  | 832.10     | 0.00    | 0.00    |
| 31/08/2021            | Interest                                   | 0.00                  | 0.00       | 881.92  | 881.92  |
|                       |  |                       |            |         |         |

| Date                  | Description                                | Quantity              | Debits     | Credits | Balance |
|-----------------------|--|-----------------------|------------|---------|---------|
| 31/12/2021            | Loan Service Fee                           | 0.00                  | 0.00       | 8.00    | 8.00    |
| 31/12/2021            | Loan Service Fee                           | 0.00                  | 8.00       | 0.00    | 0.00    |
| 31/01/2022            | Loan Service Fee                           | 0.00                  | 0.00       | 8.00    | 8.00    |
| 31/01/2022            | Loan Service Fee                           | 0.00                  | 8.00       | 0.00    | 0.00    |
| 28/02/2022            | Loan Service Fee                           | 0.00                  | 0.00       | 8.00    | 8.00    |
| 28/02/2022            | Loan Service Fee                           | 0.00                  | 8.00       | 0.00    | 0.00    |
| 31/03/2022            | Loan Service Fee                           | 0.00                  | 0.00       | 8.00    | 8.00    |
| 31/03/2022            | Loan Service Fee                           | 0.00                  | 8.00       | 0.00    | 0.00    |
| 29/04/2022            | Loan Service Fee                           | 0.00                  | 0.00       | 8.00    | 8.00    |
| 29/04/2022            | Loan Service Fee                           | 0.00                  | 8.00       | 0.00    | 0.00    |
| 31/05/2022            | Loan Service Fee                           | 0.00                  | 0.00       | 8.00    | 8.00    |
| 31/05/2022            | Loan Service Fee                           | 0.00                  | 8.00       | 0.00    | 0.00    |
| 30/06/2022            | Loan Service Fee                           | 0.00                  | 0.00       | 8.00    | 8.00    |
| 30/06/2022            | Loan Service Fee                           | 0.00                  | 8.00       | 0.00    | 0.00    |
| 30/06/2022            | Closing Balance                            | 0.00                  | 0.00       | 0.00    | 0.00    |
| Other Creditors and A | ccruals / Interest Paid / Limited Recourse | Borrowing Arrangement | / NAB Loan |         |         |
| 01/07/2021            | Opening Balance                            | 0.00                  | 0.00       | 0.00    | 0.00    |
| 30/07/2021            | Interest                                   | 0.00                  | 0.00       | 832.10  | 832.10  |
| 30/07/2021            | Interest                                   | 0.00                  | 832.10     | 0.00    | 0.00    |
| 31/08/2021            | Interest                                   | 0.00                  | 0.00       | 881.92  | 881.92  |



| Date       | Description | Quantity | Debits | Credits | Balance |
|------------|-------------|----------|--------|---------|---------|
| 31/08/2021 | Interest    | 0.00     | 881.92 | 0.00    | 0.00    |
| 30/09/2021 | Interest    | 0.00     | 0.00   | 820.57  | 820.57  |
| 30/09/2021 | Interest    | 0.00     | 820.57 | 0.00    | 0.00    |
| 29/10/2021 | Interest    | 0.00     | 0.00   | 788.50  | 788.50  |
| 29/10/2021 | Interest    | 0.00     | 788.50 | 0.00    | 0.00    |
| 30/11/2021 | Interest    | 0.00     | 0.00   | 863.40  | 863.40  |
| 30/11/2021 | Interest    | 0.00     | 863.40 | 0.00    | 0.00    |
| 31/12/2021 | Interest    | 0.00     | 0.00   | 829.88  | 829.88  |
| 31/12/2021 | Interest    | 0.00     | 829.88 | 0.00    | 0.00    |
| 31/01/2022 | Interest    | 0.00     | 0.00   | 824.45  | 824.45  |
| 31/01/2022 | Interest    | 0.00     | 824.45 | 0.00    | 0.00    |
| 28/02/2022 | Interest    | 0.00     | 0.00   | 738.64  | 738.64  |
| 28/02/2022 | Interest    | 0.00     | 738.64 | 0.00    | 0.00    |
| 31/03/2022 | Interest    | 0.00     | 0.00   | 811.12  | 811.12  |
| 31/03/2022 | Interest    | 0.00     | 811.12 | 0.00    | 0.00    |
| 29/04/2022 | Interest    | 0.00     | 0.00   | 761.73  | 761.73  |
| 29/04/2022 | Interest    | 0.00     | 761.73 | 0.00    | 0.00    |
| 31/05/2022 | Interest    | 0.00     | 0.00   | 844.95  | 844.95  |
| 31/05/2022 | Interest    | 0.00     | 844.95 | 0.00    | 0.00    |
| 30/06/2022 | Interest    | 0.00     | 0.00   | 826.52  | 826.52  |



| Date                  | Description                                | Quantity                   | Debits                         | Credits  | Balance  |
|-----------------------|--|----------------------------|--------------------------------|----------|----------|
| 30/06/2022            | Interest                                   | 0.00                       | 826.52                         | 0.00     | 0.00     |
| 30/06/2022            | Closing Balance                            | 0.00                       | 0.00                           | 0.00     | 0.00     |
| Other Creditors and A | ccruals / Property Expenses / Council Rate | es / Direct Property / 7/2 | Photinia Crescent, Mountain C  | Creek    |          |
| 01/07/2021            | Opening Balance                            | 0.00                       | 0.00                           | 0.00     | 0.00     |
| 13/10/2021            | Council Rates                              | 0.00                       | 0.00                           | 1,171.30 | 1,171.30 |
| 13/10/2021            | Council Rates                              | 0.00                       | 1,171.30                       | 0.00     | 0.00     |
| 30/03/2022            | Council Rates                              | 0.00                       | 0.00                           | 1,190.60 | 1,190.60 |
| 30/03/2022            | Council Rates                              | 0.00                       | 1,190.60                       | 0.00     | 0.00     |
| 30/06/2022            | Closing Balance                            | 0.00                       | 0.00                           | 0.00     | 0.00     |
| Other Creditors and A | ccruals / Property Expenses / Strata Levy  | Fee / Direct Property / 7/ | 2 Photinia Crescent, Mountain  | Creek    |          |
| 01/07/2021            | Opening Balance                            | 0.00                       | 0.00                           | 0.00     | 0.00     |
| 27/07/2021            | DEFT PAYMENTS Strata Payment               | 0.00                       | 0.00                           | 692.24   | 692.24   |
| 27/07/2021            | DEFT PAYMENTS Strata Payment               | 0.00                       | 692.24                         | 0.00     | 0.00     |
| 19/10/2021            | Strata Levy Fee                            | 0.00                       | 0.00                           | 1,403.94 | 1,403.94 |
| 19/10/2021            | Strata Levy Fee                            | 0.00                       | 1,403.94                       | 0.00     | 0.00     |
| 30/03/2022            | Strata Levy Fee                            | 0.00                       | 0.00                           | 4,362.64 | 4,362.64 |
| 30/03/2022            | Strata Levy Fee                            | 0.00                       | 4,362.64                       | 0.00     | 0.00     |
| 30/06/2022            | Closing Balance                            | 0.00                       | 0.00                           | 0.00     | 0.00     |
| Other Creditors and A | ccruals / Property Expenses / Water Rates  | / Direct Property / 7/2 P  | hotinia Crescent, Mountain Cre | eek      |          |
| 01/07/2021            | Opening Balance                            | 0.00                       | 0.00                           | 0.00     | 0.00     |

| Date                  | Description                                | Quantity                   | Debits                         | Credits  | Balance  |
|-----------------------|--|----------------------------|--------------------------------|----------|----------|
| 30/06/2022            | Interest                                   | 0.00                       | 826.52                         | 0.00     | 0.00     |
| 30/06/2022            | Closing Balance                            | 0.00                       | 0.00                           | 0.00     | 0.00     |
| Other Creditors and A | ccruals / Property Expenses / Council Rate | es / Direct Property / 7/2 | Photinia Crescent, Mountain C  | Creek    |          |
| 01/07/2021            | Opening Balance                            | 0.00                       | 0.00                           | 0.00     | 0.00     |
| 13/10/2021            | Council Rates                              | 0.00                       | 0.00                           | 1,171.30 | 1,171.30 |
| 13/10/2021            | Council Rates                              | 0.00                       | 1,171.30                       | 0.00     | 0.00     |
| 30/03/2022            | Council Rates                              | 0.00                       | 0.00                           | 1,190.60 | 1,190.60 |
| 30/03/2022            | Council Rates                              | 0.00                       | 1,190.60                       | 0.00     | 0.00     |
| 30/06/2022            | Closing Balance                            | 0.00                       | 0.00                           | 0.00     | 0.00     |
| Other Creditors and A | ccruals / Property Expenses / Strata Levy  | Fee / Direct Property / 7/ | 2 Photinia Crescent, Mountain  | Creek    |          |
| 01/07/2021            | Opening Balance                            | 0.00                       | 0.00                           | 0.00     | 0.00     |
| 27/07/2021            | DEFT PAYMENTS Strata Payment               | 0.00                       | 0.00                           | 692.24   | 692.24   |
| 27/07/2021            | DEFT PAYMENTS Strata Payment               | 0.00                       | 692.24                         | 0.00     | 0.00     |
| 19/10/2021            | Strata Levy Fee                            | 0.00                       | 0.00                           | 1,403.94 | 1,403.94 |
| 19/10/2021            | Strata Levy Fee                            | 0.00                       | 1,403.94                       | 0.00     | 0.00     |
| 30/03/2022            | Strata Levy Fee                            | 0.00                       | 0.00                           | 4,362.64 | 4,362.64 |
| 30/03/2022            | Strata Levy Fee                            | 0.00                       | 4,362.64                       | 0.00     | 0.00     |
| 30/06/2022            | Closing Balance                            | 0.00                       | 0.00                           | 0.00     | 0.00     |
| Other Creditors and A | ccruals / Property Expenses / Water Rates  | / Direct Property / 7/2 P  | hotinia Crescent, Mountain Cre | eek      |          |
| 01/07/2021            | Opening Balance                            | 0.00                       | 0.00                           | 0.00     | 0.00     |

| Date              | Description                                | Quantity                        | Debits                              | Credits  | Balance  |
|-------------------|--|---------------------------------|-------------------------------------|----------|----------|
| 30/06/2022        | Interest                                   | 0.00                            | 826.52                              | 0.00     | 0.00     |
| 30/06/2022        | Closing Balance                            | 0.00                            | 0.00                                | 0.00     | 0.00     |
| Other Creditors a | nd Accruals / Property Expenses / Council  | Rates / Direct Property / 7/2   | Photinia Crescent, Mountain Creek   |          |          |
| 01/07/2021        | Opening Balance                            | 0.00                            | 0.00                                | 0.00     | 0.00     |
| 13/10/2021        | Council Rates                              | 0.00                            | 0.00                                | 1,171.30 | 1,171.30 |
| 13/10/2021        | Council Rates                              | 0.00                            | 1,171.30                            | 0.00     | 0.00     |
| 30/03/2022        | Council Rates                              | 0.00                            | 0.00                                | 1,190.60 | 1,190.60 |
| 30/03/2022        | Council Rates                              | 0.00                            | 1,190.60                            | 0.00     | 0.00     |
| 30/06/2022        | Closing Balance                            | 0.00                            | 0.00                                | 0.00     | 0.00     |
| Other Creditors a | nd Accruals / Property Expenses / Strata L | evy Fee / Direct Property / 7.  | 2 Photinia Crescent, Mountain Creek |          |          |
| 01/07/2021        | Opening Balance                            | 0.00                            | 0.00                                | 0.00     | 0.00     |
| 27/07/2021        | DEFT PAYMENTS Strata Payment               | 0.00                            | 0.00                                | 692.24   | 692.24   |
| 27/07/2021        | DEFT PAYMENTS Strata Payment               | 0.00                            | 692.24                              | 0.00     | 0.00     |
| 19/10/2021        | Strata Levy Fee                            | 0.00                            | 0.00                                | 1,403.94 | 1,403.94 |
| 19/10/2021        | Strata Levy Fee                            | 0.00                            | 1,403.94                            | 0.00     | 0.00     |
| 30/03/2022        | Strata Levy Fee                            | 0.00                            | 0.00                                | 4,362.64 | 4,362.64 |
| 30/03/2022        | Strata Levy Fee                            | 0.00                            | 4,362.64                            | 0.00     | 0.00     |
| 30/06/2022        | Closing Balance                            | 0.00                            | 0.00                                | 0.00     | 0.00     |
| Other Creditors a | nd Accruals / Property Expenses / Water R  | Rates / Direct Property / 7/2 P | hotinia Crescent, Mountain Creek    |          |          |
| 01/07/2021        | Opening Balance                            | 0.00                            | 0.00                                | 0.00     | 0.00     |
|                   |  |                                 |                                     |          |          |

| Date               | Description                                 | Quantity                       | Debits                         | Credits  | Balance  |
|--------------------|---|--------------------------------|--------------------------------|----------|----------|
| 30/06/2022         | Interest                                    | 0.00                           | 826.52                         | 0.00     | 0.00     |
| 30/06/2022         | Closing Balance                             | 0.00                           | 0.00                           | 0.00     | 0.00     |
| Other Creditors ar | nd Accruals / Property Expenses / Council   | Rates / Direct Property / 7/2  | Photinia Crescent, Mountain C  | Creek    |          |
| 01/07/2021         | Opening Balance                             | 0.00                           | 0.00                           | 0.00     | 0.00     |
| 13/10/2021         | Council Rates                               | 0.00                           | 0.00                           | 1,171.30 | 1,171.30 |
| 13/10/2021         | Council Rates                               | 0.00                           | 1,171.30                       | 0.00     | 0.00     |
| 30/03/2022         | Council Rates                               | 0.00                           | 0.00                           | 1,190.60 | 1,190.60 |
| 30/03/2022         | Council Rates                               | 0.00                           | 1,190.60                       | 0.00     | 0.00     |
| 30/06/2022         | Closing Balance                             | 0.00                           | 0.00                           | 0.00     | 0.00     |
| Other Creditors ar | nd Accruals / Property Expenses / Strata Lo | evy Fee / Direct Property / 7  | /2 Photinia Crescent, Mountain | Creek    |          |
| 01/07/2021         | Opening Balance                             | 0.00                           | 0.00                           | 0.00     | 0.00     |
| 27/07/2021         | DEFT PAYMENTS Strata Payment                | 0.00                           | 0.00                           | 692.24   | 692.24   |
| 27/07/2021         | DEFT PAYMENTS Strata Payment                | 0.00                           | 692.24                         | 0.00     | 0.00     |
| 19/10/2021         | Strata Levy Fee                             | 0.00                           | 0.00                           | 1,403.94 | 1,403.94 |
| 19/10/2021         | Strata Levy Fee                             | 0.00                           | 1,403.94                       | 0.00     | 0.00     |
| 30/03/2022         | Strata Levy Fee                             | 0.00                           | 0.00                           | 4,362.64 | 4,362.64 |
| 30/03/2022         | Strata Levy Fee                             | 0.00                           | 4,362.64                       | 0.00     | 0.00     |
| 30/06/2022         | Closing Balance                             | 0.00                           | 0.00                           | 0.00     | 0.00     |
| Other Creditors ar | nd Accruals / Property Expenses / Water Ra  | ates / Direct Property / 7/2 P | hotinia Crescent, Mountain Cre | eek      |          |
| 01/07/2021         | Opening Balance                             | 0.00                           | 0.00                           | 0.00     | 0.00     |
|                    |   |                                |                                |          |          |



| Date                | Description                              | Quantity | Debits     | Credits | Balance    |
|---------------------|--|----------|------------|---------|------------|
| 27/07/2021          | Water Rates                              | 0.00     | 0.00       | 259.18  | 259.18     |
| 27/07/2021          | Water Rates                              | 0.00     | 259.18     | 0.00    | 0.00       |
| 02/11/2021          | Water Rates                              | 0.00     | 0.00       | 252.70  | 252.70     |
| 02/11/2021          | Water Rates                              | 0.00     | 252.70     | 0.00    | 0.00       |
| 18/01/2022          | Water Rates                              | 0.00     | 0.00       | 300.86  | 300.86     |
| 18/01/2022          | Water Rates                              | 0.00     | 300.86     | 0.00    | 0.00       |
| 30/03/2022          | Water Rates                              | 0.00     | 0.00       | 323.05  | 323.05     |
| 30/03/2022          | Water Rates                              | 0.00     | 323.05     | 0.00    | 0.00       |
| 30/06/2022          | Closing Balance                          | 0.00     | 0.00       | 0.00    | 0.00       |
| Borrowings / Limite | d Recourse Borrowing Arrangement / NAB I | _oan     |            |         |            |
| 01/07/2021          | Opening Balance                          | 0.00     | 0.00       | 0.00    | 171,481.65 |
| 02/07/2021          | Repayment                                | 0.00     | 2,039.07   | 0.00    | 169,442.58 |
| 30/07/2021          | Interest                                 | 0.00     | 0.00       | 832.10  | 170,274.68 |
| 30/07/2021          | Loan Service Fee                         | 0.00     | 0.00       | 8.00    | 170,282.68 |
| 02/00/2021          | Denovment                                | 0.00     | 2 0 20 0 7 | 0.00    | 160 040 61 |

| 01/07/2021 | Opening Balance  | 0.00 | 0.00     | 0.00   | 171,481.65 |
|------------|------------------|------|----------|--------|------------|
| 02/07/2021 | Repayment        | 0.00 | 2,039.07 | 0.00   | 169,442.58 |
| 30/07/2021 | Interest         | 0.00 | 0.00     | 832.10 | 170,274.68 |
| 30/07/2021 | Loan Service Fee | 0.00 | 0.00     | 8.00   | 170,282.68 |
| 03/08/2021 | Repayment        | 0.00 | 2,039.07 | 0.00   | 168,243.61 |
| 31/08/2021 | Interest         | 0.00 | 0.00     | 881.92 | 169,125.53 |
| 31/08/2021 | Loan Service Fee | 0.00 | 0.00     | 8.00   | 169,133.53 |
| 02/09/2021 | Repayment        | 0.00 | 2,039.07 | 0.00   | 167,094.46 |
| 30/09/2021 | Interest         | 0.00 | 0.00     | 820.57 | 167,915.03 |
| 30/09/2021 | Loan Service Fee | 0.00 | 0.00     | 8.00   | 167,923.03 |
| 1          |                  |      | 1        |        |            |

| DateDescriptionQuantityDebitsCreditsCreditsBalance05/10/2021Repayment0.002.03.03.070.00.001.05.88.37.6526/10/2021Lan Service Fee0.000.00.000.08.000.06.68.07.6505/11/2021Repayment0.000.01.0000.06.0000.06.00.0105/11/2021Interest0.000.00.0000.06.0000.06.00.0105/11/2021Interest0.000.00.0000.00.0000.01.00.0105/12021Repayment0.000.00.0000.00.0000.01.00.0105/12021Repayment0.000.00.0000.00.0000.01.00.0105/12021Interest0.000.00.0000.00.0000.01.00.0105/12021Interest0.000.00.0000.00.0000.01.00.0105/12021Interest0.000.00.0000.00.0000.01.00.0105/12021Interest0.000.00.0000.00.0000.01.00.0105/12021Interest0.000.00.0000.00.0000.01.00.0105/12021Interest0.000.00.0000.00.0000.01.00.0105/12021Interest0.000.00.0000.00.000.01.00.0105/12021Interest0.000.00.0000.00.000.01.00.0105/12021Interest0.000.00.0000.00.000.01.00.0105/12021Interest0.000.00.0000.00.000.01.00.0105/12021Interest <td< th=""><th></th><th></th><th></th><th></th><th></th><th></th></td<>   |            |                  |          |          |         |            |
|--|------------|------------------|----------|----------|---------|------------|
| 29/10/2021Interest0.000.00788.60166,672.4629/10/2021Loan Service Fee0.000.01   | Date       | Description      | Quantity | Debits   | Credits | Balance    |
| 29/10/2021Lon Service Fee0.00 <t< td=""><td>05/10/2021</td><td>Repayment</td><td>0.00</td><td>2,039.07</td><td>0.00</td><td>165,883.96</td></t<>   | 05/10/2021 | Repayment        | 0.00     | 2,039.07 | 0.00    | 165,883.96 |
| Name         Name         Name         Name         Name           03/11/2021         Interest         0.00   | 29/10/2021 | Interest         | 0.00     | 0.00     | 788.50  | 166,672.46 |
| 30/11/2021Interest0.00<  | 29/10/2021 | Loan Service Fee | 0.00     | 0.00     | 8.00    | 166,680.46 |
| 30/11/2021Loan Service Fee0.00<  | 03/11/2021 | Repayment        | 0.00     | 2,039.07 | 0.00    | 164,641.39 |
| O3/122021Repayment0.000.000.000.0  | 30/11/2021 | Interest         | 0.00     | 0.00     | 863.40  | 165,504.79 |
| 31/12/2021Interest0.00<  | 30/11/2021 | Loan Service Fee | 0.00     | 0.00     | 8.00    | 165,512.79 |
| 31/12/2021         Loan Service Fee         0.00         0.0   | 03/12/2021 | Repayment        | 0.00     | 2,039.07 | 0.00    | 163,473.72 |
| OS/01/2022Repayment0.000.002.03.03070.000.0031/01/2022Interest0.000.000.000.824.45163.096.9831/01/2022Loan Service Fee0.000.000.000.000.0030/02/2022Repayment0.000.000.000.000.0028/02/2022Interest0.000.000.000.000.0028/02/2022Interest0.000.000.000.000.0030/03/2022Repayment0.000.000.000.000.0031/03/2022Interest0.000.000.000.000.0031/03/2022Interest0.000.000.000.010.0131/03/2022Interest0.000.000.000.010.0131/03/2022Interest0.000.000.000.010.0131/03/2022Interest0.000.000.000.010.0131/03/2022Interest0.000.000.000.010.0131/03/2022Interest0.000.000.000.000.0131/03/2022Interest0.000.000.000.000.0131/03/2024Interest0.000.000.000.000.0131/03/2024Interest0.000.000.000.000.0131/03/2024Interest0.000.000.000.000.0131/03/2025Inter  | 31/12/2021 | Interest         | 0.00     | 0.00     | 829.88  | 164,303.60 |
| 31/01/2022Interest0.000.000.00824.45163.096.9831/01/2022Loan Service Fee0.000.000.0082.00163.104.9803/02/2022Repayment0.000.000.000.00161.605.9128/02/2022Interest0.000.000.00738.64161.804.5528/02/2022Loan Service Fee0.000.000.0038.00161.812.5503/03/2022Repayment0.000.000.000.00159.773.481/03/2022Interest0.000.000.00159.773.4831/03/2022Interest0.000.000.000.01160.592.6031/03/2022Interest0.000.000.000.01160.592.6031/03/2022Interest0.000.000.000.01160.592.6031/03/2022Interest0.000.000.000.010.0131/03/2022Interest0.000.000.000.010.0131/03/2022Interest0.000.000.000.010.0131/03/2022Interest0.000.000.000.010.010.0131/03/2022Interest0.000.000.000.010.010.0131/03/2022Interest0.000.000.000.010.010.0131/03/2022Interest0.000.000.000.010.010.0131/03/2023Interest0.  | 31/12/2021 | Loan Service Fee | 0.00     | 0.00     | 8.00    | 164,311.60 |
| And the service Fee  | 05/01/2022 | Repayment        | 0.00     | 2,039.07 | 0.00    | 162,272.53 |
| And and approximationAnd approximationAnd approximation03/02/2022Repayment0.002.039.070.00161.065.9128/02/2022Loan Service Fee0.000.000.000.00161.812.5503/03/2022Repayment0.000.002.039.070.00159.773.4831/03/2022Interest0.000.000.00811.12160.584.6031/03/2022Loan Service Fee0.000.000.00811.12160.584.6031/03/2022Interest0.000.000.000.00161.65.92.6031/03/2024Loan Service Fee0.000.000.000.00161.554.6031/03/2024Interest0.000.000.000.00.00161.354.3031/03/2024Interest0.000.000.000.00.000.00.0031/03/2024Interest0.000.000.00.000.00.000.00.0031/03/2024Interest0.000.00.000.00.000.00.000.00.0031/03/2024Interest0.000.00.000.00.000.00.000.00.0031/03/2024Interest0.000.00.000.00.000.00.000.00.0031/03/2024Interest0.000.00.000.00.000.00.000.00.0031/03/2024Interest0.000.00.000.00.000.00.000.00.0031/03/2025InterestInterest0.00.000.00.000.00.000.00.0031/03/2025  | 31/01/2022 | Interest         | 0.00     | 0.00     | 824.45  | 163,096.98 |
| 28/02/2022Interest0.000.00738.64161,804.5528/02/2022Loan Service Fee0.000.008.00161,812.5503/03/2022Repayment0.000.012,039.070.00159,773.4831/03/2022Interest0.000.000.00811.12160,584.6031/03/2022Loan Service Fee0.000.000.008.00160,592.6031/03/2022Interest0.000.000.00761.73161,354.33  | 31/01/2022 | Loan Service Fee | 0.00     | 0.00     | 8.00    | 163,104.98 |
| And the second | 03/02/2022 | Repayment        | 0.00     | 2,039.07 | 0.00    | 161,065.91 |
| A constraintA constraintA constraintA constraint03/03/2022Repayment0.000.012,039.070.00159,773.4831/03/2022Interest0.000.000.00811.12160,584.6029/04/2022Interest0.000.000.000.00161,354.33  | 28/02/2022 | Interest         | 0.00     | 0.00     | 738.64  | 161,804.55 |
| 31/03/2022       Interest       0.00       0.00       0.00       811.12       160,584.60         31/03/2022       Loan Service Fee       0.00       0.00       0.00       0.00       160,592.60         29/04/2022       Interest       0.00       0.00       0.00       0.00       161,354.33   | 28/02/2022 | Loan Service Fee | 0.00     | 0.00     | 8.00    | 161,812.55 |
| 31/03/2022Loan Service Fee0.000.000.000.0029/04/2022Interest0.000.000.000.00161,354.33   | 03/03/2022 | Repayment        | 0.00     | 2,039.07 | 0.00    | 159,773.48 |
| 29/04/2022         Interest         0.00         761.73         161,354.33   | 31/03/2022 | Interest         | 0.00     | 0.00     | 811.12  | 160,584.60 |
|  | 31/03/2022 | Loan Service Fee | 0.00     | 0.00     | 8.00    | 160,592.60 |
| 29/04/2022Loan Service Fee0.00161,362.33   | 29/04/2022 | Interest         | 0.00     | 0.00     | 761.73  | 161,354.33 |
|  | 29/04/2022 | Loan Service Fee | 0.00     | 0.00     | 8.00    | 161,362.33 |



| Date                   | Description              | Quantity | Debits   | Credits  | Balance    |
|------------------------|--------------------------|----------|----------|----------|------------|
| 02/05/2022             | Repayment                | 0.00     | 2,039.07 | 0.00     | 159,323.26 |
| 03/05/2022             | Repayment                | 0.00     | 2,039.07 | 0.00     | 157,284.19 |
| 31/05/2022             | Interest                 | 0.00     | 0.00     | 844.95   | 158,129.14 |
| 31/05/2022             | Loan Service Fee         | 0.00     | 0.00     | 8.00     | 158,137.14 |
| 02/06/2022             | Repayment                | 0.00     | 2,039.07 | 0.00     | 156,098.07 |
| 30/06/2022             | Interest                 | 0.00     | 0.00     | 826.52   | 156,924.59 |
| 30/06/2022             | Loan Service Fee         | 0.00     | 0.00     | 8.00     | 156,932.59 |
| 30/06/2022             | Closing Balance          | 0.00     | 0.00     | 0.00     | 156,932.59 |
| Income Tax Payable / I | ncome Tax Payable        |          |          |          |            |
| 01/07/2021             | Opening Balance          | 0.00     | 0.00     | 0.00     | 2,876.10   |
| 01/07/2021             | Fund Tax Finalisation    | 0.00     | 0.00     | 1,643.40 | 4,519.50   |
| 30/06/2022             | Fund Income Tax Payment  | 0.00     | 363.30   | 0.00     | 4,156.20   |
| 30/06/2022             | Closing Balance          | 0.00     | 0.00     | 0.00     | 4,156.20   |
| Income Tax Payable / I | Provision for Income Tax |          |          |          |            |
| 01/07/2021             | Opening Balance          | 0.00     | 0.00     | 0.00     | 1,643.40   |
| 01/07/2021             | Fund Tax Finalisation    | 0.00     | 1,643.40 | 0.00     | 0.00       |
| 02/08/2021             | Tax Effect Of Income     | 0.00     | 0.00     | 150.00   | 150.00     |
| 01/09/2021             | Tax Effect Of Income     | 0.00     | 0.00     | 150.00   | 300.00     |
| 13/10/2021             | Tax Effect Of Income     | 0.00     | 0.00     | 150.00   | 450.00     |
| 02/11/2021             | Tax Effect Of Income     | 0.00     | 0.00     | 225.00   | 675.00     |

| Date                   | Description              | Quantity | Debits   | Credits  | Balance    |
|------------------------|--------------------------|----------|----------|----------|------------|
| 02/05/2022             | Repayment                | 0.00     | 2,039.07 | 0.00     | 159,323.26 |
| 03/05/2022             | Repayment                | 0.00     | 2,039.07 | 0.00     | 157,284.19 |
| 31/05/2022             | Interest                 | 0.00     | 0.00     | 844.95   | 158,129.14 |
| 31/05/2022             | Loan Service Fee         | 0.00     | 0.00     | 8.00     | 158,137.14 |
| 02/06/2022             | Repayment                | 0.00     | 2,039.07 | 0.00     | 156,098.07 |
| 30/06/2022             | Interest                 | 0.00     | 0.00     | 826.52   | 156,924.59 |
| 30/06/2022             | Loan Service Fee         | 0.00     | 0.00     | 8.00     | 156,932.59 |
| 30/06/2022             | Closing Balance          | 0.00     | 0.00     | 0.00     | 156,932.59 |
| Income Tax Payable / I | ncome Tax Payable        |          |          |          |            |
| 01/07/2021             | Opening Balance          | 0.00     | 0.00     | 0.00     | 2,876.10   |
| 01/07/2021             | Fund Tax Finalisation    | 0.00     | 0.00     | 1,643.40 | 4,519.50   |
| 30/06/2022             | Fund Income Tax Payment  | 0.00     | 363.30   | 0.00     | 4,156.20   |
| 30/06/2022             | Closing Balance          | 0.00     | 0.00     | 0.00     | 4,156.20   |
| Income Tax Payable / F | Provision for Income Tax |          |          |          |            |
| 01/07/2021             | Opening Balance          | 0.00     | 0.00     | 0.00     | 1,643.40   |
| 01/07/2021             | Fund Tax Finalisation    | 0.00     | 1,643.40 | 0.00     | 0.00       |
| 02/08/2021             | Tax Effect Of Income     | 0.00     | 0.00     | 150.00   | 150.00     |
| 01/09/2021             | Tax Effect Of Income     | 0.00     | 0.00     | 150.00   | 300.00     |
| 13/10/2021             | Tax Effect Of Income     | 0.00     | 0.00     | 150.00   | 450.00     |
| 02/11/2021             | Tax Effect Of Income     | 0.00     | 0.00     | 225.00   | 675.00     |

| Date                   | Description              | Quantity | Debits   | Credits  | Balance    |
|------------------------|--------------------------|----------|----------|----------|------------|
| 02/05/2022             | Repayment                | 0.00     | 2,039.07 | 0.00     | 159,323.26 |
| 03/05/2022             | Repayment                | 0.00     | 2,039.07 | 0.00     | 157,284.19 |
| 31/05/2022             | Interest                 | 0.00     | 0.00     | 844.95   | 158,129.14 |
| 31/05/2022             | Loan Service Fee         | 0.00     | 0.00     | 8.00     | 158,137.14 |
| 02/06/2022             | Repayment                | 0.00     | 2,039.07 | 0.00     | 156,098.07 |
| 30/06/2022             | Interest                 | 0.00     | 0.00     | 826.52   | 156,924.59 |
| 30/06/2022             | Loan Service Fee         | 0.00     | 0.00     | 8.00     | 156,932.59 |
| 30/06/2022             | Closing Balance          | 0.00     | 0.00     | 0.00     | 156,932.59 |
| Income Tax Payable / I | ncome Tax Payable        |          |          |          |            |
| 01/07/2021             | Opening Balance          | 0.00     | 0.00     | 0.00     | 2,876.10   |
| 01/07/2021             | Fund Tax Finalisation    | 0.00     | 0.00     | 1,643.40 | 4,519.50   |
| 30/06/2022             | Fund Income Tax Payment  | 0.00     | 363.30   | 0.00     | 4,156.20   |
| 30/06/2022             | Closing Balance          | 0.00     | 0.00     | 0.00     | 4,156.20   |
| Income Tax Payable / I | Provision for Income Tax |          |          |          |            |
| 01/07/2021             | Opening Balance          | 0.00     | 0.00     | 0.00     | 1,643.40   |
| 01/07/2021             | Fund Tax Finalisation    | 0.00     | 1,643.40 | 0.00     | 0.00       |
| 02/08/2021             | Tax Effect Of Income     | 0.00     | 0.00     | 150.00   | 150.00     |
| 01/09/2021             | Tax Effect Of Income     | 0.00     | 0.00     | 150.00   | 300.00     |
| 13/10/2021             | Tax Effect Of Income     | 0.00     | 0.00     | 150.00   | 450.00     |
| 02/11/2021             | Tax Effect Of Income     | 0.00     | 0.00     | 225.00   | 675.00     |



| Date                    | Description   | Quantity | Debits | Credits | Balance  |
|-------------------------|---|----------|--------|---------|----------|
| 02/12/2021              | Tax Effect Of Income  | 0.00     | 0.00   | 150.00  | 825.00   |
| 02/03/2022              | Tax Effect Of Income  | 0.00     | 0.00   | 150.00  | 975.00   |
| 30/03/2022              | Tax Effect Of Income  | 0.00     | 0.00   | 825.00  | 1,800.00 |
| 04/04/2022              | Tax Effect Of Income  | 0.00     | 0.00   | 75.00   | 1,875.00 |
| 02/05/2022              | Tax Effect Of Income  | 0.00     | 0.00   | 150.00  | 2,025.00 |
| 30/06/2022              | Tax Effect Of Income  | 0.00     | 0.00   | 134.10  | 2,159.10 |
| 30/06/2022              | Closing Balance   | 0.00     | 0.00   | 0.00    | 2,159.10 |
| Income Tax Payable / Ir | ncome Tax Instalments Paid  |          |        |         |          |
| 01/07/2021              | Opening Balance   | 0.00     | 0.00   | 0.00    | 0.00     |
| 31/03/2022              | TAX OFFICE PAYMENTs CommBank app<br>BPAY Vosnakis SMSF            | 0.00     | 410.00 | 0.00    | 410.00   |
| 30/06/2022              | TAX OFFICE PAYMENTS CommBank app<br>BPAY 75556 001703769913491260 | 0.00     | 410.00 | 0.00    | 820.00   |
| 30/06/2022              | Closing Balance   | 0.00     | 0.00   | 0.00    | 820.00   |
| Other Taxes Payable / / | Activity Statement Payable/Refundable                             |          |        |         |          |
| 01/07/2021              | Opening Balance   | 0.00     | 0.00   | 0.00    | 0.00     |
| 31/03/2022              | TAX OFFICE PAYMENTs CommBank app<br>BPAY Vosnakis SMSF            | 0.00     | 0.00   | 410.00  | 410.00   |
| 30/06/2022              | TAX OFFICE PAYMENTS CommBank app<br>BPAY 75556 001703769913491260 | 0.00     | 0.00   | 410.00  | 820.00   |
| 30/06/2022              | Closing Balance   | 0.00     | 0.00   | 0.00    | 820.00   |
| Fund Suspense / CBA B   | Business Online Saver   | 1        |        |         |          |

| Date       | Description   | Quantity | Debits   | Credits  | Balance  |
|------------|---|----------|----------|----------|----------|
| 01/07/2021 | Opening Balance   | 0.00     | 0.00     | 0.00     | 0.00     |
| 01/07/2021 | Direct Credit 528554 Ocean Property G 07 2<br>Photinia Cres | 0.00     | 0.00     | 1,339.12 | 1,339.12 |
| 01/07/2021 | Direct Credit 528554 Ocean Property G 07 2<br>Photinia Cres | 0.00     | 1,339.12 | 0.00     | 0.00     |
| 01/07/2021 | Transfer to xx7856 CommBank app Mt creek installment        | 0.00     | 0.00     | 2,039.07 | 2,039.07 |
| 01/07/2021 | Transfer to xx7856 CommBank app Mt creek installment        | 0.00     | 2,039.07 | 0.00     | 0.00     |
| 16/07/2021 | Direct Credit 528554 Ocean Property G 07 2<br>Photinia Cres | 0.00     | 0.00     | 913.37   | 913.37   |
| 16/07/2021 | Direct Credit 528554 Ocean Property G 07 2<br>Photinia Cres | 0.00     | 913.37   | 0.00     | 0.00     |
| 27/07/2021 | Transfer - Strata Levy Fee                                  | 0.00     | 0.00     | 692.24   | 692.24   |
| 27/07/2021 | Transfer - Strata Levy Fee                                  | 0.00     | 692.24   | 0.00     | 0.00     |
| 27/07/2021 | Transfer - Water Rates                                      | 0.00     | 0.00     | 259.18   | 259.18   |
| 27/07/2021 | Transfer - Water Rates                                      | 0.00     | 259.18   | 0.00     | 0.00     |
| 02/08/2021 | Direct Credit 528554 Ocean Property G 07 2<br>Photinia Cres | 0.00     | 0.00     | 956.96   | 956.96   |
| 02/08/2021 | Transfer From HARRY VOSNAKIS CREDIT<br>TO ACCOUNT           | 0.00     | 0.00     | 1,000.00 | 1,956.96 |
| 02/08/2021 | Transfer From HARRY VOSNAKIS CREDIT<br>TO ACCOUNT           | 0.00     | 1,000.00 | 0.00     | 956.96   |
| 02/08/2021 | Transfer to xx7856 CommBank app Mt creek installment        | 0.00     | 0.00     | 2,039.07 | 2,996.03 |
| 02/08/2021 | Transfer to xx7856 CommBank app Mt creek installment        | 0.00     | 2,039.07 | 0.00     | 956.96   |



| Date       | Description   | Quantity | Debits   | Credits  | Balance  |
|------------|---|----------|----------|----------|----------|
| 16/08/2021 | Direct Credit 528554 Ocean Property G 07 2<br>Photinia Cres | 0.00     | 0.00     | 913.37   | 1,870.33 |
| 01/09/2021 | Direct Credit 528554 Ocean Property G 07 2<br>Photinia Cres | 0.00     | 0.00     | 576.37   | 2,446.70 |
| 01/09/2021 | Transfer From HARRY VOSNAKIS My Creek                       | 0.00     | 0.00     | 1,000.00 | 3,446.70 |
| 01/09/2021 | Transfer From HARRY VOSNAKIS My Creek                       | 0.00     | 1,000.00 | 0.00     | 2,446.70 |
| 01/09/2021 | Transfer to xx7856 CommBank app Mt Creek Installment        | 0.00     | 0.00     | 2,039.07 | 4,485.77 |
| 01/09/2021 | Transfer to xx7856 CommBank app Mt Creek Installment        | 0.00     | 2,039.07 | 0.00     | 2,446.70 |
| 15/09/2021 | Direct Credit 528554 Ocean Property G 07 2<br>Photinia Cres | 0.00     | 0.00     | 913.37   | 3,360.07 |
| 01/10/2021 | Direct Credit 528554 Ocean Property G 07 2<br>Photinia Cres | 0.00     | 0.00     | 1,339.12 | 4,699.19 |
| 04/10/2021 | Transfer to xx7856 CommBank app Mt Creek                    | 0.00     | 0.00     | 2,039.07 | 6,738.20 |
| 04/10/2021 | Transfer to xx7856 CommBank app Mt Creek                    | 0.00     | 2,039.07 | 0.00     | 4,699.19 |
| 13/10/2021 | Transfer - Council Rates                                    | 0.00     | 0.00     | 1,171.30 | 5,870.49 |
| 13/10/2021 | Transfer - Council Rates                                    | 0.00     | 1,171.30 | 0.00     | 4,699.19 |
| 13/10/2021 | Transfer from HARRY VOSNAKIS CREDIT<br>TO ACCOUNT           | 0.00     | 0.00     | 1,000.00 | 5,699.19 |
| 13/10/2021 | Transfer from HARRY VOSNAKIS CREDIT<br>TO ACCOUNT           | 0.00     | 1,000.00 | 0.00     | 4,699.19 |
| 15/10/2021 | Direct Credit 528554 Ocean Property G 07 2<br>Photinia Cres | 0.00     | 0.00     | 913.37   | 5,612.50 |
| 19/10/2021 | Transfer - Strata Levy Fee                                  | 0.00     | 0.00     | 1,403.94 | 7,016.50 |



| Date       | Description   | Quantity | Debits   | Credits  | Balance  |
|------------|---|----------|----------|----------|----------|
| 19/10/2021 | Transfer - Strata Levy Fee                                  | 0.00     | 1,403.94 | 0.00     | 5,612.56 |
| 01/11/2021 | Direct Credit 528554 Ocean Property G 07 2<br>Photinia Cres | 0.00     | 0.00     | 985.70   | 6,598.26 |
| 02/11/2021 | Transfer - Water Rates                                      | 0.00     | 0.00     | 252.70   | 6,850.96 |
| 02/11/2021 | Transfer - Water Rates                                      | 0.00     | 252.70   | 0.00     | 6,598.26 |
| 02/11/2021 | Transfer From HARRY VOSNAKIS Mt Creek<br>Instalment         | 0.00     | 0.00     | 1,500.00 | 8,098.26 |
| 02/11/2021 | Transfer From HARRY VOSNAKIS Mt Creek<br>Instalment         | 0.00     | 1,500.00 | 0.00     | 6,598.26 |
| 02/11/2021 | Transfer to xx7856 CommBank app Mt Creek                    | 0.00     | 0.00     | 2,039.07 | 8,637.33 |
| 02/11/2021 | Transfer to xx7856 CommBank app Mt Creek                    | 0.00     | 2,039.07 | 0.00     | 6,598.26 |
| 15/11/2021 | Direct Credit 528554 Ocean Property G 07 2<br>Photinia Cres | 0.00     | 0.00     | 913.37   | 7,511.63 |
| 01/12/2021 | Direct Credit 528554 Ocean Property G 07 2<br>Photinia Cres | 0.00     | 0.00     | 93.37    | 7,605.00 |
| 02/12/2021 | Transfer from HARRY VOSNAKIS CREDIT<br>TO ACCOUNT           | 0.00     | 0.00     | 1,000.00 | 8,605.00 |
| 02/12/2021 | Transfer from HARRY VOSNAKIS CREDIT<br>TO ACCOUNT           | 0.00     | 1,000.00 | 0.00     | 7,605.00 |
| 02/12/2021 | Transfer to xx7856 CommBank app Mt Creek                    | 0.00     | 0.00     | 2,039.07 | 9,644.07 |
| 02/12/2021 | Transfer to xx7856 CommBank app Mt Creek                    | 0.00     | 2,039.07 | 0.00     | 7,605.00 |
| 16/12/2021 | Direct Credit 528554 Ocean Property G 07 2<br>Photinia Cres | 0.00     | 0.00     | 913.37   | 8,518.37 |
| 04/01/2022 | Direct Credit 528554 Ocean Property G 07 2<br>Photinia Cres | 0.00     | 0.00     | 1,372.12 | 9,890.49 |



| Date       | Description   | Quantity | Debits   | Credits  | Balance   |
|------------|---|----------|----------|----------|-----------|
| 04/01/2022 | Transfer to xx7856 CommBank app Mt Creek                    | 0.00     | 0.00     | 2,039.07 | 11,929.56 |
| 04/01/2022 | Transfer to xx7856 CommBank app Mt Creek                    | 0.00     | 2,039.07 | 0.00     | 9,890.49  |
| 17/01/2022 | Direct Credit 528554 Ocean Property G 07 2<br>Photinia Cres | 0.00     | 0.00     | 454.62   | 10,345.11 |
| 18/01/2022 | Transfer - Water Rates                                      | 0.00     | 0.00     | 300.00   | 10,645.11 |
| 18/01/2022 | Transfer - Water Rates                                      | 0.00     | 300.00   | 0.00     | 10,345.11 |
| 01/02/2022 | Direct Credit 528554 Ocean Property G 07 2<br>Photinia Cres | 0.00     | 0.00     | 0.00     | 10,345.11 |
| 01/02/2022 | Direct Credit 528554 Ocean Property G 07 2<br>Photinia Cres | 0.00     | 0.00     | 0.00     | 10,345.11 |
| 01/02/2022 | Direct Credit 528554 Ocean Property G 07 2<br>Photinia Cres | 0.00     | 0.00     | 0.00     | 10,345.11 |
| 01/02/2022 | Direct Credit 528554 Ocean Property G 07 2<br>Photinia Cres | 0.00     | 0.00     | 0.00     | 10,345.11 |
| 01/02/2022 | Direct Credit 528554 Ocean Property G 07 2<br>Photinia Cres | 0.00     | 0.00     | 0.00     | 10,345.11 |
| 01/02/2022 | Direct Credit 528554 Ocean Property G 07 2<br>Photinia Cres | 0.00     | 0.00     | 0.00     | 10,345.11 |
| 01/02/2022 | Direct Credit 528554 Ocean Property G 07 2<br>Photinia Cres | 0.00     | 0.00     | 0.00     | 10,345.11 |
| 01/02/2022 | Direct Credit 528554 Ocean Property G 07 2<br>Photinia Cres | 0.00     | 0.00     | 0.00     | 10,345.11 |
| 01/02/2022 | Direct Credit 528554 Ocean Property G 07 2<br>Photinia Cres | 0.00     | 0.00     | 0.00     | 10,345.11 |
| 01/02/2022 | Direct Credit 528554 Ocean Property G 07 2<br>Photinia Cres | 0.00     | 0.00     | 0.00     | 10,345.11 |



| Date       | Description   | Quantity | Debits    | Credits  | Balance   |
|------------|---|----------|-----------|----------|-----------|
| 01/02/2022 | Direct Credit 528554 Ocean Property G 07 2<br>Photinia Cres | 0.00     | 0.00      | 0.00     | 10,345.11 |
| 01/02/2022 | Direct Credit 528554 Ocean Property G 07 2<br>Photinia Cres | 0.00     | 0.00      | 0.00     | 10,345.11 |
| 01/02/2022 | Direct Credit 528554 Ocean Property G 07 2<br>Photinia Cres | 0.00     | 0.00      | 1,512.73 | 11,857.84 |
| 01/02/2022 | Direct Credit 528554 Ocean Property G 07 2<br>Photinia Cres | 0.00     | 19,971.70 | 0.00     | 8,113.86  |
| 02/02/2022 | Transfer to xx7856 CommBank app Mt Creek                    | 0.00     | 0.00      | 2,039.07 | 6,074.79  |
| 02/02/2022 | Transfer to xx7856 CommBank app Mt Creek                    | 0.00     | 2,039.07  | 0.00     | 8,113.86  |
| 15/02/2022 | Direct Credit 528554 Ocean Property G 07 2<br>Photinia Cres | 0.00     | 0.00      | 0.00     | 8,113.86  |
| 15/02/2022 | Direct Credit 528554 Ocean Property G 07 2<br>Photinia Cres | 0.00     | 0.00      | 400.07   | 7,713.79  |
| 01/03/2022 | Direct Credit 528554 Ocean Property G 07 2<br>Photinia Cres | 0.00     | 0.00      | 0.00     | 7,713.79  |
| 01/03/2022 | Direct Credit 528554 Ocean Property G 07 2<br>Photinia Cres | 0.00     | 0.00      | 950.07   | 6,763.72  |
| 02/03/2022 | Transfer from HARRY VOSNAKIS CREDIT<br>TO ACCOUNT           | 0.00     | 0.00      | 1,000.00 | 5,763.72  |
| 02/03/2022 | Transfer from HARRY VOSNAKIS CREDIT<br>TO ACCOUNT           | 0.00     | 1,000.00  | 0.00     | 6,763.72  |
| 02/03/2022 | Transfer to xx7856 CommBank app Mt Creek                    | 0.00     | 0.00      | 2,039.07 | 4,724.65  |
| 02/03/2022 | Transfer to xx7856 CommBank app Mt Creek                    | 0.00     | 2,039.07  | 0.00     | 6,763.72  |
| 15/03/2022 | Direct Credit 528554 Ocean Property G 07 2<br>Photinia Cres | 0.00     | 0.00      | 0.00     | 6,763.72  |



| Date       | Description   | Quantity | Debits   | Credits  | Balance  |
|------------|---|----------|----------|----------|----------|
| 15/03/2022 | Direct Credit 528554 Ocean Property G 07 2<br>Photinia Cres | 0.00     | 0.00     | 950.07   | 5,813.65 |
| 30/03/2022 | Transfer - Council Rates                                    | 0.00     | 0.00     | 1,190.00 | 4,623.65 |
| 30/03/2022 | Transfer - Council Rates                                    | 0.00     | 1,190.00 | 0.00     | 5,813.65 |
| 30/03/2022 | Transfer - Strata Levy Fee                                  | 0.00     | 0.00     | 4,362.64 | 1,451.01 |
| 30/03/2022 | Transfer - Strata Levy Fee                                  | 0.00     | 4,362.64 | 0.00     | 5,813.65 |
| 30/03/2022 | Transfer - Water Rates                                      | 0.00     | 0.00     | 323.05   | 5,490.60 |
| 30/03/2022 | Transfer - Water Rates                                      | 0.00     | 323.05   | 0.00     | 5,813.65 |
| 30/03/2022 | Transfer From HARRY VOSNAKIS My Creek                       | 0.00     | 0.00     | 5,500.00 | 313.65   |
| 30/03/2022 | Transfer From HARRY VOSNAKIS My Creek                       | 0.00     | 5,500.00 | 0.00     | 5,813.65 |
| 01/04/2022 | Direct Credit 528554 Ocean Property G 07 2<br>Photinia Cres | 0.00     | 0.00     | 0.00     | 5,813.65 |
| 01/04/2022 | Direct Credit 528554 Ocean Property G 07 2<br>Photinia Cres | 0.00     | 0.00     | 950.07   | 4,863.58 |
| 04/04/2022 | Transfer from HARRY VOSNAKIS CREDIT<br>TO ACCOUNT           | 0.00     | 0.00     | 500.00   | 4,363.58 |
| 04/04/2022 | Transfer from HARRY VOSNAKIS CREDIT<br>TO ACCOUNT           | 0.00     | 500.00   | 0.00     | 4,863.58 |
| 04/04/2022 | Transfer to xx7856 CommBank app Mt Creek                    | 0.00     | 0.00     | 2,039.07 | 2,824.51 |
| 04/04/2022 | Transfer to xx7856 CommBank app Mt Creek                    | 0.00     | 2,039.07 | 0.00     | 4,863.58 |
| 19/04/2022 | Direct Credit 528554 Ocean Property G 07 2<br>Photinia Cres | 0.00     | 0.00     | 0.00     | 4,863.58 |
| 19/04/2022 | Direct Credit 528554 Ocean Property G 07 2<br>Photinia Cres | 0.00     | 0.00     | 950.07   | 3,913.51 |



| Date       | Description   | Quantity | Debits   | Credits  | Balance  |
|------------|---|----------|----------|----------|----------|
| 02/05/2022 | Direct Credit 528554 Ocean Property G 07 2<br>Photinia Cres | 0.00     | 0.00     | 0.00     | 3,913.51 |
| 02/05/2022 | Direct Credit 528554 Ocean Property G 07 2<br>Photinia Cres | 0.00     | 0.00     | 950.07   | 2,963.44 |
| 02/05/2022 | Transfer from HARRY VOSNAKIS CREDIT<br>TO ACCOUNT           | 0.00     | 0.00     | 1,000.00 | 1,963.44 |
| 02/05/2022 | Transfer from HARRY VOSNAKIS CREDIT<br>TO ACCOUNT           | 0.00     | 1,000.00 | 0.00     | 2,963.44 |
| 02/05/2022 | Transfer to xx7856 CommBank app                             | 0.00     | 0.00     | 1,000.00 | 1,963.44 |
| 02/05/2022 | Transfer to xx7856 CommBank app                             | 0.00     | 0.00     | 1,100.00 | 863.44   |
| 02/05/2022 | Transfer to xx7856 CommBank app                             | 0.00     | 1,000.00 | 0.00     | 1,863.44 |
| 02/05/2022 | Transfer to xx7856 CommBank app                             | 0.00     | 1,100.00 | 0.00     | 2,963.44 |
| 16/05/2022 | Direct Credit 528554 Ocean Property G 07 2<br>Photinia Cres | 0.00     | 0.00     | 0.00     | 2,963.44 |
| 16/05/2022 | Direct Credit 528554 Ocean Property G 07 2<br>Photinia Cres | 0.00     | 0.00     | 1,063.30 | 1,900.14 |
| 01/06/2022 | Direct Credit 528554 Ocean Property G 07 2<br>Photinia Cres | 0.00     | 0.00     | 0.00     | 1,900.14 |
| 01/06/2022 | Direct Credit 528554 Ocean Property G 07 2<br>Photinia Cres | 0.00     | 0.00     | 1,427.17 | 472.97   |
| 01/06/2022 | Transfer to xx7856 CommBank app Mt Creek                    | 0.00     | 0.00     | 2,039.07 | 1,566.10 |
| 01/06/2022 | Transfer to xx7856 CommBank app Mt Creek                    | 0.00     | 2,039.07 | 0.00     | 472.97   |
| 15/06/2022 | Direct Credit 528554 Ocean Property G 07 2<br>Photinia Cres | 0.00     | 0.00     | 0.00     | 472.97   |
| 15/06/2022 | Direct Credit 528554 Ocean Property G 07 2<br>Photinia Cres | 0.00     | 0.00     | 472.97   | 0.00     |



| Date              | Description  | Quantity | Debits   | Credits  | Balance  |
|-------------------|--|----------|----------|----------|----------|
|                   |  |          |          |          |          |
| 30/06/2022        | Closing Balance                                      | 0.00     | 0.00     | 0.00     | 0.00     |
| Fund Suspense / C | BA Business Transaction Account                      |          |          |          |          |
| 01/07/2021        | Opening Balance                                      | 0.00     | 0.00     | 0.00     | 0.00     |
| 01/07/2021        | Account Fee  | 0.00     | 0.00     | 10.00    | 10.00    |
| 01/07/2021        | Account Fee  | 0.00     | 10.00    | 0.00     | 0.00     |
| 01/07/2021        | Transfer from xx7864 CommBank app Mt creek inst      | 0.00     | 0.00     | 2,039.07 | 2,039.07 |
| 01/07/2021        | Transfer from xx7864 CommBank app Mt creek inst      | 0.00     | 2,039.07 | 0.00     | 0.00     |
| 02/07/2021        | Transfer to other Bank NetBank Mt Creek<br>Instalmen | 0.00     | 0.00     | 2,039.07 | 2,039.07 |
| 02/07/2021        | Transfer to other Bank NetBank Mt Creek<br>Instalmen | 0.00     | 2,039.07 | 0.00     | 0.00     |
| 27/07/2021        | DEFT PAYMENTS Strata Payment                         | 0.00     | 0.00     | 692.24   | 692.24   |
| 27/07/2021        | DEFT PAYMENTS Strata Payment                         | 0.00     | 692.24   | 0.00     | 0.00     |
| 27/07/2021        | Transfer - Water Rater                               | 0.00     | 0.00     | 259.18   | 259.18   |
| 27/07/2021        | Transfer - Water Rater                               | 0.00     | 259.18   | 0.00     | 0.00     |
| 27/07/2021        | Transfer from xx7864 CommBank app Strata<br>Payment  | 0.00     | 0.00     | 692.24   | 692.24   |
| 27/07/2021        | Transfer from xx7864 CommBank app Strata<br>Payment  | 0.00     | 692.24   | 0.00     | 0.00     |
| 27/07/2021        | Water Rates  | 0.00     | 0.00     | 259.18   | 259.18   |
| 27/07/2021        | Water Rates  | 0.00     | 259.18   | 0.00     | 0.00     |



| Date       | Description  | Quantity | Debits   | Credits  | Balance  |
|------------|--|----------|----------|----------|----------|
| 01/08/2021 | Account Fee  | 0.00     | 0.00     | 10.00    | 10.00    |
| 01/08/2021 | Account Fee  | 0.00     | 10.00    | 0.00     | 0.00     |
| 02/08/2021 | Transfer from xx7864 CommBank app Mt creek inst      | 0.00     | 0.00     | 2,039.07 | 2,039.07 |
| 02/08/2021 | Transfer from xx7864 CommBank app Mt creek inst      | 0.00     | 2,039.07 | 0.00     | 0.00     |
| 03/08/2021 | Transfer to other Bank NetBank Mt Creek<br>Instalmen | 0.00     | 0.00     | 2,039.07 | 2,039.07 |
| 03/08/2021 | Transfer to other Bank NetBank Mt Creek<br>Instalmen | 0.00     | 2,039.07 | 0.00     | 0.00     |
| 01/09/2021 | Account Fee  | 0.00     | 0.00     | 10.00    | 10.00    |
| 01/09/2021 | Account Fee  | 0.00     | 10.00    | 0.00     | 0.00     |
| 01/09/2021 | Transfer from xx7864 CommBank app Mt creek inst      | 0.00     | 0.00     | 2,039.07 | 2,039.07 |
| 01/09/2021 | Transfer from xx7864 CommBank app Mt creek inst      | 0.00     | 2,039.07 | 0.00     | 0.00     |
| 02/09/2021 | Transfer to other Bank NetBank Mt Creek<br>Instalmen | 0.00     | 0.00     | 2,039.07 | 2,039.07 |
| 02/09/2021 | Transfer to other Bank NetBank Mt Creek<br>Instalmen | 0.00     | 2,039.07 | 0.00     | 0.00     |
| 01/10/2021 | Account Fee  | 0.00     | 0.00     | 10.00    | 10.00    |
| 01/10/2021 | Account Fee  | 0.00     | 10.00    | 0.00     | 0.00     |
| 04/10/2021 | Transfer from xx7864 CommBank app Mt creek inst      | 0.00     | 0.00     | 2,039.07 | 2,039.07 |
| 04/10/2021 | Transfer from xx7864 CommBank app Mt creek inst      | 0.00     | 2,039.07 | 0.00     | 0.00     |



| Balance  | Credits  | Debits   | Quantity | Description  | Date       |
|----------|----------|----------|----------|--|------------|
| 2,039.07 | 2,039.07 | 0.00     | 0.00     | Transfer to other Bank NetBank Mt Creek<br>Instalmen | 05/10/2021 |
| 0.00     | 0.00     | 2,039.07 | 0.00     | Transfer to other Bank NetBank Mt Creek<br>Instalmen | 05/10/2021 |
| 1,171.30 | 1,171.30 | 0.00     | 0.00     | Council Rates  | 13/10/2021 |
| 0.00     | 0.00     | 1,171.30 | 0.00     | Council Rates  | 13/10/2021 |
| 1,171.30 | 1,171.30 | 0.00     | 0.00     | Transfer - council rates                             | 13/10/2021 |
| 0.00     | 0.00     | 1,171.30 | 0.00     | Transfer - council rates                             | 13/10/2021 |
| 1,403.94 | 1,403.94 | 0.00     | 0.00     | Strata Levy Fee                                      | 19/10/2021 |
| 0.00     | 0.00     | 1,403.94 | 0.00     | Strata Levy Fee                                      | 19/10/2021 |
| 1,403.94 | 1,403.94 | 0.00     | 0.00     | Transfer - Strata Levy Fee                           | 19/10/2021 |
| 0.00     | 0.00     | 1,403.94 | 0.00     | Transfer - Strata Levy Fee                           | 19/10/2021 |
| 10.00    | 10.00    | 0.00     | 0.00     | Account Fee  | 01/11/2021 |
| 0.00     | 0.00     | 10.00    | 0.00     | Account Fee  | 01/11/2021 |
| 252.70   | 252.70   | 0.00     | 0.00     | Transfer - Water Rates                               | 02/11/2021 |
| 0.00     | 0.00     | 252.70   | 0.00     | Transfer - Water Rates                               | 02/11/2021 |
| 2,039.07 | 2,039.07 | 0.00     | 0.00     | Transfer from xx7864 CommBank app Mt creek inst      | 02/11/2021 |
| 0.00     | 0.00     | 2,039.07 | 0.00     | Transfer from xx7864 CommBank app Mt creek inst      | 02/11/2021 |
| 252.70   | 252.70   | 0.00     | 0.00     | Water Rates  | 02/11/2021 |
| 0.00     | 0.00     | 252.70   | 0.00     | Water Rates  | 02/11/2021 |



| Date       | Description  | Quantity | Debits   | Credits  | Balance  |
|------------|--|----------|----------|----------|----------|
| 03/11/2021 | Transfer to other Bank NetBank Mt Creek<br>Instalmen | 0.00     | 0.00     | 2,039.07 | 2,039.07 |
| 03/11/2021 | Transfer to other Bank NetBank Mt Creek<br>Instalmen | 0.00     | 2,039.07 | 0.00     | 0.00     |
| 01/12/2021 | Account Fee  | 0.00     | 0.00     | 10.00    | 10.00    |
| 01/12/2021 | Account Fee  | 0.00     | 10.00    | 0.00     | 0.00     |
| 02/12/2021 | Transfer from xx7864 CommBank app Mt creek inst      | 0.00     | 0.00     | 2,039.07 | 2,039.07 |
| 02/12/2021 | Transfer from xx7864 CommBank app Mt creek inst      | 0.00     | 2,039.07 | 0.00     | 0.00     |
| 03/12/2021 | Transfer to other Bank NetBank Mt Creek<br>Instalmen | 0.00     | 0.00     | 2,039.07 | 2,039.07 |
| 03/12/2021 | Transfer to other Bank NetBank Mt Creek<br>Instalmen | 0.00     | 2,039.07 | 0.00     | 0.00     |
| 01/01/2022 | Account Fee  | 0.00     | 0.00     | 10.00    | 10.00    |
| 01/01/2022 | Account Fee  | 0.00     | 10.00    | 0.00     | 0.00     |
| 04/01/2022 | Transfer from xx7864 CommBank app Mt creek inst      | 0.00     | 0.00     | 2,039.07 | 2,039.07 |
| 04/01/2022 | Transfer from xx7864 CommBank app Mt creek inst      | 0.00     | 2,039.07 | 0.00     | 0.00     |
| 05/01/2022 | Transfer to other Bank NetBank Mt Creek<br>Instalmen | 0.00     | 0.00     | 2,039.07 | 2,039.07 |
| 05/01/2022 | Transfer to other Bank NetBank Mt Creek<br>Instalmen | 0.00     | 2,039.07 | 0.00     | 0.00     |
| 18/01/2022 | Transfer - Water Rates                               | 0.00     | 0.00     | 300.00   | 300.00   |
| 18/01/2022 | Transfer - Water Rates                               | 0.00     | 300.00   | 0.00     | 0.00     |



| Date       | Description  | Quantity | Debits   | Credits  | Balance  |
|------------|--|----------|----------|----------|----------|
| 18/01/2022 | Water Rates  | 0.00     | 0.00     | 300.86   | 300.86   |
| 18/01/2022 | Water Rates  | 0.00     | 300.86   | 0.00     | 0.00     |
| 01/02/2022 | Account Fee  | 0.00     | 0.00     | 10.00    | 10.00    |
| 01/02/2022 | Account Fee  | 0.00     | 10.00    | 0.00     | 0.00     |
| 02/02/2022 | Transfer from xx7864 CommBank app Mt creek inst      | 0.00     | 0.00     | 2,039.07 | 2,039.07 |
| 02/02/2022 | Transfer from xx7864 CommBank app Mt creek inst      | 0.00     | 2,039.07 | 0.00     | 0.00     |
| 03/02/2022 | Transfer to other Bank NetBank Mt Creek<br>Instalmen | 0.00     | 0.00     | 2,039.07 | 2,039.07 |
| 03/02/2022 | Transfer to other Bank NetBank Mt Creek<br>Instalmen | 0.00     | 2,039.07 | 0.00     | 0.00     |
| 01/03/2022 | Account Fee  | 0.00     | 0.00     | 10.00    | 10.00    |
| 01/03/2022 | Account Fee  | 0.00     | 10.00    | 0.00     | 0.00     |
| 02/03/2022 | Transfer from xx7864 CommBank app Mt creek inst      | 0.00     | 0.00     | 2,039.07 | 2,039.07 |
| 02/03/2022 | Transfer from xx7864 CommBank app Mt creek inst      | 0.00     | 2,039.07 | 0.00     | 0.00     |
| 03/03/2022 | Transfer to other Bank NetBank Mt Creek<br>Instalmen | 0.00     | 0.00     | 2,039.07 | 2,039.07 |
| 03/03/2022 | Transfer to other Bank NetBank Mt Creek<br>Instalmen | 0.00     | 2,039.07 | 0.00     | 0.00     |
| 30/03/2022 | Council Rates  | 0.00     | 0.00     | 1,190.60 | 1,190.60 |
| 30/03/2022 | Council Rates  | 0.00     | 1,190.60 | 0.00     | 0.00     |
| 30/03/2022 | Strata Levy Fee                                      | 0.00     | 0.00     | 4,362.64 | 4,362.64 |



| Date       | Description                                     | Quantity | Debits   | Credits  | Balance  |
|------------|---|----------|----------|----------|----------|
| 30/03/2022 | Strata Levy Fee                                 | 0.00     | 4,362.64 | 0.00     | 0.00     |
| 30/03/2022 | Transfer - Council Rates                        | 0.00     | 0.00     | 1,190.00 | 1,190.00 |
| 30/03/2022 | Transfer - Council Rates                        | 0.00     | 1,190.00 | 0.00     | 0.00     |
| 30/03/2022 | Transfer - Strata Levy Fee                      | 0.00     | 0.00     | 4,362.64 | 4,362.64 |
| 30/03/2022 | Transfer - Strata Levy Fee                      | 0.00     | 4,362.64 | 0.00     | 0.00     |
| 30/03/2022 | Transfer - Water Rates                          | 0.00     | 0.00     | 323.05   | 323.05   |
| 30/03/2022 | Transfer - Water Rates                          | 0.00     | 323.05   | 0.00     | 0.00     |
| 30/03/2022 | Water Rates                                     | 0.00     | 0.00     | 323.05   | 323.05   |
| 30/03/2022 | Water Rates                                     | 0.00     | 323.05   | 0.00     | 0.00     |
| 01/04/2022 | Account Fee                                     | 0.00     | 0.00     | 10.00    | 10.00    |
| 01/04/2022 | Account Fee                                     | 0.00     | 10.00    | 0.00     | 0.00     |
| 04/04/2022 | Transfer from xx7864 CommBank app Mt creek inst | 0.00     | 0.00     | 2,039.07 | 2,039.07 |
| 04/04/2022 | Transfer from xx7864 CommBank app Mt creek inst | 0.00     | 2,039.07 | 0.00     | 0.00     |
| 07/04/2022 | Unpaid NetBank Payment Fee                      | 0.00     | 0.00     | 5.00     | 5.00     |
| 07/04/2022 | Unpaid NetBank Payment Fee                      | 0.00     | 5.00     | 0.00     | 0.00     |
| 01/05/2022 | Account Fee                                     | 0.00     | 0.00     | 10.00    | 10.00    |
| 01/05/2022 | Account Fee                                     | 0.00     | 10.00    | 0.00     | 0.00     |
| 01/05/2022 | Debit Excess Interest                           | 0.00     | 0.00     | 0.01     | 0.01     |
| 01/05/2022 | Debit Excess Interest                           | 0.00     | 0.01     | 0.00     | 0.00     |



| Date                 | Description  | Quantity | Debits   | Credits  | Balance    |
|----------------------|--|----------|----------|----------|------------|
| 02/05/2022           | Transfer from xx7864 CommBank app                    | 0.00     | 0.00     | 1,000.00 | 1,000.00   |
| 02/05/2022           | Transfer from xx7864 CommBank app                    | 0.00     | 0.00     | 1,100.00 | 2,100.00   |
| 02/05/2022           | Transfer from xx7864 CommBank app                    | 0.00     | 1,000.00 | 0.00     | 1,100.00   |
| 02/05/2022           | Transfer from xx7864 CommBank app                    | 0.00     | 1,100.00 | 0.00     | 0.00       |
| 02/05/2022           | Transfer to other Bank NetBank Mt Creek<br>Instalmen | 0.00     | 0.00     | 2,039.07 | 2,039.07   |
| 02/05/2022           | Transfer to other Bank NetBank Mt Creek<br>Instalmen | 0.00     | 2,039.07 | 0.00     | 0.00       |
| 03/05/2022           | Transfer to other Bank NetBank Mt Creek<br>Instalmen | 0.00     | 0.00     | 2,039.07 | 2,039.07   |
| 03/05/2022           | Transfer to other Bank NetBank Mt Creek<br>Instalmen | 0.00     | 2,039.07 | 0.00     | 0.00       |
| 01/06/2022           | Account Fee  | 0.00     | 0.00     | 10.00    | 10.00      |
| 01/06/2022           | Account Fee  | 0.00     | 10.00    | 0.00     | 0.00       |
| 01/06/2022           | Transfer from xx7864 CommBank app<br>Installment     | 0.00     | 0.00     | 2,039.07 | 2,039.07   |
| 01/06/2022           | Transfer from xx7864 CommBank app<br>Installment     | 0.00     | 2,039.07 | 0.00     | 0.00       |
| 02/06/2022           | Transfer to other Bank NetBank Mt Creek<br>Instalmen | 0.00     | 0.00     | 2,039.07 | 2,039.07   |
| 02/06/2022           | Transfer to other Bank NetBank Mt Creek<br>Instalmen | 0.00     | 2,039.07 | 0.00     | 0.00       |
| 30/06/2022           | Closing Balance                                      | 0.00     | 0.00     | 0.00     | 0.00       |
| Member Entitlement A | Accounts / Mr Harry Vosnakis / Accumulation          | on       |          |          |            |
| 01/07/2021           | Opening Balance                                      | 0.00     | 0.00     | 0.00     | 369,080.38 |

| Date               | Description  | Quantity | Debits   | Credits  | Balance    |  |
|--------------------|--|----------|----------|----------|------------|--|
| 02/05/2022         | Transfer from xx7864 CommBank app                              | 0.00     | 0.00     | 1,000.00 | 1,000.00   |  |
| 02/05/2022         | Transfer from xx7864 CommBank app                              | 0.00     | 0.00     | 1,100.00 | 2,100.00   |  |
| 02/05/2022         | Transfer from xx7864 CommBank app                              | 0.00     | 1,000.00 | 0.00     | 1,100.00   |  |
| 02/05/2022         | Transfer from xx7864 CommBank app                              | 0.00     | 1,100.00 | 0.00     | 0.00       |  |
| 02/05/2022         | Transfer to other Bank NetBank Mt Creek<br>Instalmen           | 0.00     | 0.00     | 2,039.07 | 2,039.07   |  |
| 02/05/2022         | Transfer to other Bank NetBank Mt Creek<br>Instalmen           | 0.00     | 2,039.07 | 0.00     | 0.00       |  |
| 03/05/2022         | Transfer to other Bank NetBank Mt Creek<br>Instalmen           | 0.00     | 0.00     | 2,039.07 | 2,039.07   |  |
| 03/05/2022         | Transfer to other Bank NetBank Mt Creek<br>Instalmen           | 0.00     | 2,039.07 | 0.00     | 0.00       |  |
| 01/06/2022         | Account Fee  | 0.00     | 0.00     | 10.00    | 10.00      |  |
| 01/06/2022         | Account Fee  | 0.00     | 10.00    | 0.00     | 0.00       |  |
| 01/06/2022         | Transfer from xx7864 CommBank app<br>Installment               | 0.00     | 0.00     | 2,039.07 | 2,039.07   |  |
| 01/06/2022         | Transfer from xx7864 CommBank app<br>Installment               | 0.00     | 2,039.07 | 0.00     | 0.00       |  |
| 02/06/2022         | Transfer to other Bank NetBank Mt Creek<br>Instalmen           | 0.00     | 0.00     | 2,039.07 | 2,039.07   |  |
| 02/06/2022         | Transfer to other Bank NetBank Mt Creek<br>Instalmen           | 0.00     | 2,039.07 | 0.00     | 0.00       |  |
| 30/06/2022         | Closing Balance  | 0.00     | 0.00     | 0.00     | 0.00       |  |
| Member Entitlement | Member Entitlement Accounts / Mr Harry Vosnakis / Accumulation |          |          |          |            |  |
| 01/07/2021         | Opening Balance  | 0.00     | 0.00     | 0.00     | 369,080.38 |  |

| Date       | Description   | Quantity | Debits | Credits  | Balance    |
|------------|---|----------|--------|----------|------------|
| 02/08/2021 | Contribution Tax Withheld                           | 0.00     | 150.00 | 0.00     | 368,930.38 |
| 02/08/2021 | Transfer From HARRY VOSNAKIS CREDIT<br>TO ACCOUNT   | 0.00     | 0.00   | 1,000.00 | 369,930.38 |
| 01/09/2021 | Contribution Tax Withheld                           | 0.00     | 150.00 | 0.00     | 369,780.38 |
| 01/09/2021 | Transfer From HARRY VOSNAKIS My Creek               | 0.00     | 0.00   | 1,000.00 | 370,780.38 |
| 13/10/2021 | Contribution Tax Withheld                           | 0.00     | 150.00 | 0.00     | 370,630.38 |
| 13/10/2021 | Transfer from HARRY VOSNAKIS CREDIT<br>TO ACCOUNT   | 0.00     | 0.00   | 1,000.00 | 371,630.38 |
| 02/11/2021 | Contribution Tax Withheld                           | 0.00     | 225.00 | 0.00     | 371,405.38 |
| 02/11/2021 | Transfer From HARRY VOSNAKIS Mt Creek<br>Instalment | 0.00     | 0.00   | 1,500.00 | 372,905.38 |
| 02/12/2021 | Contribution Tax Withheld                           | 0.00     | 150.00 | 0.00     | 372,755.38 |
| 02/12/2021 | Transfer from HARRY VOSNAKIS CREDIT<br>TO ACCOUNT   | 0.00     | 0.00   | 1,000.00 | 373,755.38 |
| 02/03/2022 | Contribution Tax Withheld                           | 0.00     | 150.00 | 0.00     | 373,605.38 |
| 02/03/2022 | Transfer from HARRY VOSNAKIS CREDIT<br>TO ACCOUNT   | 0.00     | 0.00   | 1,000.00 | 374,605.38 |
| 30/03/2022 | Contribution Tax Withheld                           | 0.00     | 825.00 | 0.00     | 373,780.38 |
| 30/03/2022 | Transfer From HARRY VOSNAKIS My Creek               | 0.00     | 0.00   | 5,500.00 | 379,280.38 |
| 04/04/2022 | Contribution Tax Withheld                           | 0.00     | 75.00  | 0.00     | 379,205.38 |
| 04/04/2022 | Transfer from HARRY VOSNAKIS CREDIT<br>TO ACCOUNT   | 0.00     | 0.00   | 500.00   | 379,705.38 |
| 02/05/2022 | Contribution Tax Withheld                           | 0.00     | 150.00 | 0.00     | 379,555.38 |



| Date       | Description                                       | Quantity | Debits    | Credits  | Balance    |
|------------|---|----------|-----------|----------|------------|
| 02/05/2022 | Transfer from HARRY VOSNAKIS CREDIT<br>TO ACCOUNT | 0.00     | 0.00      | 1,000.00 | 380,555.38 |
| 30/06/2022 | Income Taxes Allocated                            | 0.00     | 0.00      | 229.20   | 380,784.58 |
| 30/06/2022 | Investment Profit or Loss                         | 0.00     | 19,106.87 | 0.00     | 361,677.71 |
| 30/06/2022 | Closing Balance                                   | 0.00     | 0.00      | 0.00     | 361,677.71 |



# Self-managed superannuation fund annual return

#### Who should complete this annual return?

Only self-managed superannuation funds (SMSFs) can complete this annual return. All other funds must complete the Fund income tax return 2022 (NAT 71287).

- The Self-managed superannuation fund annual return instructions 2022 (NAT 71606) (the instructions) can assist you to complete this annual return.
- The SMSF annual return cannot be used to notify us of a change in fund membership. You must update fund details via ABR.gov.au or complete the Change of details for superannuation entities form (NAT 3036).

#### To complete this annual return

- Print clearly, using a BLACK pen only.
- Use BLOCK LETTERS and print one character per box.



Place |X| in ALL applicable boxes.

Postal address for annual returns: Australian Taxation Office **GPO Box 9845** [insert the name and postcode of your capital city]

> For example; Australian Taxation Office **GPO Box 9845** SYDNEY NSW 2001

# Section A: Fund information

\*\*\*\*\*\*\* Tax file number (TFN)

1

To assist processing, write the fund's TFN at the top of pages 3, 5, 7 and 9.

The ATO is authorised by law to request your TFN. You are not obliged to guote your TFN but not guoting it could increase the chance of delay or error in processing your annual return. See the Privacy note in the Declaration.

#### 2 Name of self-managed superannuation fund (SMSF) The Vosnakis Family Superannuation Fund 3 Australian business number (ABN) (if applicable) 70376991349 **Current postal address** 4 150 South Road Suburb/town State/territory Postcode Torrensville 5031 SA 5 Annual return status Is this an amendment to the SMSF's 2022 return? No Yes Is this the first required return for a newly registered SMSF? B No Yes

1000%+' \$' MS

Fund's tax file number (TFN) \*\*\*\*\*\*\*\*

#### 6 SMSF auditor

| Auditor's name   |                     |                          |
|--|---------------------|--------------------------|
| Title: MR  |                     |                          |
| Family name  |                     |                          |
| Bartley  |                     |                          |
| First given name   | Other given names   |                          |
| John Paul  | Edmund              |                          |
| SMSF Auditor Number Auditor's phone  | number              |                          |
| 100261872 08 8338  | 1033                |                          |
| Postal address   |                     |                          |
| PO Box 230   |                     |                          |
|  |                     |                          |
| Suburb/town  |                     | State/territory Postcode |
| GLEN OSMOND  |                     | SA 5064                  |
| Day Month  | Year                |                          |
| Date audit was completed A   |                     |                          |
| Was Part A of the audit report qualified?  | <b>B</b> No 🗙 Yes 🗌 |                          |
| Was Part B of the audit report qualified?  | C No 🗙 Yes          |                          |
| If Part B of the audit report was qualified,<br>have the reported issues been rectified? | D No Yes            |                          |

#### 7 Electronic funds transfer (EFT)

We need your self-managed super fund's financial institution details to pay any super payments and tax refunds owing to you.

### A Fund's financial institution account details

This account is used for super contributions and rollovers. Do not provide a tax agent account here.

| Fund BSB number  | 065163 | Fund account number | 10207864 |  |  |  |
|--|--------|---------------------|----------|--|--|--|
| Fund account name  |        |                     |          |  |  |  |
| Voskankis Investments Ptv Ltd ATF The Vosnakis Family Superannua |        |                     |          |  |  |  |

I would like my tax refunds made to this account.  $\square$  Go to C.

#### B Financial institution account details for tax refunds

This account is used for tax refunds. You can provide a tax agent account here.

| BSB number   | Account number |  |
|--------------|----------------|--|
| Account name |                |  |
|              |                |  |

#### C Electronic service address alias

Provide the electronic service address alias (ESA) issued by your SMSF messaging provider. (For example, SMSFdataESAAlias). See instructions for more information.

#### smsfdataflow

|    | 1000%+' \$' MS   |
|----|--|
|    | Fund's tax file number (TFN)   |
| 8  | Status of SMSF Australian superannuation fund A No Yes X Fund benefit structure B A Code   |
|    | Does the fund trust deed allow acceptance of<br>the Government's Super Co-contribution and<br>Low Income Super Amounts?  |
| 9  | Was the fund wound up during the income year?         No Yes       If yes, provide the date on which the fund was wound up         Moment       Year         Have all tax lodgment and payment obligations been met? |
| 10 | <b>Exempt current pension income</b><br>Did the fund pay retirement phase superannuation income stream benefits to one or more members in the income year?   |
|    | To claim a tax exemption for current pension income, you must pay at least the minimum benefit payment under the law.<br>Record exempt current pension income at Label <b>A</b> .                                    |
|    | No X Go to Section B: Income.  |
|    | Yes ) Exempt current pension income amount A \$  |
|    | Which method did you use to calculate your exempt current pension income?  |
|    | Segregated assets method B   |
|    | Unsegregated assets method <b>C</b> Was an actuarial certificate obtained? <b>D</b> Yes  |
|    | Did the fund have any other income that was assessable?  |
|    | E Yes Go to Section B: Income.   |
|    | No Choosing 'No' means that you do not have any assessable income, including no-TFN quoted contributions.<br>Go to Section C: Deductions and non-deductible expenses. (Do <b>not</b> complete Section B: Income.)    |
|    | If you are entitled to claim any tax offsets, you can list<br>these at Section D: Income tax calculation statement.  |

# Section B: Income

Do not complete this section if all superannuation interests in the SMSF were supporting superannuation income streams in the retirement phase for the entire year, there was no other income that was assessable, and you have not realised a deferred notional gain. If you are entitled to claim any tax offsets, you can record these at Section D: Income tax calculation statement.

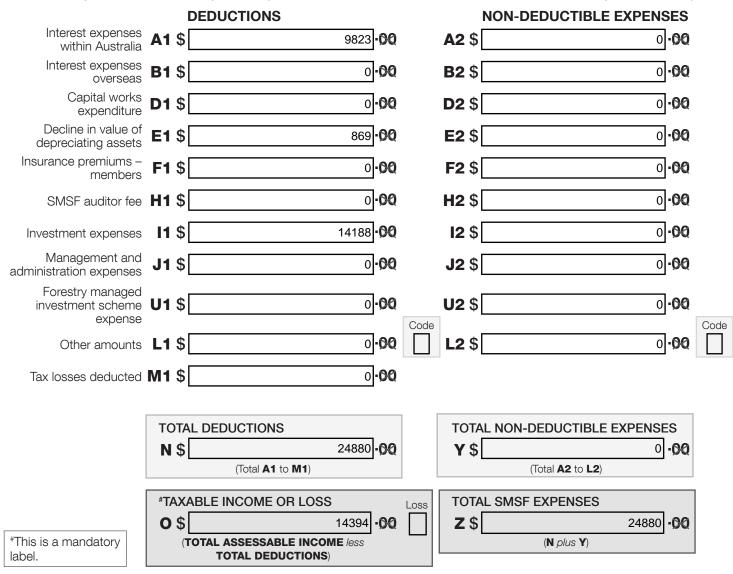
| <b>11 Income</b><br>Did you have a capita<br>(CGT) event during  | al gains tax <b>G</b><br>g the year? | No 🔀 Yes 🗍  | \$10,000 or you 2017 and the | ital loss or total capital gain is greater than<br>u elected to use the transitional CGT relief in<br>deferred notional gain has been realised,<br>attach a <i>Capital gains tax (CGT) schedule 2022.</i> |
|--|--------------------------------------|---|------------------------------|---|
| Have you<br>exemption of   | applied an<br>or rollover?           | No Yes  | Code                         |   |
|  |                                      | Net capital gain  | <b>A</b> \$                  | 0.00  |
| Gross rent   | t and other leasir                   | ng and hiring income  | В\$                          | 25774 <b>-00</b>  |
|  |                                      | Gross interest  | C \$                         | 0.00  |
|  | Forestry r                           | managed investment<br>scheme income   |                              | 0 <b>-00</b>  |
| Gross foreign inco   | ome<br>0 •90                         | Net foreign income  | D \$                         | 0-00  |
| Australian franking c  | credits from a Ne                    | w Zealand company   | E \$                         | 0.00  |
|  |                                      | Transfers from<br>foreign funds   | F \$                         | 0 • OQ  |
|  | Gr                                   | oss payments where<br>ABN not quoted  | ц¢                           | -00   |
| Calculation of assessable c<br>Assessable employer co  |                                      | Gross distribution<br>from partnerships   | 1\$                          | -00   |
| R1 \$  | 0 <b>-00</b>                         | *Unfranked dividend   | .1.\$                        | 0.00  |
| plus Assessable personal con   | ntributions                          | amount<br>*Franked dividend   | K \$                         | 0.000   |
| plus #*No-TFN-quoted cont  |                                      | amount<br>*Dividend franking  |                              |   |
| R3 \$  |                                      | credit<br>*Gross trust  |                              |   |
| less Transfer of liability to life in  | nsurance                             | distributions   |                              | 0.00  |
| company or PST   | .00                                  | Assessable<br>contributions<br>(R1 plus R2<br>plus R3 less R6)                      | R \$                         | 13500   |
| Calculation of non-arm's len<br>*Net non-arm's length private con<br>U1 \$<br>plus *Net non-arm's length trust | npany dividends                      | *Other income<br>*Assessable income<br>due to changed tax                           |                              | 0-00  |
| U2 \$  | 0 <b>0.</b> 00                       | status of fund  |                              |   |
| plus *Net other non-arm's leng   |                                      | Net non-arm's<br>length income<br>(subject to 45% tax rate)<br>(U1 plus U2 plus U3) | II ¢                         | 0 <b>-00</b>  |
| #This is a mandatory label.  | (                                    | GROSS INCOME<br>(Sum of labels <b>A</b> to <b>U</b> )                               | <b>w</b> \$                  | 39274 •00   |
| *If an amount is<br>entered at this label,   | Exempt cur                           | rent pension income   | Y \$                         | -00   |
| to ensure the correct<br>tax treatment has   |                                      | SESSABLE<br>1E (W less Y) V \$[   |                              | 39274 •00   |

been applied.

# Section C: Deductions and non-deductible expenses

# 12 Deductions and non-deductible expenses

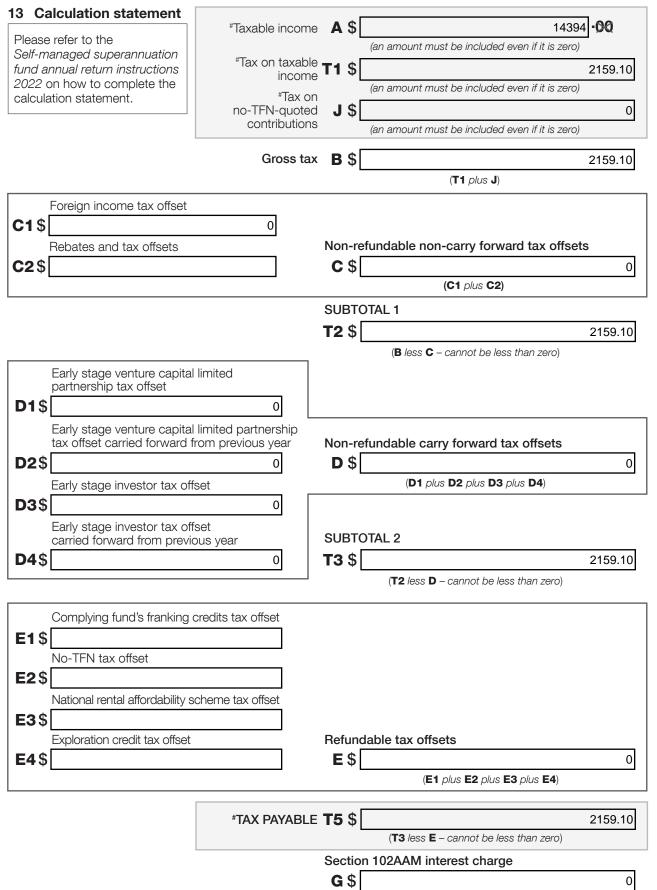
Under 'Deductions' list all expenses and allowances you are entitled to claim a deduction for. Under 'Non-deductible expenses', list all other expenses or normally allowable deductions that you cannot claim as a deduction (for example, all expenses related to exempt current pension income should be recorded in the 'Non-deductible expenses' column).



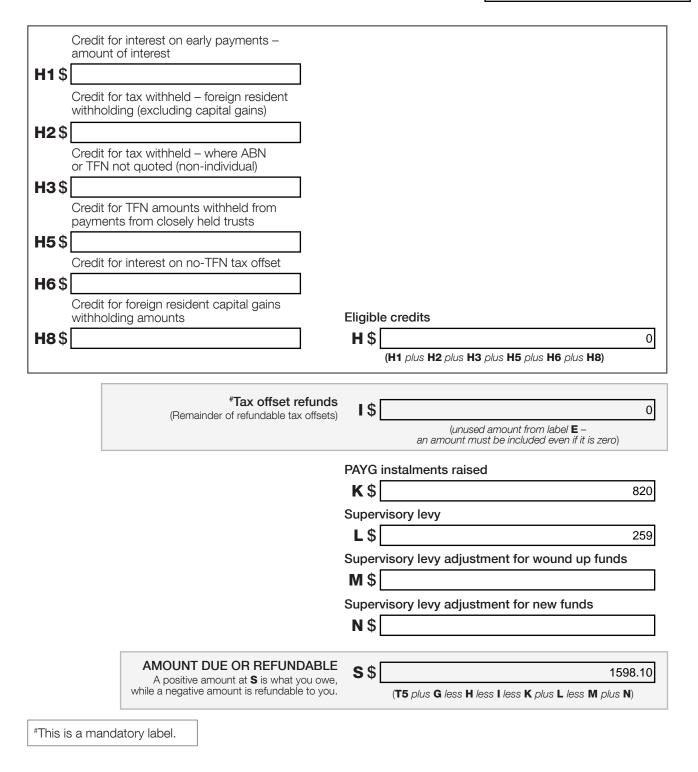
# Section D: Income tax calculation statement

#### #Important:

Section B label R3, Section C label O and Section D labels A,T1, J, T5 and I are mandatory. If you leave these labels blank, you will have specified a zero amount.



1000%+' \$' MS




# Section E: Losses

# 14 Losses

If total loss is greater than \$100,000, complete and attach a *Losses schedule 2022*.

Tax losses carried forward to later income years Net capital losses carried forward to later income years



# Section F: Member information

# MEMBER 1

| Title: MR   |  |  |                             |      |
|---|--|--|-----------------------------|------|
| Family name   |  |  |                             |      |
| Vosnakis  |  |  |                             |      |
| First given name  | Other given names                      | 6  |                             |      |
| Harry   |  |  | Day Month                   | Year |
| Member's TFN<br>See the Privacy note in the Declaration.                                |  | Date of birth  | 30/11/1957                  | Ital |
| Contributions OPENING ACCOU   | INT BALANCE <b>\$</b>                  |  | 369080.38                   |      |
| Refer to instructions for completing these laboration                                   | els. Proc                              | eeds from primary reside                                   | nce disposal<br>0           |      |
| Employer contributions          A       \$         ABN of principal employer         A1 | 0 H1                                   | eipt date <sub>Day Mor</sub>                               |                             |      |
| Personal contributions  | 40500 -                                | -assessable foreign super                                  | annuation fund amount       |      |
| CGT small business retirement exemption   |  | \$sfer from reserve: assessa                               | 0<br>able amount            |      |
| C \$<br>CGT small business 15-year exemption am   |  | \$sfer from reserve: non-ass                               | 0<br>sessable amount        |      |
| D \$<br>Personal injury election  |  | tributions from non-comp<br>previously non-complying       | 0<br>lying funds            |      |
| E \$<br>Spouse and child contributions  | <b>T</b>                               | \$<br>other contributions                                  | 0                           |      |
| F   \$     Other third party contributions  | (inclu                                 | uding Super Co-contributi<br>Inc <u>ome Super Amounts)</u> |                             |      |
| G \$  | <u> </u>                               | \$   | 0                           |      |
| TOTAL CONTRIBUTIONS   | SN\$(Sum of labe                       |  | 3500                        |      |
| Other transactions Allo   | ocated earnings<br>or losses           | \$   | 20902.67                    | Loss |
| Accumulation phase account balance 361677.71  | transfers                              | \$   | 0                           |      |
| Retirement phase account balance<br>– Non CDBIS   | Outward<br>rollovers and<br>transfers  | \$   | 0                           | Code |
| S2 \$ 0<br>Retirement phase account balance   | Lump Sum<br>payments R1                | \$   |                             |      |
| - CDBIS <b>S3 \$</b> 0  | Income<br>stream <b>R2</b><br>payments | \$   |                             | Code |
| 0 TRIS Count CLOSING ACCO   | UNT BALANCE <b>S</b>                   | \$(\$1 plus \$2 plu  | 361677.71<br>(s <b>S3</b> ) |      |
| Accumulati  | on phase value <b>X1</b>               | \$   |                             |      |
|   | ent phase value <b>X2</b>              | \$   |                             |      |
| Outstanding I<br>borrowing arrang   | imited recourse <b>Y</b> gement amount | \$   |                             |      |

0.00

0.00

0-00

0.00

0.00

0.00

0.00

0-00

0.00

0.00

0.00

0.00

0.00

0.00

6703 **-00** 

1033 -00

515000 -00

2188 -00

| Section H: Assets | and | liabilities |
|-------------------|-----|-------------|
|-------------------|-----|-------------|

| Australian managed investm                                    | ents              | Listed trusts                        |   | . –         | Y |
|---|-------------------|--------------------------------------|---|-------------|---|
|   |                   |                                      | A | \$_         |   |
|   |                   | Unlisted trusts                      | В | \$          |   |
|   |                   |                                      | ~ | ¢۲          |   |
|   |                   | Insurance policy                     | C | _<br>۹      |   |
|   | Other             | managed investments                  | D | \$          |   |
| o Australian direct investment                                | s C               | ash and term deposits                | Е | \$[         |   |
| Limited recourse borrowing<br>Australian residential real pro | •                 | Debt securities                      | F | \$[         |   |
| J1 \$   | 515000 <b>•00</b> | Loans                                | G | \$[         |   |
| Australian non-residential rea                                |                   | Listed shares                        | н | \$[         |   |
| J2 \$<br>Overseas real property                               | 0 <b>-00</b>      | Unlisted shares                      | I | \$          |   |
| J3 \$   | 0.00              | Limited recourse                     |   |             |   |
| Australian shares   |                   | prrowing arrangements                | J | \$_         |   |
| J4 \$   | 0 <b>0-00</b>     | Non-residential                      | к | <u></u> \$Г |   |
| Overseas shares   |                   | real property<br>Residential         |   |             |   |
| J5 \$   | 0-00              | real property                        | L | \$_         |   |
| Other   |                   | Collectables and personal use assets | Μ | \$          |   |
| J6 \$   | 0.00              | Other assets                         | 0 | \$Γ         |   |
| Property count  |                   |                                      | • | ΨL          |   |
|   |                   |                                      |   |             |   |
| Other investments   |                   | Crypto-Currency                      | Ν | \$[         |   |
| Overseas direct investments                                   | 6                 | Overseas shares                      | Р | <b>\$</b> Г |   |
|   |                   |                                      |   |             |   |
|   | Overseas non-r    | esidential real property             | Q | \$٢         |   |
|   | Overseas r        | esidential real property             | R | \$[         |   |
|   | Overseas          | managed investments                  | S | \$Γ         |   |
|   |                   | Other overseas assets                |   |             |   |

|                                 | Overseas managed investments  | S | \$  | 0      | -00 |  |
|---------------------------------|---|---|-----|--------|-----|--|
|                                 | Other overseas assets   | Т | \$  | 0      | -00 |  |
|                                 | TOTAL AUSTRALIAN AND OVERSEAS ASSETS<br>(Sum of labels <b>A</b> to <b>T</b> ) | U | \$  | 524924 | -00 |  |
| <b>use assets</b><br>Did the fu | und have a loan to, lease to A No X Yes )                                     | ę | \$_ |        | -00 |  |

#### 15e In-ho

or investment in, related parties (known as in-house assets) at the end of the income year?

|     | Euro   | d'a tax fila number (                        | тс | N) ******** | 1000%              | <b>ት' \$' M</b> S<br>ገ |
|-----|--|--|----|-------------|--------------------|------------------------|
|     | Fun  | d's tax file number (                        |    | N)          |                    | J                      |
| 15f | Limited recourse borrowing arrangements<br>If the fund had an LRBA were the LRBA<br>borrowings from a licensed<br>financial institution? | A No Yes 🗙                                   |    |             |                    |                        |
|     | Did the members or related parties of the<br>fund use personal guarantees or other<br>security for the LRBA?                             | B No 🗙 Yes 🗌                                 |    |             |                    |                        |
| 16  | LIABILITIES  |  |    |             |                    |                        |
|     | Borrowings for limited recourse borrowing arrangements   |  |    |             |                    |                        |
|     | V1 \$ 156932 •00   |  |    |             |                    |                        |
|     | Permissible temporary borrowings   |  |    |             |                    |                        |
|     | V2 \$  |  |    |             |                    |                        |
|     | Other borrowings   |  |    |             |                    |                        |
|     | V3 \$ .00  | Borrowings                                   | V  | \$          | 156932 - <b>90</b> | 2                      |
|     | Total member clos<br>(total of all <b>CLOSING ACCOUNT BALANCE</b> s fro  | ing account balances<br>om Sections F and G) | w  | \$          | 361677 - <b>96</b> | )                      |
|     |  | Reserve accounts                             | X  | \$          | 0-00               | 2                      |
|     |  |  |    |             |                    |                        |
|     |  | Other liabilities                            | Y  | \$          | 6315 <b>- 96</b>   | 2                      |

# Section I: Taxation of financial arrangements

| 17 | Taxation | of financial                            | arrangements | (TOFA) |
|----|----------|---|--------------|--------|
|    |          | ••••••••••••••••••••••••••••••••••••••• | anangonionio | (      |

| 0 ( )      |              |  |
|------------|--------------|--|
| Total TOF/ | A gains H \$ |  |
| Total TOFA |              |  |

# Section J: Other information

#### Family trust election status

| If the trust or fund has made, or is making, a family trust election, write the four-digit <b>income year specified</b> of the election (for example, for the 2021–22 income year, write <b>2022</b> ). | A |
|---|---|
|   | в |

| D |  |
|---|--|

### Interposed entity election status

If the trust or fund has an existing election, write the earliest income year specified. If the trust or fund is making one or more elections this year, write the earliest income year being specified and complete an Interposed entity election or revocation 2022 for each election.

> If revoking an interposed entity election, print R, and complete and attach the Interposed entity election or revocation 2022.



Fund's tax file number (TFN)

# Section K: Declarations

Penalties may be imposed for false or misleading information in addition to penalties relating to any tax shortfalls.

#### Important

Before making this declaration check to ensure that all income has been disclosed and the annual return, all attached schedules and any additional documents are true and correct in every detail. If you leave labels blank, you will have specified a zero amount or the label was not applicable to you. If you are in doubt about any aspect of the annual return, place all the facts before the ATO.

#### Privacy

The ATO is authorised by the *Taxation Administration Act 1953* to request the provision of tax file numbers (TFNs). We will use the TFN to identify the entity in our records. It is not an offence not to provide the TFN. However if you do not provide the TFN, the processing of this form may be delayed.

Taxation law authorises the ATO to collect information and disclose it to other government agencies. For information about your privacy go to **ato.gov.au/privacy** 

#### TRUSTEE'S OR DIRECTOR'S DECLARATION:

I declare that, the current trustees and directors have authorised this annual return and it is documented as such in the SMSF's records. I have received a copy of the audit report and are aware of any matters raised therein. The information on this annual return, including any attached schedules and additional documentation is true and correct.

Authorised trustee's, director's or public officer's signature

|   | Day Month Year<br>Date / /                                    |
|---|---|
| Preferred trustee or director contact details:  |   |
| Title: MR   |   |
| Family name   |   |
| Vosnakis  |   |
| First given name Other given na   | mes   |
| Harry   |   |
| Phone number 08 83524955<br>Email address   |   |
| Non individual truatao nomo (if annlicable)   |   |
| Non-individual trustee name (if applicable)   |   |
| Time taken to prepare and complete th<br>The Commissioner of Taxation, as Registrar of the Australian Busin<br>provide on this annual return to maintain the integrity of the register  | ness Register, may use the ABN and business details which you |
| TAX AGENT'S DECLARATION:<br>I declare that the <i>Self-managed superannuation fund annual return 20</i><br>provided by the trustees, that the trustees have given me a declaratic<br>correct, and that the trustees have authorised me to lodge this annua<br>Tax agent's signature | on stating that the information provided to me is true and    |
| Tax agent's contact details   |   |
| Title: MR   |   |
| Family name   |   |
| Pitsadiotis   |   |
| First given name Other given na   | mes   |
| Bill  |   |
| Tax agent's practice  |   |
| A V Adamson & Co  |   |
| Tax agent's phone numberReference numb0883524955VOSNAKIS  | Der     Tax agent number       67311004                       |



# The Vosnakis Family Superannuation Fund

Investment Revaluation as at 30 June 2022

| Investment |                                       | Price<br>Date | Market<br>Price | Quantity | Market<br>Value | Change in<br>Market Value |
|------------|---------------------------------------|---------------|-----------------|----------|-----------------|---------------------------|
| Property I | Direct Market                         |               |                 |          |                 |                           |
| FURNITURE  | Furniture                             |               |                 | 1.00000  | 6,703.03        | 0.00                      |
| PHOTINIA   | 7/2 Photinia Crescent, Mountain Creek | 30 Jun 2022   | 515,000.00000   | 1.00000  | 515,000.00      | (20,000.00)               |
| Property I | Direct Market Total                   |               |                 |          | 521,703.03      | (20,000.00)               |
| Fund Tota  | al                                    |               |                 |          | 521,703.03      | (20,000.00)               |



# The Vosnakis Family Superannuation Fund Investment Income Comparison Report For the period 1 July 2021 to 30 June 2022

|                    |            | Ledge           | r Data          | Announcement Data |          |                   |                    |                 |              |
|--------------------|------------|-----------------|-----------------|-------------------|----------|-------------------|--------------------|-----------------|--------------|
| Payment In<br>Date | ncome Type | Total<br>Income | Tax<br>Credits+ | Diff<br>*         | Quantity | Held < 45<br>Days | Amount<br>Per Unit | Total<br>Income | Tax Credits+ |
| Total              |            | 0.00            | 0.00            |                   |          |                   |                    |                 |              |

+Note: Tax Credits refer to franking credits for domestic income and foreign tax credits where the income is foreign in nature.



# The Vosnakis Family Superannuation Fund

#### **Tax Accounting Reconciliation**

# For the period 1 July 2021 to 30 June 2022

| Operating Statement Profit vs. Provision for Inc            | ome Tax       | <b>2022</b><br>\$ |
|---|---------------|-------------------|
| Benefits Accrued as a Result of Operations before Income Ta | ax            | (5,606.87)        |
| ADD:  |               |                   |
| Decrease in Market Value                                    |               | 20,000.00         |
| Rounding  |               | 0.87              |
| Taxable Income or Loss                                      | -             | 14,394.00         |
|   | Income Amount | Tax Amount        |
| Gross Tax @ 15% for Concessional Income                     | 14,394.00     | 2,159.10          |
| Gross Tax @ 45% for Net Non-Arm's Length Income             | 0.00          | 0.00              |
| No-TFN Quoted Contributions @ 32%                           | 0.00          | 0.00              |
| Change in Carried Forward Losses                            | 0.00          | 0.00              |
| Provision for Income Tax                                    | -             | 2,159.10          |

# Provision for Income Tax vs. Income Tax Expense

| Provision for Income Tax | 2,159.10 |
|--------------------------|----------|
| Income Tax Expense       | 2,159.10 |

# Provision for Income Tax vs. Income Tax Payable

| Provision for Income Tax             | 2,159.10 |
|--------------------------------------|----------|
| LESS:<br>Income Tax Instalments Paid | 820.00   |
| Income Tax Payable (Receivable)      | 1,339.10 |

# **Exempt Current Pension Income Settings**

| Pension Exempt % (Actuarial)   | 0.0000% |
|--------------------------------|---------|
| Pension Exempt % (Expenses)    | 0.0000% |
| Assets Segregated For Pensions | No      |



| Description   | Investment Reference  | Date        | Tax<br>Return<br>Ref. | Amount    |
|---|---|-------------|-----------------------|-----------|
| Income  |   | <u>S</u> (  | ection B              |           |
| Net Capital Gain  |   |             |                       |           |
| Deferred Capital Gain Realised  |   | 30 Jun 2022 | A                     | 0.00      |
| Less Capital Losses Applied   |   | 30 Jun 2022 | A                     | 0.00      |
| Less Discount   |   | 30 Jun 2022 | A                     | 0.00      |
| To <mark>tal</mark> Net Capital Gain  |   |             | Α                     | 0.00      |
| Gross Rent and Other Leasing & Hiring Incon<br>Excess Water - Reimbursement | PHOTINIA: 7/2 Photinia Crescent, Mountain                   | 30 Jun 2022 | В                     | 314.71    |
| Rental Income/Disbursements Received  | Creek<br>PHOTINIA: 7/2 Photinia Crescent, Mountain<br>Creek | 30 Jun 2022 | В                     | 25,460.00 |
| Less Rounding   |   |             | В                     | (0.71)    |
| Total Gross Rent and Other Leasing & Hiring                                 | Income  |             | В                     | 25,774.00 |
| Total Gross Interest  |   |             | С                     | 0.00      |
| Total Forestry Managed Investment Scheme                                    | Income  |             | X                     | 0.00      |
| Total Net Foreign Income  |   |             | D                     | 0.00      |
| Total Australian Franking Credits from a New                                | Zealand Company   |             | Е                     | 0.00      |
| Total Transfers from Foreign Funds  |   |             | F                     | 0.00      |
| Total Gross Payments where ABN not quoted                                   | 1   |             | Н                     | 0.00      |
| Total Gross Distribution from Partnerships                                  |   |             |                       | 0.00      |
| Total Unfranked Dividend Amount   |   |             | J                     | 0.00      |
| Total Franked Dividend Amount   |   |             | К                     | 0.00      |
| Total Dividend Franking Credit  |   |             | L                     | 0.00      |
| Total Gross Trust Distributions   |   |             | М                     | 0.00      |
| Total Assessable Employer Contributions                                     |   |             | R1                    | 0.00      |
| Assessable Personal Contributions   |   |             |                       |           |
| Transfer From HARRY VOSNAKIS CREDIT TO<br>ACCOUNT                           | 1: Harry Vosnakis   | 02 Aug 2021 | R2                    | 1,000.00  |
| Transfer From HARRY VOSNAKIS My Creek                                       | 1: Harry Vosnakis   | 01 Sep 2021 | R2                    | 1,000.00  |
| Transfer from HARRY VOSNAKIS CREDIT TO<br>ACCOUNT                           | 1: Harry Vosnakis   | 13 Oct 2021 | R2                    | 1,000.00  |
| Transfer From HARRY VOSNAKIS Mt Creek<br>Instalment                         | 1: Harry Vosnakis   | 02 Nov 2021 | R2                    | 1,500.00  |
| Transfer from HARRY VOSNAKIS CREDIT TO<br>ACCOUNT                           | 1: Harry Vosnakis   | 02 Dec 2021 | R2                    | 1,000.00  |
| Transfer from HARRY VOSNAKIS CREDIT TO<br>ACCOUNT                           | 1: Harry Vosnakis   | 02 Mar 2022 | R2                    | 1,000.00  |
| Transfer From HARRY VOSNAKIS My Creek                                       | 1: Harry Vosnakis   | 30 Mar 2022 | R2                    | 5,500.00  |
| Transfer from HARRY VOSNAKIS CREDIT TO<br>ACCOUNT                           | 1: Harry Vosnakis   | 04 Apr 2022 | R2                    | 500.00    |
| Transfer from HARRY VOSNAKIS CREDIT TO<br>ACCOUNT                           | 1: Harry Vosnakis   | 02 May 2022 | R2                    | 1,000.00  |
| Total Assessable Personal Contributions                                     |   |             | R2                    | 13,500.00 |

|  |                        |      | Тах              |           |
|--|------------------------|------|------------------|-----------|
|  |                        |      | Return           |           |
| Description                                | Investment Reference   | Date | Ref.             | Amount    |
| Total No-TFN quoted contributions          |                        |      | R3               | 0.00      |
| Total Transfer of Liability to life insura | nce company or PST     |      | R6               | 0.00      |
| Total Assessable Contributions             |                        |      | R                | 13,500.00 |
| Total Other Income                         |                        |      | S                | 0.00      |
| Total Assessable Income Due to Chang       | ged Tax Status of Fund |      | Т                | 0.00      |
| Total Net Non-arm's Length Income          |                        |      | U                | 0.00      |
| Total Exempt Current Pension Income        |                        |      | Y                | 0.00      |
| Total Assessable Income                    |                        |      |                  | 39,274.00 |
| <u>Deductions</u>                          |                        |      | <u>Section C</u> |           |

#### Interest Expenses within Australia

| LRBA: NAB Loan | 30 Jul 2021  | A  | 832.10   |
|----------------|--|--|--|
| LRBA: NAB Loan | 31 Aug 2021  | A  | 881.92   |
| LRBA: NAB Loan | 30 Sep 2021  | A  | 820.57   |
| LRBA: NAB Loan | 29 Oct 2021  | A  | 788.50   |
| LRBA: NAB Loan | 30 Nov 2021  | A  | 863.40   |
| LRBA: NAB Loan | 31 Dec 2021  | A  | 829.88   |
| LRBA: NAB Loan | 31 Jan 2022  | A  | 824.45   |
| LRBA: NAB Loan | 28 Feb 2022  | А  | 738.64   |
| LRBA: NAB Loan | 31 Mar 2022  | А  | 811.12   |
| LRBA: NAB Loan | 29 Apr 2022  | A  | 761.73   |
| LRBA: NAB Loan | 31 May 2022  | A  | 844.95   |
| LRBA: NAB Loan | 30 Jun 2022  | A  | 826.52   |
|                |  | А  | (0.78)   |
|                |  | Α  | 9,823.00   |
|                | LRBA: NAB Loan<br>LRBA: NAB Loan | LRBA: NAB Loan31 Aug 2021LRBA: NAB Loan30 Sep 2021LRBA: NAB Loan29 Oct 2021LRBA: NAB Loan30 Nov 2021LRBA: NAB Loan31 Dec 2021LRBA: NAB Loan31 Jan 2022LRBA: NAB Loan28 Feb 2022LRBA: NAB Loan28 Feb 2022LRBA: NAB Loan31 Mar 2022LRBA: NAB Loan29 Apr 2022LRBA: NAB Loan29 Apr 2022LRBA: NAB Loan21 Mar 2022LRBA: NAB Loan31 Mar 2022LRBA: NAB Loan31 Mar 2022 | LRBA: NAB Loan31 Aug 2021ALRBA: NAB Loan30 Sep 2021ALRBA: NAB Loan29 Oct 2021ALRBA: NAB Loan30 Nov 2021ALRBA: NAB Loan31 Dec 2021ALRBA: NAB Loan31 Jan 2022ALRBA: NAB Loan28 Feb 2022ALRBA: NAB Loan31 Mar 2022ALRBA: NAB Loan29 Apr 2022ALRBA: NAB Loan29 Apr 2022ALRBA: NAB Loan31 May 2022ALRBA: NAB Loan30 Jun 2022A |

В

D

0.00

0.00

#### **Total Interest Expenses Overseas**

#### **Total Capital Works Deductions**

#### Deduction for Decline in Value of Depreciating Assets

| Deduction for Decline in value of L | Depreciality Assels                            |             |   |        |
|-------------------------------------|--|-------------|---|--------|
| Depreciation Furniture              | FURNITURE: Furniture                           | 30 Jun 2022 | E | 869.76 |
| Less Rounding                       |  |             | Е | (0.76) |
| Total Deduction for Decline in Valu | ue of Depreciating Assets                      |             | Е | 869.00 |
| Total Death or Disability Premiums  | S  |             | F | 0.00   |
| Total Death Benefit Increase        |  |             | G | 0.00   |
| Total Approved Auditor Fee          |  |             | Η | 0.00   |
| Investment Expenses                 |  |             |   |        |
| Account Fee                         | CBA_BACCT: CBA Business Transaction<br>Account | 01 Jul 2021 | Ι | 10.00  |
| Account Fee                         | CBA_BACCT: CBA Business Transaction<br>Account | 01 Aug 2021 | Ι | 10.00  |
| Account Fee                         | CBA_BACCT: CBA Business Transaction<br>Account | 01 Sep 2021 | I | 10.00  |
| Account Fee                         | CBA_BACCT: CBA Business Transaction<br>Account | 01 Oct 2021 | I | 10.00  |
| Account Fee                         | CBA_BACCT: CBA Business Transaction<br>Account | 01 Nov 2021 | I | 10.00  |
|                                     |  |             |   |        |

|  |   |                            | Tax<br>Return |                  |
|--|---|----------------------------|---------------|------------------|
| Description                              | Investment Reference  | Date                       | Ref.          | Amount           |
| Account Fee                              | CBA_BACCT: CBA Business Transaction<br>Account  | 01 Dec 2021                | I             | 10.00            |
| Account Fee                              | CBA_BACCT: CBA Business Transaction<br>Account  | 01 Jan 2022                | I             | 10.00            |
| Account Fee                              | CBA_BACCT: CBA Business Transaction<br>Account  | 01 Feb 2022                | I             | 10.00            |
| Account Fee                              | CBA_BACCT: CBA Business Transaction<br>Account  | 01 Mar 2022                | I             | 10.00            |
| Account Fee                              | CBA_BACCT: CBA Business Transaction<br>Account  | 01 Apr 2022                | I             | 10.00            |
| Unpaid NetBank Payment Fee               | CBA_BACCT: CBA Business Transaction<br>Account  | 07 Apr 2022                | I             | 5.00             |
| Account Fee                              | CBA_BACCT: CBA Business Transaction<br>Account  | 01 May 2022                | Ι             | 10.00            |
| Debit Excess Interest                    | CBA_BACCT: CBA Business Transaction<br>Account  | 01 May 2022                | I             | 0.01             |
| Account Fee                              | CBA_BACCT: CBA Business Transaction<br>Account  | 01 Jun 2022                | I             | 10.00            |
| Loan Service Fee                         | LRBA: NAB Loan  | 30 Jul 2021                | I             | 8.00             |
| Loan Service Fee                         | LRBA: NAB Loan  | 31 Aug 2021                | Ι             | 8.00             |
| Loan Service Fee                         | LRBA: NAB Loan  | 30 Sep 2021                | I             | 8.00             |
| Loan Service Fee                         | LRBA: NAB Loan  | 29 Oct 2021                | I             | 8.00             |
| Loan Service Fee                         | LRBA: NAB Loan  | 30 Nov 2021                | I             | 8.00             |
| Loan Service Fee                         | LRBA: NAB Loan  | 31 Dec 2021                | I             | 8.00             |
| Loan Service Fee                         | LRBA: NAB Loan  | 31 Jan 2022                | 1             | 8.00             |
| Loan Service Fee                         | LRBA: NAB Loan  | 28 Feb 2022                | I             | 8.00             |
| Loan Service Fee                         | LRBA: NAB Loan  | 31 Mar 2022                | 1             | 8.00             |
| Loan Service Fee                         | LRBA: NAB Loan  | 29 Apr 2022                |               | 8.00             |
| Loan Service Fee                         | LRBA: NAB Loan  |                            | 1             | 8.00             |
|  |   | 31 May 2022                | 1             |                  |
| Loan Service Fee                         | LRBA: NAB Loan  | 30 Jun 2022                | 1             | 8.00             |
| DEFT PAYMENTS Strata Payment Water Rates | PHOTINIA: 7/2 Photinia Crescent, Mountain<br>Creek<br>PHOTINIA: 7/2 Photinia Crescent, Mountain | 27 Jul 2021<br>27 Jul 2021 | 1             | 692.24<br>259.18 |
|  | Creek   |                            | I             |                  |
| Council Rates                            | PHOTINIA: 7/2 Photinia Crescent, Mountain<br>Creek  | 13 Oct 2021                | I             | 1,171.30         |
| Strata Levy Fee                          | PHOTINIA: 7/2 Photinia Crescent, Mountain<br>Creek  | 19 Oct 2021                | I             | 1,403.94         |
| Water Rates                              | PHOTINIA: 7/2 Photinia Crescent, Mountain<br>Creek  | 02 Nov 2021                |               | 252.70           |
| Water Rates                              | PHOTINIA: 7/2 Photinia Crescent, Mountain<br>Creek  | 18 Jan 2022                | 1             | 300.86           |
| Council Rates                            | PHOTINIA: 7/2 Photinia Crescent, Mountain<br>Creek  | 30 Mar 2022                | 1             | 1,190.60         |
| Strata Levy Fee<br>Water Rates           | PHOTINIA: 7/2 Photinia Crescent, Mountain<br>Creek<br>PHOTINIA: 7/2 Photinia Crescent, Mountain | 30 Mar 2022<br>30 Mar 2022 | 1             | 4,362.64         |
|  | Creek<br>PHOTINIA: 7/2 Photinia Crescent, Mountain  |                            | 1             | 99.12            |
| Administration Fee Agents Management Fee | Creek<br>PHOTINIA: 7/2 Photinia Crescent, Mountain  | 30 Jun 2022<br>30 Jun 2022 | 1             | 2,138.40         |
| Financial Year Statement Fee             | Creek<br>PHOTINIA: 7/2 Photinia Crescent, Mountain  | 30 Jun 2022                | 1             | 2,138.40         |
| General Maintenance                      | Creek<br>PHOTINIA: 7/2 Photinia Crescent, Mountain<br>PHOTINIA: 7/2 Photinia Crescent, Mountain | 30 Jun 2022                | 1             | 1,370.00         |
| Plumbing                                 | Creek<br>PHOTINIA: 7/2 Photinia Crescent, Mountain  | 30 Jun 2022                | 1             | 337.00           |
| Smoke Alarms - Inspection Fee            | Creek<br>PHOTINIA: 7/2 Photinia Crescent, Mountain  | 30 Jun 2022                |               | 33.00            |
| Less Rounding                            | Creek   | 00 0011 2022               |               | (0.04)           |
| -  |   |                            |               |                  |
| Total Investment Expenses                |   |                            |               | 14,188.00        |

#### Total Investment Expenses

|   |                               |                            | Тах            |                  |
|---|-------------------------------|----------------------------|----------------|------------------|
| Description   | Investment Reference          | F<br>Date                  | Return<br>Ref. | Amount           |
| Description Total Management and Administration Expe  |                               | Bate                       | J              | 0.00             |
| -   |                               |                            |                |                  |
| Total Forestry Managed Investment Scheme  | Deduction                     |                            |                | 0.00             |
| Total Other Deductions  |                               |                            |                | 0.00             |
| Tax Losses Deducted   |                               |                            |                |                  |
| Tax Losses Brought Forward<br>Less Net Exempt Income  |                               | 30 Jun 2022<br>30 Jun 2022 | M              | 0.00<br>0.00     |
| Total Tax Losses Deducted   |                               |                            | М              | 0.00             |
| Total Deductions  |                               |                            |                | 24,880.00        |
| Taxable Income or Loss  |                               | (V - N)                    | 0              | 14,394.00        |
| Income Tax Calculation Statement  |                               | <u>Se</u>                  | ection I       | <u>0</u>         |
| Gross Tax   |                               |                            |                |                  |
| Gross Tax @ 15% for Concessional Income   |                               | 30 Jun 2022                | T1             | 2,159.10         |
| Gross Tax @ 45% for Net Non-Arm's Length Income<br>No-TFN Quoted Contributions @ 32%            |                               | 30 Jun 2022<br>30 Jun 2022 | T1<br>J        | 0.00             |
| Total Gross Tax   |                               |                            |                | 2,159.10         |
|   |                               |                            |                |                  |
| Total Credit: Foreign Tax Income Offset   |                               |                            | C1             | 0.00             |
| Total Credit: Rebates and Tax Offset  |                               |                            | C2             | 0.00             |
| Rebates and Offsets   |                               |                            | C              | 0.00             |
| SUBTOTAL  |                               |                            |                | 2,159.10         |
| Total Credit: Refundable Franking Credits   |                               |                            | E1             | 0.00             |
| Total Credit: No-TFN Tax Offset   |                               |                            | E2             | 0.00             |
| Total Credit: Refundable National Rental Aff  | fordability Scheme Tax Offset |                            | E3             | 0.00             |
| Total Credit: Interest on Early Payments  |                               |                            | H1             | 0.00             |
| Total Credit: Foreign Resident Withholding  |                               |                            | H2             | 0.00             |
| Total Credit: ABN/TFN Not Quoted (Non-Ind   | ividual)                      |                            | H3             | 0.00             |
| Total Credit: Interest on No-TFN Tax Offset   |                               |                            | H6             | 0.00             |
| Total Eligible Credits  |                               |                            |                | 0.00             |
| Net Tax Payable   |                               |                            |                | 2,159.10         |
| PAYG Instalments Raised   |                               |                            |                |                  |
| TAX OFFICE PAYMENTS CommBank app BPAY<br>Vosnakis SMSF<br>TAX OFFICE PAYMENTS CommBank app BPAY |                               | 31 Mar 2022<br>30 Jun 2022 | K              | 410.00<br>410.00 |
| 75556 001703769913491260<br>Total PAYG Instalments Raised                                       |                               | 50 Juli 2022               |                | <b>820.00</b>    |
| Total Supervisory Levy  |                               |                            | K<br>L         | 259.00           |
| Total Supervisory Levy Adjustment for Wou   | ind Up Funds                  |                            | <br>M          | 0.00             |
|   |                               |                            |                |                  |

|                                 |                      |      | Tax<br>Return |          |
|---------------------------------|----------------------|------|---------------|----------|
| Description                     | Investment Reference | Date | Ref.          | Amount   |
| Total Supervisory Levy Adjustme | nt for New Funds     |      | Ν             | 0.00     |
| Total Amount Due / (Refund      | able)                |      |               | 1,598.10 |



# The Vosnakis Family Superannuation Fund

### Members Summary Report - For the period 1/07/2021 to 30/06/2022

| Member's Detail                           | Opening<br>Balance |           | Increases  |             |             | Decreases  |      |             |             |             | Closing<br>Balance |
|---|--------------------|-----------|------------|-------------|-------------|------------|------|-------------|-------------|-------------|--------------------|
|   |                    | Contrib   | Tran<br>In | Profit      | Ins<br>Proc | Тах        | Ехр  | Ins<br>Prem | Tran<br>Out | Ben<br>Paid |                    |
| Mr Harry Vosnakis                         |                    |           |            |             |             |            |      |             |             |             |                    |
| 10 Kurrajong Avenue<br>Athelstone SA 5076 |                    |           |            |             |             |            |      |             |             |             |                    |
| Accumulation Accumulation                 | 369,080.38         | 13,500.00 | 0.00       | (19,106.87) | 0.00        | (1,795.80) | 0.00 | 0.00        | 0.00        | 0.00        | 361,677.71         |
|   | 369,080.38         | 13,500.00 | 0.00       | (19,106.87) | 0.00        | (1,795.80) | 0.00 | 0.00        | 0.00        | 0.00        | 361,677.71         |
|   | 369,080.38         | 13,500.00 | 0.00       | (19,106.87) | 0.00        | (1,795.80) | 0.00 | 0.00        | 0.00        | 0.00        | 361,677.71         |



# The Vosnakis Family Superannuation Fund

Investment Summary as at 30 June 2022

| nvestment                             | Units   | Average<br>Cost<br>Price | Market<br>Price | Accounting<br>Cost | Market<br>Value | Unrealised<br>Accounting<br>Gain/(Loss) | Accounting<br>Gain/(Loss)<br>(%) | Portfolio<br>Weight<br>(%) |
|---------------------------------------|---------|--------------------------|-----------------|--------------------|-----------------|---|----------------------------------|----------------------------|
| Bank_                                 |         |                          |                 |                    |                 |   |                                  |                            |
| CBA Business Online Saver             |         |                          |                 | 2,160.65           | 2,160.65        |   |                                  | 0.59%                      |
| CBA Business Transaction Account      |         |                          |                 | 28.25              | 28.25           |   |                                  | 0.01%                      |
| NAB Loan                              |         |                          |                 | (156,932.59)       | (156,932.59)    |   |                                  | (42.77)%                   |
|                                       |         |                          |                 | (154,743.69)       | (154,743.69)    |   |                                  | (42.17)%                   |
| Property Direct Market                |         |                          |                 |                    |                 |   |                                  |                            |
| 7/2 Photinia Crescent, Mountain Creek | 1.00000 | 404,844.4700             | 515,000.0000    | 404,844.47         | 515,000.00      | 110,155.53                              | 27.21%                           | 140.34%                    |
| Furniture                             | 1.00000 | 23,290.0000              | 23,290.0000     | 23,290.00          | 6,703.03        | (16,586.97)                             | (71.22)%                         | 1.83%                      |
|                                       |         |                          |                 | 428,134.47         | 521,703.03      | 93,568.56                               | 21.85%                           | 142.17%                    |
|                                       |         |                          | _               | 273,390.78         | 366,959.34      | 93,568.56                               | 34.23%                           | 100.00%                    |

The accounting cost is the original cost base adjusted by any subsequent capital call/improvement or capital return transactions. In many cases, it is not the same as the adjusted or reduced cost base, or the reset cost base resulting from the CGT relief. To view the tax cost base and unrealised gain/(loss) for tax purposes refer to the Unrealised Capital Gains Report or change the report parameter to tax cost base.



# The Vosnakis Family Superannuation Fund Investment Income Summary For the period 1 July 2021 to 30 June 2022

|   |                     | Add                |                |             | Less          |                 |                                 |      | Taxable<br>Income               | Indexed<br>Capital | Discounted<br>Capital | Other<br>Capital | CGT<br>Concession |  |
|---|---------------------|--------------------|----------------|-------------|---------------|-----------------|---------------------------------|------|---------------------------------|--------------------|-----------------------|------------------|-------------------|--|
| Total<br>Income   | Franking<br>Credits | Foreign<br>Credits | TFN<br>Credits | Tax<br>Free | Tax<br>Exempt | Tax<br>Deferred | Distributed<br>Capital<br>Gains | GST  | (excluding<br>Capital<br>Gains) | Gains *            | Gains *               | Gains *          | Amount *          |  |
| Property Direct Market<br>7/2 Photinia Crescent, Mounta | ain Creek           |                    |                |             |               |                 |                                 |      |                                 |                    |                       |                  |                   |  |
| 25,774.71   | 0.00                | 0.00               | 0.00           | 0.00        | 0.00          | 0.00            | 0.00                            | 0.00 | 25,774.71                       | 0.00               | 0.00                  | 0.00             | 0.00              |  |
| 25,774.71   | 0.00                | 0.00               | 0.00           | 0.00        | 0.00          | 0.00            | 0.00                            | 0.00 | 25,774.71                       | 0.00               | 0.00                  | 0.00             | 0.00              |  |
| 25,774.71   | 0.00                | 0.00               | 0.00           | 0.00        | 0.00          | 0.00            | 0.00                            | 0.00 | 25,774.71                       | 0.00               | 0.00                  | 0.00             | 0.00              |  |

\* Distributed capital gains components correspond to the cash amount received. You should refer to Realised Capital Gains or Distribution Reconciliation Reports for tax and capital gain reporting purpose.



# The Vosnakis Family Superannuation Fund Fund ABN: 70 376 991 349 Rental Property Schedule For the Period From 1 July 2021 to 30 June 2022

| Property Account Name   | Furniture                 |                     |          |            |
|-------------------------|---------------------------|---------------------|----------|------------|
| Property Type           | Residential               |                     |          |            |
| Address of the Property | Not Supplied<br>Australia |                     |          |            |
| Description             |                           | Tax Return<br>Label | Amount   | Prior Year |
| Expenses                |                           |                     |          |            |
| Capital Allowances      |                           | E                   | 869.76   | 966.41     |
| Total Expenses          |                           |                     | 869.76   | 966.41     |
| Net Rent                |                           |                     | (869.76) | (966.41)   |

# The Vosnakis Family Superannuation Fund Fund ABN: 70 376 991 349 Rental Property Schedule For the Period From 1 July 2021 to 30 June 2022

| Property Account Name     | 7/2 Photinia Crescent,  | Mountain Creek      |           |            |
|---------------------------|---|---------------------|-----------|------------|
| Property Type             | Residential   |                     |           |            |
| Address of the Property   | Aspect North 7/2 Photin<br>Mountain Creek, QLD 4<br>Australia |                     |           |            |
| Description               |   | Tax Return<br>Label | Amount    | Prior Year |
| Income                    |   |                     |           |            |
| Other Rental Related Inco | me  | В                   | 314.71    | 313.73     |
| Rent from Property        |   | В                   | 25,460.00 | 26,832.77  |
| Gross Rent                |   |                     | 25,774.71 | 27,146.50  |
| Expenses                  |   |                     |           |            |
| Agents Management Fee     |   | I                   | 2,138.40  | 2,169.10   |
| Council Rates             |   | I                   | 2,361.90  | 3,545.25   |
| Legal Fees                |   | I                   | 0.00      | 550.00     |
| Repairs Maintenance       |   | I                   | 1,740.00  | 1,529.50   |
| Stationery Phone and Pos  | tage  | I                   | 33.00     | 33.00      |
| Strata Levy Fee           |   | I                   | 6,458.82  | 1,369.79   |
| Sundry Expenses           |   | I                   | 99.12     | 99.12      |
| Water Rates               |   | I                   | 1,135.79  | 1,199.86   |
| Total Expenses            |   |                     | 13,967.03 | 10,495.62  |
| Net Rent                  |   |                     | 11,807.68 | 16,650.88  |

# The Vosnakis Family Superannuation Fund

# **Depreciation Worksheet**

#### For the Period 1 July 2021 to 30 June 2022

| Property Description:<br>Property Type:<br>Property Address: | Furniture<br>Residential<br>Not Supplied |           |           |                       |                  |                      |                |            |        |            |                     |                       |
|--|--|-----------|-----------|-----------------------|------------------|----------------------|----------------|------------|--------|------------|---------------------|-----------------------|
| Description of Assets  |  | Purchase  | Original  | Opening               |                  | Balancing A          | djustment Even | ts         |        | Decline In | Value               | Closing               |
|  |  | Date      | Cost      | Written Down<br>Value | Disposal<br>Date | Termination<br>Value | Assessable     | Deductible | Rate   | Method     | Decline In<br>Value | Written Down<br>Value |
| Transfer Aspect North  |  | 24-Sep-12 | 22,000.00 | 6,282.88              |                  |                      |                |            | 13.33% | DV         | 837.51              | 5,445.37              |
| Dishwasher   |  | 30-Jun-21 | 760.00    | 759.95                |                  |                      |                |            | 2.50%  | PC         | 19.00               | 740.95                |
| Dryer  |  | 30-Jun-21 | 530.00    | 529.96                |                  |                      |                |            | 2.50%  | PC         | 13.25               | 516.71                |
| Property Total   |  |           | 23,290.00 | 7,572.79              |                  |                      |                |            |        |            | 869.76              | 6,703.03              |

Total Capital Allowance 869.76

0.00

Total Capital Work Deductions

Key: DV: Diminishing Value Method PC: Prime Cost Method LV: Low value pool (year 2 or 3) LV 11: Low value pool - year 1 N/A: Non-depreciable asset \*: Capital work deduction

# The Vosnakis Family Superannuation Fund

# **Depreciation Worksheet**

#### For the Period 1 July 2021 to 30 June 2022

| Property Description:<br>Property Type:<br>Property Address: | 7/2 Photinia Crescent, Mountain C<br>Residential<br>Aspect North 7/2 Photinia Crescer |                 | LD 4557               |                  |                      |                  |            |                  |        |                     |                       |
|--|---|-----------------|-----------------------|------------------|----------------------|------------------|------------|------------------|--------|---------------------|-----------------------|
| Description of Assets  | Purcha  | se Original     | Opening               |                  | Balancing A          | Adjustment Event | s          | Decline In Value |        |                     | Closing               |
|  | Date  | Cost            | Written Down<br>Value | Disposal<br>Date | Termination<br>Value | Assessable       | Deductible | Rate             | Method | Decline In<br>Value | Written Down<br>Value |
| Building & Land  | 24-Ma   | /-12 404,844.47 | 404,844.47            |                  |                      |                  |            | 0.00%            | 6 N/A  | -                   | 404,844.47            |
| Property Total   |   | 404,844.47      | 404,844.47            |                  |                      |                  |            |                  |        | 0.00                | 404,844.47            |

Kev: DV: Diminishing Value Method PC: Prime Cost Method LV: Low value pool ( year 2 or 3) LV Y1: Low value pool - year 1 N/A: Non-depreciable asset \*: Capital work deduction

Total Capital Allowance

0.00

Total Capital Work Deductions 0.00



Period

Member

# The Vosnakis Family Superannuation Fund (ABN: 70 376 991 349)

| Consolidated Member Benefit Totals |                            |           |                      |  |  |
|------------------------------------|----------------------------|-----------|----------------------|--|--|
|                                    |                            |           | Member Account De    | etails                                     |  |
|                                    | 1 July 2021 - 30 June 2022 |           | Residential Address: | 10 Kurrajong Avenue<br>Athelstone, SA 5076 |  |
|                                    |                            | Number: 1 | Date of Birth        | 30 November 1957                           |  |

**Mr Harry Vosnakis** 

#### ate of Birth Date Joined Fund: 26 September 2011

#### Eligible Service Date: 1 November 1985 Tax File Number Held: Yes

Note: this report provides a consolidated view of the Member's interests in the SMSF Refer to the Member Benefit Statements produced for each member account for further details

| Your Accounts                        |            |  |  |  |
|--------------------------------------|------------|--|--|--|
| Withdrawal Benefit as at 1 Jul 2021  |            |  |  |  |
| Accumulation                         | 369,080.38 |  |  |  |
| Total as at 1 Jul 2021               | 369,080.38 |  |  |  |
| Withdrawal Benefit as at 30 Jun 2022 |            |  |  |  |
| Accumulation                         | 361,677.71 |  |  |  |
| Total as at 30 Jun 2022              | 361,677.71 |  |  |  |

| Your Tax Components                     |            |  |  |  |
|---|------------|--|--|--|
| Tax Free                                | 102,609.63 |  |  |  |
| Taxable - Taxed                         | 259,068.08 |  |  |  |
| Taxable - Untaxed                       | -          |  |  |  |
| Your Preservation Components            |            |  |  |  |
| Preserved                               | 337,488.20 |  |  |  |
| Restricted Non Preserved                | -          |  |  |  |
| Unrestricted Non Preserved              | 24,189.51  |  |  |  |
| Your Insurance Benefits                 |            |  |  |  |
| No insurance details have been recorded |            |  |  |  |
|   |            |  |  |  |

#### **Your Beneficiaries**

No beneficiary details have been recorded

For Enquiries: mail The Vosnakis Family Superannuation Fund, 10 Kurrajong Ave, Athelstone SA 5076



# The Vosnakis Family Superannuation Fund (ABN: 70 376 991 349)

# **Member Benefit Statement**

| Period                               |                    | Member Account De   | tails                                      |            |
|--------------------------------------|--------------------|---|--|------------|
| 1 July 2021 - 30 June 2022           |                    | Residential Address:  | 10 Kurrajong Avenue<br>Athelstone, SA 5076 |            |
| Member                               | Number: 1          | Date of Birth:<br>Date Joined Fund:<br>Eligible Service Date: | 30 November 1957                           |            |
| Mr Harry Vosnakis                    |                    |   | 26 September 2011<br>1 November 1985       |            |
| Accumulation Account                 |                    | Tax File Number Held:   | Yes  |            |
| Accumulation                         |                    | Account Start Date:   | 26 September 2011                          |            |
| Your Account Summary                 |                    | Your Tax Compone  | ents                                       |            |
| Withdrawal Benefit as at 1 Jul 2021  | 369,080.38         | Tax Free  | 28.3705 %                                  | 102,609.63 |
| Increases to your account:           |                    | Taxable - Taxed   |  | 259,068.08 |
| Member Contributions                 | 13,500.00          | Taxable - Untaxed   |  | -          |
| Tax on Net Fund Income               | 229.20             | Your Preservation   | Components                                 |            |
| Total Increases                      | 13,729.20          | Preserved   |  | 337,488.20 |
| Decreases to your account:           |                    | Restricted Non Preser   | ved  | -          |
| Contributions Tax                    | 2,025.00           | Unrestricted Non Pres   | erved                                      | 24,189.51  |
| Share Of Net Fund Income             | 19,106.87          | Your Insurance Be   | nefits                                     |            |
| <u>Total Decreases</u>               | 21,131.87          | No insurance details h  | ave been recorded                          |            |
| Withdrawal Benefit as at 30 Jun 2022 | Your Beneficiaries |   |  |            |

No beneficiary details have been recorded

For Enquiries: mail The Vosnakis Family Superannuation Fund, 10 Kurrajong Ave, Athelstone SA 5076



#### Trustees

The Trustees of the Fund are as follows:

Harry Vosnakis and Tina Vosnakis

#### Availability of Other Fund Information

Additional information regarding your membership is available on request. What your Fund can do is governed by the provisions of its Trust Deed, which is available for inspection. If you require further information or clarification of any aspect of your membership of the Fund, please contact your Fund's Administrator or Trustees.

#### **Trustees Disclaimer**

This statement has been prepared by the Trustees for the member whose name appears at the top of this statement. While every effort has been made by the Trustees to ensure the accuracy and completeness of this statement, the Trustees do not accept any liability for any errors, omissions or misprints.

Signed on behalf of the Trustees of the Fund

Harry Vosnakis Trustee

Tina Vosnakis Trustee

Statement Date: 30 June 2022



# The Vosnakis Family Superannuation Fund **Contribution Caps** For the Period From 1 July 2021 to 30 June 2022

#### **Mr Harry Vosnakis**

|  | 30 Nov 1957<br>64 (at 30/06/2022)   |                                |                                |                      |  |  |
|--|---|--------------------------------|--------------------------------|----------------------|--|--|
| •  | Member may be eligible for the bring forward rule, certain conditions apply |                                |                                |                      |  |  |
|  | •   | gible for the bring forward ru | ie, certain conditions apply   |                      |  |  |
| Contributions Su   | mmary   |                                |                                |                      |  |  |
| Prior Year Contribut   |   |                                |                                | Non-Concessional     |  |  |
| Contributions for the previous 2 years are not confirmed<br>3-year cap in effect from previous years Ur<br>Total non-concessional contributions in previous 2 years Ur |   |                                |                                |                      |  |  |
| Current Year Contrib   | outions   | Note                           | Concessional                   | Non-Concessional     |  |  |
| Caps   |   |                                |                                |                      |  |  |
| Oups   |   | 1                              | 27,500.00                      | 110,000.00           |  |  |
| Cumulative Availabl  | e Unused Cap  | 1<br>2                         | 27,500.00<br>54,000.00         | 110,000.00<br>0.00   |  |  |
| •  |   | 1<br>2<br>3                    |                                | ,                    |  |  |
| Cumulative Availabl  | (to this fund)  | _                              | 54,000.00                      | 0.00                 |  |  |
| Cumulative Availabl<br>Contributions made  | (to this fund)<br>(to other funds)  | _                              | 54,000.00<br>13,500.00         | 0.00                 |  |  |
| Cumulative Availabl<br>Contributions made<br>Contributions made  | (to this fund)<br>(to other funds)<br>ocated                                | _                              | 54,000.00<br>13,500.00<br>0.00 | 0.00<br>0.00<br>0.00 |  |  |

#### Notes

1. Non-concessional cap shown does NOT take prior year 'Bring Forward Rule' usage into account

2. Member may be eligible to make catch-up concessional contributions

3. Excludes any unmatched deposits

4 . Any excess concessional contributions are treated as non-concessional

#### **Contributions Breakdown**

| Income Type | Contribution Type  | <u>Amount</u>   |
|-------------|--|---|
| Concession  | al Employer<br>Personal<br>Family and friends<br>Foreign superannuation fund<br>Transfers from reserve<br>Contributions as allocated   | 0.00<br>13,500.00<br>0.00<br>0.00<br>0.00<br><b>13,500.00</b> |
| NonConces   | sional Personal<br>Spouse<br>Child<br>Transfers from reserve<br>Foreign superannuation fund<br>Contributions as allocated  | 0.00<br>0.00<br>0.00<br>0.00<br>0.00<br><b>0.00</b>           |
| Other       | CGT small business 15-year exemption<br>CGT small business retirement exemption<br>Government Co-Contributions<br>Directed termination payment (taxed)<br>Directed termination payment (untaxed)<br>Personal injury election<br>Downsizer Contribution<br>COVID-19 Re-Contribution<br><b>Total Other contributions</b> | 0.00<br>0.00<br>0.00<br>0.00<br>0.00<br>0.00<br>0.00<br>0.0   |
| Transaction | IS   |   |
| Date        | Contribution Type Concessional Non-Concessional Oth  | ner Source  |

# The Vosnakis Family Superannuation Fund Contribution Caps For the Period From 1 July 2021 to 30 June 2022

# Mr Harry Vosnakis

|            | Totals:  | 13,500.00 |        |
|------------|----------|-----------|--------|
| 02/05/2022 | Personal | 1,000.00  | manual |
| 04/04/2022 | Personal | 500.00    | manual |
| 30/03/2022 | Personal | 5,500.00  | manual |
| 02/03/2022 | Personal | 1,000.00  | manual |
| 02/12/2021 | Personal | 1,000.00  | manual |
| 02/11/2021 | Personal | 1,500.00  | manual |
| 13/10/2021 | Personal | 1,000.00  | manual |
| 01/09/2021 | Personal | 1,000.00  | manual |
| 02/08/2021 | Personal | 1,000.00  | manual |
|            |          |           |        |



# The Vosnakis Family Superannuation Fund Investment Movement Summary For the period 1 July 2021 to 30 June 2022

| -        | g Balance    | Acqui  | sitions  |   | Disposals   | 5  |  | Closing Bala   | ance  |
|----------|--------------|--|--|---|---|--|--|--|---|
| Qty Cost | Qty          | Cost   | Qty  | Proceeds  | Profit/(Loss)   | Qty  | Qty Cost   | Market Value   |   |
|          |              |  |  |   |   |  |  |  |   |
|          | 921.28       |  | 35,724.19  |   | 34,484.8  | 0.00   |  | 2,160.65   | 2,160.65  |
|          | 93.79        |  | 34,484.82  |   | 34,550.3  | 6 0.00   |  | 28.25  | 28.25   |
|          | (171,481.65) |  | 24,468.84  |   | 9,919.7   | 8 0.00   |  | (156,932.59)   | (156,932.59)  |
|          | (170,466.58) |  | 94,677.85  |   | 78,954.9  | 0.00   | _  | (154,743.69)   | (154,743.69)  |
|          |              |  |  |   |   |  |  |  |   |
| 1.00     | 404,844.47   | 0.00   | 0.00   | 0.00  | 0.0   | 0.00   | 1.00   | 404,844.47   | 515,000.00  |
| 1.00     | 23,290.00    | 0.00   | 0.00   | 0.00  | 0.0   | 0.00   | 1.00   | 23,290.00  | 6,703.03  |
|          | 428,134.47   |  | 0.00   |   | 0.0   | 0.00   | _  | 428,134.47   | 521,703.03  |
|          | 257,667.89   | _  | 94,677.85  |   | 78,954.9  | 0.00   | _  | 273,390.78   | 366,959.34  |
|          | 1.00         | 921.28<br>93.79<br>(171,481.65)<br>(170,466.58)<br>1.00 404,844.47<br>1.00 23,290.00<br>428,134.47 | 921.28<br>93.79<br>(171,481.65)<br>(170,466.58)<br>1.00 404,844.47 0.00<br>1.00 23,290.00 0.00<br>428,134.47 | 921.28         35,724.19           93.79         34,484.82           (171,481.65)         24,468.84           (170,466.58)         94,677.85           1.00         404,844.47         0.00         0.00           1.00         23,290.00         0.00         0.00           428,134.47         0.00         0.00         0.00 | 921.28         35,724.19           93.79         34,484.82           (171,481.65)         24,468.84           (170,466.58)         94,677.85           1.00         404,844.47         0.00         0.00           1.00         23,290.00         0.00         0.00           428,134.47         0.00         0.00         0.00 | 921.28         35,724.19         34,484.82           93.79         34,484.82         34,550.3           (171,481.65)         24,468.84         9,919.7           (170,466.58)         94,677.85         78,954.9           1.00         404,844.47         0.00         0.00         0.00           1.00         23,290.00         0.00         0.00         0.00         0.00           428,134.47         0.00         0.00         0.00         0.00         0.00 | 921.28         35,724.19         34,484.82         0.00           93.79         34,484.82         34,550.36         0.00           (171,481.65)         24,468.84         9,919.78         0.00           (170,466.58)         94,677.85         78,954.96         0.00           1.00         404,844.47         0.00         0.00         0.00           1.00         404,844.47         0.00         0.00         0.00           428,134.47         0.00         0.00         0.00         0.00 | $\begin{array}{c c c c c c c c c c c c c c c c c c c $ | 921.28         35,724.19         34,484.82         0.00         2,160.65           93.79         34,484.82         34,550.36         0.00         28.25           (171,481.65)         24,468.84         9,919.78         0.00         (156,932.59)           (170,466.58)         94,677.85         78,954.96         0.00         (154,743.69)           1.00         404,844.47         0.00         0.00         0.00         0.00         1.00         404,844.47           1.00         23,290.00         0.00         0.00         0.00         0.00         1.00         23,290.00           428,134.47         0.00         0.00         0.00         0.00         0.00         428,134.47 |

# ASPECTNOBTH

(m) 0447 049 598 OCEAN PROPERTY GROUP PTY LTD corinne@aspectnth.com.au 1/2 Photinia Crescent Mountain Cr QLD 4557 ABN: 99606277990 Licence: 3977062

# **Folio Summary**

Harry Vosnakis - ATF The Vosnakis Family Super Fund, Tina Vosnakis ATF The Vosnakis Family Super Fund 10 Kurrajong Ave Athelsone SA 5076

| Folio:   | OWN00088   |
|----------|------------|
| From:    | 1/07/2021  |
| To:      | 30/06/2022 |
| Created: | 1/07/2022  |

| Money In    | Money Out  | Balance     |
|-------------|------------|-------------|
| \$25,774.71 | \$4,010.52 | \$21,764.19 |

| Account   | Included Tax | Money Out  | Money In    |
|---|--------------|------------|-------------|
| spect North I 7/2 Photinia Cres, Mountain Creek QLD |              |            |             |
| Rent  |              |            | \$25,460.00 |
| Management Fee                                      | \$194.40     | \$2,138.40 |             |
| Excess Water - Reimbursement                        |              |            | \$314.71    |
| Smoke Alarms - Inspection Fee                       | \$3.00       | \$33.00    |             |
| Plumbing - Repairs                                  | \$30.64      | \$337.00   |             |
| General Maintenance                                 | \$124.55     | \$1,370.00 |             |
| Subtotal  |              | \$3,878.40 | \$25,774.71 |
| ccount Transactions                                 |              |            |             |
| Administration Fee                                  | \$9.12       | \$99.12    |             |
| Financial Year Statement Fee                        | \$3.00       | \$33.00    |             |
| Subtotal  |              | \$132.12   | \$0.00      |
| otal  |              | \$4,010.52 | \$25,774.71 |
| otal Tax on Money Out: \$364.71                     |              |            |             |

PAID 19/10/21. RECEIPT NO. N301917158054.

# Body Corporate and Community Management Act 1997 NOTICE OF OVERDUE LEVIES

Vosnakis Investment Pty Ltd 10 Kurrajong Avenue ATHELSTONE SA 5076

| Date of Notice  |  |  |  |  |
|-----------------|--|--|--|--|
| 12 October 2021 |  |  |  |  |
| Lot Number 7    |  |  |  |  |
| Entitlements 10 |  |  |  |  |

|  | Account Balances   |                                      |  |   |  |   |   |            |
|--|--|--------------------------------------|--|---|--|---|---|------------|
| Account  | Period   | Due Date                             | Amount   | Discount  | If paid by   | Net Amount  |   |            |
| dmin Fund - General  | 01/09/21 to 30/11/21   | 01/09/21                             | 549.04   | 0.00  |  | 549.04  | Admin Fund - General  | 549.0      |
| Sink. Fund - General   | 01/09/21 to 30/11/21   | 01/09/21                             | 143.20   | 0.00  |  | 143.20  | Sink, Fund - General  | 143.2      |
| inking Fund Special  | 01/09/21   | 01/09/21                             | 711.70   | 0.00  | 100.65463673   | 711.70  | Sinking Fund Special  | 711.7      |
|  |  |                                      |  |   |  |   |   |            |
|  |  |                                      |  |   |  |   |   |            |
| Gross Amount Du  | ie:\$1,403.9   | 4 Disco                              | unt:   |   | vil Net  | Amoun   | t Due: <b>\$1,</b> 4  | 103.94     |
| Please mak   | e your cheque p  | ayable to                            | The Bod  | y Corpor  | ate for, AS  | PECT N  | ORTH CTS 440  | 14         |
| Pi   | ease note that pa  | Tel: 07 5                            | 519 9000   | Fax: (  | nent.com.au<br>)7 5519 911<br>st will now ir   | 1   | 75 bank fee   |            |
|  |  | Tel: 07 5<br>yments ma               | 519 9000   | Fax: (  | 07 5519 911<br>st will now ir<br>Ql  | 1<br>ncur a \$2.<br>BS STRAT  | A MANAGEMENT  |            |
|  | ease note that pa  | Tel: 07 5<br>yments ma               | 519 9000<br>ade at Aus   | Fax: (<br>tralia Pos  | )7 5519 911<br>st will now ir  | 1<br>ncur a \$2.<br>BS STRAT  | A MANAGEMENT 1<br>r: 219974052 1000 0000 0<br>Body Corporate for  |            |
| P A<br>Pay over the Internet for<br>*pre-registered bank au<br>* A surcharge may apply the   | Contended to the   | Tel: 07 5<br>yments ma<br>M s<br>BPA | 519 9000<br>ade at Aus<br>Biller Code<br>Ref: 219  | Fax: (<br>stralia Pos<br>e: 96503<br>974052 1000 00   | 07 5519 911<br>8t will now ir<br>QI<br>DEFT Refere   | 1<br>ncur a \$2.<br>BS STRAT  | A MANAGEMENT  |            |
| Pay over the Internet for<br>'pre-registered bank a  | ease note that part<br>D E F<br>Y M E N T S Y S T E<br>rom your **Credit Card or<br>to a www.deft.com.au.<br>to credit card or *pre-<br>nt.  | Tel: 07 5<br>yments ma               | 519 9000<br>ade at Aus<br>Biller Code<br>Ref: 219<br>ipating financial ins   | Fax: (<br>stralia Pos<br>e: 96503<br>974052 1000 00<br>itilution to make th   | 07 5519 911<br>8t will now ir<br>QI<br>DEFT Refere   | 1<br>ncur a \$2.<br>BS STRAT  | A MANAGEMENT<br>r: 219974052 1000 0000 0<br>Body Corporate for<br>Aspect North  | 78         |
| A surcharge may apply i     By phone from your **(     registered bank accour     Call 1300 301 090 I     agistration. Please complete a Custom     mavailable al www.deft.com.au or ci      DEOST In person, pay by cas     any Post Office in J  | Credit Card or *pre-<br>nt.<br>ht +612 8232 7395<br>by cheque or savings account require<br>er influted Direct Debit registration<br>all 1800 672 162<br>sh, cheque or EFTPOS at<br>Australia. | Tel: 07 5<br>yments ma               | 519 9000<br>ade at Aus<br>Biller Code<br>Ref: 219<br>ipating financial ins   | Fax: (<br>stralia Pos<br>96503<br>974052 1000 00<br>itilution to make th<br>int slip with your c  | 07 5519 911<br>at will now in<br>QI<br>DEFT Refere   | 1<br>acur a \$2.<br>BS STRAT<br>ance Number<br>Account<br>Lot No.<br>Owner<br>All cheques                               | A MANAGEMENT<br>r: 219974052 1000 0000 0<br>Body Corporate for<br>Aspect North<br>CTS 44014<br>7<br>VOSNAKIS INVESTMEN<br>must be made payable to:<br>porate For Aspect North | 78         |
| Autor Asurcharge may apply<br>Banker<br>Pay over the Internet for<br>'pre-registered bank au<br>"A surcharge may apply<br>By phone from your "(<br>registered bank accour<br>Call 1300 301 090 I<br>Payments by phone or internet from yo<br>registration. Please complete a Custom<br>mavailable at www.deft.com.au or co<br>PLOST In person, pay by car<br>any Post Office in Ja   | Credit Card or *pre-<br>nt.<br>ht +612 8232 7395<br>by cheque or savings account require<br>er influted Direct Debit registration<br>all 1800 672 162<br>sh, cheque or EFTPOS at<br>Australia. | Tel: 07 5<br>yments ma               | 519 9000<br>ade at Aus<br>Biller Code<br>Ref: 219<br>ipating financial ins<br>or savings account.<br>mailing this payme<br>Payment System<br>Box 141 | Fax: (<br>stralia Pos<br>e: 96503<br>974052 1000 00<br>stitution to make the<br>stitution to stitution to stitut | 07 5519 911<br>at will now in<br>QI<br>DEFT Refere   | 1<br>ncur a \$2.<br>BS STRAT<br>ance Number<br>Account<br>Lot No.<br>Owner<br>All cheques<br>Body Cor<br>CTS 4401<br>UE | A MANAGEMENT  | 78<br>T PL |
| A surcharge may apply<br>BANC     Pay over the Internet for<br>'pre-registered bank a<br>" A surcharge may apply<br>By phone from your **/<br>registered bank account<br>Call 1300 301 090 I<br>Payments by phone or internet from you<br>prost office in a<br>billpay     In person, pay by car<br>billpay     any Post Office in a<br>fayments made at Australia Post will in<br>fayments made at Australia Post will in | Credit Card or *pre-<br>nt.<br>ht +612 8232 7395<br>by cheque or savings account require<br>er influted Direct Debit registration<br>all 1800 672 162<br>sh, cheque or EFTPOS at<br>Australia. | Tel: 07 5<br>yments ma               | 519 9000<br>ade at Aus<br>Biller Code<br>Ref: 219<br>ipating financial ins<br>or savings account.<br>mailing this payme<br>Payment System<br>Box 141 | Fax: (<br>stralia Pos<br>e: 96503<br>974052 1000 00<br>stitution to make the<br>stitution to stitution to stitut | 07 5519 911<br>ot will now in<br>QI<br>DEFT Reference<br>000 078<br>Nis payment<br>heque to:<br>AL AMOUNT DI | 1<br>ncur a \$2.<br>BS STRAT<br>ance Number<br>Account<br>Lot No.<br>Owner<br>All cheques<br>Body Cor<br>CTS 4401<br>UE | A MANAGEMENT  | 78         |

# ASPECT NORTH CTS 44014

PAID 30/3/2022. RECEIPT No. N233022170393

TAX INVOICE ABN 48 706 536 953

# Body Corporate and Community Management Act 1997 NOTICE OF CONTRIBUTIONS


| Vosnakis Investment Pty Ltd               | Date of Notice |   | 15 March 2022 |   |  |
|---|----------------|---|---------------|---|--|
| 10 Kurrajong Avenue<br>ATHELSTONE SA 5076 | A/c No         |   | 7             |   |  |
| ATHELSTONE SA 5076                        | Lot No         | 7 | Unit No       | 7 |  |
|   | Contrib Ent.   |   | 10            |   |  |
|   | Interest Ent.  |   | 10            |   |  |

| Account   |  | Period                     | Due Date               | Amount       | Discount | lf received<br>by* | Net Amount     |  |
|---|--|----------------------------|------------------------|--------------|----------|--------------------|----------------|--|
| Admin Fund - 0                                    | General  | 01/06/22 to 31/08/22       | 01/06/22               | 642.62       | 0.00     |                    | 642.62         |  |
| Sink. Fund - G                                    | eneral   | 01/06/22 to 31/08/22       | 01/06/22               | 108.53       | 0.00     |                    | 108.53         |  |
| Sinking Fund S                                    | Special  | Building Remediation& F    | aintir <b>01/06/22</b> | 711.70       | 0.00     |                    | 711.70         |  |
| ARREARS - PA                                      | AYABLE NOV   | V                          |                        | 2,899.79     |          |                    | 2,899.79       |  |
| Totals (Levi                                      | ies include G  |                            |                        | 4,362.64     | 0.00     |                    | \$4,362.64     |  |
| GST component on levies of \$1,329.86 is \$132.99 |  |                            |                        |              |          |                    |                |  |
| Interest at                                       | the rate of  | <u>30.00% per annum (2</u> | 2.50% per mo           | nth) is paya | able on  | overdue L          | .evies.        |  |
| Please mal  | ke your ch   | eque payable to The        | body corpora           | te for, ASF  | PECT N   | ORTH CT            | <u>S 44014</u> |  |
| Teller stamp and initials                         |  | CHANGES TO CASE            | + PAYMENTS             | VIA DEFT     |          | A                  | mount Paid     |  |
|   | From 2022 when using an Aus. Post outlet DEFT payments by eftpos & |                            |                        |              |          |                    |                |  |
|   | cheque are available, they will no longer accept cash.             |                            |                        |              |          |                    | Date Paid      |  |

QBS Strata Management: levies@qbsmanagement.com.au

\* ~ received by"

means received by the body corporates bank account. Payments made to an agent are not received by the body corporate until transferred to the body corporates bank account.





10 KURRAJONG AVENUE

ATHELSTONE SA 5076

հվիրերենիկիրիդեղություններիներինություններ

THE VOSNAKIS FAMILY SUPERANNUATION FUND

NAB Tailored Home Loan For further information call the Business Servicing Team on 13 10 12

#### Account Balance Summary

| Opening balance | \$171,794.70 | Dr            |
|-----------------|--------------|---------------|
| Total credits   | \$12,234.42  |               |
| Total debits    | \$5,081.11   |               |
| Closing balance | \$164,641.39 | $\mathbf{Dr}$ |

Statement starts 25 May 2021 Statement ends 24 November 2021

Available Redraw \$1,866.86

#### **Outlet** Details

Unley 260 Unley Rd, Unley SA 5061

.

047/000356

#### Account Details

ę

| VOSNAKIS INVESTM | IENTS 2 PTY LTI | ) ATF | THE | VOSNAKIS |
|------------------|-----------------|-------|-----|----------|
| FAMILY SUPERANN  | UATION FUND     |       |     |          |
| BSB number       | 085-458         |       |     |          |
| Account number   | 14-700-3249     |       |     |          |

#### Offset Account Details

No offset account linked

| Transaction |   |        |   |                   |
|-------------|---|--------|---|-------------------|
| Date        |   | bits   | Credits   | Balance           |
| 25 May 2021 |   |        |   | 171,794.70 Dr     |
| 25 May 2021 | Please Note Your Current Debit Interest Rate Is 5.97%                     |        |   | 171,794.70 Di     |
| 31 May 2021 | Debit Interest This Financial Year To Date \$9,670.39                     |        |   |                   |
| ,           | Interest Charged  | 2.40   |   |                   |
|             | Loan Service Fee  | 8.00   | an ar a a an ar bil an a'n car c'r c'r a'n yn hyn a'r ran a | 172,675.10 Di     |
| 1 Jun 2021  |   |        |   | 1-0 (0 ( 0) )     |
|             | 068523  |        | 2,039.07  | 170,636.03 D      |
| 30 Jun 2021 | Debit Interest This Financial Year To Date \$10,508.01                    |        |   |                   |
|             | Interest Charged  |        |   | 1 - 1 - 1 - 1 - 1 |
| 2 T 1 2021  | Loan Service Fee  | 8.00   |   | 171,481.65 D      |
| 2 Jul 2021  | •   |        | 2 020 07  |                   |
| 20 T L 2021 |   | •••••  | 2,039.07  | 169,442.58 D      |
| 30 Jul 2021 | Debit Interest This Financial Year To Date \$832.10                       |        |   |                   |
|             | Interest Charged  |        |   |                   |
| 2 4         | Loan Service Fee  | 8.00   |   | 170,282.68 D      |
| 3 Aug 2021  |   |        | 2 0 20 0 7  |                   |
| 21 A 2021   |   | •••••• | 2,039.07  | 168,243.61 D      |
| 31 Aug 2021 | Debit Interest This Financial Year To Date \$1,714.02                     |        |   |                   |
|             | Interest Charged  |        |   | 1 40 100 50 5     |
| 2 6 2021    | Loan Service Fee  | 8.00   |   | 169,133.53 D      |
| 2 Sep 2021  |   |        | 2 020 07  | LCT AD L LC D     |
| 30 Sep 2021 | 068523  |        | 2,039.07  | 167,094.46 D      |
| 50 Sep 2021 | Debit Interest This Financial Year To Date \$2,534.59<br>Interest Charged | 0 F7   |   |                   |
|             | Loan Service Fee  |        |   | 167 032 02 15     |
| 5 Oct 2021  |   | 0.00   |   | 167,923.03 D      |
| 5 000 2021  | 068523  |        | 2 020 07  | 165 992 06 D      |
| 29 Oct 2021 | Debit Interest This Financial Year To Date \$3,323.09                     | •••••• | 2,039.07  | 165,883.96 D      |
| 25 000 2021 | Interest Charged  | P = A  |   |                   |
|             | Loan Service Fee  |        |   | 166 (90.46 1)     |
| 3 Nov 2021  |   | 0.00   |   | 166,680.46 D      |
| 5 1107 2021 | on the mortgaged property at all times for at least the full              |        |   |                   |
|             | Carried forward   |        |   | 166,680.46 D      |
| <u> </u>    |   |        |   | 100,000.10 D      |

328/16/01/\\\$000356/S000541\_I001081

• \*



10 KURRAJONG AVENUE ATHELSTONE SA 5076

ել[[ըհլիել][[[իլիլիդորը4ր]ը[[վրվե]իհոսըո4րդհուն

THE VOSNAKIS FAMILY SUPERANNUATION FUND

#### Account Balance Summary

| Total debits    | \$4,877,22   |    |
|-----------------|--------------|----|
|                 | A . 077 30   |    |
| Total credits   | \$12,234.42  |    |
| Opening balance | \$164,641.39 | Dr |

Statement starts 25 November 2021 Statement ends 24 May 2022

\$3,650.36

Available Redraw

| Outlet | Details |
|--------|---------|
|        |         |

Unlev 260 Unley Rd, Unley SA 5061

047/000367

#### Account Details

| VOSNAKIS INVESTM | IENTS 2 P | TY LTD | ATF | THE | VOSNAKIS |
|------------------|-----------|--------|-----|-----|----------|
| FAMILY SUPERANN  | UATION F  | TUND   |     |     |          |
| BSB number       | 085-458   |        |     |     |          |
| Account number   | 14-700-32 | .49    |     |     |          |

#### Offset Account Details

No offset account linked

| Transaction | •   |             |              |
|-------------|---|-------------|--------------|
| Date        | Particulars Deb   | its Credits | Balance      |
|             | Brought forward   |             | 164,641.39 D |
|             | Please Note Your Current Debit Interest Rate Is 5.97%     |             | 164,641.39 D |
| 30 Nov 2021 |   |             |              |
|             | Interest Charged  | 10          |              |
|             | Loan Service Fee  | )0          | 165,512.79 D |
| 3 Dec 2021  | Mt Creek Instalmen Harry Vosnakis<br>068523               |             |              |
|             |   | 2,039.07    | 163,473.72 D |
| 31 Dec 2021 | Debit Interest This Financial Year To Date \$5,016.37     |             |              |
|             | Interest Charged  |             |              |
|             | Loan Service Fee  | 00          | 164,311.60 D |
| 5 Jan 2022  | Mt Creek Instalmen Harry Vosnakis                         |             |              |
|             | 068523  |             | 162,272.53 D |
| 31 Jan 2022 | Debit Interest This Financial Year To Date \$5,840.82     |             |              |
|             | Interest Charged  |             |              |
|             | Loan Service Fee  | 00          | 163,104.98 D |
| 3 Feb 2022  | Mt Creek Instalmen Harry Vosnakis                         |             |              |
|             | 068523  |             | 161,065.91 D |
| 28 Feb 2022 | Debit Interest This Financial Year To Date \$6,579.46     | •           |              |
|             | Interest Charged  |             |              |
|             | Loan Service Fee  | 00          | 161,812.55 D |
| 3 Mar 2022  | Mt Creek Instalmen Harry Vosnakis                         |             |              |
|             | 068523  |             | 159,773.48 D |
| 1 Mar 2022  | Debit Interest This Financial Year To Date \$7,390.58     |             | •            |
|             | Interest Charged 811.                                     | 12          |              |
|             | Loan Service Fee  | 00          | 160,592.60 D |
| 29 Apr 2022 | Debit Interest This Financial Year To Date \$8,152.31     |             |              |
|             | Interest Charged  | 73          |              |
|             |   | 00          | 161,362.33 D |
| 2 May 2022  | Installmemt Harry Vosnakis                                |             |              |
|             | 068523  |             | 159,323.26 D |
| 3 May 2022  | Mt Creek Instalmen Harry Vosnakis                         |             |              |
|             | 068523  |             | 157,284.19 D |
| 6 Mav 2022  | Please Note From 13 May 2022 Your Debit Int Rate Is 6.22% |             | 157,284.19 D |



Statement number 20

1801001/1F\$00037/3200034/10/91/FF1

National Australia Bank Limited ABN 12 004 044 937 AFSL and Australian Credit Licence 230686 A.

Ċ,

Page 1 of 2

₹ ` .



NAB Tailored Home Loan For further information call the Business Servicing Team on 13 10 12

# 

#### 

#### Account Balance Summary

| Opening balance | \$157,284.19 | Dr |
|-----------------|--------------|----|
| Total credits   | \$12,234.42  |    |
| Total debits    | \$5,700.62   |    |
| Closing balance | \$150,750.39 | Dr |

Statement starts 25 May 2022 Statement ends 24 November 2022

Available Redraw \$5,210.52

#### **Outlet Details**

Unley 260 Unley Rd, Unley SA 5061

#### Account Details

| VOSNAKIS INVESTM<br>FAMILY SUPERANN |          |      | ATF | THE | VOSNAKIS |
|-------------------------------------|----------|------|-----|-----|----------|
| BSB number                          | 085-458  |      |     |     |          |
| Account number                      | 14-700-: | 3249 |     |     |          |

#### Offset Account Details

No offset account linked

| Transaction | Details   | ÷        |  |               |
|-------------|---|----------|--|---------------|
| Date        | Particulars   | Debits   | Credits  | Balance       |
| 25 May 2022 | Brought forward   |          |  | 157,284.19 Dr |
| 25 May 2022 | Please Note Your Current Debit Interest Rate Is 6.22%     |          |  | 157,284.19 Dr |
| 31 May 2022 | Debit Interest This Financial Year To Date \$8,997.26     |          |  |               |
|             | Interest Charged  |          |  |               |
|             | Loan Service Fee  | 8.00     | ويتارين والمركبة فالمساولين ويرابع والمعاونين والمنافر والمعاور والمعاور والمنافر والم | 158,137.14 Dr |
| 2 Jun 2022  | Mt Creek Instalmen Harry Vosnakis                         |          |  |               |
|             | 068523  |          | 2,039.07   | 156,098.07 Dr |
|             | Please Note From 17 Jun 2022 Your Debit Int Rate Is 6.72% |          |  | 156,098.07 Dr |
| 30 Jun 2022 | Debit Interest This Financial Year To Date \$9,823.78     |          |  |               |
|             | Interest Charged  |          |  |               |
|             | Loan Service Fee  | 8.00     |  | 156,932.59 Dr |
| 4 Jul 2022  | Mt Creek Instalmen Harry Vosnakis                         |          |  |               |
|             | 068523  |          | 2,039.07   | 154,893.52 Dr |
| 18 Jul 2022 | Please Note From 15 Jul 2022 Your Debit Int Rate Is 7.22% |          |  | 154,893.52 Dr |
| 29 Jul 2022 | Debit Interest This Financial Year To Date \$858.21       |          |  |               |
|             | Interest Charged  |          |  |               |
|             | Loan Service Fee  | 8.00     |  | 155,759.73 Dr |
| 2 Aug 2022  | Mt Creek Instalmen Harry Vosnakis                         |          | _  |               |
|             | 068523  | ••••••   | 2,039.07   | 153,720.66 Dr |
|             | Please Note From 12 Aug 2022 Your Debit Int Rate Is 7.72% |          |  | 153,720.66 Dr |
| 31 Aug 2022 | Debit Interest This Financial Year To Date \$1,903.27     |          |  |               |
|             | Interest Charged 1,                                       |          |  |               |
| 2.0. 2022   | Loan Service Fee  | 8.00     |  | 154,773.72 Dr |
| 2 Sep 2022  | Mt Creek Instalmen Harry Vosnakis                         |          |  |               |
| 10 0        | 068523  | •••••••• | 2,039.07   | 152,734.65 Dr |
|             | Please Note From 16 Sep 2022 Your Debit Int Rate Is 8.22% |          |  | 152,734.65 Dr |
| 50 Sep 2022 | Debit Interest This Financial Year To Date \$2,902.56     |          |  |               |
|             | Interest Charged  |          |  |               |
| 4 Oct 2022  | Loan Service Fee  | 8.00     |  | 153,741.94 Dr |
| n Oct 2022  | Mt Creek Instalmen Harry Vosnakis                         |          |  |               |
| 17 0-+ 2022 | 068523  | •••••    | 2,039.07   | 151,702.87 Dr |
| 17 Oct 2022 | Please Note From 14 Oct 2022 Your Debit Int Rate Is 8.47% |          |  | 151,702.87 Dr |
|             | Carried forward .   |          |  | 151,702.87 Dr |

#### Statement number 21

National Australia Bank Limited ABN 12 004 044 937 AFSL and Australian Credit Licence 230686

## **Commonwealth**Bank

Commonwealth Bank of Australia ABN 48 123 123 124 AFSL and Australian credit licence 234945

## 

MR AND MRS VOSNAKIS 10 KURRAJONG AVE ATHELSTONE SA 5076 047

# Your Statement

| Statement 39          | (Page 1 of 2)            |
|-----------------------|--------------------------|
| Account Number        | 06 5163 10207864         |
| Statement<br>Period 1 | Jul 2021 - 30 Sep 2021   |
| Closing Balance       | \$1,465.21 CR            |
| Enquiries             | 13 1998                  |
| (24 hou               | rs a day, 7 days a week) |



## **Business Online Saver**

Name: HARRY VOSNAKIS AND TINA VOSNAKIS ITF THE VOSNAKIS FAMILY SUPERANNUATION FUND

Note: Have you checked your statement today? It's easy to find out more information about each of your transactions by logging on to the CommBank App or NetBank. Should you have any questions on fees or see an error please contact us on the details above. Cheque proceeds are available when cleared.

The date of transactions shown here may be different on your other transaction lists (for example, the transaction list that appears on the CommBank app).

| Date Transaction   | Debit Credit | Balance       |
|--|--------------|---------------|
| 01 Jul 2021 OPENING BALANCE  |              | \$921.28 CR   |
| 01 Jul Direct Credit 528554 Ocean Property G<br>07 2 Photinia Cres | 1,339.12     | \$2,260.40 CR |
| 01 Jul Transfer to xx7856 CommBank app                             |              |               |
| Mt creek inst  | 2,039.07     | \$221.33 CR,  |
| 16 Jul Direct Credit 528554 Ocean Property G<br>07 2 Photinia Cres | 913.37       | \$1,134.70 CR |
| 27 Jul Transfer to xx7856 CommBank app<br>Strata payment           | 692.24       | \$442.46 CR   |
| 27 Jul Transfer to xx7856 CommBank app<br>Water rates              | 259.18       | \$183.28 CR   |
| 02 Aug Direct Credit 528554 Ocean Property G<br>07 2 Photinia Cres | 956.96       | \$1,140.24 CR |
| 02 Aug Transfer From HARRY VOSNAKIS<br>CREDIT TO ACCOUNT           | 1,000.00     | \$2,140.24 CR |
| 02 Aug Transfer to xx7856 CommBank app<br>Mt Creek instalmnt       | 2,039.07     | \$101.17 CR   |
| 16 Aug Direct Credit 528554 Ocean Property G<br>07 2 Photinia Cres | 913.37       | \$1,014.54 CR |
| 01 Sep Direct Credit 528554 Ocean Property G<br>07 2 Photinia Cres | 576.37       | \$1,590.91 CR |
| 01 Sep Transfer From HARRY VOSNAKIS<br>My Creek                    |              |               |
| Value Date: 02/09/2021   | 1,000.00     | \$2,590.91 CR |
| 01 Sep Transfer to xx7856 CommBank app<br>Mt Creek installme       |              |               |
| Value Date: 02/09/2021   | 2,039.07     | \$551.84 CR   |

\*#\* 9186.22983.1.1 ZZ258R3 0303 SL.R3.S913.D273.D V06.00.33

| Statement 39   | (Page 2 of 2)    |
|----------------|------------------|
| Account Number | 06 5163 10207864 |
|                |                  |

•

| Date Tr   | ansaction   |   |          |   | Debit Gred    | lit | Balance         |
|-----------|---|---|----------|---|---------------|-----|-----------------|
|           | rect Credit 528554 Ocean Prope<br>2 Photinia Cres | rty G   |          |   | 913.:         | 37  | \$1,465.21 CR   |
| 30 Sep 20 | 21 CLOSING BALANCE                                |   |          |   |               |     | \$1,465.21 CR   |
|           | Opening balanc                                    | e - Tota  | I debits | + | Total credits | =   | Closing balance |
|           | \$921.28 C  | R \$  | 7,068.63 |   | \$7,612.56    |     | \$1,465.21 CR   |
| Your C    | redit Interest Rate Su                            | ummary  |          |   |               |     |                 |
| Date      | Balance   | Standard<br>Credit<br>Interest<br>Rate<br>(p.a.)# | 90.7M    |   |               |     |                 |
| 30 Sep    | Less than \$10,000.00                             | 0.00%   |          |   |               |     |                 |

#If your pricing is linked to the Reserve Bank of Australia's target cash rate, the interest rate will fluctuate with the cash rate movements. Note. Interest rates are effective as at the date shown but are subject to change.

•

## **Conmonwealth**Bank

Commonwealth Bank of Australia ABN 48 123 123 124 AFSL and Australian credit licence 234945

## 

047

MR AND MRS VOSNAKIS 10 KURRAJONG AVE ATHELSTONE SA 5076

# Your Statement

| Statement 40          | (Page 1 of 2)             |
|-----------------------|---------------------------|
| Account Numbe         | r 06 5163 10207864        |
| Statement<br>Period 1 | Oct 2021 - 31 Dec 2021    |
| Closing Balance       | \$1,178.36 CR             |
| Enquiries             | 13 1998                   |
| -                     | urs a day, 7 days a week) |



## **Business Online Saver**

Name: HARRY VOSNAKIS AND TINA VOSNAKIS ITF THE VOSNAKIS FAMILY SUPERANNUATION FUND

Note: Have you checked your statement today? It's easy to find out more information about each of your transactions by logging on to the CommBank App or NetBank. Should you have any questions on fees or see an error please contact us on the details above. Cheque proceeds are available when cleared.

| Date Transaction   | Debit    | Credit  | Balance       |
|--|----------|---|---------------|
| 01 Oct 2021 OPENING BALANCE  |          |   | \$1,465.21 CR |
| 01 Oct Direct Credit 528554 Ocean Property G<br>07 2 Photinia Cres |          | 1,339.12  | \$2,804.33 CR |
| 04 Oct Transfer to xx7856 CommBank app<br>Mt Creek                 | 2,039.07 | unter 18 annuar ann an ann an an ann an 18 18 18 18 18 18 | \$765.26 CR   |
| 13 Oct Transfer From HARRY VOSNAKIS<br>CREDIT TO ACCOUNT           |          | 1,000.00  | \$1,765.26 CR |
| 13 Oct Transfer to xx7856 CommBank app<br>Council rates            | 1,171.30 |   | \$593.96 CR   |
| 15 Oct Direct Credit 528554 Ocean Property G<br>07 2 Photinia Cres |          | 913.37  | \$1,507.33 CR |
| 19 Oct Transfer to xx7856 CommBank app<br>Strata                   | 1,403.94 |   | \$103.39 CR   |
| 01 Nov Direct Credit 528554 Ocean Property G<br>07 2 Photinia Cres |          | 985.70  | \$1,089.09 CR |
| 02 Nov Transfer to xx7856 CommBank app<br>Water rates              | 252.70   |   | \$836.39 CR   |
| 02 Nov Transfer From HARRY VOSNAKIS<br>Mt Creek instalment         |          | 1,500.00  | \$2,336.39 CR |
| 02 Nov Transfer to xx7856 CommBank app                             | 2,039.07 |   | \$297.32 CR   |
| 15 Nov Direct Credit 528554 Ocean Property G<br>07 2 Photinia Cres |          | 913.37  | \$1,210.69 CR |
| 01 Dec Direct Credit 528554 Ocean Property G<br>07 2 Photinia Cres |          | 93.37   | \$1,304.06 CR |
| 02 Dec Transfer From HARRY VOSNAKIS<br>CREDIT TO ACCOUNT           |          | 1,000.00  | \$2,304.06 CR |
| 02 Dec Transfer to xx7856 CommBank app<br>Installmemt              | 2,039.07 |   | \$264.99 CR   |

| Statement 40   | (Page 2 of 2)    |
|----------------|------------------|
| Account Number | 06 5163 10207864 |
|                |                  |

| Date Tr      | ansaction  |  |                     |   | Debit Cre     | edit | Balance                |
|--------------|--|--|---------------------|---|---------------|------|------------------------|
|              | ect Credit 528554 Ocean Prope<br>2 Photinia Cres | ty G   |                     |   | 913           | 3.37 | \$1,178.36 CR          |
| 31 Dec 202   | 21 CLOSING BALANCE                               |  |                     |   |               |      | \$1,178.36 CR          |
|              | Opening balanc                                   | e - T  | ot <b>ai</b> debits | + | Total credits | =    | <b>Closing balance</b> |
|              | \$1,465.21 C                                     | R  | \$8,945.15          |   | \$8,658.30    |      | \$1,178.36 CR          |
| Your C       | redit Interest Rate Si                           | Immary   |                     |   |               |      |                        |
| <b>D</b> _+- | Delemen  | C1   | t                   |   |               |      |                        |
| Date         | Balance  | Standar<br>Credit<br>Interest<br>Rate<br>(p.a.)# |                     |   |               |      |                        |

#If your pricing is linked to the Reserve Bank of Australia's target cash rate, the interest rate will fluctuate with the cash rate movements. Note. Interest rates are effective as at the date shown but are subject to change.

#### Important Information:

We try to get things right the first time – but if we don't, we'll do what we can to fix it. You can fix most problems simply by contacting us. Write to: CBA Group Customer Relations, Reply Paid 41, Sydney NSW 2001 Tell us online: <u>commbank.com.au/support/compliments-and-complaints.html</u> Call: 1800 805 605 (free call)

You can also contact the Australian Financial Complaints Authority, AFCA, an independent external dispute resolution body approved by ASIC - time limits may apply, visit AFCA, afca.org.au, website for more information. Write to: Australian Financial Complaints Authority, GPO Box 3, Melbourne VIC 3001 Email: <u>info@afca.org.au</u> Call: 1800 931 678, free call Monday to Friday 9am– 5pm, AEST

| Comm | <b>O</b> I | TW | ea | Kh | Bank |
|------|------------|----|----|----|------|
|      |            |    |    |    |      |

Commonwealth Bank of Australia ABN 48 123 123 124 AFSL and Australian credit licence 234945

047

MR AND MRS VOSNAKIS 10 KURRAJONG AVE ATHELSTONE SA 5076

# Your Statement

| Statement 41             | (Page 1 of 2)         |
|--------------------------|-----------------------|
| Account Number           | 06 5163 10207864      |
| Statement<br>Period 1 Ja | in 2022 - 31 Mar 2022 |
| Closing Balance          | \$1,025.14 CR         |
| Enquiries                | 13 1998               |
| (24 hours                | a day, 7 days a week) |



\*#\* 14143.34693.1.1 ZZ258R3 0303 SL.R3.S912.D090.O V06.00.35

## **Business Online Saver**

Name: HARRY VOSNAKIS AND TINA VOSNAKIS ITF THE VOSNAKIS FAMILY SUPERANNUATION FUND

Note: Have you checked your statement today? It's easy to find out more information about each of your transactions by logging on to the CommBank App or NetBank. Should you have any questions on fees or see an error please contact us on the details above. Cheque proceeds are available when cleared.

| Date   | Transaction   | Debit                                    | Credit           | Balance       |
|--------|---|--|------------------|---------------|
| 01 Jan | 2022 OPENING BALANCE  |  |                  | \$1,178.36 CR |
| 04 Jan | Direct Credit 528554 Ocean Property G<br>07 2 Photinia Cres |  | 1,372.12         | \$2,550.48 CR |
| 04 Jan | Transfer to xx7856 CommBank app<br>Installmemt              | 2,039.07                                 |                  | \$511.41 CR   |
| 17 Jan | Direct Credit 528554 Ocean Property G<br>07 2 Photinia Cres |  | 454.62           | \$966.03 CR   |
| 18 Jan | Transfer to xx7856 CommBank app<br>Water rates              | 300.00                                   |                  | \$666.03 CR   |
| 01 Feb | Direct Credit 528554 Ocean Property G<br>07 2 Photinia Cres |  | 1,512.73         | \$2,178.76 CR |
| 02 Feb | Transfer to xx7856 CommBank app<br>Installmemt              | 2,039.07                                 |                  | \$139.69 CR   |
| 15 Feb | Direct Credit 528554 Ocean Property G<br>07 2 Photinia Cres |  | 400.07           | \$539.76 CR   |
| 01 Mai | Direct Credit 528554 Ocean Property G<br>07 2 Photinia Cres |  | 950.07           | \$1,489.83 CR |
| 02 Mar | Transfer From HARRY VOSNAKIS<br>CREDIT TO ACCOUNT           |  | 1,000.00         | \$2,489.83 CR |
| 02 Mai | Transfer to xx7856 CommBank app<br>Installmemt              | 2,039.07                                 |                  | \$450.76 CR   |
| 15 Mai | Direct Credit 528554 Ocean Property G<br>07 2 Photinia Cres |  | 950.07           | \$1,400.83 CR |
| 30 Mai | Transfer From HARRY VOSNAKIS<br>My Creek                    | na na mana ana ana ana ana ana ana ana a | 5,500.00         | \$6,900.83 CR |
| 30 Mai | Transfer to xx7856 CommBank app<br>Strata payment           | 4,362.64                                 | 97.1697 "Notana" | \$2,538.19 CR |
| 30 Mai | Transfer to xx7856 CommBank app<br>Council rates            | 1,190.00                                 |                  | \$1,348.19 CR |

| Statement 41   | (Page 2 of 2)    |
|----------------|------------------|
| Account Number | 06 5163 10207864 |
|                |                  |

| Date Tr   | ansaction                                     |   |   | Debit Crea    | lit           | Balance                |
|---|---|---|---|---------------|---------------|------------------------|
| 30 Mar Transfer to xx7856 CommBank app<br>Water rates |   | 323.05  |   |               | \$1,025.14 CR |                        |
| 31 Mar 202  | 22 CLOSING BALANCE                            |   |   |               |               | \$1,025.14 CR          |
|   | Opening balanc                                | e - Total debit:                                  | + | Total credits | =             | <b>Closing balance</b> |
|   | \$1,178.36 C                                  | R \$12,292.90                                     | ) | \$12,139.68   |               | \$1,025.14 CR          |
| Your C  | redit Interest Rate Si                        | ummary  |   |               |               |                        |
| Date  | Balance                                       | Standard<br>Credit<br>Interest<br>Rate<br>(p.a.)# |   |               |               |                        |
| 31 Mar  | Less than \$10,000.00<br>\$10,000.00 and over | 0.00%<br>0.01%                                    |   |               |               |                        |

#If your pricing is linked to the Reserve Bank of Australia's target cash rate, the interest rate will fluctuate with the cash rate movements. Note. Interest rates are effective as at the date shown but are subject to change.

#### Important Information:

We try to get things right the first time – but if we don't, we'll do what we can to fix it. You can fix most problems simply by contacting us. Write to: CBA Group Customer Relations, Reply Paid 41, Sydney NSW 2001 Tell us online: <u>commbank.com.au/support/compliments-and-complaints.html</u> Call: 1800 805 605 (free call)

You can also contact the Australian Financial Complaints Authority, AFCA, an independent external dispute resolution body approved by ASIC - time limits may apply, visit AFCA, afca.org.au, website for more information. Write to: Australian Financial Complaints Authority, GPO Box 3, Melbourne VIC 3001 Email: <u>info@afca.org.au</u> Call: 1800 931 678, free call Monday to Friday 9am– 5pm, AEST

## **Commonwealth**Bank

Commonwealth Bank of Australia ABN 48 123 123 124 AFSL and Australian credit licence 234945

## 

047

MR AND MRS VOSNAKIS 10 KURRAJONG AVE ATHELSTONE SA 5076

# Your Statement

| Statement 42              | (Page 1 of 2)         |
|---------------------------|-----------------------|
| Account Number            | 06 5163 10207864      |
| Statement<br>Period 1 Apr | 2022 - 30 Jun 2022    |
| Closing Balance           | \$2,160.65 CR         |
| Enquiries                 | 13 1998               |
| (24 hours a               | a day, 7 days a week) |



2845.5711.1.1 ZZ258R3 0303 SL.R3.S913.D181.O V06.00.35

\*

## **Business Online Saver**

Name: HARRY VOSNAKIS AND TINA VOSNAKIS ITF THE VOSNAKIS FAMILY SUPERANNUATION FUND

Note: Have you checked your statement today? It's easy to find out more information about each of your transactions by logging on to the CommBank App or NetBank. Should you have any questions on fees or see an error please contact us on the details above. Cheque proceeds are available when cleared.

| Date Transaction   |  | Debit   | Credit   | Balance                |
|--|--|---|----------|------------------------|
| 01 Apr 2022 OPENING BALANCE  |  | , 1999-901 g. c. g. |          | \$1,025.14 CR          |
| 01 Apr Direct Credit 528554 Ocean Property G<br>07 2 Photinia Cres |  |   | 950.07   | \$1,975.21 CR          |
| 04 Apr Transfer From HARRY VOSNAKIS<br>CREDIT TO ACCOUNT           | udalantahan tarapatan kanan kanan tarapatahan kanan tarapatah kanan kanan kanan kanan kanan kanan kanan kanan k    | ususassasaan ahaa ahaa ahaa ahaa ahaa ahaa              | 500.00   | \$2,475.21 CR          |
| 04 Apr Transfer to xx7856 CommBank app<br>Installmemt              | na da fan a ser de antes en a<br> | 2,039.07  |          | \$436.14 CR            |
| 19 Apr Direct Credit 528554 Ocean Property G<br>07 2 Photinia Cres | 1999-1999-1999-1999-1999-1999-1999-199   |   | 950.07   | \$1,386.21 CR          |
| 02 May Transfer From HARRY VOSNAKIS<br>CREDIT TO ACCOUNT           |  |   | 1,000.00 | \$2,386.21 CR          |
| 02 May Transfer to xx7856 CommBank app                             |  | 1,100.00  |          | \$1,286.21 CR          |
| 02 May Transfer to xx7856 CommBank app                             |  | 1,000.00  |          | \$286.21 CR            |
| 02 May Direct Credit 528554 Ocean Property G<br>07 2 Photinia Cres |  |   | 950.07   | \$1,236.28 CR          |
| 16 May Direct Credit 528554 Ocean Property G<br>07 2 Photinia Cres |  |   | 1,063.30 | \$2,299.58 CR          |
| 01 Jun Direct Credit 528554 Ocean Property G<br>07 2 Photinia Cres |  |   | 1,427.17 | \$3,726.75 CR          |
| 01 Jun Transfer to xx7856 CommBank app<br>Installmemt              |  | 2,039.07  |          | \$1,687.68 CR          |
| 15 Jun Direct Credit 528554 Ocean Property G<br>07 2 Photinia Cres | nnte fan en de fan d    |   | 472.97   | \$2,160.65 CR          |
| 30 Jun 2022 CLOSING BALANCE  |  |   |          | \$2,160.65 CR          |
| Opening balance  | - Total debits   | ≁ Total c   | redits = | <b>Closing balance</b> |
| \$1,025.14 CR  | \$6,178.14   | \$7,3   | 313.65   | \$2,160.65 CR          |

| St | atement 42   | (Page 2 of 2)    |
|----|--------------|------------------|
| Ac | count Number | 06 5163 10207864 |
|    |              |                  |

#### Your Credit Interest Rate Summary Date Balance Standard Credit Interest Rate (p.a.)# 0.00% 30 Jun Less than \$10,000.00 \$10,000.00 and over 0.20%

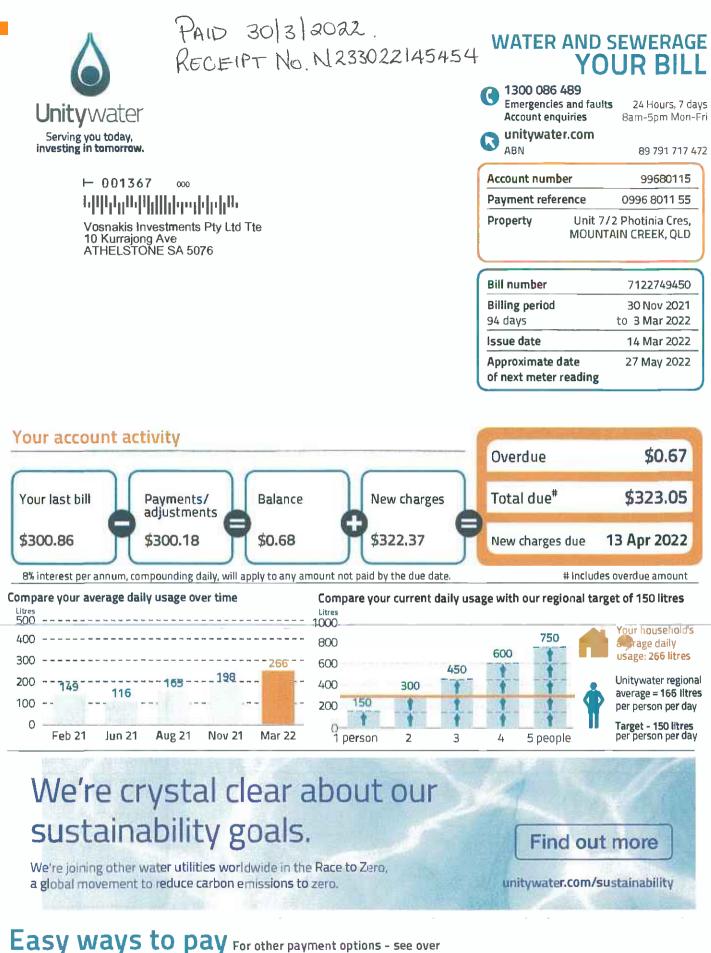
#if your pricing is linked to the Reserve Bank of Australia's target cash rate, the interest rate will fluctuate with the cash rate movements. Note, Interest rates are effective as at the date shown but are subject to change.

#### **Important Information:**

We try to get things right the first time - but if we don't, we'll do what we can to fix it. You can fix most problems simply by contacting us. Write to: CBA Group Customer Relations, Reply Paid 41, Sydney NSW 2001 Tell us online: commbank.com.au/support/compliments-and-complaints.html Call: 1800 805 605 (free call)

You can also contact the Australian Financial Complaints Authority, AFCA, an independent external dispute resolution body approved by ASIC - time limits may apply, visit AFCA, afca.org.au, website for more information. Write to: Australian Financial Complaints Authority, GPO Box 3, Melbourne VIC 3001 Email: info@afca.orq.au

Call: 1800 931 678, free call Monday to Friday 9am- 5pm, AEST



#### BPAY' Biller Code: 130393 Ref: 0996 8011 55

><

Contact your bank or financial institution to pay from your cheque, savings, debit, credit card or transaction account. Find out more at bpay.com.au Registered to BPAY Pty Ltd ABN 69 079 137 518



Direct Debit Login to My Account at unitywater.com to set up automatic payments from your bank account or credit card or

call us for assistance.

## Smooth**Pay**

Smooth out your bill payments across the year with regular fortnightly or monthly payments, interest free. Find out more at unitywater.com/smoothpay

## Your account details



#### 8am-5pm Mon-Fri

| Water meter details | 1 kilolitre (kL) = 1000 litres (L) |
|---------------------|------------------------------------|
|---------------------|------------------------------------|

| Meter ID      | Previous<br>read date | Previous<br>reading<br>(kL) | Current<br>read date | Current<br>reading<br>(kL) | Usage<br>(kL) | No. of<br>days | Average<br>daily<br>usage (L) |
|---------------|-----------------------|-----------------------------|----------------------|----------------------------|---------------|----------------|-------------------------------|
| ABE39156      | 29 Nov 21             | 984                         | 3 Mar 22             | 1009                       | 25            | 94             | 266.0                         |
|               |                       | Total                       | water usage          |                            | 25            | 94             | 266.0                         |
| Total sewerag | e usage (waste        | and greywat                 | er) = 90% of wa      | ter usage                  | 22.50         | 94             | 239.4                         |

## Activity since last bill

| Last bill         \$300.7           Payments / adjustments         8           8 Jan 2022         Interest Charges 8% 39 days         \$0.7           18 Jan 2022         Interest Charges 8% 10 days         \$0.7           18 Jan 2022         CBA BPAY BPAY 18/01/2022         -\$300.7           14 Mar 2022         Interest Charges 8% 55 days         \$0.7 |
|---|
| Payments / adjustments       \$0.1         8 Jan 2022       Interest Charges 8% 39 days       \$0.1         18 Jan 2022       Interest Charges 8% 10 days       \$0.2   |
| Payments / adjustments<br>8 Jan 2022 Interest Charges 8% 39 days \$0.   |
| Payments / adjustments  |
|   |
| Last bili \$300.  |
|   |

Account balance

### Water and Sewerage Charges

Lot 7 Plan SP245222 Installation ID 223164249672

| State Bulk Water Price<br>State Govt Bulk Water  | Period<br>30 Nov 21 to 03 Mar 22 | kL/day<br>0.2660 |  | x Price/kL<br>\$3.231 | \$80.78 |  |
|--|----------------------------------|------------------|--|-----------------------|---------|--|
| This is how much Unitywater pays to purchase water from the State Government, and is passed on to customers at cost. |                                  |                  |  |                       |         |  |
| Unitywater (local government distributor-retailer price)   |                                  |                  |  |                       |         |  |

| New water and sewerage charg  | es   |                            |                       |                                   | \$322.37                  |
|---|--|----------------------------|-----------------------|-----------------------------------|---------------------------|
|   |  | Sev                        | Water si<br>verage si |                                   | \$166.17<br>\$156.20      |
| Fixed Access Charges<br>Water Access 20mm<br>Sewerage Access                | Period<br>30 Nov 21 to 03 Mar 22<br>30 Nov 21 to 03 Mar 22 | x No.<br>1<br>1            | x Daγs<br>94<br>94    | x Price/day<br>\$0.731<br>\$1.502 | \$68.71<br>\$141.19       |
| Variable Usage Charges<br>Water up to 822 L/day<br>Sewerage up to 740 L/day | Period<br>30 Nov 21 to 03 Mar 22<br>30 Nov 21 to 03 Mar 22 | kL/day<br>0.2660<br>0.2394 | x Days<br>94<br>94    | x Price/kL<br>\$0.667<br>\$0.667  | <b>\$16.68</b><br>\$15.01 |

#### water and sewerage charges

Total Due#= 🕦 + 😢 \$323.05 \*Includes Overdue Amount (8% interest per annum, compounding daily, is being charged \$0.67 on this amount)

#### Important information

Payment assistance If you are having difficulty paying, please call Unitywater as soon as you receive your bill and before its due date to discuss how we can help.

Changing contact details Login to My Account at unitywater.com for quick, easy changes online 24/7 or call us during business hours:

#### Pensioners

If you own and live at your property and have an eligible concession card, you may apply for a pensioner rebate. Please call Unitywater or fill out our easy online form at unitywater.com/pensioner

Credit card payments Only MasterCard and Visa are accepted. A credit card surcharge may apply to your payment. Learn more at unitywater.com/creditcard

Interest on overdue amounts Interest of 8% per annum, compounding daily, will apply to any amount not paid by the due date.

#### Water efficiency For water efficiency tips, visit

unitywater.com/water-tips

#### Interpreter service 13 14 50

当如南美口洋员时,请我也13.14.60. كمتل على الرأم (52 14 13 مندا تانون يعادية إلى بالرحم فريري. Khi han của thông nghĩ, sin gọi số 13 14 50. 유명시키 필요하신만 10 10 40 소로 알락하십니요. Cuando ascessio un interprete llanar al. 13 14 50

#### Privacy policy

We've updated our privacy policy so that we can deliver improved services with trusted partners. Visit unitywater.com/privacy

International calls + 61 7 5431 8333

unitywater.com PG Box 953 Caboolture QLD 4510 1300 086 489

## More payment options



Credit card by phone or online To make a one-off credit card (Visa or MasterCard only) payment call 1300 047 763 or go to unitywater.com. Acredit card surcharge may apply Ref: 0996 8011 55



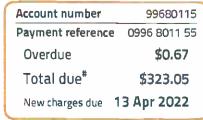
#### Cheques by mail

Send this portion with your cheque payable to: Unitywater, Locked Bag 2, Maroochydore BC QLD 4558

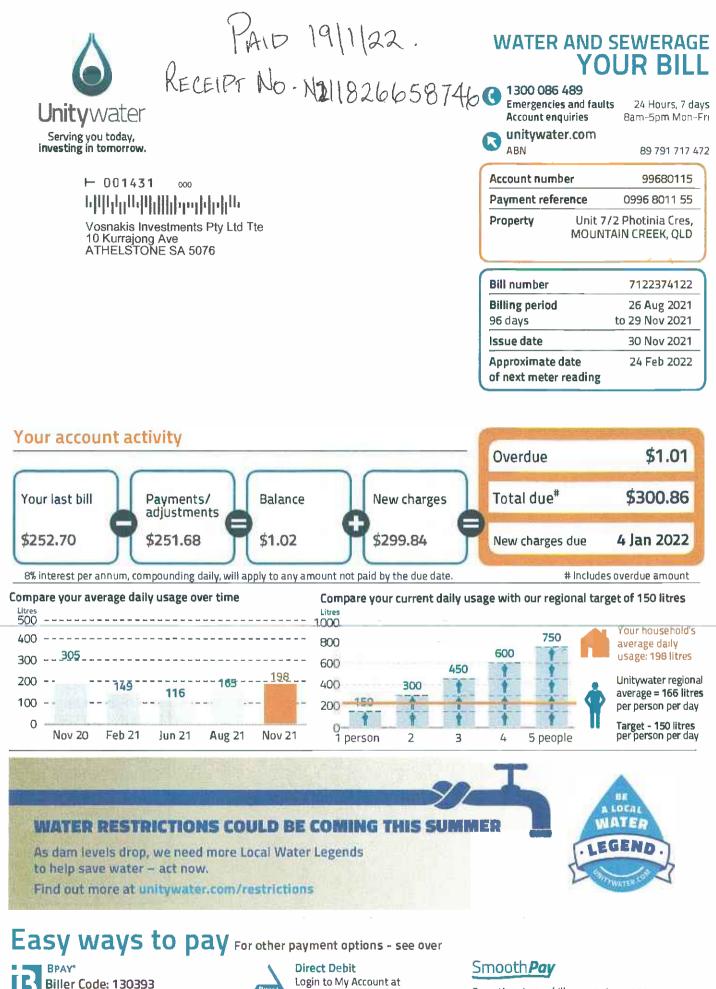


Post In person, by phone or online billpay Billpay Code: 4028 Ref: 0996 8011 55 Pay in person at any post office, call 13 18 16, or go to postbillpay.com.au

\*4028 0996801155 00032305



# Includes overdue amount



Ref: 0996 8011 55 Contact your bank or financial institution to pay from your cheque, savings, debit, credit card or transaction account. Find out more at bpay.com.au \* Registered to BPAY Pty Ltd ABN 69 079 137 518

8



Login to My Account at unitywater.com to set up automatic payments from your bank account or credit card or call us for assistance.

Smooth out your bill payments across the year with regular fortnightly or monthly payments, interest free. Find out more at unitywater.com/smoothpay

## Your account details



#### 1300 086 489 Account enduiries

8am-5pm Mon-Fri

| Water | meter | details | 1 kilolitre (kL) = 1000 litres (L) |
|-------|-------|---------|------------------------------------|
|-------|-------|---------|------------------------------------|

| Meter ID  | Previous<br>read date | Previous<br>reading<br>(kL) | Current<br>read date | Current<br>reading<br>(kL) | Usage<br>(kL) | No. of<br>days | Average<br>daily<br>usage (L) |
|---|-----------------------|-----------------------------|----------------------|----------------------------|---------------|----------------|-------------------------------|
| ABE39156  | 25 Aug 21             | 965                         | 29 Nov 21            | 984                        | 19            | 96             | 197.9                         |
|   |                       | Total                       | water usage          |                            | 19            | 96             | 197.9                         |
| Total sewerage usage (waste and greywater) = 90% of water usage |                       |                             |                      | 17.10                      | 96            | 178.1          |                               |

## Activity since last bill

| Account balance | 1                           | \$1.02    |
|-----------------|-----------------------------|-----------|
| 30 Nov 2021     | Interest Charges 8% 28 days | \$0.01    |
| 2 Nov 2021      | CBA BPAY BPAY 02/11/2021    | -\$252.70 |
| 2 Nov 2021      | Interest Charges 8% 18 days | \$1.00    |
| 15 Oct 2021     | Interest Charges 8% 37 days | \$0.01    |
| Payments / adj  | Istments                    |           |
| Last bill       |                             | \$252.70  |

## Water and Sewerage Charges

Lot 7 Plan SP245222 Installation ID 223164249672

State Bulk Water Price Period kL/day x Days x Price/kL State Govt Bulk Water 26 Aug 21 to 29 Nov 21 0.1979 96 \$3.231 \$61.39 This is how much Unitywater pays to purchase water from the State Government, and is passed on to customers at cost.

Unitywater (local government distributor-retailer price)

| New water and sewerage charg  |  |                            |                     |                                   | \$299.84                           |
|---|--|----------------------------|---------------------|-----------------------------------|------------------------------------|
|   |  | Sev                        | Water s<br>verage s |                                   | \$144.24<br>\$155.60               |
| Fixed Access Charges<br>Water Access 20mm<br>Sewerage Access                | Period<br>26 Aug 21 to 29 Nov 21<br>26 Aug 21 to 29 Nov 21 | x No.<br>1<br>1            | x Days<br>96<br>96  | x Price/day<br>\$0.731<br>\$1.502 | <b>\$70.18</b><br><b>\$144.1</b> 9 |
| Variable Usage Charges<br>Water up to 822 L/day<br>Sewerage up to 740 L/day | Period<br>26 Aug 21 to 29 Nov 21<br>26 Aug 21 to 29 Nov 21 | kL/day<br>0.1979<br>0.1781 | x Days<br>96<br>96  | \$0.667<br>\$0.667                | <b>\$12.67</b><br><b>\$</b> 11.41  |

#### Total Due#= 🕦 + 😢

includes Overdue Amount (8% interest per annum, compounding daily, is being charged. \$1.01 on this amount)

#### Important information

Payment assistance If you are having difficulty paying, please call Unitywater as soon as you receive your bill and before its due date to discuss how we can help.

Changing contact details Login to My Account at unitywater.com for quick, easy changes online 24/7 or call us during business hours.

#### Pensioners

If you own and live at your property and have an eligible concession card, you may apply for a pensioner rebate. Please call Unitywater or fill out our easy online form at unitywater.com/pensioner

#### Credit card payments

Only MasterCard and Visa are accepted. A credit card surcharge may apply to your payment. Learn more at unitywater.com/creditcard

Interest on overdue amounts Interest of 8% per annum, compounding daily, will apply to any amount not paid by the due date.

#### Water efficiency

For water efficiency tips, visit unitywater.com/water-tips

#### Interpreter service 13 14 50

当旅港要口译员时,请繁电13:14-63。

الحال على أوام 30 11 12 عندا تكون بعلمة إلى مكرجو فوروب Khi ban che thông ngôn, xin goi số 13 14 50 투여시가 Ranfi 이번 13 14 50 초로 연박해십시오. Caundo recente se laterprete flame al 13 14 50

#### Privacy policy

\$300.86

We've updated our privacy policy so that we can deliver improved services with trusted partners. Visit unitywater.com/privacy

International calls + 61 7 5431 8333

unitywater.com PO Box 953 Caboolture OLD 4510 1300 086 489

## More payment options



Credit card by phone or online To make a one-off credit card (Visa or MasterCard only) payment call 1300 047 763 or go to unitywater.com. A credit card surcharge may apply. Ref: 0996 8011 55



#### Cheques by mail

Send this portion with your cheque payable to: Unitywater, Locked Bag 2, Maroochydore BC QLD 4558



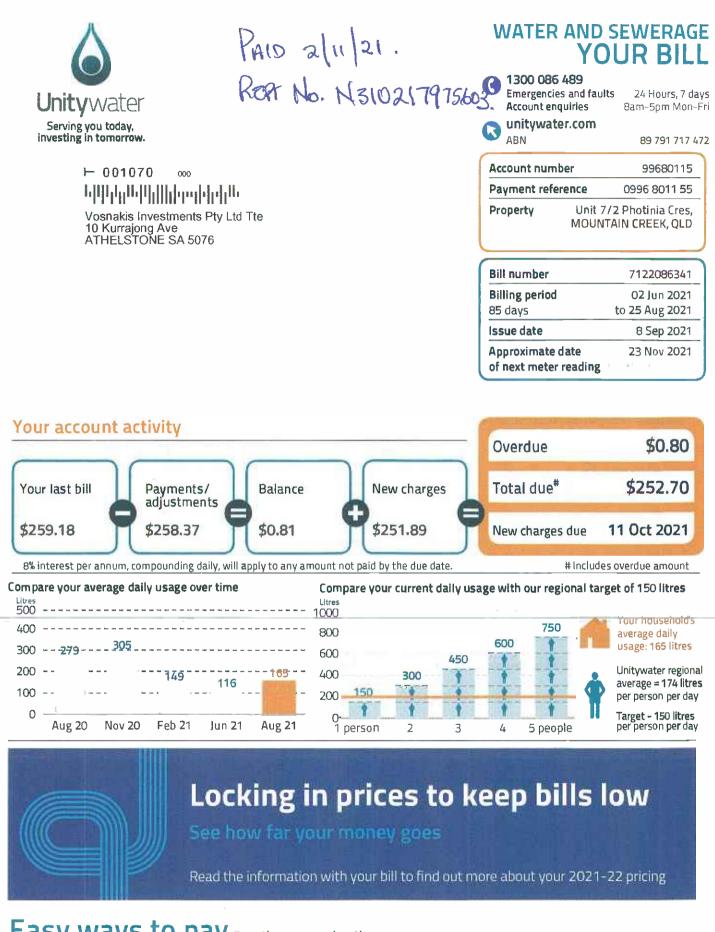
#### OPOST In person, by phone or online billpay Billpay Code: 4028 Ref: 0996 8011 55 Pay in person at any post office, call 13 18 16, or go to



\*4028.0996801155.00030086

| Account number         | 99680115     |
|------------------------|--------------|
| Payment reference      | 0996 8011 55 |
| Overdue                | \$1.01       |
| Total due <sup>#</sup> | \$300.86     |
| New charges due        | 4 Jan 2022   |

# Includes overdue amount



Easy ways to pay For other payment options - see over



35

BPAY\* Biller Code: 130393 Ref: 0996 8011 55

Contact your bank or financial institution to pay from your cheque, savings, debit, credit card or transaction account. Find out more at bpay.com.au © Registered to BPAY Pty Ltd ABN 69 079 137 518



Direct Debit

Login to My Account at unitywater.com to set up automatic payments from your bank account or credit card or call us for assistance.

## Smooth Pay

Smooth out your bill payments across the year with regular fortnightly or monthly payments, interest free. Find out more at unitywater.com/smoothpay

## Your account details



#### 1300 086 489 Account enquiries

8am-5pm Mon-Fri

| Water meter | details | 1 kilolitre (kL) = 1000 litres (L) |
|-------------|---------|------------------------------------|
|-------------|---------|------------------------------------|

| Meter ID      | Previous<br>read date | Previous<br>reading<br>(kL) | Current<br>read date | Current<br>reading<br>(kL) | Usage<br>(kL) | No. of<br>days | Average<br>daily<br>usage (L) |
|---------------|-----------------------|-----------------------------|----------------------|----------------------------|---------------|----------------|-------------------------------|
| ABE39156      | 1 Jun 21              | 951                         | 25 Aug 21            | 965                        | 14            | 85             | 164.7                         |
|               |                       | Total                       | water usage          |                            | 14            | 85             | 164.7                         |
| Total sewerag | e usage (waste        | and greywat                 | er) = 90% of wa      | ter usage                  | 12.60         | 85             | 148.2                         |

## Activity since last bill

| Account balanc | e                           | \$0.81    |
|----------------|-----------------------------|-----------|
| 8 Sep 2021     | Interest Charges 8% 42 days | \$0.01    |
| 28 Jul 2021    | CBA BPAY BPAY 27/07/2021    | -\$259.18 |
| 28 Jui 2021    | interest Charges 8% 14 days | \$0.80    |
| Payments / adj | justments                   |           |
| Last bill      |                             | \$259.18  |
|                |                             |           |

## Water and Sewerage Charges

Lot 7 Plan SP245222 Installation ID 223164249672

| State Bulk Water Price                   | Period                        | kL/day      | x Days      | x Price/kL       |             |
|--|-------------------------------|-------------|-------------|------------------|-------------|
| State Govt Bulk Water                    | 02 Jun 21 to 30 Jun 21        | 0.1647      | 29          | \$3.1 <b>2</b> 2 | \$14.91     |
| State Govt Bulk Water                    | 01 Jul 21 to 25 Aug 21        | 0.1647      | 56          | \$3.231          | \$29.80     |
| This is how much Unitywater pays to pure | hase water from the State Gov | ernment, ar | nd is passe | d on to custom   | ers at cost |

Unitywater (local government distributor-retailer price)

|        | 56<br>Water su<br>verage su          | \$1.502<br>Jbtotal   | \$84.11<br>\$115.81<br>\$136.08  |
|--------|--------------------------------------|--|--|
| 1      |                                      |  |  |
|        | 40                                   | \$11.00Z   | 243.00   |
| 1      | 70                                   | \$1.502  | \$43.56  |
| 1      | 56                                   | \$0.731  | \$40.94  |
| 1      | 29                                   | \$0.718  | \$20.82  |
| x No.  | x Days                               | x Price/day  |  |
| 0.1482 | 56                                   | \$0.667  | \$5.54   |
| 0.1482 | 29                                   |  | \$2.87   |
| 0.1647 | 56                                   | \$0.667  | \$6.15   |
| 0.1647 | 29                                   |  | \$3.19   |
| kL/day | x Days                               | x Price/kL   |  |
|        | 0.1647<br>0.1647<br>0.1482<br>0.1482 | 0.1647 29<br>0.1647 56<br>0.1482 29<br>0.1482 56<br>x No. x Days<br>1 29<br>1 56 | 0.1647 29 \$0.667<br>0.1647 56 \$0.667<br>0.1482 29 \$0.667<br>0.1482 56 \$0.667<br>x No. x Days x Price/day<br>1 29 \$0.718 |

New water and sewerage charges

#### Total Due#=①+②

\*Includes Overdue Amount (8% interest per annum, compounding daily, is being charged on this amount)

#### Important information

Payment assistance If you are having difficulty paying, please call Unitywater as soon as you receive your bill and before its due date to discuss how we can help.

Changing contact details Login to My Account at unitywater.com for quick, easy changes online 24/7 or call us during business hours.

#### Pensioners

ด

If you own and live at your property and have an eligible concession card, you may apply for a pensioner rebate. Please call Unitywater or fill out our easy online form at unitywater.com / pensioner

#### Credit card payments

Only MasterCard and Visa are accepted. A credit card surcharge may apply to your payment. Learn more at unitywater.com/creditcard

Interest on overdue amounts Interest of 8% per annum, compounding daily, will apply to any amount not paid by the due date.

#### Water efficiency

For water efficiency tips, visit unitywater.com/water-tips

#### Interpreter service 13 14 50

#### Privacy policy

\$252.70

\$0.80

We've updated our privacy policy so that we can deliver improved services with trusted partners. Visit unitywater.com/privacy

International calls + 61 7 5431 8333

unitywater.com PO Box 953 Caboolture QLD 4510 1300 086 489

## More payment options



Credit card by phone or online To make a one-off credit card (Visa or MasterCard only) payment call 1300 047 763 or go to unitywater.com. A credit card surcharge may apply. Ref: 0996 8011 55

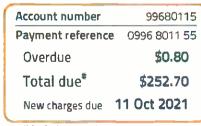


#### Cheques by mail

Send this portion with your cheque payable to: Unitywater, Locked Bag 2, Maroochydore BC QLD 4558 Drost In person, by phone or online billpay Billpay Code: 4028

Ref: 0996 8011 55 Pay in person at any post office, call 13 18 16, or go to postbillpay.com.au

\*4028 0996801155 00025270

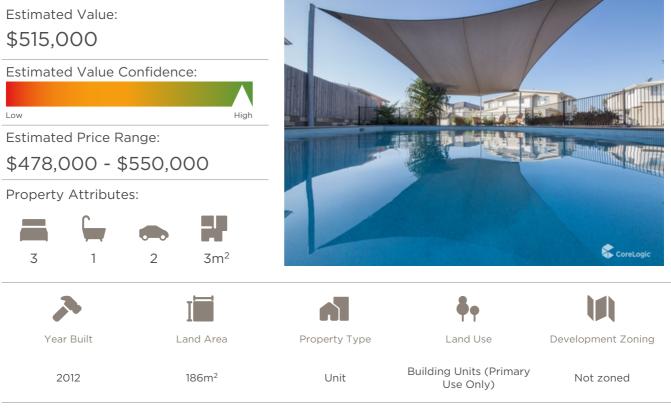


# Includes overdue amount

## IntelliVal Automated Valuation Estimate Prepared on 11 August 2023



## 7/2 Photinia Crescent Mountain Creek QLD 4557



## Sales History

| Sale Date   | Sale Price | Sale Type   |
|-------------|------------|-------------|
| 27 Apr 2012 | \$402,000  | Normal Sale |

Estimated Value as at 07 August 2023. An automated valuation model estimate (Estimated Value) is a statistically derived estimate of the value of the subject property. An Estimated Value must not be relied upon as a professional valuation or an accurate representation of the market value of the subject property as determined by the valuer.

For further information about confidence levels, please refer to the end of this document.

CoreLogic IntelliVal Automated Valuation Estimate



Prepared on 11 August 2023

## Location Highlights



CoreLogic IntelliVal Automated Valuation Estimate



Prepared on 11 August 2023

## **Recently Sold Properties**





#### 3/147 Bundilla Boulevard Mountain Creek QLD 4557

Sold Price: \$565,000

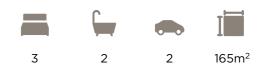
Sold Date: 01 June 2023

Distance from Subject: 1.3km

**Features:** Medium Density Residential Zone, Courtyard, Terrace-Balcony







58/11 Crayfish Street Mountain Creek QLD 4557

Sold Price: \$590,000

Sold Date: 26 April 2023

Distance from Subject: 0.2km

Features: Medium Density Residential Zone



55/6 Crayfish Street Mountain Creek QLD 4557

Sold Price: \$575,000

Sold Date: 08 May 2023

Distance from Subject: 0.3km

Features: Medium Density Residential Zone

CoreLogic IntelliVal Automated Valuation Estimate



Prepared on 11 August 2023









#### 8/11 Crayfish Street Mountain Creek QLD 4557

Sold Price: \$570,000

Sold Date: 22 December 2022

Distance from Subject: 0.3km

**Features:** Medium Density Residential Zone, Courtyard, Dishwasher, 3 Toilets



44/10 Crayfish Street Mountain Creek QLD 4557

Sold Price: \$550,000

Sold Date: 02 May 2023

Distance from Subject: 0.4km

**Features:** Medium Density Residential Zone, 1 Floor Level Of Unit, 3 Toilets



22/10 Crayfish Street Mountain Creek QLD 4557

Sold Price: \$550,000

Sold Date: 02 May 2023

Distance from Subject: 0.4km

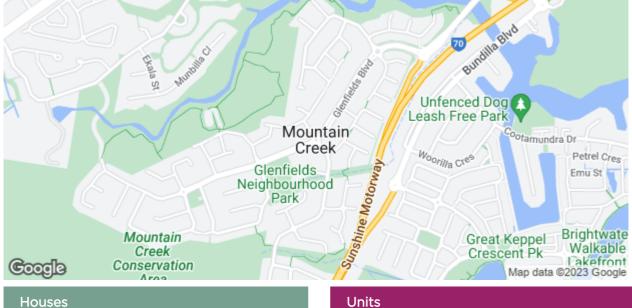
Features: Medium Density Residential Zone

CoreLogic IntelliVal Automated Valuation Estimate



Prepared on 11 August 2023

### Mountain Creek Insights: A Snapshot



Median Price

### \$934,848

|      | Past Sales | Capital Growth  |
|------|------------|-----------------|
| 2023 | 161        | ↓ 9.76%         |
| 2022 | 222        | <b>1</b> 37.81% |
| 2021 | 213        | ↑ 20.22%        |
| 2020 | 227        | ↑ 2.65%         |
| 2019 | 191        | 2.05%           |

## Units

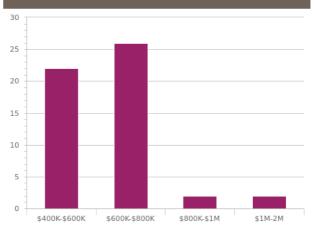
Median Price

#### \$629,372

|      | Past Sales | Capital Growth  |
|------|------------|-----------------|
| 2023 | 52         | 4.02%           |
| 2022 | 94         | <b>1</b> 40.33% |
| 2021 | 67         | <b>1</b> 9.47%  |
| 2020 | 39         | ↓ 0.05%         |
| 2019 | 44         | 12.03%          |



#### Unit Sales by Price (Past 12 Months)



CoreLogic IntelliVal Automated Valuation Estimate



Prepared on 11 August 2023

## Disclaimers

This publication reproduces materials and content owned or licenced by RP Data Pty Ltd trading as CoreLogic Asia Pacific (CoreLogic) and may include data, statistics, estimates, indices, photographs, maps, tools, calculators (including their outputs), commentary, reports and other information (CoreLogic Data).

The CoreLogic Data provided in this publication is of a general nature and should not be construed as specific advice or relied upon in lieu of appropriate professional advice.

While CoreLogic uses commercially reasonable efforts to ensure the CoreLogic Data is current, CoreLogic does not warrant the accuracy, currency or completeness of the CoreLogic Data and to the full extent permitted by law excludes all loss or damage howsoever arising (including through negligence) in connection with the CoreLogic Data.

Based on or contains data provided by the State of Queensland (Department of Natural Resources and Mines) 2022. In consideration of the State permitting use of this data you acknowledge and agree that the State gives no warranty in relation to the data (including accuracy, reliability, completeness, currency or suitability) and accepts no liability (including without limitation, liability in negligence) for any loss, damage or costs (including consequential damage) relating to any use of the data. Data must not be used for direct marketing or be used in breach of the privacy laws; more information at www.propertydatacodeofconduct.com.au

An Estimated Value is generated (i) by a computer driven mathematical model in reliance on available data; (ii) without the physical inspection of the subject property; (iii) without taking into account any market conditions (including building, planning, or economic), and/or (iv) without identifying observable features or risks (including adverse environmental issues, state of repair, improvements, renovations, aesthetics, views or aspect) which may, together or separately, affect the value.

An Estimated Value is current only at the date of publication or supply. CoreLogic expressly excludes any warranties and representations that an Estimated Value is an accurate representation as to the market value of the subject property.

To the full extent permitted by law, CoreLogic excludes all liability for any loss or damage howsoever arising or suffered by the recipient, whether as a result of the recipient's reliance on the accuracy of an Estimated Value or otherwise arising in connection with an Estimated Value.

#### How to read Estimated Value

The Confidence is based on a statistical calculation as to the probability of the Estimated Value being accurate compared to market value. The available confidence values returned are High, Medium-High, Medium, Medium-Low, and Low. An Estimated Value with a 'High' confidence is considered more reliable than an Estimated Value with a 'Medium-High', 'Medium', 'Medium-Low' or 'Low' confidence. The Confidence is a reflection of the amount of data we have on the property and similar properties in the surrounding areas. Generally, the more data we have for the local real estate market and subject property, the higher the Confidence level will be. Confidence should be considered alongside the Estimated Value.

Confidence is displayed as a coloured coded range with red representing low confidence, through to amber which represents medium confidence to green for higher confidence.

| Low | Medium | High |
|-----|--------|------|

For more information on estimated values: https://www.corelogic.com.au/estimated-value-faqs

If you have any questions or concerns about the information in this report, please contact our customer care team.

Within Australia:1300 734 318Email Us:customercare@corelogic.com.au

CoreLogic IntelliVal Automated Valuation Estimate

# ASPECTNOBTH

(m) 0447 049 598 OCEAN PROPERTY GROUP PTY LTD corinne@aspectnth.com.au 1/2 Photinia Crescent Mountain Cr QLD 4557 ABN: 99606277990 Licence: 3977062

## **Folio Summary**

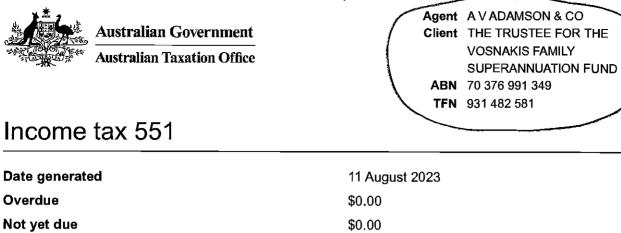
Harry Vosnakis - ATF The Vosnakis Family Super Fund, Tina Vosnakis ATF The Vosnakis Family Super Fund 10 Kurrajong Ave Athelsone SA 5076

Folio: OWN00088 From: 1/07/2021 To: 30/06/2022 Created: 1/07/2022

| Money In    | Money Out  | Balance                 |
|-------------|------------|-------------------------|
| \$25,774.71 | \$4,010.52 | \$21,764.1 <del>9</del> |

| Account  | Included Tax | Money Out  | Money In    |
|--|--------------|------------|-------------|
| Aspect North I 7/2 Photinia Cres, Mountain Creek QLD |              |            |             |
| Rent   |              |            | \$25,460.00 |
| Management Fee                                       | \$194.40     | \$2,138.40 |             |
| Excess Water - Reimbursement                         |              |            | \$314.71    |
| Smoke Alarms - Inspection Fee                        | \$3.00       | \$33.00    |             |
| Plumbing - Repairs                                   | \$30,64      | \$337.00   |             |
| General Maintenance                                  | \$124.55     | \$1,370.00 |             |
| Subtotal   |              | \$3,878.40 | \$25,774.71 |
| Account Transactions                                 |              |            |             |
| Administration Fee                                   | \$9.12       | \$99.12    |             |
| Financial Year Statement Fee                         | \$3.00       | \$33.00    |             |
| Subtotal   |              | \$132.12   | \$0.00      |
| fotal  |              | \$4,010.52 | \$25,774.71 |
| Fotal Tax on Money Out: \$364.71                     |              |            |             |

Print | Australian Taxation Office-



## Transactions

Balance

8 results found - from 11 August 2021 to 11 August 2023 sorted by processed date ordered newest to oldest

\$0.00

| Processed date | e Effective date | Description  | Debit (DR)  | Credit (CR)                                       | Balance       |
|----------------|------------------|--|---|---|---------------|
| 11 Jul 2022    | 11 Jul 2022      | General interest charge  | NV - three or and exectoremental  | en summer an anna an a | \$0.00        |
| 11 Jul 2022    | 8 Jul 2022       | Payment received   |   | \$4,933.20  | \$0.00        |
| 19 Jan 2022    | 19 Jan 2022      | General interest charge  |   |   | \$4,933.20 DR |
| 19 Jan 2022    | 1 Dec 2021       | Tax retum Self Man<br>Superfund - Income Tax<br>for the period from 01 Jul<br>20 to 30 Jun 21                  | \$1,902.40  |   | \$4,933.20 DR |
| 19 Jan 2022    | 1 Dec 2020       | General interest charge  | n yn yn yn gellan an fel a fernan yn yn gellan yn |   | \$3,030.80 DR |
| 19 Jan 2022    | 1 Dec 2020       | Tax return Self Man<br>Superfund - Income Tax<br>for the period from 01 Jul<br>19 to 30 Jun 20                 | \$1,920.85  |   | \$3,030.80 DR |
| 19 Jan 2022    | 1 Jun 2020       | General interest charge  |   |   | \$1,109.95 DR |
| 19 Jan 2022    | 2 Dec 2019       | Tax return Self Man<br>Superfund - Income Tax<br>for the period from 01 Jul<br>18 to 30 Jun 19                 | \$1,109.95  |   | \$1,109.95 DR |
| • :            | nt ett et et     | the second s |   | n un narm tar ave                                 |               |

Print | Australian Taxation Office



Australian Government Australian Taxation Office AgentA V ADAMSON & COClientTHE TRUSTEE FOR THEVOSNAKIS FAMILYSUPERANNUATION FUNDABN70 376 991 349TFN931 482 581

## Activity statement 001

| Date generated | 11 August 2023 |
|----------------|----------------|
| Overdue        | \$0.00         |
| Not yet due    | \$0.00         |
| Balance        | \$0.00         |

## Transactions

20 results found - from 11 August 2021 to 11 August 2023 sorted by processed date ordered newest to oldest

| Processed date | Effective date | Description  | Debit (DR)   | Credit (CR)   | Balance     |
|----------------|----------------|--|--|---|-------------|
| 3 Jul 2023     | 30 Jun 2023    | Payment received   | Tron i constante   | \$419.00  | \$0.00      |
| 29 Jun 2023    | 28 Jul 2023    | Original Activity Statement<br>for the period ending 30<br>Jun 23 - PAYG Instalments | \$419.00   |   | \$419.00 DR |
| 24 May 2023    | 24 May 2023    | General interest charge  |  | and a constant of a stray of the second stray of the second stray of the second stray of the second stray of th | \$0.00      |
| 24 May 2023    | 23 May 2023    | Payment received   |  | \$419.00  | \$0.00      |
| 1 May 2023     | 1 May 2023     | General interest charge  |  |   | \$419.00 DR |
| 30 Apr 2023    | 28 Apr 2023    | Original Activity Statement<br>for the period ending 31<br>Mar 23 - PAYG Instalments | \$419.00   |   | \$419.00 DR |
| 3 Apr 2023     | 3 Apr 2023     | General interest charge  |  |   | \$0.00      |
| 3 Apr 2023     | 31 Mar 2023    | Payment received   | REAL TREASURE A REAL REAL REAL REAL REAL REAL REAL   | \$838.00  | \$0.00      |
| 3 Apr 2023     | 1 Mar 2023     | General interest charge  | and a constant of a second | L. DOT E PORTEMANY (  | \$838.00 DR |
| 5 Mar 2023     | 28 Feb 2023    | Original Activity Statement<br>for the period ending 31<br>Dec 22 - PAYG Instalments | \$419.00   |   | \$838.00 DR |
| 1 Nov 2022     | 1 Nov 2022     | General interest charge  |  |   | \$419.00 DR |
| 30 Oct 2022    | 28 Oct 2022    | Original Activity Statement<br>for the period ending 30<br>Sep 22 - PAYG Instalments | \$419.00   |   | \$419.00 DR |

8/11/23, 1:10 PM

Print | Australian Taxation Office

| Processed date | Effective date | Description  | Debit (DR) | Credit (CR) | Balance     |
|----------------|----------------|--|------------|-------------|-------------|
| 31 Aug 2022    | 31 Aug 2022    | General interest charge  |            | ··          | \$0.00      |
| 31 Aug 2022    | 30 Aug 2022    | Payment received   | <u></u>    | \$410.00    | \$0.00      |
| 1 Aug 2022     | 1 Aug 2022     | General interest charge  |            | <u></u>     | \$410.00 DR |
| 31 Jul 2022    | 28 Jul 2022    | Original Activity Statement<br>for the period ending 30<br>Jun 22 - PAYG Instalments | \$410.00   |             | \$410.00 DR |
| 11 Jul 2022    | 11 Jul 2022    | General interest charge  |            |             | \$0.00      |
| 11 Jul 2022    | 8 Jul 2022     | Payment received   |            | \$410.00    | \$0.00      |
| 1 Jul 2022     | 1 Jul 2022     | General interest charge  |            |             | \$410.00 DR |
| 5 Jun 2022     | 28 Apr 2022    | Original Activity Statement<br>for the period ending 31<br>Mar 22 - PAYG Instalments | \$410.00   |             | \$410.00 DR |



MR AND MRS VOSNAKIS 10 KURRAJONG AVE ATHELSTONE SA 5076 047

# Your Statement

| Statement 39          | (Page 1 of 2)             |
|-----------------------|---------------------------|
| Account Number        | 06 5163 10207856          |
| Statement<br>Period 1 | Jul 2021 - 30 Sep 2021    |
| Closing Balance       | \$63.79 CR                |
| Enquiries             | 13 1998                   |
| (24 hou               | ırs a day, 7 days a week) |




## **Business Transaction Account**

If this account has an attached overdraft limit or facility which is secured over your primary place of residence or over a residential Investment property you should ensure that the property is insured in accordance with the terms and conditions of the mortgage. If you have any queries about your insurance cover you should contact your insurer. Information on property insurance can also be found on www.moneysmart.gov.au. Note, if this account has an attached overdraft limit or facility and we send you a statement every 4 or 6 months, we will update your statement preference to every 3 months as part of changes made to the new Banking Code of Practice from 1 July 2019.

| Name: | HARRY VOSNAKIS AND TINA VOSNAKIS ITF THE |
|-------|--|
|       | VOSNAKIS FAMILY SUPERANNUATION FUND      |

Note: Have you checked your statement today? It's easy to find out more information about each of your transactions by logging on to the CommBank App or NetBank. Should you have any questions on fees or see an error please contact us on the details above. Cheque proceeds are available when cleared.

| Date   | Transaction  | Debit    | Credit  | Balance       |
|--------|--|----------|---|---------------|
| 01 Jul | 2021 OPENING BALANCE   |          |   | \$93.79 CR    |
| 01 Jul | Account Fee  | 10.00    |   | \$83.79 CR    |
| 01 Jul | Transfer from xx7864 CommBank app<br>Mt creek inst                       |          | 2,039.07  | \$2,122.86 CR |
| 02 Jul | Transfer to other Bank NetBank<br>Mt Creek Instalmen                     | 2,039.07 |   | \$83.79 CR    |
| 27 Jul | Transfer from xx7864 CommBank app<br>Strata payment                      |          | 692.24  | \$776.03 CR   |
| 27 Jul | DEFT PAYMENTS CommBank app BPAY 9<br>21997405210000000078 Strata payment | 692.24   |   | \$83.79 CR    |
| 27 Jul | Transfer from xx7864 CommBank app<br>Water rates                         |          | 259.18  | \$342.97 CR   |
| 27 Jul | UNITYWATER CommBank app BPAY 1<br>0996801155 Water rates                 | 259.18   |   | \$83.79 CR    |
| 01 Aug | Account Fee  | 10.00    |   | \$73.79 CR    |
| 02 Aug | Transfer from xx7864 CommBank app<br>Mt Creek instalmnt                  |          | 2,039.07  | \$2,112.86 CR |
| 03 Aug | Transfer to other Bank NetBank<br>Mt Creek Instalmen                     | 2,039.07 |   | \$73.79 CR    |
| 01 Sep | Account Fee  | 10.00    | n Millerin kan Jammer gaarg gill di Onleri (C. Distanti et di Jaari de distante<br>Millerin ang paga di Millerin (C. Distante di Statemer di Statemer di Statemer di Statemer di Statemer di Statemer | \$63.79 CR    |



| Date Transaction   |                | D   | ebit Cred     | it | Balance         |
|--|----------------|---|---------------|----|-----------------|
| 01 Sep Transfer from xx7864 CommBank app<br>Mt Creek installme<br>Value Date: 02/09/2021 |                | an in a fair fair a guid fair an fair fair fair | 2,039.0       | )7 | \$2,102.86 CR   |
| 02 Sep Transfer to other Bank NetBank<br>Mt Creek Instalmen                              |                | 2,03  | 39.07         |    | \$63.79 CR      |
| 30 Sep 2021 CLOSING BALANCE  |                |   |               |    | \$63.79 CR      |
| Opening balance  | - Total debits | +   | Total credits | 5  | Closing balance |
| \$93.79 CR   | \$7,098.63     |   | \$7,068.63    |    | \$63.79 CR      |

| Transaction Type                  | 01 Jun<br>to<br>30 Jun | 01 Jul<br>to<br>31 Jul | 01 Aug<br>to<br>31 Aug   | Free | Chargeable | Unit<br>Price | Fee<br>Charged |
|-----------------------------------|------------------------|------------------------|--|------|------------|---------------|----------------|
| Staff assisted withdrawals        | 0                      | 0                      | 0  | 0    | 0          | \$3.00        | \$0.00         |
| Cheques written                   | 0                      | 0                      | 0  | 0    | 0          | \$3.00        | \$0.00         |
| Cheque deposit                    | 0                      | 0                      | 0  | 0    | 0          | \$3.00        | \$0.00         |
| Over the counter deposit          |                        |                        |  |      |            | \$3.00        | \$0.00         |
| Quick deposits                    | 0                      | 0                      | 0  | 0    | 0          | \$3.00        | \$0.00         |
| Cheq deposit in quick deposit box | 0                      | 0                      | 0  | 0    | 0          | \$3.00        | \$0.00         |
| Total                             | 0                      | 0                      | 0  | 0    | 0          |               | \$0.00         |
| Account Fee                       |                        |                        |  |      |            | \$10.00       | \$30.00        |
| Paper Statement Fee               |                        |                        | an an fair a sea a s |      |            | \$0.00        | \$0.00         |



Australian credit licence 234945

MR AND MRS VOSNAKIS 10 KURRAJONG AVE ATHELSTONE SA 5076 047

# Your Statement

| Statement 40        |      | (Page 1 of 2)         |
|---------------------|------|-----------------------|
| Account Numb        | ber  | 06 5163 10207856      |
| Statement<br>Period | 1 Oc | t 2021 - 31 Dec 2021  |
| Closing Balane      | ce   | \$33.79 CR            |
| Enquiries           |      | 13 1998               |
| (24 h               | ours | a day, 7 days a week) |

# 


## **Business Transaction Account**

If this account has an attached overdraft limit or facility which is secured over your primary place of residence or over a residential Investment property you should ensure that the property is insured in accordance with the terms and conditions of the mortgage. If you have any queries about your insurance cover you should contact your insurer. Information on property insurance can also be found on www.moneysmart.gov.au. Note, if this account has an attached overdraft limit or facility and we send you a statement every 4 or 6 months, we will update your statement preference to every 3 months as part of changes made to the new Banking Code of Practice from 1 July 2019.

| Name: | HARRY VOSNAKIS AND TINA VOSNAKIS ITF THE |
|-------|--|
|       | VOSNAKIS FAMILY SUPERANNUATION FUND      |

Note: Have you checked your statement today? It's easy to find out more information about each of your transactions by logging on to the CommBank App or NetBank. Should you have any questions on fees or see an error please contact us on the details above. Cheque proceeds are available when cleared.

| Date Transaction  | Debit    | Credit   | Balance       |
|---|----------|----------|---------------|
| 01 Oct 2021 OPENING BALANCE   |          |          | \$63.79 CR    |
| 01 Oct Account Fee  | 10.00    |          | \$53.79 CR    |
| 04 Oct Transfer from xx7864 CommBank app<br>Mt Creek                      |          | 2,039.07 | \$2,092.86 CR |
| 05 Oct Transfer to other Bank NetBank<br>Mt Creek Instalmen               | 2,039.07 |          | \$53.79 CR    |
| 13 Oct Transfer from xx7864 CommBank app<br>Council rates                 |          | 1,171.30 | \$1,225.09 CR |
| 13 Oct SUNSHINE COAST CNCL CommBank app BPAY 1<br>101353653 Council rates | 1,171.30 |          | \$53.79 CR    |
| 19 Oct Transfer from xx7864 CommBank app<br>Strata                        |          | 1,403.94 | \$1,457.73 CR |
| 19 Oct DEFT PAYMENTS CommBank app BPAY 9<br>2199740521000000078 Strata    | 1,403.94 |          | \$53.79 CR    |
| 01 Nov Account Fee  | 10.00    |          | \$43.79 CR    |
| 02 Nov Transfer from xx7864 CommBank app<br>Water rates                   |          | 252.70   | \$296.49 CR   |
| 02 Nov UNITYWATER CommBank app BPAY 1<br>0996801155 Water rates           | 252.70   |          | \$43.79 CR    |
| 02 Nov Transfer from xx7864 CommBank app                                  |          | 2,039.07 | \$2,082.86 CR |



| Date Transaction  | Debit Credit                   | Balance         |
|---|--------------------------------|-----------------|
| 03 Nov Transfer to other Bank NetBank<br>Mt Creek Instalmen | 2,039.07                       | \$43.79 CR      |
| 01 Dec Account Fee  | 10.00                          | \$33.79 CR      |
| 02 Dec Transfer from xx7864 CommBank app<br>Installmemt     | 2,039.07                       | \$2,072.86 CR   |
| 03 Dec Transfer to other Bank NetBank<br>Mt Creek Instalmen | 2,039.07                       | \$33.79 CR      |
| 31 Dec 2021 CLOSING BALANCE                                 |                                | \$33.79 CR      |
| Opening balance -   | Total debits + Total credits = | Closing balance |

| Opening balance | - Total debits | + Total credits | = Closing balance |
|-----------------|----------------|-----------------|-------------------|
| \$63.79 CR      | \$8,975.15     | \$8,945.15      | \$33.79 CR        |

| Transaction Type                  | 01 Sep<br>to<br>30 Sep | 01 Oct<br>to<br>31 Oct | 01 Nov<br>to<br>30 Nov | Free | Chargeable | Unit<br>Price | Fee<br>Charged |
|-----------------------------------|------------------------|------------------------|------------------------|------|------------|---------------|----------------|
| Staff assisted withdrawals        | 0                      | 0                      | 0                      | 0    | 0          | \$3.00        | \$0.00         |
|                                   | 1                      |                        |                        | 0    |            | \$3.00        | \$0.00         |
| Cheque deposit                    | 0                      | 0                      | 0                      | 0    | 0          | \$3.00        | \$0.00         |
| Over the counter deposit          | 0                      | 0                      | 0                      | 0    | 0          | \$3.00        | \$0.00         |
| Quick deposits                    | 0                      | 0                      | 0                      | 0    | 0          | \$3.00        | \$0.00         |
| Cheq deposit in quick deposit box | 0                      | 0                      | 0                      | 0    | 0          | \$3.00        | \$0.00         |
| Total                             | 0                      | 0                      | 0                      | 0    | 0          |               | \$0.00         |
| Account Fee                       |                        |                        |                        |      |            | \$10.00       | \$30.00        |
| Paper Statement Fee               |                        |                        |                        |      |            | \$0.00        | \$0.00         |

#### Important Information:

We try to get things right the first time – but if we don't, we'll do what we can to fix it. You can fix most problems simply by contacting us. Write to: CBA Group Customer Relations, Reply Paid 41, Sydney NSW 2001 Tell us online: <u>commbank.com.au/support/compliments-and-complaints.html</u> Call: 1800 805 605 (free call)

You can also contact the Australian Financial Complaints Authority, AFCA, an independent external dispute resolution body approved by ASIC - time limits may apply, visit AFCA, afca.org.au, website for more information. Write to: Australian Financial Complaints Authority, GPO Box 3, Melbourne VIC 3001 Email: <u>info@afca.org.au</u> Call: 1800 931 678, free call Monday to Friday 9am– 5pm, AEST



MR AND MRS VOSNAKIS 10 KURRAJONG AVE ATHELSTONE SA 5076 047

# Your Statement

| Statement 41              | (Page 1 of 3)         |
|---------------------------|-----------------------|
| Account Number            | 06 5163 10207856      |
| Statement<br>Period 1 Jar | 2022 - 31 Mar 2022    |
| Closing Balance           | \$2.33 CR             |
| Enquiries                 | 13 1998               |
| (24 hours a               | a day, 7 days a week) |




# **Business Transaction Account**

If this account has an attached overdraft limit or facility which is secured over your primary place of residence or over a residential Investment property you should ensure that the property is insured in accordance with the terms and conditions of the mortgage. If you have any queries about your insurance cover you should contact your insurer. Information on property insurance can also be found on www.moneysmart.gov.au. Note, if this account has an attached overdraft limit or facility and we send you a statement every 4 or 6 months, we will update your statement preference to every 3 months as part of changes made to the new Banking Code of Practice from 1 July 2019.

Name: HARRY VOSNAKIS AND TINA VOSNAKIS ITF THE VOSNAKIS FAMILY SUPERANNUATION FUND

Note: Have you checked your statement today? It's easy to find out more information about each of your transactions by logging on to the CommBank App or NetBank. Should you have any questions on fees or see an error please contact us on the details above. Cheque proceeds are available when cleared.

| Date   | Transaction  | Debit    | Credit   | Balance       |
|--------|--|----------|--|---------------|
| 01 Jan | 2022 OPENING BALANCE                                     |          |  | \$33.79 CR    |
| 01 Jan | Account Fee  | 10.00    | 999900 Weiter Construction of the Construction | \$23.79 CR    |
| 04 Jan | Transfer from xx7864 CommBank app<br>Installmemt         |          | 2,039.07   | \$2,062.86 CR |
| 05 Jan | Transfer to other Bank NetBank<br>Mt Creek Instalmen     | 2,039.07 |  | \$23.79 CR    |
| 18 Jan | Transfer from xx7864 CommBank app<br>Water rates         |          | 300.00   | \$323.79 CR   |
| 18 Jan | UNITYWATER CommBank app BPAY 1<br>0996801155 Water rates | 300.86   |  | \$22.93 CR    |
| 01 Feb | Account Fee  | 10.00    | gen 3 Men den en generale andere de generale generale de generale de generale de generale de generale de genera  | \$12.93 CR    |
| 02 Feb | Transfer from xx7864 CommBank app<br>Installmemt         |          | 2,039.07   | \$2,052.00 CR |
| 03 Feb | Transfer to other Bank NetBank<br>Mt Creek Instalmen     | 2,039.07 |  | \$12.93 CR    |
| 01 Mar | Account Fee  | 10.00    |  | \$2.93 CR     |
| 02 Mar | Transfer from xx7864 CommBank app<br>Installmemt         |          | 2,039.07   | \$2,042.00 CR |
| 03 Mar | Transfer to other Bank NetBank<br>Mt Creek Instalmen     | 2,039.07 |  | \$2.93 CR     |



| Date   | Transaction  |            |           |     | Debit Cred    | it | Balance           |
|--------|--|------------|-----------|-----|---------------|----|-------------------|
| 30 Mar | Transfer from xx7864 CommBank app<br>Strata payment      |            |           |     | 4,362.6       | 4  | \$4,365.57 CR     |
| 30 Mar | DEFT PAYMENTS CommBank app BPA<br>21997405210000000078   | <i></i> 79 |           | 4,3 | 362.64        |    | \$2.93 CR         |
| 30 Mar | Transfer from xx7864 CommBank app<br>Council rates       |            |           |     | 1,190.0       | 0  | \$1,192.93 CR     |
| 30 Mar | SUNSHINE COAST CNCL CommBank a 101353653                 | pp BPAY 1  |           | 1,1 | 190.60        |    | \$2.33 CR         |
| 30 Mar | Transfer from xx7864 CommBank app<br>Water rates         |            |           |     | 323.0         | 5  | \$325.38 CR       |
| 30 Mar | UNITYWATER CommBank app BPAY 1<br>0996801155 water rates |            |           | ſ   | 323.05        |    | \$2.33 CR         |
| 31 Mar | 2022 CLOSING BALANCE                                     |            |           |     |               |    | \$2. <b>33</b> CR |
|        | Opening balance  | - Tot      | al debits | +   | Total credits | =  | Closing balance   |
|        | \$33.79 CR   | \$         | 12,324.36 |     | \$12,292.90   |    | \$2 <b>.33</b> CR |

| Transaction Type                  | to |   | to | Free Cha | rgeable — | Unit<br>Price | Charged |
|-----------------------------------|----|---|----|----------|-----------|---------------|---------|
| Staff assisted withdrawals        | 0  | 0 | 0  | 0        | 0         | \$3.00        | \$0.00  |
| Cheques written                   | 0  | 0 | 0  | 0        | 0         | \$3.00        | \$0.00  |
| Cheque deposit                    | 0  | 0 | 0  | 0        | 0         | \$3.00        | \$0.00  |
| Over the counter deposit          | 0  | 0 | 0  | 0        | 0         | \$3.00        | \$0.00  |
| Quick deposits                    | 0  | 0 | 0  | 0        | 0         | \$3.00        | \$0.00  |
| Cheq deposit in quick deposit box | 0  | 0 | 0  | 0        | 0         | \$3.00        | \$0.00  |
| Total                             | 0  | 0 | 0  | 0        | 0         |               | \$0.00  |
| Account Fee                       |    |   |    |          |           | \$10.00       | \$30.00 |
| Paper Statement Fee               |    |   |    |          |           | \$0,00        | \$0,00  |



MR AND MRS VOSNAKIS 10 KURRAJONG AVE ATHELSTONE SA 5076 047

# Your Statement

| Statement 42        | (Page 1 of 2)              |
|---------------------|----------------------------|
| Account Numb        | er 06 5163 10207856        |
| Statement<br>Period | 1 Apr 2022 - 30 Jun 2022   |
| Closing Balanc      | e \$28.25 CR               |
| Enquiries           | 13 1998                    |
| (24 h               | ours a day, 7 days a week) |

# 


## **Business Transaction Account**

If this account has an attached overdraft limit or facility which is secured over your primary place of residence or over a residential Investment property you should ensure that the property is insured in accordance with the terms and conditions of the mortgage. If you have any queries about your insurance cover you should contact your insurer. Information on property insurance can also be found on www.moneysmart.gov.au. Note, if this account has an attached overdraft limit or facility and we send you a statement every 4 or 6 months, we will update your statement preference to every 3 months as part of changes made to the new Banking Code of Practice from 1 July 2019.

| Name: | HARRY VOSNAKIS AND TINA VOSNAKIS ITF THE |
|-------|--|
|       | VOSNAKIS FAMILY SUPERANNUATION FUND      |

Note: Have you checked your statement today? It's easy to find out more information about each of your transactions by logging on to the CommBank App or NetBank. Should you have any questions on fees or see an error please contact us on the details above. Cheque proceeds are available when cleared.

| Date Transaction  | Debit C  | redit  | Balance       |
|---|----------|--------|---------------|
| 01 Apr 2022 OPENING BALANCE   |          |        | \$2.33 CR     |
| 01 Apr Account Fee  | 10.00    |        | \$7.67 DR     |
| 04 Apr Transfer from xx7864 CommBank app<br>Installmemt                     | 2,(      | 039.07 | \$2,031.40 CR |
| 07 Apr Unpaid NetBank Payment Fee   | 5.00     |        | \$2,026.40 CR |
| 01 May Debit Excess Interest  | 0.01     |        | \$2,026.39 CR |
| 01 May Account Fee  | 10.00    |        | \$2,016.39 CR |
| 02 May Transfer from xx7864 CommBank app                                    | 1,       | 100.00 | \$3,116.39 CR |
| 02 May Transfer from xx7864 CommBank app                                    | 1,(      | 00.00  | \$4,116.39 CR |
| 02 May Transfer To vosnakis inv nominees PTY LT<br>CommBank App Installmemt | 2,039.07 |        | \$2,077.32 CR |
| 03 May Transfer to other Bank NetBank<br>Mt Creek Instalmen                 | 2,039.07 |        | \$38.25 CR    |
| 01 Jun Account Fee  | 10.00    |        | \$28.25 CR    |
| 01 Jun Transfer from xx7864 CommBank app<br>Installmemt                     | 2,(      | 039.07 | \$2,067.32 CR |



|                  | other Bank NetBank |        |  | 0  | 000.07        |       |                        |
|------------------|--------------------|--------|--|----|---------------|-------|------------------------|
| Mt Creek Ir      | slaimen            | ~~~~~~ | 2012 W W W W W W W W W W W W W W W W W W W | Ζ, | 039.07        | ***** | \$28.25 CR             |
| 30 Jun 2022 CLOS | ING BALANCE        |        |  |    |               |       | \$28.25 CR             |
|                  | Opening balance    | -      | Total debits                               | +  | Total credits | =     | <b>Closing balance</b> |
|                  | \$2.33 CR          |        | \$6,152,22                                 |    | \$6,178,14    |       | \$28,25 CR             |

| Transaction Type                       | 01 Mar<br>to<br>31 Mar | 01 Apr<br>to<br>30 Apr | 01 May<br>to<br>31 May | Free | Chargeable | Unit<br>Price | Fee<br>Charged |
|--|------------------------|------------------------|------------------------|------|------------|---------------|----------------|
| Staff assisted withdrawals             | 0                      | 0                      | 0                      | 0    | 0          | \$3.00        | \$0.00         |
| Cheques written                        | 0                      | 0                      | 0                      | 0    | 0          | \$3.00        | \$0.00         |
| Cheque deposit                         | 0                      | 0                      | 0                      | 0    | 0          | \$3.00        | \$0.00         |
| Over the counter deposit               | 0                      | 0                      | 0                      | 0    | 0          | \$3.00        | \$0.00         |
| Quick deposits                         | 0                      | 0                      | D                      | 0    | 0          | \$3.00        | \$0.00         |
| Cheq deposit in quick deposit box      | 0                      | 0                      | 0                      | 0    | 0          | \$3.00        | \$0.00         |
| ,,,,,,,,,,,,,,,,,,,,,,,,,,,,,,,,,,,,,, |                        | 0                      | 0                      | 0    |            |               | \$0.00         |
| Account Fee                            |                        |                        |                        |      |            | \$10.00       | \$30.00        |
| Paper Statement Fee                    |                        |                        |                        |      |            | \$0.00        | \$0,00         |

#### Important Information:

We try to get things right the first time – but if we don't, we'll do what we can to fix it. You can fix most problems simply by contacting us. Write to: CBA Group Customer Relations, Reply Paid 41, Sydney NSW 2001 Tell us online: <u>commbank.com.au/support/compliments-and-complaints.html</u> Call: 1800 805 605 (free call)

You can also contact the Australian Financial Complaints Authority, AFCA, an independent external dispute resolution body approved by ASIC - time limits may apply, visit AFCA, afca.org.au, website for more information. Write to: Australian Financial Complaints Authority, GPO Box 3, Melbourne VIC 3001 Email: <u>info@afca.org.au</u>

Call: 1800 931 678, free call Monday to Friday 9am- 5pm, AEST