### Matapo Super Fund **Financial Summary**

For the year ended 30 June 2022

Plus

Closing Fund Balance as at 30 June 2022	1,788,950
Tax Accrued During Period	-
Income Tax Expense	(39,038)
Fund Expenses	5,210
Lump Sum Benefits Paid	-
Pension Benefits Paid	55,500
Less	
Investment Capital Growth	(150,100)
Investment Income	112,740
Rollins	-
Non-Concessional Contributions	-
Co-Contributions	-
Concessional Member Contributions	-
Concessional Employer Contributions	-

### Representing Member Balances as at 30 June 2022

Tier, Judith (77)	
Pension	
ABP (00002) - 40.27%	1,788,950
	1,788,950
Total	1,788,950
Totals	1,788,950

1,847,982

Matapo Super Fund

## **Operating Statement**

For the year ended 30 June 2022



	Note	2022 \$	2021 \$
REVENUE			
Investment Revenue			
Australian Listed Shares	4	98,665	36,682
Australian Listed Unit Trust	5	5,666	3,715
Unit Trusts (Unlisted)	6	3,828	1,022
Overseas Unit Trusts	7	1,115	4,812
Managed Futures Funds Distribution	8	3,138	1,103
		112,412	47,334
Other Revenue			
Term Deposits	3	287	2,063
Cash at Bank	9	43	63
Market Movement Non-Realised	10	(157,819)	180,031
Market Movement Realised	11	7,719	8,953
		(149,770)	191,110
Total Revenue		(37,358)	238,444
EXPENSES			
General Expense			
Fund Administration Expenses	12	4,895	4,950
Fund Lodgement Expenses	13	315	314
		5,210	5,264
BENEFITS ACCRUED AS A RESULT OF OPERATIONS BEFORE INCOME TAX		(42,568)	233,180
Tax Expense			
Fund Tax Expenses	14	(39,038)	(12,289)
		(39,038)	(12,289)
BENEFITS ACCRUED AS A RESULT OF OPERATIONS		(3,530)	245,469

This Statement is to be read in conjunction with the notes to the Financial Statements

Matapo Super Fund

## **Statement of Financial Position**

As at 30 June 2022

	Note	2022 \$	2021 \$
INVESTMENTS			
Australian Listed Shares	16	1,425,186	1,369,731
Australian Listed Unit Trust	17	50,303	105,519
Unit Trusts (Unlisted)	18	80,516	100,977
Overseas Unit Trusts	19	19,664	24,294
Managed Futures Funds	20	36,896	43,468
Australian Listed Options / Rights	21	10	-
		1,612,575	1,643,989
OTHER ASSETS			
Term Deposits	15	60,000	60,000
Cash at Bank	22	72,646	126,093
Sundry Debtors	23	4,691	5,613
		137,337	191,706
TOTAL ASSETS		1,749,912	1,835,695
LIABILITIES	_		
Provisions for Tax - Fund	24	(39,038)	(12,289)
Financial Position Rounding		-	2
		(39,038)	(12,287)
TOTAL LIABILITIES		(39,038)	(12,287)
NET ASSETS AVAILABLE TO PAY BENEFITS		1,788,950	1,847,982
REPRESENTED BY: LIABILITY FOR MEMBERS' BENEFITS	=		
Allocated to Members' Accounts	25	1,788,950	1,847,982
		1,788,950	1,847,982

This Statement is to be read in conjunction with the notes to the Financial Statements



For the year ended 30 June 2022

### **Note 1:** Statement of Significant Accounting Policies

The trustees have prepared the financial statements on the basis that the superannuation fund is a non-reporting entity because there are no users dependent on general purpose financial statements. The financial statements are therefore special purpose financial statements that have been prepared in order to meet the requirements of the Superannuation Industry (Supervision) Act 1993 and accompanying Regulations, the trust deed of the fund and the needs of members.

The financial statements have also been prepared on a cash basis unless otherwise stated and are based on historical costs, except for investments, which have been measured at market values.

The following significant accounting policies, which are consistent with the policies applied in the previous period unless otherwise stated, have been adopted in the preparation of the financial statements.

a. Measurement of Investments

The fund initially recognises:

i. an investment when it controls the future economic benefits expected to flow from the asset. For financial assets, the trade date is considered the date on which control of the future economic benefits attributable to the asset passes to the fund; and

ii. a financial liability on the date it becomes a party to the contractual provisions of the instrument.

Investments of the fund have been measured at their market values, which is the amount that a willing buyer of the asset could reasonably be expected to pay to acquire the asset from a willing seller if the following assumptions were made:

- that the buyer and seller deal with each other at arm's length in relation to the sale;
- that the sale occurred after proper marketing of the asset; and
- that the buyer and the seller acted knowledgeably and prudentially in relation to the sale.

Market values have been determined as follows:

i. shares and other securities listed on the Australian Securities Exchange by reference to the relevant market quotations at the end of the reporting period;

ii. units in managed funds by reference to the unit redemption price at the end of the reporting period;

iii. fixed interest securities by reference to the redemption price at the end of the reporting period; and

iv. investment properties at trustees' assessment of their realisable value.

Financial liabilities, such as trade creditors and other payables, are measured at the gross value of the outstanding balance at the reporting date. The trustees have determined that the gross values of the fund's financial liabilities are equivalent to their market values. Any remeasurement changes in the gross values of non-current financial liabilities (including liabilities for members accrued benefits) are recognised in the operating statement in the periods in which they occur.

b. Cash and Cash Equivalents

Cash and cash equivalents include cash on hand and at call, deposits with banks and short-term, highly liquid investments that are readily convertible to cash and are subject to an insignificant risk of change in value.

#### c. Revenue

Revenue is recognised at the market value of the consideration received or receivable.

Interest revenue



### For the year ended 30 June 2022



Interest revenue is recognised in respect of fixed-interest securities, and cash and cash equivalent balances. Interest revenue is recognised upon receipt.

#### Dividend revenue

Dividend revenue is recognised when the dividend has been paid or, in the case of dividend reinvestment schemes, when the dividend is credited to the benefit of the fund.

#### Rental revenue

Rental revenue arising from operating leases on investment properties is recognised upon receipt.

#### Distribution revenue

Distributions from trusts are recognised as at the date the unit value is quoted ex-distributions and if not received at the end of the reporting period, are reflected in the statement of financial position as a receivable.

#### Contributions and Transfers

Contributions received and transfers in are recognised when the control and the benefits from the revenue is transferred to the fund. Contributions and transfers in are recognised gross of any taxes.

#### Remeasurement changes in market values

Remeasurement changes in the market values of assets are recognised as income and are determined as the difference between the market value at year-end or consideration received (if sold during the year) and the market value as at the prior year-end or cost (if the investment was acquired during the period).

#### d. Expenses

Expense are recognised and reflected in the operating statement when they are incurred.

#### e. Benefits Paid

Benefits are recognised when a valid withdrawal notice is received and approved by the trustee(s) in accordance with the fund's Trust Deed.

#### f. Liability for Accrued Benefits

The liability for accrued benefits represents the fund's present obligation to pay benefits to members and beneficiaries and has been calculated as the difference between the carrying amount of the assets and the carrying amount of the other payables and income tax liabilities as at the end of the reporting period.

#### g. Income Tax

The income tax expense (revenue) for the year comprises current income tax expense (revenue) and deferred income tax expense (revenue).

Current income tax expense charged to the profit or loss is the tax payable (refundable) on taxable income. Current tax liabilities (assets) are therefore measured at the amounts expected to be paid to (refunded from) the relevant taxation authority.

Deferred income tax expense reflects movements in deferred tax liability balances during the year as well as unused tax losses.

Except for business combinations, no deferred income tax is recognised from the initial recognition of an asset or liability where there is no effect on accounting or taxable profit or loss.

### For the year ended 30 June 2022

Ŕ

Deferred tax assets and liabilities are calculated at the tax rates that are expected to apply to the period when the asset is realised or the liability is settled and their measurement also reflects the manner in which the trustees expect to recover or settle the carrying amount of the related asset or liability.

Deferred tax assets relating to temporary differences and unused tax losses are recognised only to the extent that it is probable that future taxable profit will be available against which the benefits of the deferred tax asset can be utilised.

Current tax assets and liabilities are offset where a legally enforceable right of set-off exists and it is intended that net settlement or simultaneous realisation and settlement of the respective asset and liability will occur. Deferred tax assets and liabilities are offset where:

(a) a legally enforceable right of set-off exists; and

(b) the deferred tax assets and liabilities relate to income taxes levied by the same taxation authority on either the same taxable entity or different taxable entities, where it is intended that net settlement or simultaneous realisation and settlement of the respective asset and liability will occur in future periods in which significant amounts of deferred tax assets or liabilities are expected to be recovered or settled.

The rate of tax used to determine income tax expense (revenue) and current tax liabilities (assets) is 15%, the applicable rate for a complying superannuation fund. This rate is applied to taxable income, after any claim for exempt current pension income, where applicable. The top personal marginal tax rate is applied to a non-complying superannuation fund and to non-arm's length income (NALI).

h. Goods and Services Tax (GST)

Revenues, expenses and assets are recognised net of the amount of GST, except where the amount of GST incurred is not recoverable from the Australian Taxation Office (ATO).

The net amount of GST recoverable from, or payable to, the ATO is included with other receivables or other payables in the statement of financial position.

i. Critical Accounting Estimates and Judgments

The preparation of financial statements requires the trustees to make judgments, estimates and assumptions that affect the application of accounting policies and the reported amounts of assets and liabilities, income and expenses. Actual results may differ from these estimates.

Estimates and underlying assumptions are reviewed on an ongoing basis. Revisions to accounting estimates are recognised in the period in which the estimate is revised and in any future period affected.

### Note 2: Change of Administration & Accounting Software

Due to a change in administration and accounting software, detailed investment income comparatives are not disclosed in the notes to the financial statements.



	2022 \$
Note 3: Term Deposits	
Prior Year - Total Interest - Term Deposit	-
St George Term Deposit 0353740936	287
	287



	2022 \$
Note 4: Australian Listed Shares	
BHP Billiton Limited - Dividends	20,456
CBA Cap	492
CBA PERLS IX	327
CBA PERLS VII	733
Chorus Ordinary Fully Paid Foreign Exempt Nzx	1,671
Cochlear Limited - Dividends	935
Colesgroup Ordinary Fully Paid	1,291
Commonwealth Bank of Australia (CBA)	9,852
Commonwealth Bank Of Australia. Cap Note 3-Bbsw+2.75% PERP Non-cum Red T-06-29	130
CSL Limited - Dividends	1,368
Elders Limited - Dividends	1,601
Endeavour Group Limited	86
Evolution Ordinary Fully Paid	414
Fortescue Metals Grp - Dividends	6,229
Infratil Limited	504
Invocare Limited - Dividends	434
Macq Group Cap Note 3-Bbsw+4.15% Perp Non-cum Red T-09-26	1,438
Macquarie Bank Limited Cap Note 3-Bbsw+4.70% PERP Non-cum Red T-12-25	676
Macquarie Group Ltd - Dividends	3,144
Magellan Flagship - Dividends	1,260
National Aust. Bank - Dividends	2,388
National Australia Bank Limited Cap Note 3-Bbsw+3.50% PERP Non-cum Red T- 12-27	1,248
Prior Year - Total Dividends	-
QBE Insurance Group - Dividends	460
Ramsay Health Care - Dividends	1,597
Seven GRP Ordinary Fully Paid	687
Sonic Healthcare - Dividends	2,695
Spark NZ Ordinary Fully Paid Foreign Exempt Nzx	2,474
Telstra Corporation Dividends	1,600
United Malt Group Limited	339
Wesfarmers Limited - Dividends	2,076
Westpac Banking Corp - Dividends	15,117
Westpac Banking Corporation Cap Note 3-Bbsw+3.70% Perp Non-cum Red T-07- 24	792
Woodside Petroleum - Dividends	1,778



	2022 \$
Woolworths Limited - Dividends	12,373
	98,665
Note 5: Australian Listed Unit Trust	
Lend Lease Corp Dividends	243
Prior Year - Total Distributions	-
Spark Infrastructure Stapled - Dividends	4,681
Waypoint Reit	742
	5,666
Note 6: Unit Trusts (Unlisted)	
CFS MIF Future Leaders - Distribution	2,976
CFS MIF Property Securities - Distribution	852
Prior Year - Total Distributions - Unlisted	-
	3,828
Note 7: Overseas Unit Trusts	
Platinum Asia - Distribution	1,115
Prior Year - Total Distributions - Overseas	-
	1,115
Note 8: Managed Futures Funds Distribution	
Magellan Global Fund (Open Class) (Managed Fund) Magellan Global Fund (Open Class) (Managed Fund)	748
Managed Futures Funds	-
Platinum International Fund (Quoted Managed Hedge Fund) Platinum INTL Fund (Quoted Managed Hedge Fund)	2,390
	3,138
Note 9: Cash at Bank	
ANZ Cash Investment	1
CBA DIA	42
	43
Note 10: Market Movement Non-Realised	
Market Movement Non-Realised - Other Assets	-
Market Movement Non-Realised - Shares - Listed	(110,634)
Market Movement Non-Realised - Trusts - Non-Public & Non-PST	(43,282)
Market Movement Non-Realised - Trusts - Unit	(3,903)
	(157,819)



	2022 \$
Note 11: Market Movement Realised	
Market Movement Realised - Other Assets	
Market Movement Realised - Shares - Listed	(22,204)
Market Movement Realised - Trusts - Unit	29,923
	7,719
Note 12: Fund Administration Expenses	
Accountancy Fees	4,455
Audit Fees	440
	4,895
Note 13: Fund Lodgement Expenses	
ASIC Annual Return Fee	56
ATO Annual Return Fee - Supervisory levy	259
	315
Note 14: Fund Tax Expenses	
Income Tax Expense	(39,038)
	(39,038)
Note 15: Term Deposits	
St George Term Deposit 0353740936	60,000
	60,000
Note 16: Australian Listed Shares	
BHP Billiton Limited	87,904
СВА Сар	24,585
CBA PERLS VII	
Chalice Mining Limited	5,670
Chorus Ordinary Fully Paid Foreign Exempt Nzx	39,631
Cochlear Limited	62,988
Colesgroup Ordinary Fully Paid	37,686
Commonwealth Bank of Australia (CBA)	36,152
Commonwealth Bank Of Australia.	
Commonwealth Bank Of Australia. Cap Note 3-Bbsw+2.75% PERP Non-cum Red T-06-29	38,400
CSL Limited	123,499
Elders Limited	40,301
Evolution Ordinary Fully Paid	12,321
Falcon Metals Ltd	735
Fortescue Metals Grp	45,718
Infratil Limited	32,804



	2022 \$
Invocare Limited	21,610
Macq Group Cap Note 3-Bbsw+4.15% Perp Non-cum Red T-09-26	41,256
Macquarie Bank Limited Cap Note 3-Bbsw+4.70% PERP Non-cum Red T-12-25	17,304
Macquarie Group Ltd	106,602
Magellan Flagship	39,780
National Aust. Bank	51,493
National Australia Bank Limited Cap Note 3-Bbsw+3.50% PERP Non-cum Red T- 12-27	50,250
QBE Insurance Group	18,626
Ramsay Health Care	77,195
Seven GRP Ordinary Fully Paid	24,815
Sonic Healthcare	93,649
Spark NZ Ordinary Fully Paid Foreign Exempt Nzx	45,223
Telstra Corporation.	51,975
United Malt Group Limited	28,040
WDS Limited	42,506
Wesfarmers Limited	51,172
Westpac Banking Corp	14,391
Westpac Banking Corporation Cap Note 3-Bbsw+3.70% Perp Non-cum Red T-07- 24	30,645
Woodside Petroleum	-
Woolworths Limited	30,260
	1,425,186
Note 17: Australian Listed Unit Trust	
Lend Lease Corp.	12,116
Spark Infrastructure Stapled	-
Sydney Airport	-
Waypoint Reit	38,187
	50,303
Note 18: Unit Trusts (Unlisted)	
CFS MIF Future Leaders	40,369
CFS MIF Property Securities	40,147
Note 19: Overseas Unit Trusts	80,516
Platinum Asia	19,664
	19,664



	2022 \$
Note 20: Managed Futures Funds	
Magellan Global Fund (Open Class) (Managed Fund) Magellan Global Fund (Open Class) (Managed Fund)	17,006
Platinum International Fund (Quoted Managed Hedge Fund) Platinum INTL Fund (Quoted Managed Hedge Fund)	19,890
	36,896
Note 21: Australian Listed Options / Rights	
MFF Capital Investments Limited Option Expiring 31-Oct-2022	10
Note 22: Cash at Bank	10
ANZ Cash Investment	25,985
CBA DIA	46,661
	72,646
Note 23: Sundry Debtors	,,,,,,
Sundry Debtors	4,691
	4,691
Note 24: Provisions for Tax - Fund	
Provision for Income Tax (Fund)	(39,038)
	(39,038)
Note 25A: Movements in Members' Benefits	
Liability for Members' Benefits Beginning:	1,847,982
Add: Increase (Decrease) in Members' Benefits	(3,532)
Less: Benefit Paid	55,500
Liability for Members' Benefits End	1,788,950
Note 25B: Members' Other Details	
Total Unallocated Benefits	-
Total Forfeited Benefits	-
Total Preserved Benefits	4 700 050
Total Vested Benefits	1,788,950

### Matapo Super Fund

## Member Account Balances



Member Accounts	Opening Balance	Transfers & Tax Free Contributions	Taxable Contributions	Transfers to Pension Membership	Less: Member Tax	Less: Member Expenses	Less: Withdrawals	Distributions	Closing Balance
Tier, Judith (77)									
Accumulation									
Accum (00001)	-	-	-	-	-	-	-	-	-
Pension									
ABP (00002) - 40.27%	1,847,982.09	-	-	-	-	-	55,500.00	(3,531.76)	1,788,950.33
	1,847,982.09	-	-	-	-	-	55,500.00	(3,531.76)	1,788,950.33
	1,847,982.09	-	-	-	-	-	55,500.00	(3,531.76)	1,788,950.33
Reserve	-	-	-	-	-	-	-	-	-
TOTALS	1,847,982.09	-	-	-	-	-	55,500.00	(3,531.76)	1,788,950.33

CALCULATED FUND EARNING RATE:	APPLIED FUND EARNING RATE:
(0.1939)%	(0.1939)%

Matapo Super Fund

## Member Statement



Your recent	t balance history
2000	
2000	
1500	
00s]	
00.)	
ဗ္ဗ 1000	
lan	
500	
0	
	2020 2021 2022
(\$59.031.76)	YOUR CLOSING BALANCE
	\$1,788,950.33
Balance Decrease	ΨΙ,/00,/00.00
	(0.1020)0/
	(0.1939)%
	\$1,847,982.09
ccount	
	¢ E E E O O O O
	\$55,500.00
	\$35,500.00 (\$3,531.76)
	2000 1500 1000 500 0 (\$59,031.76) Balance Decrease

For the year ended 30 June 2022



### **Consolidated** - Ms Judith Anne Tier

ACCESS TO YOUR BENEFITS	
Unrestricted non-preserved (Generally available to be withdrawn)	\$1,788,950.33
Restricted non-preserved (Generally available when you leave your employer)	\$0.00
Preserved (Generally available once you retire, after reaching your preservation age)	\$0.00
YOUR TAX COMPONENTS	
Tax Free Component	\$720,410.29
Taxable Component	\$1,068,540.04
YOUR INSURANCE COVER	
Death Benefit	\$0.00
Disability Benefit	\$0.00
Salary Continuance (Annual Insured Benefit)	\$0.00
YOUR TOTAL SUPERANNUATION BALANCE	
Your total superannuation balance	\$1,788,950.33
NOTE: This amount does not include any entitlements from external super funds	
INVESTMENT RETURN	
The return on your investment for the year	(0.19)%

### Matapo Super Fund Member Statement



PENSION ACCOUNT DETAILS	
Member ID	00002
Pension Type	ACCOUNT
Pension Commencement Date	1/07/2017
Reversionary Pension	No
ACCOUNT SUMMARY	
Opening Balance as at 01/07/2021	\$1,847,982.09
What has been deducted from your account	
Pension Payments During Period	\$55,500.00
New Earnings	(\$3,531.76)
Closing Balance at 30/06/2022	\$1,788,950.33
ACCESS TO YOUR BENEFITS	
Unrestricted non-preserved (Generally available to be withdrawn)	\$1,788,950.33
Restricted non-preserved (Generally available when you leave your employer)	\$0.00
Preserved (Generally available once you retire, after reaching your preservation age)	\$0.00
YOUR TAX COMPONENTS	
Tax Free Component	\$720,410.29
Tax Free Proportion %	40.27%
Taxable Component	\$1,068,540.04

For the year ended 30 June 2022



### YOUR BENEFICIARY(s) - Ms Judith Anne Tier

No beneficiaries have been recorded.

### FUND CONTACT DETAILS

Brooke Hepburn-Rogers (04) 0878 2553 PO Box 6150 MAWSON ACT 2607 AUSTRALIA

### ADMINISTRATOR CONTACT DETAILS

Brooke Hepburn-Rogers PO Box 6150 MAWSON ACT 2607 AUSTRALIA

(04) 0878 2553

### Matapo Super Fund

## **Investment Summary**

Investment	Code	Units	Average Unit Cost \$	Market Price \$	Adjusted Cost \$	Market Value \$	Gain / Loss \$	Gain / Loss %	Portfolio Weight %
Cash									
ANZ Cash Investment	-	-	-	-	25,984.68	25,984.68	-	-	1.49
CBA DIA	-	-	-	-	46,660.94	46,660.94	-	-	2.67
					72,645.62	72,645.62	-		4.16
Domestic Shares									
BHP Billiton Limited	BHP	2,131.0000	32.7674	41.2500	69,827.35	87,903.75	18,076.40	25.89	5.04
СВА Сар	CBAPJ	250.0000	100.5706	98.3400	25,142.64	24,585.00	(557.64)	(2.22)	1.41
Chalice Mining Limited	CHN	1,500.0000	6.8133	3.7800	10,219.95	5,670.00	(4,549.95)	(44.52)	0.32
Chorus Ordinary Fully Paid Foreign Exem	CNU	6,173.0000	3.7032	6.4200	22,859.90	39,630.66	16,770.76	73.36	2.27
Cochlear Limited	СОН	317.0000	87.2639	198.7000	27,662.67	62,987.90	35,325.23	127.70	3.61
Colesgroup Ordinary Fully Paid	COL	2,116.0000	10.1507	17.8100	21,478.87	37,685.96	16,207.09	75.46	2.16
Commonwealth Bank of Australia (CBA)	CBA	400.0000	99.2623	90.3800	39,704.90	36,152.00	(3,552.90)	(8.95)	2.07
Commonwealth Bank Of Australia. Cap N	CBAPK	400.0000	100.4297	96.0000	40,171.88	38,400.00	(1,771.88)	(4.41)	2.20
CSL Limited	CSL	459.0000	58.6355	269.0600	26,913.71	123,498.54	96,584.83	358.87	7.08
Elders Limited	ELD	3,201.0000	12.2516	12.5900	39,217.53	40,300.59	1,083.06	2.76	2.31
Evolution Ordinary Fully Paid	EVN	5,177.0000	4.8350	2.3800	25,030.91	12,321.26	(12,709.65)	(50.78)	0.71
Falcon Metals Ltd	FAL	3,870.0000	0.4360	0.1900	1,687.50	735.30	(952.20)	(56.43)	0.04
Fortescue Metals Grp	FMG	2,608.0000	19.6385	17.5300	51,217.26	45,718.24	(5,499.02)	(10.74)	2.62
Infratil Limited	IFT	4,653.0000	7.5265	7.0500	35,020.75	32,803.65	(2,217.10)	(6.33)	1.88
Invocare Limited	IVC	2,066.0000	4.4973	10.4600	9,291.44	21,610.36	12,318.92	132.58	1.24
Macq Group Cap Note 3-Bbsw+4.15% Pe	MQGPD	400.0000	100.0000	103.1400	40,000.00	41,256.00	1,256.00	3.14	2.36
Macquarie Bank Limited Cap Note 3-Bbs		166.0000	100.0000	104.2400	16,600.00	17,303.84	703.84	4.24	0.99
Macquarie Group Ltd	MQG	648.0000	88.2768	164.5100	57,203.37	106,602.48	49,399.11	86.36	6.11
Magellan Flagship	MFF	18,000.0000	2.5986	2.2100	46,775.00	39,780.00	(6,995.00)	(14.95)	2.28
National Aust. Bank	NAB	1,880.0000	28.9172	27.3900	54,364.39	51,493.20	(2,871.19)	(5.28)	2.95
National Australia Bank Limited Cap Note	NABPH	500.0000	100.0000	100.5000	50,000.00	50,250.00	250.00	0.50	2.88
QBE Insurance Group	QBE	1,533.0000	8.8990	12.1500	13,642.23	18,625.95	4,983.72	36.53	1.07
Ramsay Health Care	RHC	1,054.0000	17.6325	73.2400	18,584.63	77,194.96	58,610.33	315.37	4.42
Seven GRP Ordinary Fully Paid	SVW	1,494.0000	23.7777	16.6100	35,523.92	24,815.34	(10,708.58)	(30.14)	1.42
Sonic Healthcare	SHL	2,837.0000	12.8222	33.0100	36,376.49	93,649.37	57,272.88	157.44	5.37
Spark NZ Ordinary Fully Paid Foreign Exe	SPK	10,444.0000	1.8692	4.3300	19,522.00	45,222.52	25,700.52	131.65	2.59
Telstra Corporation.	TLS	13,500.0000	3.3448	3.8500	45,154.85	51,975.00	6,820.15	15.10	2.98
United Malt Group Limited	UMG	8,575.0000	3.9208	3.2700	33,620.90	28,040.25	(5,580.65)	(16.60)	1.61
WDS Limited	WDS	1,335.0000	36.1460	31.8400	48,254.92	42,506.40	(5,748.52)	(11.91)	2.44
Wesfarmers Limited	WES	1,221.0000	21.1092	41.9100	25,774.33	51,172.11	25,397.78	98.54	2.93
Westpac Banking Corp	WBC	738.0000	20.1701	19.5000	14,885.56	14,391.00	(494.56)	(3.32)	0.82
Westpac Banking Corporation Cap Note	WBCPI	300.0000	100.0000	102.1500	30,000.00	30,645.00	645.00	2.15	1.76



## **Investment Summary**

\*

As at 30 June 2022

Investment	Code	Units	Average Unit Cost \$	Market Price \$	Adjusted Cost \$	Market Value \$	Gain / Loss \$	Gain / Loss %	Portfolio Weight %
Woolworths Limited	WOW	850.0000	15.2844	35.6000	12,991.71	30,260.00	17,268.29	132.92	1.73
					1,044,721.56	1,425,186.63	380,465.07	36.42	81.66
Fixed Interest Securities									
St George Term Deposit 0353740936	-	-	-	-	60,000.00	60,000.00	-	-	3.44
					60,000.00	60,000.00	-		3.44
Non-Public & Non-PST Trusts									
CFS MIF Future Leaders	FSF0007AU	15,726.0606	3.6632	2.5670	57,607.77	40,368.80	(17,238.97)	(29.92)	2.31
CFS MIF Property Securities	FSF0012AU	44,049.7105	0.9911	0.9114	43,658.49	40,146.91	(3,511.58)	(8.04)	2.30
Magellan Global Fund (Open Class) (Man	MGOC	7,330.0000	2.5145	2.3200	18,431.47	17,005.60	(1,425.87)	(7.74)	0.97
MFF Capital Investments Limited Option	MFFOA	10,000.0000	0.7800	0.0010	7,800.00	10.00	(7,790.00)	(99.87)	-
Platinum Asia	PLA0004AU	8,924.1900	2.2411	2.2035	19,999.99	19,664.45	(335.54)	(1.68)	1.13
Platinum International Fund (Quoted Ma	PIXX	4,500.0000	5.2284	4.4200	23,527.68	19,890.00	(3,637.68)	(15.46)	1.14
					171,025.40	137,085.76	(33,939.64)	(19.84)	7.85
Unit Trusts									
Lend Lease Corp.	LLC	1,330.0000	9.4391	9.1100	12,554.05	12,116.30	(437.75)	(3.49)	0.69
Waypoint Reit	WPR	16,460.0000	2.3222	2.3200	38,222.71	38,187.20	(35.51)	(0.09)	2.19
					50,776.76	50,303.50	(473.26)	(0.93)	2.88
Total Investments					1,399,169.34	1,745,221.51	346,052.17	24.73	100.00

Gain / Loss \$ is equal to Market Value \$ less Adjusted Cost \$ Gain / Loss % is equal to Gain Loss \$ divided by Adjusted Cost \$, expressed as a percentage.

## Matapo Super Fund Market Value Movements

From 01/07/2021 to 30/06/2022

Account Number	Account Description	Code	Opening Balance	Purchases	Sales	Adjustments	Closing Market Value	Realised Movement	Unrealised Movement
Domestic S	hares								
2050125	Colesgroup Ordinary Fully Paid	COL	36,162.44	-	-	-	37,685.96	-	1,523.52
2050380	BHP Billiton Limited	BHP	70,815.06	26,173.00	-	-	87,903.75	-	(9,084.31)
2050569	Chalice Mining Limited	CHN	=	10,219.95	-	-	5,670.00	-	(4,549.95)
2050578	Chorus Ordinary Fully Paid Foreign Exempt	CNU	36,605.89	-	-	-	39,630.66	-	3,024.77
2050586	Evolution Ordinary Fully Paid	EVN	17,455.50	4,997.30	-	-	12,321.26	-	(10,131.54)
2050592	Commonwealth Bank Of Australia.	CBAPF	15,300.00	-	15,000.00	-	-	(300.00)	-
2050643	Cochlear Limited	СОН	79,779.39	-	-	-	62,987.90	-	(16,791.49)
2050660	Commonwealth Bank of Australia (CBA)	CBA	-	64,209.85	14,641.85	-	36,152.00	(9,863.10)	(3,552.90)
2050664	CBA PERLS VII	CBAPE	60,869.40	-	60,000.00	-	-	(869.40)	-
2050671	СВА Сар	CBAPJ	25,250.00	-	-	-	24,585.00	-	(665.00)
2050683	Macg Group Cap Note 3-Bbsw+4.15% Perp	MQGPD	43,084.00	-	-	-	41,256.00	-	(1,828.00)
2050696	Macquarie Bank Limited Cap Note 3-	MBLPC	18,069.10	-	-	-	17,303.84	-	(765.26)
2050727	National Australia Bank Limited Cap Note 3-	NABPH	52,500.00	-	-	-	50,250.00	-	(2,250.00)
2050730	Spark NZ Ordinary Fully Paid Foreign	SPK	46,580.24	-	-	-	45,222.52	-	(1,357.72)
2050736	Westpac Banking Corporation Cap Note 3-	WBCPI	31,500.00	-	-	-	30,645.00	-	(855.00)
2050737	Endeavour Group Limited	EDV	-	2,815.93	8,446.35	-	-	5,630.42	-
2050739	CSL Limited	CSL	128,335.50	14,960.63	14,767.55	-	123,498.54	508.05	(5,538.09)
2050775	United Malt Group Limited	UMG	-	33,620.90	-	-	28,040.25	-	(5,580.65)
2050776	Falcon Metals Ltd	FAL	-	1,687.50	-	-	735.30	-	(952.20)
2050777	Infratil Limited	IFT	-	35,020.75	-	-	32,803.65	-	(2,217.10)
2050783	Commonwealth Bank Of Australia. Cap Note	CBAPK	-	40,171.88	-	-	38,400.00	-	(1,771.88)
2050850	Elders Limited	ELD	27,107.85	10,011.75	-	-	40,300.59	-	3,180.99
2050923	Seven GRP Ordinary Fully Paid	SVW	30,402.90		-	-	24,815.34	-	(5,587.56)
2050995	Fortescue Metals Grp	FMG	24,250.26	29,981.50	-	-	45,718.24	-	(8,513.52)
2051315	Invocare Limited	IVC	23,903.62	-	-	-	21,610.36	-	(2,293.26)
2051480	Macquarie Group Ltd	MQG	81,030.74	24,866.40	-	-	106,602.48	-	705.34
2051493	Magellan Flagship	MFF	46,775.00	-	-	-	39,780.00	-	(6,995.00)
2051671	National Aust. Bank	NAB	49,293.60	-	-	-	51,493.20	-	2,199.60
2051948	QBE Insurance Group	QBE	16,541.07	-	-	-	18,625.95	-	2,084.88
2051974	Ramsay Health Care	RHC	66,349.30	-	-	-	77,194.96	-	10,845.66
2052216	Sonic Healthcare	SHL	108,940.80	-	-	-	93,649.37	-	(15,291.43)
2052346	Telstra Corporation.	TLS	37,600.00	13,714.95	-	-	51,975.00	-	660.05
2052523	WDS Limited	WDS	-	48,254.92	-	-	42,506.40	-	(5,748.52)
2052533	Wesfarmers Limited	WES	72,161.10	-	-	(2,442.00)	51,172.11	-	(18,546.99)
2052553	Westpac Banking Corp	WBC	55,181.78	-	15,876.00	=	14,391.00	(20,258.00)	(4,656.78)
2052583	Woodside Petroleum	WPL	21,099.50	-	36,797.32	-	-	15,697.82	-
2052584	Woolworths Limited	WOW	46,785.51	-	1,624.87	(2,815.93)	30,260.00	(12,750.14)	665.43
			1,369,729.55	360,707.21	167,153.94	(5,257.93)	1,425,186.63	(22,204.35)	(110,633.91)



## Matapo Super Fund Market Value Movements

From 01/07/2021 to 30/06/2022

Account	Account Description	Code	Opening	Purchases	Sales	Adjustments	Closing	Realised	Unrealised
Number	-		Balance			-	Market Value	Movement	Movement
Non-public	& Non-pst Trusts								
2083098	CFS MIF Future Leaders	FSF0007AU	55,581.98	2,976.13	-	-	40,368.80	-	(18,189.31)
2083106	CFS MIF Property Securities	FSF0012AU	45,395.38	852.01	-	-	40,146.91	-	(6,100.48)
2291592	Platinum Asia	PLA0004AU	24,294.32	-	-	-	19,664.45	-	(4,629.87)
2360004	Magellan Global Fund (Open Class)	MGOC	20,157.50	-	-	-	17,005.60	-	(3,151.90)
2360005	Platinum International Fund (Quoted	PIXX	23,310.00	-	-	-	19,890.00	-	(3,420.00)
2370002	MFF Capital Investments Limited Option	MFFOA	-	7,800.00	-	-	10.00	-	(7,790.00)
			168,739.18	11,628.14	-	-	137,085.76	-	(43,281.56)
Unit Trusts	i								
2070060	Lend Lease Corp.	LLC	15,241.80	-	-	-	12,116.30	-	(3,125.50)
2070081	Spark Infrastructure Stapled	SKI	57,708.00	-	70,980.84	-	-	13,272.84	-
2070113	Sydney Airport	SYD	32,568.75	-	49,218.75	-	-	16,650.00	-
2070114	Waypoint Reit	WPR	-	38,965.06	-	-	38,187.20	-	(777.86)
			105,518.55	38,965.06	120,199.59	-	50,303.50	29,922.84	(3,903.36)
	TOTALS		1,643,987.28	411,300.41	287,353.53	(5,257.93)	1,612,575.89	7,718.49	(157,818.83)



### Matapo Super Fund Contributions Report

As at 30 June 2022

## ×

MEMBER	AGE:
Ms Judith Anne Tier	77 (at 30/06/2022)
DATE OF BIRTH:	STATUS:
06 Feb 1945	Member must meet the work test criteria to make further contributions.
	'Bring Forward Rule' can NOT be triggered this year; member was 67 or older.

### **Contribution Summary**

	Note	2022	2021	2020
Concessional Cap	1,6			
- General		27,500.00	25,000.00	25,000.00
- Unused Carried Forward		75,000.00	50,000.00	25,000.00
- Maximum		102,500.00	75,000.00	50,000.00
Concessional Claimed (Member)		-	-	-
Concessional Claimed (Linked)		-	-	-
Concessional Claimed (External)		-	-	-
Allowable to 30/06/2022		102,500.00	75,000.00	50,000.00
Non-Concessional Cap	1	-	-	100,000.00
Concessional Excess		-	-	-
Non-Concessional Claimed (Member)		-	-	-
Non-Concessional Claimed (Linked)		-	-	-
Non-Concessional Claimed (External)		-	-	-
Allowable to 30/06/2022		-	-	100,000.00
Non-Concessional Excess		-	-	-
Total Super Balance	8	1,788,950.33	-	-
Previous Year Non-Concessional – Trigger Yea	r Activated	2021		0.00
		2020		0.00

#### Notes

1. These figures should not be relied upon without confirming prior year contributions. Your Non-Concessional Contributions and bring forward entitlement may be reduced if you have balances in other Superannuation Funds

6.If the Total Super Balance at 30/06 prior is equal to or greater than the general transfer balance cap your Non-Concessional Cap for this income year is zero

8.If the Total Super Balance at 30/06 prior is less than \$500,000 unused concessional contributions in previous years may be brought forward commencing 1/7/2018. The Total Super Balance does not include any balances in other Superannuation Funds

## **Trustee Declaration**

For the year ended 30 June 2022

The director of the trustee company has determined that the fund is not a reporting entity. The director of the trustee company has determined that the special purpose financial statements should be prepared in accordance with the accounting policies described in Note 1 to the financial statements.

In the opinion of the director of the trustee company:

- i. The financial statements, notes to the financial statements and member statements for the year ended 30 June 2022 present fairly, in all material respects, the financial position of the superannuation fund at 30 June 2022 and the results of its operations for the year then ended in accordance with the accounting policies described in Note 1 to the financial statements;
- ii. The financial statements and member statements have been prepared in accordance with the requirements of the Trust Deed; and
- iii. The operation of the Superannuation Fund has been carried out in accordance with its Trust Deed and in compliance with the requirements of the Superannuation Industry (Supervision) Act 1993 and associated Regulations during the year ended 30 June 2022.

Signed in accordance with a resolution of the director of the trustee company by:

Judith Anne Tier

Date: \_\_/\_\_/\_\_\_\_

Account

Description

Units

Amount

\$



Account

Number

000

106

199

201

205

205 0125

205 0380

205 0569

205 0578

205 0586

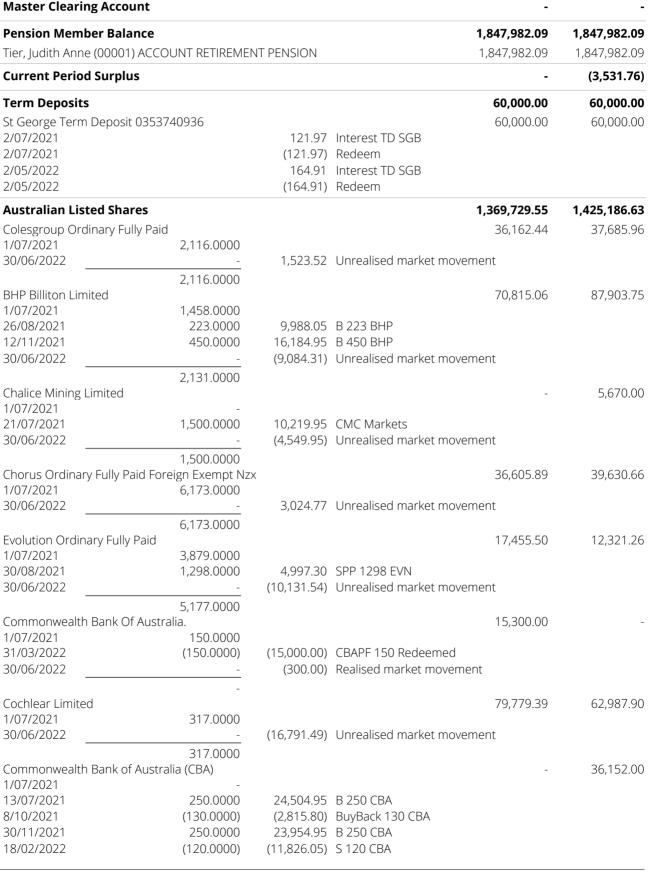
205 0592

205 0643

205 0660

201 0001

00002



Fund: MATAPO

docId: 73090:MATAPO:da879ca2-eb2a-4196-9e14-e8e4acdf617e





Closing

\$

Opening

\$



Account Number	Account Description	Units	Amoun	t Openir \$	ng Closin \$
	7/06/2022	150.0000	15.749 95	В 150 СВА	
	30/06/2022	-		Realised market movement	
	30/06/2022	-		Unrealised market movement	
		400.0000			
205 0664	CBA PERLS VII			60,869.4	40
	1/07/2021	600.0000			
	15/10/2021	(600.0000)		S 600 CBAPE	
	30/06/2022	-	(869.40)	Realised market movement	
205 0674		-			
205 0671	CBA Cap 1/07/2021	250.0000		25,250.0	0 24,585.0
	30/06/2022	230.0000	(665.00)	Unrealised market movement	
	50/00/2022	250.0000	(005.00)	on callsed market movement	
205 0683	Macq Group Ca	ap Note 3-Bbsw+4.15% Perp N	Non-cum Red T-	43,084.0	0 41,256.0
203 0003	1/07/2021	400.0000	ton cum tea r	10,00 10	11,230.0
	30/06/2022	-	(1,828.00)	Unrealised market movement	
		400.0000			
205 0696	Macquarie Ban	k Limited Cap Note 3-Bbsw+4	.70% PERP Non	18,069.2	10 17,303.8
	1/07/2021	166.0000			
	30/06/2022		(765.26)	Unrealised market movement	
		166.0000			
205 0727		lia Bank Limited Cap Note 3-E	3bsw+3.50%	52,500.0	50,250.0
	1/07/2021 30/06/2022	500.0000		Unrealised market movement	
	50/00/2022		(2,230.00)	on ealised market movement	
205 0730	Spark NZ Ordin	500.0000 ary Fully Paid Foreign Exempt	- Nzv	46,580.2	24 45,222.5
203 0730	1/07/2021	10,444.0000	. INZA	40,580.2	4,222.5
	30/06/2022		(1,357.72)	Unrealised market movement	
		10,444.0000			
205 0736	Westpac Bankir	ng Corporation Cap Note 3-Bb	osw+3.70%	31,500.0	30,645.0
	1/07/2021	300.0000			
	30/06/2022		(855.00)	Unrealised market movement	
		300.0000			
205 0737	Endeavour Gro	up Limited			-
	1/07/2021	-		WOW to Endeavour	
	1/07/2021 29/10/2021	1,227.0000 (1,227.0000)		WOW to Endeavour S 1227 EDV	
	30/06/2022	(1,227.0000)		Realised market movement	
	50/00/2022		5,050.42	Realised market movement	
205 0739	CSL Limited	-		128,335.5	50 123,498.5
200 0700	1/07/2021	450.0000		0,000.	.20, .90.0
	31/12/2021	(50.0000)	(14,767.55)	S 50 CSL	
	17/02/2022	59.0000	14,960.63	B 59 CSL Limited	
	30/06/2022	-		Realised market movement	
	30/06/2022		(5,538.09)	Unrealised market movement	
005 05		459.0000			<b>-</b> ·
205 0775	United Malt Gro	oup Limited			- 28,040.2
	1/07/2021 28/10/2021	- 6,000.0000	72 600 DE	B 6000 UMG	
	22/03/2022	2,575.0000		B 2575 UMG	
	30/06/2022	2,373.0000		Unrealised market movement	
	20,00,2022	8,575.0000	(3,300.03)		
		0,575.0000			



Account Number	Account Description	Units	Amount \$		Closing \$
205 0776	Falcon Metals Ltd			-	735.30
	1/07/2021	-			
	15/12/2021	3,870.0000	1,687.50 I	B 3870 Falcon	
	30/06/2022	-	(952.20)	Unrealised market movement	
		3,870.0000			
205 0777	Infratil Limited	-,		-	32,803.65
	1/07/2021	-			
	15/12/2021	3,265.0000	25,007.20 l	B 3265 IFT	
	16/05/2022	1,388.0000	10,013.55 l	Buy 1388 IFT	
	30/06/2022	-	(2,217.10)	Unrealised market movement	
		4,653.0000			
205 0783	Commonwealth Bank Of Au	stralia. Cap Note 3-	Bbsw+2.75%	-	38,400.00
	1/07/2021	-			
	8/06/2022	101.0000	9,978.55 l	В 101 СВАРК	
	15/06/2022	299.0000	30,193.33 I	В 299 СВАРК	
	30/06/2022	-	(1,771.88) (	Unrealised market movement	
		400.0000			
205 0850	Elders Limited			27,107.85	40,300.59
	1/07/2021	2,347.0000			
	19/10/2021	854.0000	10,011.75 l	B 854 ELD	
	30/06/2022	-	3,180.99 (	Unrealised market movement	
		3,201.0000			
205 0923	Seven GRP Ordinary Fully P			30,402.90	24,815.34
	1/07/2021	1,494.0000			
	30/06/2022	-	(5,587.56) (	Unrealised market movement	
		1,494.0000			
205 0995	Fortescue Metals Grp			24,250.26	45,718.24
	1/07/2021	1,039.0000			
	7/07/2021	850.0000	19,962.45 l	B 850 FMG	
	3/11/2021	719.0000	10,019.05 l	B 719 FMG	
	30/06/2022	-	(8,513.52) (	Unrealised market movement	
		2,608.0000			
205 1315	Invocare Limited			23,903.62	21,610.36
	1/07/2021	2,066.0000			
	30/06/2022	-	(2,293.26)	Unrealised market movement	
		2,066.0000			
205 1480	Macquarie Group Ltd			81,030.74	106,602.48
	1/07/2021	518.0000			
	19/11/2021	130.0000	24,866.40 I	B 130 MQG	
	30/06/2022	-	705.34 (	Unrealised market movement	
		648.0000			
205 1493	Magellan Flagship			46,775.00	39,780.00
	1/07/2021	28,000.0000			
	15/11/2021	-	0.00	MFF Consolidation 0.64285714	
	30/06/2022	-	(6,995.00) (	Unrealised market movement	
		18,000.0000			
205 1671	National Aust. Bank			49,293.60	51,493.20
	1/07/2021	1,880.0000			
	30/06/2022	-	2,199.60 (	Unrealised market movement	
		1,880.0000			
205 1948	QBE Insurance Group	,		16,541.07	18,625.95
	1/07/2021	1,533.0000		-/	,

As at 30 June 2022



Account Number	Account Description	Units	Amoun		Closing \$
	30/06/2022	_	2,084.88	Unrealised market movement	
		1,533.0000			
205 1974	Ramsay Health Care			66,349.30	77,194.96
	1/07/2021	1,054.0000			
	30/06/2022	-	10,845.66	Unrealised market movement	
		1,054.0000			
205 2216	Sonic Healthcare			108,940.80	93,649.37
	1/07/2021	2,837.0000			
	30/06/2022	-	(15,291.43)	Unrealised market movement	
		2,837.0000			
205 2346	Telstra Corporation.			37,600.00	51,975.00
	1/07/2021	10,000.0000			
	7/06/2022	3,500.0000		B 3500 TLS	
	30/06/2022	-	660.05	Unrealised market movement	
		13,500.0000			
205 2523	WDS Limited			-	42,506.40
	1/07/2021	-	26 707 22		
	26/05/2022	950.0000		WPL ASX Code Change to WDS	
	1/06/2022	385.0000		In-Specie 385 WDS	
	30/06/2022	-	(5,748.52)	Unrealised market movement	
		1,335.0000		70.464.40	E 4 4 7 0 4 4
205 2533	Wesfarmers Limited	1 221 2222		72,161.10	51,172.11
	1/07/2021	1,221.0000	(2,442,00)		
	2/12/2021	-		WES Return of Capital	
	30/06/2022	-	(18,546.99)	Unrealised market movement	
	Master - Destrict - Care	1,221.0000			1 4 201 00
205 2553	Westpac Banking Corp 1/07/2021	2,138.0000		55,181.78	14,391.00
	18/02/2022	(1,400.0000)	(15 876 00)	Capital Component \$11.34 (\$14.58 Taxable)	
	30/06/2022	(1,400.0000)		Realised market movement	
	30/06/2022	-		Unrealised market movement	
		738.0000	(1,000.70)		
205 2583	Woodside Petroleum	756.0000		21,099.50	_
205 2505	1/07/2021	950.0000		21,055.50	
	26/05/2022	(950.0000)	(36,797 32)	WPL ASX Code Change to WDS	
	30/06/2022	-		Realised market movement	
205 2584	Woolworths Limited			46,785.51	30,260.00
203 230 1	1/07/2021	1,227.0000			30,200.00
	1/07/2021	-	(2,815.93)	WOW to Endeavour	
	21/10/2021	(377.0000)		S 377 WOW	
	30/06/2022	-	(12,750.14)	Realised market movement	
	30/06/2022	-	665.43	Unrealised market movement	
		850.0000			
207	Auctrolion Listod Unit T			405 F40 F5	E0 303 F0
207	Australian Listed Unit Tru	51		105,518.55	50,303.50
207 0060	Lend Lease Corp.	1 220 0000		15,241.80	12,116.30
	1/07/2021	1,330.0000		Upropliced market as success of	
	30/06/2022	-	(3,125.50)	Unrealised market movement	
207 0001		1,330.0000			
207 0081	Spark Infrastructure Stapled			57,708.00	-
	1/07/2021 22/12/2021	25,648.0000 (25,648.0000)	(70 000 0 1)	SKI 25 648 Schome	
	22/12/2021	(∠J,040.0000)	(70,960.84)	SKI 25 648 Scheme	

Fund: MATAPO docId: 73090:MATAPO:da879ca2-eb2a-4196-9e14-e8e4acdf617e



Account Number	Account Description	Units	Amoun	t 5	Opening \$	Closing \$
	30/06/2022		13,272.84	Realised market movement		
207 0113	Sydney Airport	-			32,568.75	-
207 0115	1/07/2021	5,625.0000			32,300.73	
	9/03/2022	(5,625.0000)	(49,218.75)	SYD 5625 Scheme Payment		
	30/06/2022			Realised market movement		
		-				
207 0114	Waypoint Reit				-	38,187.20
	1/07/2021 13/05/2022	- 12,000.0000	28 954 71	B 12 000 WPR		
	17/06/2022	4,460.0000		B 4460 WPR		
	30/06/2022	4,400.0000		Unrealised market moveme	nt	
		16,460.0000	(			
208	Unit Trusts (Unl	listed)			100,977.36	80,515.71
208 3098	CFS MIF Future Le				<i>-</i> 55,581.98	40,368.80
200 0000	1/07/2021	14,872.6264			33,80 1130	10,200.00
	23/09/2021	26.8021	104.11	DRP 26.8021 Purchase of CF	-S MIF Future Le	eaders
	16/12/2021	351.5074		DRP 351.5074 CFS MIF Futu		
	24/03/2022	475.1247		DRP 475.1247 Purchase of 0		Leaders
	30/06/2022	-		Unrealised market moveme		
		15,726.0606				
208 3106	CFS MIF Property				45,395.38	40,146.91
	1/07/2021	43,213.1213				
	25/09/2021	106.4298	121.00	B 106.4298 CFS MIF Propert	y Securities	
	16/12/2021	106.3850	125.63	B 106.3850 CFS MIF Propert	y Securities	
	24/03/2022	198.2017		DRP 198.2017 CFS MIF Prop	-	
	30/06/2022	-		Unrealised market moveme		
	30/06/2022	425.5727	388.25	DRP 425.5727 Purchase of (	CFS MIF Propert	y Securities
		44,049.7105				
229	Overseas Unit T	rusts			24,294.32	19,664.45
229 1592	Platinum Asia				24,294.32	19,664.45
	1/07/2021	8,924.1900				
	30/06/2022	-	(4,629.87)	Unrealised market moveme	nt	
		8,924.1900				
236	Managed Future				43,467.50	36,895.60
236 0004	-	und (Open Class) (Managed	Fund)		20,157.50	17,005.60
	1/07/2021	7,330.0000	(2.4.5.4.0.0)			
	30/06/2022	-	(3,151.90)	Unrealised market moveme	nt	
226 0005		7,330.0000			22.210.00	10 000 00
236 0005	1/07/2021	ional Fund (Quoted Managec 4,500.0000	i Heage Fund)		23,310.00	19,890.00
	30/06/2022	4,300.0000	(3 420 00)	Unrealised market moveme	nt	
		4,500.0000	(3,120.00)			
237	Australian Listo	d Options / Rights				10.00
237 0002		tments Limited Option Expiri	ng 31-Oct-		-	10.00
237 0002	1/07/2021	and the second s			-	10.00
	4/10/2021	10,000.0000	7,800.00	MFFOA Options		
	30/06/2022			Unrealised market moveme	nt	
		10,000.0000	(.,,,,,,,,,,,,,,,,,,,,,,,,,,,,,,,,,,,,,		-	
		10,000.0000				



Account Number	Account Description	Units Amou	nt \$	Opening \$	Closin ع
290	Cash at Bank			126 002 04	72 645 62
				126,092.94	72,645.62
290 0001	CBA DIA	2 7		69,406.58	46,660.94
	1/07/2021		8 Credit Interest		
	2/07/2021		) MQG Final		
	2/07/2021		7 Term Deposit Interest		
	2/07/2021		) NAB Interim		
	13/07/2021		) Buy CBA		
	14/07/2021		5 Platinum Invest		
	15/07/2021		) Monthly Pension		
	15/07/2021		6 PIXX Distribution		
	21/07/2021		3 Magellan0002550946		
	1/08/2021		7 Credit Interest		
	15/08/2021		) Monthly Pension		
	19/08/2021		) EVN SPP		
	26/08/2021		<ul><li>Buy BHP</li><li>EVN Refund</li></ul>		
	30/08/2021		6 Credit Interest		
	1/09/2021 10/09/2021				
			8 MQGPD		
	15/09/2021		)LLC )SPARK INFRASTRUCTURE		
	15/09/2021 15/09/2021		5 PERLS IX		
	15/09/2021		B PERLS VII		
	15/09/2021		B PERLS XIII		
	15/09/2021		) Monthly Pension		
	17/09/2021		5 NABPH		
	20/09/2021		4 WBCPI		
	21/09/2021		7 MBLPC		
	21/09/2021		1 BHP		
	21/09/2021	3,958.8			
	22/09/2021		5 Sonic Healthcare		
	22/09/2021		9 EDV		
	23/09/2021		) TLS		
	24/09/2021		2 WPL		
	24/09/2021		3 QBE		
	28/09/2021		5 EVN		
	28/09/2021		3 COLES GROUP		
	29/09/2021		) CBA		
	30/09/2021	1,085.6			
	30/09/2021		4 CSL		
	30/09/2021	3,985.7			
	1/10/2021		4 SPARK INFRASTRUCTURE		
	1/10/2021		5 Credit Interest		
	4/10/2021		) MFFOA Options		
	7/10/2021		7 IVC		
	7/10/2021	1,098.9			
	8/10/2021		5 WOW		
	8/10/2021		) CBA Buyback		
	12/10/2021		9 CHORUS		
	15/10/2021		) CBAPE		
	15/10/2021		B PERLS VII		
	15/10/2021		) Montly Pension		
	18/10/2021		) Cochlear		



Account Number	Account Description	Units Amoun	t \$	Opening \$	Closing \$
	19/10/2021	(10,011.75)	FLD		
	21/10/2021		Woolworths		
	28/10/2021	(23,609.95)			
	29/10/2021		Seven Group		
	1/11/2021		Credit Interest		
	5/11/2021		Magellan Flagship		
		(16,184.95)			
	12/11/2021		3		
	15/11/2021 22/11/2021		Monthly Pension		
			Macquarie SPP		
	30/11/2021	(23,954.95)	-		
	30/11/2021		FAL PO FAL IPO		
	30/11/2021		ATO Deposit		
	1/12/2021		Credit Interest		
	2/12/2021		Accounting		
	2/12/2021		Wesfarmers		
	6/12/2021		MQG SPP Refund		
	8/12/2021		SPARK INFRASTRUCTURE		
	10/12/2021		MQGPD		
	14/12/2021	1,408.96			
	15/12/2021	(25,007.20)	-		
	15/12/2021		FAL Payment		
	15/12/2021	1,259.60			
	15/12/2021		PERLS IX		
	15/12/2021		PERLS XIII		
	15/12/2021	(4,000.00)	Monthly Pension		
	17/12/2021	306.60	NABPH		
	17/12/2021	210.00	UMG		
	20/12/2021	194.40	WBCPI		
	21/12/2021	166.48	MBLPC		
	21/12/2021	1,282.80	WBC		
	22/12/2021	70,980.84	SKI Scheme		
	22/12/2021	704.22	Elders Limited		
	1/01/2022	1.66	Credit Interest		
	10/01/2022	(5,250.00)	Monthly Pension		
	19/01/2022	373.83	Magellan Infrastructure		
	1/02/2022	3.23	Credit Interest		
	7/02/2022	(15,000.00)	CSL SPP		
	10/02/2022	(5,250.00)	Monthly Pension		
	17/02/2022		CSL SPP		
	18/02/2022		WBC BBK PAY		
	18/02/2022	11,826.05			
	1/03/2022		Credit Interest		
	9/03/2022		SYD Scheme Payment		
	10/03/2022		MQGPD		
	10/03/2022		Monthly Pension		
	15/03/2022		PERLS IX		
	15/03/2022		PERLS XIII		
	16/03/2022	66.80			
	17/03/2022		NABPH		
	18/03/2022		WBCPI		
	21/03/2022		MBLPC		
	22/03/2022	(10,010.95)	-		
	23/03/2022	1,134.80	Sonic Heathcare		

As at 30 June 2022



Account Number	Account Description	Units Amoun	t \$	Opening \$	Closing \$
	23/03/2022	1,388.50	WPI		
	25/03/2022	155.31			
	28/03/2022	4,433.67			
	30/03/2022	2,242.88			
	30/03/2022	647.50	-		
	30/03/2022	976.80			
	31/03/2022	511.19			
	31/03/2022		Coles Group		
	31/03/2022		CBAPF Redeemed		
	31/03/2022		PERLS IX		
	1/04/2022	800.00			
	1/04/2022		Credit Interest		
	6/04/2022	653.11			
	8/04/2022		SPARK INFRASTRUCTURE		
	8/04/2022	237.59			
	10/04/2022		Monthly Pension		
	12/04/2022	291.27			
	12/04/2022		CHORUS		
	13/04/2022		WOW		
	21/04/2022		Cochler		
	1/05/2022		Credit Interest		
	2/05/2022	164.91	Term Deposit Interest		
	6/05/2022		Seven Group		
	10/05/2022		Monthly Pension		
	13/05/2022		CBAPK & WPR		
	16/05/2022	(10,013.55)	Buy IFT		
	20/05/2022		Magellan Flagship		
	1/06/2022	7.58	Credit Interest		
	7/06/2022	(15,749.95)	Buy CBA		
	8/06/2022	(9,978.55)	Buy CBAPK		
	10/06/2022	369.68	MQGPD		
	10/06/2022	(5,250.00)	Monthly Pension		
	15/06/2022	504.25	INFRATIL		
	15/06/2022	129.95	PERLS XIV		
	15/06/2022	128.13	PERLS XIII		
	17/06/2022	(10,010.35)	Buy WPR		
	17/06/2022	896.28	Elders Ltd		
	17/06/2022	322.85	NABPH		
	17/06/2022	128.63	UMG		
	20/06/2022	205.38	WBCPI		
	21/06/2022		MBLPC		
	24/06/2022	450.18	WBC		
	27/06/2022	(56.00)	ASIC		
290 0002	ANZ Cash Investment			56,686.36	25,984.68
	7/07/2021		CMC Markets		
	21/07/2021		CMC Markets		
	30/07/2021		Credit Interest		
	31/08/2021		Credit Interest		
	30/09/2021		Credit Interest		
	29/10/2021		CMC Markets		
	29/10/2021		Credit Interest		
	3/11/2021 31/12/2021		CMC Markets		
			CMC Markets		

Fund: MATAPO docId: 73090:MATAPO:da879ca2-eb2a-4196-9e14-e8e4acdf617e



Account Number	Account Description	Units Amoun	t Opening Closii \$          \$
	7/06/2022	(13,714.95)	CMC Markets
300	Sundry Debtors		5,613.00 4,691.0
300 0001	Sundry Debtors		5,613.00 4,691.0
	2/07/2021	1,128.00	NAB AUD 0.6 FRANKED, 30% CTR, DRP NIL DISC, BSP
	2/07/2021	(1,128.00)	NAB AUD 0.6 FRANKED, 30% CTR, DRP NIL DISC, BSP
	2/07/2021	1,735.30	MQG AUD 1.34 FRANKED, 30% CTR, 2.01 CFI, DRP 1.5%
	2/07/2021	(1,735.30)	MQG AUD 1.34 FRANKED, 30% CTR, 2.01 CFI, DRP 1.5%
	7/07/2021		SKI AUD 0.0263 FRANKED, 30% CTR, DRP SUSPENDED
	14/07/2021	(4,811.65)	Platinum Invest
	15/07/2021	(373.46)	PIXX Distribution
	21/07/2021		Magellan0002550946
	10/09/2021	359.28	MQGPD AUD 0.35928 FRANKED, 30% CTR, 0.53892 CFI
	10/09/2021		MQGPD AUD 0.35928 FRANKED, 30% CTR, 0.53892 CFI
	15/09/2021		SKI AUD 0.0263 FRANKED, 30% CTR, DRP SUSPENDED
	15/09/2021		CBAPJ AUD 0.4895 FRANKED, 30% CTR
	15/09/2021	(122.38)	CBAPJ AUD 0.4895 FRANKED, 30% CTR
	15/09/2021		CBAPF AUD 0.6924 FRANKED, 30% CTR
	15/09/2021		CBAPF AUD 0.6924 FRANKED, 30% CTR
	15/09/2021		CBAPE AUD 0.9218 FRANKED, 30% CTR
	15/09/2021		CBAPE AUD 0.9218 FRANKED, 30% CTR
	15/09/2021		LLC Income
	17/09/2021		NABPH AUD 0.6207 FRANKED, 30% CTR
	17/09/2021		NABPH AUD 0.6207 FRANKED, 30% CTR
	20/09/2021		WBCPI AUD 0.6578 FRANKED, 30% CTR
	20/09/2021		WBCPI AUD 0.6578 FRANKED, 30% CTR
	21/09/2021		BHP USD 2, 2 FRANKED, 30% CTR, DRP NIL DISC
	21/09/2021		BHP USD 2, 2 FRANKED, 30% CTR, DRP NIL DISC
	21/09/2021		BHP USD 2, 2 FRANKED, 30% CTR, DRP NIL DISC
	21/09/2021		BHP USD 2, 2 FRANKED, 30% CTR, DRP NIL DISC
	21/09/2021		MBLPC AUD 0.40692 FRANKED, 30% CTR, 0.61038 CFI
	21/09/2021		MBLPC AUD 0.40692 FRANKED, 30% CTR, 0.61038 CFI
	22/09/2021		EDV AUD 0.07 FRANKED, 30% CTR
	22/09/2021		EDV AUD 0.07 FRANKED, 30% CTR
	22/09/2021		SHL AUD 0.3575 FRANKED, 30% CTR, 0.1925 CFI, DRP
	22/09/2021		SHL AUD 0.3575 FRANKED, 30% CTR, 0.1925 CFI, DRP
	23/09/2021		TLS AUD 0.03 SPEC, 0.08 FRANKED, 30% CTR, DRP SUSF
	23/09/2021		TLS AUD 0.03 SPEC, 0.08 FRANKED, 30% CTR, DRP SUSF
	24/09/2021		QBE AUD 0.011 FRANKED, 30% CTR, 0.099 CFI, DRP NIL
	24/09/2021		QBE AUD 0.011 FRANKED, 30% CTR, 0.099 CFI, DRP NIL
	24/09/2021		WPL USD 0.3, 0.3 FRANKED, 30% CTR, DRP 1.5% DISC
	24/09/2021		WPL USD 0.3, 0.3 FRANKED, 30% CTR, DRP 1.5% DISC
	28/09/2021		COL AUD 0.28 FRANKED, 30% CTR, DRP NIL DISC
	28/09/2021		COL AUD 0.28 FRANKED, 30% CTR, DRP NIL DISC
	28/09/2021		EVN AUD 0.05 FRANKED, 30% CTR
	28/09/2021		EVN AUD 0.05 FRANKED, 30% CTR
	28/09/2021		EVN AUD 0.05 FRANKED, 30% CTR
	28/09/2021		EVN AUD 0.05 FRANKED, 30% CTR
	29/09/2021		CBA AUD 2 FRANKED, 30% CTR, DRP NIL DISC
	29/09/2021		CBA AUD 2 FRANKED, 30% CTR, DRP NIL DISC
	30/09/2021		CSL USD 1.18, 0.118 FRANKED, 30% CTR, 1.062 CFI, DRF
	30/09/2021		CSL USD 1.18, 0.118 FRANKED, 30% CTR, 1.062 CFI, DRF
	30/09/2021	1,085.62	RHC AUD 1.03 FRANKED, 30% CTR



Account Number	Account Description	Units Amount \$	
	30/09/2021	(1,085.62)	RHC AUD 1.03 FRANKED, 30% CTR
	30/09/2021		FMG AUD 2.11 FRANKED, 30% CTR, DRP NIL DISC
	30/09/2021		FMG AUD 2.11 FRANKED, 30% CTR, DRP NIL DISC
	30/09/2021		FMG AUD 2.11 FRANKED, 30% CTR, DRP NIL DISC
	30/09/2021		FMG AUD 2.11 FRANKED, 30% CTR, DRP NIL DISC
	1/10/2021		SPK NZD 0.125, 0.02205882 SUP, 15% WHT, DRP NIL
	1/10/2021		SPK NZD 0.125, 0.02205882 SUP, 15% WHT, DRP NIL
	7/10/2021		WES AUD 0.9 FRANKED, 30% CTR, DRP NIL DISC
	7/10/2021	(1,098.90)	WES AUD 0.9 FRANKED, 30% CTR, DRP NIL DISC
	7/10/2021	196.27	IVC AUD 0.095 FRANKED, 30% CTR, DRP NIL DISC
	7/10/2021	(196.27)	IVC AUD 0.095 FRANKED, 30% CTR, DRP NIL DISC
	8/10/2021	674.85	WOW AUD 0.55 FRANKED, 30% CTR, DRP NIL DISC
	8/10/2021	(674.85)	WOW AUD 0.55 FRANKED, 30% CTR, DRP NIL DISC
	12/10/2021	866.29	CNU NZD 0.145, 0.02558824 SUP, 15% WHT, DRP 2%
	12/10/2021	(866.29)	CNU NZD 0.145, 0.02558824 SUP, 15% WHT, DRP 2%
	15/10/2021	179.88	CBAPE AUD 0.2998 FRANKED, 30% CTR
	15/10/2021	(179.88)	CBAPE AUD 0.2998 FRANKED, 30% CTR
	18/10/2021	443.80	COH AUD UNFRANKED, 1.4 CFI
	18/10/2021	(443.80)	COH AUD UNFRANKED, 1.4 CFI
	30/11/2021	3,077.76	SKI AUD 0.12 SPEC, 0.12 FRANKED, 30% CTR, DRP SUSP
	8/12/2021	(3,077.76)	SKI AUD 0.12 SPEC, 0.12 FRANKED, 30% CTR, DRP SUSP
	10/12/2021	354.40	MQGPD AUD 0.3544 FRANKED, 30% CTR, 0.5316 CFI
	10/12/2021	(354.40)	MQGPD AUD 0.3544 FRANKED, 30% CTR, 0.5316 CFI
	14/12/2021	1,408.96	MQG AUD 1.088 FRANKED, 30% CTR, 1.632 CFI, DRP NIL
	14/12/2021	(1,408.96)	MQG AUD 1.088 FRANKED, 30% CTR, 1.632 CFI, DRP NIL
	15/12/2021	102.38	CBAPF AUD 0.6825 FRANKED, 30% CTR
	15/12/2021	(102.38)	CBAPF AUD 0.6825 FRANKED, 30% CTR
	15/12/2021	120.48	CBAPJ AUD 0.4819 FRANKED, 30% CTR
	15/12/2021	(120.48)	CBAPJ AUD 0.4819 FRANKED, 30% CTR
	15/12/2021	1,259.60	NAB AUD 0.67 FRANKED, 30% CTR, DRP NIL DISC, BSP
	15/12/2021	(1,259.60)	NAB AUD 0.67 FRANKED, 30% CTR, DRP NIL DISC, BSP
	17/12/2021	306.60	NABPH AUD 0.6132 FRANKED, 30% CTR
	17/12/2021		NABPH AUD 0.6132 FRANKED, 30% CTR
	17/12/2021	704.22	ELD AUD 0.044 FRANKED, 30% CTR, NIL CFI, DRP NIL
	17/12/2021		ELD AUD 0.044 FRANKED, 30% CTR, NIL CFI, DRP NIL
	17/12/2021		UMG AUD UNFRANKED, NIL CFI
	17/12/2021		UMG AUD UNFRANKED, NIL CFI
	20/12/2021		WBCPI AUD 0.648 FRANKED, 30% CTR
	20/12/2021		WBCPI AUD 0.648 FRANKED, 30% CTR
	21/12/2021		MBLPC AUD 0.40116 FRANKED, 30% CTR, 0.60174 CFI
	21/12/2021		MBLPC AUD 0.40116 FRANKED, 30% CTR, 0.60174 CFI
	21/12/2021		WBC AUD 0.6 FRANKED, 30% CTR, DRP NIL DISC
	21/12/2021		WBC AUD 0.6 FRANKED, 30% CTR, DRP NIL DISC
	19/01/2022		MGOC AUD DRP
	19/01/2022		MGOC AUD DRP
	25/02/2022		LLC AUD DRP NIL DISC
	10/03/2022		MQGPD AUD 0.3546 FRANKED, 30% CTR, 0.5319 CFI
	10/03/2022		MQGPD AUD 0.3546 FRANKED, 30% CTR, 0.5319 CFI
	15/03/2022		CBAPF AUD 0.6839 FRANKED, 30% CTR
	15/03/2022		CBAPF AUD 0.6839 FRANKED, 30% CTR
	15/03/2022		CBAPJ AUD 0.4854 FRANKED, 30% CTR
	15/03/2022		CBAPJ AUD 0.4854 FRANKED, 30% CTR
	16/03/2022	(66.80)	LLC AUD DRP NIL DISC



Account Number	Account Description	Units Amount \$	1 0
	17/03/2022	308.15	NABPH AUD 0.6163 FRANKED, 30% CTR
	17/03/2022		NABPH AUD 0.6163 FRANKED, 30% CTR
	18/03/2022	194.94	WBCPI AUD 0.6498 FRANKED, 30% CTR
	18/03/2022		WBCPI AUD 0.6498 FRANKED, 30% CTR
	21/03/2022		MBLPC AUD 0.40152 FRANKED, 30% CTR, 0.60228 CFI
	21/03/2022	(166.63)	MBLPC AUD 0.40152 FRANKED, 30% CTR, 0.60228 CFI
	23/03/2022	1,388.50	WPL USD 1.05, 1.05 FRANKED, 30% CTR, DRP 1.5% DISC
	23/03/2022	(1,388.50)	WPL USD 1.05, 1.05 FRANKED, 30% CTR, DRP 1.5% DISC
	23/03/2022	1,134.80	SHL AUD 0.4 FRANKED, 30% CTR, DRP SUSP
	23/03/2022	(1,134.80)	SHL AUD 0.4 FRANKED, 30% CTR, DRP SUSP
	25/03/2022	155.31	EVN AUD 0.03 FRANKED, 30% CTR
	25/03/2022	(155.31)	EVN AUD 0.03 FRANKED, 30% CTR
	28/03/2022		BHP USD 1.5, 1.5 FRANKED, 30% CTR, DRP NIL DISC
	28/03/2022	(4,433.67)	BHP USD 1.5, 1.5 FRANKED, 30% CTR, DRP NIL DISC
	30/03/2022	2,242.88	FMG AUD 0.86 FRANKED, 30% CTR, DRP NIL DISC
	30/03/2022	(2,242.88)	FMG AUD 0.86 FRANKED, 30% CTR, DRP NIL DISC
	30/03/2022	647.50	CBA AUD 1.75 FRANKED, 30% CTR, DRP NIL DISC
	30/03/2022	(647.50)	CBA AUD 1.75 FRANKED, 30% CTR, DRP NIL DISC
	30/03/2022	976.80	WES AUD 0.8 FRANKED, 30% CTR, DRP
	30/03/2022	(976.80)	WES AUD 0.8 FRANKED, 30% CTR, DRP
	31/03/2022	18.66	CBAPF AUD 0.1244 FRANKED, 30% CTR
	31/03/2022	(18.66)	CBAPF AUD 0.1244 FRANKED, 30% CTR
	31/03/2022	698.28	COL AUD 0.33 FRANKED, 30% CTR, DRP NIL DISC
	31/03/2022	(698.28)	COL AUD 0.33 FRANKED, 30% CTR, DRP NIL DISC
	31/03/2022	511.19	RHC AUD 0.485 FRANKED, 30% CTR
	31/03/2022	(511.19)	RHC AUD 0.485 FRANKED, 30% CTR
	1/04/2022	800.00	TLS AUD 0.02 SPEC, 0.08 FRANKED, 30% CTR, DRP NIL
	1/04/2022	(800.00)	TLS AUD 0.02 SPEC, 0.08 FRANKED, 30% CTR, DRP NIL
	6/04/2022	653.11	CSL USD 1.04, UNFRANKED, 1.04 CFI, DRP SUSP
	6/04/2022	(653.11)	CSL USD 1.04, UNFRANKED, 1.04 CFI, DRP SUSP
	8/04/2022	1,212.42	SPK NZD 0.125, 0.02205882 SUP, 15% WHT, DRP NIL
	8/04/2022		SPK NZD 0.125, 0.02205882 SUP, 15% WHT, DRP NIL
	8/04/2022		IVC AUD 0.115 FRANKED, 30% CTR, DRP NIL DISC
	8/04/2022	(237.59)	IVC AUD 0.115 FRANKED, 30% CTR, DRP NIL DISC
	12/04/2022	805.02	CNU NZD 0.14, 0.02470588 SUP, 15% WHT, DRP NIL
	12/04/2022		CNU NZD 0.14, 0.02470588 SUP, 15% WHT, DRP NIL
	12/04/2022	291.27	QBE AUD 0.019 FRANKED, 30% CTR, 0.171 CFI, DRP NIL
	12/04/2022	(291.27)	QBE AUD 0.019 FRANKED, 30% CTR, 0.171 CFI, DRP NIL
	21/04/2022	491.35	COH AUD UNFRANKED, 0.5425 CFI
	21/04/2022	(491.35)	COH AUD UNFRANKED, 0.5425 CFI
	10/06/2022		MQGPD AUD 0.36968 FRANKED, 30% CTR, 0.55452 CFI
	10/06/2022	(369.68)	MQGPD AUD 0.36968 FRANKED, 30% CTR, 0.55452 CFI
	15/06/2022	128.13	CBAPJ AUD 0.5125 FRANKED, 30% CTR
	15/06/2022		CBAPJ AUD 0.5125 FRANKED, 30% CTR
	17/06/2022		ELD AUD 0.084 FRANKED, 30% CTR, NIL CFI, DRP NIL
	17/06/2022		ELD AUD 0.084 FRANKED, 30% CTR, NIL CFI, DRP NIL
	17/06/2022		NABPH AUD 0.6457 FRANKED, 30% CTR
	17/06/2022		NABPH AUD 0.6457 FRANKED, 30% CTR
	17/06/2022		UMG AUD UNFRANKED, 0.015 CFI
	17/06/2022		UMG AUD UNFRANKED, 0.015 CFI
	20/06/2022		WBCPI AUD 0.6846 FRANKED, 30% CTR
	20/06/2022		WBCPI AUD 0.6846 FRANKED, 30% CTR
	21/06/2022	174 31	MBLPC AUD 0.42004 FRANKED, 30% CTR, 0.63006 CFI



Account Number	Account Units Description	Amount \$	1 0
	21/06/2022	(174.31)	MBLPC AUD 0.42004 FRANKED, 30% CTR, 0.63006 CFI
	24/06/2022		WBC AUD 0.61 FRANKED, 30% CTR, DRP NIL DISC
	24/06/2022		WBC AUD 0.61 FRANKED, 30% CTR, DRP NIL DISC
	29/06/2022		WPR AUD DRP SUSP
	30/06/2022	373.83	MGOC AUD DRP
	30/06/2022	70.43	LLC \$0.05295743 DIV
	30/06/2022	2,389.74	Platinum Debtor
	30/06/2022	1,114.58	PLA0004AU Distribution for 30/06/2022
450	Provisions for Tax - Fund		(12,288.87) (39,037.8
450 0009	Provision for Income Tax (Fund)		(12,288.87) (39,037.8
	30/10/2021	(0.08)	Increase Provision for Income Tax (Fund)
	30/10/2021	12,288.95	2021 ATO Refund
	30/06/2022	(39,037.81)	Current year tax expense
601	Term Deposits		- 286.8
601 0001	St George Term Deposit 0353740936		- 286.8
	2/07/2021		Term Deposit Interest
	2/05/2022	164.91	Term Deposit Interest
605	Australian Listed Shares		- 98,665.0
605 0125	Colesgroup Ordinary Fully Paid		- 1,290.7
	28/09/2021	592.48	COL AUD 0.28 FRANKED, 30% CTR, DRP NIL DISC
	31/03/2022	698.28	COL AUD 0.33 FRANKED, 30% CTR, DRP NIL DISC
605 0380	BHP Billiton Limited - Dividends		- 20,455.6
	21/09/2021		BHP USD 2, 2 FRANKED, 30% CTR, DRP NIL DISC
	21/09/2021		BHP USD 2, 2 FRANKED, 30% CTR, DRP NIL DISC
	28/03/2022		BHP USD 1.5, 1.5 FRANKED, 30% CTR, DRP NIL DISC
	1/06/2022	11,457.60	In-Specie BHP DIV \$11,457.60
605 0578	Chorus Ordinary Fully Paid Foreign Exempt Nzx 12/10/2021	866.20	- 1,671.3 CNU NZD 0.145, 0.02558824 SUP, 15% WHT, DRP 2%
	12/04/2022		CNU NZD 0.14, 0.02470588 SUP, 15% WHT, DRP NIL
605 0586	Evolution Ordinary Fully Paid	005.02	- 414.
005 0500	28/09/2021	193 95	EVN AUD 0.05 FRANKED, 30% CTR
	28/09/2021		EVN AUD 0.05 FRANKED, 30% CTR
	25/03/2022		EVN AUD 0.03 FRANKED, 30% CTR
605 0592	CBA PERLS IX		- 327.4
	15/09/2021	103.86	CBAPF AUD 0.6924 FRANKED, 30% CTR
	15/12/2021	102.38	CBAPF AUD 0.6825 FRANKED, 30% CTR
	15/03/2022		CBAPF AUD 0.6839 FRANKED, 30% CTR
	31/03/2022	18.66	CBAPF AUD 0.1244 FRANKED, 30% CTR
605 0643	Cochlear Limited - Dividends		- 935.
	18/10/2021		COH AUD UNFRANKED, 1.4 CFI
	21/04/2022	491.35	COH AUD UNFRANKED, 0.5425 CFI
605 0660	Commonwealth Bank of Australia (CBA) 29/09/2021	500.00	- 9,852.3 CBA AUD 2 FRANKED, 30% CTR, DRP NIL DISC
	8/10/2021		Dividend Component FF CBA
	30/03/2022		CBA AUD 1.75 FRANKED, 30% CTR, DRP NIL DISC
605 0664	CBA PERLS VII	0-7.50	- 732.9
000	15/09/2021	553.08	CBAPE AUD 0.9218 FRANKED, 30% CTR
	15/10/2021		CBAPE AUD 0.2998 FRANKED, 30% CTR
605 0671	CBA Cap		- 492.3
	15/09/2021	122.38	CBAPJ AUD 0.4895 FRANKED, 30% CTR

10/09/2021         359.28         MQGPD AUD 0.359/28 (FRANKED, 30% CTR, 0.5316 CFL           10/03/2022         354.60         MQGPD AUD 0.3546 FRANKED, 30% CTR, 0.5316 CFL           10/03/2022         354.60         MQGPD AUD 0.3566 FRANKED, 30% CTR, 0.5319 CFL           10/03/2022         354.60         MQGPD AUD 0.3566 FRANKED, 30% CTR, 0.5319 CFL           10/03/2021         168.87         MBLPC AUD 0.40692 FRANKED, 30% CTR, 0.6074 CTL           21/03/2021         166.48         MBLPC AUD 0.40592 FRANKED, 30% CTR, 0.6074 CTL           21/03/2022         174.31         MBLPC AUD 0.40502 FRANKED, 30% CTR, 0.63206 CFL           21/03/2022         174.31         MBLPC AUD 0.40152 FRANKED, 30% CTR, 0.63206 CFL           605 0727         National Australia Bank Limited Cap Note 3-Bbsw+3.50%         1.2.47           17/03/2021         310.35         NABPH AUD 0.6132 FRANKED, 30% CTR           17/03/2021         306.61         NABPH AUD 0.6132 FRANKED, 30% CTR           17/03/2021         322.85         NABPH AUD 0.6457 FRANKED, 30% CTR           17/03/2021         12.61.24         SPK NZD 0.125, 0.02205882 SUP, 15% WHT, DRP NIL           605 0738         Spark NZ Ordinary Fully Paid Foreign Exempt Nzz         2.473           17/03/2021         12.61.24         SPK NZD 0.125, 0.02205882 SUP, 15% WHT, DRP NIL           605 0737         K	Account Number	Account Description	Units	Amount \$	1 0	Closing \$
605 0683         Marci Group Cap Note 3-8bsw+4.15% Perp Non-cum Red T         1.437           10/12/2021         359.28         MGGPD AUD 0.35928 FRANKED, 30% CTR, 0.5319 CFI           10/03/2021         354.60         MGGPD AUD 0.35928 FRANKED, 30% CTR, 0.5319 CFI           10/03/2022         356.66         MGGPD AUD 0.35946 FRANKED, 30% CTR, 0.5319 CFI           21/05/2021         166.87         MBLPC AUD 0.40692 FRANKED, 30% CTR, 0.5549 CFI           21/03/2022         166.87         MBLPC AUD 0.40152 FRANKED, 30% CTR, 0.61038 CTR           21/03/2021         166.37         MBLPC AUD 0.40152 FRANKED, 30% CTR, 0.63006 CFI           21/05/2021         174.31         MBLPC AUD 0.4015 FRANKED, 30% CTR, 0.63006 CFI           17/09/2021         174.31         310.35           17/09/2021         304.50         NABPH AUD 0.6207 FRANKED, 30% CTR, 0.63006 CFI           17/09/2021         304.50         NABPH AUD 0.6137 FRANKED, 30% CTR           17/09/2021         12.41.24         SPK N2D 0.125, 0.02205882 SUP, 15% WHT, DRP NIL           605 0735         Spark N2 Ordinary Fully Paid Foreign Exempt Nz         2.473           17/02/2021         12.424         SPK N2D 0.125, 0.02205882 SUP, 15% WHT, DRP NIL           605 0735         Chierrary Fully Paid Foreign Exempt N2         WECP AUD 0.6436 FRANKED, 30% CTR           12/03/2021         1		15/03/2022		121.35	CBAPJ AUD 0.4854 FRANKED, 30% CTR	
10/09/2021         359.28         MQGPD AUD 0.359.28 rRANKED, 30% CTR, 0.5389.2 CT           10/03/2022         354.60         MQGPD AUD 0.3546 FRANKED, 30% CTR, 0.5319 CFI           10/03/2022         354.60         MQGPD AUD 0.3566 FRANKED, 30% CTR, 0.5319 CFI           10/03/2022         354.60         MQGPD AUD 0.3566 FRANKED, 30% CTR, 0.5319 CFI           10/03/2021         166.83         MBLPC AUD 0.40502 FRANKED, 30% CTR, 0.6173 cFI           21/03/2022         166.63         MBLPC AUD 0.40502 FRANKED, 30% CTR, 0.6173 cFI           21/03/2022         166.63         MBLPC AUD 0.40502 FRANKED, 30% CTR, 0.63006 CFI           605 0727         National Australia Bank Limited Cap Note 3-8bsw+3.50%         1.2.47           17/03/2021         306.61         NABPH AUD 0.6123 FRANKED, 30% CTR, 0.63006 CFI           17/03/2022         308.15         NABPH AUD 0.6132 FRANKED, 30% CTR, 0.63006 CFI           17/03/2021         306.61         NABPH AUD 0.6132 FRANKED, 30% CTR, 2.473           17/03/2022         308.15         NABPH AUD 0.6132 FRANKED, 30% CTR, 2.473           17/03/2021         1.241.24         SPK NZD 0.125, 0.02205882 SUP, 15% WHT, DRP NIL           605 073         Spark NZ Ordinary Fully Paid Foreign Exempt Nz         7.473           10/03/2021         1.241.24         SPK NZD 0.125, 0.02205882 SUP, 15% WHT, DRP NIL           605					CBAPJ AUD 0.5125 FRANKED, 30% CTR	
10/12/2021         354.60         MGQEPD AUD 0.3544 FEANKED, 30% CTR, 0.5319 CFL           10/03/2022         364.60         MGQEPD AUD 0.3546 FEANKED, 30% CTR, 0.5319 CFL           605.069         Macquarie Bark Limited Cap Note 3-Bbswr4.70% PERP Non         -         -           21/03/2021         166.87         MBLPC AUD 0.40692 FRANKED, 30% CTR, 0.53492 CFL         -           21/03/2022         166.87         MBLPC AUD 0.4016 FRANKED, 30% CTR, 0.63006 CFL         -           21/06/2022         174.31         MBLPC AUD 0.40249 FRANKED, 30% CTR, 0.63006 CFL         -           70/07/2021         306.60         NABPH AUD 0.6207 FRANKED, 30% CTR, 0.63006 CFL         -           17/02/2021         306.60         NABPH AUD 0.6207 FRANKED, 30% CTR, 0.63006 CFL         -           17/02/2021         306.50         NABPH AUD 0.6207 FRANKED, 30% CTR, 0.63006 CFL         -           17/02/2021         306.50         NABPH AUD 0.613 FRANKED, 30% CTR, 0.7802         -           17/02/2021         12,21.24         SPK NZD 0.125, 0.02205882 SUP, 15% WHT, DRP NIL         -           605 0736         Kettapa Bank King Corporation Cap Note 3-Bbsw13.70%         -         7.82           20/03/2021         12,91.44         SWCPI AUD 0.6578 FRANKED, 30% CTR, 0.78         -           20/03/2021         12,91.44         SWCPI AUD 0	605 0683		v+4.15% Perp Non-c		-	1,437.96
10/03/2021         354.60         MG/GEP AUD 0.354.6 FRANKED, 30% CTR, 0.55452 CF           605.0696         Macquarie Bank Limited Cap Note 3 Bbswi-4.70% PERN Non 71/09/2021         668         MBLP C AUD 0.40692 FRANKED, 30% CTR, 0.6138 CFL           21/03/2022         166.63         MBLP C AUD 0.40692 FRANKED, 30% CTR, 0.60174 CFL         0.6302 CFL           21/03/2022         166.63         MBLP C AUD 0.4152 FRANKED, 30% CTR, 0.60174 CFL         0.6302 CFL           605 0727         National Australia Bank Limited Cap Note 3-Bbswi-3.50%         NABPH AUD 0.6132 FRANKED, 30% CTR         0.6302 CFL           605 0730         Spark NZ Ordinary Fully Paid Foreign Exempt Nzz         NABPH AUD 0.6132 FRANKED, 30% CTR         2.473           71/03/2021         306.61         NABPH AUD 0.6153 FRANKED, 30% CTR         7.2473           7003/02021         12.612.4         SPK NZD 0.125, 0.02205882 SUP, 15% WHT, DRP NIL         605 0730           605 0730         Spark NZ Ordinary Fully Paid Foreign Exempt Nzz         7.2473         7.2473           7003/2021         197.34         WBCPI AUD 0.6578 FRANKED, 30% CTR         7.2473           7003/2021         197.34         WBCPI AUD 0.6684 FRANKED, 30% CTR         7.2473           7003/2021         197.34         WBCPI AUD 0.678 FRANKED, 30% CTR         7.2473           7003/2022         205.33         WBCPI AUD 0						
10/06/2022         366.8         MGGPD AUD 0.36968 FRANKED, 30% CTR, 0.55452 CTR, 0.5032 CTR, 0.50306 CTR, 17/02/202         17632 CTR, 0.50306 CTR, 0.50306 CTR, 0.50306 CTR, 17/02/202         3203           605 0737         Natornal Australia Bank Limited Cap Note 3 Bbsw+3.50%         NABPH AUD 0.6207 FRANKED, 30% CTR, 0.63006 CTR, 17/02/202         3223           605 0730         Spark NZ Ordinary Fully Paid Foreign Exempt NZ         XABPH AUD 0.6457 FRANKED, 30% CTR, 0.50306 CTR, 17/02/202         2473           605 0730         Spark NZ Ordinary Fully Paid Foreign Exempt NZ         YEV NZD 0.125, 0.02205882 SUP, 15% WHT, DRP NIL, 804/202         2473           605 0738         CERtapac Banking Corporation Cap Note 3-Bbsw+3.70%         YEV NZD 0.125, 0.02205882 SUP, 15% WHT, DRP NIL, 20/02/2022         2493           605 0737         Endeavour Group Limited         594         YEV NZD 0.125, 0.02205882 SUP, 15% WHT, DRP NIL, 20/02/2022         2503           605 0737         Endeavour Group Limited         504         YEV NZD 0.125, 0.02205882 SUP, 15% WHT, DRP NIL, 20/02/202         2503           605 0737         Endeavour Group Limited         504         YEV AUD 0.0578 FRANKED, 30% CTR, 1.052 CFL DRP		10/12/2021		354.40	MQGPD AUD 0.3544 FRANKED, 30% CTR, 0.53	816 CFI
605 0696         Macquare Bank Limited Cap Note 3-Bbswi 4.70% PERP Non         676           21/09/2021         168.87           12/12/2021         166.87           12/12/2021         166.63           12/12/2021         166.63           050 0727         National Australia Bank Limited Cap Note 3-Bbswi 35.0%         176.01           17/12/2021         306.61           17/12/2021         306.61           17/12/2021         306.51           17/12/2021         306.51           17/06/2022         308.15           17/06/2022         308.15           17/02/2021         12.61.2           17/02/2021         12.61.2           17/02/2021         12.61.2           17/02/2021         12.61.2           17/02/2021         12.61.2           100/9/2021         12.1.2.42           100/9/2021         12.1.2.42           100/9/2021         12.1.2.42           100/9/2021         12.1.2.42           100/9/2021         12.1.2.42           100/9/2021         12.1.2.43           100/9/2021         12.1.2.43           100/9/2021         12.1.43           100/9/2021         12.1.43           100.04/9/2028		10/03/2022		354.60	MQGPD AUD 0.3546 FRANKED, 30% CTR, 0.53	819 CFI
21/09/2021         166.8         MBLPC AUD 0.40692 FRANKED, 30% CTR, 0.60193 CFL           21/03/2022         166.3         MBLPC AUD 0.40116 FRANKED, 30% CTR, 0.60193 CFL           21/06/2022         174.31         MBLPC AUD 0.40152 FRANKED, 30% CTR, 0.63006 CFL           17/09/2021         166.63         MBLPC AUD 0.42004 FRANKED, 30% CTR, 0.63006 CFL           17/09/2021         300.55         NABPH AUD 0.6207 FRANKED, 30% CTR, 0.63006 CTR           17/09/2021         300.55         NABPH AUD 0.6133 FRANKED, 30% CTR, 0.63006 CTR           17/09/2021         302.55         NABPH AUD 0.6453 FRANKED, 30% CTR, 0.4733           17/06/2022         322.85         NABPH AUD 0.6453 FRANKED, 30% CTR, 0.24733           17/06/2021         1.261.24         SPK NZD 0.125, 0.02205882 SUP, 15% WHT, DRP NIL           8/04/2022         1.21.24         SPK NZD 0.125, 0.02205882 SUP, 15% WHT, DRP NIL           8/04/2022         1.241.24         SPK NZD 0.125, 0.02205882 SUP, 15% WHT, DRP NIL           8/04/2022         1.241.24         SPK NZD 0.125, 0.02205882 SUP, 15% WHT, DRP NIL           8/04/2022         1.244.04         WBCPI AUD 0.6436 FRANKED, 30% CTR           20/09/2021         1.94.44         WBCPI AUD 0.6436 FRANKED, 30% CTR           20/09/2021         1.94.44         WBCPI AUD 0.6436 FRANKED, 30% CTR, 1.062 CFL           20/09/2021		10/06/2022		369.68	MQGPD AUD 0.36968 FRANKED, 30% CTR, 0.5	5452 CFI
21/12/2021         166.48         MBLPC AUD 0.40116 FRANKED, 30% CTR, 0.60174 CFI           21/06/2022         174.31         MBLPC AUD 0.40152 FRANKED, 30% CTR, 0.6306 CFI           605 0727         National Australia Bank Limited Cap Note 3-Bbsw-3.50%         -         1,24.7           17/12/2021         306.60         NABPH AUD 0.6327 FRANKED, 30% CTR, 0.5306 CFI         -           17/06/2022         308.15         NABPH AUD 0.6132 FRANKED, 30% CTR, 0.5306 CFI         -           17/06/2023         308.15         NABPH AUD 0.6432 FRANKED, 30% CTR, 0.5306 CFI         -           17/06/2023         322.85         NABPH AUD 0.6432 FRANKED, 30% CTR, 0.5306 CFI         -           605 0730         Spark NZ Ordinary Fully Paid Foreign Exempt Nzx         -         <	605 0696	Macquarie Bank Limited Cap	Note 3-Bbsw+4.70%	PERP Non	-	676.29
21/03/2022         1103/2022         174.31         MBLPC AUD 0.41024 FRANKED, 30% CTR, 0.60228 CFI           605 0727         National Australia Bank Limited Cap Note 3-Bbsw+3.50%         -         1,247.           17/09/2021         310.35         NABPH AUD 0.6207 FRANKED, 30% CTR, 0.63006 CTR         -           17/03/2022         308.15         NABPH AUD 0.6133 FRANKED, 30% CTR         -           17/03/2022         308.15         NABPH AUD 0.6163 FRANKED, 30% CTR         -           605 0730         Spark N2 Ordinary Fully Paid Foreign Exempt Nzx         -         2,473.           17/02/2021         1261.24         SPK NZD 0.125, 0.02205882 SUP, 15% WHT, DRP NIL           605 0730         Spark N2 Ordinary Fully Paid Foreign Exempt Nzx         -         2,473.           605 0731         Westpac Banking Corporation Cap Note 3 -Bbsw+3.70%         WECPI AUD 0.6438 FRANKED, 30% CTR         -           605 0732         Endeavour Group Limited         -         85.         -         -         792.           605 0737         Chadavour Group Limited         -         85.         -         -         792.           605 0737         Chiedavour Group Limited         -         -         53.6           605 0737         Chiedavour Group Limited         -         -         -		21/09/2021		168.87	MBLPC AUD 0.40692 FRANKED, 30% CTR, 0.61	1038 CFI
21/06/2022       174.31       MBLPC AUD 0.42004 FRANKED, 30% CTR, 0.63006 CFR, 0.7247, 17/09/2021         605 0727       National Australia Bank Limited Cap Note 3-Bbsw+3.50%       NABPH AUD 0.6127 FRANKED, 30% CTR         17/10/2021       306.60       NABPH AUD 0.6133 FRANKED, 30% CTR         17/06/2022       302.55       NABPH AUD 0.6137 FRANKED, 30% CTR         17/06/2022       322.85       NABPH AUD 0.6457 FRANKED, 30% CTR         17/06/2022       1.212.42       SPK NZD 0.125, 0.02205882 SUP, 15% WHT, DRP NIL         804/2022       1.212.42       SPK NZD 0.125, 0.02205882 SUP, 15% WHT, DRP NIL         804/2022       1.212.42       SPK NZD 0.125, 0.02205882 SUP, 15% WHT, DRP NIL         605 0730       Westpac Banking Corporation Cap Note 3-Bbsw+3.70%       -       792.         20/09/2021       194.40       WBCPI AUD 0.6437 FRANKED, 30% CTR       -       792.         20/06/202       205.38       WECPI AUD 0.6438 FRANKED, 30% CTR       -       8.58         605 0737       Endeavour Group Limited       -       8.58       100.40 UN GRANKED, 30% CTR       -       1.368.         30/09/2021       715.34       CSL USD 1.18, 0.118 FRANKED, 30% CTR       -       1.368.         30/09/2021       715.34       CSL USD 1.04, UNFRANKED, 0.015 CFI       -       3.368.		21/12/2021		166.48	MBLPC AUD 0.40116 FRANKED, 30% CTR, 0.60	0174 CFI
605 0727         National Australia Bank Limited Cap Note 3-Bbsw+3.50%         -         1,247, 17/09/2021           17/12/2021         300.60         NABPH AUD 0.6132 FRANKED, 30% CTR           17/03/2022         302.15         NABPH AUD 0.6132 FRANKED, 30% CTR           17/03/2022         302.15         NABPH AUD 0.6457 FRANKED, 30% CTR           05 0730         Spark NZ Ordinary Fully Paid Foreign Exempt Nzx         -         2,473, 170/2021           605 0736         Westpac Banking Corporation Cap Note 3-Bbsw+3.70%         -         792, 201/22/201           20/09/2021         197.34         WBCPI AUD 0.6578 FRANKED, 30% CTR         -           20/09/2021         197.34         WBCPI AUD 0.6484 FRANKED, 30% CTR         -           20/06/2022         205.38         WBCPI AUD 0.6484 FRANKED, 30% CTR         -         85.89           605 0737         Endeavour Group Limited         -         85.89         EDV AUD 0.07 FRANKED, 30% CTR         -         85.89           605 0775         Limited - Dividends         -         1,368, 30/09/2021         -         338, 17/12/2021         -         504, 150, 40/00, 40/01, 40/07, 40/01, 40/07, 40/01, 40/07, 40/01, 40/01, 40/07, 40/01, 40/01, 40/01, 40/07, 40/01,		21/03/2022		166.63	MBLPC AUD 0.40152 FRANKED, 30% CTR, 0.60	0228 CFI
17/09/2021       310.35       NA8PH AUD 0.62132 FRANKED, 30% CTR         17/102/2021       306.15       NA8PH AUD 0.6132 FRANKED, 30% CTR         17/06/2022       302.85       NA8PH AUD 0.6457 FRANKED, 30% CTR         605 0730       Spark NZ Ordinary Fully Paid Foreign Exempt Nzx       2,473.         17/102/2021       1,212.42       SPK NZD 0.125, 0.02205882 SUP, 15% WHT, DRP NIL         8/04/2022       1,212.42       SPK NZD 0.125, 0.02205882 SUP, 15% WHT, DRP NIL         20/09/2021       194.40       WBCPI AUD 0.6457 FRANKED, 30% CTR         20/09/2021       194.40       WBCPI AUD 0.6498 FRANKED, 30% CTR         20/09/2021       194.40       WBCPI AUD 0.6498 FRANKED, 30% CTR         20/09/2021       194.40       WBCPI AUD 0.6498 FRANKED, 30% CTR         20/09/2021       205.38       WBCPI AUD 0.6498 FRANKED, 30% CTR         20/09/2021       85.89       EDV AUD 0.6498 FRANKED, 30% CTR         20/09/2021       85.89       EDV AUD 0.6498 FRANKED, 30% CTR         605 0739       CSL Limited - Dividends       -       1,368.         30/09/2021       653.11       CSL USD 1.18, 0.118 FRANKED, 30% CTR, 1.662 CFI, DR       -         605 0775       United Mait Group Limited       -       1,368.         17/06/2022       128.03       UMG AUD UNFRANKED, 1.04		21/06/2022		174.31	MBLPC AUD 0.42004 FRANKED, 30% CTR, 0.63	3006 CFI
17/12/2021       306.60       NABPH AUD 0.6132 FRANKED, 30% CTR         17/06/2022       302.15       NABPH AUD 0.6457 FRANKED, 30% CTR         605 0730       Spark NZ Ordinary Fully Paid Foreign Exempt NZx       2.473.         1/10/2021       1,261.24       SPK NZD 0.125, 0.02205882 SUP, 15% WHT, DRP NIL         605 0730       Westpate Banking Corporation Cap Note 3-Bbsw+3.70%       -       792.         20/09/2021       197.34       WBCPI AUD 0.6437 FRANKED, 30% CTR       -         18/03/2022       194.40       WBCPI AUD 0.6438 FRANKED, 30% CTR       -         20/06/2021       194.40       WBCPI AUD 0.6438 FRANKED, 30% CTR       -         18/03/2022       194.40       WBCPI AUD 0.6436 FRANKED, 30% CTR       -       85.         20/06/2022       205.38       WBCPI AUD 0.6436 FRANKED, 30% CTR       -       85.         20/09/2021       194.40       WBCPI AUD 0.6466 FRANKED, 30% CTR       -       85.         20/09/2021       75.34       CSL USD 1.18, 0.118 FRANKED, 30% CTR       -       85.         20/09/2021       71.21       210.00       UMG AUD UNFRANKED, 30% CTR       -       85.         20/09/2021       71.22       20.02       20.02       20.02       20.02       20.02       20.02       20.02       20.02 <td>605 0727</td> <td>National Australia Bank Limite</td> <td>ed Cap Note 3-Bbsw+</td> <td>-3.50%</td> <td>-</td> <td>1,247.95</td>	605 0727	National Australia Bank Limite	ed Cap Note 3-Bbsw+	-3.50%	-	1,247.95
17/03/2022       308.15       NABPH AUD 0.6163 FRANKED, 30% CTR         605       322.85       NABPH AUD 0.6457 FRANKED, 30% CTR         605       1/10/2021       1,261.24       SPK NZD 0.125, 0.02205882 SUP, 15% WHT, DRP NIL         605       0/40/2021       1,211.24       SPK NZD 0.125, 0.02205882 SUP, 15% WHT, DRP NIL         605       0/40/2021       1,211.24       SPK NZD 0.125, 0.02205882 SUP, 15% WHT, DRP NIL         605       0/12/2021       197.34       WBCPI AUD 0.6578 FRANKED, 30% CTR       7.9.2         20/09/2021       197.34       WBCPI AUD 0.648 FRANKED, 30% CTR       8.9.2         20/09/2021       194.49       WBCPI AUD 0.6498 FRANKED, 30% CTR       8.5.2         20/09/2021       194.34       WBCPI AUD 0.6498 FRANKED, 30% CTR       8.5.2         20/09/2021       195.34       WBCPI AUD 0.6498 FRANKED, 30% CTR       8.5.2         20/09/2021       65.81       CLUD 0.077 FRANKED, 30% CTR       8.5.2         20/09/2021       65.81       CLUD 0.077 FRANKED, 30% CTR       8.5.2         20/09/2021       65.81       CLUD 0.041 FRANKED, 30% CTR       8.5.2         20/09/2021       171.54       CLUD 1.18, 0.118 FRANKED, 30% CTR       1.368.3         30/09/2021       171.54       CLUD 1.040 UNFRANKED, 1.04 CFI, DRP NIL <t< td=""><td></td><td>17/09/2021</td><td></td><td>310.35</td><td>NABPH AUD 0.6207 FRANKED, 30% CTR</td><td></td></t<>		17/09/2021		310.35	NABPH AUD 0.6207 FRANKED, 30% CTR	
17/06/2022       322.85       NABPH AUD 0.6457 FRANKED, 30% CTR         605 073       Spark NZ Ordinary Fully Paid Foreign Exempt Nzu       -       2,473         8/04/2021       1,212.42       SPK NZD 0.125, 0.02205882 SUP, 15% WHT, DRP NIL         8/04/2021       1,212.42       SPK NZD 0.125, 0.02205882 SUP, 15% WHT, DRP NIL         6/05 0736       Westpa Banking Corporation Cap Note 3-Bbsw+3.70%       -       792.         2/01/2/2021       194.34       WBCPI AUD 0.6578 FRANKED, 30% CTR       -       782.         2/01/2/2021       194.34       WBCPI AUD 0.6488 FRANKED, 30% CTR       -       85.         2/01/2/2021       194.34       WBCPI AUD 0.6488 FRANKED, 30% CTR       -       85.         2/01/2/2021       203.38       WBCPI AUD 0.6488 FRANKED, 30% CTR       -       85.         2/01/2/2021       203.38       WBCPI AUD 0.6486 FRANKED, 30% CTR       -       85.         2/01/2/2021       203.38       WBCPI AUD 0.6486 FRANKED, 30% CTR       -       85.         2/01/2/2021       653.11       CSL Umited AUD 0.6498 FRANKED, 30% CTR, 1.062 CFI, DR       -       1.368.         3/01/9/2021       715.34       CSL Umited AUD 0.0441 FRANKED, 30% CTR, 1.062 CFI, DR       -       1.368.         3/01/9/2021       715.34       CSL Umited AUD UNFRANKED, NUL		17/12/2021		306.60	NABPH AUD 0.6132 FRANKED, 30% CTR	
605 0730         Spark NZ Ordinary Fully Paid Foreign Exempt Nzx         2,473.           1/10/2021         1,261.24         SPK NZD 0.125, 0.02205882 SUP, 15% WHT, DRP NIL           605 0736         Westpac Banking Corporation Cap Note 3-Bbsw+3.70%         792.           20/09/2021         197.34         WBCPI AUD 0.6578 FRANKED, 30% CTR           20/09/2021         194.40         WBCPI AUD 0.648 FRANKED, 30% CTR           20/06/2022         205.38         WBCPI AUD 0.648 FRANKED, 30% CTR           20/06/2021         205.38         WBCPI AUD 0.648 FRANKED, 30% CTR           20/06/2021         205.38         WBCPI AUD 0.678 FRANKED, 30% CTR           20/06/2022         205.38         WBCPI AUD 0.648 FRANKED, 30% CTR           605 0737         Endeavour Group Limited         85.89           22/09/2021         715.34         CSL USD 1.18, 0.118 FRANKED, 30% CTR           6/04/2022         653.11         CSL USD 1.04, UNFRANKED, 1.04 CFI, DRP SUSP           605 0775         United Malt Group Limited         308           1/7/02/202         128.63         UMG AUD UNFRANKED, NIL CFI           1/7/02/202         128.63         UMG AUD UNFRANKED, NIL CFI           1/7/02/202         129.95         FERLS XIV           605 0775         Infrati Limited         1.600		17/03/2022		308.15	NABPH AUD 0.6163 FRANKED, 30% CTR	
1/10/2021         1,261.24         SPK NZD 0,125, 0.02205882 SUP, 15% WHT, DRP NIL 8/04/2022           605 0736         Westpac Banking Corporation Cap Note 3-Bbsw+3.70%         -         792.           20/09/2021         197.34         WBCPI AUD 0.6578 FRANKED, 30% CTR         -           20/12/2021         194.49         WBCPI AUD 0.648 FRANKED, 30% CTR         -           20/06/2022         205.8         WBCPI AUD 0.648 FRANKED, 30% CTR         -           20/06/2022         205.8         WBCPI AUD 0.648 FRANKED, 30% CTR         -           605 0737         Endeavour Group Limited         -         -         8.5           20/09/2021         715.34         CSL USD 1.18, 0.118 FRANKED, 30% CTR         -         1.66           605 0739         CSL Limited - Dividends         -         1.36.8         -         1.36.8           30/09/2021         715.34         CSL USD 1.18, 0.118 FRANKED, 30% CTR         1.062 CFI, DR           605 0775         United Malt Group Limited         -         338         -         1.36.8           171/2/2021         210.60         UMG AUD UNFRANKED, NIL CFI         -         504.1           17/06/2022         504.25         INFRATIL         -         129.9           605 0783         Commonwealth Bank Of Australia.		17/06/2022		322.85	NABPH AUD 0.6457 FRANKED, 30% CTR	
8/04/2022       1,212.42       SPK NZD 0.125, 0.02205882 SUP, 15% WHT, DRP NIL         605 0736       Westpa Banking Corporation Cap Note 3-Bbsw+3.70%       -       7.22,         20/09/2021       197.34       WBCPI AUD 0.6578 FRANKED, 30% CTR       20/12/2021         18/03/2022       194.49       WBCPI AUD 0.6488 FRANKED, 30% CTR       20/06/2022         605 0737       Endeavour Group Limited       -       85.         22/09/2021       85.89       EDV AUD 0.07 FRANKED, 30% CTR       -         605 0737       CSL Limited - Dividends       -       -       3.8.         605 0740       CSL USD 1.18, 0.118 FRANKED, 30% CTR, 1.062 CFI, DR       -       3.8.         606 074/2022       653.11       CSL USD 1.04, UNFRANKED, NIL CFI, DRP SUSP       -       -       3.8.         717/12/2021       210.00       UMG AUD UNFRANKED, NIL CFI       -       3.8.         717/06/2022       128.63       UMG AUD UNFRANKED, NIL CFI       -       5.04         717/06/2022       128.59       FRAST       -       1.20         605 0783       Commonwealth Bank Of Australia. Cap Note 3-Bbsw+2.75%       -       1.29       1.506/2022       5.04       1.600         717/12/2021       704.22       EDA VD 0.044 FRANKED, 30% CTR, NIL CFI, DRP NIL       <	605 0730	Spark NZ Ordinary Fully Paid	-oreign Exempt Nzx		-	2,473.66
605 0736       Westpac Banking Corporation Cap Note 3-Bbsw+3.70%       -       792.         20/09/2021       197.34       WBCPI AUD 0.6578 FRANKED, 30% CTR       20/66/2022         20/06/2022       205.38       WBCPI AUD 0.6488 FRANKED, 30% CTR       605         605 0737       Endeavour Group Limited       -       85.         20/06/2022       205.38       WBCPI AUD 0.6486 FRANKED, 30% CTR       -         605 0739       CSL Limited - Dividends       -       1,368.         30/09/2021       715.34       CSL USD 1.18, 0.118 FRANKED, 30% CTR, 1.062 CFI, DR       -         605 0775       United Malt Group Limited       -       -       338.         17/12/2021       210.00       UMG AUD UNFRANKED, NIL CFI       -       -         17/06/2022       504.25       INFRATIL       -       129.         605 0777       Infratil Limited       -       -       504.         15/06/2022       504.25       INFRATIL       -       129.         605 0775       Elders Limited - Dividends       -       160.       -       129.         15/06/2022       504.25       INFRATIL       -       129.       129.         15/06/2022       504.25       INFCATIL       -       605. <td></td> <td>1/10/2021</td> <td></td> <td>1,261.24</td> <td>SPK NZD 0.125, 0.02205882 SUP, 15% WHT, D</td> <td>DRP NIL</td>		1/10/2021		1,261.24	SPK NZD 0.125, 0.02205882 SUP, 15% WHT, D	DRP NIL
20/09/2021         197.34         WBCPI AUD 0.6578 FRANKED, 30% CTR           20/12/2021         194.40         WBCPI AUD 0.648 FRANKED, 30% CTR           18/03/2022         205.38         WBCPI AUD 0.648 FRANKED, 30% CTR           20/06/2022         205.38         WBCPI AUD 0.648 FRANKED, 30% CTR           605 0737         Endeavour Group Limited         -         85           22/09/2021         85.89         EVO AUD 0.057 FRANKED, 30% CTR         55           605 0739         CSL Limited - Dividends         -         1,368           30/09/2021         715.34         CSL USD 1.04, UNFRANKED, 30% CTR, 10.62 CFI, DR           605 0750         United Mait Group Limited         -         338.           17/12/2021         210.00         UMG AUD UNFRANKED, NIL CFI           17/06/2022         128.63         UMG AUD UNFRANKED, 30% CTR, NIL CFI           15/06/2022         504.25         INFRATIL           605 0783         Commonwealth Bank Of Australia. Cap Note 3-Bbsw+2,75%         -         129.           15/06/2022         129.51         PERLS XIV         -         140.00           605 0783         Commonwealth Bank Of Australia. Cap Note 3-Bbsw+2,75%         -         129.           15/06/2022         129.51         PERLS XIV         -		8/04/2022		1,212.42	SPK NZD 0.125, 0.02205882 SUP, 15% WHT, D	DRP NIL
20/12/2021       194.40       WBCPI AUD 0.648 FRANKED, 30% CTR         18/03/2022       194.94       WBCPI AUD 0.6498 FRANKED, 30% CTR         20/06/2022       205.38       WBCPI AUD 0.6496 FRANKED, 30% CTR         605 0737       Endeavour Group Limited       -       85.8         22/09/2021       85.89       EDV AUD 0.07 FRANKED, 30% CTR       -       1,368.         30/09/2021       653.11       CSL USD 1.18, 0.118 FRANKED, 30% CTR, 1.062 CFI, DR       -       1,368.         605 0775       United Mait Group Limited       -       -       338.         17/12/2021       212.83       UMG AUD UNFRANKED, 1.04 CFI, DRP SUSP       504.20         605 0777       Infratil Limited       -       -       504.20         17/06/2022       504.25       INFRATIL       -       129.         605 0777       Infratil Limited       -       -       604.20         15/06/2022       504.25       INFRATIL       -       129.         15/06/2022       504.25       INFRATIL       -       687.29         605 0783       Elders Limited - Dividends       -       -       687.29         17/10/2021       7/06/2022       506.28       ELD AUD 0.084 FRANKED, 30% CTR, NIL CFI, DRP NIL         1	605 0736	Westpac Banking Corporatior	Cap Note 3-Bbsw+3	8.70%	-	792.06
18/03/2022         194.94         WBCPI AUD 0.6498 FRANKED, 30% CTR           2006/2022         205.38         WBCPI AUD 0.6846 FRANKED, 30% CTR           605 0730         Endeavour Group Limited         500 AUD 0.07 FRANKED, 30% CTR           605 0739         CSL Limited - Dividends         1,368.           30/09/2021         715.34         CSL USD 1.18, 0.118 FRANKED, 30% CTR, 1.062 CFI, DR           605 0730         United Malt Group Limited         308.           17/12/2021         210.00         UMG AUD UNFRANKED, NUL CFI           17/16/2022         128.63         UMG AUD UNFRANKED, 0.015 CFI           605 0730         Commonwealth Bank Of Australia. Cap Note 3-Bbsw+2.75%         INFRATIL           15/06/2022         504.25         INFRATIL           17/06/2022         208.28         ELD AUD 0.044 FRANKED, 30% CTR, NIL CFI, DRP NIL           15/06/2022         129.59         PERLS XIV           605 0783         Commonwealth Bank Of Australia. Cap Note 3-Bbsw+2.75%         ILD AUD 0.044 FRANKED, 30% CTR, NIL CFI, DRP NIL           17/06/2022         896.28         ELD AUD 0.044 FRANKED, 30% CTR, NIL CFI, DRP NIL           17/06/2022         896.28         ELD AUD 0.044 FRANKED, 30% CTR, NIL CFI, DRP NIL           17/06/2022         896.28         ELD AUD 0.044 FRANKED, 30% CTR, NIL CFI, DRP NIL		20/09/2021		197.34	WBCPI AUD 0.6578 FRANKED, 30% CTR	
20/06/202         205.38         WBCPI AUD 0.6846 FRANKED, 30% CTR           605 0737         Endeavour Group Limited         -         85.89           20/09/2021         85.89         EDV AUD 0.07 FRANKED, 30% CTR         1.368.           30/09/2021         715.34         CSL USD 1.18, 0.118 FRANKED, 30% CTR, 1.062 CFI, DR         6/04/2022           605 0737         G/04/2022         653.11         CSL USD 1.04, UNFRANKED, 1.04 CFI, DRP SUSP         338.           6/04/2022         10164         T/12/2021         210.00         UMG AUD UNFRANKED, NIL CFI, DRP SUSP           605 0737         Infratil Limited         -         504.           7/12/2021         210.00         UMG AUD UNFRANKED, NIL CFI, DRP SUSP         506.           605 0738         Commonwealth Bank Of Australia. Cap Note 3-Bbsw+2.756         INFRATIL         504.           605 0738         Commonwealth Bank Of Australia. Cap Note 3-Bbsw+2.756         INFRATIL         1.209.           605 0739         Elders Limited - Dividends         -         1.600.           7/12/2021         704.22         ELD AUD 0.044 FRANKED, 30% CTR, NIL CFI, DRP NIL         1.706/2022           605 0925         Fortescue Metals Grp - Dividends         -         6.627.           605 0926         Fortescue Metals Grp - Dividends         -		20/12/2021		194.40	WBCPI AUD 0.648 FRANKED, 30% CTR	
605 0737       Endeavour Group Limited       -       -       85.89         22/09/2021       85.89       EDV AUD 0.07 FRANKED, 30% CTR       -       1,368.         605 0730       CSL Limited - Dividends       -       1,368.         30/09/2021       715.34       CSL USD 1.18, 0.118 FRANKED, 30% CTR, 1.062 CFI, DR       6/04/2022         605 0775       United Malt Group Limited       -       338.         17/12/2021       210.00       UMG AUD UNFRANKED, NIL CFI       -       504.         17/106/2022       128.63       UMG AUD UNFRANKED, 0.015 CFI       -       504.         605 0777       Infratil Limited       -       -       504.         15/06/2022       504.25       INFRATIL       -       -       605.         605 0783       Commonwealth Bank Of Australia. Cap Note 3-Bbsw+2.75%       PERLS XIV       -       1,600.         15/06/2022       129.19       PERLS XIV       -       1,600.         17/12/2021       704.22       ELD AUD 0.044 FRANKED, 30% CTR, NIL CFI, DRP NIL       1,600.         17/12/2021       704.22       Seven Group       -       6,628.         20/09/2021       343.62       Seven Group       -       6,628.         30/09/2021       2,192.		18/03/2022		194.94	WBCPI AUD 0.6498 FRANKED, 30% CTR	
605 0737       Endeavour Group Limited		20/06/2022		205.38	WBCPI AUD 0.6846 FRANKED, 30% CTR	
605 0739       CSL Limited - Dividends       -       1,368.         30/09/2021       715.34       CSL USD 1.18, 0.118 FRANKED, 30% CTR, 1.062 CFI, DR         604/2022       653.11       CSL USD 1.04, UNFRANKED, 30% CTR, 1.062 CFI, DR         605 0775       United Malt Group Limited       -       338.         17/12/2021       210.00       UMG AUD UNFRANKED, NIL CFI       -       504.         17/06/2022       128.63       UMG AUD UNFRANKED, 0.015 CFI       -       504.         605 0777       Infratil Limited       -       504.       -       1606.         605 0783       Commonwealth Bank Of Australia. Cap Note 3-Bbsw+2.75%       INFRATIL       -       1600.         605 0850       Elders Limited - Dividends       -       1,600.       1/7/0/2021       704.22       ELD AUD 0.044 FRANKED, 30% CTR, NIL CFI, DRP NIL       1         605 0923       Seven GRP Ordinary Fully Paid       -       67.       687.         605 0924       Seven GRP Ordinary Fully Paid       -       62.         605 0925       Fortescue Metals Grp - Dividends       -       64.         605 0926       Fortescue Metals Grp - Dividends       -       64.         605 0927       Fortescue Metals Grp - Dividends       -       64.	605 0737	Endeavour Group Limited			-	85.89
30/09/2021       715.34       CSL USD 1.18, 0.118 FRANKED, 30% CTR, 1.062 CFI, DR         6/04/2022       653.11       CSL USD 1.04, UNFRANKED, 1.04 CFI, DRP SUSP         605 0775       United Malt Group Limited       -       338.         17/12/2021       210.00       UMG AUD UNFRANKED, NIL CFI       -       504.         605 0777       Infratil Limited       -       -       504.         15/06/2022       504.25       INFRATIL       -       1600.         605 0783       Commonwealth Bank Of Australia. Cap Note 3-Bbsw+2.75%       INFRATIL       -       1,600.         605 0783       Commonwealth Bank Of Australia. Cap Note 3-Bbsw+2.75%       PERLS XIV       -       1,600.         605 0783       Commonwealth Bank Of Australia. Cap Note 3-Bbsw+2.75%       PERLS XIV       -       1,600.         17/12/2021       704.22       ELD AUD 0.044 FRANKED, 30% CTR, NIL CFI, DRP NIL       -       1,600.         17/12/2021       704.22       BBC.82%       ELD AUD 0.084 FRANKED, 30% CTR, NIL CFI, DRP NIL       -       687.         605 0923       Seven GRP Ordinary Fully Paid       -       6,228.       500.       -       6,228.         30/09/2021       343.62       Seven Group       -       6,228.       50.       -       6,228.<		22/09/2021		85.89	EDV AUD 0.07 FRANKED, 30% CTR	
6/04/2022       653.11       CSL USD 1.04, UNFRANKED, 1.04 CFI, DRP SUSP         605 0775       United Malt Group Limited       -       338.         17/10/2021       210.00       UMG AUD UNFRANKED, NIL CFI       -       504.         17/06/2022       504.25       UNFRATIL       -       504.         605 0775       Infrati Limited       -       -       504.         15/06/2022       504.25       INFRATIL       -       129.         605 0783       Commonwealth Bank Of Australia. Cap Note 3-Bbsw+2.75%       -       -       129.         605 0785       Elders Limited - Dividends       -       -       167.         17/12/2021       704.22       ELD AUD 0.044 FRANKED, 30% CTR, NIL CFI, DRP NIL       171.         605 0923       Seven GRP Ordinary Fully Paid       -       687.         29/10/2021       343.62       Seven Group       687.         30/09/2021       343.62       Seven Group       687.         30/09/2021       1,793.50       FMG AUD 2.11 FRANKED, 30% CTR, DRP NIL DISC       30/03/2022         30/03/2022       2,242.88       FMG AUD 0.86 FRANKED, 30% CTR, DRP NIL DISC       433.         30/03/2022       2,242.88       FMG AUD 0.95 FRANKED, 30% CTR, DRP NIL DISC       433.	605 0739	CSL Limited - Dividends			-	1,368.45
605 0775       United Malt Group Limited       -       338.         17/12/2021       210.00       UMG AUD UNFRANKED, NIL CFI       -       504.         17/06/2022       128.63       UMG AUD UNFRANKED, 0.015 CFI       -       504.         605 0777       Infratil Limited       -       504.       -       15/06/2022       504.25       INFRATIL         605 0783       Commonwealth Bank Of Australia. Cap Note 3-Bbsw+2.75%       INFRATIL       -       1600.         605 0783       Elders Limited - Dividends       -       1,600.       17/12/2021       704.22       ELD AUD 0.044 FRANKED, 30% CTR, NIL CFI, DRP NIL         605 0923       Seven GRP Ordinary Fully Paid       -       687.       687.         605 0924       Seven GRP Ordinary Fully Paid       -       6.228.         605 0925       Fortescue Metals Grp - Dividends       -       6.228.         605 0926       Fortescue Metals Grp - Dividends       -       6.228.         605 0927       Soven GRO Ordinary Fully Paid       -       6.228.         605 0928       Fortescue Metals Grp - Dividends       -       6.228.         605 0929       Fortescue Metals Grp - Dividends       -       4.33.         605 1315       Invocare Limited - Dividends       - </td <td></td> <td>30/09/2021</td> <td></td> <td>715.34</td> <td>CSL USD 1.18, 0.118 FRANKED, 30% CTR, 1.06</td> <td>2 CFI, DRP</td>		30/09/2021		715.34	CSL USD 1.18, 0.118 FRANKED, 30% CTR, 1.06	2 CFI, DRP
17/12/2021       210.00       UMG AUD UNFRANKED, NIL CFI         17/06/2022       128.63       UMG AUD UNFRANKED, 0.015 CFI         605 0777       Infratil Limited       -       504.         15/06/2022       504.25       INFRATIL       -       504.         605 0783       Commonwealth Bank Of Australia. Cap Note 3-Bbsw+2.75%       INFRATIL       -       129.         605 0783       Elders Limited - Dividends       -       1,600.         17/12/2021       704.22       ELD AUD 0.044 FRANKED, 30% CTR, NIL CFI, DRP NIL       1,600.         17/16/2022       896.28       ELD AUD 0.044 FRANKED, 30% CTR, NIL CFI, DRP NIL       1,600.         605 0923       Seven GRP Ordinary Fully Paid       -       687.         29/10/2021       343.62       Seven Group       687.         605 0925       Fortescue Metals Grp - Dividends       -       6.228.         605 0926       Fortescue Metals Grp - Dividends       -       6.228.         30/09/2021       1,793.50       FMG AUD 2.11 FRANKED, 30% CTR, DRP NIL DISC       6.228.         30/09/2021       1,793.50       FMG AUD 2.11 FRANKED, 30% CTR, DRP NIL DISC       6.238.         30/09/2021       1,793.50       FMG AUD 0.486 FRANKED, 30% CTR, DRP NIL DISC       4.33.         30/		6/04/2022		653.11	CSL USD 1.04, UNFRANKED, 1.04 CFI, DRP SUS	SP
17/06/2022       128.63       UMG AUD UNFRANKED, 0.015 CFI         605 0777       Infratil Limited 15/06/2022       504.25       INFRATIL         605 0783       Commonwealth Bank Of Australia. Cap Note 3-Bbsw+2.75%       INFRATIL       129.00         605 0783       Commonwealth Bank Of Australia. Cap Note 3-Bbsw+2.75%       PERLS XIV       129.00         605 0785       Elders Limited - Dividends       -       1,600.00         17/12/2021       704.22       ELD AUD 0.044 FRANKED, 30% CTR, NIL CFI, DRP NIL 17/06/2022       862.8       ELD AUD 0.084 FRANKED, 30% CTR, NIL CFI, DRP NIL 17/06/2022       687.00         605 0923       Seven GRP Ordinary Fully Paid       -       687.00         605 0924       Seven GRP Ordinary Fully Paid       -       6.228.00         605 0925       Fortescue Metals Grp - Dividends       -       6.228.00         605 0926       Fortescue Metals Grp - Dividends       -       6.228.00         605 0927       Fortescue Metals Grp - Dividends       -       6.228.00         605 0928       Fortescue Metals Grp - Dividends       -       -       6.228.00         605 0929       Fortescue Metals Grp - Dividends       -       -       6.228.00         605 0929       Fortescue Metals Grp - Dividends       -       -       6.228.00	605 0775	United Malt Group Limited			-	338.63
605 0777       Infratil Limited       -       504.25         15/06/2022       504.25       INFRATIL       -       129.25         605 0783       Commonwealth Bank Of Australia. Cap Note 3-Bbsw+2.75%       -       129.55       PERLS XIV       -       129.25         605 0850       Elders Limited - Dividends       -       -       1,600.02       129.95       PERLS XIV       -       1,600.02         605 0850       Elders Limited - Dividends       -       -       1,600.02       1,700.02       896.28       ELD AUD 0.044 FRANKED, 30% CTR, NIL CFI, DRP NIL DRP NIL DRP NIL 012       1,700.02       896.28       ELD AUD 0.084 FRANKED, 30% CTR, NIL CFI, DRP NIL 012       687.29/10/2021       343.62       Seven Group       687.29/10/2021       680.29/10/2021       687.29/10/2021       687.29/1		17/12/2021		210.00	UMG AUD UNFRANKED, NIL CFI	
15/06/2022       504.25       INFRATIL         605 0783       Commonwealth Bank Of Australia. Cap Note 3-Bbsw+2.75%       PERLS XIV         605 0850       Elders Limited - Dividends       129.05         17/12/2021       704.22       ELD AUD 0.044 FRANKED, 30% CTR, NIL CFI, DRP NIL         17/06/2022       896.28       ELD AUD 0.084 FRANKED, 30% CTR, NIL CFI, DRP NIL         605 0923       Seven GRP Ordinary Fully Paid       ED AUD 0.084 FRANKED, 30% CTR, NIL CFI, DRP NIL         605 0924       Seven GRP Ordinary Fully Paid       Seven Group         605 0925       Fortescue Metals Grp - Dividends       Seven Group         605 0926       Fortescue Metals Grp - Dividends       Seven Group         605 0927       Fortescue Metals Grp - Dividends       FMG AUD 2.11 FRANKED, 30% CTR, DRP NIL DISC         605 0928       Fortescue Metals Grp - Dividends       FMG AUD 2.11 FRANKED, 30% CTR, DRP NIL DISC         605 0929       J009/2021       2,192.29       FMG AUD 2.11 FRANKED, 30% CTR, DRP NIL DISC         605 1315       Invocare Limited - Dividends       -       433.         7/10/2021       1793.50       FMG AUD 0.095 FRANKED, 30% CTR, DRP NIL DISC         8/04/2022       237.59       IVC AUD 0.095 FRANKED, 30% CTR, DRP NIL DISC         8/04/2022       237.59       IVC AUD 0.0115 FRANKED, 30% CTR, 201 CFI,		17/06/2022		128.63	UMG AUD UNFRANKED, 0.015 CFI	
605 0783       Commonwealth Bank Of Australia. Cap Note 3-Bbsw+2.75%       -       129.         15/06/2022       129.95       PERLS XIV       -       1,600.         605 0850       Elders Limited - Dividends       -       1,600.         17/12/2021       704.22       ELD AUD 0.044 FRANKED, 30% CTR, NIL CFI, DRP NIL       1,700.         605 0923       Seven GRP Ordinary Fully Paid       -       687.         29/10/2021       343.62       Seven Group       6,05/2022         605 0995       Fortescue Metals Grp - Dividends       -       6,228.         30/09/2021       2,192.09       FMG AUD 2.11 FRANKED, 30% CTR, DRP NIL DISC       6,228.         30/09/2021       2,192.29       FMG AUD 2.11 FRANKED, 30% CTR, DRP NIL DISC       6,228.         30/09/2021       2,192.29       FMG AUD 2.11 FRANKED, 30% CTR, DRP NIL DISC       6,228.         30/03/2022       2,242.88       FMG AUD 0.86 FRANKED, 30% CTR, DRP NIL DISC       6,228.         30/03/2022       2,242.88       FMG AUD 0.05 FRANKED, 30% CTR, DRP NIL DISC       433.         7/10/2021       196.27       I/C AUD 0.05 FRANKED, 30% CTR, DRP NIL DISC       433.         8/04/2022       237.59       I/C AUD 0.15 FRANKED, 30% CTR, DRP NIL DISC       433.         8/04/2022       237.59 <td< td=""><td>605 0777</td><td>Infratil Limited</td><td></td><td></td><td>-</td><td>504.25</td></td<>	605 0777	Infratil Limited			-	504.25
15/06/2022       129.95       PERLS XIV         605 0850       Elders Limited - Dividends       -       1,600.         17/12/2021       704.22       ELD AUD 0.044 FRANKED, 30% CTR, NIL CFI, DRP NIL         17/06/2022       896.28       ELD AUD 0.084 FRANKED, 30% CTR, NIL CFI, DRP NIL         605 0923       Seven GRP Ordinary Fully Paid       -       687.         29/10/2021       343.62       Seven Group       605/2022         605 0925       Fortescue Metals Grp - Dividends       -       6,228.         30/09/2021       2,192.29       FMG AUD 2.11 FRANKED, 30% CTR, DRP NIL DISC       6,228.         30/09/2021       1,793.50       FMG AUD 2.11 FRANKED, 30% CTR, DRP NIL DISC       6,228.         30/03/2022       2,242.88       FMG AUD 0.86 FRANKED, 30% CTR, DRP NIL DISC       433.         605 1315       Invocare Limited - Dividends       -       433.         7/10/2021       196.27       IVC AUD 0.095 FRANKED, 30% CTR, DRP NIL DISC       433.         8/04/2022       237.59       IVC AUD 0.115 FRANKED, 30% CTR, DRP NIL DISC       3,144.         2/07/2021       1,735.30       MQG AUD 1.34 FRANKED, 30% CTR, 2.01 CFI, DRP 1.5%		15/06/2022		504.25	INFRATIL	
605 0850       Elders Limited - Dividends       -       1,600.         17/12/2021       704.22       ELD AUD 0.044 FRANKED, 30% CTR, NIL CFI, DRP NIL         17/06/2022       896.28       ELD AUD 0.084 FRANKED, 30% CTR, NIL CFI, DRP NIL         605 0923       Seven GRP Ordinary Fully Paid       -       687.         29/10/2021       343.62       Seven Group       605.022         605 0925       Fortescue Metals Grp - Dividends       -       6,228.         30/09/2021       2,192.29       FMG AUD 2.11 FRANKED, 30% CTR, DRP NIL DISC       6,228.         30/09/2021       1,793.50       FMG AUD 2.11 FRANKED, 30% CTR, DRP NIL DISC       6,228.         30/03/2022       2,242.88       FMG AUD 0.86 FRANKED, 30% CTR, DRP NIL DISC       433.         605 1315       Invocare Limited - Dividends       -       433.         7/10/2021       196.27       IVC AUD 0.095 FRANKED, 30% CTR, DRP NIL DISC       433.         605 1348       Macquarie Group Ltd - Dividends       -       -       3,144.         605 1480       Macquarie Group Ltd - Dividends       -       -       3,144.	605 0783	Commonwealth Bank Of Aust	ralia. Cap Note 3-Bbs	sw+2.75%	-	129.95
17/12/2021       704.22       ELD AUD 0.044 FRANKED, 30% CTR, NIL CFI, DRP NIL 896.28       ELD AUD 0.084 FRANKED, 30% CTR, NIL CFI, DRP NIL 896.28       ELD AUD 0.084 FRANKED, 30% CTR, NIL CFI, DRP NIL 90/02021       Seven Group         605 0923       Seven GRP Ordinary Fully Paid       -       687. 29/10/2021         605 0925       Fortescue Metals Grp - Dividends       Seven Group         605 0995       Fortescue Metals Grp - Dividends       -       6,228. 30/09/2021         30/09/2021       2,192.29       FMG AUD 2.11 FRANKED, 30% CTR, DRP NIL DISC 30/03/2022       605 095.         605 1315       Invocare Limited - Dividends       -       433. 17/10/2021         8/04/2022       237.59       IVC AUD 0.095 FRANKED, 30% CTR, DRP NIL DISC 30/02/2021       435.62         605 1480       Macquarie Group Ltd - Dividends 2/07/2021       -       3,144. 1,735.30		15/06/2022		129.95	PERLS XIV	
17/06/2022       896.28       ELD AUD 0.084 FRANKED, 30% CTR, NIL CFI, DRP NIL         605 0923       Seven GRP Ordinary Fully Paid       -       687.         29/10/2021       343.62       Seven Group       6/05/2022         605 0925       Fortescue Metals Grp - Dividends       -       6,228.         30/09/2021       2,192.29       FMG AUD 2.11 FRANKED, 30% CTR, DRP NIL DISC       6,228.         30/09/2021       1,793.50       FMG AUD 2.11 FRANKED, 30% CTR, DRP NIL DISC       6,228.         30/03/2022       2,242.88       FMG AUD 0.86 FRANKED, 30% CTR, DRP NIL DISC       6,228.         605 1315       Invocare Limited - Dividends       -       433.         7/10/2021       196.27       IVC AUD 0.095 FRANKED, 30% CTR, DRP NIL DISC       433.         605 1315       Macquarie Group Ltd - Dividends       -       3,144.         2/07/2021       1,735.30       MQG AUD 1.34 FRANKED, 30% CTR, 2.01 CFI, DRP 1.5%	605 0850	Elders Limited - Dividends			-	1,600.50
605 0923       Seven GRP Ordinary Fully Paid       -       687.         29/10/2021       343.62       Seven Group       -       687.         605 0925       Fortescue Metals Grp - Dividends       -       6,228.         30/09/2021       2,192.29       FMG AUD 2.11 FRANKED, 30% CTR, DRP NIL DISC       -         30/09/2021       1,793.50       FMG AUD 2.11 FRANKED, 30% CTR, DRP NIL DISC       -         30/03/2022       2,242.88       FMG AUD 0.86 FRANKED, 30% CTR, DRP NIL DISC       -         605 1315       Invocare Limited - Dividends       -       -       433.         7/10/2021       196.27       IVC AUD 0.095 FRANKED, 30% CTR, DRP NIL DISC       -         605 1315       Macquarie Group Ltd - Dividends       -       -       -         7/10/2021       196.27       IVC AUD 0.095 FRANKED, 30% CTR, DRP NIL DISC       -         605 1480       Macquarie Group Ltd - Dividends       -       -       -         2/07/2021       1,735.30       MQG AUD 1.34 FRANKED, 30% CTR, 2.01 CFI, DRP 1.5%		17/12/2021		704.22	ELD AUD 0.044 FRANKED, 30% CTR, NIL CFI, D	RP NIL
29/10/2021       343.62       Seven Group         6/05/2022       343.62       Seven Group         605 0995       Fortescue Metals Grp - Dividends       - 6,228         30/09/2021       2,192.29       FMG AUD 2.11 FRANKED, 30% CTR, DRP NIL DISC         30/09/2021       1,793.50       FMG AUD 2.11 FRANKED, 30% CTR, DRP NIL DISC         30/03/2022       2,242.88       FMG AUD 0.86 FRANKED, 30% CTR, DRP NIL DISC         605 1315       Invocare Limited - Dividends       - 433.         7/10/2021       196.27       IVC AUD 0.095 FRANKED, 30% CTR, DRP NIL DISC         8/04/2022       237.59       IVC AUD 0.115 FRANKED, 30% CTR, DRP NIL DISC         605 1480       Macquarie Group Ltd - Dividends       - 3,144.         2/07/2021       1,735.30       MQG AUD 1.34 FRANKED, 30% CTR, 2.01 CFI, DRP 1.5%		17/06/2022		896.28	ELD AUD 0.084 FRANKED, 30% CTR, NIL CFI, D	RP NIL
6/05/2022       343.62       Seven Group         605 0995       Fortescue Metals Grp - Dividends       - 6,228         30/09/2021       2,192.29       FMG AUD 2.11 FRANKED, 30% CTR, DRP NIL DISC         30/03/2022       1,793.50       FMG AUD 2.11 FRANKED, 30% CTR, DRP NIL DISC         30/03/2022       2,242.88       FMG AUD 0.86 FRANKED, 30% CTR, DRP NIL DISC         605 1315       Invocare Limited - Dividends       - 433.         7/10/2021       196.27       IVC AUD 0.095 FRANKED, 30% CTR, DRP NIL DISC         8/04/2022       237.59       IVC AUD 0.115 FRANKED, 30% CTR, DRP NIL DISC         605 1480       Macquarie Group Ltd - Dividends       - 3,144.         2/07/2021       1,735.30       MQG AUD 1.34 FRANKED, 30% CTR, 2.01 CFI, DRP 1.5%	605 0923	Seven GRP Ordinary Fully Paid	k		-	687.24
605 0995       Fortescue Metals Grp - Dividends       -       6,228         30/09/2021       2,192.29       FMG AUD 2.11 FRANKED, 30% CTR, DRP NIL DISC         30/03/2022       1,793.50       FMG AUD 2.11 FRANKED, 30% CTR, DRP NIL DISC         605 1315       Invocare Limited - Dividends       -       433.         7/10/2021       196.27       IVC AUD 0.095 FRANKED, 30% CTR, DRP NIL DISC         8/04/2022       237.59       IVC AUD 0.115 FRANKED, 30% CTR, DRP NIL DISC         605 1480       Macquarie Group Ltd - Dividends       -       3,144.         2/07/2021       1,735.30       MQG AUD 1.34 FRANKED, 30% CTR, 2.01 CFI, DRP 1.5%		29/10/2021		343.62	Seven Group	
30/09/2021       2,192.29       FMG AUD 2.11 FRANKED, 30% CTR, DRP NIL DISC         30/09/2021       1,793.50       FMG AUD 2.11 FRANKED, 30% CTR, DRP NIL DISC         30/03/2022       2,242.88       FMG AUD 0.86 FRANKED, 30% CTR, DRP NIL DISC         605 1315       Invocare Limited - Dividends       -       433.         7/10/2021       196.27       IVC AUD 0.095 FRANKED, 30% CTR, DRP NIL DISC         8/04/2022       237.59       IVC AUD 0.115 FRANKED, 30% CTR, DRP NIL DISC         605 1480       Macquarie Group Ltd - Dividends       -       3,144.         2/07/2021       1,735.30       MQG AUD 1.34 FRANKED, 30% CTR, 2.01 CFI, DRP 1.5%		6/05/2022		343.62	Seven Group	
30/09/2021       1,793.50       FMG AUD 2.11 FRANKED, 30% CTR, DRP NIL DISC         30/03/2022       2,242.88       FMG AUD 0.86 FRANKED, 30% CTR, DRP NIL DISC         605 1315       Invocare Limited - Dividends       -       433.         7/10/2021       196.27       IVC AUD 0.095 FRANKED, 30% CTR, DRP NIL DISC         8/04/2022       237.59       IVC AUD 0.115 FRANKED, 30% CTR, DRP NIL DISC         605 1480       Macquarie Group Ltd - Dividends       -       3,144.         2/07/2021       1,735.30       MQG AUD 1.34 FRANKED, 30% CTR, 2.01 CFI, DRP 1.5%	605 0995	Fortescue Metals Grp - Divide	nds		-	6,228.67
30/03/2022       2,242.88       FMG AUD 0.86 FRANKED, 30% CTR, DRP NIL DISC         605 1315       Invocare Limited - Dividends       -       433.         7/10/2021       196.27       IVC AUD 0.095 FRANKED, 30% CTR, DRP NIL DISC       433.         8/04/2022       237.59       IVC AUD 0.115 FRANKED, 30% CTR, DRP NIL DISC       433.         605 1480       Macquarie Group Ltd - Dividends       -       3,144.         2/07/2021       1,735.30       MQG AUD 1.34 FRANKED, 30% CTR, 2.01 CFI, DRP 1.5%		30/09/2021		2,192.29	FMG AUD 2.11 FRANKED, 30% CTR, DRP NIL D	ISC
605 1315       Invocare Limited - Dividends       -       433.         7/10/2021       196.27       IVC AUD 0.095 FRANKED, 30% CTR, DRP NIL DISC         8/04/2022       237.59       IVC AUD 0.115 FRANKED, 30% CTR, DRP NIL DISC         605 1480       Macquarie Group Ltd - Dividends       -       3,144.         2/07/2021       1,735.30       MQG AUD 1.34 FRANKED, 30% CTR, 2.01 CFI, DRP 1.5%		30/09/2021		1,793.50	FMG AUD 2.11 FRANKED, 30% CTR, DRP NIL D	ISC
7/10/2021         196.27         IVC AUD 0.095 FRANKED, 30% CTR, DRP NIL DISC           8/04/2022         237.59         IVC AUD 0.115 FRANKED, 30% CTR, DRP NIL DISC           605 1480         Macquarie Group Ltd - Dividends         -         3,144.           2/07/2021         1,735.30         MQG AUD 1.34 FRANKED, 30% CTR, 2.01 CFI, DRP 1.5%		30/03/2022		2,242.88	FMG AUD 0.86 FRANKED, 30% CTR, DRP NIL D	ISC
7/10/2021         196.27         IVC AUD 0.095 FRANKED, 30% CTR, DRP NIL DISC           8/04/2022         237.59         IVC AUD 0.115 FRANKED, 30% CTR, DRP NIL DISC           605 1480         Macquarie Group Ltd - Dividends         -         3,144.           2/07/2021         1,735.30         MQG AUD 1.34 FRANKED, 30% CTR, 2.01 CFI, DRP 1.5%	605 1315	Invocare Limited - Dividends			-	433.86
605 1480         Macquarie Group Ltd - Dividends         -         3,144.           2/07/2021         1,735.30         MQG AUD 1.34 FRANKED, 30% CTR, 2.01 CFI, DRP 1.5%				196.27	IVC AUD 0.095 FRANKED, 30% CTR, DRP NIL D	ISC
605 1480         Macquarie Group Ltd - Dividends         -         3,144.           2/07/2021         1,735.30         MQG AUD 1.34 FRANKED, 30% CTR, 2.01 CFI, DRP 1.5%						
2/07/2021 1,735.30 MQG AUD 1.34 FRANKED, 30% CTR, 2.01 CFI, DRP 1.5%	605 1480		nds		· · · · ·	3,144.26
·				1,735.30	MQG AUD 1.34 FRANKED, 30% CTR, 2.01 CFI, I	,
14/12/2021 1,408.96 MQG AUD 1.088 FRANKED, 30% CTR, 1.632 CFI, DRP N		14/12/2021			MQG AUD 1.088 FRANKED, 30% CTR, 1.632 CF	

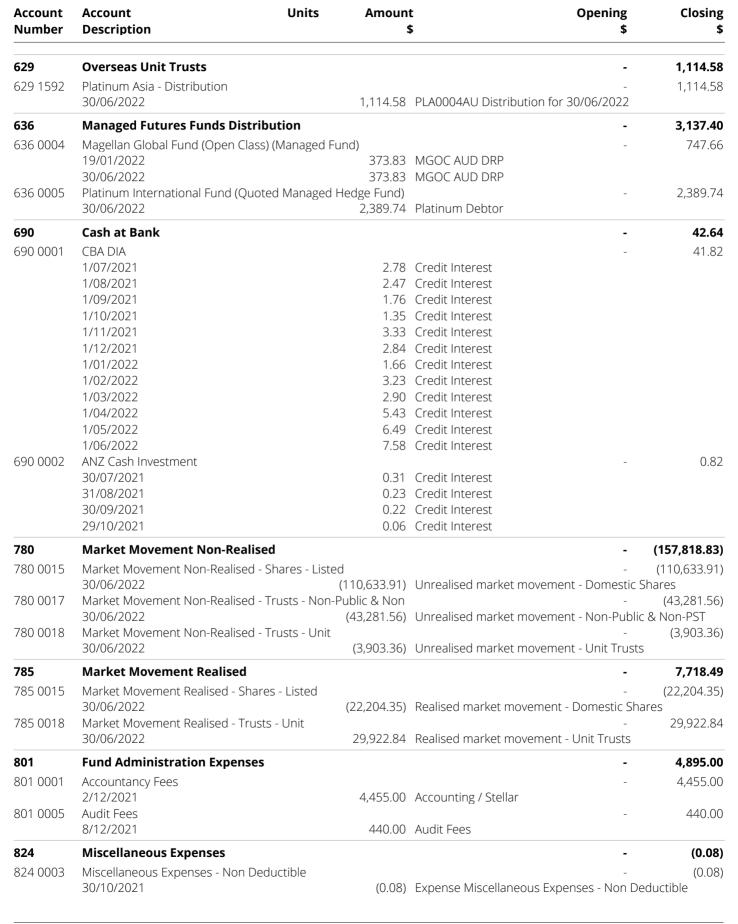


### **General Ledger**



Account Number	Account l Description	Jnits Amo	unt \$	Opening \$	Closing \$
605 1493	Magellan Flagship - Dividends			-	1,260.00
	5/11/2021	630	00 Magellan Flagship		
	20/05/2022	630	00 Magellan Flagship		
605 1671	National Aust. Bank - Dividends			-	2,387.60
	2/07/2021		00 NAB AUD 0.6 FRANKE		
	15/12/2021	1,259	60 NAB AUD 0.67 FRANK	(ED, 30% CTR, DRP NIL [	DISC, BSP
605 1948	QBE Insurance Group - Dividends			-	459.90
	24/09/2021		63 QBE AUD 0.011 FRAN		
	12/04/2022	291	27 QBE AUD 0.019 FRAN	IKED, 30% CTR, 0.171 CI	
605 1974	Ramsay Health Care - Dividends	1 005		-	1,596.81
	30/09/2021		62 RHC AUD 1.03 FRANK		
COF 221C	31/03/2022	511	19 RHC AUD 0.485 FRAN	IKED, 30% CTR	
605 2216	Sonic Healthcare - Dividends 22/09/2021	1 560	35 SHL AUD 0.3575 FRA	- NIVED 2004 CTD 0.1025	2,695.15
	23/03/2022		80 SHL AUD 0.4 FRANKE		CFI, DRP
605 2346	Telstra Corporation Dividends	1,154	OU SHEAUD U.4 FRANKE	D, 50% CTR, DRF 503F	1,600.00
005 2540	23/09/2021	800	00 TLS AUD 0.03 SPEC, (	) US EDVNIKED 30% CTD -	
	1/04/2022		00 TLS AUD 0.02 SPEC, 0		
605 2533	Wesfarmers Limited - Dividends	000	00 TES NOD 0.02 SFEC, C	.00110111112D, 50% C110	2,075.70
005 2555	7/10/2021	1 098	90 WES AUD 0.9 FRANKE	D 30% CTR DRP NIL D	
	30/03/2022		80 WES AUD 0.8 FRANKE		19 C
605 2553	Westpac Banking Corp - Dividends	5,10			15,116.98
000 2000	21/12/2021	1,282	80 WBC AUD 0.6 FRANK	ED, 30% CTR, DRP NIL D	
	18/02/2022		00 Dividend Component		
	24/06/2022		18 WBC AUD 0.61 FRAN		DISC
605 2583	Woodside Petroleum - Dividends			-	1,778.32
	24/09/2021	389	82 WPL USD 0.3, 0.3 FRA	NKED, 30% CTR, DRP 1.	5% DISC
	23/03/2022	1,388	50 WPL USD 1.05, 1.05 F	RANKED, 30% CTR, DRF	9 1.5% DISC
605 2584	Woolworths Limited - Dividends			-	12,372.90
	8/10/2021		85 WOW AUD 0.55 FRAM		DISC
	21/10/2021		55 Sell 377 WOW Div Co	mponent	
	13/04/2022	331	50 WOW		
607	Australian Listed Unit Trust			-	5,665.96
607 0060	Lend Lease Corp Dividends			-	242.85
	15/09/2021	105	62 LLC Debtor		
	25/02/2022		80 LLC AUD DRP NIL DIS	C	
	2010212022				
			43 LLC \$0.05295743 DIV		
607 0081	30/06/2022	70			4,680.76
607 0081		70 s		-	,
607 0081	30/06/2022 Spark Infrastructure Stapled - Dividend	70 s 1,603	43 LLC \$0.05295743 DIV	, IKED, 30% CTR, DRP SU	SPENDED
607 0081 607 0114	30/06/2022 Spark Infrastructure Stapled - Dividend 7/07/2021	70 s 1,603	<ul><li>43 LLC \$0.05295743 DIV</li><li>00 SKI AUD 0.0263 FRAM</li></ul>	, IKED, 30% CTR, DRP SU	SPENDED
	30/06/2022 Spark Infrastructure Stapled - Dividend 7/07/2021 30/11/2021	70 s 1,603 3,077	<ul><li>43 LLC \$0.05295743 DIV</li><li>00 SKI AUD 0.0263 FRAM</li></ul>	, IKED, 30% CTR, DRP SU	SPENDED DRP SUSP
607 0114	30/06/2022 Spark Infrastructure Stapled - Dividend 7/07/2021 30/11/2021 Waypoint Reit 29/06/2022	70 s 1,603 3,077	<ul> <li>43 LLC \$0.05295743 DIV</li> <li>00 SKI AUD 0.0263 FRAN</li> <li>76 SKI AUD 0.12 SPEC, 0</li> </ul>	, IKED, 30% CTR, DRP SU	SPENDED DRP SUSP 742.35
607 0114 608	30/06/2022 Spark Infrastructure Stapled - Dividend 7/07/2021 30/11/2021 Waypoint Reit 29/06/2022 Unit Trusts (Unlisted)	70 s 1,603 3,077	<ul> <li>43 LLC \$0.05295743 DIV</li> <li>00 SKI AUD 0.0263 FRAN</li> <li>76 SKI AUD 0.12 SPEC, 0</li> </ul>	, IKED, 30% CTR, DRP SU	SPENDED DRP SUSP 742.35 <b>3,828.14</b>
607 0114	30/06/2022 Spark Infrastructure Stapled - Dividend 7/07/2021 30/11/2021 Waypoint Reit 29/06/2022 <b>Unit Trusts (Unlisted)</b> CFS MIF Future Leaders - Distribution	70 s 1,603 3,077 742	<ul> <li>43 LLC \$0.05295743 DIV</li> <li>00 SKI AUD 0.0263 FRAN</li> <li>76 SKI AUD 0.12 SPEC, 0</li> <li>35 WPR AUD DRP SUSP</li> </ul>	, IKED, 30% CTR, DRP SU .12 FRANKED, 30% CTR, - - -	SPENDED DRP SUSP 742.35
607 0114 608	30/06/2022 Spark Infrastructure Stapled - Dividend 7/07/2021 30/11/2021 Waypoint Reit 29/06/2022 Unit Trusts (Unlisted) CFS MIF Future Leaders - Distribution 23/09/2021	70 s 1,603 3,077 742 104	<ul> <li>43 LLC \$0.05295743 DIV</li> <li>00 SKI AUD 0.0263 FRAN</li> <li>76 SKI AUD 0.12 SPEC, 0</li> <li>35 WPR AUD DRP SUSP</li> <li>11 CFS MIF Future Leade</li> </ul>	, IKED, 30% CTR, DRP SU .12 FRANKED, 30% CTR, - - -	SPENDED DRP SUSP 742.35 <b>3,828.14</b>
607 0114 608	30/06/2022 Spark Infrastructure Stapled - Dividend 7/07/2021 30/11/2021 Waypoint Reit 29/06/2022 <b>Unit Trusts (Unlisted)</b> CFS MIF Future Leaders - Distribution 23/09/2021 16/12/2021	70 s 1,603 3,077 742 104 1,281	<ul> <li>43 LLC \$0.05295743 DIV</li> <li>00 SKI AUD 0.0263 FRAM</li> <li>76 SKI AUD 0.12 SPEC, 0</li> <li>35 WPR AUD DRP SUSP</li> <li>11 CFS MIF Future Leade</li> <li>35 DRP FSF</li> </ul>	, IKED, 30% CTR, DRP SU .12 FRANKED, 30% CTR, - - - ers - Distribution	SPENDED DRP SUSP 742.35 <b>3,828.14</b>
607 0114 <b>608</b> 608 3098	30/06/2022 Spark Infrastructure Stapled - Dividend 7/07/2021 30/11/2021 Waypoint Reit 29/06/2022 <b>Unit Trusts (Unlisted)</b> CFS MIF Future Leaders - Distribution 23/09/2021 16/12/2021 24/03/2022	70 s 1,603 3,077 742 104 1,281 1,590	<ul> <li>43 LLC \$0.05295743 DIV</li> <li>00 SKI AUD 0.0263 FRAN</li> <li>76 SKI AUD 0.12 SPEC, 0</li> <li>35 WPR AUD DRP SUSP</li> <li>11 CFS MIF Future Leade</li> </ul>	, IKED, 30% CTR, DRP SU .12 FRANKED, 30% CTR, - - - ers - Distribution	SPENDED DRP SUSP 742.35 <b>3,828.14</b> 2,976.13
607 0114 <b>608</b> 608 3098	30/06/2022 Spark Infrastructure Stapled - Dividend 7/07/2021 30/11/2021 Waypoint Reit 29/06/2022 Unit Trusts (Unlisted) CFS MIF Future Leaders - Distribution 23/09/2021 16/12/2021 24/03/2022 CFS MIF Property Securities - Distribution	70 s 1,603 3,077 742 104 1,281 1,590 pn	<ul> <li>43 LLC \$0.05295743 DIV</li> <li>00 SKI AUD 0.0263 FRAN</li> <li>76 SKI AUD 0.12 SPEC, 0</li> <li>35 WPR AUD DRP SUSP</li> <li>11 CFS MIF Future Leade</li> <li>35 DRP FSF</li> <li>67 CFS MIF Future Leade</li> </ul>	, IKED, 30% CTR, DRP SU .12 FRANKED, 30% CTR, - - ers - Distribution - - - - - - - - - - - - - - - - - - -	SPENDED DRP SUSP 742.35 <b>3,828.14</b>
607 0114 608 608 3098	30/06/2022 Spark Infrastructure Stapled - Dividend 7/07/2021 30/11/2021 Waypoint Reit 29/06/2022 <b>Unit Trusts (Unlisted)</b> CFS MIF Future Leaders - Distribution 23/09/2021 16/12/2021 24/03/2022 CFS MIF Property Securities - Distribution 23/09/2021	70 s 1,603 3,077 742 104 1,281 1,590 pn 121	<ul> <li>43 LLC \$0.05295743 DIV</li> <li>00 SKI AUD 0.0263 FRAN</li> <li>76 SKI AUD 0.12 SPEC, 0</li> <li>35 WPR AUD DRP SUSP</li> <li>11 CFS MIF Future Leade</li> <li>35 DRP FSF</li> <li>67 CFS MIF Future Leade</li> <li>00 CFS MIF Property Sec</li> </ul>	, IKED, 30% CTR, DRP SU .12 FRANKED, 30% CTR, - - ers - Distribution ers - Distribution - urities - Distribution	SPENDED DRP SUSP 742.35 <b>3,828.14</b> 2,976.13
607 0114 608	30/06/2022 Spark Infrastructure Stapled - Dividend 7/07/2021 30/11/2021 Waypoint Reit 29/06/2022 Unit Trusts (Unlisted) CFS MIF Future Leaders - Distribution 23/09/2021 16/12/2021 24/03/2022 CFS MIF Property Securities - Distribution	70 s 1,603 3,077 742 104 1,281 1,590 on 121 125	<ul> <li>43 LLC \$0.05295743 DIV</li> <li>00 SKI AUD 0.0263 FRAN</li> <li>76 SKI AUD 0.12 SPEC, 0</li> <li>35 WPR AUD DRP SUSP</li> <li>11 CFS MIF Future Leade</li> <li>35 DRP FSF</li> <li>67 CFS MIF Future Leade</li> </ul>	/ IKED, 30% CTR, DRP SU .12 FRANKED, 30% CTR, - - ers - Distribution - urities - Distribution - urities - Distribution urities - Distribution	SPENDED DRP SUSP 742.35 <b>3,828.14</b> 2,976.13

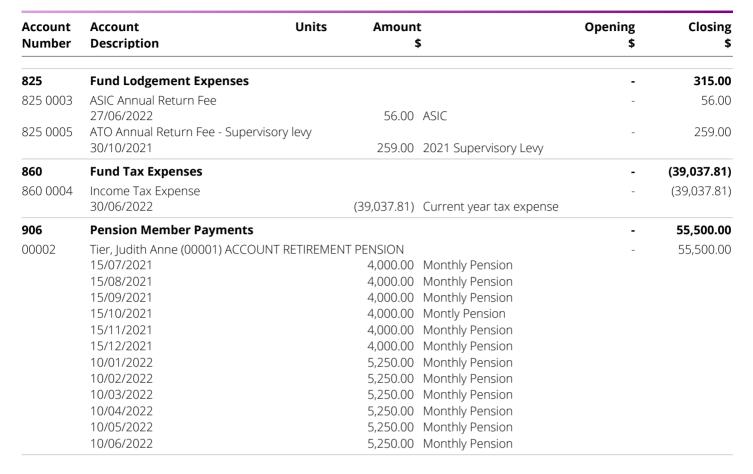
### **General Ledger**





### **General Ledger**

As at 30 June 2022



Transactions that have been reconciled to each other within the Master Clearing Account in the selected report period have not been included in this report.



#### Matapo Super Fund

### **Trial Balance**



				2022
Account Number	Account Description	Units	Debit \$	Credit \$
106	Pension Member Balance			
106 00002	Tier, Judith Anne (00001) ACCOUNT RETIREMENT PENSION			1,847,982.09
201	Term Deposits			
201 0001	St George Term Deposit 0353740936		60,000.00	
205	Australian Listed Shares			
205 0125	Colesgroup Ordinary Fully Paid	2,116.	37,685.96	
205 0380	BHP Billiton Limited	2,131.	87,903.75	
205 0569	Chalice Mining Limited	1,500.	5,670.00	
205 0578	Chorus Ordinary Fully Paid Foreign Exempt Nzx	6.472		
	Evolution Ondinana Evilla Daid	6,173.	39,630.66	
205 0586	Evolution Ordinary Fully Paid	5,177.	12,321.26	
205 0643	Cochlear Limited	317.	62,987.90	
205 0660	Commonwealth Bank of Australia (CBA)	400.	36,152.00	
205 0671	СВА Сар	250.	24,585.00	
205 0683	Macq Group Cap Note 3-Bbsw+4.15% Perp Non-cum Red T-09-26			
205 0696	Macquarie Bank Limited Cap Note 3- Bbsw+4.70% PERP Non-cum Red T-12-25	400.	41,256.00	
	DUSW+4.70% FERF NUII-CUIII REU 1-12-23	166.	17,303.84	
205 0727	National Australia Bank Limited Cap Note 3 -Bbsw+3.50% PERP Non-cum Red T-12-27			
		500.	50,250.00	
205 0730	Spark NZ Ordinary Fully Paid Foreign Exempt Nzx	10,444.	45,222.52	
205 0736	Westpac Banking Corporation Cap Note 3- Bbsw+3.70% Perp Non-cum Red T-07-24			
	·	300.	30,645.00	
205 0739	CSL Limited	459.	123,498.54	
205 0775	United Malt Group Limited	8,575.	28,040.25	

### Matapo Super Fund Trial Balance



			20	022
Account Number	Account Description	Units	Debit \$	Credit \$
205 0776	Falcon Metals Ltd	3,870.	735.30	
205 0777	Infratil Limited	4,653.	32,803.65	
205 0783	Commonwealth Bank Of Australia. Cap Note 3-Bbsw+2.75% PERP Non-cum Red T- 06-29			
		400.	38,400.00	
205 0850	Elders Limited	3,201.	40,300.59	
205 0923	Seven GRP Ordinary Fully Paid	1,494.	24,815.34	
205 0995	Fortescue Metals Grp	2,608.	45,718.24	
205 1315	Invocare Limited	2,066.	21,610.36	
205 1480	Macquarie Group Ltd	648.	106,602.48	
205 1493	Magellan Flagship	18,000.	39,780.00	
205 1671	National Aust. Bank	1,880.	51,493.20	
205 1948	QBE Insurance Group	1,533.	18,625.95	
205 1974	Ramsay Health Care	1,054.	77,194.96	
205 2216	Sonic Healthcare	2,837.	93,649.37	
205 2346	Telstra Corporation.	13,500.	51,975.00	
205 2523	WDS Limited	1,335.	42,506.40	
205 2533	Wesfarmers Limited	1,221.	51,172.11	
205 2553	Westpac Banking Corp	738.	14,391.00	
205 2584	Woolworths Limited	850.	30,260.00	
207	Australian Listed Unit Trust			
207 0060	Lend Lease Corp.	1,330.	12,116.30	

# Matapo Super Fund Trial Balance



			:	2022
Account Number	Account Description	Units	Debit \$	Credit
207 0114	Waypoint Reit	16,460.	38,187.20	
208	Unit Trusts (Unlisted)	10,400.	50,107.20	
208 3098	CFS MIF Future Leaders			
		15,726.	40,368.80	
208 3106	CFS MIF Property Securities	44,049.	40,146.91	
229	Overseas Unit Trusts			
229 1592	Platinum Asia			
		8,924.	19,664.45	
236	Managed Futures Funds			
236 0004	Magellan Global Fund (Open Class) (Managed Fund) Magellan Global Fund (Open Class) (Managed Fund)			
		7,330.	17,005.60	
236 0005	Platinum International Fund (Quoted Managed Hedge Fund) Platinum INTL Fund (Quoted Managed Hedge Fund)			
		4,500.	19,890.00	
237	Australian Listed Options / Rights			
237 0002	MFF Capital Investments Limited Option Expiring 31-Oct-2022			
		10,000.	10.00	
290	Cash at Bank			
290 0001			46,660.94	
290 0002	ANZ Cash Investment		25,984.68	
300	Sundry Debtors			
300 0001	Sundry Debtors		4,691.01	
450	Provisions for Tax - Fund			
450 0009	Provision for Income Tax (Fund)			(39,037.81)
601	Term Deposits			
601 0001	St George Term Deposit 0353740936			286.88
605	Australian Listed Shares			
605 0125	Colesgroup Ordinary Fully Paid			1,290.76
605 0380	BHP Billiton Limited - Dividends			20,455.64
605 0578	Chorus Ordinary Fully Paid Foreign Exempt Nzx			1,671.31
605 0586	Evolution Ordinary Fully Paid			414.16
605 0592	CBA PERLS IX			327.49
605 0643	Cochlear Limited - Dividends			935.15
605 0660	Commonwealth Bank of Australia (CBA)			9,852.30

Matapo	Super	Fund

## Trial Balance



				022
Account	Account	Units	Debit	Credit
Number	Description		\$	\$
605 0664	CBA PERLS VII			732.96
605 0671	СВА Сар			492.34
605 0683	Macq Group Cap Note 3-Bbsw+4.15%			1,437.96
	Perp Non-cum Red T-09-26			676 QQ
605 0696	Macquarie Bank Limited Cap Note 3-			676.29
	Bbsw+4.70% PERP Non-cum Red T-12-25			4 9 47 95
605 0727	National Australia Bank Limited Cap Note			1,247.95
	3-Bbsw+3.50% PERP Non-cum Red T-12-			
	27 Spark NZ Ordinany Fully Daid Foreign			2 172 66
605 0730	Spark NZ Ordinary Fully Paid Foreign			2,473.66
605 0736	Exempt Nzx Wastage Raphing Corporation Cap Note 2			792.06
003 0750	Westpac Banking Corporation Cap Note 3- Bbsw+3.70% Perp Non-cum Red T-07-24			792.00
605 0737	Endeavour Group Limited			85.89
605 0739	CSL Limited - Dividends			0 <i>3</i> .89 1,368.45
605 0775	United Malt Group Limited			338.63
605 0777	Infratil Limited			504.25
605 0783	Commonwealth Bank Of Australia. Cap			129.95
005 0705	Note 3-Bbsw+2.75% PERP Non-cum Red T			129.93
	-06-29			
605 0850	Elders Limited - Dividends			1,600.50
605 0923	Seven GRP Ordinary Fully Paid			687.24
605 0925	Fortescue Metals Grp - Dividends			6,228.67
605 1315	Invocare Limited - Dividends			433.86
605 1480	Macquarie Group Ltd - Dividends			3,144.26
605 1493	Magellan Flagship - Dividends			1,260.00
605 1671	National Aust. Bank - Dividends			2,387.60
605 1948	QBE Insurance Group - Dividends			459.90
605 1974	Ramsay Health Care - Dividends			1,596.81
605 2216	Sonic Healthcare - Dividends			2,695.15
605 2346	Telstra Corporation Dividends			1,600.00
605 2533	Wesfarmers Limited - Dividends			2,075.70
605 2553	Westpac Banking Corp - Dividends			15,116.98
605 2583	Woodside Petroleum - Dividends			1,778.32
605 2584	Woolworths Limited - Dividends			12,372.90
607	Australian Listed Unit Trust			
607 0060	Lend Lease Corp Dividends			242.85
607 0081	Spark Infrastructure Stapled - Dividends			4,680.76
607 0114	Waypoint Reit			742.35
608	Unit Trusts (Unlisted)			
608 3098	CFS MIF Future Leaders - Distribution			2,976.13
608 3106	CFS MIF Property Securities - Distribution			852.01
629	Overseas Unit Trusts			
629 1592	Platinum Asia - Distribution			1,114.58
636	Managed Futures Funds Distribution			
636 0004	Magellan Global Fund (Open Class)			747.66
	(Managed Fund) Magellan Global Fund (Open Class) (Managed Fund)			

Mata	no	Sur	ber	Fund	

## Trial Balance

As at 30 June 2022



			2022
Account Number	Account Description	Units Debit \$	Credit \$
636 0005	Platinum International Fund (Quoted Managed Hedge Fund) Platinum INTL Fund (Quoted Managed Hedge Fund)		2,389.74
690	Cash at Bank		
690 0001 690 0002	CBA DIA ANZ Cash Investment		41.82 0.82
780	Market Movement Non-Realised		
780 0015	Market Movement Non-Realised - Shares - Listed		(110,633.91)
780 0017	Market Movement Non-Realised - Trusts - Non-Public & Non-PST		(43,281.56)
780 0018	Market Movement Non-Realised - Trusts - Unit		(3,903.36)
785	Market Movement Realised		
785 0015	Market Movement Realised - Shares - Listed		(22,204.35)
785 0018	Market Movement Realised - Trusts - Unit		29,922.84
801	Fund Administration Expenses		
801 0001 801 0005	Accountancy Fees Audit Fees	4,455.00 440.00	
824	Miscellaneous Expenses		
824 0003	Miscellaneous Expenses - Non Deductible	(0.08)	
825	Fund Lodgement Expenses		
825 0003 825 0005	ASIC Annual Return Fee ATO Annual Return Fee - Supervisory levy	56.00 259.00	
860	Fund Tax Expenses		
860 0004	Income Tax Expense	(39,037.81)	
906	Pension Member Payments		
906 00002	Tier, Judith Anne (00001) ACCOUNT RETIREMENT PENSION	55,500.00	

1,771,584.63 1,771,584.63

Matapo Super Fund

### **Tax Reconciliation**

For the year ended 30 June 2022



INCOME			
Gross Interest Income		2,719.00	
Gross Dividend Income			
Imputation Credits	36,916.81		
Franked Amounts	86,105.11		
Unfranked Amounts	7,761.90	130,783.00	
Gross Rental Income		-	
Gross Foreign Income		5,685.00	
Gross Trust Distributions		7,431.00	
Gross Assessable Contributions			
Employer Contributions/Untaxed Transfers	-		
Member Contributions		-	
Gross Capital Gain			
Net Capital Gain	-		
Pension Capital Gain Revenue	2,408.00	2,408.00	
Non-arm's length income		-	
Net Other Income		-	
Gross Income			149,026.0
Less Exempt Current Pension Income		149,026.00	
ECPI Calculation Method = Deemed Segregation			
Total Income			
LESS DEDUCTIONS		050.00	
Other Deduction		259.00	
Add back net exempt pension income loss offset		259.00	
Total Deductions			
Current Year Loss TAXABLE INCOME			
Gross Income Tax Expense (15% of Standard Component) (45% of Non-arm's length income)		-	
Less Foreign Tax Offset	-		
Less Other Tax Credit		-	
Tax Assessed			
Less Imputed Tax Credit		39,037.81	
Less Amount Already paid (for the year)			39,037.8
TAX DUE OR REFUNDABLE			(39,037.81
Supervisory Levy			259.0
AMOUNT DUE OR REFUNDABLE			(38,778.81
No Tax to be paid. Loss to be carried Note: Refund of tax file c Note: Refund of imputation o	redits will be \$ 0.00	0.00	

Australian Government **Australian Taxation Office** 

Self-managed superannuation 2022 fund annual return

#### Who should complete this annual return?

Only self-managed superannuation funds (SMSFs) can complete this annual return. All other funds must complete the Fund income tax return 2022 (NAT 71287).



1

The Self-managed superannuation fund annual return instructions 2022 (NAT 71606) (the instructions) can assist you to complete this annual return.

The SMSF annual return cannot be used to notify us of a
change in fund membership. You must update fund details
via ABR.gov.au or complete the Change of details for
superannuation entities form (NAT 3036).

#### To complete this annual return

Print clearly, using a BLACK pen only.

Use BLOCK LETTERS and print one character per box.

S M / T H S T Place X in ALL applicable boxes.	
Postal address for annual returns:	
Australian Taxation Office GPO Box 9845 [insert the name and postcode of your capital city]	
For example;	
Australian Taxation Office GPO Box 9845 SYDNEY NSW 2001	

### Section A: Fund information

Tax file number (TFN) 45025869

To assist processing, write the fund's TFN at the top of pages 3, 5, 7, 9 and 11.

The ATO is authorised by law to request your TFN. You are not obliged to quote your TFN but not quoting it could increase the chance of delay or error in processing your annual return. See the Privacy note in the Declaration.

#### 2 Name of self-managed superannuation fund (SMSF)

#### Matapo Super Fund

Australian business number (ABN) (if applicable) 3

77482733948

#### **Current postal address** Δ PO Box 6150 Suburb/town State/territory Postcode MAWSON ACT 2607 5 Annual return status Is this an amendment to the SMSF's 2022 return? No Yes Is this the first required return for a newly registered SMSF? **B** No Yes 2260622

6 SMSF auditor Auditor's name Title: Mr X Mrs Miss Family name	Ms Other			
Boys				
First given name		Other given names		
Anthony				
SMSF Auditor Number	Auditor's pho	ne number		
100014140	13002834	86		
Postal address				
PO Box 3376				
Suburb/town			State/territory	Postcode
ADELAIDE			SA	5000
Date audit was completed	Day Month	Year		
Was Part A of the audit report of	qualified?	B No Yes		
Was Part B of the audit report of	qualified?	C No Yes		
If Part B of the audit report was have the reported issues been re		D No Yes		

#### 7 Electronic funds transfer (EFT)

We need your self-managed super fund's financial institution details to pay any super payments and tax refunds owing to you.

#### A Fund's financial institution account details

This account is used for super contributions and rollovers. Do not provide a tax agent account here.

Fund BSB number 067167	Fund account number 20253229
Fund account name	
Matapo Super Fund	
I would like my tax refunds made to t	his account. X) Go to C.
Financial institution account de	etails for tax refunds
This account is used for tax refunds.	You can provide a tax agent account here.
BSB number	Account number
Account name	

#### C Electronic service address alias

Provide the electronic service address alias (ESA) issued by your SMSF messaging provider. (For example, SMSFdataESAAlias). See instructions for more information.

#### SuperMate

В

		Fund's ta	ax file n	number (	TFN) 45	025869			
8	Status of SMSF	Australian superannuation f	und A	No	Yes X	Fund benef	it structure	В	A Code
	Does the the Gove	fund trust deed allow acceptanc rnment's Super Co-contribution Low Income Super Amour	and 🔽	No	Yes X				
9	Was the fund wou	Ind up during the income y	ear?						
	No X Yes )	yes, provide the date on hich the fund was wound up		onth	Year	Have all tax loc and p obligations bee	ayment	,	Yes
10	Exempt current p	ension income							
	Did the fund pay retire	ement phase superannuation inc	ome stre	am benefi	its to one o	r more members i	in the incom	ie yea	r?
		xemption for current pension inc current pension income at Labe		u must pa <u>y</u>	y at least th	e minimum benef	it payment ι	Inder	the law.
	,	on B: Income.							
	Yes X) Exempt cur	rent pension income amount	\$		14	9,026-%			
	Which meth	od did you use to calculate your	exempt	current pe	ension inco	me?			
		Segregated assets method	X						
	L	Insegregated assets method		as an actu	iarial certific	ate obtained?	Yes		
	Did the fund have any	other income that was assessa	ble?						
	E Yes D Go to S	ection B: Income.							
	No X) Choosir Go to S	ng 'No' means that you do not ha ection C: Deductions and non-de	ave any a eductible	assessable expenses	e income, ir s. (Do <b>not</b> c	cluding no-TFN c complete Section	quoted contr B: Income.)	ributio	INS.
		d to claim any tax offsets, you ca D: Income tax calculation state							



### Section B: Income

Г

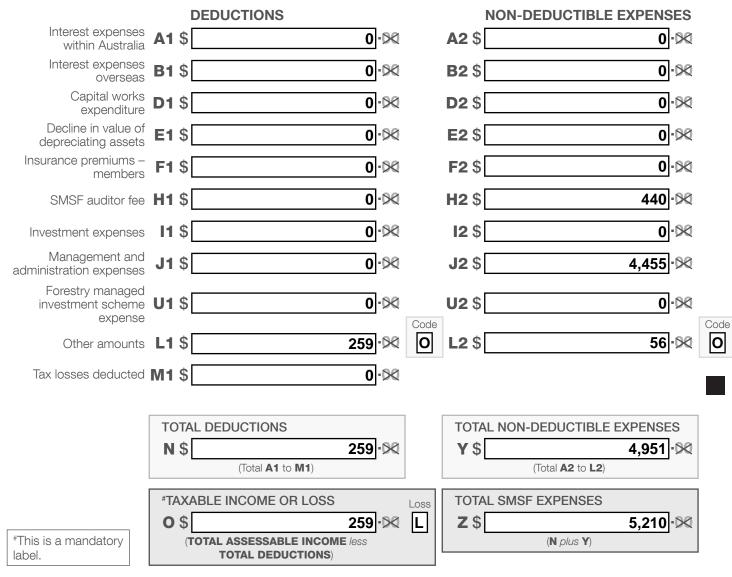
Do not complete this section if all superannuation interests in the SMSF were supporting superannuation income streams in the retirement phase for the entire year, there was no other income that was assessable, and you have not realised a deferred notional gain. If you are entitled to claim any tax offsets, you can record these at Section D: Income tax calculation statement.

Did you have a capital gains tax 👝 🔬 🥅 😽 🗖 🖓 \$10,000 or you elected	or total capital gain is greater than I to use the transitional CGT relief in
complete and attach a	notional gain has been realised, Capital gains tax (CGT) schedule 2022.
Have you applied an exemption or rollover? M No Yes	
Net capital gain 🔺 \$	0-%
Gross rent and other leasing and hiring income <b>B</b> \$	0
Gross interest C\$	0
Forestry managed investment scheme income	0
Gross foreign income D1 \$ 0 Net foreign income D \$	0-%
Australian franking credits from a New Zealand company <b>E</b> \$	0
Transfers from foreign funds	0 • M 0
Gross payments where ABN not quoted	0.64
Calculation of assessable contributions Assessable employer contributions from partnerships	<b>0</b> - <b>X</b>
R1 \$ 0 M *Unfranked dividend	0
plus     Assessable personal contributions     amount       R2 \$     0-\$	0
plus #*No-TFN-quoted contributions *Dividend franking L\$	0.84
	Code
less Transfer of liability to life insurance	0.94
company or PST     Assessable contributions       R6 \$     0       Image: plus R3 less R6     R \$	0.00
Calculation of non-arm's length income         *Net non-arm's length private company dividends         U1 \$    *Other income \$\$	
<pre>plus *Net non-arm's length trust distributions U2 \$ 0.00 </pre> *Assessable income due to changed tax status of fund	0
plus       *Net other non-arm's length income       Net non-arm's length income length income (subject to 45% tax rate) (U1 plus U2 plus U3)       U \$	0.66
#This is a mandatory label. (Sum of labels <b>A</b> to <b>U</b> ) <b>W</b> \$	0-M
*If an amount is entered at this label, Exempt current pension income Y\$	0-%2
check the instructions to ensure the correct tax treatment has been applied.	<b>0</b> - <b>M</b>

### Section C: Deductions and non-deductible expenses

#### 12 Deductions and non-deductible expenses

Under 'Deductions' list all expenses and allowances you are entitled to claim a deduction for. Under 'Non-deductible expenses', list all other expenses or normally allowable deductions that you cannot claim as a deduction (for example, all expenses related to exempt current pension income should be recorded in the 'Non-deductible expenses' column).

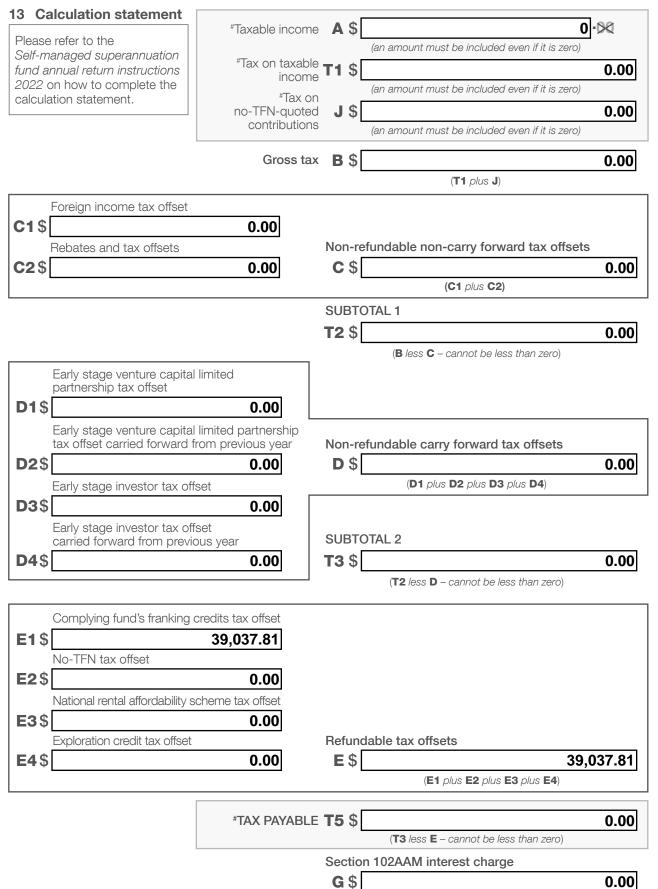




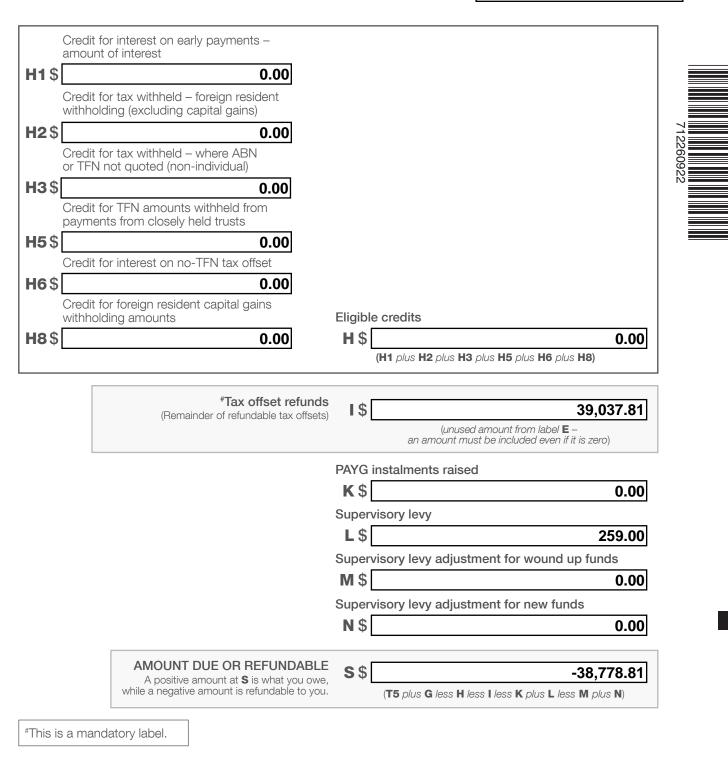
### Section D: Income tax calculation statement

#### #Important:

Section B label R3, Section C label O and Section D labels A,T1, J, T5 and I are mandatory. If you leave these labels blank, you will have specified a zero amount.



Fund's tax file number (TFN) 45025869




### Section E: Losses

#### 14 Losses

If total loss is greater than \$100,000, complete and attach a *Losses schedule 2022.*  Tax losses carried forward to later income years Net capital losses carried

Net capital losses carried forward to later income years



Section F:	Member informa	ation		
Title: Mr Mrs M Family name	iss Ms X Other			
Tier				
First given name		Other giver	n na	mes
Judith		Anne		
Member's TFN	687120507			Date of birth 6 / 2 / 1945
See the Privacy note in th	e Declaration.			
Contributions	OPENING ACCOUNT BALAN	NCE \$		1,847,982.09
Refer to instruction	s for completing these labels.	]		Proceeds from primary residence disposal
Employer contrib	-	H	\$	0.00
A\$	0.00	н	1	Receipt date / Month Year
ABN of principal	employer			Assessable foreign superannuation fund amount
A1		I	\$	0.00
Personal contrib				Non-assessable foreign superannuation fund amount
B\$	0.00 ness retirement exemption	J	\$	0.00 Transfer from reserve: assessable amount
C \$	0.00	К		
CGT small busin	ness 15-year exemption amour		. 1	Transfer from reserve: non-assessable amount
D \$	0.00	L	\$	0.00
Personal injury e				Contributions from non-complying funds and previously non-complying funds
■ ⊅ Spouse and chil	0.00	т	\$	
F\$	0.00			Any other contributions
Other third party				(including Super Co-contributions and Low Income Super Amounts)
<b>G</b> \$	0.00	Μ	\$	0.00
	TOTAL CONTRIBUTI	ONS N	\$	0.00
				(Sum of labels <b>A</b> to <b>M</b> )
04				Allocated earnings or losses
Other transactions		0	Ŧ	3,531.76 L
Accumulation pł	nase account balance	р	\$	Inward rollovers and transfers
S1 \$	0.00	F		0.00 Outward rollovers and transfers
Retirement phas – Non CDBIS	e account balance	Q		0.00
<b>S2</b> \$	1,788,950.33			Lump Sum payments Code
	se account balance	<b>R1</b>	\$	0.00
- CDBIS				Income stream payments Code
S3 \$	.000	<b>R2</b>	\$	55,500.00 M
0 TRIS Count			\$	4 799 050 23
	OLOGING ACCOUNT DALA		φ	<b>1,788,950.33</b> ( <b>S1</b> plus <b>S2</b> plus <b>S3</b> )
L	Accumulation phases		¢	0.00
	Accumulation phase v			
	Retirement phase v	/alue <b>X2</b>	\$	0.00
	Outstanding limited reco borrowing arrangement am	ourse <b>Y</b>	\$	0.00
L				

OFFICIAL: Sensitive (when completed)

Fund's tax file number (TFN) 45025869 **MEMBER 2** Miss Ms Other Title: Mrs Mr Family name First given name Other given names Day Month Year Member's TFN Date of birth See the Privacy note in the Declaration. Contributions OPENING ACCOUNT BALANCE \$ 0.00 Proceeds from primary residence disposal Refer to instructions for completing these labels. **H**\$ 0.00 Employer contributions Day Month Year **A**\$ 0.00 **H1** Receipt date ABN of principal employer Assessable foreign superannuation fund amount A1 1\$ 0.00 Personal contributions Non-assessable foreign superannuation fund amount 0.00 **B** \$ 0.00 **J** \$ CGT small business retirement exemption Transfer from reserve: assessable amount **C** \$ 0.00 **K**\$ 0.00 CGT small business 15-year exemption amount Transfer from reserve: non-assessable amount **D**\$ 0.00 L \$ 0.00 Personal injury election Contributions from non-complying funds and previously non-complying funds 0.00 226-**E** \$ **T**\$ 0.00 Spouse and child contributions 1022 Any other contributions **F**\$ 0.00 (including Super Co-contributions and Low Income Super Amounts) Other third party contributions **G** \$ 0.00 **M** \$ 0.00 TOTAL CONTRIBUTIONS N \$ 0.00 (Sum of labels A to M) Allocated earnings or losses Loss Other transactions **O** \$ 0.00 Inward rollovers and transfers Accumulation phase account balance **P**\$ 0.00 **S1**\$ 0.00 Outward rollovers and transfers Retirement phase account balance **Q**\$ 0.00 - Non CDBIS Lump Sum payments Code **S2** \$ 0.00 **R1**\$ 0.00 Retirement phase account balance - CDBIS Income stream payments Code **S3**\$ 0.00 0.00 **R2** \$ **0** TRIS Count CLOSING ACCOUNT BALANCE **S**\$ 0.00 (S1 plus S2 plus S3)

Accumulation phase value **X1 \$** 

\$

Υ

Outstanding limited recourse borrowing arrangement amount

**OFFICIAL: Sensitive** (when completed)

0.00

0.00

0.00

#### MEMBER 3

Title: Mr Mrs Miss Ms Other			
First given name Other	r giver	n na	ames
Member's TFN See the Privacy note in the Declaration.			Day Month Year Day I Month Year
Contributions OPENING ACCOUNT BALANCE	\$		0.00
Refer to instructions for completing these labels.	н	\$	Proceeds from primary residence disposal 0.00
Employer contributions <b>A</b> \$	н	1	Receipt date
ABN of principal employer A1	I	\$	Assessable foreign superannuation fund amount 0.00
Personal contributions B \$ 0.00	J	\$	Non-assessable foreign superannuation fund amount 0.00
CGT small business retirement exemption <b>C \$</b> 0.00	K	\$	Transfer from reserve: assessable amount 0.00
CGT small business 15-year exemption amount D \$ 0.00	L	\$	Transfer from reserve: non-assessable amount 0.00
Personal injury election E \$ 0.00			Contributions from non-complying funds and previously non-complying funds
Spouse and child contributions <b>F \$</b>	Т	Ŧ	Any other contributions
Other third party contributions <b>G \$</b>	М		(including Super Co-contributions and Low Income Super Amounts) 0.00
TOTAL CONTRIBUTIONS	N	\$	
			(Sum of labels A to M) Allocated earnings or losses
Other transactions           Accumulation phase account balance	0	\$	0.00 Inward rollovers and transfers
S1 \$ 0.00	Ρ	\$	0.00 Outward rollovers and transfers
Retirement phase account balance - Non CDBIS <b>S2 \$</b> 0.00	Q		0.00 Lump Sum payments
Retirement phase account balance – CDBIS	R1		
S3 \$ 0.00	<b>R2</b>		
0 TRIS Count CLOSING ACCOUNT BALANCE	S	\$	0.00 (S1 plus S2 plus S3)
Accumulation phase value	X1	\$	0.00
Retirement phase value			
Outstanding limited recourse borrowing arrangement amount	Y	\$	0.00

Fund's tax file number (TFN) 45025869 **MEMBER 4** Miss Ms Other Title: Mrs Mr Family name First given name Other given names Day Month Year Member's TFN Date of birth See the Privacy note in the Declaration. Contributions OPENING ACCOUNT BALANCE \$ 0.00 Proceeds from primary residence disposal Refer to instructions for completing these labels. **H**\$ 0.00 Employer contributions Day Month Year **A**\$ 0.00 **H1** Receipt date ABN of principal employer Assessable foreign superannuation fund amount A1 1\$ 0.00 Personal contributions Non-assessable foreign superannuation fund amount 0.00 **B** \$ 0.00 **J** \$ CGT small business retirement exemption Transfer from reserve: assessable amount **C** \$ 0.00 **K**\$ 0.00 CGT small business 15-year exemption amount Transfer from reserve: non-assessable amount **D**\$ 0.00 L \$ 0.00 Personal injury election Contributions from non-complying funds and previously non-complying funds 0.00 226-**E** \$ **T**\$ 0.00 Spouse and child contributions 2 Any other contributions **F**\$ 0.00 (including Super Co-contributions and Low Income Super Amounts) Other third party contributions **G** \$ 0.00 **M** \$ 0.00 TOTAL CONTRIBUTIONS N \$ 0.00 (Sum of labels A to M) Allocated earnings or losses Loss Other transactions **O**\$ 0.00 Inward rollovers and transfers Accumulation phase account balance **P**\$ 0.00 **S1**\$ 0.00 Outward rollovers and transfers Retirement phase account balance **Q**\$ 0.00 - Non CDBIS Lump Sum payments Code **S2** \$ 0.00 **R1**\$ 0.00 Retirement phase account balance - CDBIS Income stream payments Code **S3**\$ 0.00 0.00 **R2** \$ **0** TRIS Count CLOSING ACCOUNT BALANCE **S**\$ 0.00 (S1 plus S2 plus S3) Accumulation phase value X1 \$ 0.00

Retirement phase value X2 \$

Outstanding limited recourse borrowing arrangement amount

OFFICIAL: Sensitive (when completed)

\$

Υ

0.00

0.00

#### MEMBER 5

Title: Mr Mrs Miss Ms Other			
First given name Othe	er giver	n ne	ames
Member's TFN See the Privacy note in the Declaration.			Date of birth
Contributions OPENING ACCOUNT BALANCE	\$		0.00
Refer to instructions for completing these labels.	н	\$	Proceeds from primary residence disposal 0.00
Employer contributions       A \$	н	1	Receipt date / / / / /
ABN of principal employer A1	I	\$	Assessable foreign superannuation fund amount 0.00
Personal contributions B \$ 0.00	J	\$	Non-assessable foreign superannuation fund amount 0.00
CGT small business retirement exemption <b>C \$</b>	к	\$	Transfer from reserve: assessable amount 0.00
CGT small business 15-year exemption amount D \$ 0.00	L	\$	Transfer from reserve: non-assessable amount 0.00
Personal injury election E \$ 0.00		Ŧ	Contributions from non-complying funds and previously non-complying funds
Spouse and child contributions <b>F \$ 0.00</b>	Т	Ŧ	Any other contributions
Other third party contributions  G \$ 0.00	М		(including Super Co-contributions and Low Income Super Amounts) 0.00
TOTAL CONTRIBUTIONS	5 N	\$	0.00
			(Sum of labels A to M) Allocated earnings or losses Loss
Other transactions	0	\$	0.00 Inward rollovers and transfers
Accumulation phase account balance <b>S1 \$ 0.00</b>	Ρ	\$	0.00 Outward rollovers and transfers
Retirement phase account balance – Non CDBIS	Q	\$	0.00 Lump Sum payments
S2 \$ 0.00 Retirement phase account balance	R1	\$	0.00
- CDBIS S3 \$ 0.00	R2		Income stream payments Code
0 TRIS Count CLOSING ACCOUNT BALANCE	S	\$	0.00 (S1 plus S2 plus S3)
Accumulation phase value	X1	\$	0.00
Retirement phase value			
Outstanding limited recourse borrowing arrangement amount	Y	\$	0.00

#### **MEMBER 6**

Title: Mr Mrs Miss Ms Other			
Einst diven nome	oor aivo	0 00	
First given name Oth	her give	1118	
Member's TFN See the Privacy note in the Declaration.			Day Month Year Date of birth
Contributions OPENING ACCOUNT BALANCE	E \$		0.00
Refer to instructions for completing these labels.	н	\$	Proceeds from primary residence disposal 0.00
Employer contributions       A \$    0.00	F		Receipt date A Month Year
ABN of principal employer A1	1	\$	Assessable foreign superannuation fund amount 0.00
Personal contributions B \$ 0.00	J	\$	Non-assessable foreign superannuation fund amount 0.00
CGT small business retirement exemption C \$ 0.00	к	\$	
CGT small business 15-year exemption amount D \$ 0.00 Democratic	L	\$	Transfer from reserve: non-assessable amount 0.00
Personal injury election <b>E \$ 0.00</b> Spouse and child contributions	т		Contributions from non-complying funds and previously non-complying funds
F \$ 0.00 Other third party contributions			Any other contributions (including Super Co-contributions and Low Income Super Amounts)
G \$ 0.00	M		
TOTAL CONTRIBUTION	IS N	\$	<b>0.00</b> (Sum of labels <b>A</b> to <b>M</b> )
Other transactions	0	\$	Allocated earnings or losses
Accumulation phase account balance	_	Ŧ	Inward rollovers and transfers  0.00
S1 \$ 0.00 Retirement phase account balance		Ŧ	Outward rollovers and transfers 0.00
- Non CDBIS <b>\$2 \$</b> 0.00	R1		Lump Sum payments
Retirement phase account balance – CDBIS			Income stream payments Code
	R2		
0 TRIS Count CLOSING ACCOUNT BALANC	⊭ S	\$	0.00 (S1 plus S2 plus S3)
Accumulation phase valu			0.00
Retirement phase valu Outstanding limited recours borrowing arrangement amour	se v	\$ \$	0.00
bonowing analyement alloui	rt.		

Section G: Supplementary r	member information	
MEMBER 7           Title:         Mr         Mrs         Miss         Other           Family name         Mrs         Miss         Mrs         Other	Account status	
First given name	Other given names	
Member's TFN Date of bir	rth If deceased, date of death	
See the Privacy note in the Declaration.	Month Year Day Month Year	
Contributions OPENING ACCOUNT BAL	LANCE \$ 0.00	
Refer to instructions for completing these labels.	Proceeds from primary residence disposal	
Employer contributions	Day Month Year	
A \$ 0.00		
ABN of principal employer	Assessable foreign superannuation fund amount	
A1 Personal contributions		
B \$ 0.00	Non-assessable foreign superannuation fund amoun J \$ 0.00	t
CGT small business retirement exemption	J \$ 0.00 Transfer from reserve: assessable amount	
C \$ 0.00	K \$ 0.00	
CGT small business 15-year exemption amount	Transfer from reserve: non-assessable amount	
D \$ 0.00 Personal injury election	L \$ 0.00	
	Contributions from non-complying funds and previously non-complying funds	
Spouse and child contributions	T \$ 0.00	
F \$ 0.00	Any other contributions (including Super	
Other third party contributions	Co-contributions and Low Income Super Amounts) M \$ 0.00	
G \$0.00	0.00	
TOTAL CONTRIBU	DITIONS N \$ 0.00	
	(Sum of labels <b>A</b> to <b>M</b> )	
Other transactions	Allocated earnings or losses	
	O \$ 0.00 Inward rollovers and transfers	
Accumulation phase account balance	P \$ 0.00	
S1 \$0.00	Outward rollovers and transfers	
Retirement phase account balance – Non CDBIS	Q \$0.00	
S2 \$ 0.00	Lump Sum payments Code	
Retirement phase account balance	R1 \$0.00	
	Income stream payments Code	
S3 \$0.00	R2 \$0.00	
	LANCE <b>S</b> \$ 0.00	
	(S1 plus S2 plus S3)	
Accumulation phase	se value X1 \$ 0.00	
Retirement phas		
Outstanding limited re borrowing arrangement a	amount Y\$	

OFFICIAL: Sensitive (when completed)

#### 

	Account Code	
Title: Mr Mrs Miss Ms Other	status	
Family name		
First given name Other	r given names	
	- givon maniou	
Member's TFN Date of birth	If deceased, date of death	
See the Privacy note in the Declaration. Day Month		_
Contributions OPENING ACCOUNT BALANC	CE \$ 0.00	
	Braccodo from primany regidence dispessel	
Refer to instructions for completing these labels.	Proceeds from primary residence disposal <b>H</b> \$ 0.00	
Employer contributions	Day Month Year	
A \$0.00	H1 Receipt date / / /	
ABN of principal employer	Assessable foreign superannuation fund amount	
	I \$ 0.00	
Personal contributions <b>B \$ 0.00</b>	Non-assessable foreign superannuation fund amount	
B \$ 0.00 CGT small business retirement exemption	J \$0.00	
	Transfer from reserve: assessable amount	
CGT small business 15-year exemption amount	K \$ 0.00	
D \$ 0.00	Transfer from reserve: non-assessable amount 0.00	
Personal injury election	Contributions from non-complying funds	
E \$ 0.00	and previously non-complying funds	
Spouse and child contributions	T \$ 0.00	
F \$0.00	Any other contributions (including Super Co-contributions and Low Income Super Amounts)	
Other third party contributions	M \$ 0.00	
G \$0.00		
TOTAL CONTRIBUTION	NS N\$ 0.00	
	(Sum of labels <b>A</b> to <b>M</b> )	
	Allocated earnings or losses	
Other transactions	O \$ 0.00	
Accumulation phase account balance	Inward rollovers and transfers	
S1 \$ 0.00	P \$0.00	
Retirement phase account balance	Outward rollovers and transfers	
– Non CDBIS	Q \$ 0.00	
S2 \$ 0.00	Lump Sum payments	
Retirement phase account balance	R1 \$ 0.00	
	Income stream payments Code	
S3 \$ 0.00	R2 \$ 0.00	
	ICE \$\$	
	(S1 plus S2 plus S3)	
L		
Accumulation phase val	alue X1 \$ 0.00	
Retirement phase val	alue <b>X2 \$</b> 0.00	
Outstanding limited recour	urse <b>Y \$</b> 0.00	_
borrowing arrangement amou		

#### 

Г

	Account Code
	status
First given name Other given na	mes
Member's TFNDate of birthSee the Privacy note in the Declaration.DayMonth	If deceased, date of deathYearDayMonthYear
Contributions OPENING ACCOUNT BALANCE \$	0.00
Refer to instructions for completing these labels.	Proceeds from primary residence disposal <b>0.00</b>
Employer contributions	Day Month Year
	1 Receipt date / / /
ABN of principal employer	Assessable foreign superannuation fund amount
Personal contributions	\$0.00
	Non-assessable foreign superannuation fund amount
CGT small business retirement exemption	Transfer from reserve: assessable amount
	\$0.00
CGT small business 15-year exemption amount D \$ 0.00	Transfer from reserve: non-assessable amount
Personal injury election	·
E \$ 0.00	Contributions from non-complying funds and previously non-complying funds
	\$0.00
<b>F</b> \$ 0.00	Any other contributions (including Super Co-contributions and Low Income Super Amounts)
Other third party contributions G \$ 0.00 M	\$0.00
TOTAL CONTRIBUTIONS	\$ 0.00 (Sum of labels <b>A</b> to <b>M</b> )
Other transactions O	S 0.00
Accumulation phase account balance	Inward rollovers and transfers
S1 \$ 0.00	· · · · ·
	Outward rollovers and transfers
S2 \$ 0.00 R1	
Retirement phase account balance	Income stream payments Code
S3 \$ 0.00 R2	
O         TRIS Count         CLOSING ACCOUNT BALANCE         S	\$ 0.00 (S1 plus S2 plus S3)
Accumulation phase value X1	\$0.00
Retirement phase value X2	\$0.00
Outstanding limited recourse borrowing arrangement amount	\$0.00

OFFICIAL: Sensitive (when completed)

#### **MEMBER 10**

	Account Code
	status
First given name Other giv	iven names
Member's TFN     Date of birth       See the Privacy note in the Declaration.     Day     Month	If deceased, date of death       Vear
Contributions OPENING ACCOUNT BALANCE	E \$ 0.00
Refer to instructions for completing these labels.	Proceeds from primary residence disposal <b>H \$</b>
Employer contributions       A \$	Day Month Year
ABN of principal employer A1	Assessable foreign superannuation fund amount    0.00
Personal contributions B \$ 0.00	Non-assessable foreign superannuation fund amount
CGT small business retirement exemption C \$ 0.00	Transfer from reserve: assessable amount  K \$ 0.00
CGT small business 15-year exemption amount D \$ 0.00	Transfer from reserve: non-assessable amount 0.00
Personal injury election E \$ 0.00	Contributions from non-complying funds and previously non-complying funds
Spouse and child contributions <b>F \$</b>	T \$ 0.00 Any other contributions (including Super
Other third party contributions <b>G \$</b>	Co-contributions and Low Income Super Amounts) M \$ 0.00
TOTAL CONTRIBUTIONS	S N \$ 0.00 (Sum of labels A to M)
Other transactions	Allocated earnings or losses
Accumulation phase account balance	Inward rollovers and transfers
S1 \$ 0.00 Retirement phase account balance – Non CDBIS	Outward rollovers and transfers  Q \$ 0.00
S2 \$ 0.00	Lump Sum payments Code
Retirement phase account balance – CDBIS <b>S3 \$</b>	Income stream payments  Code  Code
	(S1 plus S2 plus S3)
Accumulation phase value	
Retirement phase value Outstanding limited recourse borrowing arrangement amount	
benowing analysinent another	

OFFICIAL: Sensitive (when completed)

#### MEMBER 11

Г

Title: Mr Mrs Miss Ms Other	status
Family name	
Livet air an name	
First given name Other g	given names
Member's TFN Date of birth	If deceased, date of death
See the Privacy note in the Declaration.	
Contributions OPENING ACCOUNT BALANCE	CE \$ 0.00
Refer to instructions for completing these labels.	Proceeds from primary residence disposal
Employer contributions	H \$ 0.00
A \$ 0.00	H1 Receipt date / / / / Year
ABN of principal employer	Assessable foreign superannuation fund amount
A1	
Personal contributions	Non-assessable foreign superannuation fund amount
B \$ 0.00	J \$ 0.00
CGT small business retirement exemption	Transfer from reserve: assessable amount
C \$0.00	K \$ 0.00
CGT small business 15-year exemption amount	Transfer from reserve: non-assessable amount
D \$ 0.00	L \$ 0.00
Personal injury election E \$ 0.00	Contributions from non-complying funds
Spouse and child contributions	and previously non-complying funds <b>0.00</b>
F \$ 0.00	*
Other third party contributions	Any other contributions (including Super Co-contributions and Low Income Super Amounts)
G \$ 0.00	M \$ 0.00
TOTAL CONTRIBUTION	NS N \$ 0.00
	(Sum of labels <b>A</b> to <b>M</b> )
Other transactions	Allocated earnings or losses
	O \$ 0.00
Accumulation phase account balance	Inward rollovers and transfers
S1 \$ 0.00	P \$0.00
Retirement phase account balance	Outward rollovers and transfers
– Non CDBIS	Q \$0.00
S2 \$0.00	Lump Sum payments Code
Retirement phase account balance	
	Income stream payments Code
S3 \$ 0.00	R2 \$0.00
	CE <b>S</b> \$ 0.00
	(S1 plus S2 plus S3)
L	
Accumulation phase valu	lue X1 \$ 0.00
Retirement phase valu	lue <b>X2</b> \$ 0.00
Outstanding limited recours	
borrowing arrangement amour	rse unt <b>Y \$</b> 0.00

OFFICIAL: Sensitive (when completed)

#### 

	Account Code	
Title: Mr Mrs Miss Ms Other	status	
Family name		
L First given name Other giv	en names	
Member's TFN Date of birth	If deceased, date of death	
See the Privacy note in the Declaration. Day Month	Year Day Month Year	
Contributions OPENING ACCOUNT BALANCE	\$0.00	
	Proceeds from primary residence disposal	
Refer to instructions for completing these labels.	H \$ 0.00	
Employer contributions	Day Month Year	
	H1 Receipt date	
ABN of principal employer	Assessable foreign superannuation fund amount	
Personal contributions	I \$ 0.00	
B \$ 0.00	Non-assessable foreign superannuation fund amour	it
CGT small business retirement exemption	Transfer from reserve: assessable amount	
C \$ 0.00	K \$ 0.00	
CGT small business 15-year exemption amount	Transfer from reserve: non-assessable amount	
	L \$ 0.00	
Personal injury election  E \$ 0.00	Contributions from non-complying funds and previously non-complying funds	
Spouse and child contributions	T \$ 0.00	
F \$ 0.00	Any other contributions (including Super	
Other third party contributions	Co-contributions and Low Income Super Amounts)	
G \$ 0.00	M \$0.00	
TOTAL CONTRIBUTIONS	N \$ 0.00	
TOTAL CONTRIBUTIONS	(Sum of labels <b>A</b> to <b>M</b> )	_
	Allocated earnings or losses Loss	
Other transactions	0 \$ 0.00	
Accumulation phase account balance	Inward rollovers and transfers	
S1 \$ 0.00	P \$ 0.00	
Retirement phase account balance	Outward rollovers and transfers	
– Non CDBIS	Q \$0.00	
S2 \$ 0.00	Lump Sum payments	
Retirement phase account balance	R1 \$ 0.00	
	Income stream payments Code	
S3 \$0.00	R2 \$0.00	
	S \$ 0.00	
	(S1 plus S2 plus S3)	
Accumulation phase value	X1 \$ 0.00	
Retirement phase value		
Outstanding limited recourse borrowing arrangement amount	Y \$ 0.00	1

15	Section H: <b>Assets and liab</b>	ilities			
	Australian managed investments	Listed trusts	A	\$ 106,874	
		Unlisted trusts	В	\$ 80,516 · 🕅	
		Insurance policy	С	\$ 0.20	
	Other	managed investments	D	\$ 0	
15b	Australian direct investments	Cash and term deposits	E	\$ 132,646 • State	
	Limited recourse borrowing arrangements	Debt securities	F	\$ 0	
	Australian residential real property <b>J1</b> \$ <b>0</b> •	Loans	G	\$ 0-00	
	Australian non-residential real property	Listed shares	н	\$ 1,425,187	
	J2 \$ 0 • 20 Overseas real property	Unlisted shares	I	\$ 0	
	J3 \$ 0 • 20 b	Limited recourse orrowing arrangements	J	\$ 0-%	
	J4 \$ Overseas shares	Non-residential real property	K	\$ 0-5%	
	J5 \$ 0·∞	Residential real property	L	\$ 0-00	
	Other	Collectables and personal use assets	Μ	\$ 0.%	
	J6 \$ 0 • M Property count	Other assets	0	\$ 43,728-90	
	J7 <u>0</u>				
15c	Other investments	Crypto-Currency	Ν	\$ 0-%	
15d	Overseas direct investments	Overseas shares	Ρ	\$ 0	
	Overseas non-	residential real property	Q	\$ 0.20	
	Overseas	residential real property	R	\$ 0.20	
	Overseas	managed investments	S	\$ 0-50	
		Other overseas assets	Т	\$ 0	
	TOTAL AUSTRALIAN AND (Sum of labels		U	\$ 1,788,951 -∞	
15e	In-house assets Did the fund have a loan to, lease to or investment in, related parties (known as in-house assets) at the end of the income year?	No X Yes )		\$ 0-54	

Г

15f       Limited recourse borrowing arrangements         If the fund had an LRBA were the LRBA borrowings from a licensed financial institution?       A No □ Yes □         Did the members or related parties of the fund use personal guarantees or other security for the LRBA?       B No □ Yes □         16       LIABILITIES         Borrowings for limited recourse borrowings       0.9%         V1 \$ □ 0.9%       0.9%         V1 \$ □ 0.9%       Borrowings V \$ □ 0.9%         Cher borrowings       0.9%         V3 \$ □ 0.9%       Borrowings V \$ □ 0.9%         Reserve account balances       W \$ □ 1,788,9950.9%         Reserve accounts       X \$ □ 0.9%         Other liabilities       Y \$ □ 0.9%         Total member closing account balances       W \$ □ 1,788,9950.9%         Cher liabilities       Y \$ □ 0.9%					
Borrowings for limited recourse   borrowing arrangements   V1 \$   0.%   Permissible temporary borrowings   V2 \$   0.%   Other borrowings   V3 \$   0.%   Borrowings   V \$   0.%   Other liabilities   Y \$   1.%	15f	If the fund had an LRBA were the LRBA borrowings from a licensed financial institution? Did the members or related parties of the fund use personal guarantees or other			
borrowing arrangements V1 \$O.% Permissible temporary borrowings V2 \$O.% Other borrowings V3 \$O.% Borrowings V \$O.% Total member closing account balances (total of all CLOSING ACCOUNT BALANCEs from Sections F and G) Reserve accounts X \$O.% Other liabilities Y \$O.%	16	LIABILITIES			
Permissible temporary borrowings   V2 \$   Other borrowings   V3 \$   O+M   Borrowings   V \$   Interview   Interview   V \$   Interview   Interview   Interview   Interview   Interview   Intervi					
V2 \$       0.%         Other borrowings       V3 \$         V3 \$       0.%         Borrowings       0.%         Intermediation of all CLOSING ACCOUNT BALANCEs from Sections F and G       W \$         Reserve accounts       X \$         Other liabilities       Y \$         Other liabilities       Y \$		V1 \$ 0·%			
Other borrowings       V3 \$       0.0       Borrowings       V \$       0.0         Total member closing account balances (total of all CLOSING ACCOUNT BALANCEs from Sections F and G)       W \$       1,788,950       0.0         Reserve accounts       X \$       0.0       0.0       0.0         Other liabilities       Y \$       1.00       0.0		Permissible temporary borrowings			
V3 \$       0 • M       Borrowings       V \$       0 • M         Total member closing account balances (total of all CLOSING ACCOUNT BALANCEs from Sections F and G)       W \$       1,788,950 • M         Reserve accounts       X \$       0 • M         Other liabilities       Y \$       1 • M		V2 \$ 0-%			
Total member closing account balances (total of all CLOSING ACCOUNT BALANCEs from Sections F and G)       W \$ 1,788,950         Reserve accounts       X \$ 0         Other liabilities       Y \$ 1.52		Other borrowings			 
(total of all CLOSING ACCOUNT BALANCEs from Sections F and G) W S 1,788,950 Reserve accounts X S 0.00 Other liabilities Y S 1.00		V3 \$ 0·%	Borr	rowings V	\$ 0
Other liabilities Y \$ 1-52					\$ 1,788,950 ·⊠
			Reserve ac	counts X	\$ 0
TOTAL LIABILITIES <b>Z</b> \$ 1,788,951-50			Other li	abilities Y	\$ 1.80
			TOTAL LIA	BILITIES Z	\$ 1,788,951

# Section I: **Taxation of financial arrangements** 17 Taxation of financial arrangements (TOFA)

<u> </u>	Total TOFA gains	Н\$	0.60
	Total TOFA losses	I \$	0-%

### Section J: Other information

#### Family trust election status

If the trust or fund has made, or is making, a family trust election, write the four-digit <b>income year specified</b> of the election (for example, for the 2021–22 income year, write <b>2022</b> ).	A
If revoking or varying a family trust election, print <b>R</b> for revoke or print <b>V</b> for variation, and complete and attach the <i>Family trust election, revocation or variation 2022.</i>	в
Interposed entity election status	
If the trust or fund has an existing election, write the earliest income year specified. If the trust or fund is making one or more elections this year, write the earliest income year being specified and complete an <i>Interposed entity election or revocation 2022</i> for each election.	c
If revoking an interposed entity election, print <b>R</b> , and complete and attach the <i>Interposed entity election or revocation 2022</i> .	D 🗌

Penalties may be imposed for false or misleading information in addition to penalties relating to any tax shortfalls.

#### Important

Before making this declaration check to ensure that all income has been disclosed and the annual return, all attached schedules and any additional documents are true and correct in every detail. If you leave labels blank, you will have specified a zero amount or the label was not applicable to you. If you are in doubt about any aspect of the annual return, place all the facts before the ATO.

#### Privacy

The ATO is authorised by the *Taxation Administration Act 1953* to request the provision of tax file numbers (TFNs). We will use the TFN to identify the entity in our records. It is not an offence not to provide the TFN. However if you do not provide the TFN, the processing of this form may be delayed.

Taxation law authorises the ATO to collect information and disclose it to other government agencies. For information about your privacy go to **ato.gov.au/privacy** 

#### TRUSTEE'S OR DIRECTOR'S DECLARATION:

I declare that, the current trustees and directors have authorised this annual return and it is documented as such in the SMSF's records. I have received a copy of the audit report and are aware of any matters raised therein. The information on this annual return, including any attached schedules and additional documentation is true and correct.

Authorised trustee's, director's or public officer's signature

		Day	Month Year
		Date	
Preferred trustee or director contact det	ails:		
Title: Mr Mrs Miss Ms X Other			
Family name			_
Tier			
First given name	Other given names		
Judith	Anne		
Phone number 0401072547			
Email address			
jtier@netspeed.com.au			
Non-individual trustee name (if applicable)			
Judy Tier Consulting Pty Limited			
ABN of non-individual trustee			
Time taken to prepa	re and complete this annual return	0 Hrs	
	· ·		
The Commissioner of Taxation, as Registrar of provide on this annual return to maintain the int			
<b>TAX AGENT'S DECLARATION:</b> I declare that the <i>Self-managed superannuation ful</i> provided by the trustees, that the trustees have giv correct, and that the trustees have authorised me	en me a declaration stating that the		
Tax agent's signature			
		Data	Month Year
		Date	
Tax agent's contact details         Title:       Mr       Mrs       Miss       X       Ms       Other			
Title: Mr Mrs Miss X Ms Other Family name		]	
Hepburn-Rogers			1
First given name	Other given names		]
Brooke			
Tax agent's practice			
Foxton Financial Pty Ltd			
Tax agent's phone number	Reference number	Tax ar	gent number
0408782553	MATAPO		<b>4177</b>

#### **Declaration Instructions**

#### Please read this page carefully before completing this declaration.

#### When should this declaration be completed?

Complete this declaration if you would like your tax agent to prepare and lodge your tax return and any applicable schedule or notification of a consolidated group via an approved ATO electronic lodgement channel.

#### About this declaration

The declaration is divided into four parts:

**PART A** (Compulsory) - Taxpayer's declaration relating to an approved ATO electronic lodgement channel component of lodgement of a tax return.

As your tax return or request for amendment is to be lodged via an approved ATO electronic lodgement channel, you are required to complete Part A of this declaration. This gives your tax agent the authority to lodge via an approved ATO electronic lodgement channel your tax return or request for amendment.

**PART B** (Optional) - Taxpayer's consent relating to the electronic funds transfer (EFT) of an anticipated income tax refund.

If you are expecting a tax refund, it is to be deposited by EFT to a bank account. You must provide the name of the account at Part B of this declaration (BSB and account number details are to be included on the tax return). If the account is your tax agent's account include the agent reference number at part B of this declaration.

Note: Care should be taken when completing EFT details, as the amount refundable will be paid into the account named on this declaration and transmitted via an approved ATO electronic lodgement channel.

**PART C** (Optional) - Taxpayers declaration relating to schedules that are also being transmitted with the return form.

If either an Interposed Entity Election/Revocation or Family Trust Election/Revocation schedules are being transmitted with a return form, the taxpayer must sign the declaration in relation to the schedule. Other schedules transmitted with a return do not require a declaration to be made.

**PART D** (Compulsory if a share facility user) - Tax agent's declaration relating to the taxpayer's authorisation.

If the taxpayer has authorised the lodgement of their tax return via an approved ATO electronic lodgement channel by completing Part A of this declaration, and you (the tax agent) are registered and lodging with an approved ATO electronic lodgement channel under the shared facility arrangements, you must complete Part D.

Legislation requires that the original declaration be maintained by the taxpayer for a period of five years, penalties may apply for failure to do so.

#### PART A

#### Electronic Lodgement declaration (Form F or SMSF)

This declaration is to be completed where the tax return is to be lodged via an approved ATO electronic lodgement channel. It is the reponsibility of the taxpayer to retain this declaration for a period of five years after the declaration is made, penalties may apply for failure to do so.

#### Privacy

The ATO is authorised by the Taxation Administration Act 1953 to request the provision of tax file numbers (TFNs). The ATO will use the TFNs to identify the entity in our records. It is not an offence not to provide the TFNs. However, lodgements cannot be accepted electronically if the TFN is not quoted.

Taxation law authorises the ATO to collect information and to disclose it to other government agencies. For information about your privacy go to ato.gov.au/privacy

#### The Australian Business Register

The Commissioner of Taxation, as Registrar of the Australian Business Register, may use the ABN and business details which you provide on this tax return to maintain the integrity of the register.

Please refer to the privacy statement on the Australian Business Register (ABR) website (www.abr.gov.au) for further information - it outlines our commitment to safeguarding your details.

#### Electronic funds transfer - direct debit

Where you have requested an EFT direct debit some of your details will be provided to your financial institution and the Tax Office's sponsor bank to facilitate the payment of your taxation liability from your nominated account.

Tax file number	Name of partnership, trust, fund or entity	Year
On File	Matapo Super Fund	2022

I authorise my tax agent to electronically transmit this tax return via an approved ATO electronic lodgement channel. Important

Before making this declaration please check to ensure that all income has been disclosed and the tax return is true and correct in every detail. If you are in doubt about any aspect of the tax return, place all the facts before the Tax Office. The tax law provides heavy penalties for false or misleading statements on tax returns.

#### **Declaration:** I declare that:

■ All of the information I have provided to the agent for the preparation of this document, including any applicable schedules, is true and correct

■ I authorise the agent to give this document, including any applicable schedules, to the Commissioner of Taxation.

Signature of partner, trustee or director	Date

#### PART B

#### **ELECTRONIC FUNDS TRANSFER CONSENT**

This declaration is to be completed when an electronic funds transfer (EFT) of a refund is requested and the tax return is being lodged through an approved ATO electronic lodgement channel.

This declaration must be signed by the partner, trustee, director or public officer prior to the EFT details being transmitted to the Tax Office. If you elect for an EFT, all details below must be completed.

Important: Care should be taken when completing EFT details as the payment of any refund will be made to the account specified.

Agent's reference number: 25874177

Account name: Matapo Super Fund

I authorise the refund to be deposited directly to the specified account

Signature

Date

#### PART D

#### Tax agent's certificate (shared facilities only)

I declare that:

■ I have prepared this tax return in accordance with the information supplied by the partner, trustee, director or public officer

■ I have received a declaration made by the entity that the information provided to me for the preparation of this tax return is true and correct, and

■ I am authorised by the partner, trustee, director or public officer to lodge this tax return, including any applicable schedules.

Brooke Hepburn-Rogers gent's phone number	Date	Client reference MATAPO		
Contact Name Brooke Hepburn-Rogers		Agent's reference number 25874177		
Agent's phone number 04 08782553				

For the year ended 30 June 2022

B	
R	>
27.7	

	Date Acquired	Units	Market Value	Cost Base Used	Cost Base Adjustment	Gain Method	Adjusted Cost	Gain/Loss
Capital Gains Tax Assets								
205 0125 Colesgroup Ordinary Fully Paid (COL)								
	30/06/2020	2,116.0000	37,685.96	21,478.87	-	N/A	21,478.87	_ S
		2,116.0000	37,685.96	21,478.87	-		21,478.87	-
205 0380 BHP Billiton Limited (BHP)								
	30/06/2020	1,008.0000	41,580.00	26,691.90	-	N/A	26,691.90	_ S
	30/06/2021	450.0000	18,562.50	16,962.45	-	N/A	16,962.45	_ S
	26/08/2021	223.0000	9,198.75	9,988.05	-	N/A	9,988.05	_ S
	12/11/2021	450.0000	18,562.50	16,184.95	-	N/A	16,184.95	_ S
		2,131.0000	87,903.75	69,827.35	-		69,827.35	-
205 0569 Chalice Mining Limited (CHN)								
	21/07/2021	1,500.0000	5,670.00	10,219.95	-	N/A	10,219.95	_ S
		1,500.0000	5,670.00	10,219.95	-		10,219.95	-
205 0578 Chorus Ordinary Fully Paid Foreign Exempt Nzx (CN								
	30/06/2020	6,041.0000	38,783.22	22,077.14	-	N/A	22,077.14	_ S
	31/12/2020	132.0000	847.44	782.76	-	N/A	782.76	_ S
		6,173.0000	39,630.66	22,859.90	-		22,859.90	-
205 0586 Evolution Ordinary Fully Paid (EVN)								
	30/06/2020	3,879.0000	9,232.02	20,033.61	-	N/A	20,033.61	_ S
	30/08/2021	1,298.0000	3,089.24	4,997.30	-	N/A	4,997.30	_ S
		5,177.0000	12,321.26	25,030.91	-		25,030.91	-
205 0643 Cochlear Limited (COH)								
	30/06/2020	317.0000	62,987.90	27,662.67	-	N/A	27,662.67	_ S
		317.0000	62,987.90	27,662.67	-		27,662.67	-
205 0660 Commonwealth Bank of Australia (CBA) (CBA)			~~ ~~ ~ ~ ~ ~ ~ ~					-
	30/11/2021	250.0000	22,595.00	23,954.95	-	N/A	23,954.95	_ S
	7/06/2022	150.0000	13,557.00	15,749.95	-	N/A	15,749.95	_ S
		400.0000	36,152.00	39,704.90	-		39,704.90	-
205 0671 CBA Cap (CBAPJ)	20 10 5 12 0 2 0	250 0000	2450500	25 4 42 6 4			25 4 42 6 4	c
	30/06/2020	250.0000	24,585.00	25,142.64	-	N/A	25,142.64	_ S
		250.0000	24,585.00	25,142.64	-		25,142.64	-
205 0683 Macq Group Cap Note 3-Bbsw+4.15% Perp Non-cu		400 0000	44 256 00	40.000.00		N1/A	40,000,00	c
	30/06/2020	400.0000	41,256.00	40,000.00	-	N/A	40,000.00	_ S
		400.0000	41,256.00	40,000.00	-		40,000.00	-

For the year ended 30 June 2022

	Date Acquired	Units	Market Value	Cost Base Used	Cost Base Adjustment	Gain Method	Adjusted Cost	Gain/Loss
205 0696 Macquarie Bank Limited Cap Note 3-Bbsw+	-4.70% PERP Non-cum Red T-12-	-25 (MBLPC)						
	30/06/2020	166.0000	17,303.84	16,600.00	-	N/A	16,600.00	_ S
		166.0000	17,303.84	16,600.00	-		16,600.00	-
205 0727 National Australia Bank Limited Cap Note 3-	-Bbsw+3.50% PERP Non-cum Re	ed T-12-27 (NABPH)						
	30/06/2020	500.0000	50,250.00	50,000.00	-	N/A	50,000.00	_ S
		500.0000	50,250.00	50,000.00	-		50,000.00	-
205 0730 Spark NZ Ordinary Fully Paid Foreign Exemp	pt Nzx (SPK)							
	30/06/2020	10,444.0000	45,222.52	19,522.00	-	N/A	19,522.00	_ S
		10,444.0000	45,222.52	19,522.00	-		19,522.00	-
205 0736 Westpac Banking Corporation Cap Note 3-E	3bsw+3.70% Perp Non-cum Red	T-07-24 (WBCPI)						
	30/06/2021	300.0000	30,645.00	30,000.00	-	N/A	30,000.00	_ S
		300.0000	30,645.00	30,000.00	-		30,000.00	-
205 0739 CSL Limited (CSL)								
	30/06/2020	400.0000	107,624.00	11,953.08	-	N/A	11,953.08	_ S
	17/02/2022	59.0000	15,874.54	14,960.63	-	N/A	14,960.63	_ S
		459.0000	123,498.54	26,913.71	-		26,913.71	-
205 0775 United Malt Group Limited (UMG)								
	28/10/2021	6,000.0000	19,620.00	23,609.95	-	N/A	23,609.95	_ S
	22/03/2022	2,575.0000	8,420.25	10,010.95	-	N/A	10,010.95	_ S
		8,575.0000	28,040.25	33,620.90	-		33,620.90	-
205 0776 Falcon Metals Ltd (FAL)								
	15/12/2021	3,870.0000	735.30	1,687.50	-	N/A	1,687.50	_ S
		3,870.0000	735.30	1,687.50	-		1,687.50	-
205 0777 Infratil Limited (IFT)								_
	15/12/2021	3,265.0000	23,018.25	25,007.20	-	N/A	25,007.20	_ S
	16/05/2022	1,388.0000	9,785.40	10,013.55	-	N/A	10,013.55	_ S
		4,653.0000	32,803.65	35,020.75	-		35,020.75	-
205 0783 Commonwealth Bank Of Australia. Cap Note								_
	8/06/2022	101.0000	9,696.00	9,978.55	-	N/A	9,978.55	_ S
	15/06/2022	299.0000	28,704.00	30,193.33	-	N/A	30,193.33	_ S
		400.0000	38,400.00	40,171.88	-		40,171.88	-
205 0850 Elders Limited (ELD)								_
	30/06/2020	2,347.0000	29,548.73 10,751.86	29,205.78 10,011.75	-	N/A N/A	29,205.78 10,011.75	_ S _ S
	19/10/2021	854.0000						



For the year ended 30 June 2022

	Date Acquired	Units	Market Value	Cost Base Used	Cost Base Adjustment	Gain Method	Adjusted Cost	Gain/Loss
		3,201.0000	40,300.59	39,217.53	-		39,217.53	-
205 0923 Seven GRP Ordinary Fully Paid (SVW)								
	30/06/2020	1,437.0000	23,868.57	34,169.03	-	N/A	34,169.03	_ S
	30/06/2021	57.0000	946.77	1,354.89	-	N/A	1,354.89	_ S
		1,494.0000	24,815.34	35,523.92	-		35,523.92	-
205 0995 Fortescue Metals Grp (FMG)								
	30/06/2021	1,039.0000	18,213.67	21,235.76	-	N/A	21,235.76	_ S
	7/07/2021	850.0000	14,900.50	19,962.45	-	N/A	19,962.45	_ S
	3/11/2021	719.0000	12,604.07	10,019.05	-	N/A	10,019.05	_ S
		2,608.0000	45,718.24	51,217.26	-		51,217.26	-
205 1315 Invocare Limited (IVC)								
	30/06/2020	2,066.0000	21,610.36	9,291.44	-	N/A	9,291.44	_ S
		2,066.0000	21,610.36	9,291.44	-		9,291.44	-
205 1480 Macquarie Group Ltd (MQG)								
	30/06/2020	518.0000	85,216.18	32,336.97	-	N/A	32,336.97	_ S
	19/11/2021	130.0000	21,386.30	24,866.40	-	N/A	24,866.40	_ S
		648.0000	106,602.48	57,203.37	-		57,203.37	-
205 1493 Magellan Flagship (MFF)								
	30/06/2020	9,643.0000	21,311.03	43,200.00	-	N/A	43,200.00	_ S
	30/06/2021	8,357.0000	18,468.97	3,575.00	-	N/A	3,575.00	_ S
		18,000.0000	39,780.00	46,775.00	-		46,775.00	-
205 1671 National Aust. Bank (NAB)								
	30/06/2020	1,880.0000	51,493.20	54,364.39	-	N/A	54,364.39	_ S
		1,880.0000	51,493.20	54,364.39	-		54,364.39	-
205 1948 QBE Insurance Group (QBE)								
	30/06/2020	1,533.0000	18,625.95	13,642.23	-	N/A	13,642.23	_ S
		1,533.0000	18,625.95	13,642.23	-		13,642.23	-
205 1974 Ramsay Health Care (RHC)								_
	30/06/2020	1,054.0000	77,194.96	18,584.63	-	N/A	18,584.63	_ S
		1,054.0000	77,194.96	18,584.63	-		18,584.63	-
205 2216 Sonic Healthcare (SHL)								_
	30/06/2020	2,837.0000	93,649.37	36,376.49	-	N/A	36,376.49	_ S
		2,837.0000	93,649.37	36,376.49	-		36,376.49	-
205 2346 Telstra Corporation. (TLS)								
C								



For the year ended 30 June 2022

	Date Acquired	Units	Market Value	Cost Base Used	Cost Base Adjustment	Gain Method	Adjusted Cost	Gain/Loss
	30/06/2021	10,000.0000	38,500.00	31,439.90	-	N/A	31,439.90	_ S
	7/06/2022	3,500.0000	13,475.00	13,714.95	-	N/A	13,714.95	_ S
		13,500.0000	51,975.00	45,154.85	-		45,154.85	-
205 2523 WDS Limited (WDS)								
	30/06/2020	950.0000	30,248.00	36,797.32	-	N/A	36,797.32	_ S
	1/06/2022	385.0000	12,258.40	11,457.60	-	N/A	11,457.60	_ S
		1,335.0000	42,506.40	48,254.92	-		48,254.92	-
205 2533 Wesfarmers Limited (WES)								
	30/06/2020	1,221.0000	51,172.11	25,774.33	-	N/A	25,774.33	_ S
		1,221.0000	51,172.11	25,774.33	-		25,774.33	-
205 2553 Westpac Banking Corp (WBC)								
	30/06/2020	738.0000	14,391.00	14,885.56	-	N/A	14,885.56	_ S
		738.0000	14,391.00	14,885.56	-		14,885.56	-
205 2584 Woolworths Limited (WOW)								
	30/06/2015	850.0000	30,260.00	12,991.71	-	N/A	12,991.71	_ S
		850.0000	30,260.00	12,991.71	-		12,991.71	-
207 0060 Lend Lease Corp. (LLC)								
	30/06/2020	1,330.0000	12,116.30	12,560.98	6.93	N/A	12,554.05	_ S
		1,330.0000	12,116.30	12,560.98	6.93		12,554.05	-
207 0114 Waypoint Reit (WPR)								
	13/05/2022	12,000.0000	27,840.00	28,954.71	541.20	N/A	28,413.51	_ S
	17/06/2022	4,460.0000	10,347.20	10,010.35	201.15	N/A	9,809.20	_ S
		16,460.0000	38,187.20	38,965.06	742.35		38,222.71	-
208 3098 CFS MIF Future Leaders (FSF0007AU)								
	30/06/2020	14,872.6264	38,178.03	55,945.79	1,261.92	N/A	54,683.87	_ S
	23/09/2021	26.8021	68.80	104.11	2.27	N/A	101.84	_ S
	16/12/2021	351.5074	902.32	1,281.35	28.74	N/A	1,252.61	_ S
	24/03/2022	475.1247	1,219.65	1,590.67	21.22	N/A	1,569.45	_ S
		15,726.0606	40,368.80	58,921.92	1,314.15		57,607.77	-
208 3106 CFS MIF Property Securities (FSF0012AU)								-
	30/06/2020	43,213.1213	39,384.44	43,244.98	433.34	N/A	42,811.64	_ S
	25/09/2021	106.4298	97.00	121.00	0.91	N/A	120.09	_ S
	16/12/2021	106.3850	96.96	125.63	0.91	N/A	124.72	_ S
	24/03/2022	198.2017	180.64	217.13	1.41	N/A	215.72	_ S





For the year ended 30 June 2022

	Date Acquired	Units	Market Value	Cost Base Used	Cost Base Adjustment	Gain Method	Adjusted Cost	Gain/Loss
	30/06/2022	425.5727	387.87	388.25	1.93	N/A	386.32	_ S
		44,049.7105	40,146.91	44,096.99	438.50		43,658.49	-
229 1592 Platinum Asia (PLA0004AU)								
	30/06/2020	8,924.1900	19,664.45	19,999.99	-	N/A	19,999.99	_ S
		8,924.1900	19,664.45	19,999.99	-		19,999.99	-
236 0004 Magellan Global Fund (Open Class) (Mar	naged Fund) Magellan Global Fund (	Open Class) (Managed	Fund) (MGOC)					
	30/06/2020	7,330.0000	17,005.60	18,431.47	-	N/A	18,431.47	_ S
		7,330.0000	17,005.60	18,431.47	-		18,431.47	-
236 0005 Platinum International Fund (Quoted Ma	anaged Hedge Fund) Platinum INTL	Fund (Quoted Manage	ed Hedge Fund) (Pl	XX)				
	30/06/2020	4,500.0000	19,890.00	23,527.68	-	N/A	23,527.68	_ S
		4,500.0000	19,890.00	23,527.68	-		23,527.68	-
237 0002 MFF Capital Investments Limited Option	Expiring 31-Oct-2022 (MFFOA)							
	4/10/2021	10,000.0000	10.00	7,800.00	-	N/A	7,800.00	_ S
		10,000.0000	10.00	7,800.00	-		7,800.00	-
Less Carried Capital Loss								(28,666.00)
TOTALS			1,612,575.89	1,269,025.65	2,501.93		1,266,523.72	(28,666.00)
GRAND TOTAL								(28,666.00)

#### Provision for Deferred Income Tax = (28,666.00) x 0.15 = 0.00



### Matapo Super Fund Realised Capital Gains

For the year ended 30 June 2022

### **Capital Gains Worksheet**

	Date Acquired		Units	Amount Received	Cost Base Used	Cost Base Adjustment		Adjusted Cost	Gain/Loss	Losses Recouped
205 0592 Commonwealth Bank Of Australia. (CBAPF)										
	30/06/2020	31/03/2022	150.0000	15,000.00	15,000.00	-	N/A	15,000.00	S -	-
			150.0000	15,000.00	15,000.00	-		15,000.00	-	-
205 0660 Commonwealth Bank of Australia (CBA) (CBA	.)									
	13/07/2021	8/10/2021	130.0000	2,815.80	12,742.57	-	N/A	12,742.57	S -	-
	13/07/2021	18/02/2022	120.0000	11,826.05	11,762.38	-	N/A	11,762.38	S -	-
			250.0000	14,641.85	24,504.95	-		24,504.95	-	-
205 0664 CBA PERLS VII (CBAPE)										
	30/06/2020	15/10/2021	600.0000	60,000.00	61,279.85	-	N/A	61,279.85	S -	-
			600.0000	60,000.00	61,279.85	-		61,279.85	-	-
205 0737 Endeavour Group Limited (EDV)										
	30/06/2015	29/10/2021	1,227.0000	8,446.35	2,815.93	-	N/A	2,815.93	S -	-
			1,227.0000	8,446.35	2,815.93	-		2,815.93	-	-
205 0739 CSL Limited (CSL)										
	30/06/2020	31/12/2021	50.0000	14,767.55	1,494.14	-	N/A	1,494.14	S -	-
			50.0000	14,767.55	1,494.14	-		1,494.14	-	-
205 2553 Westpac Banking Corp (WBC)										
	30/06/2020	18/02/2022	1,400.0000	15,876.00	28,238.19	-	N/A	28,238.19	S -	-
			1,400.0000	15,876.00	28,238.19	-		28,238.19	-	-
205 2584 Woolworths Limited (WOW)										
	30/06/2015	21/10/2021	377.0000	1,624.87	5,762.20	-	N/A	5,762.20	S -	-
			377.0000	1,624.87	5,762.20	-		5,762.20	-	-
207 0081 Spark Infrastructure Stapled (SKI)										
	30/06/2020	22/12/2021	25,648.0000	70,980.84	35,769.24	312.96	N/A	35,456.28	S -	-
			25,648.0000	70,980.84	35,769.24	312.96		35,456.28	-	-
207 0113 Sydney Airport (SYD)										
	30/06/2020	9/03/2022	5,625.0000	49,218.75	29,322.30	-	N/A	29,322.30	S -	-
			5,625.0000	49,218.75	29,322.30	-		29,322.30	-	-
Less non-collectable capital loss from last yea	ar								(28,666.00)	-
TOTALS				250,556.21	204,186.80	312.96		203,873.84	(28,666.00)	-



### Minutes of Meeting of the Sole Director of Judy Tier Consulting Pty Limited (ACN 008 552 556) as Trustee for Matapo Super Fund

Held at:	180 Duffy Street AINSLIE ACT 2602
Held on:	
Present:	Judith Anne Tier
Minutes:	The Chair reported that the minutes of the previous meeting had been signed as a true record.
	The company acts as trustee of Matapo Super Fund.
Financial Statements:	It was resolved that the financial statements would be prepared as special purpose financial statements as, in the opinion of the sole director of the trustee company, the superannuation fund is a non-reporting entity and therefore is not required to comply with all the Australian Accounting Standards.
	The Chair tabled the financial statements and notes to the financial statements of the superannuation fund in respect of the year ended 30th June 2021 and it was resolved that such statements be and are hereby adopted as tabled.
Trustee Declaration:	It was resolved that the trustee declaration included in the superannuation fund's financial statements be signed.
Income Tax Return:	Being satisfied that the fund had complied with the requirements of the Superannuation Industry (Supervision) Act 1993 (SISA) and Regulations during the year ended 30th June 2021, it was resolved that, once the audit has been finalised and the audit report issued, the annual return be approved and signed by the trustee and lodged with the Australian Taxation Office by Foxton Financial Pty Ltd.

Investment Strategy:	The allocation of the fund's assets and the fund's
	investment performance over the financial year were
	reviewed and found to be within the acceptable ranges
	outlined in the investment strategy. After considering
	the risk, rate of return and liquidity of the investments
	and the ability of the fund to discharge its existing
	liabilities, it was resolved that the investment strategy
	continues to reflect the purposes and circumstances
	of the fund and its members. Accordingly, no changes
	in the investment strategy were required.

### <mark>Or</mark>

	The allocation of the fund's assets and the fund's investment performance over the financial year were reviewed and found to be within the acceptable ranges outlined in the investment strategy. After considering the risk, rate of return and liquidity of the investments and the ability of the fund to discharge its existing liabilities, it was resolved that the investment strategy was to be updated accordingly.
COVID-19	The trustees have considered the impact of the significant events of the 2021 financial year when reviewing their investment strategy.
Allocation of Income:	It was resolved that the income of the fund would be

Allocation of Income: It was resolved that the income of the fund would be allocated to the members in accordance with the fund's trust deed, on a fair and reasonable basis.

Investment	It was resolved to ratify the investment acquisitions
Acquisitions/Disposals:	and disposals throughout the financial year ended
	30th June 2021.

			1
01/07/2021	BUY	Endeavour Group Limited	2,815.93
07/07/2021	BUY	Fortescue Metals Grp	19,962.45
13/07/2021	BUY	Commonwealth Bank of Australia	24,504.95
		(CBA)	
21/07/2021	BUY	Chalice Mining Limited	10,219.95
26/08/2021	BUY	BHP Billiton Limited	9,988.05
30/08/2021	BUY	Evolution Ordinary Fully Paid	4,997.30
23/09/2021	BUY	CFS MIF Future Leaders	104.11
25/09/2021	BUY	CFS MIF Property Securities	121.00
04/10/2021	BUY	MFF Capital Investments Limited	7,800.00
		Option Expiring 31-Oct-2022	
08/10/2021	SELL	Commonwealth Bank of Australia	2,815.80

		(CBA)	
15/10/2021	SELL	CBA PERLS VII	60,000.00
19/10/2021	BUY	Elders Limited	10,011.75
21/10/2021	SELL	Woolworths Limited	1,624.87
28/10/2021	BUY	United Malt Group Limited	23,609.95
29/10/2021	SELL	Endeavour Group Limited	8,446.35
03/11/2021	BUY	Fortescue Metals Grp	10,019.05
12/11/2021	BUY	BHP Billiton Limited	16,184.95
14/11/2021	BUY	Magellan Flagship	0.00
19/11/2021	BUY	Macquarie Group Ltd	24,866.40
30/11/2021	BUY	Commonwealth Bank of Australia (CBA)	23,954.95
15/12/2021	BUY	Falcon Metals Ltd	1,687.50
15/12/2021	BUY	Infratil Limited	25,007.20
16/12/2021	BUY	CFS MIF Future Leaders	1,281.35
16/12/2021	BUY	CFS MIF Property Securities	125.63
22/12/2021	SELL	Spark Infrastructure Stapled	70,980.84
31/12/2021	SELL	CSL Limited	14,767.55
17/02/2022	BUY	CSL Limited	14,960.63
18/02/2022	SELL	Commonwealth Bank of Australia (CBA)	11,826.05
18/02/2022	SELL	Westpac Banking Corp	15,876.00
09/03/2022	SELL	Sydney Airport	49,218.75
22/03/2022	BUY	United Malt Group Limited	10,010.95
24/03/2022	BUY	CFS MIF Future Leaders	1,590.67
24/03/2022	BUY	CFS MIF Property Securities	217.13
31/03/2022	SELL	Commonwealth Bank Of Australia.	15,000.00
13/05/2022	BUY	Waypoint Reit	28,954.71
16/05/2022	BUY	Infratil Limited	10,013.55
25/05/2022	SELL	Woodside Petroleum	36,797.32
25/05/2022	BUY	WDS Limited	36,797.32
01/06/2022	BUY	WDS Limited	11,457.60
07/06/2022	BUY	Commonwealth Bank of Australia (CBA)	15,749.95
07/06/2022	BUY	Telstra Corporation.	13,714.95
08/06/2022	BUY	Commonwealth Bank Of Australia. Cap Note 3-Bbsw+2.75% PERP N	9,978.55
15/06/2022	BUY	Commonwealth Bank Of Australia. Cap Note 3-Bbsw+2.75% PERP N	30,193.33
17/06/2022	BUY	Waypoint Reit	10,010.35
30/06/2022	BUY	CFS MIF Property Securities	388.25

Auditors and Tax It was resolved that Super Audits Pty Ltd

Agents:	will continue acting as auditor and Foxton Financial Pty Ltd will continue as tax agent of the fund for the year ending 30th June 2023.
Director's Status:	The sole director confirmed that they are qualified to act as a director of the trustee company, or individual trustees, and that they are not a disqualified person as defined by s120 of the SISA.

All resolutions for this meeting were made in accordance with the SISA and Regulations.

There being no further business the meeting was closed.

### Signed as a true and correct record

Chairperson:

Date:



### Payment options

If you can't make a payment using BPAY <sup>®</sup>, credit or debit card, <u>other payment options</u> are also available. It may take up to five business days for your ATO account to reflect any payments.

Account	Payment reference number	Overdue	Balance
Income tax 2 THE TRUSTEE FOR TLF SUPERANNUATION FUND	002005951334138521	\$0.00	\$0.00

#### **BPAY<sup>®</sup>**



Biller code 75556 Ref 002005951334138521

#### Telephone and Internet Banking - BPAY<sup>®</sup>

Contact your bank or financial institution to make this payment from your cheque, savings, debit or credit card account. For more information see <a href="http://www.bpay.com.au">www.bpay.com.au</a>

### Credit or Debit card

Pay online with the Government <u>EasyPay</u> card payment service or <u>ATO online</u>(individuals). A card payment <u>fee</u> will apply equal to the fee we incur from our bank.

Payment reference number 002005951334138521

#### Australia Post

Payment can be made in person at Australia Post outlets using cash, cheque or money order.

**Payment reference number** 002005951334138521



**Matapo Super Fund** 

### **Investment Strategy**

As at 30 June 2022

	Benchmark %	Minimum %	Maximum %
Cash	-	-	-
Australian Shares	-	-	-
Australian Fixed Interest	-	-	-
Mortgages	-	-	-
Direct Property	-	-	-
Listed Property	-	-	-
International Shares	-	-	-
International Fixed Interest	-	-	-
Other Assets	-	-	-

#### Trustee(s) Signature



#### Date



