


Compliance Workpapers Brown Superfund Financial Year - 2023



Fund Details

| Fund Name | Brown Superfund |
|------------------|------------------|
| Contact no | |
| Financial Year | 2023 |
| Established Date | 01/05/2015 |
| ABN | 43 265 643 557 |
| TFN | 967907217 |
| Trustee Type | Corporate |
| Trustees | EJB SMSF Pty Ltd |
| ACN | 667870975 |



Review Points



Statement of Financial Position

| Assets | Qty | 2023 | 2022 | Change (\$) | Change (%) | |
|----------------|------|------------|------------|-------------|------------|----------------------------|
| Investments | 0.00 | 870,476.51 | 710,902.48 | 159,574.03 | 22.45 | <u>WP-1</u> <u>WP-2</u> |
| Other Assets | 0.00 | 10.84 | 10.79 | 0.05 | 0.46 | <u>WP-1</u> |
| Cartesi | 0.65 | 0.14 | 0.00 | 0.14 | 100.00 | |
| Celo | 0.59 | 0.38 | 0.71 | -0.33 | 46.48 | |
| ChainLink | 0.01 | 0.09 | 0.29 | -0.20 | 68.97 | |
| Cosmos | 0.00 | 0.01 | 0.01 | 0.00 | 0.00 | |
| Ethereum | 0.00 | 0.00 | 0.54 | -0.54 | 100.00 | |
| GAS | 1.01 | 4.03 | 0.00 | 4.03 | 100.00 | |
| Helium | 0.06 | 0.14 | 0.86 | -0.72 | 83.72 | |
| Livepeer | 0.00 | 0.00 | 1.08 | -1.08 | 100.00 | |
| Near Protocol | 0.05 | 0.09 | 0.21 | -0.12 | 57.14 | |
| Numeraire | 0.05 | 0.98 | 0.00 | 0.98 | 100.00 | |
| OMG Network | 0.00 | 0.00 | 1.25 | -1.25 | 100.00 | |
| Ox | 0.54 | 0.17 | 3.09 | -2.92 | 94.50 | |
| Ren | 0.22 | 0.02 | 0.04 | -0.02 | 50.00 | |
| Render Network | 0.45 | 1.35 | 0.00 | 1.35 | 100.00 | |
| Ripple | 0.74 | 0.53 | 0.00 | 0.53 | 100.00 | |
| Rune | 0.00 | 0.00 | 0.11 | -0.11 | 100.00 | |
| Skale | 0.62 | 0.03 | 0.04 | -0.01 | 25.00 | |



| Assets | Qty | 2023 | 2022 | Change (\$) | Change (%) | |
|---|----------|----------|-----------|-------------|------------|-------------|
| Solana | 0.00 | 0.00 | 0.28 | -0.28 | 100.00 | |
| Terra 2.0 | 1.83 | 1.71 | 0.00 | 1.71 | 100.00 | |
| The Ankr token | 0.96 | 0.03 | 0.04 | -0.01 | 25.00 | |
| The Sandbox | 0.37 | 0.23 | 0.53 | -0.30 | 56.60 | |
| Theta | 0.76 | 0.81 | 0.00 | 0.81 | 100.00 | |
| VeChain Token | 0.00 | 0.00 | 0.01 | -0.01 | 100.00 | |
| VeThor | 28.70 | 0.06 | 0.34 | -0.28 | 82.35 | |
| XDC Network | 0.88 | 0.04 | 1.36 | -1.32 | 97.06 | |
| Zilliqa | 0.02 | 0.00 | 0.00 | 0.00 | 0.00 | |
| Shares in Listed Companies | 0.00 | 2,540.00 | 29,957.64 | -27,417.64 | 91.52 | <u>WP-1</u> |
| Bellevue Gold Limited | 2,000.00 | 2,540.00 | 0.00 | 2,540.00 | 100.00 | |
| Boss Energy Limited | 0.00 | 0.00 | 5,310.00 | -5,310.00 | 100.00 | |
| Centrex Limited | 0.00 | 0.00 | 4,411.65 | -4,411.65 | 100.00 | |
| Oceanagold Corporation | 0.00 | 0.00 | 5,520.00 | -5,520.00 | 100.00 | |
| Silver Lake Resources Limited | 0.00 | 0.00 | 2,452.67 | -2,452.67 | 100.00 | |
| SSR Mining Inc. | 0.00 | 0.00 | 6,135.00 | -6,135.00 | 100.00 | |
| Tulla Resources PLC | 0.00 | 0.00 | 3,758.32 | -3,758.32 | 100.00 | |
| Westgold Resources Limited | 0.00 | 0.00 | 2,370.00 | -2,370.00 | 100.00 | |
| Units In Listed Unit Trusts | 0.00 | 0.00 | 6,360.00 | -6,360.00 | 100.00 | |
| Betashares Gold Bullion ETF - Currency Hedged | 0.00 | 0.00 | 6,360.00 | -6,360.00 | 100.00 | |



| Assets | Qt |
|---|-----|
| Units In Unlisted Unit Trusts | 0.0 |
| 1oz Gold Bars | 4.0 |
| 2022 Australian Kangaroo 1 oz Silver Coin | 20 |
| 5oz Gold Bars | 2.0 |
| AG Freedom 1 oz Silver Round | 25 |
| As Good As Gold 1 oz Gold Bar | 50. |
| As Good As Gold 100g Gold Bar | 10. |
| As Good As Gold 100oz Silver Bar | 81. |
| As Good As Gold 2022 Australian Kangaroo 1 oz Silver Coin | 200 |
| As Good As Gold Premium 1 kilo Silver Bar | 15 |
| As Good As Gold Premium 10 oz Silver Bar | 60. |
| Perth Mint 10oz Gold Bar | 1.0 |
| Perth Mint 2.5oz Gold Bar | 3.0 |
| Sunshine Mint 1 oz Silver Round | 150 |
| Wrap/Platform Assets | 0.0 |
| Interactive Brokers (U8477676) | 0.0 |
| Other Assets | 0.0 |
| Cash At Bank | 0.0 |
| CBA Accelerator | 0.0 |
| CBA Direct Investment Account | 0.0 |
| | |



| | - | | | | |
|-------|------------|------------|-------------|------------|----------------------------|
| ty | 2023 | 2022 | Change (\$) | Change (%) | |
| 00 | 867,913.60 | 674,574.05 | 193,339.55 | 28.66 | <u>WP-1</u> <u>WP-2</u> |
| 00 | 11,768.40 | 10,803.60 | 964.80 | 8.93 | |
| 00.00 | 9,360.00 | 5,876.00 | 3,484.00 | 59.29 | |
| 00 | 29,220.80 | 26,819.00 | 2,401.80 | 8.96 | |
| 50.00 | 8,555.00 | 0.00 | 8,555.00 | 100.00 | |
|).00 | 147,105.00 | 135,045.00 | 12,060.00 | 8.93 | |
|).00 | 94,127.00 | 86,416.00 | 7,711.00 | 8.92 | |
| 1.00 | 294,435.00 | 264,708.00 | 29,727.00 | 11.23 | |
| 00.00 | 9,360.00 | 5,876.00 | 3,484.00 | 59.29 | |
| 55.00 | 184,016.00 | 85,012.20 | 99,003.80 | 116.46 | |
|).00 | 23,772.00 | 0.00 | 23,772.00 | 100.00 | |
| 00 | 29,145.80 | 27,559.00 | 1,586.80 | 5.76 | |
| 00 | 21,915.60 | 20,669.25 | 1,246.35 | 6.03 | |
| 50.00 | 5,133.00 | 5,790.00 | -657.00 | 11.35 | |
| 00 | 12.07 | 0.00 | 12.07 | 100.00 | <u>WP-1</u> |
| 00 | 12.07 | 0.00 | 12.07 | 100.00 | |
| 00 | 52,449.61 | 195,529.36 | -143,079.75 | 73.18 | |
| 00 | 44,092.70 | 189,272.45 | -145,179.75 | 76.70 | |
| 00 | 40,775.10 | 189,238.18 | -148,463.08 | 78.45 | <u>WP-1</u> |
| 00 | 3,317.58 | 0.00 | 3,317.58 | 100.00 | <u>WP-1</u> |
| | | | | | |

| Assets | Qt |
|---|-----|
| Coinspot Cash Account | 0.0 |
| Current Tax Assets | 0.0 |
| Excessive Foreign Tax Credit Writeoff | 0.0 |
| Foreign Tax Credits | 0.0 |
| Shares in Listed Companies | 0.0 |
| SSR Mining Inc. | 0.0 |
| Units In Listed Unit Trusts | 0.0 |
| Vaneck Gold Miners ETF - Vaneck Gold Miners ETF | 0.0 |
| Wrap/Platform Assets | 0.0 |
| Interactive Brokers (U8477676) | 0.0 |
| Franking Credits | 0.0 |
| Shares in Listed Companies | 0.0 |
| ASX Limited | 0.0 |
| Evolution Mining Limited | 0.0 |
| Income Tax Instalments Paid | 0.0 |
| Income Tax Payable | 0.0 |
| Withholding Credits | 0.0 |
| Cash At Bank | 0.0 |
| CBA Direct Investment Account | 0.0 |
| | |



| ty | 2023 | 2022 | Change (\$) | Change (%) | |
|----|----------|----------|-------------|------------|--|
| 00 | 0.02 | 34.27 | -34.25 | 99.94 | |
| 00 | 8,356.91 | 6,256.91 | 2,100.00 | 33.56 | <u>WP-1</u> <u>WP-2</u> <u>WP-3</u> <u>WP-4</u> |
| 00 | -6.54 | -14.00 | 7.46 | 53.29 | |
| 00 | 6.54 | 14.00 | -7.46 | 53.29 | |
| 00 | 6.20 | 0.00 | 6.20 | 100.00 | |
| 00 | 6.20 | 0.00 | 6.20 | 100.00 | |
| 00 | 0.00 | 14.00 | -14.00 | 100.00 | |
| 00 | 0.00 | 14.00 | -14.00 | 100.00 | |
| 00 | 0.34 | 0.00 | 0.34 | 100.00 | |
| 00 | 0.34 | 0.00 | 0.34 | 100.00 | |
| 00 | 0.00 | 77.91 | -77.91 | 100.00 | |
| 00 | 0.00 | 77.91 | -77.91 | 100.00 | |
| 00 | 0.00 | 48.77 | -48.77 | 100.00 | |
| 00 | 0.00 | 29.14 | -29.14 | 100.00 | |
| 00 | 2,085.00 | 6,132.00 | -4,047.00 | 66.00 | <u>WP-1</u> |
| 00 | 6,256.91 | 0.00 | 6,256.91 | 100.00 | |
| 00 | 15.00 | 47.00 | -32.00 | 68.09 | |
| 00 | 15.00 | 0.00 | 15.00 | 100.00 | |
| 00 | 15.00 | 0.00 | 15.00 | 100.00 | |
| | | | | | |

| Assets | Qty | 2023 | 2022 | Change (\$) | Change (%) |
|---|------|------------|------------|-------------|------------|
| Shares in Listed Companies | 0.00 | 0.00 | 18.00 | -18.00 | 100.00 |
| Westgold Resources Limited | 0.00 | 0.00 | 18.00 | -18.00 | 100.00 |
| Units In Listed Unit Trusts | 0.00 | 0.00 | 29.00 | -29.00 | 100.00 |
| Vaneck Gold Miners ETF - Vaneck Gold Miners ETF | 0.00 | 0.00 | 29.00 | -29.00 | 100.00 |
| Total Assets | 0.00 | 922,926.12 | 906,431.84 | 16,494.28 | 1.82 |

| Liabilities | Qty | 2023 | 2022 | Change (\$) | Change (%) | |
|---------------------------------------|------|----------|-----------|-------------|------------|-------------|
| Other Creditors and Accruals | 0.00 | 8,102.59 | 8,102.59 | 0.00 | 0.00 | |
| Sundry Liabilities | 0.00 | 8,102.59 | 8,102.59 | 0.00 | 0.00 | |
| Sundry Creditor | 0.00 | 8,102.59 | 8,102.59 | 0.00 | 0.00 | |
| Other Taxes Payable | 0.00 | 0.00 | 2,044.00 | -2,044.00 | 100.00 | <u>WP-1</u> |
| Activity Statement Payable/Refundable | 0.00 | 0.00 | 2,044.00 | -2,044.00 | 100.00 | |
| Total Liabilities | 0.00 | 8,102.59 | 10,146.59 | -2,044.00 | 20.14 | |

| Member Entitlements | Qty | 2023 | 2022 | Change (\$) | Change (%) | |
|---|------|------------|------------|-------------|------------|----------------------------|
| Member Entitlement Accounts | 0.00 | 914,823.53 | 896,285.25 | 18,538.28 | 2.07 | <u>WP-1</u> <u>WP-2</u> |
| Mr Erich Brown | 0.00 | 299,962.79 | 324,628.11 | -24,665.32 | 7.60 | |
| Account Based Pension (40.71% Tax Free) | 0.00 | 165,398.29 | 227,709.24 | -62,310.95 | 27.36 | |
| Accumulation | 0.00 | 134,564.50 | 96,918.87 | 37,645.63 | 38.84 | |
| Mrs Maria Brown | 0.00 | 614,860.74 | 571,657.14 | 43,203.60 | 7.56 | |
| Accumulation | 0.00 | 614,860.74 | 571,657.14 | 43,203.60 | 7.56 | |



| Member Entitlements | Qty | 2023 | 2022 | Change (\$) | Change (%) | |
|---------------------------|------|------------|------------|-------------|------------|--|
| Total Member Entitlements | 0.00 | 914,823.53 | 896,285.25 | 18,538.28 | 2.07 | |



Operating Statement

| Income | 2023 | 2022 | Change (\$) | Change (%) |
|--------------------------|------------|------------|-------------|--------------------|
| Investment Gains | 101,300.05 | -15,291.17 | 116,591.22 | 762.47 |
| Increase in Market Value | 101,300.05 | -15,291.17 | 116,591.22 | 762.47 <u>WP-1</u> |
| Other Assets | 14.75 | 7,807.92 | -7,793.17 | 99.81 |
| Cartesi | -0.01 | 0.00 | -0.01 | 100.00 |
| Celo | -0.33 | -2.02 | 1.69 | 83.66 |
| ChainLink | 0.83 | -0.86 | 1.69 | 196.51 |
| Cosmos | 0.00 | -0.03 | 0.03 | 100.00 |
| Ethereum | 1.07 | 5,787.22 | -5,786.15 | 99.98 |
| GAS | -0.26 | 0.00 | -0.26 | 100.00 |
| Helium | -0.72 | -0.45 | -0.27 | 60.00 |
| Litecoin | 0.00 | 2,040.84 | -2,040.84 | 100.00 |
| Livepeer | 2.52 | -2.53 | 5.05 | 199.60 |
| Near Protocol | -0.12 | -0.67 | 0.55 | 82.09 |
| Numeraire | -0.21 | 0.00 | -0.21 | 100.00 |
| OMG Network | 2.70 | -2.70 | 5.40 | 200.00 |
| Ox | 6.40 | -6.48 | 12.88 | 198.77 |
| Ren | -0.02 | -0.08 | 0.06 | 75.00 |
| Render Network | 0.99 | 0.00 | 0.99 | 100.00 |
| Ripple | 0.08 | 0.00 | 0.08 | 100.00 |
| Rune | 0.40 | -0.40 | 0.80 | 200.00 |



| Income | 2023 | 2022 | Change (\$) | Change (%) |
|-------------------------------|----------|-----------|-------------|------------|
| Skale | -0.01 | -0.15 | 0.14 | 93.33 |
| Solana | 0.68 | -0.68 | 1.36 | 200.00 |
| Terra 2.0 | -0.45 | 0.00 | -0.45 | 100.00 |
| The Ankr token | -0.01 | -0.14 | 0.13 | 92.86 |
| The Sandbox | -0.30 | -1.01 | 0.71 | 70.30 |
| Theta | -0.38 | 0.00 | -0.38 | 100.00 |
| VeChain Token | 0.01 | -0.01 | 0.02 | 200.00 |
| VeThor | -0.34 | 0.34 | -0.68 | 200.00 |
| XDC Network | 2.23 | -2.27 | 4.50 | 198.24 |
| Shares in Listed Companies | 6,957.76 | -7,244.19 | 14,201.95 | 196.05 |
| ASX Limited | 0.00 | 220.59 | -220.59 | 100.00 |
| Bellevue Gold Limited | 1,030.05 | 0.00 | 1,030.05 | 100.00 |
| Boss Energy Limited | 959.95 | -959.95 | 1,919.90 | 200.00 |
| Centrex Limited | 471.12 | -471.12 | 942.24 | 200.00 |
| Evolution Mining Limited | 0.00 | 900.75 | -900.75 | 100.00 |
| Lynas Rare Earths Limited | 0.00 | -3,416.41 | 3,416.41 | 100.00 |
| Oceanagold Corporation | 489.95 | -489.95 | 979.90 | 200.00 |
| Silver Lake Resources Limited | 546.84 | -546.84 | 1,093.68 | 200.00 |
| SSR Mining Inc. | 819.95 | -819.95 | 1,639.90 | 200.00 |
| Tulla Resources PLC | 271.31 | -271.31 | 542.62 | 200.00 |
| Westgold Resources Limited | 2,368.59 | -1,390.00 | 3,758.59 | 270.40 |



| icome | 2023 | 2022 | Change (\$) | Change (%) | |
|---|-----------|------------|-------------|------------|----------------------------|
| Units In Listed Unit Trusts | 773.99 | 183.59 | 590.40 | 321.59 | |
| Betashares Gold Bullion ETF - Currency Hedged | 773.99 | -276.00 | 1,049.99 | 380.43 | |
| Vaneck Gold Miners ETF - Vaneck Gold Miners ETF | 0.00 | 459.59 | -459.59 | 100.00 | |
| Units In Unlisted Unit Trusts | 93,553.55 | -16,038.49 | 109,592.04 | 683.31 | <u>WP-1</u> |
| 1oz Gold Bars | 964.80 | 1,232.40 | -267.60 | 21.71 | |
| 2022 Australian Kangaroo 1 oz Silver Coin | 3,484.00 | -2,204.00 | 5,688.00 | 258.08 | |
| 5oz Gold Bars | 2,401.80 | 3,061.40 | -659.60 | 21.55 | |
| AG Freedom 1 oz Silver Round | -795.00 | 0.00 | -795.00 | 100.00 | |
| As Good As Gold 1 oz Gold Bar | 12,060.00 | 1,895.00 | 10,165.00 | 536.41 | |
| As Good As Gold 100g Gold Bar | 7,711.00 | 9,897.00 | -2,186.00 | 22.09 | |
| As Good As Gold 100oz Silver Bar | 29,727.00 | -19,463.54 | 49,190.54 | 252.73 | |
| As Good As Gold 2022 Australian Kangaroo 1 oz Silver Coin | 3,484.00 | -1,874.00 | 5,358.00 | 285.91 | |
| As Good As Gold Premium 1 kilo Silver Bar | 29,249.80 | -14,887.80 | 44,137.60 | 296.47 | |
| As Good As Gold Premium 10 oz Silver Bar | 3,090.00 | 0.00 | 3,090.00 | 100.00 | |
| Perth Mint 10oz Gold Bar | 1,586.80 | 3,731.50 | -2,144.70 | 57.48 | |
| Perth Mint 2.5oz Gold Bar | 1,246.35 | 2,723.55 | -1,477.20 | 54.24 | |
| Sunshine Mint 1 oz Silver Round | -657.00 | -150.00 | -507.00 | 338.00 | |
| Investment Income | 734.84 | 450.58 | 284.26 | 63.09 | <u>WP-1</u> <u>WP-2</u> |
| Distributions | 2.22 | 77.78 | -75.56 | 97.15 | <u>WP-1</u> |
| Units In Listed Unit Trusts | 0.00 | 77.78 | -77.78 | 100.00 | |



| ncome | 2023 | 2022 | Change (\$) | Change (%) | |
|---|--------|--------|-------------|------------|-------------|
| Vaneck Gold Miners ETF - Vaneck Gold Miners ETF | 0.00 | 77.78 | -77.78 | 100.00 | |
| Wrap/Platform Assets | 2.22 | 0.00 | 2.22 | 100.00 | |
| Interactive Brokers (U8477676) | 2.22 | 0.00 | 2.22 | 100.00 | <u>WP-1</u> |
| Dividends | 0.00 | 299.71 | -299.71 | 100.00 | |
| Shares in Listed Companies | 0.00 | 299.71 | -299.71 | 100.00 | |
| ASX Limited | 0.00 | 162.57 | -162.57 | 100.00 | |
| Evolution Mining Limited | 0.00 | 97.14 | -97.14 | 100.00 | |
| Westgold Resources Limited | 0.00 | 40.00 | -40.00 | 100.00 | |
| Foreign Income | 24.76 | 0.00 | 24.76 | 100.00 | |
| Foreign Dividend | 24.76 | 0.00 | 24.76 | 100.00 | |
| Shares in Listed Companies | 24.76 | 0.00 | 24.76 | 100.00 | |
| SSR Mining Inc. | 24.76 | 0.00 | 24.76 | 100.00 | |
| General Taxable Income | 10.25 | 0.00 | 10.25 | 100.00 | |
| Other Assets | 10.25 | 0.00 | 10.25 | 100.00 | <u>WP-1</u> |
| GAS | 0.45 | 0.00 | 0.45 | 100.00 | |
| Terra 2.0 | 6.24 | 0.00 | 6.24 | 100.00 | |
| VeThor | 0.11 | 0.00 | 0.11 | 100.00 | |
| Zilliqa | 3.45 | 0.00 | 3.45 | 100.00 | |
| Interest | 697.61 | 73.09 | 624.52 | 854.45 | |
| Cash At Bank | 697.61 | 73.09 | 624.52 | 854.45 | |
| CBA Accelerator | 649.68 | 73.09 | 576.59 | 788.88 | |



| Income | 2023 | 2022 | Change (\$) | Change (%) | |
|-------------------------------|------------|------------|-------------|------------|----------------------------|
| CBA Direct Investment Account | 47.93 | 0.00 | 47.93 | 100.00 | |
| Member Receipts | 30,089.65 | 710,817.60 | -680,727.95 | 95.77 | |
| Contributions | 30,089.65 | 116,490.83 | -86,401.18 | 74.17 | <u>WP-1</u> |
| Government Co-Contributions | 1,075.65 | 164.85 | 910.80 | 552.50 | <u>WP-1</u> <u>WP-2</u> |
| Mr Erich Brown | 575.65 | 164.85 | 410.80 | 249.20 | |
| Mrs Maria Brown | 500.00 | 0.00 | 500.00 | 100.00 | |
| Member | 29,014.00 | 116,325.98 | -87,311.98 | 75.06 | |
| Personal Non-Concessional | 29,014.00 | 116,325.98 | -87,311.98 | 75.06 | |
| Mr Erich Brown | 29,014.00 | 106,425.98 | -77,411.98 | 72.74 | |
| Mrs Maria Brown | 0.00 | 9,900.00 | -9,900.00 | 100.00 | |
| Rollovers In | 0.00 | 594,326.77 | -594,326.77 | 100.00 | |
| Mrs Maria Brown | 0.00 | 594,326.77 | -594,326.77 | 100.00 | |
| Other Income | 0.00 | 930.88 | -930.88 | 100.00 | |
| Fee Refund | 0.00 | 930.88 | -930.88 | 100.00 | |
| Total Income | 132,124.54 | 696,907.89 | -564,783.35 | 81.04 | |
| Expenses | 2023 | 2022 | Change (\$) | Change (%) | |
| Investment Losses | 29,388.55 | 20,050.34 | 9,338.21 | 46.57 | |
| | | | | 1 | |

Powered By CloudOffis

| Expenses | 2023 | 2022 | Change (\$) | Change (%) | |
|-------------------------|-----------|------------|-------------|------------|----------------------------|
| | | | | | |
| Realised Capital Losses | 29,388.55 | 20,050.34 | 9,338.21 | 46.57 | <u>WP-1</u> <u>WP-2</u> |
| | | | | | <u>WP-3</u> |
| | | | | | WP-4 |
| | | | | | <u>WP-5</u> |
| Other Assets | 12,521.75 | -27,591.90 | 40,113.65 | 145.38 | |
| AAVECOIN | 3.08 | 0.00 | 3.08 | 100.00 | |
| Algorand | 1,099.09 | 6,613.07 | -5,513.98 | 83.38 | |
| Cardano | 956.57 | 4,923.42 | -3,966.85 | 80.57 | |
| Cartesi | 8.74 | 0.00 | 8.74 | 100.00 | |
| Celo | 0.00 | 3,917.51 | -3,917.51 | 100.00 | |
| ChainLink | 246.48 | 2,941.86 | -2,695.38 | 91.62 | |
| Cosmos | 0.00 | 2,571.72 | -2,571.72 | 100.00 | |
| Dagcoin | 856.95 | 0.00 | 856.95 | 100.00 | |
| dYdX | 289.76 | 238.69 | 51.07 | 21.40 | |
| Ethereum | 930.13 | -4,599.54 | 5,529.67 | 120.22 | |
| Fantom | -35.02 | 1,879.85 | -1,914.87 | 101.86 | |
| GAS | -46.41 | 0.00 | -46.41 | 100.00 | |
| Hedera | -9.03 | 0.00 | -9.03 | 100.00 | |
| Helium | 0.00 | -2,772.16 | 2,772.16 | 100.00 | |
| Immutable | 246.65 | 0.00 | 246.65 | 100.00 | |
| Litecoin | 111.50 | 1,144.87 | -1,033.37 | 90.26 | |



| Expenses | 2023 | 2022 | Change (\$) | Change (%) |
|----------------|----------|------------|-------------|------------|
| Livepeer | 2.76 | -229.92 | 232.68 | 101.20 |
| LUNA | 0.00 | -34.75 | 34.75 | 100.00 |
| Matic | 1,176.73 | -11,365.41 | 12,542.14 | 110.35 |
| Near Protocol | 0.00 | 2,610.61 | -2,610.61 | 100.00 |
| NEO | -11.52 | 0.00 | -11.52 | 100.00 |
| Numeraire | 8.62 | 0.00 | 8.62 | 100.00 |
| OMG Network | 3.09 | 1,718.50 | -1,715.41 | 99.82 |
| Ox | 48.04 | 4,893.53 | -4,845.49 | 99.02 |
| PancakeSwap | 8.62 | 2,508.76 | -2,500.14 | 99.66 |
| Polkadot | -0.40 | 0.00 | -0.40 | 100.00 |
| Quant | 5.11 | 0.00 | 5.11 | 100.00 |
| Radicle | 67.48 | 0.00 | 67.48 | 100.00 |
| Reddcoin | 270.58 | 0.00 | 270.58 | 100.00 |
| Ren | 0.00 | 3,278.54 | -3,278.54 | 100.00 |
| Render Network | -311.04 | 0.00 | -311.04 | 100.00 |
| Ripple | -530.70 | -149.50 | -381.20 | 254.98 |
| Rune | 20.22 | 3,992.92 | -3,972.70 | 99.49 |
| SHIBCOIN | 120.74 | 516.91 | -396.17 | 76.64 |
| Skale | 0.00 | 5,592.86 | -5,592.86 | 100.00 |
| Solana | 360.78 | -76,551.23 | 76,912.01 | 100.47 |
| SSV Network | 284.76 | 0.00 | 284.76 | 100.00 |



| Expenses | 2023 | 2022 | Change (\$) | Change (%) |
|------------------------------|----------|-----------|-------------|------------|
| Status Network | 0.00 | 65.63 | -65.63 | 100.00 |
| Stellar | 552.63 | 0.00 | 552.63 | 100.00 |
| Syscoin | -12.07 | 0.00 | -12.07 | 100.00 |
| Terra 2.0 | -2.74 | 0.00 | -2.74 | 100.00 |
| The Ankr token | 0.00 | 1,203.23 | -1,203.23 | 100.00 |
| The Graph | -37.64 | -543.20 | 505.56 | 93.07 |
| The Sandbox | 0.00 | 1,601.07 | -1,601.07 | 100.00 |
| Theta | 4,691.15 | 2,881.17 | 1,809.98 | 62.82 |
| Theta Fuel | 1,114.51 | 5,853.22 | -4,738.71 | 80.96 |
| TrueFi | -40.97 | 0.00 | -40.97 | 100.00 |
| Uniswap | 32.34 | 299.26 | -266.92 | 89.19 |
| VeChain Token | -4.05 | 2,253.27 | -2,257.32 | 100.18 |
| VeThor | -0.53 | 0.00 | -0.53 | 100.00 |
| XDC Network | 2.31 | 5,153.34 | -5,151.03 | 99.96 |
| Zilliqa | 44.45 | 0.00 | 44.45 | 100.00 |
| Shares in Listed Companies | 7,515.34 | 14,561.38 | -7,046.04 | 48.39 |
| ASX Limited | 0.00 | 34.49 | -34.49 | 100.00 |
| Boss Energy Limited | -760.10 | 0.00 | -760.10 | 100.00 |
| Centrex Limited | -13.62 | 0.00 | -13.62 | 100.00 |
| Core Lithium Ltd | 0.00 | 1,914.26 | -1,914.26 | 100.00 |
| Costa Group Holdings Limited | 29.90 | 0.00 | 29.90 | 100.00 |



| Expenses | 2023 | 2022 | Change (\$) | Change (%) |
|---------------------------------|----------|-----------|-------------|------------|
| Dropsuite Limited | 0.00 | 1,146.85 | -1,146.85 | 100.00 |
| Evolution Mining Limited | 0.00 | 2,205.70 | -2,205.70 | 100.00 |
| Hazer Group Limited | 0.00 | 964.55 | -964.55 | 100.00 |
| Ionic Rare Earths Limited | 0.00 | 6,422.69 | -6,422.69 | 100.00 |
| Lynas Rare Earths Limited | 0.00 | -7,546.93 | 7,546.93 | 100.00 |
| Oceanagold Corporation | 1,279.90 | 0.00 | 1,279.90 | 100.00 |
| Paladin Energy Limited | 200.50 | 0.00 | 200.50 | 100.00 |
| RED 5 Limited | 0.00 | 759.90 | -759.90 | 100.00 |
| Regis Resources Limited | 112.27 | 0.00 | 112.27 | 100.00 |
| Secos Group Ltd | 0.00 | 2,459.90 | -2,459.90 | 100.00 |
| Silver Lake Resources Limited | 496.47 | 0.00 | 496.47 | 100.00 |
| Spirit Technology Solutions Ltd | 0.00 | 2,626.54 | -2,626.54 | 100.00 |
| SSR Mining Inc. | 1,885.85 | 0.00 | 1,885.85 | 100.00 |
| Syrah Resources Limited | 0.00 | 528.65 | -528.65 | 100.00 |
| Tulla Resources PLC | 529.78 | 0.00 | 529.78 | 100.00 |
| Weebit Nano Ltd | 0.00 | 1,526.57 | -1,526.57 | 100.00 |
| Westgold Resources Limited | 3,754.39 | 0.00 | 3,754.39 | 100.00 |
| Yojee Limited | 0.00 | 1,518.21 | -1,518.21 | 100.00 |
| Shares in Unlisted Companies | 0.00 | 34,289.94 | -34,289.94 | 100.00 |
| Balancer | 0.00 | -1,823.94 | 1,823.94 | 100.00 |
| Basic Attention Token | 0.00 | -1,306.79 | 1,306.79 | 100.00 |



| Expenses | 2023 | 2022 | Change (\$) | Change (%) |
|--------------------|------|----------|-------------|------------|
| Bitcoin Cash | 0.00 | -705.48 | 705.48 | 100.00 |
| Black Dragon | 0.00 | 537.86 | -537.86 | 100.00 |
| Cindicator News | 0.00 | 108.52 | -108.52 | 100.00 |
| Compound | 0.00 | -242.17 | 242.17 | 100.00 |
| Cronos | 0.00 | 1,969.57 | -1,969.57 | 100.00 |
| Curve DAO Token | 0.00 | 82.31 | -82.31 | 100.00 |
| Decentraland | 0.00 | 889.05 | -889.05 | 100.00 |
| Dogecoin | 0.00 | 2,348.07 | -2,348.07 | 100.00 |
| Enjin Coin | 0.00 | 322.53 | -322.53 | 100.00 |
| Fetch.ai | 0.00 | 102.28 | -102.28 | 100.00 |
| Filecoin | 0.00 | 1,043.96 | -1,043.96 | 100.00 |
| Harmony One | 0.00 | 2,678.21 | -2,678.21 | 100.00 |
| HIVE | 0.00 | -306.70 | 306.70 | 100.00 |
| Illuvium | 0.00 | 2,281.09 | -2,281.09 | 100.00 |
| Internet Computer | 0.00 | 1,479.25 | -1,479.25 | 100.00 |
| ΙΟΤΑ | 0.00 | 2,008.46 | -2,008.46 | 100.00 |
| Loom Network | 0.00 | 65.15 | -65.15 | 100.00 |
| My Neighbor Alice | 0.00 | -23.53 | 23.53 | 100.00 |
| Nitro Network | 0.00 | 407.63 | -407.63 | 100.00 |
| Perpetual Protocol | 0.00 | -621.33 | 621.33 | 100.00 |
| Secret Network | 0.00 | 477.55 | -477.55 | 100.00 |
| | | | | |



| Expenses | 2023 | 2022 | Change (\$) | Change (%) |
|--|----------|-----------|-------------|------------|
| SingularityNET | 0.00 | 122.69 | -122.69 | 100.00 |
| Stacks | 0.00 | 2,865.30 | -2,865.30 | 100.00 |
| Stellar | 0.00 | 8,718.07 | -8,718.07 | 100.00 |
| Sushi | 0.00 | 940.07 | -940.07 | 100.00 |
| Synthetix | 0.00 | 486.03 | -486.03 | 100.00 |
| Telcoin | 0.00 | 935.00 | -935.00 | 100.00 |
| Terra Classic | 0.00 | 5,287.24 | -5,287.24 | 100.00 |
| UMA Protocol | 0.00 | 5,375.52 | -5,375.52 | 100.00 |
| Verasity | 0.00 | 509.73 | -509.73 | 100.00 |
| WINk | 0.00 | 162.30 | -162.30 | 100.00 |
| Wrapped Nexus Mutual | 0.00 | -3,568.91 | 3,568.91 | 100.00 |
| yearn.finance | 0.00 | 685.35 | -685.35 | 100.00 |
| Sundry Assets | -0.03 | 0.00 | -0.03 | 100.00 |
| Coinspot Cash Account | -0.03 | 0.00 | -0.03 | 100.00 |
| Units In Listed Unit Trusts | 2,510.64 | 511.78 | 1,998.86 | 390.57 |
| Betashares Crude Oil Index Etf-Currency Hedged (Synthetic) | 299.90 | 0.00 | 299.90 | 100.00 |
| Betashares Gold Bullion ETF - Currency Hedged | 1,255.94 | 0.00 | 1,255.94 | 100.00 |
| Global X Ultra Short Nasdaq 100 Hedge Fund | 649.90 | 0.00 | 649.90 | 100.00 |
| Vaneck Australian Resources ETF | 304.90 | 0.00 | 304.90 | 100.00 |
| Vaneck Gold Miners ETF - Vaneck Gold Miners ETF | 0.00 | 511.78 | -511.78 | 100.00 |
| Units In Unlisted Unit Trusts | 0.00 | -1,720.86 | 1,720.86 | 100.00 |



| Expenses | 2 | 2023 | 2022 | Change (\$) | Change (%) | |
|---|---|-----------|-----------|-------------|------------|-------------|
| Bitcoin | C | 0.00 | -1,720.86 | 1,720.86 | 100.00 | |
| Wrap/Platform Assets | 6 | 6,840.85 | 0.00 | 6,840.85 | 100.00 | |
| Interactive Brokers (U8477676) | 6 | 6,840.85 | 0.00 | 6,840.85 | 100.00 | |
| Member Payments | 7 | 75,981.03 | 50,000.00 | 25,981.03 | 51.96 | |
| Pensions Paid | 7 | 75,981.03 | 50,000.00 | 25,981.03 | 51.96 | <u>WP-1</u> |
| Mr Erich Brown | 7 | 75,981.03 | 50,000.00 | 25,981.03 | 51.96 | |
| Account Based Pension (40.71% Tax Free) | 7 | 75,981.03 | 50,000.00 | 25,981.03 | 51.96 | |
| Other Expenses | 8 | 8,210.14 | 19,639.64 | -11,429.50 | 58.20 | <u>WP-1</u> |
| Accountancy Fee | 1 | 1,430.00 | 1,430.00 | 0.00 | 0.00 | |
| Actuarial Fee | ç | 97.90 | 0.00 | 97.90 | 100.00 | |
| Auditor Fee | 3 | 330.00 | 330.00 | 0.00 | 0.00 | |
| Bank Fees | 1 | 10.00 | 26.52 | -16.52 | 62.29 | |
| Cash At Bank | 1 | 10.00 | 26.52 | -16.52 | 62.29 | |
| CBA Accelerator | C | 0.00 | 26.50 | -26.50 | 100.00 | |
| CBA Direct Investment Account | 1 | 10.00 | 0.00 | 10.00 | 100.00 | |
| Coinspot Cash Account | C | 0.00 | 0.02 | -0.02 | 100.00 | |
| Establishment Fee | 5 | 538.00 | 0.00 | 538.00 | 100.00 | |
| General Expense | 2 | 2,194.50 | 412.50 | 1,782.00 | 432.00 | <u>WP-1</u> |
| General Expenses | ç | 99.96 | 0.00 | 99.96 | 100.00 | |
| Wrap/Platform Assets | g | 99.96 | 0.00 | 99.96 | 100.00 | |
| Interactive Brokers (U8477676) | ç | 99.96 | 0.00 | 99.96 | 100.00 | <u>WP-1</u> |



| Expenses | 2023 | 2022 | Change (\$) | Change (%) | |
|---|------------|------------|-------------|------------|----------------------------|
| Insurance Premium | 2,507.78 | 0.00 | 2,507.78 | 100.00 | |
| Units In Unlisted Unit Trusts | 2,507.78 | 0.00 | 2,507.78 | 100.00 | |
| 1oz Gold Bars | 2,507.78 | 0.00 | 2,507.78 | 100.00 | |
| Investment Management Fee | 0.00 | 17,181.62 | -17,181.62 | 100.00 | |
| Legal Fee | 1,002.00 | 0.00 | 1,002.00 | 100.00 | <u>WP-1</u> |
| SMSF Supervisory Levy | 0.00 | 259.00 | -259.00 | 100.00 | |
| Total Expenses | 113,579.72 | 89,689.98 | 23,889.74 | 26.64 | |
| Income Tax | 2023 | 2022 | Change (\$) | Change (%) | |
| Income Tax Expense | 6.54 | 14.00 | -7.46 | 53.29 | <u>WP-1</u> <u>WP-2</u> |
| Excessive Foreign Tax Credit Writeoff Expense | 6.54 | 14.00 | -7.46 | 53.29 | |
| Prior Years Under Provision for Income Tax | 0.00 | 8.16 | -8.16 | 100.00 | |
| Total Income Tax | 6.54 | 22.16 | -15.62 | 70.49 | |
| Net Profit(Loss) Total | 18,538.28 | 607,195.75 | | | |



Market Value

| | Current Status : Good to Go Prior Status : Warning Prepared By : N/A Reviewed By | | | | | |
|------|--|-----------------------|--------------|----------|--------------|--------------|
| | Security Code | Security Name | Source Price | Units | Market Price | Market Value |
| SECU | SECURITY | | | | | |
| • | BGL | Bellevue Gold Limited | | 2,000.00 | 1.27 | 2,540.00 |



Pension Limit

| | Current Status : Good to G Prior Status : N// | | | Prepared By : N/A | Reviewed By : N/A |
|---------|--|-----|--------------|-------------------|-------------------|
| | Account Name | Age | Year To Date | Minimum | Maximum |
| Mr Eric | h Brown | | | | |
| | Account Based Pension (40.71% Tax Free) | 69 | 75,981.03 | 5,690.00 | |



Tax Effective Allocation of Pension Payment (Member Level)

| | | Current Status : Good to Go Prior Status : N/A | | Reviewed By : N/A |
|----------|---|---|----------|-------------------|
| | Account Name | Drawdown To Date | Minimum | Tax Free % |
| Mr Erich | Brown (Age: 69 at 30/06/2023) | | | |
| | Account Based Pension (40.71% Tax Free) | 75,981.03 | 5,690.00 | 40.71 |



Preservation Components for Member above 65

| | | Current Status : Good to Go Prior Status : N/A | Prepared By : N/A | Reviewed By : N/A |
|---|--------------|---|-------------------------------------|---------------------------------------|
| Account Name | Account Type | Preserved Amount | Restricted Non- Preserved Amount | Unrestricted Non- Preserved Amount |
| Mr Erich Brown (Age: 69 at 30/06/2023) | | | | |
| Accumulation | Accumulation | 0.00 | 0.00 | 134,564.50 |
| Account Based Pension (40.71% Tax Free) | Pension | 0.00 | 0.00 | 165,398.29 |
| Mrs Maria Brown (Age: 66 at 30/06/2023) | | | | |
| Accumulation | Accumulation | 0.00 | 0.00 | 614,860.74 |



Lump Sum Payment - Good to Go

Great news! After review there is nothing that requires your attention.



Tax Component Verification (Accumulation)

| | Current Status : Good to Prior Status : Warn | | Reviewed By : N/A |
|------------|---|----------------------------|------------------------------|
| | Account Name | Prior Year Tax Free Amount | Current Year Tax Free Amount |
| Mr Erich B | rown (Age: 69 at 30/06/2023) | | |
| • | Accumulation | 96,918.87 | 134,564.50 |
| Mrs Maria | Brown (Age: 66 at 30/06/2023) | | |
| • | Accumulation | 311,988.07 | 312,488.07 |



Tax Component Verification (Pension)

| | Current Status : Good to Go Prior Status : N/A | | Reviewed By : N/A |
|---|---|-------------------------|-----------------------|
| Account Name | Calculated tax free % | Current year tax free % | Prior year tax free % |
| Mr Erich Brown (Age: 69 at 30/06/2023) | | | |
| Account Based Pension (40.71% Tax Free) | 40.70 | 40.71 | 40.71 |



Work Test - Good to Go

Great news! After review there is nothing that requires your attention.



Contribution Cap Limit

Current Status : Good Prior Statu **Current Year Contributions** Mr Erich Brown Date of Birth: 24/01/1954 (Age: 68 at 30/06/2023) Caps Cumulative available unused cap Maximum cap available Contributions made (to this fund) Contributions made (to other fund) Contributions as allocated Amount above caps Mrs Maria Brown Date of Birth: 22/09/1956 (Age: 65 at 30/06/2023) Caps Cumulative available unused cap Maximum cap available Contributions made (to this fund) Contributions made (to other fund) Contributions as allocated Amount above caps



| od to Go tus : N/A | A Reviewed By : N/A |
|-----------------------|---------------------|
| Concession | I Non-Concessional |

| 27,500.00 | 110,000.00 |
|------------|------------|
| 76,500.00 | 0.00 |
| 104,000.00 | 110,000.00 |
| 0.00 | 29,014.00 |
| 0.00 | 0.00 |
| 0.00 | 29,014.00 |
| 0.00 | 0.00 |

| 110,000.00 | 27,500.00 |
|------------|-----------|
| 0.00 | 0.00 |
| 110,000.00 | 27,500.00 |
| 0.00 | 0.00 |
| 0.00 | 0.00 |
| 0.00 | 0.00 |
| 0.00 | 0.00 |

Negative Balance

| | | (| Current Status : Good to Go Prior Status : Warning | Prepared By : N/A | Reviewed By : N/A |
|----------|--------------------------|---|---|-------------------|-------------------|
| | Date | Description | Debits | Credits | Balance |
| CBA D | irect Investment Account | | | | |
| P | 20/09/2022 | Direct Debit 062934 COMMSEC SECURITI COMMSEC | 880.00 | 0.00 | -10.00 |
| Coinsp | oot Cash Account | | | | |
| P | 08/08/2022 | Buy ETH | 1,024.30 | 0.00 | -0.03 |
| P | 13/08/2022 | Buy SOL | 1,000.00 | 0.00 | -0.03 |
| P | 30/08/2022 | Buy THETA | 7,000.00 | 0.00 | -0.03 |
| P | 24/09/2022 | Buy ETH | 2,606.41 | 0.00 | -0.03 |
| P | 01/10/2022 | Buy RNDR | 1,000.00 | 0.00 | -0.03 |
| | 27/04/2023 | Fast Transfer From CoinSpot CREDIT TO ACCOUNT | 2,246.48 | 0.00 | -0.01 |



Contra Bank Entries

| | | | Current Status : Good to Go Prior Status : Warning | Prepared By : N/A | Reviewed By : N/A |
|-------|--------------------------|---|---|-------------------|-------------------|
| | Date | Description | Debits | Credits | Balance |
| BA Di | irect Investment Account | | | | |
| • | 20/09/2022 | Return 20/09/22 Direct Debit 062934 COMMSEC SECURITI COMMSEC | 0.00 | 108.00 | 108.00 |
| | 20/09/2022 | Return 20/09/22 Direct Debit 062934 COMMSEC SECURITI COMMSEC | 0.00 | 880.00 | 988.00 |
| | 20/09/2022 | Direct Debit 062934 COMMSEC SECURITI COMMSEC | 108.00 | 0.00 | 870.00 |
| | 20/09/2022 | Direct Debit 062934 COMMSEC SECURITI COMMSEC | 880.00 | 0.00 | -10.00 |
| | 23/09/2022 | Transfer from xx5086 CommBank app shares | 0.00 | 10,000.00 | 9,990.00 |
| | 08/11/2022 | Transfer to xx5086 NetBank Shares interactive | 20,000.00 | 0.00 | 3,306.6 |
| BA Ad | ccelerator | | | | |
| | 04/10/2022 | Transfer to other Bank NetBank SI 00019474 | 20,000.00 | 0.00 | 65,996.7 |
| | 08/11/2022 | Transfer from xx9658 NetBank Shares interactive | 0.00 | 20,000.00 | 75,277.13 |
| | 09/11/2022 | Transfer to other Bank NetBank U8477676 Brown SF | 5,000.00 | 0.00 | 51,224.73 |
| | 02/12/2022 | Fast Transfer From CoinSpot CREDIT TO ACCOUNT | 0.00 | 21,791.00 | 73,142.93 |
| | 08/12/2022 | Direct Credit 012721 ATO ATO002000017741377 | 0.00 | 1,000.00 | 74,142.93 |
| | 26/01/2023 | Transfer To CoinSpot NetBank 996328469044 | 10,000.00 | 0.00 | 61,723.9 |
| | 25/04/2023 | Fast Transfer From CoinSpot CREDIT TO ACCOUNT | 0.00 | 11,000.00 | 25,387.62 |
| | 27/04/2023 | Fast Transfer From CoinSpot CREDIT TO ACCOUNT | 0.00 | 2,246.48 | 27,634.10 |



| | | C | Prepared By : N/A | Reviewed By : N/A | |
|----------|------------|---|-------------------|-------------------|-----------|
| P | 29/07/2022 | Transfer To CoinSpot NetBank 996320385152 | 0.00 | 5,000.00 | 5,034.27 |
| | 29/07/2022 | Buy LINK | 5,000.00 | 0.00 | 34.27 |
| | 31/07/2022 | Transfer To CoinSpot NetBank 996320444836 | 0.00 | 5,000.00 | 5,034.27 |
| P | 31/07/2022 | Buy ADA | 1,000.00 | 0.00 | 4,024.27 |
| P | 13/08/2022 | Transfer To CoinSpot NetBank 996321090046 | 0.00 | 5,000.00 | 4,999.97 |
| P | 30/08/2022 | Transfer To CoinSpot NetBank 996321864423 | 0.00 | 20,000.00 | 31,364.92 |
| P | 30/08/2022 | Buy THETA | 5,000.00 | 0.00 | 6,999.97 |
| P | 22/09/2022 | Buy THETA | 10,000.00 | 0.00 | 6,606.38 |
| | 11/11/2022 | Buy XRP | 2,500.00 | 0.00 | 10,195.34 |
| | 02/12/2022 | Fast Transfer From CoinSpot CREDIT TO ACCOUNT | 21,791.00 | 0.00 | 0.03 |
| | 15/01/2023 | Transfer To CoinSpot NetBank 996327990330 | 0.00 | 2,500.00 | 2,500.03 |
| | 26/01/2023 | Transfer To CoinSpot NetBank 996328469044 | 0.00 | 10,000.00 | 10,000.03 |
| P | 25/04/2023 | Fast Transfer From CoinSpot CREDIT TO ACCOUNT | 11,000.00 | 0.00 | 10.10 |
| P | 27/04/2023 | Fast Transfer From CoinSpot CREDIT TO ACCOUNT | 2,246.48 | 0.00 | -0.01 |

Powered By CloudOffis

Income Comparison

| | | | Prepared By : N/A | Reviewed By : N/A | | | | | |
|---|------------|--------------|-------------------|-------------------|------------------|---------------------------|--|--|--|
| | Date | Income Type | Total Income | Franking Credit | Estimated Income | Estimated Franking Credit | | | |
| IBWRAP : Interactive Brokers (U8477676) | | | | | | | | | |
| | 30/06/2023 | Distribution | 1.88 | 0.00 | 0.00 | 0.00 | | | |



Benefits Paid to Member < 60 - Good to Go

Great news! After review there is nothing that requires your attention.



Retirement Condition - Good to Go

Great news! After review there is nothing that requires your attention.



Tax Effective Allocation of Pension Payment (Pension Account Level)

| | | Current Status : Good to Go Prior Status : N/A | | Reviewed By : N/A |
|----------|---|---|----------|-------------------|
| | Account Name | Drawdown To Date | Minimum | Tax Free % |
| Mr Erich | Brown (Age: 69 at 30/06/2023) | | | |
| | Account Based Pension (40.71% Tax Free) | 75,981.03 | 5,690.00 | 40.71 |



Preservation Components - Not Applicable

The system did not find any data to process.



General Ledger

| Date | Description | Quantity | Debits | Credits | Balance | | | | | |
|--|---|---------------------|--------|-----------|-----------|--|--|--|--|--|
| Member Receipts / Co | Member Receipts / Contributions / Member / Personal Non-Concessional / Mr Erich Brown | | | | | | | | | |
| 01/07/2022 | Opening Balance | 0.00 | 0.00 | 0.00 | 0.00 | | | | | |
| 17/02/2023 | Contribution Allocation | 0.00 | 0.00 | 29,014.00 | 29,014.00 | | | | | |
| 30/06/2023 | Closing Balance | 0.00 | 0.00 | 0.00 | 29,014.00 | | | | | |
| Member Receipts / Co | ontributions / Government Co-Contribution | s / Mr Erich Brown | | | | | | | | |
| 01/07/2022 | Opening Balance | 0.00 | 0.00 | 0.00 | 0.00 | | | | | |
| 24/11/2022 | Direct Credit 012721 ATO ATO008000017526339 | 0.00 | 0.00 | 75.65 | 75.65 | | | | | |
| 08/12/2022 | Direct Credit 012721 ATO ATO002000017741377 | 0.00 | 0.00 | 500.00 | 575.65 | | | | | |
| 30/06/2023 | Closing Balance | 0.00 | 0.00 | 0.00 | 575.65 | | | | | |
| Member Receipts / Co | ontributions / Government Co-Contribution | s / Mrs Maria Brown | | | | | | | | |
| 01/07/2022 | Opening Balance | 0.00 | 0.00 | 0.00 | 0.00 | | | | | |
| 08/12/2022 | Direct Credit 012721 ATO ATO002000017741377 | 0.00 | 0.00 | 500.00 | 500.00 | | | | | |
| 30/06/2023 | Closing Balance | 0.00 | 0.00 | 0.00 | 500.00 | | | | | |
| Investment Gains / Increase in Market Value / Other Assets / Cartesi | | | | | | | | | | |
| 01/07/2022 | Opening Balance | 0.00 | 0.00 | 0.00 | 0.00 | | | | | |
| 30/06/2023 | Market Value Adjustment | 0.00 | 0.01 | 0.00 | 0.01 | | | | | |
| 30/06/2023 | Closing Balance | 0.00 | 0.00 | 0.00 | 0.01 | | | | | |



| Date | Description | Quantity | Debits | Credits | Balance | | | | | |
|-----------------------|---|----------|--------|---------|---------|--|--|--|--|--|
| Investment Gains / In | Investment Gains / Increase in Market Value / Other Assets / Celo | | | | | | | | | |
| 01/07/2022 | Opening Balance | 0.00 | 0.00 | 0.00 | 0.00 | | | | | |
| 30/06/2023 | Market Value Adjustment | 0.00 | 0.33 | 0.00 | 0.33 | | | | | |
| 30/06/2023 | Closing Balance | 0.00 | 0.00 | 0.00 | 0.33 | | | | | |
| Investment Gains / In | crease in Market Value / Other Assets / Cha | ainLink | | | | | | | | |
| 01/07/2022 | Opening Balance | 0.00 | 0.00 | 0.00 | 0.00 | | | | | |
| 30/06/2023 | Market Value Adjustment | 0.00 | 0.00 | 0.83 | 0.83 | | | | | |
| 30/06/2023 | Closing Balance | 0.00 | 0.00 | 0.00 | 0.83 | | | | | |
| Investment Gains / In | crease in Market Value / Other Assets / Eth | ereum | | | | | | | | |
| 01/07/2022 | Opening Balance | 0.00 | 0.00 | 0.00 | 0.00 | | | | | |
| 30/06/2023 | Market Value Adjustment | 0.00 | 0.00 | 1.07 | 1.07 | | | | | |
| 30/06/2023 | Closing Balance | 0.00 | 0.00 | 0.00 | 1.07 | | | | | |
| Investment Gains / In | crease in Market Value / Other Assets / GA | S | | | | | | | | |
| 01/07/2022 | Opening Balance | 0.00 | 0.00 | 0.00 | 0.00 | | | | | |
| 30/06/2023 | Market Value Adjustment | 0.00 | 0.26 | 0.00 | 0.26 | | | | | |
| 30/06/2023 | Closing Balance | 0.00 | 0.00 | 0.00 | 0.26 | | | | | |
| Investment Gains / In | crease in Market Value / Other Assets / Hel | ium | | | | | | | | |
| 01/07/2022 | Opening Balance | 0.00 | 0.00 | 0.00 | 0.00 | | | | | |
| 30/06/2023 | Market Value Adjustment | 0.00 | 0.72 | 0.00 | 0.72 | | | | | |
| 30/06/2023 | Closing Balance | 0.00 | 0.00 | 0.00 | 0.72 | | | | | |



| Date | Description | Quantity | Debits | Credits | Balance | | | | |
|------------------------|--|-----------------------|--------|---------|---------|--|--|--|--|
| Investment Gains / Inc | nvestment Gains / Increase in Market Value / Other Assets / Livepeer | | | | | | | | |
| 01/07/2022 | Opening Balance | 0.00 | 0.00 | 0.00 | 0.00 | | | | |
| 30/06/2023 | Market Value Adjustment | 0.00 | 0.00 | 2.52 | 2.52 | | | | |
| 30/06/2023 | Closing Balance | 0.00 | 0.00 | 0.00 | 2.52 | | | | |
| Investment Gains / Inc | crease in Market Value / Other As | ssets / Near Protocol | | | | | | | |
| 01/07/2022 | Opening Balance | 0.00 | 0.00 | 0.00 | 0.00 | | | | |
| 30/06/2023 | Market Value Adjustment | 0.00 | 0.12 | 0.00 | 0.12 | | | | |
| 30/06/2023 | Closing Balance | 0.00 | 0.00 | 0.00 | 0.12 | | | | |
| Investment Gains / Inc | crease in Market Value / Other As | ssets / Numeraire | | | | | | | |
| 01/07/2022 | Opening Balance | 0.00 | 0.00 | 0.00 | 0.00 | | | | |
| 30/06/2023 | Market Value Adjustment | 0.00 | 0.21 | 0.00 | 0.21 | | | | |
| 30/06/2023 | Closing Balance | 0.00 | 0.00 | 0.00 | 0.21 | | | | |
| Investment Gains / Inc | crease in Market Value / Other As | ssets / OMG Network | | | | | | | |
| 01/07/2022 | Opening Balance | 0.00 | 0.00 | 0.00 | 0.00 | | | | |
| 30/06/2023 | Market Value Adjustment | 0.00 | 0.00 | 2.70 | 2.70 | | | | |
| 30/06/2023 | Closing Balance | 0.00 | 0.00 | 0.00 | 2.70 | | | | |
| Investment Gains / Inc | Investment Gains / Increase in Market Value / Other Assets / Ox | | | | | | | | |
| 01/07/2022 | Opening Balance | 0.00 | 0.00 | 0.00 | 0.00 | | | | |
| 30/06/2023 | Market Value Adjustment | 0.00 | 0.00 | 6.40 | 6.40 | | | | |
| 30/06/2023 | Closing Balance | 0.00 | 0.00 | 0.00 | 6.40 | | | | |



| bacelexiptionlexiptionlexiptionBelanceBelanceRV20220Apag Bakon000< | | | | | | | | | | | |
|--|------------------|--|--------------|--------|---------|---------|--|--|--|--|--|
| 01/07/2022Opening Balance0.000.000.000.0030/06/2023Market Value Adjustment0.000.000.000.0030/06/2023Closing Balance0.000.000.000.00Investment Galars / text Value / Other Assets / RetorNetwork0.000.000.0030/06/2023Opening Balance0.000.000.000.0030/06/2023Opening Balance0.000.000.000.0030/06/2023Opening Balance0.000.000.000.0030/06/2023Olosing Balance0.000.000.000.0030/06/2023Opening Balance0.000.000.000.0030/06/2023Openi | Date | Description | Quantity | Debits | Credits | Balance | | | | | |
| 30062023Market Value Adjustment0.000.000.000.0030062023Cosing Balance0.000.000.000.00Intert Value Atter Assets Acter Acter | Investment Gains | Investment Gains / Increase in Market Value / Other Assets / Ren | | | | | | | | | |
| And Control And Contro And Contro | 01/07/2022 | Opening Balance | 0.00 | 0.00 | 0.00 | 0.00 | | | | | |
| Investment Gains / Investment Value / Other Assets / Network 01/07/2022 Opening Balance 0.00 0.00 0.00 0.09 0.00 | 30/06/2023 | Market Value Adjustment | 0.00 | 0.02 | 0.00 | 0.02 | | | | | |
| 01/07/2022Opening Balance0.000.000.000.000.0030/06/2023Market Value Adjustment0.000.000.000.0930/06/2023Closing Balance0.000.000.000.09Image: State | 30/06/2023 | Closing Balance | 0.00 | 0.00 | 0.00 | 0.02 | | | | | |
| 30/06/2023 Marke Value Adjustment00< | Investment Gains | / Increase in Market Value / Other Assets / Re | nder Network | | | | | | | | |
| And Control And Contro And Contro | 01/07/2022 | Opening Balance | 0.00 | 0.00 | 0.00 | 0.00 | | | | | |
| Investment Gains / Investment Value / Other Assets / Rip Investment Gains / Investment Calue / Other Assets / Rip 01/07/2022 Opening Balance 0.00 0.00 0.00 30/06/2023 Market Value Adjustment 0.00 0.00 0.00 0.00 30/06/2023 Cosing Balance 0.00 0.00 0.00 0.00 0.00 10/07/2022 Cosing Balance 0.00 0.00 0.00 0.00 0.00 10/07/2022 Opening Balance 0.00 0.00 0.00 0.00 0.00 30/06/2023 Market Value / Other Assets / Rup 0.00 0.00 0.00 0.00 0.00 30/06/2023 Opening Balance 0.00 0.00 0.00 0.00 0.00 30/06/2023 Market Value Adjustment 0.00 0.00 0.00 0.00 0.00 10/07/2024 Opening Balance 0.00 0.00 0.00 0.00 0.00 10/07/2024 Opening Balance 0.00 0.00 0.00 0.00 0.00 30/06/2023 Market Value Adjustment 0.00 0.00 0.00 | 30/06/2023 | Market Value Adjustment | 0.00 | 0.00 | 0.99 | 0.99 | | | | | |
| 01/07/2022Opening Balance0.000.000.000.0030/06/2023Market Value Adjustment0.000.000.080.0830/06/2023Closing Balance0.000.000.000.00Investment Gains / Investment Value / Other Assets / Rum01/07/2022Opening Balance0.000.000.000.0030/06/2023Opening Balance0.000.000.000.0030/06/2023Closing Balance0.000.000.000.0030/06/2023Closing Balance0.000.000.000.0010/07/2022Opening Balance0.000.000.000.0010/07/2022Opening Balance0.000.000.000.0010/07/2022Opening Balance0.000.000.000.0010/07/2024Opening Balance0.000.000.000.0030/06/2023Opening Balance0.000.000.000.0030/06/2024Opening Balance0.000.000.000.0030/06/2024Opening Balance0.000.000.000.0030/06/2024Opening Balance0.000.000.000.0030/06/2024Opening Balance0.000.000.000.0030/06/2024Opening Balance0.000.000.000.0030/06/2024Opening Balance0.000.000.000.0030/06/2024Opening Balance0.000.00 <td>30/06/2023</td> <td>Closing Balance</td> <td>0.00</td> <td>0.00</td> <td>0.00</td> <td>0.99</td> | 30/06/2023 | Closing Balance | 0.00 | 0.00 | 0.00 | 0.99 | | | | | |
| Add the base of the base o | Investment Gains | / Increase in Market Value / Other Assets / Rip | ple | | | | | | | | |
| And the second | 01/07/2022 | Opening Balance | 0.00 | 0.00 | 0.00 | 0.00 | | | | | |
| Investment Gains / Investment Value / Other Assets / RureInvestment Gains / Investment Value / Other Assets / Rure01/07/2022Opening Balance0.000.000.0030/06/2023Market Value Adjustment0.000.000.000.0030/06/2023Cosing Balance0.000.000.000.00Investment Calines / Investment Caline | 30/06/2023 | Market Value Adjustment | 0.00 | 0.00 | 0.08 | 0.08 | | | | | |
| No. No. <td>30/06/2023</td> <td>Closing Balance</td> <td>0.00</td> <td>0.00</td> <td>0.00</td> <td>0.08</td> | 30/06/2023 | Closing Balance | 0.00 | 0.00 | 0.00 | 0.08 | | | | | |
| AdditionAdditionAdditionAdditionAddition30/06/2023Market Value Adjustment0.000.000.000.00Investment Gains / Investment Value / Other Assets / Skatter01/07/2022Opening Balance0.000.000.000.0030/06/2023Market Value Adjustment0.000.000.000.00 | Investment Gains | / Increase in Market Value / Other Assets / Ru | ne | | | | | | | | |
| And Comparison 30/06/2023Closing BalanceO.00O.00O.00O.00Investment Gains / Investment Value / Other Assets / State01/07/2024Opening Balance0.000.000.000.0030/06/2023Market Value Adjustment0.000.000.010.000.01 | 01/07/2022 | Opening Balance | 0.00 | 0.00 | 0.00 | 0.00 | | | | | |
| Investment Gains / Investment Value / Other Assets / SkatterInvestment Gains / Investment Value / Other Assets / Skatter01/07/2022Opening Balance0.000.000.000.0030/06/2023Market Value Adjustment0.000.000.010.00 | 30/06/2023 | Market Value Adjustment | 0.00 | 0.00 | 0.40 | 0.40 | | | | | |
| 01/07/2022Opening Balance0.000.000.000.0030/06/2023Market Value Adjustment0.000.000.010.01 | 30/06/2023 | Closing Balance | 0.00 | 0.00 | 0.00 | 0.40 | | | | | |
| 30/06/2023 Market Value Adjustment 0.00 0.01 0.01 | Investment Gains | / Increase in Market Value / Other Assets / Ska | ale | | | | | | | | |
| | 01/07/2022 | Opening Balance | 0.00 | 0.00 | 0.00 | 0.00 | | | | | |
| 30/06/2023 0.00 0.00 0.00 | 30/06/2023 | Market Value Adjustment | 0.00 | 0.01 | 0.00 | 0.01 | | | | | |
| | 30/06/2023 | Closing Balance | 0.00 | 0.00 | 0.00 | 0.01 | | | | | |



| Date | Description | Quantity | Debits | Credits | Balance | | | | |
|--------------------|--|--------------|--------|---------|---------|--|--|--|--|
| Investment Gains / | nvestment Gains / Increase in Market Value / Other Assets / Solana | | | | | | | | |
| 01/07/2022 | Opening Balance | 0.00 | 0.00 | 0.00 | 0.00 | | | | |
| 30/06/2023 | Market Value Adjustment | 0.00 | 0.00 | 0.68 | 0.68 | | | | |
| 30/06/2023 | Closing Balance | 0.00 | 0.00 | 0.00 | 0.68 | | | | |
| Investment Gains / | Increase in Market Value / Other Assets / Te | rra 2.0 | | | | | | | |
| 01/07/2022 | Opening Balance | 0.00 | 0.00 | 0.00 | 0.00 | | | | |
| 30/06/2023 | Market Value Adjustment | 0.00 | 0.45 | 0.00 | 0.45 | | | | |
| 30/06/2023 | Closing Balance | 0.00 | 0.00 | 0.00 | 0.45 | | | | |
| Investment Gains / | Increase in Market Value / Other Assets / Th | e Ankr token | | | | | | | |
| 01/07/2022 | Opening Balance | 0.00 | 0.00 | 0.00 | 0.00 | | | | |
| 30/06/2023 | Market Value Adjustment | 0.00 | 0.01 | 0.00 | 0.01 | | | | |
| 30/06/2023 | Closing Balance | 0.00 | 0.00 | 0.00 | 0.01 | | | | |
| Investment Gains / | Increase in Market Value / Other Assets / Th | e Sandbox | | | | | | | |
| 01/07/2022 | Opening Balance | 0.00 | 0.00 | 0.00 | 0.00 | | | | |
| 30/06/2023 | Market Value Adjustment | 0.00 | 0.30 | 0.00 | 0.30 | | | | |
| 30/06/2023 | Closing Balance | 0.00 | 0.00 | 0.00 | 0.30 | | | | |
| Investment Gains / | Increase in Market Value / Other Assets / Th | eta | | | | | | | |
| 01/07/2022 | Opening Balance | 0.00 | 0.00 | 0.00 | 0.00 | | | | |
| 30/06/2023 | Market Value Adjustment | 0.00 | 0.38 | 0.00 | 0.38 | | | | |
| 30/06/2023 | Closing Balance | 0.00 | 0.00 | 0.00 | 0.38 | | | | |



| Date | Description | Quantity | Debits | Credits | Balance | | | | | |
|-------------------------|--|----------|--------|----------|----------|--|--|--|--|--|
| Investment Gains / Incr | Investment Gains / Increase in Market Value / Other Assets / VeChain Token | | | | | | | | | |
| 01/07/2022 | Opening Balance | 0.00 | 0.00 | 0.00 | 0.00 | | | | | |
| 30/06/2023 | Market Value Adjustment | 0.00 | 0.00 | 0.01 | 0.01 | | | | | |
| 30/06/2023 | Closing Balance | 0.00 | 0.00 | 0.00 | 0.01 | | | | | |
| Investment Gains / Incr | ease in Market Value / Other Assets / VeT | hor | | | | | | | | |
| 01/07/2022 | Opening Balance | 0.00 | 0.00 | 0.00 | 0.00 | | | | | |
| 30/06/2023 | Market Value Adjustment | 0.00 | 0.34 | 0.00 | 0.34 | | | | | |
| 30/06/2023 | Closing Balance | 0.00 | 0.00 | 0.00 | 0.34 | | | | | |
| Investment Gains / Incr | ease in Market Value / Other Assets / XDC | Network | | | | | | | | |
| 01/07/2022 | Opening Balance | 0.00 | 0.00 | 0.00 | 0.00 | | | | | |
| 30/06/2023 | Market Value Adjustment | 0.00 | 0.00 | 2.23 | 2.23 | | | | | |
| 30/06/2023 | Closing Balance | 0.00 | 0.00 | 0.00 | 2.23 | | | | | |
| Investment Gains / Incr | ease in Market Value / Bellevue Gold Limi | ited | | | | | | | | |
| 01/07/2022 | Opening Balance | 0.00 | 0.00 | 0.00 | 0.00 | | | | | |
| 30/06/2023 | Market Value Adjustment | 0.00 | 0.00 | 1,030.05 | 1,030.05 | | | | | |
| 30/06/2023 | Closing Balance | 0.00 | 0.00 | 0.00 | 1,030.05 | | | | | |
| Investment Gains / Incr | Investment Gains / Increase in Market Value / Boss Energy Limited | | | | | | | | | |
| 01/07/2022 | Opening Balance | 0.00 | 0.00 | 0.00 | 0.00 | | | | | |
| 30/06/2023 | Market Value Adjustment | 0.00 | 0.00 | 959.95 | 959.95 | | | | | |
| 30/06/2023 | Closing Balance | 0.00 | 0.00 | 0.00 | 959.95 | | | | | |



| Date | Description | Quantity | Debits | Credits | Balance | | | | |
|---|---|--------------|--------|---------|---------|--|--|--|--|
| Investment Gains / Inc | Investment Gains / Increase in Market Value / Centrex Limited | | | | | | | | |
| 01/07/2022 | Opening Balance | 0.00 | 0.00 | 0.00 | 0.00 | | | | |
| 30/06/2023 | Market Value Adjustment | 0.00 | 0.00 | 471.12 | 471.12 | | | | |
| 30/06/2023 | Closing Balance | 0.00 | 0.00 | 0.00 | 471.12 | | | | |
| Investment Gains / Inc | rease in Market Value / Oceanagold Corpo | oration | | | | | | | |
| 01/07/2022 | Opening Balance | 0.00 | 0.00 | 0.00 | 0.00 | | | | |
| 30/06/2023 | Market Value Adjustment | 0.00 | 0.00 | 489.95 | 489.95 | | | | |
| 30/06/2023 | Closing Balance | 0.00 | 0.00 | 0.00 | 489.95 | | | | |
| Investment Gains / Inc | rease in Market Value / Silver Lake Resou | rces Limited | | | | | | | |
| 01/07/2022 | Opening Balance | 0.00 | 0.00 | 0.00 | 0.00 | | | | |
| 30/06/2023 | Market Value Adjustment | 0.00 | 0.00 | 546.84 | 546.84 | | | | |
| 30/06/2023 | Closing Balance | 0.00 | 0.00 | 0.00 | 546.84 | | | | |
| Investment Gains / Inc | rease in Market Value / SSR Mining Inc. | | | | | | | | |
| 01/07/2022 | Opening Balance | 0.00 | 0.00 | 0.00 | 0.00 | | | | |
| 30/06/2023 | Market Value Adjustment | 0.00 | 0.00 | 819.95 | 819.95 | | | | |
| 30/06/2023 | Closing Balance | 0.00 | 0.00 | 0.00 | 819.95 | | | | |
| Investment Gains / Increase in Market Value / Tulla Resources PLC | | | | | | | | | |
| 01/07/2022 | Opening Balance | 0.00 | 0.00 | 0.00 | 0.00 | | | | |
| 30/06/2023 | Market Value Adjustment | 0.00 | 0.00 | 271.31 | 271.31 | | | | |
| 30/06/2023 | Closing Balance | 0.00 | 0.00 | 0.00 | 271.31 | | | | |

| | | 1 | | | | | | | |
|------------------------|--|----------------------------|-------------------------------|----------|----------|--|--|--|--|
| Date | Description | Quantity | Debits | Credits | Balance | | | | |
| Investment Gains / Inc | Investment Gains / Increase in Market Value / Westgold Resources Limited | | | | | | | | |
| 01/07/2022 | Opening Balance | 0.00 | 0.00 | 0.00 | 0.00 | | | | |
| 30/06/2023 | Market Value Adjustment | 0.00 | 0.00 | 2,368.59 | 2,368.59 | | | | |
| 30/06/2023 | Closing Balance | 0.00 | 0.00 | 0.00 | 2,368.59 | | | | |
| Investment Gains / Inc | rease in Market Value / Units In Listed Uni | t Trusts / Betashares Go | Id Bullion ETF - Currency Hed | lged | | | | | |
| 01/07/2022 | Opening Balance | 0.00 | 0.00 | 0.00 | 0.00 | | | | |
| 30/06/2023 | Market Value Adjustment | 0.00 | 0.00 | 773.99 | 773.99 | | | | |
| 30/06/2023 | Closing Balance | 0.00 | 0.00 | 0.00 | 773.99 | | | | |
| Investment Gains / Inc | rease in Market Value / Units In Unlisted U | Init Trusts / 1oz Gold Ba | rs | | | | | | |
| 01/07/2022 | Opening Balance | 0.00 | 0.00 | 0.00 | 0.00 | | | | |
| 30/06/2023 | Market Value Adjustment | 0.00 | 0.00 | 964.80 | 964.80 | | | | |
| 30/06/2023 | Closing Balance | 0.00 | 0.00 | 0.00 | 964.80 | | | | |
| Investment Gains / Inc | rease in Market Value / Units In Unlisted U | Init Trusts / 2022 Austral | ian Kangaroo 1 oz Silver Coin | | | | | | |
| 01/07/2022 | Opening Balance | 0.00 | 0.00 | 0.00 | 0.00 | | | | |
| 30/06/2023 | Market Value Adjustment | 0.00 | 0.00 | 3,484.00 | 3,484.00 | | | | |
| 30/06/2023 | Closing Balance | 0.00 | 0.00 | 0.00 | 3,484.00 | | | | |
| Investment Gains / Inc | rease in Market Value / Units In Unlisted U | Init Trusts / 5oz Gold Ba | rs | | | | | | |
| 01/07/2022 | Opening Balance | 0.00 | 0.00 | 0.00 | 0.00 | | | | |
| 30/06/2023 | Market Value Adjustment | 0.00 | 0.00 | 2,401.80 | 2,401.80 | | | | |
| 30/06/2023 | Closing Balance | 0.00 | 0.00 | 0.00 | 2,401.80 | | | | |



| Date | Description | Quantity | Debits | Credits | Balance | | | | |
|------------------------|---|-------------------------|-----------------------|-----------|-----------|--|--|--|--|
| Investment Gains / Inc | Investment Gains / Increase in Market Value / Units In Unlisted Unit Trusts / AG Freedom 1 oz Silver Round | | | | | | | | |
| 01/07/2022 | Opening Balance | 0.00 | 0.00 | 0.00 | 0.00 | | | | |
| 30/06/2023 | Market Value Adjustment | 0.00 | 795.00 | 0.00 | 795.00 | | | | |
| 30/06/2023 | Closing Balance | 0.00 | 0.00 | 0.00 | 795.00 | | | | |
| Investment Gains / Inc | rease in Market Value / Units In Unlisted U | nit Trusts / As Good As | Gold 1 oz Gold Bar | | | | | | |
| 01/07/2022 | Opening Balance | 0.00 | 0.00 | 0.00 | 0.00 | | | | |
| 30/06/2023 | Market Value Adjustment | 0.00 | 0.00 | 12,060.00 | 12,060.00 | | | | |
| 30/06/2023 | Closing Balance | 0.00 | 0.00 | 0.00 | 12,060.00 | | | | |
| Investment Gains / Inc | rease in Market Value / Units In Unlisted U | nit Trusts / As Good As | Gold 100g Gold Bar | | | | | | |
| 01/07/2022 | Opening Balance | 0.00 | 0.00 | 0.00 | 0.00 | | | | |
| 30/06/2023 | Market Value Adjustment | 0.00 | 0.00 | 7,711.00 | 7,711.00 | | | | |
| 30/06/2023 | Closing Balance | 0.00 | 0.00 | 0.00 | 7,711.00 | | | | |
| Investment Gains / Inc | rease in Market Value / Units In Unlisted U | nit Trusts / As Good As | Gold 100oz Silver Bar | | | | | | |
| 01/07/2022 | Opening Balance | 0.00 | 0.00 | 0.00 | 0.00 | | | | |
| 30/06/2023 | Market Value Adjustment | 0.00 | 0.00 | 29,727.00 | 29,727.00 | | | | |
| 30/06/2023 | Closing Balance | 0.00 | 0.00 | 0.00 | 29,727.00 | | | | |
| Investment Gains / Inc | Investment Gains / Increase in Market Value / Units In Unlisted Unit Trusts / As Good As Gold 2022 Australian Kangaroo 1 oz Silver Coin | | | | | | | | |
| 01/07/2022 | Opening Balance | 0.00 | 0.00 | 0.00 | 0.00 | | | | |
| 30/06/2023 | Market Value Adjustment | 0.00 | 0.00 | 3,484.00 | 3,484.00 | | | | |
| 30/06/2023 | Closing Balance | 0.00 | 0.00 | 0.00 | 3,484.00 | | | | |



| Date | Description | Quantity | Debits | Credits | Balance | | | | |
|------------------------|---|----------------------------|------------------------------|------------|-----------|--|--|--|--|
| Investment Gains / Inc | Investment Gains / Increase in Market Value / Units In Unlisted Unit Trusts / As Good As Gold Premium 1 kilo Silver Bar | | | | | | | | |
| 01/07/2022 | Opening Balance | 0.00 | 0.00 | 0.00 | 0.00 | | | | |
| 30/06/2023 | Market Value Adjustment | 0.00 | 0.00 | 29,249.80 | 29,249.80 | | | | |
| 30/06/2023 | Closing Balance | 0.00 | 0.00 | 0.00 | 29,249.80 | | | | |
| Investment Gains / Inc | rease in Market Value / Units In Unlisted U | nit Trusts / As Good As | Gold Premium 10 oz Silver Ba | ۱ ۲ | | | | | |
| 01/07/2022 | Opening Balance | 0.00 | 0.00 | 0.00 | 0.00 | | | | |
| 30/06/2023 | Market Value Adjustment | 0.00 | 0.00 | 3,090.00 | 3,090.00 | | | | |
| 30/06/2023 | Closing Balance | 0.00 | 0.00 | 0.00 | 3,090.00 | | | | |
| Investment Gains / Inc | rease in Market Value / Units In Unlisted U | nit Trusts / Perth Mint 10 | 0oz Gold Bar | | | | | | |
| 01/07/2022 | Opening Balance | 0.00 | 0.00 | 0.00 | 0.00 | | | | |
| 30/06/2023 | Market Value Adjustment | 0.00 | 0.00 | 1,586.80 | 1,586.80 | | | | |
| 30/06/2023 | Closing Balance | 0.00 | 0.00 | 0.00 | 1,586.80 | | | | |
| Investment Gains / Inc | rease in Market Value / Units In Unlisted U | nit Trusts / Perth Mint 2. | 5oz Gold Bar | | | | | | |
| 01/07/2022 | Opening Balance | 0.00 | 0.00 | 0.00 | 0.00 | | | | |
| 30/06/2023 | Market Value Adjustment | 0.00 | 0.00 | 1,246.35 | 1,246.35 | | | | |
| 30/06/2023 | Closing Balance | 0.00 | 0.00 | 0.00 | 1,246.35 | | | | |
| Investment Gains / Inc | Investment Gains / Increase in Market Value / Units In Unlisted Unit Trusts / Sunshine Mint 1 oz Silver Round | | | | | | | | |
| 01/07/2022 | Opening Balance | 0.00 | 0.00 | 0.00 | 0.00 | | | | |
| 30/06/2023 | Market Value Adjustment | 0.00 | 657.00 | 0.00 | 657.00 | | | | |
| 30/06/2023 | Closing Balance | 0.00 | 0.00 | 0.00 | 657.00 | | | | |



| Date | Description | Quantity | Debits | Credits | Balance | | | | |
|------------------|---|-----------|----------|----------|----------|--|--|--|--|
| Investment Gains | nvestment Gains / Disposal Suspense / Other Assets / AAVECOIN | | | | | | | | |
| 01/07/2022 | Opening Balance | 0.00 | 0.00 | 0.00 | 0.00 | | | | |
| 23/04/2023 | Sell AAVE | 0.45 | 0.00 | 46.92 | 46.92 | | | | |
| 23/04/2023 | Sell AAVE | -0.45 | 46.92 | 0.00 | 0.00 | | | | |
| 30/06/2023 | Closing Balance | 0.00 | 0.00 | 0.00 | 0.00 | | | | |
| Investment Gains | / Disposal Suspense / Other Assets / Algoran | d | | | | | | | |
| 01/07/2022 | Opening Balance | 0.00 | 0.00 | 0.00 | 0.00 | | | | |
| 12/11/2022 | Sell ALGO | 6,431.80 | 0.00 | 2,800.91 | 2,800.91 | | | | |
| 12/11/2022 | Sell ALGO | -6,431.80 | 2,800.91 | 0.00 | 0.00 | | | | |
| 30/06/2023 | Closing Balance | 0.00 | 0.00 | 0.00 | 0.00 | | | | |
| Investment Gains | / Disposal Suspense / Other Assets / Cardance | | | | | | | | |
| 01/07/2022 | Opening Balance | 0.00 | 0.00 | 0.00 | 0.00 | | | | |
| 29/08/2022 | Sell ADA | 1,274.90 | 0.00 | 796.81 | 796.81 | | | | |
| 29/08/2022 | Sell ADA | -1,274.90 | 796.81 | 0.00 | 0.00 | | | | |
| 19/09/2022 | Sell ADA | 3,778.14 | 0.00 | 2,507.05 | 2,507.05 | | | | |
| 19/09/2022 | Sell ADA | -3,778.14 | 2,507.05 | 0.00 | 0.00 | | | | |
| 11/10/2022 | Sell ADA | 3,350.00 | 0.00 | 2,154.62 | 2,154.62 | | | | |
| 11/10/2022 | Sell ADA | -3,350.00 | 2,154.62 | 0.00 | 0.00 | | | | |
| 13/11/2022 | Sell ADA | 4,268.51 | 0.00 | 2,111.36 | 2,111.36 | | | | |
| 13/11/2022 | Sell ADA | -4,268.51 | 2,111.36 | 0.00 | 0.00 | | | | |



| Balance | Credits | Debits | Quantity | Description | Date |
|----------|----------|----------|----------|--|------------------------|
| 113.22 | 113.22 | 0.00 | 194.59 | Sell ADA | 23/04/2023 |
| 0.00 | 0.00 | 113.22 | -194.59 | Sell ADA | 23/04/2023 |
| 0.00 | 0.00 | 0.00 | 0.00 | Closing Balance | 30/06/2023 |
| | | | | posal Suspense / Other Assets / Cartesi | Investment Gains / Dis |
| 0.00 | 0.00 | 0.00 | 0.00 | Opening Balance | 01/07/2022 |
| 35.48 | 35.48 | 0.00 | 190.00 | Sell CTSI for THETA | 10/12/2022 |
| 0.00 | 0.00 | 35.48 | -190.00 | Sell CTSI for THETA | 10/12/2022 |
| 0.00 | 0.00 | 0.00 | 0.00 | Closing Balance | 30/06/2023 |
| | | | nk | posal Suspense / Other Assets / ChainLin | Investment Gains / Dis |
| 0.00 | 0.00 | 0.00 | 0.00 | Opening Balance | 01/07/2022 |
| 2,495.41 | 2,495.41 | 0.00 | 200.00 | Sell LINK for ETH | 12/08/2022 |
| 0.00 | 0.00 | 2,495.41 | -200.00 | Sell LINK for ETH | 12/08/2022 |
| 2,203.54 | 2,203.54 | 0.00 | 240.56 | Sell LINK | 29/08/2022 |
| 0.00 | 0.00 | 2,203.54 | -240.56 | Sell LINK | 29/08/2022 |
| 992.68 | 992.68 | 0.00 | 90.00 | Sell LINK | 16/09/2022 |
| 0.00 | 0.00 | 992.68 | -90.00 | Sell LINK | 16/09/2022 |
| 2,223.78 | 2,223.78 | 0.00 | 203.83 | Sell LINK | 19/09/2022 |
| 0.00 | 0.00 | 2,223.78 | -203.83 | Sell LINK | 19/09/2022 |
| 911.20 | 911.20 | 0.00 | 80.00 | Sell LINK | 02/10/2022 |
| 0.00 | 0.00 | 911.20 | -80.00 | Sell LINK | 02/10/2022 |



| Date | Description | Quantity | Debits | Credits | Balance |
|----------------------|--|------------|----------|----------|----------|
| 11/10/2022 | Sell LINK | 80.00 | 0.00 | 908.00 | 908.00 |
| 11/10/2022 | Sell LINK | -80.00 | 908.00 | 0.00 | 0.00 |
| 10/12/2022 | Sell LINK for NEO | 2.00 | 0.00 | 19.94 | 19.94 |
| 10/12/2022 | Sell LINK for NEO | -2.00 | 19.94 | 0.00 | 0.00 |
| 30/06/2023 | Closing Balance | 0.00 | 0.00 | 0.00 | 0.00 |
| Investment Gains / D | isposal Suspense / Other Assets / Dagcoin | | | | |
| 01/07/2022 | Opening Balance | 0.00 | 0.00 | 0.00 | 0.00 |
| 29/08/2022 | Sell DAG | 12,061.59 | 0.00 | 1,182.02 | 1,182.02 |
| 29/08/2022 | Sell DAG | -12,061.59 | 1,182.02 | 0.00 | 0.00 |
| 23/04/2023 | Sell DAG | 2,743.75 | 0.00 | 161.03 | 161.03 |
| 23/04/2023 | Sell DAG | -2,743.75 | 161.03 | 0.00 | 0.00 |
| 30/06/2023 | Closing Balance | 0.00 | 0.00 | 0.00 | 0.00 |
| Investment Gains / D | isposal Suspense / Other Assets / dYdX | | | | |
| 01/07/2022 | Opening Balance | 0.00 | 0.00 | 0.00 | 0.00 |
| 29/08/2022 | Sell DYDX | 292.40 | 0.00 | 643.27 | 643.27 |
| 29/08/2022 | Sell DYDX | -292.40 | 643.27 | 0.00 | 0.00 |
| 23/04/2023 | Sell DYDX | 45.25 | 0.00 | 166.97 | 166.97 |
| 23/04/2023 | Sell DYDX | -45.25 | 166.97 | 0.00 | 0.00 |
| 30/06/2023 | Closing Balance | 0.00 | 0.00 | 0.00 | 0.00 |
| Investment Gains / D | isposal Suspense / Other Assets / Ethereur | n | | | |
| | | | | | |

| Date | Description | Quantity | Debits | Credits | Balance |
|-----------------------|---|------------|----------|----------|----------|
| 11/10/2022 | Sell LINK | 80.00 | 0.00 | 908.00 | 908.00 |
| 11/10/2022 | Sell LINK | -80.00 | 908.00 | 0.00 | 0.00 |
| 10/12/2022 | Sell LINK for NEO | 2.00 | 0.00 | 19.94 | 19.94 |
| 10/12/2022 | Sell LINK for NEO | -2.00 | 19.94 | 0.00 | 0.00 |
| 30/06/2023 | Closing Balance | 0.00 | 0.00 | 0.00 | 0.00 |
| Investment Gains / Di | sposal Suspense / Other Assets / Dagcoin | | | | |
| 01/07/2022 | Opening Balance | 0.00 | 0.00 | 0.00 | 0.00 |
| 29/08/2022 | Sell DAG | 12,061.59 | 0.00 | 1,182.02 | 1,182.02 |
| 29/08/2022 | Sell DAG | -12,061.59 | 1,182.02 | 0.00 | 0.00 |
| 23/04/2023 | Sell DAG | 2,743.75 | 0.00 | 161.03 | 161.03 |
| 23/04/2023 | Sell DAG | -2,743.75 | 161.03 | 0.00 | 0.00 |
| 30/06/2023 | Closing Balance | 0.00 | 0.00 | 0.00 | 0.00 |
| Investment Gains / Di | sposal Suspense / Other Assets / dYdX | | | | |
| 01/07/2022 | Opening Balance | 0.00 | 0.00 | 0.00 | 0.00 |
| 29/08/2022 | Sell DYDX | 292.40 | 0.00 | 643.27 | 643.27 |
| 29/08/2022 | Sell DYDX | -292.40 | 643.27 | 0.00 | 0.00 |
| 23/04/2023 | Sell DYDX | 45.25 | 0.00 | 166.97 | 166.97 |
| 23/04/2023 | Sell DYDX | -45.25 | 166.97 | 0.00 | 0.00 |
| 30/06/2023 | Closing Balance | 0.00 | 0.00 | 0.00 | 0.00 |
| Investment Gains / Di | sposal Suspense / Other Assets / Ethereun | n | | | |
| | | | | | |

| Date | Description | Quantity | Debits | Credits | Balance |
|------------------|---------------------------------|--------------|----------|----------|----------|
| 11/10/2022 | Sell LINK | 80.00 | 0.00 | 908.00 | 908.00 |
| 11/10/2022 | Sell LINK | -80.00 | 908.00 | 0.00 | 0.00 |
| 10/12/2022 | Sell LINK for NEO | 2.00 | 0.00 | 19.94 | 19.94 |
| 10/12/2022 | Sell LINK for NEO | -2.00 | 19.94 | 0.00 | 0.00 |
| 30/06/2023 | Closing Balance | 0.00 | 0.00 | 0.00 | 0.00 |
| Investment Gains | Disposal Suspense / Other Asset | s / Dagcoin | | | |
| 01/07/2022 | Opening Balance | 0.00 | 0.00 | 0.00 | 0.00 |
| 29/08/2022 | Sell DAG | 12,061.59 | 0.00 | 1,182.02 | 1,182.02 |
| 29/08/2022 | Sell DAG | -12,061.59 | 1,182.02 | 0.00 | 0.00 |
| 23/04/2023 | Sell DAG | 2,743.75 | 0.00 | 161.03 | 161.03 |
| 23/04/2023 | Sell DAG | -2,743.75 | 161.03 | 0.00 | 0.00 |
| 30/06/2023 | Closing Balance | 0.00 | 0.00 | 0.00 | 0.00 |
| Investment Gains | Disposal Suspense / Other Asset | s / dYdX | | | |
| 01/07/2022 | Opening Balance | 0.00 | 0.00 | 0.00 | 0.00 |
| 29/08/2022 | Sell DYDX | 292.40 | 0.00 | 643.27 | 643.27 |
| 29/08/2022 | Sell DYDX | -292.40 | 643.27 | 0.00 | 0.00 |
| 23/04/2023 | Sell DYDX | 45.25 | 0.00 | 166.97 | 166.97 |
| 23/04/2023 | Sell DYDX | -45.25 | 166.97 | 0.00 | 0.00 |
| 30/06/2023 | Closing Balance | 0.00 | 0.00 | 0.00 | 0.00 |
| Investment Gains | Disposal Suspense / Other Asset | s / Ethereum | | | |
| | | | | | |



| Date | Description | Quantity | Debits | Credits | Balance |
|--------------------|---|----------|----------|----------|----------|
| 01/07/2022 | Opening Balance | 0.00 | 0.00 | 0.00 | 0.00 |
| 29/08/2022 | Sell ETH | 1.32 | 0.00 | 2,774.94 | 2,774.94 |
| 29/08/2022 | Sell ETH | -1.32 | 2,774.94 | 0.00 | 0.00 |
| 16/09/2022 | Sell ETH | 0.43 | 0.00 | 931.43 | 931.43 |
| 16/09/2022 | Sell ETH | -0.43 | 931.43 | 0.00 | 0.00 |
| 25/09/2022 | Sell ETH | 1.20 | 0.00 | 2,369.60 | 2,369.60 |
| 25/09/2022 | Sell ETH | -1.20 | 2,369.60 | 0.00 | 0.00 |
| 27/04/2023 | Sell ETH | 0.04 | 0.00 | 121.63 | 121.63 |
| 27/04/2023 | Sell ETH | -0.04 | 121.63 | 0.00 | 0.00 |
| 30/06/2023 | Closing Balance | 0.00 | 0.00 | 0.00 | 0.00 |
| Investment Gains / | Disposal Suspense / Other Assets / Fantom | | | | |
| 01/07/2022 | Opening Balance | 0.00 | 0.00 | 0.00 | 0.00 |
| 23/04/2023 | Sell FTM | 211.07 | 0.00 | 135.02 | 135.02 |
| 23/04/2023 | Sell FTM | -211.07 | 135.02 | 0.00 | 0.00 |
| 30/06/2023 | Closing Balance | 0.00 | 0.00 | 0.00 | 0.00 |
| Investment Gains / | Disposal Suspense / Other Assets / GAS | | | | |
| 01/07/2022 | Opening Balance | 0.00 | 0.00 | 0.00 | 0.00 |
| 24/04/2023 | Sell GAS | 99.00 | 0.00 | 460.56 | 460.56 |
| 24/04/2023 | Sell GAS | -99.00 | 460.56 | 0.00 | 0.00 |
| 30/06/2023 | Closing Balance | 0.00 | 0.00 | 0.00 | 0.00 |
| | | | | | |

| DateDescriptionQuantityDebitsCredits01/07/2022Opening Balance0.000.000.00 | Balance 0.00 |
|---|--------------------|
| | 0.00 |
| | |
| 29/08/2022 Sell ETH 1.32 2,774.94 | 2,774.94 |
| 29/08/2022 Sell ETH -1.32 0.00 | 0.00 |
| 16/09/2022 Sell ETH 0.43 931.43 | 931.43 |
| 16/09/2022 Sell ETH 931.43 0.00 | 0.00 |
| 25/09/2022 Sell ETH 0.00 2,369.60 | 2,369.60 |
| 25/09/2022 Sell ETH -1.20 0.00 | 0.00 |
| 27/04/2023 Sell ETH 0.00 121.63 | 121.63 |
| 27/04/2023 Sell ETH -0.04 0.00 | 0.00 |
| 30/06/2023 Closing Balance 0.00 0.00 | 0.00 |
| Investment Gains / Disposal Suspense / Other Assets / Fantom | |
| 01/07/2022 Opening Balance 0.00 0.00 | 0.00 |
| 23/04/2023 Sell FTM 0.00 135.02 | 135.02 |
| 23/04/2023 Sell FTM -211.07 135.02 0.00 | 0.00 |
| 30/06/2023 Closing Balance 0.00 0.00 | 0.00 |
| Investment Gains / Disposal Suspense / Other Assets / GAS | |
| 01/07/2022 Opening Balance 0.00 0.00 | 0.00 |
| 24/04/2023 Sell GAS 99.00 460.56 | 460.56 |
| 24/04/2023 Sell GAS -99.00 0.00 | 0.00 |
| 30/06/2023 Olosing Balance 0.00 0.00 | 0.00 |

| Date | Description | Quantity | Debits | Credits | Balance |
|------------------------|--|----------|----------|----------|----------|
| 01/07/2022 | Opening Balance | 0.00 | 0.00 | 0.00 | 0.00 |
| 29/08/2022 | Sell ETH | 1.32 | 0.00 | 2,774.94 | 2,774.94 |
| 29/08/2022 | Sell ETH | -1.32 | 2,774.94 | 0.00 | 0.00 |
| 16/09/2022 | Sell ETH | 0.43 | 0.00 | 931.43 | 931.43 |
| 16/09/2022 | Sell ETH | -0.43 | 931.43 | 0.00 | 0.00 |
| 25/09/2022 | Sell ETH | 1.20 | 0.00 | 2,369.60 | 2,369.60 |
| 25/09/2022 | Sell ETH | -1.20 | 2,369.60 | 0.00 | 0.00 |
| 27/04/2023 | Sell ETH | 0.04 | 0.00 | 121.63 | 121.63 |
| 27/04/2023 | Sell ETH | -0.04 | 121.63 | 0.00 | 0.00 |
| 30/06/2023 | Closing Balance | 0.00 | 0.00 | 0.00 | 0.00 |
| Investment Gains / Dis | posal Suspense / Other Assets / Fantom | | | | |
| 01/07/2022 | Opening Balance | 0.00 | 0.00 | 0.00 | 0.00 |
| 23/04/2023 | Sell FTM | 211.07 | 0.00 | 135.02 | 135.02 |
| 23/04/2023 | Sell FTM | -211.07 | 135.02 | 0.00 | 0.00 |
| 30/06/2023 | Closing Balance | 0.00 | 0.00 | 0.00 | 0.00 |
| Investment Gains / Dis | posal Suspense / Other Assets / GAS | | | | |
| 01/07/2022 | Opening Balance | 0.00 | 0.00 | 0.00 | 0.00 |
| 24/04/2023 | Sell GAS | 99.00 | 0.00 | 460.56 | 460.56 |
| 24/04/2023 | Sell GAS | -99.00 | 460.56 | 0.00 | 0.00 |
| 30/06/2023 | Closing Balance | 0.00 | 0.00 | 0.00 | 0.00 |



| Date | Description | Quantity | Debits | Credits | Balance | | | |
|------------------------|---|----------|--------|---------|---------|--|--|--|
| Investment Gains / Dis | nvestment Gains / Disposal Suspense / Other Assets / Hedera | | | | | | | |
| 01/07/2022 | Opening Balance | 0.00 | 0.00 | 0.00 | 0.00 | | | |
| 23/04/2023 | Sell HBAR | 657.11 | 0.00 | 59.03 | 59.03 | | | |
| 23/04/2023 | Sell HBAR | -657.11 | 59.03 | 0.00 | 0.00 | | | |
| 30/06/2023 | Closing Balance | 0.00 | 0.00 | 0.00 | 0.00 | | | |
| Investment Gains / Dis | sposal Suspense / Other Assets / Immutal | ble | | | | | | |
| 01/07/2022 | Opening Balance | 0.00 | 0.00 | 0.00 | 0.00 | | | |
| 29/08/2022 | Sell IMX | 590.98 | 0.00 | 716.09 | 716.09 | | | |
| 29/08/2022 | Sell IMX | -590.98 | 716.09 | 0.00 | 0.00 | | | |
| 23/04/2023 | Sell IMX | 60.90 | 0.00 | 87.26 | 87.26 | | | |
| 23/04/2023 | Sell IMX | -60.90 | 87.26 | 0.00 | 0.00 | | | |
| 30/06/2023 | Closing Balance | 0.00 | 0.00 | 0.00 | 0.00 | | | |
| Investment Gains / Dis | posal Suspense / Other Assets / Litecoin | | | | | | | |
| 01/07/2022 | Opening Balance | 0.00 | 0.00 | 0.00 | 0.00 | | | |
| 19/09/2022 | Sell LTC | 12.13 | 0.00 | 965.75 | 965.75 | | | |
| 19/09/2022 | Sell LTC | -12.13 | 965.75 | 0.00 | 0.00 | | | |
| 10/11/2022 | Sell LTC | 11.00 | 0.00 | 834.90 | 834.90 | | | |
| 10/11/2022 | Sell LTC | -11.00 | 834.90 | 0.00 | 0.00 | | | |
| 23/04/2023 | Sell LTC | 0.68 | 0.00 | 87.85 | 87.85 | | | |
| 23/04/2023 | Sell LTC | -0.68 | 87.85 | 0.00 | 0.00 | | | |



| Date | Description | Quantity | Debits | Credits | Balance |
|------------------|------------------------------------|---------------|----------|----------|----------|
| 30/06/2023 | Closing Balance | 0.00 | 0.00 | 0.00 | 0.00 |
| Investment Gains | s / Disposal Suspense / Other Asse | ts / Livepeer | | | |
| 01/07/2022 | Opening Balance | 0.00 | 0.00 | 0.00 | 0.00 |
| 10/12/2022 | Sell LPT for RDD | 0.08 | 0.00 | 0.84 | 0.84 |
| 10/12/2022 | Sell LPT for RDD | -0.08 | 0.84 | 0.00 | 0.00 |
| 30/06/2023 | Closing Balance | 0.00 | 0.00 | 0.00 | 0.00 |
| Investment Gains | s / Disposal Suspense / Other Asse | ts / Matic | | | |
| 01/07/2022 | Opening Balance | 0.00 | 0.00 | 0.00 | 0.00 |
| 29/08/2022 | Sell MATIC | 690.83 | 0.00 | 779.14 | 779.14 |
| 29/08/2022 | Sell MATIC | -690.83 | 779.14 | 0.00 | 0.00 |
| 10/11/2022 | Sell MATIC | 1,014.00 | 0.00 | 1,303.05 | 1,303.05 |
| 10/11/2022 | Sell MATIC | -1,014.00 | 1,303.05 | 0.00 | 0.00 |
| 12/11/2022 | Sell MATIC | 833.01 | 0.00 | 1,236.07 | 1,236.07 |
| 12/11/2022 | Sell MATIC | -833.01 | 1,236.07 | 0.00 | 0.00 |
| 23/04/2023 | Sell MATIC | 69.39 | 0.00 | 105.01 | 105.01 |
| 23/04/2023 | Sell MATIC | -69.39 | 105.01 | 0.00 | 0.00 |
| 30/06/2023 | Closing Balance | 0.00 | 0.00 | 0.00 | 0.00 |
| Investment Gains | s / Disposal Suspense / Other Asse | ts / NEO | | | |
| 01/07/2022 | Opening Balance | 0.00 | 0.00 | 0.00 | 0.00 |
| 23/04/2023 | Sell NEO | 1.87 | 0.00 | 31.46 | 31.46 |
| | | | | | |



| Date | Description | Quantity | Debits | Credits | Balance |
|-----------------|-------------------------------------|------------------|--------|---------|---------|
| 23/04/2023 | Sell NEO | -1.87 | 31.46 | 0.00 | 0.00 |
| 30/06/2023 | Closing Balance | 0.00 | 0.00 | 0.00 | 0.00 |
| Investment Gain | s / Disposal Suspense / Other Asse | s / Numeraire | | | |
| 01/07/2022 | Opening Balance | 0.00 | 0.00 | 0.00 | 0.00 |
| 24/04/2023 | Sell NMR | 7.70 | 0.00 | 190.19 | 190.19 |
| 24/04/2023 | Sell NMR | -7.70 | 190.19 | 0.00 | 0.00 |
| 30/06/2023 | Closing Balance | 0.00 | 0.00 | 0.00 | 0.00 |
| Investment Gain | s / Disposal Suspense / Other Asse | ts / OMG Network | | | |
| 01/07/2022 | Opening Balance | 0.00 | 0.00 | 0.00 | 0.00 |
| 23/04/2023 | Sell OMG | 0.49 | 0.00 | 0.86 | 0.86 |
| 23/04/2023 | Sell OMG | -0.49 | 0.86 | 0.00 | 0.00 |
| 30/06/2023 | Closing Balance | 0.00 | 0.00 | 0.00 | 0.00 |
| Investment Gain | is / Disposal Suspense / Other Asse | ts / Ox | | | |
| 01/07/2022 | Opening Balance | 0.00 | 0.00 | 0.00 | 0.00 |
| 10/12/2022 | Sell ZRX for XLM | 223.00 | 0.00 | 61.28 | 61.28 |
| 10/12/2022 | Sell ZRX for XLM | -223.00 | 61.28 | 0.00 | 0.00 |
| 30/06/2023 | Closing Balance | 0.00 | 0.00 | 0.00 | 0.00 |
| Investment Gain | is / Disposal Suspense / Other Asse | s / PancakeSwap | | | |
| 01/07/2022 | Opening Balance | 0.00 | 0.00 | 0.00 | 0.00 |
| 23/04/2023 | Sell CAKE | 18.35 | 0.00 | 91.38 | 91.38 |
| | | | | | |



| Date | Description | Quantity | Debits | Credits | Balance |
|------------------|-------------------------------------|---------------|--------|---------|---------|
| 23/04/2023 | Sell CAKE | -18.35 | 91.38 | 0.00 | 0.00 |
| 30/06/2023 | Closing Balance | 0.00 | 0.00 | 0.00 | 0.00 |
| Investment Gains | s / Disposal Suspense / Other Asset | ts / Polkadot | | | |
| 01/07/2022 | Opening Balance | 0.00 | 0.00 | 0.00 | 0.00 |
| 23/04/2023 | Sell DOT | 5.73 | 0.00 | 50.40 | 50.40 |
| 23/04/2023 | Sell DOT | -5.73 | 50.40 | 0.00 | 0.00 |
| 30/06/2023 | Closing Balance | 0.00 | 0.00 | 0.00 | 0.00 |
| Investment Gains | s / Disposal Suspense / Other Asset | ts / Quant | | | |
| 01/07/2022 | Opening Balance | 0.00 | 0.00 | 0.00 | 0.00 |
| 23/04/2023 | Sell QNT | 0.26 | 0.00 | 44.89 | 44.89 |
| 23/04/2023 | Sell QNT | -0.26 | 44.89 | 0.00 | 0.00 |
| 30/06/2023 | Closing Balance | 0.00 | 0.00 | 0.00 | 0.00 |
| Investment Gains | s / Disposal Suspense / Other Asset | ts / Radicle | | | |
| 01/07/2022 | Opening Balance | 0.00 | 0.00 | 0.00 | 0.00 |
| 13/10/2022 | Sell RAD | 320.00 | 0.00 | 931.32 | 931.32 |
| 13/10/2022 | Sell RAD | -320.00 | 931.32 | 0.00 | 0.00 |
| 23/04/2023 | Sell RAD | 0.48 | 0.00 | 1.20 | 1.20 |
| 23/04/2023 | Sell RAD | -0.48 | 1.20 | 0.00 | 0.00 |
| 30/06/2023 | Closing Balance | 0.00 | 0.00 | 0.00 | 0.00 |

| Date | Description | Quantity | Debits | Credits | Balance |
|----------------------|---|----------|--------|---------|---------|
| 23/04/2023 | Sell CAKE | -18.35 | 91.38 | 0.00 | 0.00 |
| 30/06/2023 | Closing Balance | 0.00 | 0.00 | 0.00 | 0.00 |
| Investment Gains / D | isposal Suspense / Other Assets / Polkado | t | | | |
| 01/07/2022 | Opening Balance | 0.00 | 0.00 | 0.00 | 0.00 |
| 23/04/2023 | Sell DOT | 5.73 | 0.00 | 50.40 | 50.40 |
| 23/04/2023 | Sell DOT | -5.73 | 50.40 | 0.00 | 0.00 |
| 30/06/2023 | Closing Balance | 0.00 | 0.00 | 0.00 | 0.00 |
| Investment Gains / D | isposal Suspense / Other Assets / Quant | | | | |
| 01/07/2022 | Opening Balance | 0.00 | 0.00 | 0.00 | 0.00 |
| 23/04/2023 | Sell QNT | 0.26 | 0.00 | 44.89 | 44.89 |
| 23/04/2023 | Sell QNT | -0.26 | 44.89 | 0.00 | 0.00 |
| 30/06/2023 | Closing Balance | 0.00 | 0.00 | 0.00 | 0.00 |
| Investment Gains / D | isposal Suspense / Other Assets / Radicle | | | | |
| 01/07/2022 | Opening Balance | 0.00 | 0.00 | 0.00 | 0.00 |
| 13/10/2022 | Sell RAD | 320.00 | 0.00 | 931.32 | 931.32 |
| 13/10/2022 | Sell RAD | -320.00 | 931.32 | 0.00 | 0.00 |
| 23/04/2023 | Sell RAD | 0.48 | 0.00 | 1.20 | 1.20 |
| 23/04/2023 | Sell RAD | -0.48 | 1.20 | 0.00 | 0.00 |
| 30/06/2023 | Closing Balance | 0.00 | 0.00 | 0.00 | 0.00 |
| Investment Gains / D | isposal Suspense / Other Assets / Reddcoi | n | | | |



| Date | Description | Quantity | Debits | Credits | Balance |
|------------------|---|---------------|----------|----------|----------|
| 01/07/2022 | Opening Balance | 0.00 | 0.00 | 0.00 | 0.00 |
| 23/04/2023 | Sell RDD | 838,887.36 | 0.00 | 131.50 | 131.50 |
| 23/04/2023 | Sell RDD | -838,887.36 | 131.50 | 0.00 | 0.00 |
| 30/06/2023 | Closing Balance | 0.00 | 0.00 | 0.00 | 0.00 |
| Investment Gains | / Disposal Suspense / Other Assets / Re | ender Network | | | |
| 01/07/2022 | Opening Balance | 0.00 | 0.00 | 0.00 | 0.00 |
| 03/10/2022 | Sell RNDR | 1,329.00 | 0.00 | 920.47 | 920.47 |
| 03/10/2022 | Sell RNDR | -1,329.00 | 920.47 | 0.00 | 0.00 |
| 12/11/2022 | Sell RNDR | 1,236.39 | 0.00 | 976.63 | 976.63 |
| 12/11/2022 | Sell RNDR | -1,236.39 | 976.63 | 0.00 | 0.00 |
| 24/04/2023 | Sell RNDR | 248.00 | 0.00 | 613.58 | 613.58 |
| 24/04/2023 | Sell RNDR | -248.00 | 613.58 | 0.00 | 0.00 |
| 30/06/2023 | Closing Balance | 0.00 | 0.00 | 0.00 | 0.00 |
| Investment Gains | / Disposal Suspense / Other Assets / Ri | pple | | | |
| 01/07/2022 | Opening Balance | 0.00 | 0.00 | 0.00 | 0.00 |
| 29/08/2022 | Sell XRP | 1,730.47 | 0.00 | 802.60 | 802.60 |
| 29/08/2022 | Sell XRP | -1,730.47 | 802.60 | 0.00 | 0.00 |
| 09/11/2022 | Sell XRP | 6,100.00 | 0.00 | 3,879.20 | 3,879.20 |
| 09/11/2022 | Sell XRP | -6,100.00 | 3,879.20 | 0.00 | 0.00 |
| 12/11/2022 | Sell XRP | 4,079.62 | 0.00 | 2,260.79 | 2,260.79 |



| Date | Description | Quantity | Debits | Credits | Balance |
|------------------------|---|----------------|----------|---------|---------|
| 12/11/2022 | Sell XRP | -4,079.62 | 2,260.79 | 0.00 | 0.00 |
| 23/04/2023 | Sell XRP | 1,004.00 | 0.00 | 695.64 | 695.64 |
| 23/04/2023 | Sell XRP | -1,004.00 | 695.64 | 0.00 | 0.00 |
| 30/06/2023 | Closing Balance | 0.00 | 0.00 | 0.00 | 0.00 |
| Investment Gains / Dis | posal Suspense / Other Assets / Rune | | | | |
| 01/07/2022 | Opening Balance | 0.00 | 0.00 | 0.00 | 0.00 |
| 23/04/2023 | Sell RUNE | 39.16 | 0.00 | 80.29 | 80.29 |
| 23/04/2023 | Sell RUNE | -39.16 | 80.29 | 0.00 | 0.00 |
| 30/06/2023 | Closing Balance | 0.00 | 0.00 | 0.00 | 0.00 |
| Investment Gains / Dis | posal Suspense / Other Assets / SHIBCOI | Ν | | | |
| 01/07/2022 | Opening Balance | 0.00 | 0.00 | 0.00 | 0.00 |
| 17/09/2022 | Sell SHIB | 52,493,438.32 | 0.00 | 879.27 | 879.27 |
| 17/09/2022 | Sell SHIB | -52,493,438.32 | 879.27 | 0.00 | 0.00 |
| 30/06/2023 | Closing Balance | 0.00 | 0.00 | 0.00 | 0.00 |
| Investment Gains / Dis | posal Suspense / Other Assets / Solana | | | | |
| 01/07/2022 | Opening Balance | 0.00 | 0.00 | 0.00 | 0.00 |
| 29/08/2022 | Sell SOL | 14.57 | 0.00 | 641.73 | 641.73 |
| 29/08/2022 | Sell SOL | -14.57 | 641.73 | 0.00 | 0.00 |
| 23/04/2023 | Sell SOL | 1.49 | 0.00 | 48.45 | 48.45 |
| 23/04/2023 | Sell SOL | -1.49 | 48.45 | 0.00 | 0.00 |



| Date | Description | Quantity | Debits | Credits | Balance | | | | |
|------------------|--|----------------|----------|----------|----------|--|--|--|--|
| 30/06/2023 | Closing Balance | 0.00 | 0.00 | 0.00 | 0.00 | | | | |
| Investment Gains | nvestment Gains / Disposal Suspense / Other Assets / SSV Network | | | | | | | | |
| 01/07/2022 | Opening Balance | 0.00 | 0.00 | 0.00 | 0.00 | | | | |
| 17/09/2022 | Sell SSV | 31.80 | 0.00 | 595.35 | 595.35 | | | | |
| 17/09/2022 | Sell SSV | -31.80 | 595.35 | 0.00 | 0.00 | | | | |
| 30/06/2023 | Closing Balance | 0.00 | 0.00 | 0.00 | 0.00 | | | | |
| Investment Gains | / Disposal Suspense / Other Ass | sets / Stellar | | | | | | | |
| 01/07/2022 | Opening Balance | 0.00 | 0.00 | 0.00 | 0.00 | | | | |
| 29/08/2022 | Sell XLM | 5,587.90 | 0.00 | 824.81 | 824.81 | | | | |
| 29/08/2022 | Sell XLM | -5,587.90 | 824.81 | 0.00 | 0.00 | | | | |
| 13/10/2022 | Sell XLM | 15,200.00 | 0.00 | 2,604.58 | 2,604.58 | | | | |
| 13/10/2022 | Sell XLM | -15,200.00 | 2,604.58 | 0.00 | 0.00 | | | | |
| 23/04/2023 | Sell XLM | 563.35 | 0.00 | 79.26 | 79.26 | | | | |
| 23/04/2023 | Sell XLM | -563.35 | 79.26 | 0.00 | 0.00 | | | | |
| 30/06/2023 | Closing Balance | 0.00 | 0.00 | 0.00 | 0.00 | | | | |
| Investment Gains | / Disposal Suspense / Other Ass | sets / Syscoin | | | | | | | |
| 01/07/2022 | Opening Balance | 0.00 | 0.00 | 0.00 | 0.00 | | | | |
| 23/04/2023 | Sell SYS | 274.12 | 0.00 | 62.07 | 62.07 | | | | |
| 23/04/2023 | Sell SYS | -274.12 | 62.07 | 0.00 | 0.00 | | | | |
| 30/06/2023 | Closing Balance | 0.00 | 0.00 | 0.00 | 0.00 | | | | |
| | | | | | | | | | |



| Date | Description | Quantity | Debits | Credits | Balance | | | | |
|--------------------|---|-----------|-----------|-----------|-----------|--|--|--|--|
| Investment Gains / | Investment Gains / Disposal Suspense / Other Assets / Terra 2.0 | | | | | | | | |
| 01/07/2022 | Opening Balance | 0.00 | 0.00 | 0.00 | 0.00 | | | | |
| 27/04/2023 | Sell LUNA2 | 3.67 | 0.00 | 6.82 | 6.82 | | | | |
| 27/04/2023 | Sell LUNA2 | -3.67 | 6.82 | 0.00 | 0.00 | | | | |
| 30/06/2023 | Closing Balance | 0.00 | 0.00 | 0.00 | 0.00 | | | | |
| Investment Gains / | Disposal Suspense / Other Assets / The Grap | oh | | | | | | | |
| 01/07/2022 | Opening Balance | 0.00 | 0.00 | 0.00 | 0.00 | | | | |
| 23/04/2023 | Sell GRT | 423.27 | 0.00 | 87.64 | 87.64 | | | | |
| 23/04/2023 | Sell GRT | -423.27 | 87.64 | 0.00 | 0.00 | | | | |
| 30/06/2023 | Closing Balance | 0.00 | 0.00 | 0.00 | 0.00 | | | | |
| Investment Gains / | Disposal Suspense / Other Assets / Theta | | | | | | | | |
| 01/07/2022 | Opening Balance | 0.00 | 0.00 | 0.00 | 0.00 | | | | |
| 12/09/2022 | Sell THETA | 500.00 | 0.00 | 880.11 | 880.11 | | | | |
| 12/09/2022 | Sell THETA | -500.00 | 880.11 | 0.00 | 0.00 | | | | |
| 16/09/2022 | Sell THETA | 1,000.00 | 0.00 | 1,597.20 | 1,597.20 | | | | |
| 16/09/2022 | Sell THETA | 7,401.17 | 0.00 | 11,596.15 | 13,193.35 | | | | |
| 16/09/2022 | Sell THETA | -8,401.17 | 13,193.35 | 0.00 | 0.00 | | | | |
| 19/09/2022 | Sell THETA | 8,000.00 | 0.00 | 12,698.40 | 12,698.40 | | | | |
| 19/09/2022 | Sell THETA | -8,000.00 | 12,698.40 | 0.00 | 0.00 | | | | |
| 02/10/2022 | Sell THETA | 6,220.00 | 0.00 | 10,043.43 | 10,043.43 | | | | |



| Date | Description | Quantity | Debits | Credits | Balance |
|--------------------|---|-----------|-----------|----------|----------|
| 02/10/2022 | Sell THETA | -6,220.00 | 10,043.43 | 0.00 | 0.00 |
| 13/10/2022 | Sell THETA | 4,600.00 | 0.00 | 7,033.40 | 7,033.40 |
| 13/10/2022 | Sell THETA | -4,600.00 | 7,033.40 | 0.00 | 0.00 |
| 12/11/2022 | Sell THETA | 1,595.62 | 0.00 | 2,209.93 | 2,209.93 |
| 12/11/2022 | Sell THETA | -1,595.62 | 2,209.93 | 0.00 | 0.00 |
| 24/04/2023 | Sell THETA | 4,242.00 | 0.00 | 6,284.52 | 6,284.52 |
| 24/04/2023 | Sell THETA | -4,242.00 | 6,284.52 | 0.00 | 0.00 |
| 30/06/2023 | Closing Balance | 0.00 | 0.00 | 0.00 | 0.00 |
| Investment Gains / | Disposal Suspense / Other Assets / Theta Fu | ıel | | | |
| 01/07/2022 | Opening Balance | 0.00 | 0.00 | 0.00 | 0.00 |
| 12/09/2022 | Sell TFUEL | 500.00 | 0.00 | 44.37 | 44.37 |
| 12/09/2022 | Sell TFUEL | -500.00 | 44.37 | 0.00 | 0.00 |
| 16/09/2022 | Sell TFUEL | 1,000.00 | 0.00 | 80.15 | 80.15 |
| | | | | | |

| 01/07/2022 | Opening Balance | 0.00 | 0.00 | 0.00 | 0.00 |
|------------|-----------------|------------|----------|----------|----------|
| 12/09/2022 | Sell TFUEL | 500.00 | 0.00 | 44.37 | 44.37 |
| 12/09/2022 | Sell TFUEL | -500.00 | 44.37 | 0.00 | 0.00 |
| 16/09/2022 | Sell TFUEL | 1,000.00 | 0.00 | 80.15 | 80.15 |
| 16/09/2022 | Sell TFUEL | -1,000.00 | 80.15 | 0.00 | 0.00 |
| 19/09/2022 | Sell TFUEL | 57,224.02 | 0.00 | 4,348.74 | 4,348.74 |
| 19/09/2022 | Sell TFUEL | -57,224.02 | 4,348.74 | 0.00 | 0.00 |
| 03/10/2022 | Sell TFUEL | 49,500.00 | 0.00 | 3,908.82 | 3,908.82 |
| 03/10/2022 | Sell TFUEL | -49,500.00 | 3,908.82 | 0.00 | 0.00 |
| 10/11/2022 | Sell TFUEL | 24,000.00 | 0.00 | 1,662.38 | 1,662.38 |
| 10/11/2022 | Sell TFUEL | -24,000.00 | 1,662.38 | 0.00 | 0.00 |
| | | | | | |



| Date | Description | Quantity | Debits | Credits | Balance |
|--------------------|---|------------|----------|----------|----------|
| 24/04/2023 | Sell TFUEL | 0.90 | 0.00 | 0.07 | 0.07 |
| 24/04/2023 | Sell TFUEL | -0.90 | 0.07 | 0.00 | 0.00 |
| 27/04/2023 | Sell TFUEL | 28,532.00 | 0.00 | 2,107.92 | 2,107.92 |
| 27/04/2023 | Sell TFUEL | -28,532.00 | 2,107.92 | 0.00 | 0.00 |
| 30/06/2023 | Closing Balance | 0.00 | 0.00 | 0.00 | 0.00 |
| Investment Gains / | Disposal Suspense / Other Assets / TrueFi | | | | |
| 01/07/2022 | Opening Balance | 0.00 | 0.00 | 0.00 | 0.00 |
| 23/04/2023 | Sell TRU | 982.67 | 0.00 | 90.97 | 90.97 |
| 23/04/2023 | Sell TRU | -982.67 | 90.97 | 0.00 | 0.00 |
| 30/06/2023 | Closing Balance | 0.00 | 0.00 | 0.00 | 0.00 |
| Investment Gains / | Disposal Suspense / Other Assets / Unisw | ар | | | |
| 01/07/2022 | Opening Balance | 0.00 | 0.00 | 0.00 | 0.00 |
| 23/04/2023 | Sell UNI | 20.60 | 0.00 | 167.66 | 167.66 |
| 23/04/2023 | Sell UNI | -20.60 | 167.66 | 0.00 | 0.00 |
| 30/06/2023 | Closing Balance | 0.00 | 0.00 | 0.00 | 0.00 |
| Investment Gains / | Disposal Suspense / Other Assets / VeCha | in Token | | | |
| 01/07/2022 | Opening Balance | 0.00 | 0.00 | 0.00 | 0.00 |
| 23/04/2023 | Sell VET | 1,627.14 | 0.00 | 54.07 | 54.07 |
| 23/04/2023 | Sell VET | -1,627.14 | 54.07 | 0.00 | 0.00 |
| 30/06/2023 | Closing Balance | 0.00 | 0.00 | 0.00 | 0.00 |
| | | | | | |



| Date | Description | Quantity | Debits | Credits | Balance | | | |
|-----------------------|---|------------|--------|----------|----------|--|--|--|
| Investment Gains / Di | nvestment Gains / Disposal Suspense / Other Assets / VeThor | | | | | | | |
| 01/07/2022 | Opening Balance | 0.00 | 0.00 | 0.00 | 0.00 | | | |
| 23/04/2023 | Sell VTHO | 277.86 | 0.00 | 0.58 | 0.58 | | | |
| 23/04/2023 | Sell VTHO | -277.86 | 0.58 | 0.00 | 0.00 | | | |
| 30/06/2023 | Closing Balance | 0.00 | 0.00 | 0.00 | 0.00 | | | |
| Investment Gains / Di | sposal Suspense / Other Assets / XDC | Network | | | | | | |
| 01/07/2022 | Opening Balance | 0.00 | 0.00 | 0.00 | 0.00 | | | |
| 10/12/2022 | Sell XDC for RDD | 39.00 | 0.00 | 1.24 | 1.24 | | | |
| 10/12/2022 | Sell XDC for RDD | -39.00 | 1.24 | 0.00 | 0.00 | | | |
| 30/06/2023 | Closing Balance | 0.00 | 0.00 | 0.00 | 0.00 | | | |
| Investment Gains / Di | sposal Suspense / Other Assets / Zilliqa | a | | | | | | |
| 01/07/2022 | Opening Balance | 0.00 | 0.00 | 0.00 | 0.00 | | | |
| 19/09/2022 | Sell ZIL | 17,841.78 | 0.00 | 860.49 | 860.49 | | | |
| 19/09/2022 | Sell ZIL | -17,841.78 | 860.49 | 0.00 | 0.00 | | | |
| 23/04/2023 | Sell ZIL | 12,167.00 | 0.00 | 598.51 | 598.51 | | | |
| 23/04/2023 | Sell ZIL | -12,167.00 | 598.51 | 0.00 | 0.00 | | | |
| 30/06/2023 | Closing Balance | 0.00 | 0.00 | 0.00 | 0.00 | | | |
| Investment Gains / Di | sposal Suspense / Boss Energy Limited | d | | | | | | |
| 01/07/2022 | Opening Balance | 0.00 | 0.00 | 0.00 | 0.00 | | | |
| 26/09/2022 | Listed Security Sale | 3,000.00 | 0.00 | 7,030.05 | 7,030.05 | | | |



| Date | Description | Quantity | Debits | Credits | Balance |
|------------------|--|-----------------|----------|----------|----------|
| 26/09/2022 | Listed Security Sale | -3,000.00 | 7,030.05 | 0.00 | 0.00 |
| 30/06/2023 | Closing Balance | 0.00 | 0.00 | 0.00 | 0.00 |
| Investment Gains | s / Disposal Suspense / Centrex Limite | d | | | |
| 01/07/2022 | Opening Balance | 0.00 | 0.00 | 0.00 | 0.00 |
| 14/09/2022 | Listed Security Sale | 29,411.00 | 0.00 | 4,896.39 | 4,896.39 |
| 14/09/2022 | Listed Security Sale | -29,411.00 | 4,896.39 | 0.00 | 0.00 |
| 30/06/2023 | Closing Balance | 0.00 | 0.00 | 0.00 | 0.00 |
| Investment Gains | s / Disposal Suspense / Costa Group H | oldings Limited | | | |
| 01/07/2022 | Opening Balance | 0.00 | 0.00 | 0.00 | 0.00 |
| 22/07/2022 | Listed Security Sale | 2,000.00 | 0.00 | 5,100.05 | 5,100.05 |
| 22/07/2022 | Listed Security Sale | -2,000.00 | 5,100.05 | 0.00 | 0.00 |
| 30/06/2023 | Closing Balance | 0.00 | 0.00 | 0.00 | 0.00 |
| Investment Gains | s / Disposal Suspense / Oceanagold Co | orporation | | | |
| 01/07/2022 | Opening Balance | 0.00 | 0.00 | 0.00 | 0.00 |
| 15/08/2022 | Listed Security Sale | 2,000.00 | 0.00 | 4,730.05 | 4,730.05 |
| 15/08/2022 | Listed Security Sale | -2,000.00 | 4,730.05 | 0.00 | 0.00 |
| 30/06/2023 | Closing Balance | 0.00 | 0.00 | 0.00 | 0.00 |
| Investment Gains | s / Disposal Suspense / Paladin Energy | / Limited | | | |
| 01/07/2022 | Opening Balance | 0.00 | 0.00 | 0.00 | 0.00 |
| 23/09/2022 | Listed Security Sale | 1,000.00 | 0.00 | 787.50 | 787.50 |



| | | | 1 | | | | | | |
|------------------|---|-----------|----------|----------|----------|--|--|--|--|
| Date | Description | Quantity | Debits | Credits | Balance | | | | |
| 23/09/2022 | Listed Security Sale | -1,000.00 | 787.50 | 0.00 | 0.00 | | | | |
| 30/06/2023 | Closing Balance | 0.00 | 0.00 | 0.00 | 0.00 | | | | |
| Investment Gains | nvestment Gains / Disposal Suspense / Regis Resources Limited | | | | | | | | |
| 01/07/2022 | Opening Balance | 0.00 | 0.00 | 0.00 | 0.00 | | | | |
| 30/08/2022 | Listed Security Sale | 2,500.00 | 0.00 | 3,720.05 | 3,720.05 | | | | |
| 30/08/2022 | Listed Security Sale | -2,500.00 | 3,720.05 | 0.00 | 0.00 | | | | |
| 15/09/2022 | Listed Security Sale | 500.00 | 0.00 | 757.63 | 757.63 | | | | |
| 15/09/2022 | Listed Security Sale | -500.00 | 757.63 | 0.00 | 0.00 | | | | |
| 30/06/2023 | Closing Balance | 0.00 | 0.00 | 0.00 | 0.00 | | | | |
| Investment Gains | / Disposal Suspense / Silver Lake Resources | Limited | | | | | | | |
| 01/07/2022 | Opening Balance | 0.00 | 0.00 | 0.00 | 0.00 | | | | |
| 30/08/2022 | Listed Security Sale | 1,500.00 | 0.00 | 1,890.05 | 1,890.05 | | | | |
| 30/08/2022 | Listed Security Sale | -1,500.00 | 1,890.05 | 0.00 | 0.00 | | | | |
| 15/09/2022 | Listed Security Sale | 527.00 | 0.00 | 612.99 | 612.99 | | | | |
| 15/09/2022 | Listed Security Sale | -527.00 | 612.99 | 0.00 | 0.00 | | | | |
| 30/06/2023 | Closing Balance | 0.00 | 0.00 | 0.00 | 0.00 | | | | |
| Investment Gains | / Disposal Suspense / SSR Mining Inc. | | | | | | | | |
| 01/07/2022 | Opening Balance | 0.00 | 0.00 | 0.00 | 0.00 | | | | |
| 30/08/2022 | Listed Security Sale | 5.00 | 0.00 | 72.55 | 72.55 | | | | |
| 30/08/2022 | Listed Security Sale | -5.00 | 72.55 | 0.00 | 0.00 | | | | |
| L | | 1 | 1 | | | | | | |

| Date | Description | Quantity | Debits | Credits | Balance | | | | |
|--------------------|---|-----------|----------|----------|----------|--|--|--|--|
| 23/09/2022 | Listed Security Sale | -1,000.00 | 787.50 | 0.00 | 0.00 | | | | |
| 30/06/2023 | Closing Balance | 0.00 | 0.00 | 0.00 | 0.00 | | | | |
| Investment Gains / | nvestment Gains / Disposal Suspense / Regis Resources Limited | | | | | | | | |
| 01/07/2022 | Opening Balance | 0.00 | 0.00 | 0.00 | 0.00 | | | | |
| 30/08/2022 | Listed Security Sale | 2,500.00 | 0.00 | 3,720.05 | 3,720.05 | | | | |
| 30/08/2022 | Listed Security Sale | -2,500.00 | 3,720.05 | 0.00 | 0.00 | | | | |
| 15/09/2022 | Listed Security Sale | 500.00 | 0.00 | 757.63 | 757.63 | | | | |
| 15/09/2022 | Listed Security Sale | -500.00 | 757.63 | 0.00 | 0.00 | | | | |
| 30/06/2023 | Closing Balance | 0.00 | 0.00 | 0.00 | 0.00 | | | | |
| Investment Gains / | Disposal Suspense / Silver Lake Resources | Limited | | | | | | | |
| 01/07/2022 | Opening Balance | 0.00 | 0.00 | 0.00 | 0.00 | | | | |
| 30/08/2022 | Listed Security Sale | 1,500.00 | 0.00 | 1,890.05 | 1,890.05 | | | | |
| 30/08/2022 | Listed Security Sale | -1,500.00 | 1,890.05 | 0.00 | 0.00 | | | | |
| 15/09/2022 | Listed Security Sale | 527.00 | 0.00 | 612.99 | 612.99 | | | | |
| 15/09/2022 | Listed Security Sale | -527.00 | 612.99 | 0.00 | 0.00 | | | | |
| 30/06/2023 | Closing Balance | 0.00 | 0.00 | 0.00 | 0.00 | | | | |
| Investment Gains / | Disposal Suspense / SSR Mining Inc. | | | | | | | | |
| 01/07/2022 | Opening Balance | 0.00 | 0.00 | 0.00 | 0.00 | | | | |
| 30/08/2022 | Listed Security Sale | 5.00 | 0.00 | 72.55 | 72.55 | | | | |
| 30/08/2022 | Listed Security Sale | -5.00 | 72.55 | 0.00 | 0.00 | | | | |
| | | I | | | | | | | |

| | | | 1 | | | | | | |
|------------------|---|-----------|----------|----------|----------|--|--|--|--|
| Date | Description | Quantity | Debits | Credits | Balance | | | | |
| 23/09/2022 | Listed Security Sale | -1,000.00 | 787.50 | 0.00 | 0.00 | | | | |
| 30/06/2023 | Closing Balance | 0.00 | 0.00 | 0.00 | 0.00 | | | | |
| Investment Gains | nvestment Gains / Disposal Suspense / Regis Resources Limited | | | | | | | | |
| 01/07/2022 | Opening Balance | 0.00 | 0.00 | 0.00 | 0.00 | | | | |
| 30/08/2022 | Listed Security Sale | 2,500.00 | 0.00 | 3,720.05 | 3,720.05 | | | | |
| 30/08/2022 | Listed Security Sale | -2,500.00 | 3,720.05 | 0.00 | 0.00 | | | | |
| 15/09/2022 | Listed Security Sale | 500.00 | 0.00 | 757.63 | 757.63 | | | | |
| 15/09/2022 | Listed Security Sale | -500.00 | 757.63 | 0.00 | 0.00 | | | | |
| 30/06/2023 | Closing Balance | 0.00 | 0.00 | 0.00 | 0.00 | | | | |
| Investment Gains | / Disposal Suspense / Silver Lake Resources | Limited | | | | | | | |
| 01/07/2022 | Opening Balance | 0.00 | 0.00 | 0.00 | 0.00 | | | | |
| 30/08/2022 | Listed Security Sale | 1,500.00 | 0.00 | 1,890.05 | 1,890.05 | | | | |
| 30/08/2022 | Listed Security Sale | -1,500.00 | 1,890.05 | 0.00 | 0.00 | | | | |
| 15/09/2022 | Listed Security Sale | 527.00 | 0.00 | 612.99 | 612.99 | | | | |
| 15/09/2022 | Listed Security Sale | -527.00 | 612.99 | 0.00 | 0.00 | | | | |
| 30/06/2023 | Closing Balance | 0.00 | 0.00 | 0.00 | 0.00 | | | | |
| Investment Gains | / Disposal Suspense / SSR Mining Inc. | | | | | | | | |
| 01/07/2022 | Opening Balance | 0.00 | 0.00 | 0.00 | 0.00 | | | | |
| 30/08/2022 | Listed Security Sale | 5.00 | 0.00 | 72.55 | 72.55 | | | | |
| 30/08/2022 | Listed Security Sale | -5.00 | 72.55 | 0.00 | 0.00 | | | | |
| L | | 1 | 1 | | | | | | |



| Date | Description | Quantity | Debits | Credits | Balance | | | |
|------------------|---|-----------|----------|----------|----------|--|--|--|
| 08/09/2022 | Listed Security Sale | 220.00 | 0.00 | 4,514.40 | 4,514.40 | | | |
| 08/09/2022 | Listed Security Sale | -220.00 | 4,514.40 | 0.00 | 0.00 | | | |
| 14/09/2022 | Listed Security Sale | 25.00 | 0.00 | 482.15 | 482.15 | | | |
| 14/09/2022 | Listed Security Sale | -25.00 | 482.15 | 0.00 | 0.00 | | | |
| 30/06/2023 | Closing Balance | 0.00 | 0.00 | 0.00 | 0.00 | | | |
| Investment Gains | / Disposal Suspense / Tulla Resour | ces PLC | | | | | | |
| 01/07/2022 | Opening Balance | 0.00 | 0.00 | 0.00 | 0.00 | | | |
| 30/08/2022 | Listed Security Sale | 1,480.00 | 0.00 | 739.65 | 739.65 | | | |
| 30/08/2022 | Listed Security Sale | -1,480.00 | 739.65 | 0.00 | 0.00 | | | |
| 31/08/2022 | Listed Security Sale | 3,047.00 | 0.00 | 1,584.44 | 1,584.44 | | | |
| 31/08/2022 | Listed Security Sale | -3,047.00 | 1,584.44 | 0.00 | 0.00 | | | |
| 01/09/2022 | Listed Security Sale | 67.00 | 0.00 | 34.84 | 34.84 | | | |
| 01/09/2022 | Listed Security Sale | -67.00 | 34.84 | 0.00 | 0.00 | | | |
| 06/09/2022 | Listed Security Sale | 1,302.00 | 0.00 | 677.04 | 677.04 | | | |
| 06/09/2022 | Listed Security Sale | -1,302.00 | 677.04 | 0.00 | 0.00 | | | |
| 15/09/2022 | Listed Security Sale | 1,000.00 | 0.00 | 463.88 | 463.88 | | | |
| 15/09/2022 | Listed Security Sale | -1,000.00 | 463.88 | 0.00 | 0.00 | | | |
| 30/06/2023 | Closing Balance | 0.00 | 0.00 | 0.00 | 0.00 | | | |
| Investment Gains | Investment Gains / Disposal Suspense / Westgold Resources Limited | | | | | | | |
| 01/07/2022 | Opening Balance | 0.00 | 0.00 | 0.00 | 0.00 | | | |
| 1 | | | | | | | | |



| Date | Description | Quantity | Debits | Credits | Balance | | | |
|------------------|---|--------------------------------------|---|----------|----------|--|--|--|
| 26/08/2022 | Listed Security Sale | 2,000.00 | 0.00 | 1,970.05 | 1,970.05 | | | |
| 26/08/2022 | Listed Security Sale | -2,000.00 | 1,970.05 | 0.00 | 0.00 | | | |
| 31/08/2022 | Listed Security Sale | 2,800.00 | 0.00 | 2,574.05 | 2,574.05 | | | |
| 31/08/2022 | Listed Security Sale | -2,800.00 | 2,574.05 | 0.00 | 0.00 | | | |
| 14/09/2022 | Listed Security Sale | 1,200.00 | 0.00 | 990.05 | 990.05 | | | |
| 14/09/2022 | Listed Security Sale | -1,200.00 | 990.05 | 0.00 | 0.00 | | | |
| 30/06/2023 | Closing Balance | 0.00 | 0.00 | 0.00 | 0.00 | | | |
| Investment Gains | s / Disposal Suspense / Units In Liste | ed Unit Trusts / Betashares Crude Oi | I Index Etf-Currency Hedged (Synthetic) | | | | | |
| 01/07/2022 | Opening Balance | 0.00 | 0.00 | 0.00 | 0.00 | | | |
| 15/09/2022 | Listed Security Sale | 1,000.00 | 0.00 | 6,030.05 | 6,030.05 | | | |
| 15/09/2022 | Listed Security Sale | -1,000.00 | 6,030.05 | 0.00 | 0.00 | | | |
| 30/06/2023 | Closing Balance | 0.00 | 0.00 | 0.00 | 0.00 | | | |
| Investment Gains | s / Disposal Suspense / Units In Liste | ed Unit Trusts / Betashares Gold Bul | lion ETF - Currency Hedged | | | | | |
| 01/07/2022 | Opening Balance | 0.00 | 0.00 | 0.00 | 0.00 | | | |
| 15/09/2022 | Listed Security Sale | 400.00 | 0.00 | 5,878.05 | 5,878.05 | | | |
| 15/09/2022 | Listed Security Sale | -400.00 | 5,878.05 | 0.00 | 0.00 | | | |
| 30/06/2023 | Closing Balance | 0.00 | 0.00 | 0.00 | 0.00 | | | |
| Investment Gains | Investment Gains / Disposal Suspense / Units In Listed Unit Trusts / Global X Ultra Short Nasdaq 100 Hedge Fund | | | | | | | |
| 01/07/2022 | Opening Balance | 0.00 | 0.00 | 0.00 | 0.00 | | | |
| 15/09/2022 | Listed Security Sale | 1,000.00 | 0.00 | 4,580.05 | 4,580.05 | | | |
| | | | | | | | | |

| Date | Description | Quantity | Debits | Credits | Balance | | | |
|----------------------|---|--------------------------|-------------------------------|-------------|----------|--|--|--|
| 26/08/2022 | Listed Security Sale | 2,000.00 | 0.00 | 1,970.05 | 1,970.05 | | | |
| 26/08/2022 | Listed Security Sale | -2,000.00 | 1,970.05 | 0.00 | 0.00 | | | |
| 31/08/2022 | Listed Security Sale | 2,800.00 | 0.00 | 2,574.05 | 2,574.05 | | | |
| 31/08/2022 | Listed Security Sale | -2,800.00 | 2,574.05 | 0.00 | 0.00 | | | |
| 14/09/2022 | Listed Security Sale | 1,200.00 | 0.00 | 990.05 | 990.05 | | | |
| 14/09/2022 | Listed Security Sale | -1,200.00 | 990.05 | 0.00 | 0.00 | | | |
| 30/06/2023 | Closing Balance | 0.00 | 0.00 | 0.00 | 0.00 | | | |
| Investment Gains / I | Disposal Suspense / Units In Listed Unit Tru | sts / Betashares Crude C | Dil Index Etf-Currency Hedged | (Synthetic) | | | | |
| 01/07/2022 | Opening Balance | 0.00 | 0.00 | 0.00 | 0.00 | | | |
| 15/09/2022 | Listed Security Sale | 1,000.00 | 0.00 | 6,030.05 | 6,030.05 | | | |
| 15/09/2022 | Listed Security Sale | -1,000.00 | 6,030.05 | 0.00 | 0.00 | | | |
| 30/06/2023 | Closing Balance | 0.00 | 0.00 | 0.00 | 0.00 | | | |
| Investment Gains / I | Disposal Suspense / Units In Listed Unit True | sts / Betashares Gold Bu | Illion ETF - Currency Hedged | | | | | |
| 01/07/2022 | Opening Balance | 0.00 | 0.00 | 0.00 | 0.00 | | | |
| 15/09/2022 | Listed Security Sale | 400.00 | 0.00 | 5,878.05 | 5,878.05 | | | |
| 15/09/2022 | Listed Security Sale | -400.00 | 5,878.05 | 0.00 | 0.00 | | | |
| 30/06/2023 | Closing Balance | 0.00 | 0.00 | 0.00 | 0.00 | | | |
| Investment Gains / I | Investment Gains / Disposal Suspense / Units In Listed Unit Trusts / Global X Ultra Short Nasdaq 100 Hedge Fund | | | | | | | |
| 01/07/2022 | Opening Balance | 0.00 | 0.00 | 0.00 | 0.00 | | | |
| 15/09/2022 | Listed Security Sale | 1,000.00 | 0.00 | 4,580.05 | 4,580.05 | | | |
| | | | | | | | | |

| Date | Description | Quantity | Debits | Credits | Balance | | | |
|----------------------|---|--------------------------|-------------------------------|-------------|----------|--|--|--|
| 26/08/2022 | Listed Security Sale | 2,000.00 | 0.00 | 1,970.05 | 1,970.05 | | | |
| 26/08/2022 | Listed Security Sale | -2,000.00 | 1,970.05 | 0.00 | 0.00 | | | |
| 31/08/2022 | Listed Security Sale | 2,800.00 | 0.00 | 2,574.05 | 2,574.05 | | | |
| 31/08/2022 | Listed Security Sale | -2,800.00 | 2,574.05 | 0.00 | 0.00 | | | |
| 14/09/2022 | Listed Security Sale | 1,200.00 | 0.00 | 990.05 | 990.05 | | | |
| 14/09/2022 | Listed Security Sale | -1,200.00 | 990.05 | 0.00 | 0.00 | | | |
| 30/06/2023 | Closing Balance | 0.00 | 0.00 | 0.00 | 0.00 | | | |
| Investment Gains / D | isposal Suspense / Units In Listed Unit Tru | sts / Betashares Crude C | Dil Index Etf-Currency Hedged | (Synthetic) | | | | |
| 01/07/2022 | Opening Balance | 0.00 | 0.00 | 0.00 | 0.00 | | | |
| 15/09/2022 | Listed Security Sale | 1,000.00 | 0.00 | 6,030.05 | 6,030.05 | | | |
| 15/09/2022 | Listed Security Sale | -1,000.00 | 6,030.05 | 0.00 | 0.00 | | | |
| 30/06/2023 | Closing Balance | 0.00 | 0.00 | 0.00 | 0.00 | | | |
| Investment Gains / D | isposal Suspense / Units In Listed Unit Tru | sts / Betashares Gold Bu | ullion ETF - Currency Hedged | | | | | |
| 01/07/2022 | Opening Balance | 0.00 | 0.00 | 0.00 | 0.00 | | | |
| 15/09/2022 | Listed Security Sale | 400.00 | 0.00 | 5,878.05 | 5,878.05 | | | |
| 15/09/2022 | Listed Security Sale | -400.00 | 5,878.05 | 0.00 | 0.00 | | | |
| 30/06/2023 | Closing Balance | 0.00 | 0.00 | 0.00 | 0.00 | | | |
| Investment Gains / D | Investment Gains / Disposal Suspense / Units In Listed Unit Trusts / Global X Ultra Short Nasdaq 100 Hedge Fund | | | | | | | |
| 01/07/2022 | Opening Balance | 0.00 | 0.00 | 0.00 | 0.00 | | | |
| 15/09/2022 | Listed Security Sale | 1,000.00 | 0.00 | 4,580.05 | 4,580.05 | | | |
| | | | | | | | | |

| Date | Description | Quantity | Debits | Credits | Balance |
|------------------|---|---------------------------------|-------------------------------|-------------|----------|
| 26/08/2022 | Listed Security Sale | 2,000.00 | 0.00 | 1,970.05 | 1,970.05 |
| 26/08/2022 | Listed Security Sale | -2,000.00 | 1,970.05 | 0.00 | 0.00 |
| 31/08/2022 | Listed Security Sale | 2,800.00 | 0.00 | 2,574.05 | 2,574.05 |
| 31/08/2022 | Listed Security Sale | -2,800.00 | 2,574.05 | 0.00 | 0.00 |
| 14/09/2022 | Listed Security Sale | 1,200.00 | 0.00 | 990.05 | 990.05 |
| 14/09/2022 | Listed Security Sale | -1,200.00 | 990.05 | 0.00 | 0.00 |
| 30/06/2023 | Closing Balance | 0.00 | 0.00 | 0.00 | 0.00 |
| Investment Gains | / Disposal Suspense / Units In Listed U | nit Trusts / Betashares Crude | Oil Index Etf-Currency Hedged | (Synthetic) | |
| 01/07/2022 | Opening Balance | 0.00 | 0.00 | 0.00 | 0.00 |
| 15/09/2022 | Listed Security Sale | 1,000.00 | 0.00 | 6,030.05 | 6,030.05 |
| 15/09/2022 | Listed Security Sale | -1,000.00 | 6,030.05 | 0.00 | 0.00 |
| 30/06/2023 | Closing Balance | 0.00 | 0.00 | 0.00 | 0.00 |
| Investment Gains | / Disposal Suspense / Units In Listed U | nit Trusts / Betashares Gold E | Bullion ETF - Currency Hedged | | |
| 01/07/2022 | Opening Balance | 0.00 | 0.00 | 0.00 | 0.00 |
| 15/09/2022 | Listed Security Sale | 400.00 | 0.00 | 5,878.05 | 5,878.05 |
| 15/09/2022 | Listed Security Sale | -400.00 | 5,878.05 | 0.00 | 0.00 |
| 30/06/2023 | Closing Balance | 0.00 | 0.00 | 0.00 | 0.00 |
| Investment Gains | / Disposal Suspense / Units In Listed U | nit Trusts / Global X Ultra Sho | rt Nasdaq 100 Hedge Fund | | |
| 01/07/2022 | Opening Balance | 0.00 | 0.00 | 0.00 | 0.00 |
| 15/09/2022 | Listed Security Sale | 1,000.00 | 0.00 | 4,580.05 | 4,580.05 |
| | | | | | |



| Date | Description | Quantity | Debits | Credits | Balance |
|-----------------------|--|---------------------------|-----------------|----------|----------|
| 15/09/2022 | Listed Security Sale | -1,000.00 | 4,580.05 | 0.00 | 0.00 |
| 30/06/2023 | Closing Balance | 0.00 | 0.00 | 0.00 | 0.00 |
| Investment Gains / Di | sposal Suspense / Units In Listed Unit Tru | sts / Vaneck Australian F | Resources ETF | | |
| 01/07/2022 | Opening Balance | 0.00 | 0.00 | 0.00 | 0.00 |
| 26/09/2022 | Listed Security Sale | 250.00 | 0.00 | 7,975.05 | 7,975.05 |
| 26/09/2022 | Listed Security Sale | -250.00 | 7,975.05 | 0.00 | 0.00 |
| 30/06/2023 | Closing Balance | 0.00 | 0.00 | 0.00 | 0.00 |
| Investment Income / I | Distributions / Wrap/Platform Assets / Inter | active Brokers (U847767 | 76) | | |
| 01/07/2022 | Opening Balance | 0.00 | 0.00 | 0.00 | 0.00 |
| 30/06/2023 | Distribution - Tax Statement | 0.00 | 0.00 | 0.34 | 0.34 |
| 30/06/2023 | Distributions | 0.00 | 0.00 | 1.88 | 2.22 |
| 30/06/2023 | Closing Balance | 0.00 | 0.00 | 0.00 | 2.22 |
| Investment Income / I | Foreign Income / Foreign Dividend / Shares | s in Listed Companies / S | SSR Mining Inc. | | |
| 01/07/2022 | Opening Balance | 0.00 | 0.00 | 0.00 | 0.00 |
| 07/09/2022 | SSR USD 0.07, 25% WHT | 0.00 | 0.00 | 24.76 | 24.76 |
| 30/06/2023 | Closing Balance | 0.00 | 0.00 | 0.00 | 24.76 |
| Investment Income / (| General Taxable Income / Other Assets / G | AS | | | |
| 01/07/2022 | Opening Balance | 0.00 | 0.00 | 0.00 | 0.00 |
| 30/06/2023 | Investment Income | 0.00 | 0.00 | 0.45 | 0.45 |
| 30/06/2023 | Closing Balance | 0.00 | 0.00 | 0.00 | 0.45 |

| Date | Description | Quantity | Debits | Credits | Balance |
|----------------------|--|---------------------------|-----------------|----------|----------|
| 15/09/2022 | Listed Security Sale | -1,000.00 | 4,580.05 | 0.00 | 0.00 |
| 30/06/2023 | Closing Balance | 0.00 | 0.00 | 0.00 | 0.00 |
| Investment Gains / I | Disposal Suspense / Units In Listed Unit Tru | sts / Vaneck Australian F | Resources ETF | | |
| 01/07/2022 | Opening Balance | 0.00 | 0.00 | 0.00 | 0.00 |
| 26/09/2022 | Listed Security Sale | 250.00 | 0.00 | 7,975.05 | 7,975.05 |
| 26/09/2022 | Listed Security Sale | -250.00 | 7,975.05 | 0.00 | 0.00 |
| 30/06/2023 | Closing Balance | 0.00 | 0.00 | 0.00 | 0.00 |
| Investment Income | Distributions / Wrap/Platform Assets / Inter | ractive Brokers (U847767 | (6) | | |
| 01/07/2022 | Opening Balance | 0.00 | 0.00 | 0.00 | 0.00 |
| 30/06/2023 | Distribution - Tax Statement | 0.00 | 0.00 | 0.34 | 0.34 |
| 30/06/2023 | Distributions | 0.00 | 0.00 | 1.88 | 2.22 |
| 30/06/2023 | Closing Balance | 0.00 | 0.00 | 0.00 | 2.22 |
| Investment Income | Foreign Income / Foreign Dividend / Shares | s in Listed Companies / S | SSR Mining Inc. | | |
| 01/07/2022 | Opening Balance | 0.00 | 0.00 | 0.00 | 0.00 |
| 07/09/2022 | SSR USD 0.07, 25% WHT | 0.00 | 0.00 | 24.76 | 24.76 |
| 30/06/2023 | Closing Balance | 0.00 | 0.00 | 0.00 | 24.76 |
| Investment Income | General Taxable Income / Other Assets / G | AS | | | |
| 01/07/2022 | Opening Balance | 0.00 | 0.00 | 0.00 | 0.00 |
| 30/06/2023 | Investment Income | 0.00 | 0.00 | 0.45 | 0.45 |
| 30/06/2023 | Closing Balance | 0.00 | 0.00 | 0.00 | 0.45 |

| Date | Description | Quantity | Debits | Credits | Balance |
|----------------------|--|---------------------------|-----------------|---------------------------------------|----------|
| 15/09/2022 | Listed Security Sale | -1,000.00 | 4,580.05 | 0.00 | 0.00 |
| 30/06/2023 | Closing Balance | 0.00 | 0.00 | 0.00 | 0.00 |
| Investment Gains / D | isposal Suspense / Units In Listed Unit Tru | sts / Vaneck Australian I | Resources ETF | · · · · · · · · · · · · · · · · · · · | |
| 01/07/2022 | Opening Balance | 0.00 | 0.00 | 0.00 | 0.00 |
| 26/09/2022 | Listed Security Sale | 250.00 | 0.00 | 7,975.05 | 7,975.05 |
| 26/09/2022 | Listed Security Sale | -250.00 | 7,975.05 | 0.00 | 0.00 |
| 30/06/2023 | Closing Balance | 0.00 | 0.00 | 0.00 | 0.00 |
| Investment Income / | Distributions / Wrap/Platform Assets / Inter | active Brokers (U847767 | 76) | | |
| 01/07/2022 | Opening Balance | 0.00 | 0.00 | 0.00 | 0.00 |
| 30/06/2023 | Distribution - Tax Statement | 0.00 | 0.00 | 0.34 | 0.34 |
| 30/06/2023 | Distributions | 0.00 | 0.00 | 1.88 | 2.22 |
| 30/06/2023 | Closing Balance | 0.00 | 0.00 | 0.00 | 2.22 |
| Investment Income / | Foreign Income / Foreign Dividend / Share | s in Listed Companies / S | SSR Mining Inc. | | |
| 01/07/2022 | Opening Balance | 0.00 | 0.00 | 0.00 | 0.00 |
| 07/09/2022 | SSR USD 0.07, 25% WHT | 0.00 | 0.00 | 24.76 | 24.76 |
| 30/06/2023 | Closing Balance | 0.00 | 0.00 | 0.00 | 24.76 |
| Investment Income / | General Taxable Income / Other Assets / G | AS | | | |
| 01/07/2022 | Opening Balance | 0.00 | 0.00 | 0.00 | 0.00 |
| 30/06/2023 | Investment Income | 0.00 | 0.00 | 0.45 | 0.45 |
| 30/06/2023 | Closing Balance | 0.00 | 0.00 | 0.00 | 0.45 |

| Date | Description | Quantity | Debits | Credits | Balance |
|----------------------|--|---------------------------|-----------------|----------|----------|
| 15/09/2022 | Listed Security Sale | -1,000.00 | 4,580.05 | 0.00 | 0.00 |
| 30/06/2023 | Closing Balance | 0.00 | 0.00 | 0.00 | 0.00 |
| Investment Gains / D | isposal Suspense / Units In Listed Unit Tru | sts / Vaneck Australian F | Resources ETF | | |
| 01/07/2022 | Opening Balance | 0.00 | 0.00 | 0.00 | 0.00 |
| 26/09/2022 | Listed Security Sale | 250.00 | 0.00 | 7,975.05 | 7,975.05 |
| 26/09/2022 | Listed Security Sale | -250.00 | 7,975.05 | 0.00 | 0.00 |
| 30/06/2023 | Closing Balance | 0.00 | 0.00 | 0.00 | 0.00 |
| Investment Income / | Distributions / Wrap/Platform Assets / Inter | active Brokers (U847767 | 6) | | |
| 01/07/2022 | Opening Balance | 0.00 | 0.00 | 0.00 | 0.00 |
| 30/06/2023 | Distribution - Tax Statement | 0.00 | 0.00 | 0.34 | 0.34 |
| 30/06/2023 | Distributions | 0.00 | 0.00 | 1.88 | 2.22 |
| 30/06/2023 | Closing Balance | 0.00 | 0.00 | 0.00 | 2.22 |
| Investment Income / | Foreign Income / Foreign Dividend / Shares | s in Listed Companies / S | SSR Mining Inc. | | |
| 01/07/2022 | Opening Balance | 0.00 | 0.00 | 0.00 | 0.00 |
| 07/09/2022 | SSR USD 0.07, 25% WHT | 0.00 | 0.00 | 24.76 | 24.76 |
| 30/06/2023 | Closing Balance | 0.00 | 0.00 | 0.00 | 24.76 |
| Investment Income / | General Taxable Income / Other Assets / G | AS | | | |
| 01/07/2022 | Opening Balance | 0.00 | 0.00 | 0.00 | 0.00 |
| 30/06/2023 | Investment Income | 0.00 | 0.00 | 0.45 | 0.45 |
| 30/06/2023 | Closing Balance | 0.00 | 0.00 | 0.00 | 0.45 |

| Date | Description | Quantity | Debits | Credits | Balance |
|----------------------|--|---------------------------|-----------------|----------|----------|
| 15/09/2022 | Listed Security Sale | -1,000.00 | 4,580.05 | 0.00 | 0.00 |
| 30/06/2023 | Closing Balance | 0.00 | 0.00 | 0.00 | 0.00 |
| Investment Gains / D | isposal Suspense / Units In Listed Unit Tru | sts / Vaneck Australian F | Resources ETF | | |
| 01/07/2022 | Opening Balance | 0.00 | 0.00 | 0.00 | 0.00 |
| 26/09/2022 | Listed Security Sale | 250.00 | 0.00 | 7,975.05 | 7,975.05 |
| 26/09/2022 | Listed Security Sale | -250.00 | 7,975.05 | 0.00 | 0.00 |
| 30/06/2023 | Closing Balance | 0.00 | 0.00 | 0.00 | 0.00 |
| Investment Income / | Distributions / Wrap/Platform Assets / Inter | active Brokers (U847767 | (6) | | |
| 01/07/2022 | Opening Balance | 0.00 | 0.00 | 0.00 | 0.00 |
| 30/06/2023 | Distribution - Tax Statement | 0.00 | 0.00 | 0.34 | 0.34 |
| 30/06/2023 | Distributions | 0.00 | 0.00 | 1.88 | 2.22 |
| 30/06/2023 | Closing Balance | 0.00 | 0.00 | 0.00 | 2.22 |
| Investment Income / | Foreign Income / Foreign Dividend / Shares | s in Listed Companies / S | SSR Mining Inc. | | |
| 01/07/2022 | Opening Balance | 0.00 | 0.00 | 0.00 | 0.00 |
| 07/09/2022 | SSR USD 0.07, 25% WHT | 0.00 | 0.00 | 24.76 | 24.76 |
| 30/06/2023 | Closing Balance | 0.00 | 0.00 | 0.00 | 24.76 |
| Investment Income / | General Taxable Income / Other Assets / G | AS | | | |
| 01/07/2022 | Opening Balance | 0.00 | 0.00 | 0.00 | 0.00 |
| 30/06/2023 | Investment Income | 0.00 | 0.00 | 0.45 | 0.45 |
| 30/06/2023 | Closing Balance | 0.00 | 0.00 | 0.00 | 0.45 |



| Date | Description | Quantity | Debits | Credits | Balance |
|------------------------|--|----------|--------|---------|---------|
| | General Taxable Income / Other Assets / Te | | Donto | Crounto | Dalanco |
| investment income / G | eneral Taxable Income / Other Assets / Te | | | | |
| 01/07/2022 | Opening Balance | 0.00 | 0.00 | 0.00 | 0.00 |
| 30/06/2023 | Investment Income | 0.00 | 0.00 | 6.24 | 6.24 |
| 30/06/2023 | Closing Balance | 0.00 | 0.00 | 0.00 | 6.24 |
| Investment Income / G | General Taxable Income / Other Assets / Ve | Thor | | | |
| 01/07/2022 | Opening Balance | 0.00 | 0.00 | 0.00 | 0.00 |
| 30/06/2023 | Investment Income | 0.00 | 0.00 | 0.11 | 0.11 |
| 30/06/2023 | Closing Balance | 0.00 | 0.00 | 0.00 | 0.11 |
| Investment Income / G | eneral Taxable Income / Other Assets / Zil | liqa | | | |
| 01/07/2022 | Opening Balance | 0.00 | 0.00 | 0.00 | 0.00 |
| 30/09/2022 | Investment Income | 0.00 | 0.00 | 3.45 | 3.45 |
| 30/06/2023 | Closing Balance | 0.00 | 0.00 | 0.00 | 3.45 |
| Investment Income / In | nterest / Cash At Bank / CBA Accelerator | | | | |
| 01/07/2022 | Opening Balance | 0.00 | 0.00 | 0.00 | 0.00 |
| 01/07/2022 | Credit Interest | 0.00 | 0.00 | 14.44 | 14.44 |
| 01/08/2022 | Credit Interest | 0.00 | 0.00 | 24.12 | 38.56 |
| 01/09/2022 | Credit Interest | 0.00 | 0.00 | 59.96 | 98.52 |
| 01/10/2022 | Credit Interest | 0.00 | 0.00 | 89.52 | 188.04 |
| 01/11/2022 | Credit Interest | 0.00 | 0.00 | 52.37 | 240.41 |
| 01/12/2022 | Credit Interest | 0.00 | 0.00 | 51.55 | 291.96 |

| DateDescriptionQuantityDebitsCredit0101/2023Credit Interest0.000.0080.990102203Credit Interest0.000.0081.310103203Credit Interest0.000.0084.6201042023Credit Interest0.000.0044.8101052023Credit Interest0.000.0046.8101062023Credit Interest0.000.0036.7701062023Credit Interest0.000.000.0001062023Credit Interest0.000.000.00100222Credit Interest0.000.000.0001/0222Opening Balance0.000.000.0001/12202Credit Interest0.000.000.0001/12202Credit Interest0.000.000.0001/12202Credit Interest0.000.000.0001/12202Credit Interest0.000.000.0001/03203Credit Interest0.000.000.0001/03203Credit Interest0.000.000.0001/03203Credit Interest0.000.000.0001/042023Credit Interest0.000.000.0001/042023Credit Interest0.000.000.0001/042023Credit Interest0.000.000.0001/042023Credit Interest0.000.000.0001/042023Credit Interest0.000.00 <t< th=""><th></th><th></th><th></th><th></th><th></th><th></th></t<> | | | | | | | |
|---|--|---|--------------|-----------|---------|-----------|--|
| Orl 02/2023 Credit Interest 0.00 0.00 81.31 01/02/2023 Credit Interest 0.00 0.00 54.62 01/04/2023 Gredit Interest 0.00 0.00 48.81 01/05/2023 Gredit Interest 0.00 0.00 35.77 01/06/2023 Gredit Interest 0.00 0.00 35.77 01/06/2023 Credit Interest 0.00 0.00 0.00 3006/2023 Credit Interest 0.00 0.00 0.00 01/07/2023 Credit Interest 0.00 0.00 0.00 01/07/2024 Opening Balance 0.00 0.00 0.00 01/07/2022 Gredit Interest 0.00 0.00 3.05 01/11/2022 Gredit Interest 0.00 0.00 3.05 01/11/2022 Gredit Interest 0.00 0.00 0.01 01/03/2023 Credit Interest 0.00 0.00 0.01 01/03/2023 Credit Interest 0.00 0.00 0.03 < | | Description | Quantity | Debits | Credits | Balance | |
| 01/03/2023 Credit Interest 0.00 0.00 64.62 01/04/2023 Credit Interest 0.00 0.00 48.81 01/05/2023 Credit Interest 0.00 0.00 35.77 01/06/2023 Credit Interest 0.00 0.00 36.23 30/06/2023 Credit Interest 0.00 0.00 0.00 Investment Income / Interest / Cash At Bank / CBA Direct Investment Account 0.00 0.00 0.00 01/07/2022 Opening Balance 0.00 0.00 0.00 0.00 01/10/2022 Credit Interest 0.00 0.00 0.00 3.05 01/11/2022 Credit Interest 0.00 0.00 3.05 0.01 01/11/2022 Credit Interest 0.00 0.00 0.01 0.01 01/03/2023 Credit Interest 0.00 0.00 0.01 0.01 01/04/2023 Credit Interest 0.00 0.00 0.04 0.05 01/05/2023 Credit Interest 0.00 0.00 <t< td=""><td>2023</td><td>Credit Interest</td><td>0.00</td><td>0.00</td><td>80.98</td><td>372.94</td></t<> | 2023 | Credit Interest | 0.00 | 0.00 | 80.98 | 372.94 | |
| 01/04/2023 Credit Interest 0.00 48.81 01/05/2023 Credit Interest 0.00 0.00 35.77 01/06/2023 Credit Interest 0.00 0.00 56.23 30/06/2023 Closing Balance 0.00 0.00 0.00 Investment Income / Interest / Cash At Bank / CBA Direct Investment Account D1/07/2022 Opening Balance 0.00 0.00 0.00 01/10/2022 Credit Interest 0.00 0.00 3.05 01/11/2022 Credit Interest 0.00 0.00 3.05 01/11/2022 Credit Interest 0.00 0.00 3.05 01/11/2022 Credit Interest 0.00 0.00 3.04 01/10/2023 Credit Interest 0.00 0.00 0.01 01/04/2023 Credit Interest 0.00 0.00 0.99 01/06/2023 Credit Interest 0.00 0.00 0.99 00/06/2023 Credit Interest 0.00 0.00 0.99 00/06/20 | 2023 | Credit Interest | 0.00 | 0.00 | 81.31 | 454.25 | |
| 01/05/2023 Credit Interest 0.00 0.00 0.00 01/05/2023 Credit Interest 0.00 0.00 0.00 30/06/2023 Closing Balance 0.00 0.00 0.00 Investment Income / Investment / CBA Direct Investment Account 01/07/2022 Opening Balance 0.00 0.00 0.00 01/10/2022 Credit Interest 0.00 0.00 0.00 01/10/2022 Credit Interest 0.00 0.00 0.00 01/10/2022 Credit Interest 0.00 0.00 3.04 01/10/2022 Credit Interest 0.00 0.00 3.04 01/11/2022 Credit Interest 0.00 0.00 3.04 01/12/2023 Credit Interest 0.00 0.00 0.01 01/03/2023 Credit Interest 0.00 0.00 0.04 01/06/2023 Credit Interest 0.00 0.00 0.98 01/06/2023 Credit Interest 0.00 0.00 0.99 01/06/2023 <td>2023</td> <td>Credit Interest</td> <td>0.00</td> <td>0.00</td> <td>54.62</td> <td>508.87</td> | 2023 | Credit Interest | 0.00 | 0.00 | 54.62 | 508.87 | |
| O1/06/2023 Credit Interest 0.00 0.00 56.23 30/06/2023 Closing Balance 0.00 0.00 0.00 Investment Income / Interest / Cash At Bank / CBA Direct Investment Account 0.00 0.00 0.00 01/10/2022 Opening Balance 0.00 0.00 0.00 0.00 01/10/2022 Credit Interest 0.00 0.00 3.05 01/11/2022 Credit Interest 0.00 0.00 3.04 01/12/2022 Credit Interest 0.00 0.00 3.94 01/12/2022 Credit Interest 0.00 0.00 0.01 01/03/2023 Credit Interest 0.00 0.00 0.01 01/04/2023 Credit Interest 0.00 0.00 0.95 01/05/2023 Credit Interest 0.00 0.00 0.98 01/06/2023 Credit Interest 0.00 0.00 0.98 01/06/2023 Credit Interest 0.00 0.00 0.98 01/06/2023 Credit Interest Pasion (40.71% Terces) <td>2023</td> <td>Credit Interest</td> <td>0.00</td> <td>0.00</td> <td>48.81</td> <td>557.68</td> | 2023 | Credit Interest | 0.00 | 0.00 | 48.81 | 557.68 | |
| 30/06/2023 Clesing Balance 0.00 0.00 0.00 Investment Income / Interest / Cash At Bank / CBA Direct Investment Account 0.00 0.01 0. | 2023 | Credit Interest | 0.00 | 0.00 | 35.77 | 593.45 | |
| Investment Income / Interest / Cash At Bank / CBA Direct Investment Account 01/07/2022 Opening Balance 0.00 0.00 0.00 01/10/2022 Credit Interest 0.00 0.00 3.05 01/11/2022 Credit Interest 0.00 0.00 33.94 01/12/2022 Credit Interest 0.00 0.00 8.05 01/12/2022 Credit Interest 0.00 0.00 8.05 01/03/2023 Credit Interest 0.00 0.00 0.01 01/04/2023 Credit Interest 0.00 0.00 0.84 01/05/2023 Credit Interest 0.00 0.00 0.95 01/06/2023 Credit Interest 0.00 0.00 0.99 30/06/2023 Credit Interest 0.00 0.00 0.99 30/06/2023 Closing Balance 0.00 0.00 0.00 | 2023 | Credit Interest | 0.00 | 0.00 | 56.23 | 649.68 | |
| Original Balance 0.00 0.00 0.00 01/07/2022 Credit Interest 0.00 0.00 3.05 01/10/2022 Credit Interest 0.00 0.00 33.94 01/11/2022 Credit Interest 0.00 0.00 33.94 01/12/2022 Credit Interest 0.00 0.00 0.00 01/03/2023 Credit Interest 0.00 0.00 0.01 01/05/2023 Credit Interest 0.00 0.00 0.01 01/05/2023 Credit Interest 0.00 0.00 0.01 01/05/2023 Credit Interest 0.00 0.00 0.05 01/05/2023 Credit Interest 0.00 0.00 0.09 01/06/2023 Credit Interest 0.00 0.00 0.09 03/06/2023 Closing Balance 0.00 0.00 0.00 | 2023 | Closing Balance | 0.00 | 0.00 | 0.00 | 649.68 | |
| 01/10/2022 Credit Interest 0.00 0.00 0.00 01/11/2022 Credit Interest 0.00 0.00 3.94 01/12/2022 Credit Interest 0.00 0.00 8.05 01/12/2022 Credit Interest 0.00 0.00 0.00 01/12/2023 Credit Interest 0.00 0.00 0.01 01/04/2023 Credit Interest 0.00 0.00 0.01 01/05/2023 Credit Interest 0.00 0.00 0.09 01/06/2023 Credit Interest 0.00 0.00 0.99 01/06/2023 Credit Interest 0.00 0.00 0.99 01/06/2023 Credit Interest 0.00 0.00 0.00 01/06/2023 Closing Balance 0.00 0.00 0.00 Member Payments / Persions Paid / Mr Erich Brown / Account Bustor (40.71% Tax Free) Interest Interest | tment Income / Inte | erest / Cash At Bank / CBA Direct Investr | nent Account | | | | |
| Or/11/2022 Credit Interest 0.00 0.00 33.94 01/12/2022 Credit Interest 0.00 0.00 8.05 01/03/2023 Credit Interest 0.00 0.00 0.01 01/04/2023 Credit Interest 0.00 0.00 0.01 01/05/2023 Credit Interest 0.00 0.00 0.03 01/05/2023 Credit Interest 0.00 0.00 0.09 01/06/2023 Credit Interest 0.00 0.00 0.09 01/06/2023 Credit Interest 0.00 0.00 0.09 01/06/2023 Closing Balance 0.00 0.00 0.00 Member Payments / Persions Paid / Mr Erich Brown / Account Bersion (40.71% Tax Free) Interest Interest | 2022 | Opening Balance | 0.00 | 0.00 | 0.00 | 0.00 | |
| Image: Control of the control of th | 2022 | Credit Interest | 0.00 | 0.00 | 3.05 | 3.05 | |
| O1/03/2023 Credit Interest 0.00 0.00 0.11 O1/04/2023 Credit Interest 0.00 0.00 0.84 O1/05/2023 Credit Interest 0.00 0.00 0.95 O1/06/2023 Credit Interest 0.00 0.00 0.95 O1/06/2023 Credit Interest 0.00 0.00 0.99 O1/06/2023 Closing Balance 0.00 0.00 0.00 Member Payments / Persions Paid / Mr Erich Brown / Account Berston (40.71% Tree) Image: Content State St | 2022 | Credit Interest | 0.00 | 0.00 | 33.94 | 36.99 | |
| A constraintA constraintA constraintA constraintA constraint01/04/2023Credit Interest0.000.000.000.9501/06/2023Credit Interest0.000.000.0930/06/2023Closing Balance0.000.000.00Member Payments / Persions Paid / Mr Erich Brown / Account Bension (40.71% Tree) | 2022 | Credit Interest | 0.00 | 0.00 | 8.05 | 45.04 | |
| A constraintConstraint <td>2023</td> <td>Credit Interest</td> <td>0.00</td> <td>0.00</td> <td>0.11</td> <td>45.15</td> | 2023 | Credit Interest | 0.00 | 0.00 | 0.11 | 45.15 | |
| 01/06/2023Credit Interest0.000.000.0930/06/2023Closing Balance0.000.000.00Member Payments / Mr Erich Brown / Account Breston (40.71% Free) | 2023 | Credit Interest | 0.00 | 0.00 | 0.84 | 45.99 | |
| 30/06/2023 Closing Balance 0.00 0.00 0.00 Member Payments / Persions Paid / Mr Erich Brown / Account Based Pension (40.71% Tax Free) | 2023 | Credit Interest | 0.00 | 0.00 | 0.95 | 46.94 | |
| Member Payments / Pensions Paid / Mr Erich Brown / Account Based Pension (40.71% Tax Free) | 2023 | Credit Interest | 0.00 | 0.00 | 0.99 | 47.93 | |
| | 2023 | Closing Balance | 0.00 | 0.00 | 0.00 | 47.93 | |
| 01/07/2022 Opening Balance 0.00 0.00 | Member Payments / Pensions Paid / Mr Erich Brown / Account Based Pension (40.71% Tax Free) | | | | | | |
| | 2022 | Opening Balance | 0.00 | 0.00 | 0.00 | 0.00 | |
| 23/09/2022 Pension Drawdown - Gross 0.00 | 2022 | Pension Drawdown - Gross | 0.00 | 50,000.00 | 0.00 | 50,000.00 | |

| Date | Description | Quantity | Debits | Credits | Balance | |
|--|--------------------------|----------|-----------|---------|-----------|--|
| 01/01/2023 | Credit Interest | 0.00 | 0.00 | 80.98 | 372.94 | |
| 01/02/2023 | Credit Interest | 0.00 | 0.00 | 81.31 | 454.25 | |
| 01/03/2023 | Credit Interest | 0.00 | 0.00 | 54.62 | 508.87 | |
| 01/04/2023 | Credit Interest | 0.00 | 0.00 | 48.81 | 557.68 | |
| 01/05/2023 | Credit Interest | 0.00 | 0.00 | 35.77 | 593.45 | |
| 01/06/2023 | Credit Interest | 0.00 | 0.00 | 56.23 | 649.68 | |
| 30/06/2023 | Closing Balance | 0.00 | 0.00 | 0.00 | 649.68 | |
| Investment Income / Interest / Cash At Bank / CBA Direct Investment Account | | | | | | |
| 01/07/2022 | Opening Balance | 0.00 | 0.00 | 0.00 | 0.00 | |
| 01/10/2022 | Credit Interest | 0.00 | 0.00 | 3.05 | 3.05 | |
| 01/11/2022 | Credit Interest | 0.00 | 0.00 | 33.94 | 36.99 | |
| 01/12/2022 | Credit Interest | 0.00 | 0.00 | 8.05 | 45.04 | |
| 01/03/2023 | Credit Interest | 0.00 | 0.00 | 0.11 | 45.15 | |
| 01/04/2023 | Credit Interest | 0.00 | 0.00 | 0.84 | 45.99 | |
| 01/05/2023 | Credit Interest | 0.00 | 0.00 | 0.95 | 46.94 | |
| 01/06/2023 | Credit Interest | 0.00 | 0.00 | 0.99 | 47.93 | |
| 30/06/2023 | Closing Balance | 0.00 | 0.00 | 0.00 | 47.93 | |
| Member Payments / Pensions Paid / Mr Erich Brown / Account Based Pension (40.71% Tax Free) | | | | | | |
| 01/07/2022 | Opening Balance | 0.00 | 0.00 | 0.00 | 0.00 | |
| 23/09/2022 | Pension Drawdown - Gross | 0.00 | 50,000.00 | 0.00 | 50,000.00 | |

| 01/01/2023 C | Description Credit Interest Credit Interest | Quantity 0.00 | Debits 0.00 | Credits | Balance | |
|--|---|-------------------------|----------------|---------|-----------|--|
| | | 0.00 | 0.00 | | | |
| | Credit Interest | | | 80.98 | 372.94 | |
| 01/02/2023 C | | 0.00 | 0.00 | 81.31 | 454.25 | |
| 01/03/2023 C | Credit Interest | 0.00 | 0.00 | 54.62 | 508.87 | |
| 01/04/2023 C | Credit Interest | 0.00 | 0.00 | 48.81 | 557.68 | |
| 01/05/2023 C | Credit Interest | 0.00 | 0.00 | 35.77 | 593.45 | |
| 01/06/2023 C | Credit Interest | 0.00 | 0.00 | 56.23 | 649.68 | |
| 30/06/2023 C | Closing Balance | 0.00 | 0.00 | 0.00 | 649.68 | |
| Investment Income / Interest / Cash At Bank / CBA Direct Investment Account | | | | | | |
| 01/07/2022 O | Opening Balance | 0.00 | 0.00 | 0.00 | 0.00 | |
| 01/10/2022 C | Credit Interest | 0.00 | 0.00 | 3.05 | 3.05 | |
| 01/11/2022 C | Credit Interest | 0.00 | 0.00 | 33.94 | 36.99 | |
| 01/12/2022 C | Credit Interest | 0.00 | 0.00 | 8.05 | 45.04 | |
| 01/03/2023 C | Credit Interest | 0.00 | 0.00 | 0.11 | 45.15 | |
| 01/04/2023 C | Credit Interest | 0.00 | 0.00 | 0.84 | 45.99 | |
| 01/05/2023 C | Credit Interest | 0.00 | 0.00 | 0.95 | 46.94 | |
| 01/06/2023 C | Credit Interest | 0.00 | 0.00 | 0.99 | 47.93 | |
| 30/06/2023 C | Closing Balance | 0.00 | 0.00 | 0.00 | 47.93 | |
| Member Payments / Pensions Paid / Mr Erich Brown / Account Based Pension (40.71% Tax Free) | | | | | | |
| 01/07/2022 O | Opening Balance | 0.00 | 0.00 | 0.00 | 0.00 | |
| 23/09/2022 P | Pension Drawdown - Gross | 0.00 | 50,000.00 | 0.00 | 50,000.00 | |



| ate | Description | Quantity | Debits | Credits | Balance |
|-----------|--------------------------|----------|-----------|-----------|-----------|
| 7/02/2023 | Pension Drawdown - Gross | 0.00 | 1,311.21 | 0.00 | 51,311.21 |
| 3/03/2023 | Pension Drawdown - Gross | 0.00 | 500.00 | 0.00 | 51,811.21 |
| 7/03/2023 | Pension Drawdown - Gross | 0.00 | 2,862.83 | 0.00 | 54,674.04 |
| 4/04/2023 | Pension Drawdown - Gross | 0.00 | 306.99 | 0.00 | 54,981.03 |
| 4/04/2023 | Pension Drawdown - Gross | 0.00 | 21,000.00 | 0.00 | 75,981.03 |
| 0/06/2023 | Closing Balance | 0.00 | 0.00 | 0.00 | 75,981.03 |
| 1/07/2022 | Opening Balance | 0.00 | 0.00 | 0.00 | 0.00 |
| 3/09/2022 | Pension Drawdown - Net | 0.00 | 0.00 | 50,000.00 | 50,000.00 |
| 3/09/2022 | Pension Drawdown - Paid | 0.00 | 50,000.00 | 0.00 | 0.00 |
| 7/02/2023 | Pension Drawdown - Net | 0.00 | 0.00 | 1,311.21 | 1,311.21 |
| 7/02/2023 | Pension Drawdown - Paid | 0.00 | 1,311.21 | 0.00 | 0.00 |
| 3/03/2023 | Pension Drawdown - Net | 0.00 | 0.00 | 500.00 | 500.00 |
| 3/03/2023 | Pension Drawdown - Paid | 0.00 | 500.00 | 0.00 | 0.00 |
| 7/03/2023 | Pension Drawdown - Net | 0.00 | 0.00 | 2,862.83 | 2,862.83 |
| 7/03/2023 | Pension Drawdown - Paid | 0.00 | 2,862.83 | 0.00 | 0.00 |
| 4/04/2023 | Pension Drawdown - Net | 0.00 | 0.00 | 306.99 | 306.99 |
| 4/04/2023 | Pension Drawdown - Paid | 0.00 | 306.99 | 0.00 | 0.00 |
| 4/04/2023 | Pension Drawdown - Net | 0.00 | 0.00 | 21,000.00 | 21,000.00 |
| 4/04/2023 | Pension Drawdown - Paid | 0.00 | 21,000.00 | 0.00 | 0.00 |
| 0/06/2023 | Closing Balance | 0.00 | 0.00 | 0.00 | 0.00 |



| Date | Description | Quantity | Debits | Credits | Balance |
|----------------------|---|----------|----------|---------|----------|
| Other Expenses / Acc | ountancy Fee | | | | |
| 01/07/2022 | Opening Balance | 0.00 | 0.00 | 0.00 | 0.00 |
| 08/11/2022 | Transfer to CBA A/c NetBank SMSF Emily Cooper | 0.00 | 1,430.00 | 0.00 | 1,430.00 |
| 30/06/2023 | Closing Balance | 0.00 | 0.00 | 0.00 | 1,430.00 |
| Other Expenses / Act | uarial Fee | | | | |
| 01/07/2022 | Opening Balance | 0.00 | 0.00 | 0.00 | 0.00 |
| 08/11/2022 | Transfer to CBA A/c NetBank SMSF Emily Cooper | 0.00 | 97.90 | 0.00 | 97.90 |
| 30/06/2023 | Closing Balance | 0.00 | 0.00 | 0.00 | 97.90 |
| Other Expenses / Aud | litor Fee | | | | |
| 01/07/2022 | Opening Balance | 0.00 | 0.00 | 0.00 | 0.00 |
| 08/11/2022 | Transfer to CBA A/c NetBank SMSF Emily Cooper | 0.00 | 330.00 | 0.00 | 330.00 |
| 30/06/2023 | Closing Balance | 0.00 | 0.00 | 0.00 | 330.00 |
| Other Expenses / Cas | h At Bank / CBA Direct Investment Accou | unt | | | |
| 01/07/2022 | Opening Balance | 0.00 | 0.00 | 0.00 | 0.00 |
| 20/09/2022 | Unpaid Payment Fee | 0.00 | 5.00 | 0.00 | 5.00 |
| 20/09/2022 | Unpaid Payment Fee | 0.00 | 5.00 | 0.00 | 10.00 |
| 30/06/2023 | Closing Balance | 0.00 | 0.00 | 0.00 | 10.00 |
| Other Expenses / Est | ablishment Fee | | | | |



| Date | Description | Quantity | Debits | Credits | Balance |
|----------------|---|---------------------------|---------------------------------------|---------|----------|
| 01/07/2022 | Opening Balance | 0.00 | 0.00 | 0.00 | 0.00 |
| 24/04/2023 | Transfer To SMSF Australia NetBank Brown SMSF INV-1334 | 0.00 | 538.00 | 0.00 | 538.00 |
| 30/06/2023 | Closing Balance | 0.00 | 0.00 | 0.00 | 538.00 |
| Other Expenses | General Expense | | · · · · · · · · · · · · · · · · · · · | | |
| 01/07/2022 | Opening Balance | 0.00 | 0.00 | 0.00 | 0.00 |
| 08/11/2022 | Transfer to xx1951 NetBank Refund expense | 0.00 | 2,194.50 | 0.00 | 2,194.50 |
| 30/06/2023 | Closing Balance | 0.00 | 0.00 | 0.00 | 2,194.50 |
| Other Expenses | / General Expenses / Wrap/Platform Assets / Int | teractive Brokers (U84776 | 676) | | |
| 01/07/2022 | Opening Balance | 0.00 | 0.00 | 0.00 | 0.00 |
| 30/06/2023 | Interest Paid & Commissions | 0.00 | 99.96 | 0.00 | 99.96 |
| 30/06/2023 | Closing Balance | 0.00 | 0.00 | 0.00 | 99.96 |
| Other Expenses | / Insurance Premium / Units In Unlisted Unit Tru | usts / 1oz Gold Bars | | | |
| 01/07/2022 | Opening Balance | 0.00 | 0.00 | 0.00 | 0.00 |
| 04/07/2022 | DEFT INSURANCE NetBank BPAY 20362 4054728191701997 Pay insurance | 0.00 | 2,507.78 | 0.00 | 2,507.78 |
| 30/06/2023 | Closing Balance | 0.00 | 0.00 | 0.00 | 2,507.78 |
| Other Expenses | Legal Fee | | · · · · · · · · · · · · · · · · · · · | | |
| 01/07/2022 | Opening Balance | 0.00 | 0.00 | 0.00 | 0.00 |
| 24/04/2023 | Transfer To SMSF Australia NetBank Brown SMSF INV-1334 | 0.00 | 1,002.00 | 0.00 | 1,002.00 |
| | | | | | |



| Date | Description | Quantity | Debits | Credits | Balance | | | | |
|-------------------|--|----------|----------|---------|----------|--|--|--|--|
| 30/06/2023 | Closing Balance | 0.00 | 0.00 | 0.00 | 1,002.00 | | | | |
| Investment Losses | nvestment Losses / Realised Capital Losses / Other Assets / AAVECOIN | | | | | | | | |
| 01/07/2022 | Opening Balance | 0.00 | 0.00 | 0.00 | 0.00 | | | | |
| 23/04/2023 | Sell AAVE | 0.00 | 3.08 | 0.00 | 3.08 | | | | |
| 30/06/2023 | Closing Balance | 0.00 | 0.00 | 0.00 | 3.08 | | | | |
| Investment Losses | / Realised Capital Losses / Other Assets / A | Igorand | | | | | | | |
| 01/07/2022 | Opening Balance | 0.00 | 0.00 | 0.00 | 0.00 | | | | |
| 12/11/2022 | Sell ALGO | 0.00 | 1,099.09 | 0.00 | 1,099.09 | | | | |
| 30/06/2023 | Closing Balance | 0.00 | 0.00 | 0.00 | 1,099.09 | | | | |
| Investment Losses | / Realised Capital Losses / Other Assets / C | ardano | | | | | | | |
| 01/07/2022 | Opening Balance | 0.00 | 0.00 | 0.00 | 0.00 | | | | |
| 29/08/2022 | Sell ADA | 0.00 | 203.19 | 0.00 | 203.19 | | | | |
| 19/09/2022 | Sell ADA | 0.00 | 162.98 | 0.00 | 366.17 | | | | |
| 11/10/2022 | Sell ADA | 0.00 | 211.15 | 0.00 | 577.32 | | | | |
| 13/11/2022 | Sell ADA | 0.00 | 392.47 | 0.00 | 969.79 | | | | |
| 23/04/2023 | Sell ADA | 0.00 | 0.00 | 13.22 | 956.57 | | | | |
| 30/06/2023 | Closing Balance | 0.00 | 0.00 | 0.00 | 956.57 | | | | |
| Investment Losses | / Realised Capital Losses / Other Assets / C | artesi | | | | | | | |
| 01/07/2022 | Opening Balance | 0.00 | 0.00 | 0.00 | 0.00 | | | | |
| 10/12/2022 | Sell CTSI for THETA | 0.00 | 8.74 | 0.00 | 8.74 | | | | |
| | | | | | | | | | |



| Date | Description | Quantity | Debits | Credits | Balance | | |
|---|---|----------|--------|---------|---------|--|--|
| 30/06/2023 | Closing Balance | 0.00 | 0.00 | 0.00 | 8.74 | | |
| Investment Losses | Realised Capital Losses / Other Assets / Ch | ainLink | | | | | |
| 01/07/2022 | Opening Balance | 0.00 | 0.00 | 0.00 | 0.00 | | |
| 12/08/2022 | Sell LINK for ETH | 0.00 | 0.00 | 224.63 | 224.63 | | |
| 29/08/2022 | Sell LINK | 0.00 | 526.83 | 0.00 | 302.20 | | |
| 16/09/2022 | Sell LINK | 0.00 | 0.00 | 73.78 | 228.42 | | |
| 19/09/2022 | Sell LINK | 0.00 | 0.00 | 142.68 | 85.74 | | |
| 02/10/2022 | Sell LINK | 0.00 | 74.40 | 0.00 | 160.14 | | |
| 11/10/2022 | Sell LINK | 0.00 | 81.54 | 0.00 | 241.68 | | |
| 10/12/2022 | Sell LINK for NEO | 0.00 | 4.80 | 0.00 | 246.48 | | |
| 30/06/2023 | Closing Balance | 0.00 | 0.00 | 0.00 | 246.48 | | |
| Investment Losses | Realised Capital Losses / Other Assets / Da | igcoin | | | | | |
| 01/07/2022 | Opening Balance | 0.00 | 0.00 | 0.00 | 0.00 | | |
| 29/08/2022 | Sell DAG | 0.00 | 817.98 | 0.00 | 817.98 | | |
| 23/04/2023 | Sell DAG | 0.00 | 38.97 | 0.00 | 856.95 | | |
| 30/06/2023 | Closing Balance | 0.00 | 0.00 | 0.00 | 856.95 | | |
| Investment Losses / Realised Capital Losses / Other Assets / dYdX | | | | | | | |
| 01/07/2022 | Opening Balance | 0.00 | 0.00 | 0.00 | 0.00 | | |
| 29/08/2022 | Sell DYDX | 0.00 | 356.73 | 0.00 | 356.73 | | |
| 23/04/2023 | Sell DYDX | 0.00 | 0.00 | 66.97 | 289.76 | | |
| | | | | | | | |



| Date | Description | Quantity | Debits | Credits | Balance | | | |
|------------------|---|------------------------|--------|---------|---------|--|--|--|
| 30/06/2023 | Closing Balance | 0.00 | 0.00 | 0.00 | 289.76 | | | |
| Investment Losse | es / Realised Capital Losses / Ot | ther Assets / Ethereum | | | | | | |
| 01/07/2022 | Opening Balance | 0.00 | 0.00 | 0.00 | 0.00 | | | |
| 29/08/2022 | Sell ETH | 0.00 | 746.38 | 0.00 | 746.38 | | | |
| 16/09/2022 | Sell ETH | 0.00 | 68.57 | 0.00 | 814.95 | | | |
| 25/09/2022 | Sell ETH | 0.00 | 146.95 | 0.00 | 961.90 | | | |
| 27/04/2023 | Sell ETH | 0.00 | 0.00 | 31.77 | 930.13 | | | |
| 30/06/2023 | Closing Balance | 0.00 | 0.00 | 0.00 | 930.13 | | | |
| Investment Losse | es / Realised Capital Losses / Ot | ther Assets / Fantom | | | | | | |
| 01/07/2022 | Opening Balance | 0.00 | 0.00 | 0.00 | 0.00 | | | |
| 23/04/2023 | Sell FTM | 0.00 | 0.00 | 35.02 | 35.02 | | | |
| 30/06/2023 | Closing Balance | 0.00 | 0.00 | 0.00 | 35.02 | | | |
| Investment Losse | es / Realised Capital Losses / Ot | ther Assets / GAS | | | | | | |
| 01/07/2022 | Opening Balance | 0.00 | 0.00 | 0.00 | 0.00 | | | |
| 24/04/2023 | Sell GAS | 0.00 | 0.00 | 46.41 | 46.41 | | | |
| 30/06/2023 | Closing Balance | 0.00 | 0.00 | 0.00 | 46.41 | | | |
| Investment Losse | Investment Losses / Realised Capital Losses / Other Assets / Hedera | | | | | | | |
| 01/07/2022 | Opening Balance | 0.00 | 0.00 | 0.00 | 0.00 | | | |
| 23/04/2023 | Sell HBAR | 0.00 | 0.00 | 9.03 | 9.03 | | | |
| 30/06/2023 | Closing Balance | 0.00 | 0.00 | 0.00 | 9.03 | | | |
| | | | | | | | | |



| Date | Description | Quantity | Debits | Credits | Balance |
|---------------------|-------------------------------|------------------------|--------|---------|----------|
| Investment Losses / | Realised Capital Losses / Otl | ner Assets / Immutable | | | |
| 01/07/2022 | Opening Balance | 0.00 | 0.00 | 0.00 | 0.00 |
| 29/08/2022 | Sell IMX | 0.00 | 283.91 | 0.00 | 283.91 |
| 23/04/2023 | Sell IMX | 0.00 | 0.00 | 37.26 | 246.65 |
| 30/06/2023 | Closing Balance | 0.00 | 0.00 | 0.00 | 246.65 |
| Investment Losses / | Realised Capital Losses / Otl | ner Assets / Litecoin | | | |
| 01/07/2022 | Opening Balance | 0.00 | 0.00 | 0.00 | 0.00 |
| 19/09/2022 | Sell LTC | 0.00 | 34.25 | 0.00 | 34.25 |
| 10/11/2022 | Sell LTC | 0.00 | 106.59 | 0.00 | 140.84 |
| 23/04/2023 | Sell LTC | 0.00 | 0.00 | 29.34 | 111.50 |
| 30/06/2023 | Closing Balance | 0.00 | 0.00 | 0.00 | 111.50 |
| Investment Losses / | Realised Capital Losses / Otl | ner Assets / Livepeer | | | |
| 01/07/2022 | Opening Balance | 0.00 | 0.00 | 0.00 | 0.00 |
| 10/12/2022 | Sell LPT for RDD | 0.00 | 2.76 | 0.00 | 2.76 |
| 30/06/2023 | Closing Balance | 0.00 | 0.00 | 0.00 | 2.76 |
| Investment Losses / | Realised Capital Losses / Otl | ner Assets / Matic | | | |
| 01/07/2022 | Opening Balance | 0.00 | 0.00 | 0.00 | 0.00 |
| 29/08/2022 | Sell MATIC | 0.00 | 220.86 | 0.00 | 220.86 |
| 10/11/2022 | Sell MATIC | 0.00 | 696.69 | 0.00 | 917.55 |
| 12/11/2022 | Sell MATIC | 0.00 | 264.19 | 0.00 | 1,181.74 |



| Date | Description | Quantity | Debits | Credits | Balance |
|------------------------|--|------------|--------|---------|----------|
| 23/04/2023 | Sell MATIC | 0.00 | 0.00 | 5.01 | 1,176.73 |
| 30/06/2023 | Closing Balance | 0.00 | 0.00 | 0.00 | 1,176.73 |
| Investment Losses / Re | ealised Capital Losses / Other Assets / NE | 0 | | | |
| 01/07/2022 | Opening Balance | 0.00 | 0.00 | 0.00 | 0.00 |
| 23/04/2023 | Sell NEO | 0.00 | 0.00 | 11.52 | 11.52 |
| 30/06/2023 | Closing Balance | 0.00 | 0.00 | 0.00 | 11.52 |
| Investment Losses / Re | ealised Capital Losses / Other Assets / Nu | meraire | | | |
| 01/07/2022 | Opening Balance | 0.00 | 0.00 | 0.00 | 0.00 |
| 24/04/2023 | Sell NMR | 0.00 | 8.62 | 0.00 | 8.62 |
| 30/06/2023 | Closing Balance | 0.00 | 0.00 | 0.00 | 8.62 |
| Investment Losses / Re | ealised Capital Losses / Other Assets / ON | IG Network | | | |
| 01/07/2022 | Opening Balance | 0.00 | 0.00 | 0.00 | 0.00 |
| 23/04/2023 | Sell OMG | 0.00 | 3.09 | 0.00 | 3.09 |
| 30/06/2023 | Closing Balance | 0.00 | 0.00 | 0.00 | 3.09 |
| Investment Losses / Re | ealised Capital Losses / Other Assets / Ox | | | | |
| 01/07/2022 | Opening Balance | 0.00 | 0.00 | 0.00 | 0.00 |
| 10/12/2022 | Sell ZRX for XLM | 0.00 | 48.04 | 0.00 | 48.04 |
| 30/06/2023 | Closing Balance | 0.00 | 0.00 | 0.00 | 48.04 |
| Investment Losses / Re | ealised Capital Losses / Other Assets / Pa | ncakeSwap | | | |
| 01/07/2022 | Opening Balance | 0.00 | 0.00 | 0.00 | 0.00 |



| Date | Description | Quantity | Debits | Credits | Balance |
|-------------------------|---|--------------|--------|---------|---------|
| 23/04/2023 | Sell CAKE | 0.00 | 8.62 | 0.00 | 8.62 |
| 30/06/2023 | Closing Balance | 0.00 | 0.00 | 0.00 | 8.62 |
| Investment Losses / Rea | alised Capital Losses / Other Assets / Po | lkadot | | | |
| 01/07/2022 | Opening Balance | 0.00 | 0.00 | 0.00 | 0.00 |
| 23/04/2023 | Sell DOT | 0.00 | 0.00 | 0.40 | 0.40 |
| 30/06/2023 | Closing Balance | 0.00 | 0.00 | 0.00 | 0.40 |
| Investment Losses / Rea | alised Capital Losses / Other Assets / Qu | ant | | | |
| 01/07/2022 | Opening Balance | 0.00 | 0.00 | 0.00 | 0.00 |
| 23/04/2023 | Sell QNT | 0.00 | 5.11 | 0.00 | 5.11 |
| 30/06/2023 | Closing Balance | 0.00 | 0.00 | 0.00 | 5.11 |
| Investment Losses / Rea | alised Capital Losses / Other Assets / Ra | dicle | | | |
| 01/07/2022 | Opening Balance | 0.00 | 0.00 | 0.00 | 0.00 |
| 13/10/2022 | Sell RAD | 0.00 | 67.20 | 0.00 | 67.20 |
| 23/04/2023 | Sell RAD | 0.00 | 0.28 | 0.00 | 67.48 |
| 30/06/2023 | Closing Balance | 0.00 | 0.00 | 0.00 | 67.48 |
| Investment Losses / Rea | alised Capital Losses / Other Assets / Re | ddcoin | | | |
| 01/07/2022 | Opening Balance | 0.00 | 0.00 | 0.00 | 0.00 |
| 23/04/2023 | Sell RDD | 0.00 | 270.58 | 0.00 | 270.58 |
| 30/06/2023 | Closing Balance | 0.00 | 0.00 | 0.00 | 270.58 |
| Investment Losses / Rea | alised Capital Losses / Other Assets / Re | nder Network | | | |



| Date | Description | Quantity | Debits | Credits | Balance |
|-----------------------|---|----------|--------|---------|---------|
| 01/07/2022 | Opening Balance | 0.00 | 0.00 | 0.00 | 0.00 |
| 03/10/2022 | Sell RNDR | 0.00 | 78.27 | 0.00 | 78.27 |
| 12/11/2022 | Sell RNDR | 0.00 | 24.63 | 0.00 | 102.90 |
| 24/04/2023 | Sell RNDR | 0.00 | 0.00 | 413.94 | 311.04 |
| 30/06/2023 | Closing Balance | 0.00 | 0.00 | 0.00 | 311.04 |
| Investment Losses / R | ealised Capital Losses / Other Assets / Rip | ople | | | |
| 01/07/2022 | Opening Balance | 0.00 | 0.00 | 0.00 | 0.00 |
| 29/08/2022 | Sell XRP | 0.00 | 207.40 | 0.00 | 207.40 |
| 09/11/2022 | Sell XRP | 0.00 | 0.00 | 923.90 | 716.50 |
| 12/11/2022 | Sell XRP | 0.00 | 281.89 | 0.00 | 434.61 |
| 23/04/2023 | Sell XRP | 0.00 | 0.00 | 96.09 | 530.70 |
| 30/06/2023 | Closing Balance | 0.00 | 0.00 | 0.00 | 530.70 |
| Investment Losses / R | ealised Capital Losses / Other Assets / Ru | ine | | | |
| 01/07/2022 | Opening Balance | 0.00 | 0.00 | 0.00 | 0.00 |
| 23/04/2023 | Sell RUNE | 0.00 | 20.22 | 0.00 | 20.22 |
| 30/06/2023 | Closing Balance | 0.00 | 0.00 | 0.00 | 20.22 |
| Investment Losses / R | ealised Capital Losses / Other Assets / SH | IIBCOIN | | | |
| 01/07/2022 | Opening Balance | 0.00 | 0.00 | 0.00 | 0.00 |
| 17/09/2022 | Sell SHIB | 0.00 | 120.74 | 0.00 | 120.74 |
| 30/06/2023 | Closing Balance | 0.00 | 0.00 | 0.00 | 120.74 |

| Date | Description | Quantity | Debits | Credits | Balance |
|---------------------|--|----------|--------|---------|---------|
| 01/07/2022 | Opening Balance | 0.00 | 0.00 | 0.00 | 0.00 |
| 03/10/2022 | Sell RNDR | 0.00 | 78.27 | 0.00 | 78.27 |
| 12/11/2022 | Sell RNDR | 0.00 | 24.63 | 0.00 | 102.90 |
| 24/04/2023 | Sell RNDR | 0.00 | 0.00 | 413.94 | 311.04 |
| 30/06/2023 | Closing Balance | 0.00 | 0.00 | 0.00 | 311.04 |
| Investment Losses / | Realised Capital Losses / Other Assets / Rij | ople | | | |
| 01/07/2022 | Opening Balance | 0.00 | 0.00 | 0.00 | 0.00 |
| 29/08/2022 | Sell XRP | 0.00 | 207.40 | 0.00 | 207.40 |
| 09/11/2022 | Sell XRP | 0.00 | 0.00 | 923.90 | 716.50 |
| 12/11/2022 | Sell XRP | 0.00 | 281.89 | 0.00 | 434.61 |
| 23/04/2023 | Sell XRP | 0.00 | 0.00 | 96.09 | 530.70 |
| 30/06/2023 | Closing Balance | 0.00 | 0.00 | 0.00 | 530.70 |
| Investment Losses / | Realised Capital Losses / Other Assets / Ru | ine | | | |
| 01/07/2022 | Opening Balance | 0.00 | 0.00 | 0.00 | 0.00 |
| 23/04/2023 | Sell RUNE | 0.00 | 20.22 | 0.00 | 20.22 |
| 30/06/2023 | Closing Balance | 0.00 | 0.00 | 0.00 | 20.22 |
| Investment Losses / | Realised Capital Losses / Other Assets / SH | IIBCOIN | | | |
| 01/07/2022 | Opening Balance | 0.00 | 0.00 | 0.00 | 0.00 |
| 17/09/2022 | Sell SHIB | 0.00 | 120.74 | 0.00 | 120.74 |
| 30/06/2023 | Closing Balance | 0.00 | 0.00 | 0.00 | 120.74 |

| Date | Description | Quantity | Debits | Credits | Balance |
|---------------------|--|----------|--------|---------|---------|
| 01/07/2022 | Opening Balance | 0.00 | 0.00 | 0.00 | 0.00 |
| 03/10/2022 | Sell RNDR | 0.00 | 78.27 | 0.00 | 78.27 |
| 12/11/2022 | Sell RNDR | 0.00 | 24.63 | 0.00 | 102.90 |
| 24/04/2023 | Sell RNDR | 0.00 | 0.00 | 413.94 | 311.04 |
| 30/06/2023 | Closing Balance | 0.00 | 0.00 | 0.00 | 311.04 |
| Investment Losses / | Realised Capital Losses / Other Assets / Rij | ople | | | |
| 01/07/2022 | Opening Balance | 0.00 | 0.00 | 0.00 | 0.00 |
| 29/08/2022 | Sell XRP | 0.00 | 207.40 | 0.00 | 207.40 |
| 09/11/2022 | Sell XRP | 0.00 | 0.00 | 923.90 | 716.50 |
| 12/11/2022 | Sell XRP | 0.00 | 281.89 | 0.00 | 434.61 |
| 23/04/2023 | Sell XRP | 0.00 | 0.00 | 96.09 | 530.70 |
| 30/06/2023 | Closing Balance | 0.00 | 0.00 | 0.00 | 530.70 |
| Investment Losses / | Realised Capital Losses / Other Assets / Ru | ine | | | |
| 01/07/2022 | Opening Balance | 0.00 | 0.00 | 0.00 | 0.00 |
| 23/04/2023 | Sell RUNE | 0.00 | 20.22 | 0.00 | 20.22 |
| 30/06/2023 | Closing Balance | 0.00 | 0.00 | 0.00 | 20.22 |
| Investment Losses / | Realised Capital Losses / Other Assets / SH | IIBCOIN | | | |
| 01/07/2022 | Opening Balance | 0.00 | 0.00 | 0.00 | 0.00 |
| 17/09/2022 | Sell SHIB | 0.00 | 120.74 | 0.00 | 120.74 |
| 30/06/2023 | Closing Balance | 0.00 | 0.00 | 0.00 | 120.74 |

| Date | Description | Quantity | Debits | Credits | Balance |
|-------------------|------------------------------------|----------------------|--------|---------|---------|
| 01/07/2022 | Opening Balance | 0.00 | 0.00 | 0.00 | 0.00 |
| 03/10/2022 | Sell RNDR | 0.00 | 78.27 | 0.00 | 78.27 |
| 12/11/2022 | Sell RNDR | 0.00 | 24.63 | 0.00 | 102.90 |
| 24/04/2023 | Sell RNDR | 0.00 | 0.00 | 413.94 | 311.04 |
| 30/06/2023 | Closing Balance | 0.00 | 0.00 | 0.00 | 311.04 |
| Investment Losses | s / Realised Capital Losses / Othe | er Assets / Ripple | | | |
| 01/07/2022 | Opening Balance | 0.00 | 0.00 | 0.00 | 0.00 |
| 29/08/2022 | Sell XRP | 0.00 | 207.40 | 0.00 | 207.40 |
| 09/11/2022 | Sell XRP | 0.00 | 0.00 | 923.90 | 716.50 |
| 12/11/2022 | Sell XRP | 0.00 | 281.89 | 0.00 | 434.61 |
| 23/04/2023 | Sell XRP | 0.00 | 0.00 | 96.09 | 530.70 |
| 30/06/2023 | Closing Balance | 0.00 | 0.00 | 0.00 | 530.70 |
| Investment Losses | s / Realised Capital Losses / Othe | er Assets / Rune | | | |
| 01/07/2022 | Opening Balance | 0.00 | 0.00 | 0.00 | 0.00 |
| 23/04/2023 | Sell RUNE | 0.00 | 20.22 | 0.00 | 20.22 |
| 30/06/2023 | Closing Balance | 0.00 | 0.00 | 0.00 | 20.22 |
| Investment Losses | s / Realised Capital Losses / Othe | er Assets / SHIBCOIN | | | |
| 01/07/2022 | Opening Balance | 0.00 | 0.00 | 0.00 | 0.00 |
| 17/09/2022 | Sell SHIB | 0.00 | 120.74 | 0.00 | 120.74 |
| 30/06/2023 | Closing Balance | 0.00 | 0.00 | 0.00 | 120.74 |



| | | Quantity | Debits | Credits | | | | | |
|---------------------------|---|-----------|--------|---------|---------|--|--|--|--|
| Investment Losses / Reali | | | | Credits | Balance | | | | |
| | Investment Losses / Realised Capital Losses / Other Assets / Solana | | | | | | | | |
| 01/07/2022 Op | pening Balance | 0.00 | 0.00 | 0.00 | 0.00 | | | | |
| 29/08/2022 Se | ell SOL | 0.00 | 359.23 | 0.00 | 359.23 | | | | |
| 23/04/2023 Se | ell SOL | 0.00 | 1.55 | 0.00 | 360.78 | | | | |
| 30/06/2023 CI | losing Balance | 0.00 | 0.00 | 0.00 | 360.78 | | | | |
| Investment Losses / Reali | ised Capital Losses / Other Assets / SS | V Network | | | | | | | |
| 01/07/2022 Or | pening Balance | 0.00 | 0.00 | 0.00 | 0.00 | | | | |
| 17/09/2022 Se | ell SSV | 0.00 | 284.76 | 0.00 | 284.76 | | | | |
| 30/06/2023 CI | losing Balance | 0.00 | 0.00 | 0.00 | 284.76 | | | | |
| Investment Losses / Reali | ised Capital Losses / Other Assets / Ste | llar | | | | | | | |
| 01/07/2022 Or | pening Balance | 0.00 | 0.00 | 0.00 | 0.00 | | | | |
| 29/08/2022 Se | ell XLM | 0.00 | 175.19 | 0.00 | 175.19 | | | | |
| 13/10/2022 Se | ell XLM | 0.00 | 378.25 | 0.00 | 553.44 | | | | |
| 23/04/2023 Se | ell XLM | 0.00 | 0.00 | 0.81 | 552.63 | | | | |
| 30/06/2023 CI | losing Balance | 0.00 | 0.00 | 0.00 | 552.63 | | | | |
| Investment Losses / Reali | ised Capital Losses / Other Assets / Sys | scoin | | | | | | | |
| 01/07/2022 Or | pening Balance | 0.00 | 0.00 | 0.00 | 0.00 | | | | |
| 23/04/2023 Se | ell SYS | 0.00 | 0.00 | 12.07 | 12.07 | | | | |
| 30/06/2023 CI | losing Balance | 0.00 | 0.00 | 0.00 | 12.07 | | | | |
| Investment Losses / Reali | ised Capital Losses / Other Assets / Ter | ra 2.0 | | | | | | | |



| Date | Description | Quantity | Debits | Credits | Balance |
|---------------------|------------------------------------|--------------------|----------|---------|----------|
| 01/07/2022 | Opening Balance | 0.00 | 0.00 | 0.00 | 0.00 |
| 27/04/2023 | Sell LUNA2 | 0.00 | 0.00 | 2.74 | 2.74 |
| 30/06/2023 | Closing Balance | 0.00 | 0.00 | 0.00 | 2.74 |
| Investment Losses / | Realised Capital Losses / Other As | ssets / The Graph | | | |
| 01/07/2022 | Opening Balance | 0.00 | 0.00 | 0.00 | 0.00 |
| 23/04/2023 | Sell GRT | 0.00 | 0.00 | 37.64 | 37.64 |
| 30/06/2023 | Closing Balance | 0.00 | 0.00 | 0.00 | 37.64 |
| Investment Losses / | Realised Capital Losses / Other As | ssets / Theta | | | |
| 01/07/2022 | Opening Balance | 0.00 | 0.00 | 0.00 | 0.00 |
| 12/09/2022 | Sell THETA | 0.00 | 16.64 | 0.00 | 16.64 |
| 16/09/2022 | Sell THETA | 0.00 | 1,909.90 | 0.00 | 1,926.54 |
| 19/09/2022 | Sell THETA | 0.00 | 747.20 | 0.00 | 2,673.74 |
| 02/10/2022 | Sell THETA | 0.00 | 508.30 | 0.00 | 3,182.04 |
| 13/10/2022 | Sell THETA | 0.00 | 918.11 | 0.00 | 4,100.15 |
| 12/11/2022 | Sell THETA | 0.00 | 341.23 | 0.00 | 4,441.38 |
| 24/04/2023 | Sell THETA | 0.00 | 249.77 | 0.00 | 4,691.15 |
| 30/06/2023 | Closing Balance | 0.00 | 0.00 | 0.00 | 4,691.15 |
| Investment Losses / | Realised Capital Losses / Other As | ssets / Theta Fuel | | | |
| 01/07/2022 | Opening Balance | 0.00 | 0.00 | 0.00 | 0.00 |
| 12/09/2022 | Sell TFUEL | 0.00 | 0.33 | 0.00 | 0.33 |



| Date | Description | Quantity | Debits | Credits | Balance |
|-----------------------|---|-------------|--------|---------|----------|
| 16/09/2022 | Sell TFUEL | 0.00 | 9.25 | 0.00 | 9.58 |
| 19/09/2022 | Sell TFUEL | 0.00 | 784.12 | 0.00 | 793.70 |
| 03/10/2022 | Sell TFUEL | 0.00 | 90.78 | 0.00 | 884.48 |
| 10/11/2022 | Sell TFUEL | 0.00 | 331.36 | 0.00 | 1,215.84 |
| 27/04/2023 | Sell TFUEL | 0.00 | 0.00 | 101.33 | 1,114.51 |
| 30/06/2023 | Closing Balance | 0.00 | 0.00 | 0.00 | 1,114.51 |
| Investment Losses / F | Realised Capital Losses / Other Assets / Tr | ueFi | | | |
| 01/07/2022 | Opening Balance | 0.00 | 0.00 | 0.00 | 0.00 |
| 23/04/2023 | Sell TRU | 0.00 | 0.00 | 40.97 | 40.97 |
| 30/06/2023 | Closing Balance | 0.00 | 0.00 | 0.00 | 40.97 |
| Investment Losses / F | Realised Capital Losses / Other Assets / Ur | niswap | | | |
| 01/07/2022 | Opening Balance | 0.00 | 0.00 | 0.00 | 0.00 |
| 23/04/2023 | Sell UNI | 0.00 | 32.34 | 0.00 | 32.34 |
| 30/06/2023 | Closing Balance | 0.00 | 0.00 | 0.00 | 32.34 |
| Investment Losses / F | Realised Capital Losses / Other Assets / Ve | Chain Token | | | |
| 01/07/2022 | Opening Balance | 0.00 | 0.00 | 0.00 | 0.00 |
| 23/04/2023 | Sell VET | 0.00 | 0.00 | 4.05 | 4.05 |
| 30/06/2023 | Closing Balance | 0.00 | 0.00 | 0.00 | 4.05 |
| Investment Losses / F | Realised Capital Losses / Other Assets / Ve | Thor | | | |
| 01/07/2022 | Opening Balance | 0.00 | 0.00 | 0.00 | 0.00 |



| Date | Description | Quantity | Debits | Credits | Balance | | |
|---|---|-----------|--------|---------|---------|--|--|
| 23/04/2023 | Sell VTHO | 0.00 | 0.00 | 0.53 | 0.53 | | |
| 30/06/2023 | Closing Balance | 0.00 | 0.00 | 0.00 | 0.53 | | |
| Investment Losses / F | Realised Capital Losses / Other Assets / XD | C Network | | | | | |
| 01/07/2022 | Opening Balance | 0.00 | 0.00 | 0.00 | 0.00 | | |
| 10/12/2022 | Sell XDC for RDD | 0.00 | 2.31 | 0.00 | 2.31 | | |
| 30/06/2023 | Closing Balance | 0.00 | 0.00 | 0.00 | 2.31 | | |
| Investment Losses / Realised Capital Losses / Other Assets / Zilliqa | | | | | | | |
| 01/07/2022 | Opening Balance | 0.00 | 0.00 | 0.00 | 0.00 | | |
| 19/09/2022 | Sell ZIL | 0.00 | 142.66 | 0.00 | 142.66 | | |
| 23/04/2023 | Sell ZIL | 0.00 | 0.00 | 98.21 | 44.45 | | |
| 30/06/2023 | Closing Balance | 0.00 | 0.00 | 0.00 | 44.45 | | |
| Investment Losses / F | Realised Capital Losses / Boss Energy Limi | ited | | | | | |
| 01/07/2022 | Opening Balance | 0.00 | 0.00 | 0.00 | 0.00 | | |
| 26/09/2022 | Listed Security Sale | 0.00 | 0.00 | 760.10 | 760.10 | | |
| 30/06/2023 | Closing Balance | 0.00 | 0.00 | 0.00 | 760.10 | | |
| Investment Losses / F | Realised Capital Losses / Centrex Limited | · | | | | | |
| 01/07/2022 | Opening Balance | 0.00 | 0.00 | 0.00 | 0.00 | | |
| 14/09/2022 | Listed Security Sale | 0.00 | 0.00 | 13.62 | 13.62 | | |
| 30/06/2023 | Closing Balance | 0.00 | 0.00 | 0.00 | 13.62 | | |
| nvestment Losses / Realised Capital Losses / Costa Group Holdings Limited | | | | | | | |

| Date | Description | Quantity | Debits | Credits | Balance |
|-----------------|---------------------------------------|------------------------|----------|---------|----------|
| 01/07/2022 | Opening Balance | 0.00 | 0.00 | 0.00 | 0.00 |
| 22/07/2022 | Listed Security Sale | 0.00 | 29.90 | 0.00 | 29.90 |
| 30/06/2023 | Closing Balance | 0.00 | 0.00 | 0.00 | 29.90 |
| Investment Loss | es / Realised Capital Losses / Ocea | nagold Corporation | | | |
| 01/07/2022 | Opening Balance | 0.00 | 0.00 | 0.00 | 0.00 |
| 15/08/2022 | Listed Security Sale | 0.00 | 1,279.90 | 0.00 | 1,279.90 |
| 30/06/2023 | Closing Balance | 0.00 | 0.00 | 0.00 | 1,279.90 |
| Investment Loss | es / Realised Capital Losses / Palad | in Energy Limited | | | |
| 01/07/2022 | Opening Balance | 0.00 | 0.00 | 0.00 | 0.00 |
| 23/09/2022 | Listed Security Sale | 0.00 | 200.50 | 0.00 | 200.50 |
| 30/06/2023 | Closing Balance | 0.00 | 0.00 | 0.00 | 200.50 |
| Investment Loss | es / Realised Capital Losses / Regis | Resources Limited | | | |
| 01/07/2022 | Opening Balance | 0.00 | 0.00 | 0.00 | 0.00 |
| 30/08/2022 | Listed Security Sale | 0.00 | 104.91 | 0.00 | 104.91 |
| 15/09/2022 | Listed Security Sale | 0.00 | 7.36 | 0.00 | 112.27 |
| 30/06/2023 | Closing Balance | 0.00 | 0.00 | 0.00 | 112.27 |
| Investment Loss | es / Realised Capital Losses / Silver | Lake Resources Limited | | | |
| 01/07/2022 | Opening Balance | 0.00 | 0.00 | 0.00 | 0.00 |
| 30/08/2022 | Listed Security Sale | 0.00 | 329.62 | 0.00 | 329.62 |
| 15/09/2022 | Listed Security Sale | 0.00 | 166.85 | 0.00 | 496.47 |
| | | | | | |

| Date | Description | Quantity | Debits | Credits | Balance |
|-------------------|---|--------------|----------|---------|----------|
| 30/06/2023 | Closing Balance | 0.00 | 0.00 | 0.00 | 496.47 |
| Investment Losses | / Realised Capital Losses / SSR Mining Inc. | | | | |
| 01/07/2022 | Opening Balance | 0.00 | 0.00 | 0.00 | 0.00 |
| 30/08/2022 | Listed Security Sale | 0.00 | 66.55 | 0.00 | 66.55 |
| 08/09/2022 | Listed Security Sale | 0.00 | 1,605.96 | 0.00 | 1,672.51 |
| 14/09/2022 | Listed Security Sale | 0.00 | 213.34 | 0.00 | 1,885.85 |
| 30/06/2023 | Closing Balance | 0.00 | 0.00 | 0.00 | 1,885.85 |
| Investment Losses | / Realised Capital Losses / Tulla Resources | PLC | | | |
| 01/07/2022 | Opening Balance | 0.00 | 0.00 | 0.00 | 0.00 |
| 30/08/2022 | Listed Security Sale | 0.00 | 125.18 | 0.00 | 125.18 |
| 31/08/2022 | Listed Security Sale | 0.00 | 196.05 | 0.00 | 321.23 |
| 01/09/2022 | Listed Security Sale | 0.00 | 4.31 | 0.00 | 325.54 |
| 06/09/2022 | Listed Security Sale | 0.00 | 83.78 | 0.00 | 409.32 |
| 15/09/2022 | Listed Security Sale | 0.00 | 120.46 | 0.00 | 529.78 |
| 30/06/2023 | Closing Balance | 0.00 | 0.00 | 0.00 | 529.78 |
| Investment Losses | / Realised Capital Losses / Westgold Resou | rces Limited | | | |
| 01/07/2022 | Opening Balance | 0.00 | 0.00 | 0.00 | 0.00 |
| 26/08/2022 | Listed Security Sale | 0.00 | 2,768.54 | 0.00 | 2,768.54 |
| 31/08/2022 | Listed Security Sale | 0.00 | 610.91 | 0.00 | 3,379.45 |
| 14/09/2022 | Listed Security Sale | 0.00 | 374.94 | 0.00 | 3,754.39 |
| | | | | | |



| Date | Description | Quantity | Debits | Credits | Balance |
|-------------------|--------------------------------|---|--------------------------------|------------------|----------|
| 30/06/2023 | Closing Balance | 0.00 | 0.00 | 0.00 | 3,754.39 |
| Investment Losses | / Realised Capital Losses / Su | Indry Assets / Coinspot Cash Account | | | |
| 01/07/2022 | Opening Balance | 0.00 | 0.00 | 0.00 | 0.00 |
| 30/06/2023 | Realised gain | 0.00 | 0.00 | 0.03 | 0.03 |
| 30/06/2023 | Closing Balance | 0.00 | 0.00 | 0.00 | 0.03 |
| Investment Losses | / Realised Capital Losses / Ur | nits In Listed Unit Trusts / Betashares Cru | Ide Oil Index Etf-Currency Hed | dged (Synthetic) | |
| 01/07/2022 | Opening Balance | 0.00 | 0.00 | 0.00 | 0.00 |
| 15/09/2022 | Listed Security Sale | 0.00 | 299.90 | 0.00 | 299.90 |
| 30/06/2023 | Closing Balance | 0.00 | 0.00 | 0.00 | 299.90 |
| Investment Losses | / Realised Capital Losses / Ur | nits In Listed Unit Trusts / Betashares Gol | Id Bullion ETF - Currency Hed | ged | |
| 01/07/2022 | Opening Balance | 0.00 | 0.00 | 0.00 | 0.00 |
| 15/09/2022 | Listed Security Sale | 0.00 | 1,255.94 | 0.00 | 1,255.94 |
| 30/06/2023 | Closing Balance | 0.00 | 0.00 | 0.00 | 1,255.94 |
| Investment Losses | / Realised Capital Losses / Ur | nits In Listed Unit Trusts / Global X Ultra S | Short Nasdaq 100 Hedge Fund | | |
| 01/07/2022 | Opening Balance | 0.00 | 0.00 | 0.00 | 0.00 |
| 15/09/2022 | Listed Security Sale | 0.00 | 649.90 | 0.00 | 649.90 |
| 30/06/2023 | Closing Balance | 0.00 | 0.00 | 0.00 | 649.90 |
| Investment Losses | / Realised Capital Losses / Ur | nits In Listed Unit Trusts / Vaneck Austral | ian Resources ETF | | |
| 01/07/2022 | Opening Balance | 0.00 | 0.00 | 0.00 | 0.00 |
| 26/09/2022 | Listed Security Sale | 0.00 | 304.90 | 0.00 | 304.90 |
| | | | | | |



| Date | Description | Quantity | Debits | Credits | Balance |
|-------------------|--|--------------------|----------|----------|----------|
| 30/06/2023 | Closing Balance | 0.00 | 0.00 | 0.00 | 304.90 |
| Investment Loss | es / Realised Capital Losses / Interactive B | Brokers (U8477676) | | | |
| 01/07/2022 | Opening Balance | 0.00 | 0.00 | 0.00 | 0.00 |
| 30/06/2023 | Realised Gain - balancing figure | 0.00 | 0.00 | 608.03 | 608.03 |
| 30/06/2023 | Realised Loss | 0.00 | 7,448.88 | 0.00 | 6,840.85 |
| 30/06/2023 | Closing Balance | 0.00 | 0.00 | 0.00 | 6,840.85 |
| Income Tax Expe | ense / Excessive Foreign Tax Credit Writed | off Expense | | | |
| 01/07/2022 | Opening Balance | 0.00 | 0.00 | 0.00 | 0.00 |
| 30/06/2023 | Excessive foreign tax credit written off | 0.00 | 6.54 | 0.00 | 6.54 |
| 30/06/2023 | Closing Balance | 0.00 | 0.00 | 0.00 | 6.54 |
| Investments - AA | AVECOIN | | | | |
| 01/07/2022 | Opening Balance | 0.00 | 0.00 | 0.00 | 0.00 |
| 15/01/2023 | Buy AAVE | 0.45 | 50.00 | 0.00 | 50.00 |
| 23/04/2023 | Sell AAVE | -0.45 | 0.00 | 50.00 | 0.00 |
| 30/06/2023 | Closing Balance | 0.00 | 0.00 | 0.00 | 0.00 |
| Investments - Alg | gorand | | | | |
| 01/07/2022 | Opening Balance | 0.00 | 0.00 | 0.00 | 0.00 |
| 31/10/2022 | Buy ALGO | 6,431.80 | 3,900.00 | 0.00 | 3,900.00 |
| 12/11/2022 | Sell ALGO | -6,431.80 | 0.00 | 3,900.00 | 0.00 |
| 30/06/2023 | Closing Balance | 0.00 | 0.00 | 0.00 | 0.00 |



| Date | Description | Quantity | Debits | Credits | Balance | | | |
|-----------------------|----------------------|-----------|----------|----------|----------|--|--|--|
| Investments - Cardano | nvestments - Cardano | | | | | | | |
| 01/07/2022 | Opening Balance | 0.00 | 0.00 | 0.00 | 0.00 | | | |
| 31/07/2022 | Buy ADA | 1,274.90 | 1,000.00 | 0.00 | 1,000.00 | | | |
| 29/08/2022 | Sell ADA | -1,274.90 | 0.00 | 1,000.00 | 0.00 | | | |
| 16/09/2022 | Buy ADA | 113.50 | 80.15 | 0.00 | 80.15 | | | |
| 16/09/2022 | Buy ADA | 1,406.40 | 992.68 | 0.00 | 1,072.83 | | | |
| 16/09/2022 | Buy ADA | 2,258.24 | 1,597.20 | 0.00 | 2,670.03 | | | |
| 19/09/2022 | Sell ADA | -3,778.14 | 0.00 | 2,670.03 | 0.00 | | | |
| 21/09/2022 | Buy ADA | 2,828.60 | 2,000.00 | 0.00 | 2,000.00 | | | |
| 01/10/2022 | Buy ADA | 526.86 | 369.60 | 0.00 | 2,369.60 | | | |
| 11/10/2022 | Sell ADA | -3,350.00 | 0.00 | 2,365.77 | 3.83 | | | |
| 11/11/2022 | Buy ADA | 4,263.05 | 2,500.00 | 0.00 | 2,503.83 | | | |
| 13/11/2022 | Sell ADA | -4,268.51 | 0.00 | 2,503.83 | 0.00 | | | |
| 15/01/2023 | Buy ADA | 194.59 | 100.00 | 0.00 | 100.00 | | | |
| 23/04/2023 | Sell ADA | -194.59 | 0.00 | 100.00 | 0.00 | | | |
| 30/06/2023 | Closing Balance | 0.00 | 0.00 | 0.00 | 0.00 | | | |
| Investments - Cartesi | | | | | | | | |
| 01/07/2022 | Opening Balance | 0.00 | 0.00 | 0.00 | 0.00 | | | |
| 12/09/2022 | Buy Cartesi | 190.65 | 44.37 | 0.00 | 44.37 | | | |
| 10/12/2022 | Sell CTSI for THETA | -190.00 | 0.00 | 44.22 | 0.15 | | | |

| Date | Description | Quantity | Debits | Credits | Balance |
|-----------------------|-------------------------|----------|----------|----------|----------|
| 30/06/2023 | Market Value Adjustment | 0.00 | 0.00 | 0.01 | 0.14 |
| 30/06/2023 | Closing Balance | 0.65 | 0.00 | 0.00 | 0.14 |
| Investments - Celo | | | | | |
| 01/07/2022 | Opening Balance | 0.59 | 0.00 | 0.00 | 0.71 |
| 30/06/2023 | Market Value Adjustment | 0.00 | 0.00 | 0.33 | 0.38 |
| 30/06/2023 | Closing Balance | 0.59 | 0.00 | 0.00 | 0.38 |
| Investments - ChainLi | nk | | | | |
| 01/07/2022 | Opening Balance | 0.03 | 0.00 | 0.00 | 0.29 |
| 29/07/2022 | Buy LINK | 440.53 | 5,000.00 | 0.00 | 5,000.29 |
| 12/08/2022 | Sell LINK for ETH | -200.00 | 0.00 | 2,270.78 | 2,729.51 |
| 29/08/2022 | Sell LINK | -240.56 | 0.00 | 2,730.37 | 0.86 |
| 30/08/2022 | Buy LINK | 293.83 | 3,000.00 | 0.00 | 2,999.14 |
| 16/09/2022 | Sell LINK | -90.00 | 0.00 | 918.90 | 2,080.24 |
| 19/09/2022 | Sell LINK | -203.83 | 0.00 | 2,081.10 | 0.86 |
| 01/10/2022 | Buy LINK | 81.17 | 1,000.00 | 0.00 | 999.14 |
| 02/10/2022 | Sell LINK | -80.00 | 0.00 | 985.60 | 13.54 |
| 05/10/2022 | Buy LINK | 80.84 | 1,000.00 | 0.00 | 1,013.54 |
| 11/10/2022 | Sell LINK | -80.00 | 0.00 | 989.54 | 24.00 |
| 10/12/2022 | Sell LINK for NEO | -2.00 | 0.00 | 24.74 | 0.74 |
| 30/06/2023 | Market Value Adjustment | 0.00 | 0.83 | 0.00 | 0.09 |



| Date | Description | Quantity | Debits | Credits | Balance | | | |
|--------------------|----------------------|------------|----------|----------|----------|--|--|--|
| 30/06/2023 | Closing Balance | 0.01 | 0.00 | 0.00 | 0.09 | | | |
| Investments - Dago | nvestments - Dagcoin | | | | | | | |
| 01/07/2022 | Opening Balance | 0.00 | 0.00 | 0.00 | 0.00 | | | |
| 31/07/2022 | Buy DAG | 6,051.07 | 1,000.00 | 0.00 | 1,000.00 | | | |
| 13/08/2022 | Buy DAG | 6,010.52 | 1,000.00 | 0.00 | 2,000.00 | | | |
| 29/08/2022 | Sell DAG | -12,061.59 | 0.00 | 2,000.00 | 0.00 | | | |
| 15/01/2023 | Buy DAG | 2,743.75 | 200.00 | 0.00 | 200.00 | | | |
| 23/04/2023 | Sell DAG | -2,743.75 | 0.00 | 200.00 | 0.00 | | | |
| 30/06/2023 | Closing Balance | 0.00 | 0.00 | 0.00 | 0.00 | | | |
| Investments - dYd) | K | | | | | | | |
| 01/07/2022 | Opening Balance | 0.00 | 0.00 | 0.00 | 0.00 | | | |
| 13/08/2022 | Buy DYDX | 292.40 | 1,000.00 | 0.00 | 1,000.00 | | | |
| 29/08/2022 | Sell DYDX | -292.40 | 0.00 | 1,000.00 | 0.00 | | | |
| 15/01/2023 | Buy DYDX | 45.25 | 100.00 | 0.00 | 100.00 | | | |
| 23/04/2023 | Sell DYDX | -45.25 | 0.00 | 100.00 | 0.00 | | | |
| 30/06/2023 | Closing Balance | 0.00 | 0.00 | 0.00 | 0.00 | | | |
| Investments - Ethe | reum | | | | | | | |
| 01/07/2022 | Opening Balance | 0.00 | 0.00 | 0.00 | 0.54 | | | |
| 08/08/2022 | Buy ETH | 0.40 | 1,024.30 | 0.00 | 1,024.84 | | | |
| 12/08/2022 | Sell LINK for ETH | 0.92 | 2,495.41 | 0.00 | 3,520.25 | | | |
| | | | | | | | | |

| Date | Description | Quantity | Debits | Credits | Balance |
|-------------------|-------------------------|----------|----------|----------|----------|
| 29/08/2022 | Sell ETH | -1.32 | 0.00 | 3,521.32 | 1.07 |
| 30/08/2022 | Buy ETH | 0.43 | 1,000.00 | 0.00 | 998.93 |
| 16/09/2022 | Sell ETH | -0.43 | 0.00 | 1,000.00 | 1.07 |
| 24/09/2022 | Buy ETH | 1.24 | 2,606.41 | 0.00 | 2,605.34 |
| 25/09/2022 | Sell ETH | -1.20 | 0.00 | 2,516.55 | 88.79 |
| 27/04/2023 | Sell ETH | -0.04 | 0.00 | 89.86 | 1.07 |
| 30/06/2023 | Market Value Adjustment | 0.00 | 1.07 | 0.00 | 0.00 |
| 30/06/2023 | Closing Balance | 0.00 | 0.00 | 0.00 | 0.00 |
| Investments - Far | ntom | | | | |
| 01/07/2022 | Opening Balance | 0.00 | 0.00 | 0.00 | 0.00 |
| 15/01/2023 | Buy FTM | 211.07 | 100.00 | 0.00 | 100.00 |
| 23/04/2023 | Sell FTM | -211.07 | 0.00 | 100.00 | 0.00 |
| 30/06/2023 | Closing Balance | 0.00 | 0.00 | 0.00 | 0.00 |
| Investments - GA | S | | | | |
| 01/07/2022 | Opening Balance | 0.00 | 0.00 | 0.00 | 0.00 |
| 01/07/2022 | Non Cash Acquisition | 0.02 | 0.00 | 0.00 | 0.00 |
| 26/01/2023 | Buy GAS | 33.30 | 139.32 | 0.00 | 139.32 |
| 26/01/2023 | Buy GAS | 66.60 | 278.67 | 0.00 | 417.99 |
| 15/02/2023 | GAS Credit | 0.02 | 0.12 | 0.00 | 418.11 |
| 28/03/2023 | GAS Credit | 0.02 | 0.13 | 0.00 | 418.24 |
| | | | | | |

| Date | Description | Quantity | Debits | Credits | Balance |
|---------------------|-------------------------|----------|----------|----------|----------|
| 29/08/2022 | Sell ETH | -1.32 | 0.00 | 3,521.32 | 1.07 |
| 30/08/2022 | Buy ETH | 0.43 | 1,000.00 | 0.00 | 998.93 |
| 16/09/2022 | Sell ETH | -0.43 | 0.00 | 1,000.00 | 1.07 |
| 24/09/2022 | Buy ETH | 1.24 | 2,606.41 | 0.00 | 2,605.34 |
| 25/09/2022 | Sell ETH | -1.20 | 0.00 | 2,516.55 | 88.79 |
| 27/04/2023 | Sell ETH | -0.04 | 0.00 | 89.86 | 1.07 |
| 30/06/2023 | Market Value Adjustment | 0.00 | 1.07 | 0.00 | 0.00 |
| 30/06/2023 | Closing Balance | 0.00 | 0.00 | 0.00 | 0.00 |
| Investments - Fanto | m | | | | |
| 01/07/2022 | Opening Balance | 0.00 | 0.00 | 0.00 | 0.00 |
| 15/01/2023 | Buy FTM | 211.07 | 100.00 | 0.00 | 100.00 |
| 23/04/2023 | Sell FTM | -211.07 | 0.00 | 100.00 | 0.00 |
| 30/06/2023 | Closing Balance | 0.00 | 0.00 | 0.00 | 0.00 |
| Investments - GAS | | | | | |
| 01/07/2022 | Opening Balance | 0.00 | 0.00 | 0.00 | 0.00 |
| 01/07/2022 | Non Cash Acquisition | 0.02 | 0.00 | 0.00 | 0.00 |
| 26/01/2023 | Buy GAS | 33.30 | 139.32 | 0.00 | 139.32 |
| 26/01/2023 | Buy GAS | 66.60 | 278.67 | 0.00 | 417.99 |
| 15/02/2023 | GAS Credit | 0.02 | 0.12 | 0.00 | 418.11 |
| 28/03/2023 | GAS Credit | 0.02 | 0.13 | 0.00 | 418.24 |

| Date | Description | Quantity | Debits | Credits | Balance |
|-------------------|-------------------------|----------|----------|----------|----------|
| 29/08/2022 | Sell ETH | -1.32 | 0.00 | 3,521.32 | 1.07 |
| 30/08/2022 | Buy ETH | 0.43 | 1,000.00 | 0.00 | 998.93 |
| 16/09/2022 | Sell ETH | -0.43 | 0.00 | 1,000.00 | 1.07 |
| 24/09/2022 | Buy ETH | 1.24 | 2,606.41 | 0.00 | 2,605.34 |
| 25/09/2022 | Sell ETH | -1.20 | 0.00 | 2,516.55 | 88.79 |
| 27/04/2023 | Sell ETH | -0.04 | 0.00 | 89.86 | 1.07 |
| 30/06/2023 | Market Value Adjustment | 0.00 | 1.07 | 0.00 | 0.00 |
| 30/06/2023 | Closing Balance | 0.00 | 0.00 | 0.00 | 0.00 |
| Investments - Far | ntom | | | | |
| 01/07/2022 | Opening Balance | 0.00 | 0.00 | 0.00 | 0.00 |
| 15/01/2023 | Buy FTM | 211.07 | 100.00 | 0.00 | 100.00 |
| 23/04/2023 | Sell FTM | -211.07 | 0.00 | 100.00 | 0.00 |
| 30/06/2023 | Closing Balance | 0.00 | 0.00 | 0.00 | 0.00 |
| Investments - GA | S | | | | |
| 01/07/2022 | Opening Balance | 0.00 | 0.00 | 0.00 | 0.00 |
| 01/07/2022 | Non Cash Acquisition | 0.02 | 0.00 | 0.00 | 0.00 |
| 26/01/2023 | Buy GAS | 33.30 | 139.32 | 0.00 | 139.32 |
| 26/01/2023 | Buy GAS | 66.60 | 278.67 | 0.00 | 417.99 |
| 15/02/2023 | GAS Credit | 0.02 | 0.12 | 0.00 | 418.11 |
| 28/03/2023 | GAS Credit | 0.02 | 0.13 | 0.00 | 418.24 |
| | | | | | |



| Date | Description | Quantity | Debits | Credits | Balance |
|-----------------------|-------------------------|----------|----------|----------|----------|
| 24/04/2023 | Sell GAS | -99.00 | 0.00 | 414.15 | 4.09 |
| 27/04/2023 | GAS Credit | 0.02 | 0.12 | 0.00 | 4.21 |
| 23/05/2023 | GAS Credit | 0.02 | 0.08 | 0.00 | 4.29 |
| 30/06/2023 | Market Value Adjustment | 0.00 | 0.00 | 0.26 | 4.03 |
| 30/06/2023 | Closing Balance | 1.01 | 0.00 | 0.00 | 4.03 |
| Investments - Hedera | | | | | |
| 01/07/2022 | Opening Balance | 0.00 | 0.00 | 0.00 | 0.00 |
| 15/01/2023 | Buy HBAR | 657.11 | 50.00 | 0.00 | 50.00 |
| 23/04/2023 | Sell HBAR | -657.11 | 0.00 | 50.00 | 0.00 |
| 30/06/2023 | Closing Balance | 0.00 | 0.00 | 0.00 | 0.00 |
| Investments - Helium | | | | | |
| 01/07/2022 | Opening Balance | 0.06 | 0.00 | 0.00 | 0.86 |
| 30/06/2023 | Market Value Adjustment | 0.00 | 0.00 | 0.72 | 0.14 |
| 30/06/2023 | Closing Balance | 0.06 | 0.00 | 0.00 | 0.14 |
| Investments - Immutab | ole | | | | |
| 01/07/2022 | Opening Balance | 0.00 | 0.00 | 0.00 | 0.00 |
| 13/08/2022 | Buy IMX | 590.98 | 1,000.00 | 0.00 | 1,000.00 |
| 29/08/2022 | Sell IMX | -590.98 | 0.00 | 1,000.00 | 0.00 |
| 15/01/2023 | Buy IMX | 60.90 | 50.00 | 0.00 | 50.00 |
| 23/04/2023 | Sell IMX | -60.90 | 0.00 | 50.00 | 0.00 |



| Date | Description | Quantity | Debits | Credits | Balance |
|-----------------------|-------------------------|-----------|----------|----------|----------|
| 30/06/2023 | Closing Balance | 0.00 | 0.00 | 0.00 | 0.00 |
| Investments - Litecoi | n | | | | |
| 01/07/2022 | Opening Balance | 0.00 | 0.00 | 0.00 | 0.00 |
| 30/08/2022 | Buy LTC | 12.13 | 1,000.00 | 0.00 | 1,000.00 |
| 19/09/2022 | Sell LTC | -12.13 | 0.00 | 1,000.00 | 0.00 |
| 22/09/2022 | Buy LTC | 11.68 | 1,000.00 | 0.00 | 1,000.00 |
| 10/11/2022 | Sell LTC | -11.00 | 0.00 | 941.49 | 58.51 |
| 23/04/2023 | Sell LTC | -0.68 | 0.00 | 58.51 | 0.00 |
| 30/06/2023 | Closing Balance | 0.00 | 0.00 | 0.00 | 0.00 |
| Investments - Livepe | er | | | | |
| 01/07/2022 | Opening Balance | 0.08 | 0.00 | 0.00 | 1.08 |
| 10/12/2022 | Sell LPT for RDD | -0.08 | 0.00 | 3.60 | 2.52 |
| 30/06/2023 | Market Value Adjustment | 0.00 | 2.52 | 0.00 | 0.00 |
| 30/06/2023 | Closing Balance | 0.00 | 0.00 | 0.00 | 0.00 |
| Investments - Matic | | | | | |
| 01/07/2022 | Opening Balance | 0.00 | 0.00 | 0.00 | 0.00 |
| 13/08/2022 | Buy MATIC | 690.83 | 1,000.00 | 0.00 | 1,000.00 |
| 29/08/2022 | Sell MATIC | -690.83 | 0.00 | 1,000.00 | 0.00 |
| 06/11/2022 | Buy MATIC | 1,014.13 | 2,000.00 | 0.00 | 2,000.00 |
| 10/11/2022 | Sell MATIC | -1,014.00 | 0.00 | 1,999.74 | 0.26 |
| | | | | | |



| Date | Description | Quantity | Debits | Credits | Balance |
|------------------------|-------------------------|----------|----------|----------|----------|
| 11/11/2022 | Buy MATIC | 832.88 | 1,500.00 | 0.00 | 1,500.26 |
| 12/11/2022 | Sell MATIC | -833.01 | 0.00 | 1,500.26 | 0.00 |
| 15/01/2023 | Buy MATIC | 69.39 | 100.00 | 0.00 | 100.00 |
| 23/04/2023 | Sell MATIC | -69.39 | 0.00 | 100.00 | 0.00 |
| 30/06/2023 | Closing Balance | 0.00 | 0.00 | 0.00 | 0.00 |
| Investments - Near Pro | otocol | | | | |
| 01/07/2022 | Opening Balance | 0.05 | 0.00 | 0.00 | 0.21 |
| 30/06/2023 | Market Value Adjustment | 0.00 | 0.00 | 0.12 | 0.09 |
| 30/06/2023 | Closing Balance | 0.05 | 0.00 | 0.00 | 0.09 |
| Investments - NEO | | | | | |
| 01/07/2022 | Opening Balance | 0.00 | 0.00 | 0.00 | 0.00 |
| 10/12/2022 | Sell LINK for NEO | 1.87 | 19.94 | 0.00 | 19.94 |
| 23/04/2023 | Sell NEO | -1.87 | 0.00 | 19.94 | 0.00 |
| 30/06/2023 | Closing Balance | 0.00 | 0.00 | 0.00 | 0.00 |
| Investments - Numerai | re | | | | |
| 01/07/2022 | Opening Balance | 0.00 | 0.00 | 0.00 | 0.00 |
| 15/01/2023 | Buy NMR | 7.75 | 200.00 | 0.00 | 200.00 |
| 24/04/2023 | Sell NMR | -7.70 | 0.00 | 198.81 | 1.19 |
| 30/06/2023 | Market Value Adjustment | 0.00 | 0.00 | 0.21 | 0.98 |
| 30/06/2023 | Closing Balance | 0.05 | 0.00 | 0.00 | 0.98 |



| Date | Description | Quantity | Debits | Credits | Balance | | | | |
|---------------------|---------------------------|----------|--------|---------|---------|--|--|--|--|
| Investments - OMG | Investments - OMG Network | | | | | | | | |
| 01/07/2022 | Opening Balance | 0.49 | 0.00 | 0.00 | 1.25 | | | | |
| 23/04/2023 | Sell OMG | -0.49 | 0.00 | 3.95 | 2.70 | | | | |
| 30/06/2023 | Market Value Adjustment | 0.00 | 2.70 | 0.00 | 0.00 | | | | |
| 30/06/2023 | Closing Balance | 0.00 | 0.00 | 0.00 | 0.00 | | | | |
| Investments - Ox | | | | | | | | | |
| 01/07/2022 | Opening Balance | 6.39 | 0.00 | 0.00 | 3.09 | | | | |
| 30/08/2022 | Buy ZRX | 217.15 | 100.00 | 0.00 | 103.09 | | | | |
| 10/12/2022 | Sell ZRX for XLM | -223.00 | 0.00 | 109.32 | 6.23 | | | | |
| 30/06/2023 | Market Value Adjustment | 0.00 | 6.40 | 0.00 | 0.17 | | | | |
| 30/06/2023 | Closing Balance | 0.54 | 0.00 | 0.00 | 0.17 | | | | |
| Investments - Panca | keSwap | | | | | | | | |
| 01/07/2022 | Opening Balance | 0.00 | 0.00 | 0.00 | 0.00 | | | | |
| 15/01/2023 | Buy CAKE | 18.35 | 100.00 | 0.00 | 100.00 | | | | |
| 23/04/2023 | Sell CAKE | -18.35 | 0.00 | 100.00 | 0.00 | | | | |
| 30/06/2023 | Closing Balance | 0.00 | 0.00 | 0.00 | 0.00 | | | | |
| Investments - Polka | dot | | | | | | | | |
| 01/07/2022 | Opening Balance | 0.00 | 0.00 | 0.00 | 0.00 | | | | |
| 15/01/2023 | Buy DOT | 5.73 | 50.00 | 0.00 | 50.00 | | | | |
| 23/04/2023 | Sell DOT | -5.73 | 0.00 | 50.00 | 0.00 | | | | |



| Date I | Description | Quantity | Debits | Credits | Balance |
|------------------------|------------------|-------------|----------|---------|----------|
| 30/06/2023 | Closing Balance | 0.00 | 0.00 | 0.00 | 0.00 |
| Investments - Quant | | | | | |
| 01/07/2022 | Opening Balance | 0.00 | 0.00 | 0.00 | 0.00 |
| 15/01/2023 E | Buy QNT | 0.26 | 50.00 | 0.00 | 50.00 |
| 23/04/2023 | Sell QNT | -0.26 | 0.00 | 50.00 | 0.00 |
| 30/06/2023 | Closing Balance | 0.00 | 0.00 | 0.00 | 0.00 |
| Investments - Radicle | | | | | |
| 01/07/2022 | Opening Balance | 0.00 | 0.00 | 0.00 | 0.00 |
| 24/09/2022 E | Buy RAD | 320.48 | 1,000.00 | 0.00 | 1,000.00 |
| 13/10/2022 | Sell RAD | -320.00 | 0.00 | 998.52 | 1.48 |
| 23/04/2023 | Sell RAD | -0.48 | 0.00 | 1.48 | 0.00 |
| 30/06/2023 | Closing Balance | 0.00 | 0.00 | 0.00 | 0.00 |
| Investments - Reddcoin | | | | | |
| 01/07/2022 | Opening Balance | 0.00 | 0.00 | 0.00 | 0.00 |
| 10/12/2022 | Sell LPT for RDD | 1,763.72 | 0.84 | 0.00 | 0.84 |
| 10/12/2022 | Sell XDC for RDD | 2,590.66 | 1.24 | 0.00 | 2.08 |
| 26/01/2023 E | Buy RDD | 834,532.97 | 400.00 | 0.00 | 402.08 |
| 23/04/2023 | Sell RDD | -838,887.36 | 0.00 | 402.08 | 0.00 |
| 30/06/2023 | Closing Balance | 0.00 | 0.00 | 0.00 | 0.00 |
| Investments - Ren | | | | | |



| Date | Description | Quantity | Debits | Credits | Balance |
|----------------------|-------------------------|-----------|----------|----------|----------|
| 01/07/2022 | Opening Balance | 0.22 | 0.00 | 0.00 | 0.04 |
| 30/06/2023 | Market Value Adjustment | 0.00 | 0.00 | 0.02 | 0.02 |
| 30/06/2023 | Closing Balance | 0.22 | 0.00 | 0.00 | 0.02 |
| Investments - Render | Network | | | | |
| 01/07/2022 | Opening Balance | 0.00 | 0.00 | 0.00 | 0.00 |
| 01/10/2022 | Buy RNDR | 1,330.67 | 1,000.00 | 0.00 | 1,000.00 |
| 03/10/2022 | Sell RNDR | -1,329.00 | 0.00 | 998.74 | 1.26 |
| 05/10/2022 | Buy RNDR | 1,234.72 | 1,000.00 | 0.00 | 1,001.26 |
| 12/11/2022 | Sell RNDR | -1,236.39 | 0.00 | 1,001.26 | 0.00 |
| 15/01/2023 | Buy RNDR | 248.45 | 200.00 | 0.00 | 200.00 |
| 24/04/2023 | Sell RNDR | -248.00 | 0.00 | 199.64 | 0.36 |
| 30/06/2023 | Market Value Adjustment | 0.00 | 0.99 | 0.00 | 1.35 |
| 30/06/2023 | Closing Balance | 0.45 | 0.00 | 0.00 | 1.35 |
| Investments - Ripple | | | | | |
| 01/07/2022 | Opening Balance | 0.00 | 0.00 | 0.00 | 0.00 |
| 31/07/2022 | Buy XRP | 16.47 | 10.00 | 0.00 | 10.00 |
| 31/07/2022 | Buy XRP | 1,714.00 | 1,000.00 | 0.00 | 1,010.00 |
| 29/08/2022 | Sell XRP | -1,730.47 | 0.00 | 1,010.00 | 0.00 |
| 30/08/2022 | Buy XRP | 1,192.16 | 577.96 | 0.00 | 577.96 |
| 30/08/2022 | Buy XRP | 4,995.95 | 2,420.02 | 0.00 | 2,997.98 |



| Date | Description | Quantity | Debits | Credits | Balance | | | |
|---------------------|-------------------------|----------------|----------|----------|----------|--|--|--|
| 09/11/2022 | Sell XRP | -6,100.00 | 0.00 | 2,955.30 | 42.68 | | | |
| 11/11/2022 | Buy XRP | 3,991.51 | 2,500.00 | 0.00 | 2,542.68 | | | |
| 12/11/2022 | Sell XRP | -4,079.62 | 0.00 | 2,542.68 | 0.00 | | | |
| 15/01/2023 | Buy XRP | 173.30 | 100.00 | 0.00 | 100.00 | | | |
| 26/01/2023 | Buy XRP | 831.44 | 500.00 | 0.00 | 600.00 | | | |
| 23/04/2023 | Sell XRP | -1,004.00 | 0.00 | 599.55 | 0.45 | | | |
| 30/06/2023 | Market Value Adjustment | 0.00 | 0.08 | 0.00 | 0.53 | | | |
| 30/06/2023 | Closing Balance | 0.74 | 0.00 | 0.00 | 0.53 | | | |
| Investments - Rune | | | | | | | | |
| 01/07/2022 | Opening Balance | 0.04 | 0.00 | 0.00 | 0.11 | | | |
| 15/01/2023 | Buy RUNE | 39.12 | 100.00 | 0.00 | 100.11 | | | |
| 23/04/2023 | Sell RUNE | -39.16 | 0.00 | 100.51 | 0.40 | | | |
| 30/06/2023 | Market Value Adjustment | 0.00 | 0.40 | 0.00 | 0.00 | | | |
| 30/06/2023 | Closing Balance | 0.00 | 0.00 | 0.00 | 0.00 | | | |
| Investments - SHIBC | COIN | | | | | | | |
| 01/07/2022 | Opening Balance | 0.00 | 0.00 | 0.00 | 0.00 | | | |
| 30/08/2022 | Buy SHIB | 52,493,438.32 | 1,000.01 | 0.00 | 1,000.01 | | | |
| 17/09/2022 | Sell SHIB | -52,493,438.32 | 0.00 | 1,000.01 | 0.00 | | | |
| 30/06/2023 | Closing Balance | 0.00 | 0.00 | 0.00 | 0.00 | | | |
| Investments - Skale | Investments - Skale | | | | | | | |

| Date | Description | Quantity | Debits | Credits | Balance | | | |
|----------------------|-------------------------|----------------|----------|----------|----------|--|--|--|
| 09/11/2022 | Sell XRP | -6,100.00 | 0.00 | 2,955.30 | 42.68 | | | |
| 11/11/2022 | Buy XRP | 3,991.51 | 2,500.00 | 0.00 | 2,542.68 | | | |
| 12/11/2022 | Sell XRP | -4,079.62 | 0.00 | 2,542.68 | 0.00 | | | |
| 15/01/2023 | Buy XRP | 173.30 | 100.00 | 0.00 | 100.00 | | | |
| 26/01/2023 | Buy XRP | 831.44 | 500.00 | 0.00 | 600.00 | | | |
| 23/04/2023 | Sell XRP | -1,004.00 | 0.00 | 599.55 | 0.45 | | | |
| 30/06/2023 | Market Value Adjustment | 0.00 | 0.08 | 0.00 | 0.53 | | | |
| 30/06/2023 | Closing Balance | 0.74 | 0.00 | 0.00 | 0.53 | | | |
| Investments - Rune | | | | | | | | |
| 01/07/2022 | Opening Balance | 0.04 | 0.00 | 0.00 | 0.11 | | | |
| 15/01/2023 | Buy RUNE | 39.12 | 100.00 | 0.00 | 100.11 | | | |
| 23/04/2023 | Sell RUNE | -39.16 | 0.00 | 100.51 | 0.40 | | | |
| 30/06/2023 | Market Value Adjustment | 0.00 | 0.40 | 0.00 | 0.00 | | | |
| 30/06/2023 | Closing Balance | 0.00 | 0.00 | 0.00 | 0.00 | | | |
| Investments - SHIBCO | NIC | | | | | | | |
| 01/07/2022 | Opening Balance | 0.00 | 0.00 | 0.00 | 0.00 | | | |
| 30/08/2022 | Buy SHIB | 52,493,438.32 | 1,000.01 | 0.00 | 1,000.01 | | | |
| 17/09/2022 | Sell SHIB | -52,493,438.32 | 0.00 | 1,000.01 | 0.00 | | | |
| 30/06/2023 | Closing Balance | 0.00 | 0.00 | 0.00 | 0.00 | | | |
| Investments - Skale | Investments - Skale | | | | | | | |

| Date | Description | Quantity | Debits | Credits | Balance |
|----------------------|-------------------------|----------------|----------|----------|----------|
| 09/11/2022 | Sell XRP | -6,100.00 | 0.00 | 2,955.30 | 42.68 |
| 11/11/2022 | Buy XRP | 3,991.51 | 2,500.00 | 0.00 | 2,542.68 |
| 12/11/2022 | Sell XRP | -4,079.62 | 0.00 | 2,542.68 | 0.00 |
| 15/01/2023 | Buy XRP | 173.30 | 100.00 | 0.00 | 100.00 |
| 26/01/2023 | Buy XRP | 831.44 | 500.00 | 0.00 | 600.00 |
| 23/04/2023 | Sell XRP | -1,004.00 | 0.00 | 599.55 | 0.45 |
| 30/06/2023 | Market Value Adjustment | 0.00 | 0.08 | 0.00 | 0.53 |
| 30/06/2023 | Closing Balance | 0.74 | 0.00 | 0.00 | 0.53 |
| Investments - Rune | | | | | |
| 01/07/2022 | Opening Balance | 0.04 | 0.00 | 0.00 | 0.11 |
| 15/01/2023 | Buy RUNE | 39.12 | 100.00 | 0.00 | 100.11 |
| 23/04/2023 | Sell RUNE | -39.16 | 0.00 | 100.51 | 0.40 |
| 30/06/2023 | Market Value Adjustment | 0.00 | 0.40 | 0.00 | 0.00 |
| 30/06/2023 | Closing Balance | 0.00 | 0.00 | 0.00 | 0.00 |
| Investments - SHIBCO | DIN | | | | |
| 01/07/2022 | Opening Balance | 0.00 | 0.00 | 0.00 | 0.00 |
| 30/08/2022 | Buy SHIB | 52,493,438.32 | 1,000.01 | 0.00 | 1,000.01 |
| 17/09/2022 | Sell SHIB | -52,493,438.32 | 0.00 | 1,000.01 | 0.00 |
| 30/06/2023 | Closing Balance | 0.00 | 0.00 | 0.00 | 0.00 |
| Investments - Skale | | | | | |



| Date | Description | Quantity | Debits | Credits | Balance |
|--------------------|-------------------------|-----------|----------|----------|----------|
| 01/07/2022 | Opening Balance | 0.62 | 0.00 | 0.00 | 0.04 |
| 30/06/2023 | Market Value Adjustment | 0.00 | 0.00 | 0.01 | 0.03 |
| 30/06/2023 | Closing Balance | 0.62 | 0.00 | 0.00 | 0.03 |
| Investments - Sola | ana | | | | |
| 01/07/2022 | Opening Balance | 0.01 | 0.00 | 0.00 | 0.28 |
| 13/08/2022 | Buy SOL | 14.57 | 1,000.00 | 0.00 | 1,000.28 |
| 29/08/2022 | Sell SOL | -14.57 | 0.00 | 1,000.96 | 0.68 |
| 15/01/2023 | Buy SOL | 1.49 | 50.00 | 0.00 | 49.32 |
| 23/04/2023 | Sell SOL | -1.49 | 0.00 | 50.00 | 0.68 |
| 30/06/2023 | Market Value Adjustment | 0.00 | 0.68 | 0.00 | 0.00 |
| 30/06/2023 | Closing Balance | 0.00 | 0.00 | 0.00 | 0.00 |
| Investments - SSV | Network | | | | |
| 01/07/2022 | Opening Balance | 0.00 | 0.00 | 0.00 | 0.00 |
| 12/09/2022 | Buy SSV | 31.80 | 880.11 | 0.00 | 880.11 |
| 17/09/2022 | Sell SSV | -31.80 | 0.00 | 880.11 | 0.00 |
| 30/06/2023 | Closing Balance | 0.00 | 0.00 | 0.00 | 0.00 |
| Investments - Stel | lar | | | | |
| 01/07/2022 | Opening Balance | 0.00 | 0.00 | 0.00 | 0.00 |
| 31/07/2022 | Buy XLM | 5,587.90 | 1,000.00 | 0.00 | 1,000.00 |
| 29/08/2022 | Sell XLM | -5,587.90 | 0.00 | 1,000.00 | 0.00 |
| | | | | ' | |



| Date | Description | Quantity | Debits | Credits | Balance |
|---------------------|-------------------------|------------|----------|----------|----------|
| 23/09/2022 | Buy XLM | 15,287.48 | 3,000.00 | 0.00 | 3,000.00 |
| 13/10/2022 | Sell XLM | -15,200.00 | 0.00 | 2,982.83 | 17.17 |
| 10/12/2022 | Sell ZRX for XLM | 475.87 | 61.28 | 0.00 | 78.45 |
| 23/04/2023 | Sell XLM | -563.35 | 0.00 | 78.45 | 0.00 |
| 30/06/2023 | Closing Balance | 0.00 | 0.00 | 0.00 | 0.00 |
| Investments - Sysco | oin | | | | |
| 01/07/2022 | Opening Balance | 0.00 | 0.00 | 0.00 | 0.00 |
| 15/01/2023 | Buy SYS | 274.12 | 50.00 | 0.00 | 50.00 |
| 23/04/2023 | Sell SYS | -274.12 | 0.00 | 50.00 | 0.00 |
| 30/06/2023 | Closing Balance | 0.00 | 0.00 | 0.00 | 0.00 |
| Investments - Terra | 2.0 | | | | |
| 01/07/2022 | Opening Balance | 0.00 | 0.00 | 0.00 | 0.00 |
| 01/07/2022 | Non Cash Acquisition | 1.83 | 0.00 | 0.00 | 0.00 |
| 15/03/2023 | Terra 2.0 Airdrop | 0.92 | 2.07 | 0.00 | 2.07 |
| 15/04/2023 | Terra 2.0 Airdrop | 0.92 | 2.01 | 0.00 | 4.08 |
| 27/04/2023 | Sell LUNA2 | -3.67 | 0.00 | 4.08 | 0.00 |
| 17/05/2023 | Terra 2.0 Airdrop | 0.92 | 1.33 | 0.00 | 1.33 |
| 15/06/2023 | Terra 2.0 Airdrop | 0.92 | 0.83 | 0.00 | 2.16 |
| 30/06/2023 | Market Value Adjustment | 0.00 | 0.00 | 0.45 | 1.71 |
| 30/06/2023 | Closing Balance | 1.83 | 0.00 | 0.00 | 1.71 |
| | | | | | |



| backOsciptionOundryObeidsOtechsBelanceINTENDEDEDEDEDEDEDEDEDEDEDEDEDEDEDEDEDEDE | | | | | | |
|---|---------------------|-------------------------|----------|--------|---------|---------|
| 01/07/202Opening Balance0.960.000.000.0030/06/2023Market Value Adjustment0.000.000.000.0030/06/2023Ioang Balance0.960.000.000.00Interstruction of the State Adjustment0.960.000.000.00Interstruction of the State Adjustment0.960.000.000.00Interstruction of the State Adjustment0.960.000.000.00Interstruction of the State Adjustment0.970.000.000.0010/07/2024Opening Balance0.000.000.000.0020/04/023Olong Balance0.000.000.000.00Interstruction of the State Adjustment01/07/0224Opening Balance0.370.000.000.0200/02235Opening Balance0.370.000.000.0200/02236Opening Balance0.370.000.000.0200/02236Opening Balance0.370.000.000.0200/0224Opening Balance0.010.000.000.0200/02237Opening Balance0.000.000.000.0000/02237Opening Balance2.28.540.0000.000.0000/0224Opening Balance2.78.440.0000.000.0000/0224Opening Balance0.88.797.0000.000.0000/0224Opening Balance | Date | Description | Quantity | Debits | Credits | Balance |
| Nikket Value Adjustment00000000030'06'2023Cosing Balance0600.000.00Investments - The Car-0.000.000.00Investments - The Car-Verstments - The Car-0.000.000.0010'02'02'2Opening Balance0.000.000.000.0010'02'02'2Opening Balance0.000.000.000.0020'06'20'2Sel'ORT0.000.000.000.0030'06'20'2Closing Balance0.010.000.000.0010'07'20'2Opening Balance0.370.000.000.0010'07'20'2Opening Balance0.370.000.000.0230'06'20'2Opening Balance0.370.000.000.0230'06'20'2Opening Balance0.370.000.000.0230'06'20'2Opening Balance0.370.000.000.0230'06'20'2Closing Balance0.370.000.000.0230'06'20'2Opening Balance0.010.000.000.0230'06'20'2Opening Balance228.544.0000.000.0030'020'20Buy THETA228.544.0000.000.0030'020'20Buy THETA27.645.0000.000.00030'020'20Buy THETA3.0000.0000.0000.00030'020'20Buy THETA3.0000.0000.0000.00030'020'20Buy | Investments - The A | Ankr token | | | | |
| Bond Column Defining BalanceBond Column Defin | 01/07/2022 | Opening Balance | 0.96 | 0.00 | 0.00 | 0.04 |
| Investments - The Galance01/07/2024Opening Balance0.000.000.0015/07/2023Buy GRT423.270.000.0023/04/2023Geling Balance0.000.000.0000/06/2024Cesing Balance0.000.000.0010/07/2024Opening Balance0.370.000.0003/06/2023Cesing Balance0.370.000.0003/06/2024Opening Balance0.370.000.0003/06/2024Opening Balance0.370.000.0010/07/2024Opening Balance0.370.000.0010/07/2024Opening Balance0.370.000.0010/07/2024Opening Balance0.370.000.0010/07/2024Opening Balance0.000.000.0010/07/2024Opening Balance0.000.000.0000/08/2024Buy THETA2.28.540.000.0000/08/2024Buy THETA2.787.840.000.0001/09/2024Buy THETA3.84.790.000.0001/09/2024Buy THETA3.84.790.000.0001/09/2024Buy THETA5.0000.000.0001/09/2024Buy THETA5.0000.000.0001/09/2024Buy THETA5.0000.000.0001/09/2024Buy THETA5.0000.000.0001/09/2024Buy THETA5.0000.000.00 <trr>01/09/2024<t< td=""><td>30/06/2023</td><td>Market Value Adjustment</td><td>0.00</td><td>0.00</td><td>0.01</td><td>0.03</td></t<></trr> | 30/06/2023 | Market Value Adjustment | 0.00 | 0.00 | 0.01 | 0.03 |
| 01/07/2024Opening Balance0.000.000.000.0015/01/2023Buy GRT423.27S.0.000.0.000.0.0023/04/2023Bell GRT423.270.0.000.0.000.0.003/06/2023Cosing Balance0.00.0.000.0.000.0.0010/07/2024Opening Balance0.370.00.0.00.0.003/06/2023Market Value Adjustment0.00.0.000.0.23/06/2023Cosing Balance0.370.0.000.0.000.0.23/06/2024Cosing Balance0.00.0.000.0.23/06/2025Popning Balance0.00.0.000.0.000.0.21/07/2024Opening Balance0.00.0.00.0.000.0.21/07/2024Spening Balance0.000.0.00.0.00.0.03/06/2024Buy THETA2.28.540.0.00.0.00.0.003/08/2024Buy THETA2.78.745.0.000.0.00.0.003/08/2024Buy THETA2.88.4790.0.00.0.00.0.003/08/2024Buy THETA5.0.000.0.00.0.00.0.003/08/2024Buy THETA5.0.000.0.00.0.00.0.003/08/2024Buy THETA5.0.000.0.00.0.00.0.0.03/08/2024Buy THETA5.0.000.0.00.0.0.00.0.0.03/08/2024Buy THETA5.0.000.0.00.0.0.00.0.0.0 | 30/06/2023 | Closing Balance | 0.96 | 0.00 | 0.00 | 0.03 |
| In Sol 12023Buy RT423.27Sol 0Sol 02040203Sel GRT-423.27Sol 0Sol 03060203Cosing Balance00Sol 0Sol 0Interstructure | | | | | | |



| Date | Description | Quantity | Debits | Credits | Balance |
|-------------------|-------------------------|-----------|-----------|-----------|-----------|
| 17/09/2022 | Buy THETA | 8,329.86 | 14,000.00 | 0.00 | 14,000.00 |
| 19/09/2022 | Sell THETA | -8,000.00 | 0.00 | 13,445.60 | 554.40 |
| 22/09/2022 | Buy THETA | 5,891.71 | 10,000.00 | 0.00 | 10,554.40 |
| 02/10/2022 | Sell THETA | -6,220.00 | 0.00 | 10,551.73 | 2.67 |
| 05/10/2022 | Buy THETA | 4,628.02 | 8,000.00 | 0.00 | 8,002.67 |
| 13/10/2022 | Sell THETA | -4,600.00 | 0.00 | 7,951.51 | 51.16 |
| 11/11/2022 | Buy THETA | 1,566.02 | 2,500.00 | 0.00 | 2,551.16 |
| 12/11/2022 | Sell THETA | -1,595.62 | 0.00 | 2,551.16 | 0.00 |
| 10/12/2022 | Sell CTSI for THETA | 27.46 | 35.48 | 0.00 | 35.48 |
| 15/01/2023 | Buy THETA | 368.65 | 500.00 | 0.00 | 535.48 |
| 26/01/2023 | Buy THETA | 3,846.65 | 6,000.00 | 0.00 | 6,535.48 |
| 24/04/2023 | Sell THETA | -4,242.00 | 0.00 | 6,534.29 | 1.19 |
| 30/06/2023 | Market Value Adjustment | 0.00 | 0.00 | 0.38 | 0.81 |
| 30/06/2023 | Closing Balance | 0.76 | 0.00 | 0.00 | 0.81 |
| Investments - The | eta Fuel | | | | |
| 01/07/2022 | Opening Balance | 0.00 | 0.00 | 0.00 | 0.00 |
| 30/08/2022 | Buy TFUEL | 25,358.06 | 2,266.96 | 0.00 | 2,266.96 |
| 30/08/2022 | Buy TFUEL | 33,365.96 | 3,000.00 | 0.00 | 5,266.96 |
| 12/09/2022 | Sell TFUEL | -500.00 | 0.00 | 44.70 | 5,222.26 |
| 16/09/2022 | Sell TFUEL | -1,000.00 | 0.00 | 89.40 | 5,132.86 |

| Date | Description | Quantity | Debits | Credits | Balance |
|---------------------|-------------------------|-----------|-----------|-----------|-----------|
| 17/09/2022 | Buy THETA | 8,329.86 | 14,000.00 | 0.00 | 14,000.00 |
| 19/09/2022 | Sell THETA | -8,000.00 | 0.00 | 13,445.60 | 554.40 |
| 22/09/2022 | Buy THETA | 5,891.71 | 10,000.00 | 0.00 | 10,554.40 |
| 02/10/2022 | Sell THETA | -6,220.00 | 0.00 | 10,551.73 | 2.67 |
| 05/10/2022 | Buy THETA | 4,628.02 | 8,000.00 | 0.00 | 8,002.67 |
| 13/10/2022 | Sell THETA | -4,600.00 | 0.00 | 7,951.51 | 51.16 |
| 11/11/2022 | Buy THETA | 1,566.02 | 2,500.00 | 0.00 | 2,551.16 |
| 12/11/2022 | Sell THETA | -1,595.62 | 0.00 | 2,551.16 | 0.00 |
| 10/12/2022 | Sell CTSI for THETA | 27.46 | 35.48 | 0.00 | 35.48 |
| 15/01/2023 | Buy THETA | 368.65 | 500.00 | 0.00 | 535.48 |
| 26/01/2023 | Buy THETA | 3,846.65 | 6,000.00 | 0.00 | 6,535.48 |
| 24/04/2023 | Sell THETA | -4,242.00 | 0.00 | 6,534.29 | 1.19 |
| 30/06/2023 | Market Value Adjustment | 0.00 | 0.00 | 0.38 | 0.81 |
| 30/06/2023 | Closing Balance | 0.76 | 0.00 | 0.00 | 0.81 |
| Investments - Theta | Fuel | | | | |
| 01/07/2022 | Opening Balance | 0.00 | 0.00 | 0.00 | 0.00 |
| 30/08/2022 | Buy TFUEL | 25,358.06 | 2,266.96 | 0.00 | 2,266.96 |
| 30/08/2022 | Buy TFUEL | 33,365.96 | 3,000.00 | 0.00 | 5,266.96 |
| 12/09/2022 | Sell TFUEL | -500.00 | 0.00 | 44.70 | 5,222.26 |
| 16/09/2022 | Sell TFUEL | -1,000.00 | 0.00 | 89.40 | 5,132.86 |
| | | | | | |



| Date | Description | Quantity | Debits | Credits | Balance | |
|-----------------------|----------------------------|------------|----------|----------|----------|--|
| 19/09/2022 | Sell TFUEL | -57,224.02 | 0.00 | 5,132.86 | 0.00 | |
| 20/09/2022 | Buy TFUEL | 49,504.95 | 4,000.00 | 0.00 | 4,000.00 | |
| 03/10/2022 | Sell TFUEL | -49,500.00 | 0.00 | 3,999.60 | 0.40 | |
| 05/10/2022 | Buy TFUEL | 24,075.21 | 2,000.00 | 0.00 | 2,000.40 | |
| 10/11/2022 | Sell TFUEL | -24,000.00 | 0.00 | 1,993.74 | 6.66 | |
| 26/01/2023 | Buy TFUEL | 28,452.74 | 2,000.00 | 0.00 | 2,006.66 | |
| 24/04/2023 | Sell TFUEL | -0.90 | 0.00 | 0.07 | 2,006.59 | |
| 27/04/2023 | Sell TFUEL | -28,532.00 | 0.00 | 2,006.59 | 0.00 | |
| 30/06/2023 | Closing Balance | 0.00 | 0.00 | 0.00 | 0.00 | |
| Investments - TrueFi | | | | | | |
| 01/07/2022 | Opening Balance | 0.00 | 0.00 | 0.00 | 0.00 | |
| 15/01/2023 | Buy TRU | 982.67 | 50.00 | 0.00 | 50.00 | |
| 23/04/2023 | Sell TRU | -982.67 | 0.00 | 50.00 | 0.00 | |
| 30/06/2023 | Closing Balance | 0.00 | 0.00 | 0.00 | 0.00 | |
| Investments - Uniswap | | | | | | |
| 01/07/2022 | Opening Balance | 0.00 | 0.00 | 0.00 | 0.00 | |
| 15/01/2023 | Buy UNI | 20.60 | 200.00 | 0.00 | 200.00 | |
| 23/04/2023 | Sell UNI | -20.60 | 0.00 | 200.00 | 0.00 | |
| 30/06/2023 | Closing Balance | 0.00 | 0.00 | 0.00 | 0.00 | |
| Investments - VeChain | nvestments - VeChain Token | | | | | |

| Date | Description | Quantity | Debits | Credits | Balance |
|-----------------------|-----------------|------------|----------|----------|----------|
| 19/09/2022 | Sell TFUEL | -57,224.02 | 0.00 | 5,132.86 | 0.00 |
| 20/09/2022 | Buy TFUEL | 49,504.95 | 4,000.00 | 0.00 | 4,000.00 |
| 03/10/2022 | Sell TFUEL | -49,500.00 | 0.00 | 3,999.60 | 0.40 |
| 05/10/2022 | Buy TFUEL | 24,075.21 | 2,000.00 | 0.00 | 2,000.40 |
| 10/11/2022 | Sell TFUEL | -24,000.00 | 0.00 | 1,993.74 | 6.66 |
| 26/01/2023 | Buy TFUEL | 28,452.74 | 2,000.00 | 0.00 | 2,006.66 |
| 24/04/2023 | Sell TFUEL | -0.90 | 0.00 | 0.07 | 2,006.59 |
| 27/04/2023 | Sell TFUEL | -28,532.00 | 0.00 | 2,006.59 | 0.00 |
| 30/06/2023 | Closing Balance | 0.00 | 0.00 | 0.00 | 0.00 |
| Investments - TrueFi | | | | | |
| 01/07/2022 | Opening Balance | 0.00 | 0.00 | 0.00 | 0.00 |
| 15/01/2023 | Buy TRU | 982.67 | 50.00 | 0.00 | 50.00 |
| 23/04/2023 | Sell TRU | -982.67 | 0.00 | 50.00 | 0.00 |
| 30/06/2023 | Closing Balance | 0.00 | 0.00 | 0.00 | 0.00 |
| Investments - Uniswap | | · | | | |
| 01/07/2022 | Opening Balance | 0.00 | 0.00 | 0.00 | 0.00 |
| 15/01/2023 | Buy UNI | 20.60 | 200.00 | 0.00 | 200.00 |
| 23/04/2023 | Sell UNI | -20.60 | 0.00 | 200.00 | 0.00 |
| 30/06/2023 | Closing Balance | 0.00 | 0.00 | 0.00 | 0.00 |
| Investments - VeChain | Token | | | | |

| Date | Description | Quantity | Debits | Credits | Balance |
|-----------------------|-----------------|------------|----------|----------|----------|
| 19/09/2022 | Sell TFUEL | -57,224.02 | 0.00 | 5,132.86 | 0.00 |
| 20/09/2022 | Buy TFUEL | 49,504.95 | 4,000.00 | 0.00 | 4,000.00 |
| 03/10/2022 | Sell TFUEL | -49,500.00 | 0.00 | 3,999.60 | 0.40 |
| 05/10/2022 | Buy TFUEL | 24,075.21 | 2,000.00 | 0.00 | 2,000.40 |
| 10/11/2022 | Sell TFUEL | -24,000.00 | 0.00 | 1,993.74 | 6.66 |
| 26/01/2023 | Buy TFUEL | 28,452.74 | 2,000.00 | 0.00 | 2,006.66 |
| 24/04/2023 | Sell TFUEL | -0.90 | 0.00 | 0.07 | 2,006.59 |
| 27/04/2023 | Sell TFUEL | -28,532.00 | 0.00 | 2,006.59 | 0.00 |
| 30/06/2023 | Closing Balance | 0.00 | 0.00 | 0.00 | 0.00 |
| Investments - TrueFi | | | | | |
| 01/07/2022 | Opening Balance | 0.00 | 0.00 | 0.00 | 0.00 |
| 15/01/2023 | Buy TRU | 982.67 | 50.00 | 0.00 | 50.00 |
| 23/04/2023 | Sell TRU | -982.67 | 0.00 | 50.00 | 0.00 |
| 30/06/2023 | Closing Balance | 0.00 | 0.00 | 0.00 | 0.00 |
| Investments - Uniswap | | · | | | |
| 01/07/2022 | Opening Balance | 0.00 | 0.00 | 0.00 | 0.00 |
| 15/01/2023 | Buy UNI | 20.60 | 200.00 | 0.00 | 200.00 |
| 23/04/2023 | Sell UNI | -20.60 | 0.00 | 200.00 | 0.00 |
| 30/06/2023 | Closing Balance | 0.00 | 0.00 | 0.00 | 0.00 |
| Investments - VeChain | Token | | | | |



| Date | Description | Quantity | Debits | Credits | Balance |
|---------------------|-------------------------|-----------|--------|---------|---------|
| 01/07/2022 | Opening Balance | 0.22 | 0.00 | 0.00 | 0.01 |
| 15/01/2023 | Buy VET | 1,626.92 | 50.00 | 0.00 | 50.01 |
| 23/04/2023 | Sell VET | -1,627.14 | 0.00 | 50.02 | 0.01 |
| 30/06/2023 | Market Value Adjustment | 0.00 | 0.01 | 0.00 | 0.00 |
| 30/06/2023 | Closing Balance | 0.00 | 0.00 | 0.00 | 0.00 |
| Investments - VeTho | r | | | | |
| 01/07/2022 | Opening Balance | 168.74 | 0.00 | 0.00 | 0.34 |
| 01/07/2022 | Non Cash Acquisition | 84.24 | 0.00 | 0.00 | 0.34 |
| 26/09/2022 | VTHO Gas Credit | 0.00 | 0.00 | 0.00 | 0.34 |
| 15/02/2023 | VTHO Credit | 8.55 | 0.02 | 0.00 | 0.36 |
| 28/03/2023 | VTHO Credit | 16.33 | 0.03 | 0.00 | 0.39 |
| 23/04/2023 | Sell VTHO | -277.86 | 0.00 | 0.05 | 0.34 |
| 27/04/2023 | VTHO Credit | 16.33 | 0.04 | 0.00 | 0.38 |
| 24/05/2023 | VTHO Credit | 12.37 | 0.02 | 0.00 | 0.40 |
| 30/06/2023 | Market Value Adjustment | 0.00 | 0.00 | 0.34 | 0.06 |
| 30/06/2023 | Closing Balance | 28.70 | 0.00 | 0.00 | 0.06 |
| Investments - XDC N | letwork | | | | |
| 01/07/2022 | Opening Balance | 39.88 | 0.00 | 0.00 | 1.36 |
| 10/12/2022 | Sell XDC for RDD | -39.00 | 0.00 | 3.55 | 2.19 |
| 30/06/2023 | Market Value Adjustment | 0.00 | 2.23 | 0.00 | 0.04 |
| | | | | | |



| Date | Description | Quantity | Debits | Credits | Balance |
|-------------------|----------------------|------------|----------|----------|----------|
| 30/06/2023 | Closing Balance | 0.88 | 0.00 | 0.00 | 0.04 |
| Investments - Zil | lliqa | | | | |
| 01/07/2022 | Opening Balance | 0.00 | 0.00 | 0.00 | 0.00 |
| 01/07/2022 | Non Cash Acquisition | 60.97 | 0.00 | 0.00 | 0.00 |
| 30/08/2022 | Buy ZIL | 17,722.33 | 1,000.00 | 0.00 | 1,000.00 |
| 09/09/2022 | ZIL Reward | 7.31 | 0.39 | 0.00 | 1,000.39 |
| 10/09/2022 | ZIL Reward | 7.29 | 0.40 | 0.00 | 1,000.79 |
| 11/09/2022 | ZIL Reward | 7.30 | 0.41 | 0.00 | 1,001.20 |
| 12/09/2022 | ZIL Reward | 7.31 | 0.41 | 0.00 | 1,001.61 |
| 13/09/2022 | ZIL Reward | 7.31 | 0.42 | 0.00 | 1,002.03 |
| 14/09/2022 | ZIL Reward | 7.34 | 0.39 | 0.00 | 1,002.42 |
| 15/09/2022 | ZIL Reward | 7.30 | 0.39 | 0.00 | 1,002.81 |
| 16/09/2022 | ZIL Reward | 7.33 | 0.34 | 0.00 | 1,003.15 |
| 17/09/2022 | ZIL Reward | 5.71 | 0.30 | 0.00 | 1,003.45 |
| 19/09/2022 | Sell ZIL | -17,841.78 | 0.00 | 1,003.15 | 0.30 |
| 26/01/2023 | Buy ZIL | 12,161.31 | 500.00 | 0.00 | 500.30 |
| 23/04/2023 | Sell ZIL | -12,167.00 | 0.00 | 500.30 | 0.00 |
| 30/06/2023 | Closing Balance | 0.02 | 0.00 | 0.00 | 0.00 |
| Investments - Be | ellevue Gold Limited | | | | |
| 01/07/2022 | Opening Balance | 0.00 | 0.00 | 0.00 | 0.00 |
| | | | | | |



| Date | Description | Quantity | Debits | Credits | Balance |
|------------------|----------------------------|------------|----------|---------------------------------------|----------|
| 23/09/2022 | Listed Security Purchase | 2,000.00 | 1,509.95 | 0.00 | 1,509.95 |
| 30/06/2023 | Market Value Adjustment | 0.00 | 1,030.05 | 0.00 | 2,540.00 |
| 30/06/2023 | Closing Balance | 2,000.00 | 0.00 | 0.00 | 2,540.00 |
| Investments - Bo | ss Energy Limited | | | | |
| 01/07/2022 | Opening Balance | 3,000.00 | 0.00 | 0.00 | 5,310.00 |
| 26/09/2022 | Listed Security Sale | -3,000.00 | 0.00 | 6,269.95 | 959.95 |
| 30/06/2023 | Market Value Adjustment | 0.00 | 959.95 | 0.00 | 0.00 |
| 30/06/2023 | Closing Balance | 0.00 | 0.00 | 0.00 | 0.00 |
| Investments - Ce | ntrex Limited | | | · · · · · · · · · · · · · · · · · · · | |
| 01/07/2022 | Opening Balance | 29,411.00 | 0.00 | 0.00 | 4,411.65 |
| 14/09/2022 | Listed Security Sale | -29,411.00 | 0.00 | 4,882.77 | 471.12 |
| 30/06/2023 | Market Value Adjustment | 0.00 | 471.12 | 0.00 | 0.00 |
| 30/06/2023 | Closing Balance | 0.00 | 0.00 | 0.00 | 0.00 |
| Investments - Co | sta Group Holdings Limited | | | | |
| 01/07/2022 | Opening Balance | 0.00 | 0.00 | 0.00 | 0.00 |
| 14/07/2022 | Listed Security Purchase | 2,000.00 | 5,129.95 | 0.00 | 5,129.95 |
| 22/07/2022 | Listed Security Sale | -2,000.00 | 0.00 | 5,129.95 | 0.00 |
| 30/06/2023 | Closing Balance | 0.00 | 0.00 | 0.00 | 0.00 |
| Investments - Oc | eanagold Corporation | | | | |
| 01/07/2022 | Opening Balance | 2,000.00 | 0.00 | 0.00 | 5,520.00 |



| Date | Description | Quantity | Debits | Credits | Balance |
|--------------------|----------------------------|-----------|----------|---------------------------------------|----------|
| 15/08/2022 | Listed Security Sale | -2,000.00 | 0.00 | 6,009.95 | 489.95 |
| 30/06/2023 | Market Value Adjustment | 0.00 | 489.95 | 0.00 | 0.00 |
| 30/06/2023 | Closing Balance | 0.00 | 0.00 | 0.00 | 0.00 |
| Investments - Pal | adin Energy Limited | | | | |
| 01/07/2022 | Opening Balance | 0.00 | 0.00 | 0.00 | 0.00 |
| 16/09/2022 | Listed Security Purchase | 1,000.00 | 988.00 | 0.00 | 988.00 |
| 23/09/2022 | Listed Security Sale | -1,000.00 | 0.00 | 988.00 | 0.00 |
| 30/06/2023 | Closing Balance | 0.00 | 0.00 | 0.00 | 0.00 |
| Investments - Reg | gis Resources Limited | | | | |
| 01/07/2022 | Opening Balance | 0.00 | 0.00 | 0.00 | 0.00 |
| 14/07/2022 | Listed Security Purchase | 3,000.00 | 4,589.95 | 0.00 | 4,589.95 |
| 30/08/2022 | Listed Security Sale | -2,500.00 | 0.00 | 3,824.96 | 764.99 |
| 15/09/2022 | Listed Security Sale | -500.00 | 0.00 | 764.99 | 0.00 |
| 30/06/2023 | Closing Balance | 0.00 | 0.00 | 0.00 | 0.00 |
| Investments - Silv | ver Lake Resources Limited | | | · · · · · · · · · · · · · · · · · · · | |
| 01/07/2022 | Opening Balance | 2,027.00 | 0.00 | 0.00 | 2,452.67 |
| 30/08/2022 | Listed Security Sale | -1,500.00 | 0.00 | 2,219.67 | 233.00 |
| 15/09/2022 | Listed Security Sale | -527.00 | 0.00 | 779.84 | 546.84 |
| 30/06/2023 | Market Value Adjustment | 0.00 | 546.84 | 0.00 | 0.00 |
| 30/06/2023 | Closing Balance | 0.00 | 0.00 | 0.00 | 0.00 |



| Date | Description | Quantity | Debits | Credits | Balance | | | |
|------------------------------|--------------------------|-----------|----------|----------|----------|--|--|--|
| nvestments - SSR Mining Inc. | | | | | | | | |
| 01/07/2022 | Opening Balance | 250.00 | 0.00 | 0.00 | 6,135.00 | | | |
| 30/08/2022 | Listed Security Sale | -5.00 | 0.00 | 139.10 | 5,995.90 | | | |
| 08/09/2022 | Listed Security Sale | -220.00 | 0.00 | 6,120.36 | 124.46 | | | |
| 14/09/2022 | Listed Security Sale | -25.00 | 0.00 | 695.49 | 819.95 | | | |
| 30/06/2023 | Market Value Adjustment | 0.00 | 819.95 | 0.00 | 0.00 | | | |
| 30/06/2023 | Closing Balance | 0.00 | 0.00 | 0.00 | 0.00 | | | |
| Investments - Tulla Re | sources PLC | | | | | | | |
| 01/07/2022 | Opening Balance | 6,896.00 | 0.00 | 0.00 | 3,758.32 | | | |
| 30/08/2022 | Listed Security Sale | -1,480.00 | 0.00 | 864.83 | 2,893.49 | | | |
| 31/08/2022 | Listed Security Sale | -3,047.00 | 0.00 | 1,780.49 | 1,113.00 | | | |
| 01/09/2022 | Listed Security Sale | -67.00 | 0.00 | 39.15 | 1,073.85 | | | |
| 06/09/2022 | Listed Security Sale | -1,302.00 | 0.00 | 760.82 | 313.03 | | | |
| 15/09/2022 | Listed Security Sale | -1,000.00 | 0.00 | 584.34 | 271.31 | | | |
| 30/06/2023 | Market Value Adjustment | 0.00 | 271.31 | 0.00 | 0.00 | | | |
| 30/06/2023 | Closing Balance | 0.00 | 0.00 | 0.00 | 0.00 | | | |
| Investments - Westgol | d Resources Limited | | | | | | | |
| 01/07/2022 | Opening Balance | 2,000.00 | 0.00 | 0.00 | 2,370.00 | | | |
| 14/07/2022 | Listed Security Purchase | 4,000.00 | 4,549.95 | 0.00 | 6,919.95 | | | |
| 26/08/2022 | Listed Security Sale | -2,000.00 | 0.00 | 4,738.59 | 2,181.36 | | | |



| Date | Description | Quantity | Debits | Credits | Balance | | | |
|----------------------|--|-------------|----------|----------|----------|--|--|--|
| 31/08/2022 | Listed Security Sale | -2,800.00 | 0.00 | 3,184.96 | 1,003.60 | | | |
| 14/09/2022 | Listed Security Sale | -1,200.00 | 0.00 | 1,364.99 | 2,368.59 | | | |
| 30/06/2023 | Market Value Adjustment | 0.00 | 2,368.59 | 0.00 | 0.00 | | | |
| 30/06/2023 | Closing Balance | 0.00 | 0.00 | 0.00 | 0.00 | | | |
| Investments - Betasl | nares Crude Oil Index Etf-Currency Hedged | (Synthetic) | | | | | | |
| 01/07/2022 | Opening Balance | 0.00 | 0.00 | 0.00 | 0.00 | | | |
| 31/08/2022 | Listed Security Purchase | 1,000.00 | 6,329.95 | 0.00 | 6,329.95 | | | |
| 15/09/2022 | Listed Security Sale | -1,000.00 | 0.00 | 6,329.95 | 0.00 | | | |
| 30/06/2023 | Closing Balance | 0.00 | 0.00 | 0.00 | 0.00 | | | |
| Investments - Betasl | nares Gold Bullion ETF - Currency Hedged | | | | | | | |
| 01/07/2022 | Opening Balance | 400.00 | 0.00 | 0.00 | 6,360.00 | | | |
| 15/09/2022 | Listed Security Sale | -400.00 | 0.00 | 7,133.99 | 773.99 | | | |
| 30/06/2023 | Market Value Adjustment | 0.00 | 773.99 | 0.00 | 0.00 | | | |
| 30/06/2023 | Closing Balance | 0.00 | 0.00 | 0.00 | 0.00 | | | |
| Investments - Globa | X Ultra Short Nasdaq 100 Hedge Fund | | | | | | | |
| 01/07/2022 | Opening Balance | 0.00 | 0.00 | 0.00 | 0.00 | | | |
| 14/07/2022 | Listed Security Purchase | 1,000.00 | 5,229.95 | 0.00 | 5,229.95 | | | |
| 15/09/2022 | Listed Security Sale | -1,000.00 | 0.00 | 5,229.95 | 0.00 | | | |
| 30/06/2023 | Closing Balance | 0.00 | 0.00 | 0.00 | 0.00 | | | |
| Investments - Vanec | nvestments - Vaneck Australian Resources ETF | | | | | | | |



| Date | Description | Quantity | Debits | Credits | Balance |
|-------------------|--|----------|----------|----------|-----------|
| 01/07/2022 | Opening Balance | 0.00 | 0.00 | 0.00 | 0.00 |
| 02/09/2022 | Listed Security Purchase | 250.00 | 8,279.95 | 0.00 | 8,279.95 |
| 26/09/2022 | Listed Security Sale | -250.00 | 0.00 | 8,279.95 | 0.00 |
| 30/06/2023 | Closing Balance | 0.00 | 0.00 | 0.00 | 0.00 |
| Investments - 1oz | Gold Bars | | | | |
| 01/07/2022 | Opening Balance | 4.00 | 0.00 | 0.00 | 10,803.60 |
| 30/06/2023 | Market Value Adjustment | 0.00 | 964.80 | 0.00 | 11,768.40 |
| 30/06/2023 | Closing Balance | 4.00 | 0.00 | 0.00 | 11,768.40 |
| Investments - 202 | 2 Australian Kangaroo 1 oz Silver Coin | | | | |
| 01/07/2022 | Opening Balance | 200.00 | 0.00 | 0.00 | 5,876.00 |
| 30/06/2023 | Market Value Adjustment | 0.00 | 3,484.00 | 0.00 | 9,360.00 |
| 30/06/2023 | Closing Balance | 200.00 | 0.00 | 0.00 | 9,360.00 |
| Investments - 5oz | Gold Bars | | | | |
| 01/07/2022 | Opening Balance | 2.00 | 0.00 | 0.00 | 26,819.00 |
| 30/06/2023 | Market Value Adjustment | 0.00 | 2,401.80 | 0.00 | 29,220.80 |
| 30/06/2023 | Closing Balance | 2.00 | 0.00 | 0.00 | 29,220.80 |
| Investments - AG | Freedom 1 oz Silver Round | | | | |
| 01/07/2022 | Opening Balance | 0.00 | 0.00 | 0.00 | 0.00 |
| 30/09/2022 | Buy AG Freedom 1 oz Silver Round | 250.00 | 9,350.00 | 0.00 | 9,350.00 |
| 30/06/2023 | Market Value Adjustment | 0.00 | 0.00 | 795.00 | 8,555.00 |
| | | | | | |



| Date | Description | Quantity | Debits | Credits | Balance |
|-----------------------|---------------------------------------|-------------|-----------|---------|------------|
| 30/06/2023 | Closing Balance | 250.00 | 0.00 | 0.00 | 8,555.00 |
| Investments - As Good | As Gold 1 oz Gold Bar | | | | |
| 01/07/2022 | Opening Balance | 50.00 | 0.00 | 0.00 | 135,045.00 |
| 30/06/2023 | Market Value Adjustment | 0.00 | 12,060.00 | 0.00 | 147,105.00 |
| 30/06/2023 | Closing Balance | 50.00 | 0.00 | 0.00 | 147,105.00 |
| Investments - As Good | As Gold 100g Gold Bar | | | | |
| 01/07/2022 | Opening Balance | 10.00 | 0.00 | 0.00 | 86,416.00 |
| 30/06/2023 | Market Value Adjustment | 0.00 | 7,711.00 | 0.00 | 94,127.00 |
| 30/06/2023 | Closing Balance | 10.00 | 0.00 | 0.00 | 94,127.00 |
| Investments - As Good | As Gold 100oz Silver Bar | | | | |
| 01/07/2022 | Opening Balance | 81.00 | 0.00 | 0.00 | 264,708.00 |
| 30/06/2023 | Market Value Adjustment | 0.00 | 29,727.00 | 0.00 | 294,435.00 |
| 30/06/2023 | Closing Balance | 81.00 | 0.00 | 0.00 | 294,435.00 |
| Investments - As Good | As Gold 2022 Australian Kangaroo 1 oz | Silver Coin | | | |
| 01/07/2022 | Opening Balance | 200.00 | 0.00 | 0.00 | 5,876.00 |
| 30/06/2023 | Market Value Adjustment | 0.00 | 3,484.00 | 0.00 | 9,360.00 |
| 30/06/2023 | Closing Balance | 200.00 | 0.00 | 0.00 | 9,360.00 |
| Investments - As Good | As Gold Premium 1 kilo Silver Bar | | | | |
| 01/07/2022 | Opening Balance | 90.00 | 0.00 | 0.00 | 85,012.20 |
| 30/09/2022 | Unlisted Security Purchase | 20.00 | 20,740.00 | 0.00 | 105,752.20 |



| Date | Description | Quantity | Debits | Credits | Balance |
|-----------------------|---|----------|-----------|---------|------------|
| 17/02/2023 | Unlisted Security Purchase | 45.00 | 49,014.00 | 0.00 | 154,766.20 |
| 30/06/2023 | Market Value Adjustment | 0.00 | 29,249.80 | 0.00 | 184,016.00 |
| 30/06/2023 | Closing Balance | 155.00 | 0.00 | 0.00 | 184,016.00 |
| Investments - As Goo | d As Gold Premium 10 oz Silver Bar | | | | |
| 01/07/2022 | Opening Balance | 0.00 | 0.00 | 0.00 | 0.00 |
| 30/09/2022 | Buy As Good As Gold Premium 10 oz Silver Bar | 60.00 | 20,682.00 | 0.00 | 20,682.00 |
| 30/06/2023 | Market Value Adjustment | 0.00 | 3,090.00 | 0.00 | 23,772.00 |
| 30/06/2023 | Closing Balance | 60.00 | 0.00 | 0.00 | 23,772.00 |
| Investments - Perth M | lint 10oz Gold Bar | | | | |
| 01/07/2022 | Opening Balance | 1.00 | 0.00 | 0.00 | 27,559.00 |
| 30/06/2023 | Market Value Adjustment | 0.00 | 1,586.80 | 0.00 | 29,145.80 |
| 30/06/2023 | Closing Balance | 1.00 | 0.00 | 0.00 | 29,145.80 |
| Investments - Perth M | lint 2.5oz Gold Bar | | | | |
| 01/07/2022 | Opening Balance | 3.00 | 0.00 | 0.00 | 20,669.25 |
| 30/06/2023 | Market Value Adjustment | 0.00 | 1,246.35 | 0.00 | 21,915.60 |
| 30/06/2023 | Closing Balance | 3.00 | 0.00 | 0.00 | 21,915.60 |
| Investments - Sunshi | ne Mint 1 oz Silver Round | | | | |
| 01/07/2022 | Opening Balance | 150.00 | 0.00 | 0.00 | 5,790.00 |
| 30/06/2023 | Market Value Adjustment | 0.00 | 0.00 | 657.00 | 5,133.00 |
| | | | | | |



| Date | Description | Quantity | Debits | Credits | Balance | | | | |
|----------------------|---|----------|-----------|-----------|------------|--|--|--|--|
| 30/06/2023 | Closing Balance | 150.00 | 0.00 | 0.00 | 5,133.00 | | | | |
| Investments - Intera | Investments - Interactive Brokers (U8477676) | | | | | | | | |
| 01/07/2022 | Opening Balance | 0.00 | 0.00 | 0.00 | 0.00 | | | | |
| 08/11/2022 | Electronic Fund Transfer | 0.00 | 15,000.00 | 0.00 | 15,000.00 | | | | |
| 09/11/2022 | Electronic Fund Transfer | 0.00 | 5,000.00 | 0.00 | 20,000.00 | | | | |
| 01/05/2023 | Disbursement Initiated | 0.00 | 0.00 | 11,349.00 | 8,651.00 | | | | |
| 06/06/2023 | Disbursement Initiated | 0.00 | 0.00 | 1,700.00 | 6,951.00 | | | | |
| 30/06/2023 | Distributions | 0.00 | 1.88 | 0.00 | 6,952.88 | | | | |
| 30/06/2023 | Interest Paid & Commissions | 0.00 | 0.00 | 99.96 | 6,852.92 | | | | |
| 30/06/2023 | Realised Gain - balancing figure | 0.00 | 608.03 | 0.00 | 7,460.95 | | | | |
| 30/06/2023 | Realised Loss | 0.00 | 0.00 | 7,448.88 | 12.07 | | | | |
| 30/06/2023 | Closing Balance | 0.00 | 0.00 | 0.00 | 12.07 | | | | |
| Cash At Bank - CBA | Accelerator | | | | | | | | |
| 01/07/2022 | Opening Balance | 0.00 | 0.00 | 0.00 | 189,238.18 | | | | |
| 01/07/2022 | Credit Interest | 0.00 | 14.44 | 0.00 | 189,252.62 | | | | |
| 04/07/2022 | DEFT INSURANCE NetBank BPAY 20362 4054728191701997 Pay insurance | 0.00 | 0.00 | 2,507.78 | 186,744.84 | | | | |
| 04/07/2022 | TAX OFFICE PAYMENTS NetBank BPAY 75556 4432656435574260 Qtrly tax assess | 0.00 | 0.00 | 2,044.00 | 184,700.84 | | | | |
| 18/07/2022 | Direct Debit 062934 COMMSEC SECURITI COMMSEC | 0.00 | 0.00 | 19,499.80 | 165,201.04 | | | | |

| Date | Description | Quantity | Debits | Credits | Balance | | | | |
|-------------------------|---|----------|-----------|-----------|------------|--|--|--|--|
| 30/06/2023 | Closing Balance | 150.00 | 0.00 | 0.00 | 5,133.00 | | | | |
| Investments - Interacti | nvestments - Interactive Brokers (U8477676) | | | | | | | | |
| 01/07/2022 | Opening Balance | 0.00 | 0.00 | 0.00 | 0.00 | | | | |
| 08/11/2022 | Electronic Fund Transfer | 0.00 | 15,000.00 | 0.00 | 15,000.00 | | | | |
| 09/11/2022 | Electronic Fund Transfer | 0.00 | 5,000.00 | 0.00 | 20,000.00 | | | | |
| 01/05/2023 | Disbursement Initiated | 0.00 | 0.00 | 11,349.00 | 8,651.00 | | | | |
| 06/06/2023 | Disbursement Initiated | 0.00 | 0.00 | 1,700.00 | 6,951.00 | | | | |
| 30/06/2023 | Distributions | 0.00 | 1.88 | 0.00 | 6,952.88 | | | | |
| 30/06/2023 | Interest Paid & Commissions | 0.00 | 0.00 | 99.96 | 6,852.92 | | | | |
| 30/06/2023 | Realised Gain - balancing figure | 0.00 | 608.03 | 0.00 | 7,460.95 | | | | |
| 30/06/2023 | Realised Loss | 0.00 | 0.00 | 7,448.88 | 12.07 | | | | |
| 30/06/2023 | Closing Balance | 0.00 | 0.00 | 0.00 | 12.07 | | | | |
| Cash At Bank - CBA A | ccelerator | | | | | | | | |
| 01/07/2022 | Opening Balance | 0.00 | 0.00 | 0.00 | 189,238.18 | | | | |
| 01/07/2022 | Credit Interest | 0.00 | 14.44 | 0.00 | 189,252.62 | | | | |
| 04/07/2022 | DEFT INSURANCE NetBank BPAY 20362 4054728191701997 Pay insurance | 0.00 | 0.00 | 2,507.78 | 186,744.84 | | | | |
| 04/07/2022 | TAX OFFICE PAYMENTS NetBank BPAY 75556 4432656435574260 Qtrly tax assess | 0.00 | 0.00 | 2,044.00 | 184,700.84 | | | | |
| 18/07/2022 | Direct Debit 062934 COMMSEC SECURITI COMMSEC | 0.00 | 0.00 | 19,499.80 | 165,201.04 | | | | |



| Date | Description | Quantity | Debits | Credits | Balance |
|------------|---|----------|----------|-----------|------------|
| 26/07/2022 | Direct Credit 062895 COMMONWEALTH SEC COMMSEC | 0.00 | 5,100.05 | 0.00 | 170,301.09 |
| 29/07/2022 | Transfer To CoinSpot NetBank 996320385152 | 0.00 | 0.00 | 5,000.00 | 165,301.09 |
| 31/07/2022 | Transfer To CoinSpot NetBank 996320444836 | 0.00 | 0.00 | 5,000.00 | 160,301.09 |
| 01/08/2022 | Credit Interest | 0.00 | 24.12 | 0.00 | 160,325.21 |
| 13/08/2022 | Transfer To CoinSpot NetBank 996321090046 | 0.00 | 0.00 | 5,000.00 | 155,325.21 |
| 17/08/2022 | Direct Credit 062895 COMMONWEALTH SEC COMMSEC | 0.00 | 4,730.05 | 0.00 | 160,055.26 |
| 30/08/2022 | Direct Credit 062895 COMMONWEALTH SEC COMMSEC | 0.00 | 1,970.05 | 0.00 | 162,025.31 |
| 30/08/2022 | Transfer To CoinSpot NetBank 996321864423 | 0.00 | 0.00 | 20,000.00 | 142,025.31 |
| 01/09/2022 | Credit Interest | 0.00 | 59.96 | 0.00 | 142,085.27 |
| 01/09/2022 | Direct Credit 062895 COMMONWEALTH SEC COMMSEC | 0.00 | 92.35 | 0.00 | 142,177.62 |
| 02/09/2022 | Direct Credit 062895 COMMONWEALTH SEC COMMSEC | 0.00 | 4,158.49 | 0.00 | 146,336.11 |
| 06/09/2022 | Direct Debit 062934 COMMSEC SECURITI COMMSEC | 0.00 | 0.00 | 8,245.11 | 138,091.00 |
| 07/09/2022 | Direct Credit 458106 SSR DIVIDEND SEP22/00802096 | 0.00 | 18.56 | 0.00 | 138,109.56 |
| 08/09/2022 | Direct Credit 062895 COMMONWEALTH SEC COMMSEC | 0.00 | 677.04 | 0.00 | 138,786.60 |
| 12/09/2022 | Direct Credit 062895 COMMONWEALTH SEC COMMSEC | 0.00 | 4,514.40 | 0.00 | 143,301.00 |



| Date | Description | Quantity | Debits | Credits | Balance |
|------------|---|----------|-----------|-----------|------------|
| 16/09/2022 | Direct Credit 062895 COMMONWEALTH SEC COMMSEC | 0.00 | 6,368.59 | 0.00 | 149,669.59 |
| 19/09/2022 | Direct Credit 062895 COMMONWEALTH SEC COMMSEC | 0.00 | 18,322.65 | 0.00 | 167,992.24 |
| 23/09/2022 | Transfer to xx9658 CommBank app shares | 0.00 | 0.00 | 10,000.00 | 157,992.24 |
| 23/09/2022 | Wdl Branch WHYALLA | 0.00 | 0.00 | 50,000.00 | 107,992.24 |
| 29/09/2022 | TAX OFFICE PAYMENTS NetBank BPAY 75556 4432656435574260 Brown SF Tax 2021 | 0.00 | 0.00 | 2,085.00 | 105,907.24 |
| 01/10/2022 | Credit Interest | 0.00 | 89.52 | 0.00 | 105,996.76 |
| 03/10/2022 | Transfer To Gold Australia SA Pty Ltd NetBank SMSF Silver purchase | 0.00 | 0.00 | 20,000.00 | 85,996.76 |
| 04/10/2022 | Transfer to other Bank NetBank SI 00019474 | 0.00 | 0.00 | 20,000.00 | 65,996.76 |
| 05/10/2022 | Transfer to other Bank NetBank SI 00019474 | 0.00 | 0.00 | 10,772.00 | 55,224.76 |
| 01/11/2022 | Credit Interest | 0.00 | 52.37 | 0.00 | 55,277.13 |
| 08/11/2022 | Transfer from xx9658 NetBank Shares interactive | 0.00 | 20,000.00 | 0.00 | 75,277.13 |
| 08/11/2022 | Transfer to CBA A/c NetBank SMSF Emily Cooper | 0.00 | 0.00 | 1,857.90 | 73,419.23 |
| 08/11/2022 | Transfer To INTERACTIVE BROKERS AUSTRALI NetBank U8477676 / Brown Superfund | 0.00 | 0.00 | 15,000.00 | 58,419.23 |
| 08/11/2022 | Transfer to xx1951 NetBank Refund expense | 0.00 | 0.00 | 2,194.50 | 56,224.73 |
| 09/11/2022 | Transfer to other Bank NetBank U8477676 Brown SF | 0.00 | 0.00 | 5,000.00 | 51,224.73 |
| 24/11/2022 | Direct Credit 012721 ATO ATO008000017526339 | 0.00 | 75.65 | 0.00 | 51,300.38 |



| Date | Description | Quantity | Debits | Credits | Balance |
|------------|--|----------|-----------|-----------|-----------|
| 01/12/2022 | Credit Interest | 0.00 | 51.55 | 0.00 | 51,351.93 |
| 02/12/2022 | Fast Transfer From CoinSpot CREDIT TO ACCOUNT | 0.00 | 21,791.00 | 0.00 | 73,142.93 |
| 08/12/2022 | Direct Credit 012721 ATO ATO002000017741377 | 0.00 | 1,000.00 | 0.00 | 74,142.93 |
| 01/01/2023 | Credit Interest | 0.00 | 80.98 | 0.00 | 74,223.91 |
| 15/01/2023 | Transfer To CoinSpot NetBank 996327990330 | 0.00 | 0.00 | 2,500.00 | 71,723.91 |
| 26/01/2023 | Transfer To CoinSpot NetBank 996328469044 | 0.00 | 0.00 | 10,000.00 | 61,723.91 |
| 01/02/2023 | Credit Interest | 0.00 | 81.31 | 0.00 | 61,805.22 |
| 07/02/2023 | CBA CR CARD AUTOPAY PMNT 5520335212921951 | 0.00 | 0.00 | 1,311.21 | 60,494.01 |
| 17/02/2023 | Transfer To Gold Australia SA Pty Ltd NetBank SI-00021597 | 0.00 | 0.00 | 20,000.00 | 40,494.01 |
| 01/03/2023 | Credit Interest | 0.00 | 54.62 | 0.00 | 40,548.63 |
| 03/03/2023 | TAX OFFICE PAYMENTS NetBank BPAY 75556 3009679072175094 over payment super | 0.00 | 0.00 | 500.00 | 40,048.63 |
| 07/03/2023 | CBA CR CARD AUTOPAY PMNT 5520335212921951 | 0.00 | 0.00 | 2,862.83 | 37,185.80 |
| 01/04/2023 | Credit Interest | 0.00 | 48.81 | 0.00 | 37,234.61 |
| 04/04/2023 | CBA CR CARD AUTOPAY PMNT 5520335212921951 | 0.00 | 0.00 | 306.99 | 36,927.62 |
| 14/04/2023 | Transfer to xx6414 NetBank PAY VW | 0.00 | 0.00 | 21,000.00 | 15,927.62 |
| 24/04/2023 | Transfer To SMSF Australia NetBank Brown SMSF INV-1334 | 0.00 | 0.00 | 1,540.00 | 14,387.62 |

| Date | Description | Quantity | Debits | Credits | Balance |
|------------------|---|----------|-----------|---------|-----------|
| 25/04/2023 | Fast Transfer From CoinSpot CREDIT TO ACCOUNT | 0.00 | 11,000.00 | 0.00 | 25,387.62 |
| 27/04/2023 | Fast Transfer From CoinSpot CREDIT TO ACCOUNT | 0.00 | 2,246.48 | 0.00 | 27,634.10 |
| 01/05/2023 | 1/BROWN SUPERFUND REF 2023050100019849 RFB/WITHDRAWAL | 0.00 | 11,349.00 | 0.00 | 38,983.10 |
| 01/05/2023 | Credit Interest | 0.00 | 35.77 | 0.00 | 39,018.87 |
| 01/06/2023 | Credit Interest | 0.00 | 56.23 | 0.00 | 39,075.10 |
| 06/06/2023 | 1/BROWN SUPERFUND REF 2023060600018288 /RFB/WITHDRAWAL | 0.00 | 1,700.00 | 0.00 | 40,775.10 |
| 30/06/2023 | Closing Balance | 0.00 | 0.00 | 0.00 | 40,775.10 |
| Cash At Bank - C | CBA Direct Investment Account | | | | |
| 01/07/2022 | Opening Balance | 0.00 | 0.00 | 0.00 | 0.00 |
| 20/09/2022 | Direct Debit 062934 COMMSEC SECURITI COMMSEC | 0.00 | 0.00 | 108.00 | 108.00 |
| 20/09/2022 | Direct Debit 062934 COMMSEC SECURITI COMMSEC | 0.00 | 0.00 | 880.00 | 988.00 |
| 20/09/2022 | Return 20/09/22 Direct Debit 062934 COMMSEC SECURITI COMMSEC | 0.00 | 108.00 | 0.00 | 880.00 |
| 20/00/2022 | Return 20/00/22 Direct Debit 062034 | 0.00 | 880.00 | 0.00 | 0.00 |

| 01/07/2022 | Opening Balance | 0.00 | 0.00 | 0.00 | 0.00 |
|------------|---|------|-----------|--------|----------|
| 20/09/2022 | Direct Debit 062934 COMMSEC SECURITI COMMSEC | 0.00 | 0.00 | 108.00 | 108.00 |
| 20/09/2022 | Direct Debit 062934 COMMSEC SECURITI COMMSEC | 0.00 | 0.00 | 880.00 | 988.00 |
| 20/09/2022 | Return 20/09/22 Direct Debit 062934 COMMSEC SECURITI COMMSEC | 0.00 | 108.00 | 0.00 | 880.00 |
| 20/09/2022 | Return 20/09/22 Direct Debit 062934 COMMSEC SECURITI COMMSEC | 0.00 | 880.00 | 0.00 | 0.00 |
| 20/09/2022 | Unpaid Payment Fee | 0.00 | 0.00 | 5.00 | 5.00 |
| 20/09/2022 | Unpaid Payment Fee | 0.00 | 0.00 | 5.00 | 10.00 |
| 23/09/2022 | Transfer from xx5086 CommBank app shares | 0.00 | 10,000.00 | 0.00 | 9,990.00 |
| | | | | | |

| Date | Description | Quantity | Debits | Credits | Balance |
|--------------------------------------|--|----------|-----------|-----------|-----------|
| 28/09/2022 | Direct Credit 062895 COMMONWEALTH SEC COMMSEC | 0.00 | 13,294.65 | 0.00 | 23,284.65 |
| 01/10/2022 | Credit Interest | 0.00 | 3.06 | 0.00 | 23,287.71 |
| 01/10/2022 | Debit Excess Interest | 0.00 | 0.00 | 0.01 | 23,287.70 |
| 01/11/2022 | Credit Interest | 0.00 | 33.94 | 0.00 | 23,321.64 |
| 01/11/2022 | TFN Withholding Tax | 0.00 | 0.00 | 15.00 | 23,306.64 |
| 08/11/2022 | Transfer to xx5086 NetBank Shares interactive | 0.00 | 0.00 | 20,000.00 | 3,306.64 |
| 01/12/2022 | Credit Interest | 0.00 | 8.05 | 0.00 | 3,314.69 |
| 01/03/2023 | Credit Interest | 0.00 | 0.11 | 0.00 | 3,314.80 |
| 01/04/2023 | Credit Interest | 0.00 | 0.84 | 0.00 | 3,315.64 |
| 01/05/2023 | Credit Interest | 0.00 | 0.95 | 0.00 | 3,316.59 |
| 01/06/2023 | Credit Interest | 0.00 | 0.99 | 0.00 | 3,317.58 |
| 30/06/2023 | Closing Balance | 0.00 | 0.00 | 0.00 | 3,317.58 |
| Cash At Bank - Coinspot Cash Account | | | | | |

| 01/07/2022 | Opening Balance | 0.00 | |
|------------|--|------|--|
| 29/07/2022 | Buy LINK | 0.00 | |
| 29/07/2022 | Transfer To CoinSpot NetBank 996320385152 | 0.00 | |
| 31/07/2022 | Buy ADA | 0.00 | |
| 31/07/2022 | Buy DAG | 0.00 | |
| 31/07/2022 | Buy XLM | 0.00 | |



| 0.00 | 0.00 | 34.27 |
|----------|----------|----------|
| 0.00 | 5,000.00 | 4,965.73 |
| 5,000.00 | 0.00 | 34.27 |
| 0.00 | 1,000.00 | 965.73 |
| 0.00 | 1,000.00 | 1,965.73 |
| 0.00 | 1,000.00 | 2,965.73 |

| Date | Description | Quantity | Debits | Credits | Balance |
|------------|--|----------|----------|----------|-----------|
| 31/07/2022 | Buy XRP | 0.00 | 0.00 | 10.00 | 2,975.73 |
| 31/07/2022 | Buy XRP | 0.00 | 0.00 | 1,000.00 | 3,975.73 |
| 31/07/2022 | Transfer To CoinSpot NetBank 996320444836 | 0.00 | 5,000.00 | 0.00 | 1,024.27 |
| 08/08/2022 | Buy ETH | 0.00 | 0.00 | 1,024.30 | 0.03 |
| 13/08/2022 | Buy DAG | 0.00 | 0.00 | 1,000.00 | 1,000.03 |
| 13/08/2022 | Buy DYDX | 0.00 | 0.00 | 1,000.00 | 2,000.03 |
| 13/08/2022 | Buy IMX | 0.00 | 0.00 | 1,000.00 | 3,000.03 |
| 13/08/2022 | Buy MATIC | 0.00 | 0.00 | 1,000.00 | 4,000.03 |
| 13/08/2022 | Buy SOL | 0.00 | 0.00 | 1,000.00 | 5,000.03 |
| 13/08/2022 | Transfer To CoinSpot NetBank 996321090046 | 0.00 | 5,000.00 | 0.00 | 0.03 |
| 29/08/2022 | Sell ADA | 0.00 | 796.81 | 0.00 | 796.78 |
| 29/08/2022 | Sell DAG | 0.00 | 1,182.02 | 0.00 | 1,978.80 |
| 29/08/2022 | Sell DYDX | 0.00 | 643.27 | 0.00 | 2,622.07 |
| 29/08/2022 | Sell ETH | 0.00 | 2,774.94 | 0.00 | 5,397.01 |
| 29/08/2022 | Sell IMX | 0.00 | 716.09 | 0.00 | 6,113.10 |
| 29/08/2022 | Sell LINK | 0.00 | 2,203.54 | 0.00 | 8,316.64 |
| 29/08/2022 | Sell MATIC | 0.00 | 779.14 | 0.00 | 9,095.78 |
| 29/08/2022 | Sell SOL | 0.00 | 641.73 | 0.00 | 9,737.51 |
| 29/08/2022 | Sell XLM | 0.00 | 824.81 | 0.00 | 10,562.32 |
| | | | | | |



| Date | Description | Quantity | Debits | Credits | Balance |
|------------|--|----------|-----------|-----------|-----------|
| 29/08/2022 | Sell XRP | 0.00 | 802.60 | 0.00 | 11,364.92 |
| 30/08/2022 | Buy ETH | 0.00 | 0.00 | 1,000.00 | 10,364.92 |
| 30/08/2022 | Buy LINK | 0.00 | 0.00 | 3,000.00 | 7,364.92 |
| 30/08/2022 | Buy LTC | 0.00 | 0.00 | 1,000.00 | 6,364.92 |
| 30/08/2022 | Buy SHIB | 0.00 | 0.00 | 1,000.01 | 5,364.91 |
| 30/08/2022 | Buy TFUEL | 0.00 | 0.00 | 2,266.96 | 3,097.95 |
| 30/08/2022 | Buy TFUEL | 0.00 | 0.00 | 3,000.00 | 97.95 |
| 30/08/2022 | Buy THETA | 0.00 | 0.00 | 4,000.00 | 3,902.05 |
| 30/08/2022 | Buy THETA | 0.00 | 0.00 | 5,000.00 | 8,902.05 |
| 30/08/2022 | Buy THETA | 0.00 | 0.00 | 7,000.00 | 15,902.05 |
| 30/08/2022 | Buy XRP | 0.00 | 0.00 | 577.96 | 16,480.01 |
| 30/08/2022 | Buy XRP | 0.00 | 0.00 | 2,420.02 | 18,900.03 |
| 30/08/2022 | Buy ZIL | 0.00 | 0.00 | 1,000.00 | 19,900.03 |
| 30/08/2022 | Buy ZRX | 0.00 | 0.00 | 100.00 | 20,000.03 |
| 30/08/2022 | Transfer To CoinSpot NetBank 996321864423 | 0.00 | 20,000.00 | 0.00 | 0.03 |
| 16/09/2022 | Sell ETH | 0.00 | 931.43 | 0.00 | 931.40 |
| 16/09/2022 | Sell THETA | 0.00 | 11,596.15 | 0.00 | 12,527.55 |
| 17/09/2022 | Buy THETA | 0.00 | 0.00 | 14,000.00 | 1,472.45 |
| 17/09/2022 | Sell SHIB | 0.00 | 879.27 | 0.00 | 593.18 |



| Balance | Credits | Debits | Quantity | Description | Date |
|-----------|-----------|-----------|----------|-------------|------------|
| 2.17 | 0.00 | 595.35 | 0.00 | Sell SSV | 17/09/2022 |
| 2,509.22 | 0.00 | 2,507.05 | 0.00 | Sell ADA | 19/09/2022 |
| 4,733.00 | 0.00 | 2,223.78 | 0.00 | Sell LINK | 19/09/2022 |
| 5,698.75 | 0.00 | 965.75 | 0.00 | Sell LTC | 19/09/2022 |
| 10,047.49 | 0.00 | 4,348.74 | 0.00 | Sell TFUEL | 19/09/2022 |
| 22,745.89 | 0.00 | 12,698.40 | 0.00 | Sell THETA | 19/09/2022 |
| 23,606.38 | 0.00 | 860.49 | 0.00 | Sell ZIL | 19/09/2022 |
| 19,606.38 | 4,000.00 | 0.00 | 0.00 | Buy TFUEL | 20/09/2022 |
| 17,606.38 | 2,000.00 | 0.00 | 0.00 | Buy ADA | 21/09/2022 |
| 16,606.38 | 1,000.00 | 0.00 | 0.00 | Buy LTC | 22/09/2022 |
| 6,606.38 | 10,000.00 | 0.00 | 0.00 | Buy THETA | 22/09/2022 |
| 3,606.38 | 3,000.00 | 0.00 | 0.00 | Buy XLM | 23/09/2022 |
| 999.97 | 2,606.41 | 0.00 | 0.00 | Buy ETH | 24/09/2022 |
| 0.03 | 1,000.00 | 0.00 | 0.00 | Buy RAD | 24/09/2022 |
| 2,369.57 | 0.00 | 2,369.60 | 0.00 | Sell ETH | 25/09/2022 |
| 1,999.97 | 369.60 | 0.00 | 0.00 | Buy ADA | 01/10/2022 |
| 999.97 | 1,000.00 | 0.00 | 0.00 | Buy LINK | 01/10/2022 |
| 0.03 | 1,000.00 | 0.00 | 0.00 | Buy RNDR | 01/10/2022 |
| 911.17 | 0.00 | 911.20 | 0.00 | Sell LINK | 02/10/2022 |
| 10,954.60 | 0.00 | 10,043.43 | 0.00 | Sell THETA | 02/10/2022 |



| Date | Description | Quantity | Debits | Credits | Balance |
|------------|-------------|----------|----------|----------|-----------|
| 03/10/2022 | Sell RNDR | 0.00 | 920.47 | 0.00 | 11,875.07 |
| 03/10/2022 | Sell TFUEL | 0.00 | 3,908.82 | 0.00 | 15,783.89 |
| 05/10/2022 | Buy LINK | 0.00 | 0.00 | 1,000.00 | 14,783.89 |
| 05/10/2022 | Buy RNDR | 0.00 | 0.00 | 1,000.00 | 13,783.89 |
| 05/10/2022 | Buy TFUEL | 0.00 | 0.00 | 2,000.00 | 11,783.89 |
| 05/10/2022 | Buy THETA | 0.00 | 0.00 | 8,000.00 | 3,783.89 |
| 11/10/2022 | Sell ADA | 0.00 | 2,154.62 | 0.00 | 5,938.51 |
| 11/10/2022 | Sell LINK | 0.00 | 908.00 | 0.00 | 6,846.51 |
| 13/10/2022 | Sell RAD | 0.00 | 931.32 | 0.00 | 7,777.83 |
| 13/10/2022 | Sell THETA | 0.00 | 7,033.40 | 0.00 | 14,811.23 |
| 13/10/2022 | Sell XLM | 0.00 | 2,604.58 | 0.00 | 17,415.81 |
| 31/10/2022 | Buy ALGO | 0.00 | 0.00 | 3,900.00 | 13,515.81 |
| 06/11/2022 | Buy MATIC | 0.00 | 0.00 | 2,000.00 | 11,515.81 |
| 09/11/2022 | Sell XRP | 0.00 | 3,879.20 | 0.00 | 15,395.01 |
| 10/11/2022 | Sell LTC | 0.00 | 834.90 | 0.00 | 16,229.91 |
| 10/11/2022 | Sell MATIC | 0.00 | 1,303.05 | 0.00 | 17,532.96 |
| 10/11/2022 | Sell TFUEL | 0.00 | 1,662.38 | 0.00 | 19,195.34 |
| 11/11/2022 | Buy ADA | 0.00 | 0.00 | 2,500.00 | 16,695.34 |
| 11/11/2022 | Buy MATIC | 0.00 | 0.00 | 1,500.00 | 15,195.34 |
| 11/11/2022 | Buy THETA | 0.00 | 0.00 | 2,500.00 | 12,695.34 |



| Date | Description | Quantity | Debits | Credits | Balance |
|------------|---|----------|----------|-----------|-----------|
| 11/11/2022 | Buy XRP | 0.00 | 0.00 | 2,500.00 | 10,195.34 |
| 12/11/2022 | Sell ALGO | 0.00 | 2,800.91 | 0.00 | 12,996.25 |
| 12/11/2022 | Sell MATIC | 0.00 | 1,236.07 | 0.00 | 14,232.32 |
| 12/11/2022 | Sell RNDR | 0.00 | 976.63 | 0.00 | 15,208.95 |
| 12/11/2022 | Sell THETA | 0.00 | 2,209.93 | 0.00 | 17,418.88 |
| 12/11/2022 | Sell XRP | 0.00 | 2,260.79 | 0.00 | 19,679.67 |
| 13/11/2022 | Sell ADA | 0.00 | 2,111.36 | 0.00 | 21,791.03 |
| 02/12/2022 | Fast Transfer From CoinSpot CREDIT TO ACCOUNT | 0.00 | 0.00 | 21,791.00 | 0.03 |
| 15/01/2023 | Buy AAVE | 0.00 | 0.00 | 50.00 | 49.97 |
| 15/01/2023 | Buy ADA | 0.00 | 0.00 | 100.00 | 149.97 |
| 15/01/2023 | Buy CAKE | 0.00 | 0.00 | 100.00 | 249.97 |
| 15/01/2023 | Buy DAG | 0.00 | 0.00 | 200.00 | 449.97 |
| 15/01/2023 | Buy DOT | 0.00 | 0.00 | 50.00 | 499.97 |
| 15/01/2023 | Buy DYDX | 0.00 | 0.00 | 100.00 | 599.97 |
| 15/01/2023 | Buy FTM | 0.00 | 0.00 | 100.00 | 699.97 |
| 15/01/2023 | Buy GRT | 0.00 | 0.00 | 50.00 | 749.97 |
| 15/01/2023 | Buy HBAR | 0.00 | 0.00 | 50.00 | 799.97 |
| 15/01/2023 | Buy IMX | 0.00 | 0.00 | 50.00 | 849.97 |
| 15/01/2023 | Buy MATIC | 0.00 | 0.00 | 100.00 | 949.97 |



| Date | Description | Quantity | Debits | Credits | Balance |
|------------|--|----------|----------|----------|----------|
| 15/01/2023 | Buy NMR | 0.00 | 0.00 | 200.00 | 1,149.97 |
| 15/01/2023 | Buy QNT | 0.00 | 0.00 | 50.00 | 1,199.97 |
| 15/01/2023 | Buy RNDR | 0.00 | 0.00 | 200.00 | 1,399.97 |
| 15/01/2023 | Buy RUNE | 0.00 | 0.00 | 100.00 | 1,499.97 |
| 15/01/2023 | Buy SOL | 0.00 | 0.00 | 50.00 | 1,549.97 |
| 15/01/2023 | Buy SYS | 0.00 | 0.00 | 50.00 | 1,599.97 |
| 15/01/2023 | Buy THETA | 0.00 | 0.00 | 500.00 | 2,099.97 |
| 15/01/2023 | Buy TRU | 0.00 | 0.00 | 50.00 | 2,149.97 |
| 15/01/2023 | Buy UNI | 0.00 | 0.00 | 200.00 | 2,349.97 |
| 15/01/2023 | Buy VET | 0.00 | 0.00 | 50.00 | 2,399.97 |
| 15/01/2023 | Buy XRP | 0.00 | 0.00 | 100.00 | 2,499.97 |
| 15/01/2023 | Transfer To CoinSpot NetBank 996327990330 | 0.00 | 2,500.00 | 0.00 | 0.03 |
| 26/01/2023 | Buy GAS | 0.00 | 0.00 | 139.32 | 139.29 |
| 26/01/2023 | Buy GAS | 0.00 | 0.00 | 278.67 | 417.96 |
| 26/01/2023 | Buy RDD | 0.00 | 0.00 | 400.00 | 817.96 |
| 26/01/2023 | Buy TFUEL | 0.00 | 0.00 | 2,000.00 | 2,817.96 |
| 26/01/2023 | Buy THETA | 0.00 | 0.00 | 6,000.00 | 8,817.96 |
| 26/01/2023 | Buy XRP | 0.00 | 0.00 | 500.00 | 9,317.96 |
| 26/01/2023 | Buy ZIL | 0.00 | 0.00 | 500.00 | 9,817.96 |



| Date | Description | Quantity | Debits | Credits | Balance |
|------------|--|----------|-----------|---------|----------|
| 26/01/2023 | Transfer To CoinSpot NetBank 996328469044 | 0.00 | 10,000.00 | 0.00 | 182.04 |
| 23/04/2023 | Sell AAVE | 0.00 | 46.92 | 0.00 | 228.96 |
| 23/04/2023 | Sell ADA | 0.00 | 113.22 | 0.00 | 342.18 |
| 23/04/2023 | Sell CAKE | 0.00 | 91.38 | 0.00 | 433.56 |
| 23/04/2023 | Sell DAG | 0.00 | 161.03 | 0.00 | 594.59 |
| 23/04/2023 | Sell DOT | 0.00 | 50.40 | 0.00 | 644.99 |
| 23/04/2023 | Sell DYDX | 0.00 | 166.97 | 0.00 | 811.96 |
| 23/04/2023 | Sell FTM | 0.00 | 135.02 | 0.00 | 946.98 |
| 23/04/2023 | Sell GRT | 0.00 | 87.64 | 0.00 | 1,034.62 |
| 23/04/2023 | Sell HBAR | 0.00 | 59.03 | 0.00 | 1,093.65 |
| 23/04/2023 | Sell IMX | 0.00 | 87.26 | 0.00 | 1,180.91 |
| 23/04/2023 | Sell LTC | 0.00 | 87.85 | 0.00 | 1,268.76 |
| 23/04/2023 | Sell MATIC | 0.00 | 105.01 | 0.00 | 1,373.77 |
| 23/04/2023 | Sell NEO | 0.00 | 31.46 | 0.00 | 1,405.23 |
| 23/04/2023 | Sell OMG | 0.00 | 0.86 | 0.00 | 1,406.09 |
| 23/04/2023 | Sell QNT | 0.00 | 44.89 | 0.00 | 1,450.98 |
| 23/04/2023 | Sell RAD | 0.00 | 1.20 | 0.00 | 1,452.18 |
| 23/04/2023 | Sell RDD | 0.00 | 131.50 | 0.00 | 1,583.68 |
| 23/04/2023 | Sell RUNE | 0.00 | 80.29 | 0.00 | 1,663.97 |



| Date | Description | Quantity | Debits | Credits | Balance |
|------------|--|----------|----------|-----------|-----------|
| 23/04/2023 | Sell SOL | 0.00 | 48.45 | 0.00 | 1,712.42 |
| 23/04/2023 | Sell SYS | 0.00 | 62.07 | 0.00 | 1,774.49 |
| 23/04/2023 | Sell TRU | 0.00 | 90.97 | 0.00 | 1,865.46 |
| 23/04/2023 | Sell UNI | 0.00 | 167.66 | 0.00 | 2,033.12 |
| 23/04/2023 | Sell VET | 0.00 | 54.07 | 0.00 | 2,087.19 |
| 23/04/2023 | Sell VTHO | 0.00 | 0.58 | 0.00 | 2,087.77 |
| 23/04/2023 | Sell XLM | 0.00 | 79.26 | 0.00 | 2,167.03 |
| 23/04/2023 | Sell XRP | 0.00 | 695.64 | 0.00 | 2,862.67 |
| 23/04/2023 | Sell ZIL | 0.00 | 598.51 | 0.00 | 3,461.18 |
| 24/04/2023 | Sell GAS | 0.00 | 460.56 | 0.00 | 3,921.74 |
| 24/04/2023 | Sell NMR | 0.00 | 190.19 | 0.00 | 4,111.93 |
| 24/04/2023 | Sell RNDR | 0.00 | 613.58 | 0.00 | 4,725.51 |
| 24/04/2023 | Sell TFUEL | 0.00 | 0.07 | 0.00 | 4,725.58 |
| 24/04/2023 | Sell THETA | 0.00 | 6,284.52 | 0.00 | 11,010.10 |
| 25/04/2023 | Fast Transfer From CoinSpot CREDIT TO ACCOUNT | 0.00 | 0.00 | 11,000.00 | 10.10 |
| 27/04/2023 | Fast Transfer From CoinSpot CREDIT TO ACCOUNT | 0.00 | 0.00 | 2,246.48 | 2,236.38 |
| 27/04/2023 | Sell ETH | 0.00 | 121.63 | 0.00 | 2,114.75 |
| 27/04/2023 | Sell LUNA2 | 0.00 | 6.82 | 0.00 | 2,107.93 |
| 27/04/2023 | Sell TFUEL | 0.00 | 2,107.92 | 0.00 | 0.01 |



| Date | Description | Quantity | Debits | Credits | Balance |
|-------------------|-------------------------------------|-----------------------|----------|----------|----------|
| 30/06/2023 | Realised gain | 0.00 | 0.03 | 0.00 | 0.02 |
| 30/06/2023 | Closing Balance | 0.00 | 0.00 | 0.00 | 0.02 |
| Other Assets - Un | nsettled Trades / Acquisitions / Ot | her Assets / AAVECOIN | | | |
| 01/07/2022 | Opening Balance | 0.00 | 0.00 | 0.00 | 0.00 |
| 15/01/2023 | Buy AAVE | 0.00 | 0.00 | 50.00 | 50.00 |
| 15/01/2023 | Buy AAVE | 0.00 | 50.00 | 0.00 | 0.00 |
| 30/06/2023 | Closing Balance | 0.00 | 0.00 | 0.00 | 0.00 |
| Other Assets - Un | nsettled Trades / Acquisitions / Ot | her Assets / Algorand | | | |
| 01/07/2022 | Opening Balance | 0.00 | 0.00 | 0.00 | 0.00 |
| 31/10/2022 | Buy ALGO | 0.00 | 0.00 | 3,900.00 | 3,900.00 |
| 31/10/2022 | Buy ALGO | 0.00 | 3,900.00 | 0.00 | 0.00 |
| 30/06/2023 | Closing Balance | 0.00 | 0.00 | 0.00 | 0.00 |
| Other Assets - Un | nsettled Trades / Acquisitions / Ot | her Assets / Cardano | | | |
| 01/07/2022 | Opening Balance | 0.00 | 0.00 | 0.00 | 0.00 |
| 31/07/2022 | Buy ADA | 0.00 | 0.00 | 1,000.00 | 1,000.00 |
| 31/07/2022 | Buy ADA | 0.00 | 1,000.00 | 0.00 | 0.00 |
| 16/09/2022 | Buy ADA | 0.00 | 0.00 | 80.15 | 80.15 |
| 16/09/2022 | Buy ADA | 0.00 | 0.00 | 992.68 | 1,072.83 |
| 16/09/2022 | Buy ADA | 0.00 | 80.15 | 0.00 | 992.68 |
| 16/09/2022 | Buy ADA | 0.00 | 992.68 | 0.00 | 0.00 |
| | | | | | |

| Date | Description | Quantity | Debits | Credits | Balance |
|-------------------------|---|----------|----------|----------|----------|
| 30/06/2023 | Realised gain | 0.00 | 0.03 | 0.00 | 0.02 |
| 30/06/2023 | Closing Balance | 0.00 | 0.00 | 0.00 | 0.02 |
| Other Assets - Unsettle | ed Trades / Acquisitions / Other Assets / A | AVECOIN | | | |
| 01/07/2022 | Opening Balance | 0.00 | 0.00 | 0.00 | 0.00 |
| 15/01/2023 | Buy AAVE | 0.00 | 0.00 | 50.00 | 50.00 |
| 15/01/2023 | Buy AAVE | 0.00 | 50.00 | 0.00 | 0.00 |
| 30/06/2023 | Closing Balance | 0.00 | 0.00 | 0.00 | 0.00 |
| Other Assets - Unsettle | ed Trades / Acquisitions / Other Assets / A | Igorand | | | |
| 01/07/2022 | Opening Balance | 0.00 | 0.00 | 0.00 | 0.00 |
| 31/10/2022 | Buy ALGO | 0.00 | 0.00 | 3,900.00 | 3,900.00 |
| 31/10/2022 | Buy ALGO | 0.00 | 3,900.00 | 0.00 | 0.00 |
| 30/06/2023 | Closing Balance | 0.00 | 0.00 | 0.00 | 0.00 |
| Other Assets - Unsettle | ed Trades / Acquisitions / Other Assets / C | ardano | | | |
| 01/07/2022 | Opening Balance | 0.00 | 0.00 | 0.00 | 0.00 |
| 31/07/2022 | Buy ADA | 0.00 | 0.00 | 1,000.00 | 1,000.00 |
| 31/07/2022 | Buy ADA | 0.00 | 1,000.00 | 0.00 | 0.00 |
| 16/09/2022 | Buy ADA | 0.00 | 0.00 | 80.15 | 80.15 |
| 16/09/2022 | Buy ADA | 0.00 | 0.00 | 992.68 | 1,072.83 |
| 16/09/2022 | Buy ADA | 0.00 | 80.15 | 0.00 | 992.68 |
| 16/09/2022 | Buy ADA | 0.00 | 992.68 | 0.00 | 0.00 |

| Date | Description | Quantity | Debits | Credits | Balance |
|-------------------|--------------------------------------|----------------------|----------|----------|----------|
| 30/06/2023 | Realised gain | 0.00 | 0.03 | 0.00 | 0.02 |
| 30/06/2023 | Closing Balance | 0.00 | 0.00 | 0.00 | 0.02 |
| Other Assets - Ur | nsettled Trades / Acquisitions / Oth | er Assets / AAVECOIN | | | |
| 01/07/2022 | Opening Balance | 0.00 | 0.00 | 0.00 | 0.00 |
| 15/01/2023 | Buy AAVE | 0.00 | 0.00 | 50.00 | 50.00 |
| 15/01/2023 | Buy AAVE | 0.00 | 50.00 | 0.00 | 0.00 |
| 30/06/2023 | Closing Balance | 0.00 | 0.00 | 0.00 | 0.00 |
| Other Assets - Ur | nsettled Trades / Acquisitions / Oth | er Assets / Algorand | | | |
| 01/07/2022 | Opening Balance | 0.00 | 0.00 | 0.00 | 0.00 |
| 31/10/2022 | Buy ALGO | 0.00 | 0.00 | 3,900.00 | 3,900.00 |
| 31/10/2022 | Buy ALGO | 0.00 | 3,900.00 | 0.00 | 0.00 |
| 30/06/2023 | Closing Balance | 0.00 | 0.00 | 0.00 | 0.00 |
| Other Assets - Ur | nsettled Trades / Acquisitions / Oth | er Assets / Cardano | | | |
| 01/07/2022 | Opening Balance | 0.00 | 0.00 | 0.00 | 0.00 |
| 31/07/2022 | Buy ADA | 0.00 | 0.00 | 1,000.00 | 1,000.00 |
| 31/07/2022 | Buy ADA | 0.00 | 1,000.00 | 0.00 | 0.00 |
| 16/09/2022 | Buy ADA | 0.00 | 0.00 | 80.15 | 80.15 |
| 16/09/2022 | Buy ADA | 0.00 | 0.00 | 992.68 | 1,072.83 |
| 16/09/2022 | Buy ADA | 0.00 | 80.15 | 0.00 | 992.68 |
| 16/09/2022 | Buy ADA | 0.00 | 992.68 | 0.00 | 0.00 |
| | | | | | |

| Date | Description | Quantity | Debits | Credits | Balance |
|------------------------|---|----------|----------|----------|----------|
| 30/06/2023 | Realised gain | 0.00 | 0.03 | 0.00 | 0.02 |
| 30/06/2023 | Closing Balance | 0.00 | 0.00 | 0.00 | 0.02 |
| Other Assets - Unsettl | ed Trades / Acquisitions / Other Assets / A | AVECOIN | | | |
| 01/07/2022 | Opening Balance | 0.00 | 0.00 | 0.00 | 0.00 |
| 15/01/2023 | Buy AAVE | 0.00 | 0.00 | 50.00 | 50.00 |
| 15/01/2023 | Buy AAVE | 0.00 | 50.00 | 0.00 | 0.00 |
| 30/06/2023 | Closing Balance | 0.00 | 0.00 | 0.00 | 0.00 |
| Other Assets - Unsettl | ed Trades / Acquisitions / Other Assets / A | Igorand | | | |
| 01/07/2022 | Opening Balance | 0.00 | 0.00 | 0.00 | 0.00 |
| 31/10/2022 | Buy ALGO | 0.00 | 0.00 | 3,900.00 | 3,900.00 |
| 31/10/2022 | Buy ALGO | 0.00 | 3,900.00 | 0.00 | 0.00 |
| 30/06/2023 | Closing Balance | 0.00 | 0.00 | 0.00 | 0.00 |
| Other Assets - Unsettl | ed Trades / Acquisitions / Other Assets / C | Cardano | | | |
| 01/07/2022 | Opening Balance | 0.00 | 0.00 | 0.00 | 0.00 |
| 31/07/2022 | Buy ADA | 0.00 | 0.00 | 1,000.00 | 1,000.00 |
| 31/07/2022 | Buy ADA | 0.00 | 1,000.00 | 0.00 | 0.00 |
| 16/09/2022 | Buy ADA | 0.00 | 0.00 | 80.15 | 80.15 |
| 16/09/2022 | Buy ADA | 0.00 | 0.00 | 992.68 | 1,072.83 |
| 16/09/2022 | Buy ADA | 0.00 | 80.15 | 0.00 | 992.68 |
| 16/09/2022 | Buy ADA | 0.00 | 992.68 | 0.00 | 0.00 |



| Date | Description | Quantity | Debits | Credits | Balance |
|-------------------------|---|----------|----------|----------|----------|
| 16/09/2022 | Buy ADA | 0.00 | 0.00 | 1,597.20 | 1,597.20 |
| 16/09/2022 | Buy ADA | 0.00 | 1,597.20 | 0.00 | 0.00 |
| 21/09/2022 | Buy ADA | 0.00 | 0.00 | 2,000.00 | 2,000.00 |
| 21/09/2022 | Buy ADA | 0.00 | 2,000.00 | 0.00 | 0.00 |
| 01/10/2022 | Buy ADA | 0.00 | 0.00 | 369.60 | 369.60 |
| 01/10/2022 | Buy ADA | 0.00 | 369.60 | 0.00 | 0.00 |
| 11/11/2022 | Buy ADA | 0.00 | 0.00 | 2,500.00 | 2,500.00 |
| 11/11/2022 | Buy ADA | 0.00 | 2,500.00 | 0.00 | 0.00 |
| 15/01/2023 | Buy ADA | 0.00 | 0.00 | 100.00 | 100.00 |
| 15/01/2023 | Buy ADA | 0.00 | 100.00 | 0.00 | 0.00 |
| 30/06/2023 | Closing Balance | 0.00 | 0.00 | 0.00 | 0.00 |
| Other Assets - Unsettle | ed Trades / Acquisitions / Other Assets / C | artesi | | | |
| 01/07/2022 | Opening Balance | 0.00 | 0.00 | 0.00 | 0.00 |
| 12/09/2022 | Buy Cartesi | 0.00 | 0.00 | 44.37 | 44.37 |
| 12/09/2022 | Buy Cartesi | 0.00 | 44.37 | 0.00 | 0.00 |
| 30/06/2023 | Closing Balance | 0.00 | 0.00 | 0.00 | 0.00 |
| Other Assets - Unsettle | ed Trades / Acquisitions / Other Assets / C | hainLink | | | |
| 01/07/2022 | Opening Balance | 0.00 | 0.00 | 0.00 | 0.00 |
| 29/07/2022 | Buy LINK | 0.00 | 0.00 | 5,000.00 | 5,000.00 |
| 29/07/2022 | Buy LINK | 0.00 | 5,000.00 | 0.00 | 0.00 |

| Date | Description | Quantity | Debits | Credits | Balance |
|-------------------------|---|----------|----------|----------|----------|
| 16/09/2022 | Buy ADA | 0.00 | 0.00 | 1,597.20 | 1,597.20 |
| 16/09/2022 | Buy ADA | 0.00 | 1,597.20 | 0.00 | 0.00 |
| 21/09/2022 | Buy ADA | 0.00 | 0.00 | 2,000.00 | 2,000.00 |
| 21/09/2022 | Buy ADA | 0.00 | 2,000.00 | 0.00 | 0.00 |
| 01/10/2022 | Buy ADA | 0.00 | 0.00 | 369.60 | 369.60 |
| 01/10/2022 | Buy ADA | 0.00 | 369.60 | 0.00 | 0.00 |
| 11/11/2022 | Buy ADA | 0.00 | 0.00 | 2,500.00 | 2,500.00 |
| 11/11/2022 | Buy ADA | 0.00 | 2,500.00 | 0.00 | 0.00 |
| 15/01/2023 | Buy ADA | 0.00 | 0.00 | 100.00 | 100.00 |
| 15/01/2023 | Buy ADA | 0.00 | 100.00 | 0.00 | 0.00 |
| 30/06/2023 | Closing Balance | 0.00 | 0.00 | 0.00 | 0.00 |
| Other Assets - Unsettle | ed Trades / Acquisitions / Other Assets / C | artesi | | | |
| 01/07/2022 | Opening Balance | 0.00 | 0.00 | 0.00 | 0.00 |
| 12/09/2022 | Buy Cartesi | 0.00 | 0.00 | 44.37 | 44.37 |
| 12/09/2022 | Buy Cartesi | 0.00 | 44.37 | 0.00 | 0.00 |
| 30/06/2023 | Closing Balance | 0.00 | 0.00 | 0.00 | 0.00 |
| Other Assets - Unsettle | ed Trades / Acquisitions / Other Assets / C | hainLink | | | |
| 01/07/2022 | Opening Balance | 0.00 | 0.00 | 0.00 | 0.00 |
| 29/07/2022 | Buy LINK | 0.00 | 0.00 | 5,000.00 | 5,000.00 |
| 29/07/2022 | Buy LINK | 0.00 | 5,000.00 | 0.00 | 0.00 |

| Date | Description | Quantity | Debits | Credits | Balance |
|-------------------|-------------------------------------|------------------------|----------|----------|----------|
| 16/09/2022 | Buy ADA | 0.00 | 0.00 | 1,597.20 | 1,597.20 |
| 16/09/2022 | Buy ADA | 0.00 | 1,597.20 | 0.00 | 0.00 |
| 21/09/2022 | Buy ADA | 0.00 | 0.00 | 2,000.00 | 2,000.00 |
| 21/09/2022 | Buy ADA | 0.00 | 2,000.00 | 0.00 | 0.00 |
| 01/10/2022 | Buy ADA | 0.00 | 0.00 | 369.60 | 369.60 |
| 01/10/2022 | Buy ADA | 0.00 | 369.60 | 0.00 | 0.00 |
| 11/11/2022 | Buy ADA | 0.00 | 0.00 | 2,500.00 | 2,500.00 |
| 11/11/2022 | Buy ADA | 0.00 | 2,500.00 | 0.00 | 0.00 |
| 15/01/2023 | Buy ADA | 0.00 | 0.00 | 100.00 | 100.00 |
| 15/01/2023 | Buy ADA | 0.00 | 100.00 | 0.00 | 0.00 |
| 30/06/2023 | Closing Balance | 0.00 | 0.00 | 0.00 | 0.00 |
| Other Assets - Un | settled Trades / Acquisitions / Oth | ner Assets / Cartesi | | | |
| 01/07/2022 | Opening Balance | 0.00 | 0.00 | 0.00 | 0.00 |
| 12/09/2022 | Buy Cartesi | 0.00 | 0.00 | 44.37 | 44.37 |
| 12/09/2022 | Buy Cartesi | 0.00 | 44.37 | 0.00 | 0.00 |
| 30/06/2023 | Closing Balance | 0.00 | 0.00 | 0.00 | 0.00 |
| Other Assets - Un | settled Trades / Acquisitions / Oth | ner Assets / ChainLink | | | |
| 01/07/2022 | Opening Balance | 0.00 | 0.00 | 0.00 | 0.00 |
| 29/07/2022 | Buy LINK | 0.00 | 0.00 | 5,000.00 | 5,000.00 |
| 29/07/2022 | Buy LINK | 0.00 | 5,000.00 | 0.00 | 0.00 |



| Date | Description | Quantity | Debits | Credits | Balance |
|-------------------|------------------------------------|-----------------------|----------|----------|----------|
| 30/08/2022 | Buy LINK | 0.00 | 0.00 | 3,000.00 | 3,000.00 |
| 30/08/2022 | Buy LINK | 0.00 | 3,000.00 | 0.00 | 0.00 |
| 01/10/2022 | Buy LINK | 0.00 | 0.00 | 1,000.00 | 1,000.00 |
| 01/10/2022 | Buy LINK | 0.00 | 1,000.00 | 0.00 | 0.00 |
| 05/10/2022 | Buy LINK | 0.00 | 0.00 | 1,000.00 | 1,000.00 |
| 05/10/2022 | Buy LINK | 0.00 | 1,000.00 | 0.00 | 0.00 |
| 30/06/2023 | Closing Balance | 0.00 | 0.00 | 0.00 | 0.00 |
| Other Assets - Ur | nsettled Trades / Acquisitions / O | ther Assets / Dagcoin | | | |
| 01/07/2022 | Opening Balance | 0.00 | 0.00 | 0.00 | 0.00 |
| 31/07/2022 | Buy DAG | 0.00 | 0.00 | 1,000.00 | 1,000.00 |
| 31/07/2022 | Buy DAG | 0.00 | 1,000.00 | 0.00 | 0.00 |
| 13/08/2022 | Buy DAG | 0.00 | 0.00 | 1,000.00 | 1,000.00 |
| 13/08/2022 | Buy DAG | 0.00 | 1,000.00 | 0.00 | 0.00 |
| 15/01/2023 | Buy DAG | 0.00 | 0.00 | 200.00 | 200.00 |
| 15/01/2023 | Buy DAG | 0.00 | 200.00 | 0.00 | 0.00 |
| 30/06/2023 | Closing Balance | 0.00 | 0.00 | 0.00 | 0.00 |
| Other Assets - Ur | nsettled Trades / Acquisitions / O | ther Assets / dYdX | | | |
| 01/07/2022 | Opening Balance | 0.00 | 0.00 | 0.00 | 0.00 |
| 13/08/2022 | Buy DYDX | 0.00 | 0.00 | 1,000.00 | 1,000.00 |
| 13/08/2022 | Buy DYDX | 0.00 | 1,000.00 | 0.00 | 0.00 |
| | | | | | |

| Date | Description | Quantity | Debits | Credits | Balance |
|---------------------|--|----------|----------|----------|----------|
| 30/08/2022 | Buy LINK | 0.00 | 0.00 | 3,000.00 | 3,000.00 |
| 30/08/2022 | Buy LINK | 0.00 | 3,000.00 | 0.00 | 0.00 |
| 01/10/2022 | Buy LINK | 0.00 | 0.00 | 1,000.00 | 1,000.00 |
| 01/10/2022 | Buy LINK | 0.00 | 1,000.00 | 0.00 | 0.00 |
| 05/10/2022 | Buy LINK | 0.00 | 0.00 | 1,000.00 | 1,000.00 |
| 05/10/2022 | Buy LINK | 0.00 | 1,000.00 | 0.00 | 0.00 |
| 30/06/2023 | Closing Balance | 0.00 | 0.00 | 0.00 | 0.00 |
| Other Assets - Unse | ttled Trades / Acquisitions / Other Assets / I | Dagcoin | | | |
| 01/07/2022 | Opening Balance | 0.00 | 0.00 | 0.00 | 0.00 |
| 31/07/2022 | Buy DAG | 0.00 | 0.00 | 1,000.00 | 1,000.00 |
| 31/07/2022 | Buy DAG | 0.00 | 1,000.00 | 0.00 | 0.00 |
| 13/08/2022 | Buy DAG | 0.00 | 0.00 | 1,000.00 | 1,000.00 |
| 13/08/2022 | Buy DAG | 0.00 | 1,000.00 | 0.00 | 0.00 |
| 15/01/2023 | Buy DAG | 0.00 | 0.00 | 200.00 | 200.00 |
| 15/01/2023 | Buy DAG | 0.00 | 200.00 | 0.00 | 0.00 |
| 30/06/2023 | Closing Balance | 0.00 | 0.00 | 0.00 | 0.00 |
| Other Assets - Unse | ttled Trades / Acquisitions / Other Assets / o | dYdX | | | |
| 01/07/2022 | Opening Balance | 0.00 | 0.00 | 0.00 | 0.00 |
| 13/08/2022 | Buy DYDX | 0.00 | 0.00 | 1,000.00 | 1,000.00 |
| 13/08/2022 | Buy DYDX | 0.00 | 1,000.00 | 0.00 | 0.00 |
| | | | - | | |

| Balance | Credits | Debits | Quantity | Description | Date |
|----------|----------|----------|-------------|---|-------------------------|
| 3,000.00 | 3,000.00 | 0.00 | 0.00 | Buy LINK | 30/08/2022 |
| 0.00 | 0.00 | 3,000.00 | 0.00 | Buy LINK | 30/08/2022 |
| 1,000.00 | 1,000.00 | 0.00 | 0.00 | Buy LINK | 01/10/2022 |
| 0.00 | 0.00 | 1,000.00 | 0.00 | Buy LINK | 01/10/2022 |
| 1,000.00 | 1,000.00 | 0.00 | 0.00 | Buy LINK | 05/10/2022 |
| 0.00 | 0.00 | 1,000.00 | 0.00 | Buy LINK | 05/10/2022 |
| 0.00 | 0.00 | 0.00 | 0.00 | Closing Balance | 30/06/2023 |
| | | | s / Dagcoin | ed Trades / Acquisitions / Other Assets / I | Other Assets - Unsettle |
| 0.00 | 0.00 | 0.00 | 0.00 | Opening Balance | 01/07/2022 |
| 1,000.00 | 1,000.00 | 0.00 | 0.00 | Buy DAG | 31/07/2022 |
| 0.00 | 0.00 | 1,000.00 | 0.00 | Buy DAG | 31/07/2022 |
| 1,000.00 | 1,000.00 | 0.00 | 0.00 | Buy DAG | 13/08/2022 |
| 0.00 | 0.00 | 1,000.00 | 0.00 | Buy DAG | 13/08/2022 |
| 200.00 | 200.00 | 0.00 | 0.00 | Buy DAG | 15/01/2023 |
| 0.00 | 0.00 | 200.00 | 0.00 | Buy DAG | 15/01/2023 |
| 0.00 | 0.00 | 0.00 | 0.00 | Closing Balance | 30/06/2023 |
| | | | s / dYdX | ed Trades / Acquisitions / Other Assets / o | Other Assets - Unsettle |
| 0.00 | 0.00 | 0.00 | 0.00 | Opening Balance | 01/07/2022 |
| 1,000.00 | 1,000.00 | 0.00 | 0.00 | Buy DYDX | 13/08/2022 |
| 0.00 | 0.00 | 1,000.00 | 0.00 | Buy DYDX | 13/08/2022 |



| Date Description | Qua | | | | |
|-------------------------------------|-------------------------------------|--------|----------|----------|----------|
| | | intity | Debits | Credits | Balance |
| 15/01/2023 Buy DYDX | 0.00 |) | 0.00 | 100.00 | 100.00 |
| 15/01/2023 Buy DYDX | 0.00 |) | 100.00 | 0.00 | 0.00 |
| 30/06/2023 Closing Balan | ce 0.00 |) | 0.00 | 0.00 | 0.00 |
| Other Assets - Unsettled Trades / A | cquisitions / Other Assets / Ethere | eum | | | |
| 01/07/2022 Opening Bala | nce 0.00 |) | 0.00 | 0.00 | 0.00 |
| 08/08/2022 Buy ETH | 0.00 |) | 0.00 | 1,024.30 | 1,024.30 |
| 08/08/2022 Buy ETH | 0.00 |) | 1,024.30 | 0.00 | 0.00 |
| 12/08/2022 Sell LINK for | ETH 0.00 |) | 0.00 | 2,495.41 | 2,495.41 |
| 12/08/2022 Sell LINK for | ETH 0.00 |) | 2,495.41 | 0.00 | 0.00 |
| 30/08/2022 Buy ETH | 0.00 |) | 0.00 | 1,000.00 | 1,000.00 |
| 30/08/2022 Buy ETH | 0.00 |) | 1,000.00 | 0.00 | 0.00 |
| 24/09/2022 Buy ETH | 0.00 |) | 0.00 | 2,606.41 | 2,606.41 |
| 24/09/2022 Buy ETH | 0.00 |) | 2,606.41 | 0.00 | 0.00 |
| 30/06/2023 Closing Balan | ce 0.00 |) | 0.00 | 0.00 | 0.00 |
| Other Assets - Unsettled Trades / A | cquisitions / Other Assets / Fanton | m | | | |
| 01/07/2022 Opening Bala | nce 0.00 |) | 0.00 | 0.00 | 0.00 |
| 15/01/2023 Buy FTM | 0.00 |) | 0.00 | 100.00 | 100.00 |
| 15/01/2023 Buy FTM | 0.00 |) | 100.00 | 0.00 | 0.00 |
| 30/06/2023 Closing Balan | ce 0.00 |) | 0.00 | 0.00 | 0.00 |
| Other Assets - Unsettled Trades / A | cquisitions / Other Assets / GAS | | | | |

| Data | Description | Quantity | Dabita | Cradita | Delence |
|------------------|--|-------------------|----------|----------|----------|
| Date | Description | Quantity | Debits | Credits | Balance |
| 15/01/2023 | Buy DYDX | 0.00 | 0.00 | 100.00 | 100.00 |
| 15/01/2023 | Buy DYDX | 0.00 | 100.00 | 0.00 | 0.00 |
| 30/06/2023 | Closing Balance | 0.00 | 0.00 | 0.00 | 0.00 |
| Other Assets - U | nsettled Trades / Acquisitions / Other A | Assets / Ethereum | | | |
| 01/07/2022 | Opening Balance | 0.00 | 0.00 | 0.00 | 0.00 |
| 08/08/2022 | Buy ETH | 0.00 | 0.00 | 1,024.30 | 1,024.30 |
| 08/08/2022 | Buy ETH | 0.00 | 1,024.30 | 0.00 | 0.00 |
| 12/08/2022 | Sell LINK for ETH | 0.00 | 0.00 | 2,495.41 | 2,495.41 |
| 12/08/2022 | Sell LINK for ETH | 0.00 | 2,495.41 | 0.00 | 0.00 |
| 30/08/2022 | Buy ETH | 0.00 | 0.00 | 1,000.00 | 1,000.00 |
| 30/08/2022 | Buy ETH | 0.00 | 1,000.00 | 0.00 | 0.00 |
| 24/09/2022 | Buy ETH | 0.00 | 0.00 | 2,606.41 | 2,606.41 |
| 24/09/2022 | Buy ETH | 0.00 | 2,606.41 | 0.00 | 0.00 |
| 30/06/2023 | Closing Balance | 0.00 | 0.00 | 0.00 | 0.00 |
| Other Assets - U | nsettled Trades / Acquisitions / Other A | Assets / Fantom | | | |
| 01/07/2022 | Opening Balance | 0.00 | 0.00 | 0.00 | 0.00 |
| 15/01/2023 | Buy FTM | 0.00 | 0.00 | 100.00 | 100.00 |
| 15/01/2023 | Buy FTM | 0.00 | 100.00 | 0.00 | 0.00 |
| 30/06/2023 | Closing Balance | 0.00 | 0.00 | 0.00 | 0.00 |
| Other Assets - U | nsettled Trades / Acquisitions / Other A | Assets / GAS | | | |



| Date | Description | Quantity | Debits | Credits | Balance |
|-------------------------|--|----------|--------|---------|---------|
| 01/07/2022 | Opening Balance | 0.00 | 0.00 | 0.00 | 0.00 |
| 26/01/2023 | Buy GAS | 0.00 | 0.00 | 139.32 | 139.32 |
| 26/01/2023 | Buy GAS | 0.00 | 139.32 | 0.00 | 0.00 |
| 26/01/2023 | Buy GAS | 0.00 | 0.00 | 278.67 | 278.67 |
| 26/01/2023 | Buy GAS | 0.00 | 278.67 | 0.00 | 0.00 |
| 15/02/2023 | GAS Credit | 0.00 | 0.00 | 0.12 | 0.12 |
| 28/03/2023 | GAS Credit | 0.00 | 0.00 | 0.00 | 0.12 |
| 28/03/2023 | GAS Credit | 0.00 | 0.00 | 0.13 | 0.25 |
| 27/04/2023 | GAS Credit | 0.00 | 0.00 | 0.00 | 0.25 |
| 27/04/2023 | GAS Credit | 0.00 | 0.00 | 0.12 | 0.37 |
| 23/05/2023 | GAS Credit | 0.00 | 0.00 | 0.00 | 0.37 |
| 23/05/2023 | GAS Credit | 0.00 | 0.00 | 0.08 | 0.45 |
| 30/06/2023 | GAS Credit | 0.00 | 0.45 | 0.00 | 0.00 |
| 30/06/2023 | Closing Balance | 0.00 | 0.00 | 0.00 | 0.00 |
| Other Assets - Unsettle | ed Trades / Acquisitions / Other Assets / H | ledera | | | |
| 01/07/2022 | Opening Balance | 0.00 | 0.00 | 0.00 | 0.00 |
| 15/01/2023 | Buy HBAR | 0.00 | 0.00 | 50.00 | 50.00 |
| 15/01/2023 | Buy HBAR | 0.00 | 50.00 | 0.00 | 0.00 |
| 30/06/2023 | Closing Balance | 0.00 | 0.00 | 0.00 | 0.00 |
| Other Assets - Unsettle | ed Trades / Acquisitions / Other Assets / Ir | nmutable | | | |

| Date | Description | Quantity | Debits | Credits | Balance |
|-------------------------|---|-----------|--------|---------|---------|
| 01/07/2022 | Opening Balance | 0.00 | 0.00 | 0.00 | 0.00 |
| 26/01/2023 | Buy GAS | 0.00 | 0.00 | 139.32 | 139.32 |
| 26/01/2023 | Buy GAS | 0.00 | 139.32 | 0.00 | 0.00 |
| 26/01/2023 | Buy GAS | 0.00 | 0.00 | 278.67 | 278.67 |
| 26/01/2023 | Buy GAS | 0.00 | 278.67 | 0.00 | 0.00 |
| 15/02/2023 | GAS Credit | 0.00 | 0.00 | 0.12 | 0.12 |
| 28/03/2023 | GAS Credit | 0.00 | 0.00 | 0.00 | 0.12 |
| 28/03/2023 | GAS Credit | 0.00 | 0.00 | 0.13 | 0.25 |
| 27/04/2023 | GAS Credit | 0.00 | 0.00 | 0.00 | 0.25 |
| 27/04/2023 | GAS Credit | 0.00 | 0.00 | 0.12 | 0.37 |
| 23/05/2023 | GAS Credit | 0.00 | 0.00 | 0.00 | 0.37 |
| 23/05/2023 | GAS Credit | 0.00 | 0.00 | 0.08 | 0.45 |
| 30/06/2023 | GAS Credit | 0.00 | 0.45 | 0.00 | 0.00 |
| 30/06/2023 | Closing Balance | 0.00 | 0.00 | 0.00 | 0.00 |
| Other Assets - Unsettle | ed Trades / Acquisitions / Other Assets / | Hedera | | | |
| 01/07/2022 | Opening Balance | 0.00 | 0.00 | 0.00 | 0.00 |
| 15/01/2023 | Buy HBAR | 0.00 | 0.00 | 50.00 | 50.00 |
| 15/01/2023 | Buy HBAR | 0.00 | 50.00 | 0.00 | 0.00 |
| 30/06/2023 | Closing Balance | 0.00 | 0.00 | 0.00 | 0.00 |
| Other Assets - Unsettle | ed Trades / Acquisitions / Other Assets / | Immutable | | | |



| Date | Description | Quantity | Debits | Credits | Balance |
|--------------------|-----------------------------------|------------------------|----------|----------|----------|
| 01/07/2022 | Opening Balance | 0.00 | 0.00 | 0.00 | 0.00 |
| 13/08/2022 | Buy IMX | 0.00 | 0.00 | 1,000.00 | 1,000.00 |
| 13/08/2022 | Buy IMX | 0.00 | 1,000.00 | 0.00 | 0.00 |
| 15/01/2023 | Buy IMX | 0.00 | 0.00 | 50.00 | 50.00 |
| 15/01/2023 | Buy IMX | 0.00 | 50.00 | 0.00 | 0.00 |
| 30/06/2023 | Closing Balance | 0.00 | 0.00 | 0.00 | 0.00 |
| Other Assets - Uns | settled Trades / Acquisitions / O | ther Assets / Litecoin | | | |
| 01/07/2022 | Opening Balance | 0.00 | 0.00 | 0.00 | 0.00 |
| 30/08/2022 | Buy LTC | 0.00 | 0.00 | 1,000.00 | 1,000.00 |
| 30/08/2022 | Buy LTC | 0.00 | 1,000.00 | 0.00 | 0.00 |
| 22/09/2022 | Buy LTC | 0.00 | 0.00 | 1,000.00 | 1,000.00 |
| 22/09/2022 | Buy LTC | 0.00 | 1,000.00 | 0.00 | 0.00 |
| 30/06/2023 | Closing Balance | 0.00 | 0.00 | 0.00 | 0.00 |
| Other Assets - Uns | settled Trades / Acquisitions / O | ther Assets / Matic | | | |
| 01/07/2022 | Opening Balance | 0.00 | 0.00 | 0.00 | 0.00 |
| 13/08/2022 | Buy MATIC | 0.00 | 0.00 | 1,000.00 | 1,000.00 |
| 13/08/2022 | Buy MATIC | 0.00 | 1,000.00 | 0.00 | 0.00 |
| 06/11/2022 | Buy MATIC | 0.00 | 0.00 | 2,000.00 | 2,000.00 |
| 06/11/2022 | Buy MATIC | 0.00 | 2,000.00 | 0.00 | 0.00 |
| 11/11/2022 | Buy MATIC | 0.00 | 0.00 | 1,500.00 | 1,500.00 |
| | | | | | |

| Date | Description | Quantity | Debits | Credits | Balance |
|----------------------|--|----------|----------|----------|----------|
| 01/07/2022 | Opening Balance | 0.00 | 0.00 | 0.00 | 0.00 |
| 13/08/2022 | Buy IMX | 0.00 | 0.00 | 1,000.00 | 1,000.00 |
| 13/08/2022 | Buy IMX | 0.00 | 1,000.00 | 0.00 | 0.00 |
| 15/01/2023 | Buy IMX | 0.00 | 0.00 | 50.00 | 50.00 |
| 15/01/2023 | Buy IMX | 0.00 | 50.00 | 0.00 | 0.00 |
| 30/06/2023 | Closing Balance | 0.00 | 0.00 | 0.00 | 0.00 |
| Other Assets - Unset | led Trades / Acquisitions / Other Assets / L | itecoin | | | |
| 01/07/2022 | Opening Balance | 0.00 | 0.00 | 0.00 | 0.00 |
| 30/08/2022 | Buy LTC | 0.00 | 0.00 | 1,000.00 | 1,000.00 |
| 30/08/2022 | Buy LTC | 0.00 | 1,000.00 | 0.00 | 0.00 |
| 22/09/2022 | Buy LTC | 0.00 | 0.00 | 1,000.00 | 1,000.00 |
| 22/09/2022 | Buy LTC | 0.00 | 1,000.00 | 0.00 | 0.00 |
| 30/06/2023 | Closing Balance | 0.00 | 0.00 | 0.00 | 0.00 |
| Other Assets - Unset | led Trades / Acquisitions / Other Assets / N | latic | | | |
| 01/07/2022 | Opening Balance | 0.00 | 0.00 | 0.00 | 0.00 |
| 13/08/2022 | Buy MATIC | 0.00 | 0.00 | 1,000.00 | 1,000.00 |
| 13/08/2022 | Buy MATIC | 0.00 | 1,000.00 | 0.00 | 0.00 |
| 06/11/2022 | Buy MATIC | 0.00 | 0.00 | 2,000.00 | 2,000.00 |
| 06/11/2022 | Buy MATIC | 0.00 | 2,000.00 | 0.00 | 0.00 |
| 11/11/2022 | Buy MATIC | 0.00 | 0.00 | 1,500.00 | 1,500.00 |

| Date | Description | Quantity | Debits | Credits | Balance |
|----------------------|--|----------|----------|----------|----------|
| 01/07/2022 | Opening Balance | 0.00 | 0.00 | 0.00 | 0.00 |
| 13/08/2022 | Buy IMX | 0.00 | 0.00 | 1,000.00 | 1,000.00 |
| 13/08/2022 | Buy IMX | 0.00 | 1,000.00 | 0.00 | 0.00 |
| 15/01/2023 | Buy IMX | 0.00 | 0.00 | 50.00 | 50.00 |
| 15/01/2023 | Buy IMX | 0.00 | 50.00 | 0.00 | 0.00 |
| 30/06/2023 | Closing Balance | 0.00 | 0.00 | 0.00 | 0.00 |
| Other Assets - Unset | led Trades / Acquisitions / Other Assets / L | itecoin | | | |
| 01/07/2022 | Opening Balance | 0.00 | 0.00 | 0.00 | 0.00 |
| 30/08/2022 | Buy LTC | 0.00 | 0.00 | 1,000.00 | 1,000.00 |
| 30/08/2022 | Buy LTC | 0.00 | 1,000.00 | 0.00 | 0.00 |
| 22/09/2022 | Buy LTC | 0.00 | 0.00 | 1,000.00 | 1,000.00 |
| 22/09/2022 | Buy LTC | 0.00 | 1,000.00 | 0.00 | 0.00 |
| 30/06/2023 | Closing Balance | 0.00 | 0.00 | 0.00 | 0.00 |
| Other Assets - Unset | led Trades / Acquisitions / Other Assets / N | latic | | | |
| 01/07/2022 | Opening Balance | 0.00 | 0.00 | 0.00 | 0.00 |
| 13/08/2022 | Buy MATIC | 0.00 | 0.00 | 1,000.00 | 1,000.00 |
| 13/08/2022 | Buy MATIC | 0.00 | 1,000.00 | 0.00 | 0.00 |
| 06/11/2022 | Buy MATIC | 0.00 | 0.00 | 2,000.00 | 2,000.00 |
| 06/11/2022 | Buy MATIC | 0.00 | 2,000.00 | 0.00 | 0.00 |
| 11/11/2022 | Buy MATIC | 0.00 | 0.00 | 1,500.00 | 1,500.00 |



| Date | Description | Quantity | Debits | Credits | Balance |
|-------------------------|------------------------------------|--------------------|----------|---------|---------|
| 11/11/2022 | Buy MATIC | 0.00 | 1,500.00 | 0.00 | 0.00 |
| 15/01/2023 | Buy MATIC | 0.00 | 0.00 | 100.00 | 100.00 |
| 15/01/2023 | Buy MATIC | 0.00 | 100.00 | 0.00 | 0.00 |
| 30/06/2023 | Closing Balance | 0.00 | 0.00 | 0.00 | 0.00 |
| Other Assets - Unsettle | ed Trades / Acquisitions / Other A | Assets / NEO | | | |
| 01/07/2022 | Opening Balance | 0.00 | 0.00 | 0.00 | 0.00 |
| 10/12/2022 | Sell LINK for NEO | 0.00 | 0.00 | 19.94 | 19.94 |
| 10/12/2022 | Sell LINK for NEO | 0.00 | 19.94 | 0.00 | 0.00 |
| 30/06/2023 | Closing Balance | 0.00 | 0.00 | 0.00 | 0.00 |
| Other Assets - Unsettle | ed Trades / Acquisitions / Other A | Assets / Numeraire | | | |
| 01/07/2022 | Opening Balance | 0.00 | 0.00 | 0.00 | 0.00 |
| 15/01/2023 | Buy NMR | 0.00 | 0.00 | 200.00 | 200.00 |
| 15/01/2023 | Buy NMR | 0.00 | 200.00 | 0.00 | 0.00 |
| 30/06/2023 | Closing Balance | 0.00 | 0.00 | 0.00 | 0.00 |
| Other Assets - Unsettle | ed Trades / Acquisitions / Other / | Assets / Ox | | | |
| 01/07/2022 | Opening Balance | 0.00 | 0.00 | 0.00 | 0.00 |
| 30/08/2022 | Buy ZRX | 0.00 | 0.00 | 100.00 | 100.00 |
| 30/08/2022 | Buy ZRX | 0.00 | 100.00 | 0.00 | 0.00 |
| 30/06/2023 | Closing Balance | 0.00 | 0.00 | 0.00 | 0.00 |



| Date | Description | Quantity | Debits | Credits | Balance |
|------------------------|---|----------|---|----------|----------|
| 01/07/2022 | Opening Balance | 0.00 | 0.00 | 0.00 | 0.00 |
| 15/01/2023 | Buy CAKE | 0.00 | 0.00 | 100.00 | 100.00 |
| | | | | | |
| 15/01/2023 | Buy CAKE | 0.00 | 100.00 | 0.00 | 0.00 |
| 30/06/2023 | Closing Balance | 0.00 | 0.00 | 0.00 | 0.00 |
| Other Assets - Unsettl | ed Trades / Acquisitions / Other Assets / P | olkadot | | | |
| 01/07/2022 | Opening Balance | 0.00 | 0.00 | 0.00 | 0.00 |
| 15/01/2023 | Buy DOT | 0.00 | 0.00 | 50.00 | 50.00 |
| 15/01/2023 | Buy DOT | 0.00 | 50.00 | 0.00 | 0.00 |
| 30/06/2023 | Closing Balance | 0.00 | 0.00 | 0.00 | 0.00 |
| Other Assets - Unsettl | ed Trades / Acquisitions / Other Assets / G | luant | ۱ <u>ــــــــــــــــــــــــــــــــــــ</u> | | |
| 01/07/2022 | Opening Balance | 0.00 | 0.00 | 0.00 | 0.00 |
| 15/01/2023 | Buy QNT | 0.00 | 0.00 | 50.00 | 50.00 |
| 15/01/2023 | Buy QNT | 0.00 | 50.00 | 0.00 | 0.00 |
| 30/06/2023 | Closing Balance | 0.00 | 0.00 | 0.00 | 0.00 |
| Other Assets - Unsettl | ed Trades / Acquisitions / Other Assets / R | adicle | | | |
| 01/07/2022 | Opening Balance | 0.00 | 0.00 | 0.00 | 0.00 |
| 24/09/2022 | Buy RAD | 0.00 | 0.00 | 1,000.00 | 1,000.00 |
| 24/09/2022 | Buy RAD | 0.00 | 1,000.00 | 0.00 | 0.00 |
| 30/06/2023 | Closing Balance | 0.00 | 0.00 | 0.00 | 0.00 |
| Other Assets - Unsettl | ed Trades / Acquisitions / Other Assets / R | eddcoin | | | |



| Balance | Credits | Debits | Quantity | Description | Date |
|----------|----------|----------|-----------------------|-------------------------------------|----------------------|
| 0.00 | 0.00 | 0.00 | 0.00 | Opening Balance | 01/07/2022 |
| 0.84 | 0.84 | 0.00 | 0.00 | Sell LPT for RDD | 10/12/2022 |
| 0.00 | 0.00 | 0.84 | 0.00 | Sell LPT for RDD | 10/12/2022 |
| 1.24 | 1.24 | 0.00 | 0.00 | Sell XDC for RDD | 10/12/2022 |
| 0.00 | 0.00 | 1.24 | 0.00 | Sell XDC for RDD | 10/12/2022 |
| 400.00 | 400.00 | 0.00 | 0.00 | Buy RDD | 26/01/2023 |
| 0.00 | 0.00 | 400.00 | 0.00 | Buy RDD | 26/01/2023 |
| 0.00 | 0.00 | 0.00 | 0.00 | Closing Balance | 30/06/2023 |
| · | | | sets / Render Network | ed Trades / Acquisitions / Other As | Other Assets - Unset |
| 0.00 | 0.00 | 0.00 | 0.00 | Opening Balance | 01/07/2022 |
| 1,000.00 | 1,000.00 | 0.00 | 0.00 | Buy RNDR | 01/10/2022 |
| 0.00 | 0.00 | 1,000.00 | 0.00 | Buy RNDR | 01/10/2022 |
| 1,000.00 | 1,000.00 | 0.00 | 0.00 | Buy RNDR | 05/10/2022 |
| 0.00 | 0.00 | 1,000.00 | 0.00 | Buy RNDR | 05/10/2022 |
| 200.00 | 200.00 | 0.00 | 0.00 | Buy RNDR | 15/01/2023 |
| 0.00 | 0.00 | 200.00 | 0.00 | Buy RNDR | 15/01/2023 |
| 0.00 | 0.00 | 0.00 | 0.00 | Closing Balance | 30/06/2023 |
| | | | sets / Ripple | ed Trades / Acquisitions / Other As | Other Assets - Unset |
| 0.00 | 0.00 | 0.00 | 0.00 | Opening Balance | 01/07/2022 |
| 10.00 | 10.00 | 0.00 | 0.00 | Buy XRP | 31/07/2022 |

| Balance | Credits | Debits | Quantity | Description | Date |
|----------|----------|----------|-----------------------|-------------------------------------|----------------------|
| 0.00 | 0.00 | 0.00 | 0.00 | Opening Balance | 01/07/2022 |
| 0.84 | 0.84 | 0.00 | 0.00 | Sell LPT for RDD | 10/12/2022 |
| 0.00 | 0.00 | 0.84 | 0.00 | Sell LPT for RDD | 10/12/2022 |
| 1.24 | 1.24 | 0.00 | 0.00 | Sell XDC for RDD | 10/12/2022 |
| 0.00 | 0.00 | 1.24 | 0.00 | Sell XDC for RDD | 10/12/2022 |
| 400.00 | 400.00 | 0.00 | 0.00 | Buy RDD | 26/01/2023 |
| 0.00 | 0.00 | 400.00 | 0.00 | Buy RDD | 26/01/2023 |
| 0.00 | 0.00 | 0.00 | 0.00 | Closing Balance | 30/06/2023 |
| · | | | sets / Render Network | ed Trades / Acquisitions / Other As | Other Assets - Unset |
| 0.00 | 0.00 | 0.00 | 0.00 | Opening Balance | 01/07/2022 |
| 1,000.00 | 1,000.00 | 0.00 | 0.00 | Buy RNDR | 01/10/2022 |
| 0.00 | 0.00 | 1,000.00 | 0.00 | Buy RNDR | 01/10/2022 |
| 1,000.00 | 1,000.00 | 0.00 | 0.00 | Buy RNDR | 05/10/2022 |
| 0.00 | 0.00 | 1,000.00 | 0.00 | Buy RNDR | 05/10/2022 |
| 200.00 | 200.00 | 0.00 | 0.00 | Buy RNDR | 15/01/2023 |
| 0.00 | 0.00 | 200.00 | 0.00 | Buy RNDR | 15/01/2023 |
| 0.00 | 0.00 | 0.00 | 0.00 | Closing Balance | 30/06/2023 |
| | | | sets / Ripple | ed Trades / Acquisitions / Other As | Other Assets - Unset |
| 0.00 | 0.00 | 0.00 | 0.00 | Opening Balance | 01/07/2022 |
| 10.00 | 10.00 | 0.00 | 0.00 | Buy XRP | 31/07/2022 |

| Date | Description | Quantity | Debits | Credits | Balance |
|----------------------|---|----------------|----------|----------|----------|
| 01/07/2022 | Opening Balance | 0.00 | 0.00 | 0.00 | 0.00 |
| 10/12/2022 | Sell LPT for RDD | 0.00 | 0.00 | 0.84 | 0.84 |
| 10/12/2022 | Sell LPT for RDD | 0.00 | 0.84 | 0.00 | 0.00 |
| 10/12/2022 | Sell XDC for RDD | 0.00 | 0.00 | 1.24 | 1.24 |
| 10/12/2022 | Sell XDC for RDD | 0.00 | 1.24 | 0.00 | 0.00 |
| 26/01/2023 | Buy RDD | 0.00 | 0.00 | 400.00 | 400.00 |
| 26/01/2023 | Buy RDD | 0.00 | 400.00 | 0.00 | 0.00 |
| 30/06/2023 | Closing Balance | 0.00 | 0.00 | 0.00 | 0.00 |
| Other Assets - Unset | tled Trades / Acquisitions / Other Assets / F | Render Network | | | |
| 01/07/2022 | Opening Balance | 0.00 | 0.00 | 0.00 | 0.00 |
| 01/10/2022 | Buy RNDR | 0.00 | 0.00 | 1,000.00 | 1,000.00 |
| 01/10/2022 | Buy RNDR | 0.00 | 1,000.00 | 0.00 | 0.00 |
| 05/10/2022 | Buy RNDR | 0.00 | 0.00 | 1,000.00 | 1,000.00 |
| 05/10/2022 | Buy RNDR | 0.00 | 1,000.00 | 0.00 | 0.00 |
| 15/01/2023 | Buy RNDR | 0.00 | 0.00 | 200.00 | 200.00 |
| 15/01/2023 | Buy RNDR | 0.00 | 200.00 | 0.00 | 0.00 |
| 30/06/2023 | Closing Balance | 0.00 | 0.00 | 0.00 | 0.00 |
| Other Assets - Unset | tled Trades / Acquisitions / Other Assets / F | Ripple | | | |
| 01/07/2022 | Opening Balance | 0.00 | 0.00 | 0.00 | 0.00 |
| 31/07/2022 | Buy XRP | 0.00 | 0.00 | 10.00 | 10.00 |



| Date | Description | Quantity | Debits | Credits | Balance |
|-------------------------|---|----------|----------|----------|----------|
| 31/07/2022 | Buy XRP | 0.00 | 0.00 | 1,000.00 | 1,010.00 |
| 31/07/2022 | Buy XRP | 0.00 | 10.00 | 0.00 | 1,000.00 |
| 31/07/2022 | Buy XRP | 0.00 | 1,000.00 | 0.00 | 0.00 |
| 30/08/2022 | Buy XRP | 0.00 | 0.00 | 577.96 | 577.96 |
| 30/08/2022 | Buy XRP | 0.00 | 0.00 | 2,420.02 | 2,997.98 |
| 30/08/2022 | Buy XRP | 0.00 | 577.96 | 0.00 | 2,420.02 |
| 30/08/2022 | Buy XRP | 0.00 | 2,420.02 | 0.00 | 0.00 |
| 11/11/2022 | Buy XRP | 0.00 | 0.00 | 2,500.00 | 2,500.00 |
| 11/11/2022 | Buy XRP | 0.00 | 2,500.00 | 0.00 | 0.00 |
| 15/01/2023 | Buy XRP | 0.00 | 0.00 | 100.00 | 100.00 |
| 15/01/2023 | Buy XRP | 0.00 | 100.00 | 0.00 | 0.00 |
| 26/01/2023 | Buy XRP | 0.00 | 0.00 | 500.00 | 500.00 |
| 26/01/2023 | Buy XRP | 0.00 | 500.00 | 0.00 | 0.00 |
| 30/06/2023 | Closing Balance | 0.00 | 0.00 | 0.00 | 0.00 |
| Other Assets - Unsettle | ed Trades / Acquisitions / Other Assets / R | lune | | | |
| 01/07/2022 | Opening Balance | 0.00 | 0.00 | 0.00 | 0.00 |
| 15/01/2023 | Buy RUNE | 0.00 | 0.00 | 100.00 | 100.00 |
| 15/01/2023 | Buy RUNE | 0.00 | 100.00 | 0.00 | 0.00 |
| 30/06/2023 | Closing Balance | 0.00 | 0.00 | 0.00 | 0.00 |
| Other Assets - Unsettle | ed Trades / Acquisitions / Other Assets / S | HIBCOIN | 1 | | |

| Date | Description | Quantity | Debits | Credits | Balance |
|-------------------------|---|----------|----------|----------|----------|
| 31/07/2022 | Buy XRP | 0.00 | 0.00 | 1,000.00 | 1,010.00 |
| 31/07/2022 | Buy XRP | 0.00 | 10.00 | 0.00 | 1,000.00 |
| 31/07/2022 | Buy XRP | 0.00 | 1,000.00 | 0.00 | 0.00 |
| 30/08/2022 | Buy XRP | 0.00 | 0.00 | 577.96 | 577.96 |
| 30/08/2022 | Buy XRP | 0.00 | 0.00 | 2,420.02 | 2,997.98 |
| 30/08/2022 | Buy XRP | 0.00 | 577.96 | 0.00 | 2,420.02 |
| 30/08/2022 | Buy XRP | 0.00 | 2,420.02 | 0.00 | 0.00 |
| 11/11/2022 | Buy XRP | 0.00 | 0.00 | 2,500.00 | 2,500.00 |
| 11/11/2022 | Buy XRP | 0.00 | 2,500.00 | 0.00 | 0.00 |
| 15/01/2023 | Buy XRP | 0.00 | 0.00 | 100.00 | 100.00 |
| 15/01/2023 | Buy XRP | 0.00 | 100.00 | 0.00 | 0.00 |
| 26/01/2023 | Buy XRP | 0.00 | 0.00 | 500.00 | 500.00 |
| 26/01/2023 | Buy XRP | 0.00 | 500.00 | 0.00 | 0.00 |
| 30/06/2023 | Closing Balance | 0.00 | 0.00 | 0.00 | 0.00 |
| Other Assets - Unsettle | ed Trades / Acquisitions / Other Assets / | Rune | | | |
| 01/07/2022 | Opening Balance | 0.00 | 0.00 | 0.00 | 0.00 |
| 15/01/2023 | Buy RUNE | 0.00 | 0.00 | 100.00 | 100.00 |
| 15/01/2023 | Buy RUNE | 0.00 | 100.00 | 0.00 | 0.00 |
| 30/06/2023 | Closing Balance | 0.00 | 0.00 | 0.00 | 0.00 |
| Other Assets - Unsettle | ed Trades / Acquisitions / Other Assets / | SHIBCOIN | | | |



| Date | Description | Quantity | Debits | Credits | Balance |
|------------------|---------------------------------------|-------------------------|----------|----------|----------|
| 01/07/2022 | Opening Balance | 0.00 | 0.00 | 0.00 | 0.00 |
| 30/08/2022 | Buy SHIB | 0.00 | 0.00 | 1,000.01 | 1,000.01 |
| 30/08/2022 | Buy SHIB | 0.00 | 1,000.01 | 0.00 | 0.00 |
| 30/06/2023 | Closing Balance | 0.00 | 0.00 | 0.00 | 0.00 |
| Other Assets - U | nsettled Trades / Acquisitions / Othe | er Assets / Solana | | | |
| 01/07/2022 | Opening Balance | 0.00 | 0.00 | 0.00 | 0.00 |
| 13/08/2022 | Buy SOL | 0.00 | 0.00 | 1,000.00 | 1,000.00 |
| 13/08/2022 | Buy SOL | 0.00 | 1,000.00 | 0.00 | 0.00 |
| 15/01/2023 | Buy SOL | 0.00 | 0.00 | 50.00 | 50.00 |
| 15/01/2023 | Buy SOL | 0.00 | 50.00 | 0.00 | 0.00 |
| 30/06/2023 | Closing Balance | 0.00 | 0.00 | 0.00 | 0.00 |
| Other Assets - U | nsettled Trades / Acquisitions / Othe | er Assets / SSV Network | | | |
| 01/07/2022 | Opening Balance | 0.00 | 0.00 | 0.00 | 0.00 |
| 12/09/2022 | Buy SSV | 0.00 | 0.00 | 880.11 | 880.11 |
| 12/09/2022 | Buy SSV | 0.00 | 880.11 | 0.00 | 0.00 |
| 30/06/2023 | Closing Balance | 0.00 | 0.00 | 0.00 | 0.00 |
| Other Assets - U | nsettled Trades / Acquisitions / Othe | er Assets / Stellar | | | |
| 01/07/2022 | Opening Balance | 0.00 | 0.00 | 0.00 | 0.00 |
| 31/07/2022 | Buy XLM | 0.00 | 0.00 | 1,000.00 | 1,000.00 |
| 31/07/2022 | Buy XLM | 0.00 | 1,000.00 | 0.00 | 0.00 |
| | | | | | |



| Date | Description | Quantity | Debits | Credits | Balance |
|------------------|---------------------------------------|-----------------------|----------|----------|----------|
| 23/09/2022 | Buy XLM | 0.00 | 0.00 | 3,000.00 | 3,000.00 |
| 23/09/2022 | Buy XLM | 0.00 | 3,000.00 | 0.00 | 0.00 |
| 10/12/2022 | Sell ZRX for XLM | 0.00 | 0.00 | 61.28 | 61.28 |
| 10/12/2022 | Sell ZRX for XLM | 0.00 | 61.28 | 0.00 | 0.00 |
| 30/06/2023 | Closing Balance | 0.00 | 0.00 | 0.00 | 0.00 |
| Other Assets - U | nsettled Trades / Acquisitions / Othe | er Assets / Syscoin | | | |
| 01/07/2022 | Opening Balance | 0.00 | 0.00 | 0.00 | 0.00 |
| 15/01/2023 | Buy SYS | 0.00 | 0.00 | 50.00 | 50.00 |
| 15/01/2023 | Buy SYS | 0.00 | 50.00 | 0.00 | 0.00 |
| 30/06/2023 | Closing Balance | 0.00 | 0.00 | 0.00 | 0.00 |
| Other Assets - U | nsettled Trades / Acquisitions / Othe | er Assets / Terra 2.0 | | | |
| 01/07/2022 | Opening Balance | 0.00 | 0.00 | 0.00 | 0.00 |
| 15/03/2023 | Terra 2.0 Airdrop | 0.00 | 0.00 | 2.07 | 2.07 |
| 15/04/2023 | Terra 2.0 Airdrop | 0.00 | 0.00 | 0.00 | 2.07 |
| 15/04/2023 | Terra 2.0 Airdrop | 0.00 | 0.00 | 2.01 | 4.08 |
| 17/05/2023 | Terra 2.0 Airdrop | 0.00 | 0.00 | 0.00 | 4.08 |
| 17/05/2023 | Terra 2.0 Airdrop | 0.00 | 0.00 | 1.33 | 5.41 |
| 15/06/2023 | Terra 2.0 Airdrop | 0.00 | 0.00 | 0.00 | 5.41 |
| 15/06/2023 | Terra 2.0 Airdrop | 0.00 | 0.00 | 0.83 | 6.24 |
| 30/06/2023 | Terra 2.0 Airdrop | 0.00 | 6.24 | 0.00 | 0.00 |
| | | | | | |

| Date | Description | Quantity | Debits | Credits | Balance |
|------------------|---------------------------------------|-----------------------|----------|----------|----------|
| 23/09/2022 | Buy XLM | 0.00 | 0.00 | 3,000.00 | 3,000.00 |
| 23/09/2022 | Buy XLM | 0.00 | 3,000.00 | 0.00 | 0.00 |
| 10/12/2022 | Sell ZRX for XLM | 0.00 | 0.00 | 61.28 | 61.28 |
| 10/12/2022 | Sell ZRX for XLM | 0.00 | 61.28 | 0.00 | 0.00 |
| 30/06/2023 | Closing Balance | 0.00 | 0.00 | 0.00 | 0.00 |
| Other Assets - U | nsettled Trades / Acquisitions / Othe | er Assets / Syscoin | | | |
| 01/07/2022 | Opening Balance | 0.00 | 0.00 | 0.00 | 0.00 |
| 15/01/2023 | Buy SYS | 0.00 | 0.00 | 50.00 | 50.00 |
| 15/01/2023 | Buy SYS | 0.00 | 50.00 | 0.00 | 0.00 |
| 30/06/2023 | Closing Balance | 0.00 | 0.00 | 0.00 | 0.00 |
| Other Assets - U | nsettled Trades / Acquisitions / Othe | er Assets / Terra 2.0 | | | |
| 01/07/2022 | Opening Balance | 0.00 | 0.00 | 0.00 | 0.00 |
| 15/03/2023 | Terra 2.0 Airdrop | 0.00 | 0.00 | 2.07 | 2.07 |
| 15/04/2023 | Terra 2.0 Airdrop | 0.00 | 0.00 | 0.00 | 2.07 |
| 15/04/2023 | Terra 2.0 Airdrop | 0.00 | 0.00 | 2.01 | 4.08 |
| 17/05/2023 | Terra 2.0 Airdrop | 0.00 | 0.00 | 0.00 | 4.08 |
| 17/05/2023 | Terra 2.0 Airdrop | 0.00 | 0.00 | 1.33 | 5.41 |
| 15/06/2023 | Terra 2.0 Airdrop | 0.00 | 0.00 | 0.00 | 5.41 |
| 15/06/2023 | Terra 2.0 Airdrop | 0.00 | 0.00 | 0.83 | 6.24 |
| 30/06/2023 | Terra 2.0 Airdrop | 0.00 | 6.24 | 0.00 | 0.00 |
| | | | | | |

| Date | Description | Quantity | Debits | Credits | Balance |
|-------------------------|---|----------|----------|----------|----------|
| 23/09/2022 | Buy XLM | 0.00 | 0.00 | 3,000.00 | 3,000.00 |
| 23/09/2022 | Buy XLM | 0.00 | 3,000.00 | 0.00 | 0.00 |
| 10/12/2022 | Sell ZRX for XLM | 0.00 | 0.00 | 61.28 | 61.28 |
| 10/12/2022 | Sell ZRX for XLM | 0.00 | 61.28 | 0.00 | 0.00 |
| 30/06/2023 | Closing Balance | 0.00 | 0.00 | 0.00 | 0.00 |
| Other Assets - Unsettle | ed Trades / Acquisitions / Other Assets / S | yscoin | | | |
| 01/07/2022 | Opening Balance | 0.00 | 0.00 | 0.00 | 0.00 |
| 15/01/2023 | Buy SYS | 0.00 | 0.00 | 50.00 | 50.00 |
| 15/01/2023 | Buy SYS | 0.00 | 50.00 | 0.00 | 0.00 |
| 30/06/2023 | Closing Balance | 0.00 | 0.00 | 0.00 | 0.00 |
| Other Assets - Unsettle | ed Trades / Acquisitions / Other Assets / T | erra 2.0 | | | |
| 01/07/2022 | Opening Balance | 0.00 | 0.00 | 0.00 | 0.00 |
| 15/03/2023 | Terra 2.0 Airdrop | 0.00 | 0.00 | 2.07 | 2.07 |
| 15/04/2023 | Terra 2.0 Airdrop | 0.00 | 0.00 | 0.00 | 2.07 |
| 15/04/2023 | Terra 2.0 Airdrop | 0.00 | 0.00 | 2.01 | 4.08 |
| 17/05/2023 | Terra 2.0 Airdrop | 0.00 | 0.00 | 0.00 | 4.08 |
| 17/05/2023 | Terra 2.0 Airdrop | 0.00 | 0.00 | 1.33 | 5.41 |
| 15/06/2023 | Terra 2.0 Airdrop | 0.00 | 0.00 | 0.00 | 5.41 |
| 15/06/2023 | Terra 2.0 Airdrop | 0.00 | 0.00 | 0.83 | 6.24 |
| 30/06/2023 | Terra 2.0 Airdrop | 0.00 | 6.24 | 0.00 | 0.00 |



| Date | Description | Quantity | Debits | Credits | Balance |
|------------------|---------------------------------------|------------------------|-----------|-----------|-----------|
| 30/06/2023 | Closing Balance | 0.00 | 0.00 | 0.00 | 0.00 |
| Other Assets - U | Insettled Trades / Acquisitions / Oth | ner Assets / The Graph | | | |
| 01/07/2022 | Opening Balance | 0.00 | 0.00 | 0.00 | 0.00 |
| 15/01/2023 | Buy GRT | 0.00 | 0.00 | 50.00 | 50.00 |
| 15/01/2023 | Buy GRT | 0.00 | 50.00 | 0.00 | 0.00 |
| 30/06/2023 | Closing Balance | 0.00 | 0.00 | 0.00 | 0.00 |
| Other Assets - U | Insettled Trades / Acquisitions / Oth | ner Assets / Theta | | | |
| 01/07/2022 | Opening Balance | 0.00 | 0.00 | 0.00 | 0.00 |
| 30/08/2022 | Buy THETA | 0.00 | 0.00 | 4,000.00 | 4,000.00 |
| 30/08/2022 | Buy THETA | 0.00 | 0.00 | 5,000.00 | 9,000.00 |
| 30/08/2022 | Buy THETA | 0.00 | 0.00 | 7,000.00 | 16,000.00 |
| 30/08/2022 | Buy THETA | 0.00 | 4,000.00 | 0.00 | 12,000.00 |
| 30/08/2022 | Buy THETA | 0.00 | 5,000.00 | 0.00 | 7,000.00 |
| 30/08/2022 | Buy THETA | 0.00 | 7,000.00 | 0.00 | 0.00 |
| 17/09/2022 | Buy THETA | 0.00 | 0.00 | 14,000.00 | 14,000.00 |
| 17/09/2022 | Buy THETA | 0.00 | 14,000.00 | 0.00 | 0.00 |
| 22/09/2022 | Buy THETA | 0.00 | 0.00 | 10,000.00 | 10,000.00 |
| 22/09/2022 | Buy THETA | 0.00 | 10,000.00 | 0.00 | 0.00 |
| 05/10/2022 | Buy THETA | 0.00 | 0.00 | 8,000.00 | 8,000.00 |
| 05/10/2022 | Buy THETA | 0.00 | 8,000.00 | 0.00 | 0.00 |
| | | | | | |



| Date | Description | Quantity | Debits | Credits | Balance |
|-------------------------|---|-----------|----------|----------|----------|
| 11/11/2022 | Buy THETA | 0.00 | 0.00 | 2,500.00 | 2,500.00 |
| 11/11/2022 | Buy THETA | 0.00 | 2,500.00 | 0.00 | 0.00 |
| 10/12/2022 | Sell CTSI for THETA | 0.00 | 0.00 | 35.48 | 35.48 |
| 10/12/2022 | Sell CTSI for THETA | 0.00 | 35.48 | 0.00 | 0.00 |
| 15/01/2023 | Buy THETA | 0.00 | 0.00 | 500.00 | 500.00 |
| 15/01/2023 | Buy THETA | 0.00 | 500.00 | 0.00 | 0.00 |
| 26/01/2023 | Buy THETA | 0.00 | 0.00 | 6,000.00 | 6,000.00 |
| 26/01/2023 | Buy THETA | 0.00 | 6,000.00 | 0.00 | 0.00 |
| 30/06/2023 | Closing Balance | 0.00 | 0.00 | 0.00 | 0.00 |
| Other Assets - Unsettle | ed Trades / Acquisitions / Other Assets / T | heta Fuel | | | |
| 01/07/2022 | Opening Balance | 0.00 | 0.00 | 0.00 | 0.00 |
| 30/08/2022 | Buy TFUEL | 0.00 | 0.00 | 2,266.96 | 2,266.96 |
| 30/08/2022 | Buy TFUEL | 0.00 | 0.00 | 3,000.00 | 5,266.96 |
| 30/08/2022 | Buy TFUEL | 0.00 | 2,266.96 | 0.00 | 3,000.00 |
| 30/08/2022 | Buy TFUEL | 0.00 | 3,000.00 | 0.00 | 0.00 |
| 20/09/2022 | Buy TFUEL | 0.00 | 0.00 | 4,000.00 | 4,000.00 |
| 20/09/2022 | Buy TFUEL | 0.00 | 4,000.00 | 0.00 | 0.00 |
| 05/10/2022 | Buy TFUEL | 0.00 | 0.00 | 2,000.00 | 2,000.00 |
| 05/10/2022 | Buy TFUEL | 0.00 | 2,000.00 | 0.00 | 0.00 |
| 26/01/2023 | Buy TFUEL | 0.00 | 0.00 | 2,000.00 | 2,000.00 |

| Date | Description | Quantity | Debits | Credits | Balance |
|---------------------|---|------------|----------|----------|----------|
| 11/11/2022 | Buy THETA | 0.00 | 0.00 | 2,500.00 | 2,500.00 |
| 11/11/2022 | Buy THETA | 0.00 | 2,500.00 | 0.00 | 0.00 |
| 10/12/2022 | Sell CTSI for THETA | 0.00 | 0.00 | 35.48 | 35.48 |
| 10/12/2022 | Sell CTSI for THETA | 0.00 | 35.48 | 0.00 | 0.00 |
| 15/01/2023 | Buy THETA | 0.00 | 0.00 | 500.00 | 500.00 |
| 15/01/2023 | Buy THETA | 0.00 | 500.00 | 0.00 | 0.00 |
| 26/01/2023 | Buy THETA | 0.00 | 0.00 | 6,000.00 | 6,000.00 |
| 26/01/2023 | Buy THETA | 0.00 | 6,000.00 | 0.00 | 0.00 |
| 30/06/2023 | Closing Balance | 0.00 | 0.00 | 0.00 | 0.00 |
| Other Assets - Unse | ettled Trades / Acquisitions / Other Assets / T | Theta Fuel | | | |
| 01/07/2022 | Opening Balance | 0.00 | 0.00 | 0.00 | 0.00 |
| 30/08/2022 | Buy TFUEL | 0.00 | 0.00 | 2,266.96 | 2,266.96 |
| 30/08/2022 | Buy TFUEL | 0.00 | 0.00 | 3,000.00 | 5,266.96 |
| 30/08/2022 | Buy TFUEL | 0.00 | 2,266.96 | 0.00 | 3,000.00 |
| 30/08/2022 | Buy TFUEL | 0.00 | 3,000.00 | 0.00 | 0.00 |
| 20/09/2022 | Buy TFUEL | 0.00 | 0.00 | 4,000.00 | 4,000.00 |
| 20/09/2022 | Buy TFUEL | 0.00 | 4,000.00 | 0.00 | 0.00 |
| 05/10/2022 | Buy TFUEL | 0.00 | 0.00 | 2,000.00 | 2,000.00 |
| 05/10/2022 | Buy TFUEL | 0.00 | 2,000.00 | 0.00 | 0.00 |
| 26/01/2023 | Buy TFUEL | 0.00 | 0.00 | 2,000.00 | 2,000.00 |
| | | | | | |

| Date | Description | Quantity | Debits | Credits | Balance |
|------------------|--------------------------------------|---------------------------|----------|---------|---------|
| 26/01/2023 | Buy TFUEL | 0.00 | 2,000.00 | 0.00 | 0.00 |
| 30/06/2023 | Closing Balance | 0.00 | 0.00 | 0.00 | 0.00 |
| Other Assets - U | nsettled Trades / Acquisitions / Oth | er Assets / TrueFi | | | |
| 01/07/2022 | Opening Balance | 0.00 | 0.00 | 0.00 | 0.00 |
| 15/01/2023 | Buy TRU | 0.00 | 0.00 | 50.00 | 50.00 |
| 15/01/2023 | Buy TRU | 0.00 | 50.00 | 0.00 | 0.00 |
| 30/06/2023 | Closing Balance | 0.00 | 0.00 | 0.00 | 0.00 |
| Other Assets - U | nsettled Trades / Acquisitions / Oth | er Assets / Uniswap | | | |
| 01/07/2022 | Opening Balance | 0.00 | 0.00 | 0.00 | 0.00 |
| 15/01/2023 | Buy UNI | 0.00 | 0.00 | 200.00 | 200.00 |
| 15/01/2023 | Buy UNI | 0.00 | 200.00 | 0.00 | 0.00 |
| 30/06/2023 | Closing Balance | 0.00 | 0.00 | 0.00 | 0.00 |
| Other Assets - U | nsettled Trades / Acquisitions / Oth | er Assets / VeChain Token | | | |
| 01/07/2022 | Opening Balance | 0.00 | 0.00 | 0.00 | 0.00 |
| 15/01/2023 | Buy VET | 0.00 | 0.00 | 50.00 | 50.00 |
| 15/01/2023 | Buy VET | 0.00 | 50.00 | 0.00 | 0.00 |
| 30/06/2023 | Closing Balance | 0.00 | 0.00 | 0.00 | 0.00 |
| Other Assets - U | nsettled Trades / Acquisitions / Oth | er Assets / VeThor | | | |
| 01/07/2022 | Opening Balance | 0.00 | 0.00 | 0.00 | 0.00 |
| 15/02/2023 | VTHO Credit | 0.00 | 0.00 | 0.02 | 0.02 |
| · | | | | | |

| Date | Description | Quantity | Debits | Credits | Balance |
|-------------------|--|-----------------|----------|---------|---------|
| 26/01/2023 | Buy TFUEL | 0.00 | 2,000.00 | 0.00 | 0.00 |
| 30/06/2023 | Closing Balance | 0.00 | 0.00 | 0.00 | 0.00 |
| Other Assets - Un | settled Trades / Acquisitions / Other Assets | / TrueFi | | | |
| 01/07/2022 | Opening Balance | 0.00 | 0.00 | 0.00 | 0.00 |
| 15/01/2023 | Buy TRU | 0.00 | 0.00 | 50.00 | 50.00 |
| 15/01/2023 | Buy TRU | 0.00 | 50.00 | 0.00 | 0.00 |
| 30/06/2023 | Closing Balance | 0.00 | 0.00 | 0.00 | 0.00 |
| Other Assets - Un | settled Trades / Acquisitions / Other Assets | / Uniswap | | | |
| 01/07/2022 | Opening Balance | 0.00 | 0.00 | 0.00 | 0.00 |
| 15/01/2023 | Buy UNI | 0.00 | 0.00 | 200.00 | 200.00 |
| 15/01/2023 | Buy UNI | 0.00 | 200.00 | 0.00 | 0.00 |
| 30/06/2023 | Closing Balance | 0.00 | 0.00 | 0.00 | 0.00 |
| Other Assets - Un | settled Trades / Acquisitions / Other Assets | / VeChain Token | | | |
| 01/07/2022 | Opening Balance | 0.00 | 0.00 | 0.00 | 0.00 |
| 15/01/2023 | Buy VET | 0.00 | 0.00 | 50.00 | 50.00 |
| 15/01/2023 | Buy VET | 0.00 | 50.00 | 0.00 | 0.00 |
| 30/06/2023 | Closing Balance | 0.00 | 0.00 | 0.00 | 0.00 |
| Other Assets - Un | settled Trades / Acquisitions / Other Assets | / VeThor | | | |
| 01/07/2022 | Opening Balance | 0.00 | 0.00 | 0.00 | 0.00 |
| 15/02/2023 | VTHO Credit | 0.00 | 0.00 | 0.02 | 0.02 |
| | | I | | | |

| Date | Description | Quantity | Debits | Credits | Balance |
|---------------------|---|---------------|----------|---------|---------|
| 26/01/2023 | Buy TFUEL | 0.00 | 2,000.00 | 0.00 | 0.00 |
| 30/06/2023 | Closing Balance | 0.00 | 0.00 | 0.00 | 0.00 |
| Other Assets - Unse | ettled Trades / Acquisitions / Other Assets / | TrueFi | | | |
| 01/07/2022 | Opening Balance | 0.00 | 0.00 | 0.00 | 0.00 |
| 15/01/2023 | Buy TRU | 0.00 | 0.00 | 50.00 | 50.00 |
| 15/01/2023 | Buy TRU | 0.00 | 50.00 | 0.00 | 0.00 |
| 30/06/2023 | Closing Balance | 0.00 | 0.00 | 0.00 | 0.00 |
| Other Assets - Unse | ettled Trades / Acquisitions / Other Assets / | Uniswap | | | |
| 01/07/2022 | Opening Balance | 0.00 | 0.00 | 0.00 | 0.00 |
| 15/01/2023 | Buy UNI | 0.00 | 0.00 | 200.00 | 200.00 |
| 15/01/2023 | Buy UNI | 0.00 | 200.00 | 0.00 | 0.00 |
| 30/06/2023 | Closing Balance | 0.00 | 0.00 | 0.00 | 0.00 |
| Other Assets - Unse | ettled Trades / Acquisitions / Other Assets / | VeChain Token | | | |
| 01/07/2022 | Opening Balance | 0.00 | 0.00 | 0.00 | 0.00 |
| 15/01/2023 | Buy VET | 0.00 | 0.00 | 50.00 | 50.00 |
| 15/01/2023 | Buy VET | 0.00 | 50.00 | 0.00 | 0.00 |
| 30/06/2023 | Closing Balance | 0.00 | 0.00 | 0.00 | 0.00 |
| Other Assets - Unse | ettled Trades / Acquisitions / Other Assets / | VeThor | | | |
| 01/07/2022 | Opening Balance | 0.00 | 0.00 | 0.00 | 0.00 |
| 15/02/2023 | VTHO Credit | 0.00 | 0.00 | 0.02 | 0.02 |
| | | | | | |

| Date | Description | Quantity | Debits | Credits | Balance |
|---------------------|--|---------------|----------|---------|---------|
| 26/01/2023 | Buy TFUEL | 0.00 | 2,000.00 | 0.00 | 0.00 |
| 30/06/2023 | Closing Balance | 0.00 | 0.00 | 0.00 | 0.00 |
| Other Assets - Unse | tled Trades / Acquisitions / Other Assets / | TrueFi | | | |
| 01/07/2022 | Opening Balance | 0.00 | 0.00 | 0.00 | 0.00 |
| 15/01/2023 | Buy TRU | 0.00 | 0.00 | 50.00 | 50.00 |
| 15/01/2023 | Buy TRU | 0.00 | 50.00 | 0.00 | 0.00 |
| 30/06/2023 | Closing Balance | 0.00 | 0.00 | 0.00 | 0.00 |
| Other Assets - Unse | ttled Trades / Acquisitions / Other Assets / | Jniswap | | | |
| 01/07/2022 | Opening Balance | 0.00 | 0.00 | 0.00 | 0.00 |
| 15/01/2023 | Buy UNI | 0.00 | 0.00 | 200.00 | 200.00 |
| 15/01/2023 | Buy UNI | 0.00 | 200.00 | 0.00 | 0.00 |
| 30/06/2023 | Closing Balance | 0.00 | 0.00 | 0.00 | 0.00 |
| Other Assets - Unse | tled Trades / Acquisitions / Other Assets / | VeChain Token | | | |
| 01/07/2022 | Opening Balance | 0.00 | 0.00 | 0.00 | 0.00 |
| 15/01/2023 | Buy VET | 0.00 | 0.00 | 50.00 | 50.00 |
| 15/01/2023 | Buy VET | 0.00 | 50.00 | 0.00 | 0.00 |
| 30/06/2023 | Closing Balance | 0.00 | 0.00 | 0.00 | 0.00 |
| Other Assets - Unse | tled Trades / Acquisitions / Other Assets / | VeThor | | | |
| 01/07/2022 | Opening Balance | 0.00 | 0.00 | 0.00 | 0.00 |
| 15/02/2023 | VTHO Credit | 0.00 | 0.00 | 0.02 | 0.02 |
| | | | | | |

| Date | Description | Quantity | Debits | Credits | Balance |
|-------------------|--|------------------------|----------|---------|---------|
| 26/01/2023 | Buy TFUEL | 0.00 | 2,000.00 | 0.00 | 0.00 |
| 30/06/2023 | Closing Balance | 0.00 | 0.00 | 0.00 | 0.00 |
| Other Assets - Ur | nsettled Trades / Acquisitions / Other | Assets / TrueFi | | | |
| 01/07/2022 | Opening Balance | 0.00 | 0.00 | 0.00 | 0.00 |
| 15/01/2023 | Buy TRU | 0.00 | 0.00 | 50.00 | 50.00 |
| 15/01/2023 | Buy TRU | 0.00 | 50.00 | 0.00 | 0.00 |
| 30/06/2023 | Closing Balance | 0.00 | 0.00 | 0.00 | 0.00 |
| Other Assets - Ur | nsettled Trades / Acquisitions / Other | Assets / Uniswap | | | |
| 01/07/2022 | Opening Balance | 0.00 | 0.00 | 0.00 | 0.00 |
| 15/01/2023 | Buy UNI | 0.00 | 0.00 | 200.00 | 200.00 |
| 15/01/2023 | Buy UNI | 0.00 | 200.00 | 0.00 | 0.00 |
| 30/06/2023 | Closing Balance | 0.00 | 0.00 | 0.00 | 0.00 |
| Other Assets - Ur | nsettled Trades / Acquisitions / Other | Assets / VeChain Token | | | |
| 01/07/2022 | Opening Balance | 0.00 | 0.00 | 0.00 | 0.00 |
| 15/01/2023 | Buy VET | 0.00 | 0.00 | 50.00 | 50.00 |
| 15/01/2023 | Buy VET | 0.00 | 50.00 | 0.00 | 0.00 |
| 30/06/2023 | Closing Balance | 0.00 | 0.00 | 0.00 | 0.00 |
| Other Assets - Ur | nsettled Trades / Acquisitions / Other | Assets / VeThor | | | |
| 01/07/2022 | Opening Balance | 0.00 | 0.00 | 0.00 | 0.00 |
| 15/02/2023 | VTHO Credit | 0.00 | 0.00 | 0.02 | 0.02 |



| DateDescriptionQuantityDebitsCreditsBalance28/03/2023VTHO Credit0.000.000.030.0527/04/2023VTHO Credit0.000.000.000.0527/04/2023VTHO Credit0.000.000.000.0527/04/2023VTHO Credit0.000.000.000.0527/04/2023VTHO Credit0.000.000.000.0524/05/2023VTHO Credit0.000.000.000.0524/05/2023VTHO Credit0.000.000.020.01130/06/2023VTHO Credit0.000.0110.000.0030/06/2023Credits0.000.0110.000.0030/06/2023Credits0.000.000.000.0030/06/2023Credits0.000.000.000.0030/08/2023Credits0.000.000.000.0030/08/2023Dipering Balance0.000.000.000.0030/08/2024Buy ZiL0.000.000.000.0030/08/2024ZiL Reward0.000.000.010.0030/08/2024ZiL Reward0.000.000.011.0030/08/2024ZiL Reward0.000.000.011.0130/08/2024ZiL Reward0.000.000.011.0130/08/2024ZiL Reward0.000.000.011.0130/09/2024ZiL Reward0.0 | | | | | | | | |
|--|---|-----------------|----------|----------|----------|----------|--|--|
| 27/04/2023 VTHO Credit 0.00 0.00 0.00 0.00 27/04/2023 VTHO Credit 0.00 0.00 0.00 0.05 27/04/2023 VTHO Credit 0.00 0.00 0.00 0.00 27/04/2023 VTHO Credit 0.00 0.00 0.00 0.00 24/05/2023 VTHO Credit 0.00 0.00 0.00 0.00 24/05/2023 VTHO Credit 0.00 0.00 0.00 0.00 30/06/2023 VTHO Credit 0.00 0.00 0.00 0.00 30/06/2023 Closing Balance 0.00 0.00 0.00 0.00 30/06/2024 Dyening Balance 0.00 0.00 0.00 0.00 0.00 30/08/2022 Buy ZiL 0.00 0.00 0.00 0.00 0.00 0.00 0.00 30/08/2022 ZiL Roward 0.00 0.00 0.00 0.00 0.00 0.00 0.00 30/08/2022 ZiL Roward 0.00 </td <td>Date</td> <td>Description</td> <td>Quantity</td> <td>Debits</td> <td>Credits</td> <td>Balance</td> | Date | Description | Quantity | Debits | Credits | Balance | | |
| Z7704/2023 VTHO Credit 0.00 0.00 0.00 Z7704/2023 VTHO Credit 0.00 0.00 0.04 0.09 24/05/2023 VTHO Credit 0.00 0.00 0.00 0.00 30/06/2023 VTHO Credit 0.00 0.00 0.00 0.00 30/06/2023 Closing Balance 0.00 0.00 0.00 0.00 30/08/2022 Dening Balance 0.00 0.00 0.00 1.000.00 1.000.00 30/08/2022 Buy ZlL 0.00 1.000.00 0.00 0.00 0.00 30/08/2022 ZlL Reward 0.00 0.00 0.00 0.00 0.00 10/09/2022 ZlL Reward 0.00 0.00 0.04 1.181 1.81 </td <td>28/03/2023</td> <td>VTHO Credit</td> <td>0.00</td> <td>0.00</td> <td>0.03</td> <td>0.05</td> | 28/03/2023 | VTHO Credit | 0.00 | 0.00 | 0.03 | 0.05 | | |
| 2704/2023 VTHO Credit 0.00 0.00 0.00 0.00 24/05/2023 VTHO Credit 0.00 0.00 0.00 0.00 24/05/2023 VTHO Credit 0.00 0.00 0.00 0.00 24/05/2023 VTHO Credit 0.00 0.00 0.00 0.00 30/06/2023 VTHO Credit 0.00 0.01 0.00 0.00 30/06/2023 Closing Balance 0.00 0.00 0.00 0.00 30/06/2023 Closing Balance 0.00 0.00 0.00 0.00 30/06/2023 Denning Balance 0.00 0.00 0.00 0.00 30/08/2024 Buy ZIL 0.00 0.00 0.00 0.00 0.00 30/08/2022 ZIL Reward 0.00 0.00 0.03 0.03 0.03 10/09/2022 ZIL Reward 0.00 0.00 0.04 0.07 10/09/2022 ZIL Reward 0.00 0.00 0.04 1.10 13/09/2 | 27/04/2023 | VTHO Credit | 0.00 | 0.00 | 0.00 | 0.05 | | |
| 2405/2023VTHO Credit0.000.000.000.002405/2023VTHO Credit0.000.000.000.003006/2023VTHO Credit0.000.000.000.003006/2023Cosing Balance0.000.000.000.00Other Assets - Unsufficient / Other Assets - Unsufficient / | 27/04/2023 | VTHO Credit | 0.00 | 0.00 | 0.00 | 0.05 | | |
| 2405/2023VTHO Credit0.000.000.000.0030/06/2023VTHO Credit0.000.000.000.0030/06/2023Closing Balance0.000.000.000.00Other Assets / Acquisitions / Other Assets / Junet / Acquisitions / Other Assets / Junet / Acquisitions / Other Assets / Junet / Acquisitions / Other Assets / Direct / Direc | 27/04/2023 | VTHO Credit | 0.00 | 0.00 | 0.04 | 0.09 | | |
| 30/06/2023 VTHO Credit 0.00 0.11 0.00 0.00 30/06/2023 Closing Balance 0.00 1.61 1.009/20/2 ZIL Reward 0.00 0.00 0.00 0.00 | 24/05/2023 | VTHO Credit | 0.00 | 0.00 | 0.00 | 0.09 | | |
| 3006/2023 Closing Balance 0.0 0.0 0.0 0.0 0.0 0.0 0.0 0.0 0.0 0.0 0.0 0.0 0.0 0.0 0.0 0.00 <t< td=""><td>24/05/2023</td><td>VTHO Credit</td><td>0.00</td><td>0.00</td><td>0.02</td><td>0.11</td></t<> | 24/05/2023 | VTHO Credit | 0.00 | 0.00 | 0.02 | 0.11 | | |
| Other Assets - Unsettled Trades / Acquisitions / Other Assets / Zilliqa D1/07/2022 Opening Balance 0.00 0.00 0.00 30/08/2022 Buy ZiL 0.00 0.00 1,000.00 1,000.00 30/08/2022 Buy ZiL 0.00 0.00 0.00 0.00 30/08/2022 Buy ZiL 0.00 0.00 0.00 0.00 30/08/2022 ZiL Reward 0.00 0.00 0.00 0.00 10/09/2022 ZiL Reward 0.00 0.00 0.01 0.02 11/09/2022 ZiL Reward 0.00 0.00 0.01 0.01 12/09/2022 ZiL Reward 0.00 0.00 0.01 1.10 13/09/2022 ZiL Reward 0.00 0.00 0.01 1.61 13/09/2022 ZiL Reward 0.00 0.00 0.00 0.01 1.61 13/09/2022 ZiL Reward 0.00 0.00 0.00 0.01 1.61 13/09/2022 ZiL Reward 0.00 0.00 | 30/06/2023 | VTHO Credit | 0.00 | 0.11 | 0.00 | 0.00 | | |
| 01/07/2022 Opening Balance 0.00 0.00 0.00 0.00 0.00 30/08/2022 Buy ZlL 0.00 0.00 1,000.00 1,000.00 30/08/2022 Buy ZlL 0.00 0.00 1,000.00 0.00 30/08/2022 Buy ZlL 0.00 0.00 0.00 0.00 0.00 09/09/2022 ZlL Reward 0.00 0.00 0.00 0.03 0.03 10/09/2022 ZlL Reward 0.00 0.00 0.00 0.01 0.079 11/09/2022 ZlL Reward 0.00 0.00 0.01 0.01 0.01 12/09/2022 ZlL Reward 0.00 0.00 0.01 1.161 13/09/2022 ZlL Reward 0.00 0.00 0.00 0.01 1.61 13/09/2022 ZlL Reward 0.00 0.00 0.00 0.01 1.61 13/09/2022 ZlL Reward 0.00 0.00 0.00 0.01 1.61 13/09/2022 ZlL Reward | 30/06/2023 | Closing Balance | 0.00 | 0.00 | 0.00 | 0.00 | | |
| 30/08/2022 Buy ZIL 0.00 0.00 0.00 1,000.00 30/08/2022 Buy ZIL 0.00 0.00 1,000.00 0.00 09/09/2022 ZIL Reward 0.00 0.00 0.00 0.03 0.03 10/09/2022 ZIL Reward 0.00 0.00 0.00 0.03 0.03 11/09/2022 ZIL Reward 0.00 0.00 0.00 0.00 0.01 0.079 11/09/2022 ZIL Reward 0.00 0.00 0.00 0.01< | Other Assets - Unsettled Trades / Acquisitions / Other Assets / Zilliqa | | | | | | | |
| 30/08/2022 Buy ZL 0.00 1,000.00 0.00 0.00 09/09/2022 ZL Reward 0.00 0.00 0.00 0.03 0.03 0.03 10/09/2022 ZL Reward 0.00 0.00 0.00 0.00 0.01 0.03 0.03 11/09/2022 ZL Reward 0.00 0.00 0.00 0.04 0.79 11/09/2022 ZL Reward 0.00 0.00 0.01 1.10 12/09/2022 ZL Reward 0.00 0.00 0.01 1.16 13/09/2022 ZL Reward 0.00 0.00 0.00 0.01 1.61 13/09/2022 ZL Reward 0.00 0.00 0.00 0.01 1.61 13/09/2022 ZL Reward 0.00 0.00 0.00 0.00 1.61 | 01/07/2022 | Opening Balance | 0.00 | 0.00 | 0.00 | 0.00 | | |
| Og/09/2022 ZIL Reward O.00 O.00 O.039 O.039 10/09/2022 ZIL Reward 0.00 0.00 0.00 0.01 0.079 11/09/2022 ZIL Reward 0.00 0.00 0.00 0.01 0.079 11/09/2022 ZIL Reward 0.00 0.00 0.00 0.01 1.20 12/09/2022 ZIL Reward 0.00 0.00 0.01 1.61 13/09/2022 ZIL Reward 0.00 0.00 0.00 0.01 1.61 13/09/2022 ZIL Reward 0.00 0.00 0.00 0.00 0.01 1.61 13/09/2022 ZIL Reward 0.00 0.00 0.00 0.00 0.00 1.61 13/09/2022 ZIL Reward 0.00 0.00 0.00 0.00 0.00 0.00 1.61 | 30/08/2022 | Buy ZIL | 0.00 | 0.00 | 1,000.00 | 1,000.00 | | |
| International Interna International International< | 30/08/2022 | Buy ZIL | 0.00 | 1,000.00 | 0.00 | 0.00 | | |
| Image: Note of the state of the st | 09/09/2022 | ZIL Reward | 0.00 | 0.00 | 0.39 | 0.39 | | |
| Image: A state of the state | 10/09/2022 | ZIL Reward | 0.00 | 0.00 | 0.40 | 0.79 | | |
| Image: Note of the second se | 11/09/2022 | ZIL Reward | 0.00 | 0.00 | 0.41 | 1.20 | | |
| 13/09/2022 ZL Reward 0.00 0.00 0.00 0.00 1.61 13/09/2022 ZL Reward 0.00 0.00 0.00 0.00 0.00 1.61 | 12/09/2022 | ZIL Reward | 0.00 | 0.00 | 0.41 | 1.61 | | |
| 13/09/2022 ZIL Reward 0.00 0.00 0.00 0.01 | 13/09/2022 | ZIL Reward | 0.00 | 0.00 | 0.00 | 1.61 | | |
| Image: Contract of the second secon | 13/09/2022 | ZIL Reward | 0.00 | 0.00 | 0.00 | 1.61 | | |
| 13/09/2022 0.00 0.00 1.61 | 13/09/2022 | ZIL Reward | 0.00 | 0.00 | 0.00 | 1.61 | | |
| | 13/09/2022 | ZIL Reward | 0.00 | 0.00 | 0.00 | 1.61 | | |

| Date | Description | Quantity | Debits | Credits | Balance | | | |
|---|-----------------|----------|----------|----------|----------|--|--|--|
| 28/03/2023 | VTHO Credit | 0.00 | 0.00 | 0.03 | 0.05 | | | |
| 27/04/2023 | VTHO Credit | 0.00 | 0.00 | 0.00 | 0.05 | | | |
| 27/04/2023 | VTHO Credit | 0.00 | 0.00 | 0.00 | 0.05 | | | |
| 27/04/2023 | VTHO Credit | 0.00 | 0.00 | 0.04 | 0.09 | | | |
| 24/05/2023 | VTHO Credit | 0.00 | 0.00 | 0.00 | 0.09 | | | |
| 24/05/2023 | VTHO Credit | 0.00 | 0.00 | 0.02 | 0.11 | | | |
| 30/06/2023 | VTHO Credit | 0.00 | 0.11 | 0.00 | 0.00 | | | |
| 30/06/2023 | Closing Balance | 0.00 | 0.00 | 0.00 | 0.00 | | | |
| Other Assets - Unsettled Trades / Acquisitions / Other Assets / Zilliqa | | | | | | | | |
| 01/07/2022 | Opening Balance | 0.00 | 0.00 | 0.00 | 0.00 | | | |
| 30/08/2022 | Buy ZIL | 0.00 | 0.00 | 1,000.00 | 1,000.00 | | | |
| 30/08/2022 | Buy ZIL | 0.00 | 1,000.00 | 0.00 | 0.00 | | | |
| 09/09/2022 | ZIL Reward | 0.00 | 0.00 | 0.39 | 0.39 | | | |
| 10/09/2022 | ZIL Reward | 0.00 | 0.00 | 0.40 | 0.79 | | | |
| 11/09/2022 | ZIL Reward | 0.00 | 0.00 | 0.41 | 1.20 | | | |
| 12/09/2022 | ZIL Reward | 0.00 | 0.00 | 0.41 | 1.61 | | | |
| 13/09/2022 | ZIL Reward | 0.00 | 0.00 | 0.00 | 1.61 | | | |
| 13/09/2022 | ZIL Reward | 0.00 | 0.00 | 0.00 | 1.61 | | | |
| 13/09/2022 | ZIL Reward | 0.00 | 0.00 | 0.00 | 1.61 | | | |
| 13/09/2022 | ZIL Reward | 0.00 | 0.00 | 0.00 | 1.61 | | | |

| Date | Description | Quantity | Debits | Credits | Balance |
|---------------------|--|--------------------------|----------------------|----------|----------|
| 13/09/2022 | ZIL Reward | 0.00 | 0.00 | 0.42 | 2.03 |
| 14/09/2022 | ZIL Reward | 0.00 | 0.00 | 0.00 | 2.03 |
| 14/09/2022 | ZIL Reward | 0.00 | 0.00 | 0.39 | 2.42 |
| 15/09/2022 | ZIL Reward | 0.00 | 0.00 | 0.00 | 2.42 |
| 15/09/2022 | ZIL Reward | 0.00 | 0.00 | 0.39 | 2.81 |
| 16/09/2022 | ZIL Reward | 0.00 | 0.00 | 0.00 | 2.81 |
| 16/09/2022 | ZIL Reward | 0.00 | 0.00 | 0.34 | 3.15 |
| 17/09/2022 | ZIL Reward | 0.00 | 0.00 | 0.00 | 3.15 |
| 17/09/2022 | ZIL Reward | 0.00 | 0.00 | 0.30 | 3.45 |
| 30/09/2022 | ZIL Reward | 0.00 | 3.45 | 0.00 | 0.00 |
| 26/01/2023 | Buy ZIL | 0.00 | 0.00 | 500.00 | 500.00 |
| 26/01/2023 | Buy ZIL | 0.00 | 500.00 | 0.00 | 0.00 |
| 30/06/2023 | Closing Balance | 0.00 | 0.00 | 0.00 | 0.00 |
| Other Assets - Unse | ttled Trades / Acquisitions / Shares in List | ed Companies / Bellevue | Gold Limited | | |
| 01/07/2022 | Opening Balance | 0.00 | 0.00 | 0.00 | 0.00 |
| 23/09/2022 | Listed Security Purchase | 0.00 | 0.00 | 1,509.95 | 1,509.95 |
| 26/09/2022 | Listed Security Purchase | 0.00 | 1,509.95 | 0.00 | 0.00 |
| 30/06/2023 | Closing Balance | 0.00 | 0.00 | 0.00 | 0.00 |
| Other Assets - Unse | ttled Trades / Acquisitions / Shares in List | ed Companies / Costa Gro | oup Holdings Limited | | |
| 01/07/2022 | Opening Balance | 0.00 | 0.00 | 0.00 | 0.00 |
| | | | | | |

| Date | Description | Quantity | Debits | Credits | Balance |
|------------------------|---|--------------------------|----------------------|----------|----------|
| 13/09/2022 | ZIL Reward | 0.00 | 0.00 | 0.42 | 2.03 |
| 14/09/2022 | ZIL Reward | 0.00 | 0.00 | 0.00 | 2.03 |
| 14/09/2022 | ZIL Reward | 0.00 | 0.00 | 0.39 | 2.42 |
| 15/09/2022 | ZIL Reward | 0.00 | 0.00 | 0.00 | 2.42 |
| 15/09/2022 | ZIL Reward | 0.00 | 0.00 | 0.39 | 2.81 |
| 16/09/2022 | ZIL Reward | 0.00 | 0.00 | 0.00 | 2.81 |
| 16/09/2022 | ZIL Reward | 0.00 | 0.00 | 0.34 | 3.15 |
| 17/09/2022 | ZIL Reward | 0.00 | 0.00 | 0.00 | 3.15 |
| 17/09/2022 | ZIL Reward | 0.00 | 0.00 | 0.30 | 3.45 |
| 30/09/2022 | ZIL Reward | 0.00 | 3.45 | 0.00 | 0.00 |
| 26/01/2023 | Buy ZIL | 0.00 | 0.00 | 500.00 | 500.00 |
| 26/01/2023 | Buy ZIL | 0.00 | 500.00 | 0.00 | 0.00 |
| 30/06/2023 | Closing Balance | 0.00 | 0.00 | 0.00 | 0.00 |
| Other Assets - Unsettl | ed Trades / Acquisitions / Shares in Listed | d Companies / Bellevue (| Gold Limited | | |
| 01/07/2022 | Opening Balance | 0.00 | 0.00 | 0.00 | 0.00 |
| 23/09/2022 | Listed Security Purchase | 0.00 | 0.00 | 1,509.95 | 1,509.95 |
| 26/09/2022 | Listed Security Purchase | 0.00 | 1,509.95 | 0.00 | 0.00 |
| 30/06/2023 | Closing Balance | 0.00 | 0.00 | 0.00 | 0.00 |
| Other Assets - Unsettl | ed Trades / Acquisitions / Shares in Listed | l Companies / Costa Gro | oup Holdings Limited | | |
| 01/07/2022 | Opening Balance | 0.00 | 0.00 | 0.00 | 0.00 |
| | | | | | |



| Date | Description | Quantity | Debits | Credits | Balance |
|-----------------------|---|--------------------------|--------------------------------|--------------------|----------|
| 14/07/2022 | Listed Security Purchase | 0.00 | 0.00 | 5,129.95 | 5,129.95 |
| 18/07/2022 | Listed Security Purchase | 0.00 | 5,129.95 | 0.00 | 0.00 |
| 30/06/2023 | Closing Balance | 0.00 | 0.00 | 0.00 | 0.00 |
| Other Assets - Unsett | led Trades / Acquisitions / Shares in Listed | l Companies / Paladin E | nergy Limited | | |
| 01/07/2022 | Opening Balance | 0.00 | 0.00 | 0.00 | 0.00 |
| 16/09/2022 | Listed Security Purchase | 0.00 | 0.00 | 988.00 | 988.00 |
| 26/09/2022 | Listed Security Purchase | 0.00 | 988.00 | 0.00 | 0.00 |
| 30/06/2023 | Closing Balance | 0.00 | 0.00 | 0.00 | 0.00 |
| Other Assets - Unsett | led Trades / Acquisitions / Shares in Listed | l Companies / Regis Res | sources Limited | | |
| 01/07/2022 | Opening Balance | 0.00 | 0.00 | 0.00 | 0.00 |
| 14/07/2022 | Listed Security Purchase | 0.00 | 0.00 | 4,589.95 | 4,589.95 |
| 18/07/2022 | Listed Security Purchase | 0.00 | 4,589.95 | 0.00 | 0.00 |
| 30/06/2023 | Closing Balance | 0.00 | 0.00 | 0.00 | 0.00 |
| Other Assets - Unsett | led Trades / Acquisitions / Shares in Listed | l Companies / Westgold | Resources Limited | | |
| 01/07/2022 | Opening Balance | 0.00 | 0.00 | 0.00 | 0.00 |
| 14/07/2022 | Listed Security Purchase | 0.00 | 0.00 | 4,549.95 | 4,549.95 |
| 18/07/2022 | Listed Security Purchase | 0.00 | 4,549.95 | 0.00 | 0.00 |
| 30/06/2023 | Closing Balance | 0.00 | 0.00 | 0.00 | 0.00 |
| Other Assets - Unsett | led Trades / Acquisitions / Units In Listed U | Jnit Trusts / Betashares | Crude Oil Index Etf-Currency H | ledged (Synthetic) | |
| 01/07/2022 | Opening Balance | 0.00 | 0.00 | 0.00 | 0.00 |



| Date | Description | Quantity | Debits | Credits | Balance |
|------------------------|--|---------------------------|---------------------------------|----------|----------|
| 31/08/2022 | Listed Security Purchase | 0.00 | 0.00 | 6,329.95 | 6,329.95 |
| 31/08/2022 | Listed Security Purchase | 0.00 | 72.55 | 0.00 | 6,257.40 |
| 31/08/2022 | Listed Security Purchase | 0.00 | 739.65 | 0.00 | 5,517.75 |
| 31/08/2022 | Listed Security Purchase | 0.00 | 1,584.44 | 0.00 | 3,933.31 |
| 31/08/2022 | Listed Security Purchase | 0.00 | 1,890.05 | 0.00 | 2,043.26 |
| 31/08/2022 | Listed Security Purchase | 0.00 | 2,574.05 | 0.00 | 530.79 |
| 31/08/2022 | Listed Security Purchase | 0.00 | 3,720.05 | 0.00 | 4,250.84 |
| 02/09/2022 | Listed Security Purchase | 0.00 | 0.00 | 4,250.84 | 0.00 |
| 30/06/2023 | Closing Balance | 0.00 | 0.00 | 0.00 | 0.00 |
| Other Assets - Unsettl | ed Trades / Acquisitions / Units In Listed | Unit Trusts / Global X Ul | tra Short Nasdaq 100 Hedge Fund | | |
| 01/07/2022 | Opening Balance | 0.00 | 0.00 | 0.00 | 0.00 |
| 14/07/2022 | Listed Security Purchase | 0.00 | 0.00 | 5,229.95 | 5,229.95 |
| 18/07/2022 | Listed Security Purchase | 0.00 | 5,229.95 | 0.00 | 0.00 |
| 30/06/2023 | Closing Balance | 0.00 | 0.00 | 0.00 | 0.00 |
| Other Assets - Unsettl | ed Trades / Acquisitions / Units In Listed | Unit Trusts / Vaneck Aus | stralian Resources ETF | | |
| 01/07/2022 | Opening Balance | 0.00 | 0.00 | 0.00 | 0.00 |
| 02/09/2022 | Listed Security Purchase | 0.00 | 0.00 | 8,279.95 | 8,279.95 |
| 02/09/2022 | Listed Security Purchase | 0.00 | 34.84 | 0.00 | 8,245.11 |
| 06/09/2022 | Listed Security Purchase | 0.00 | 8,245.11 | 0.00 | 0.00 |
| 30/06/2023 | Closing Balance | 0.00 | 0.00 | 0.00 | 0.00 |

| Date | Description | Quantity | Debits | Credits | Balance |
|---------------------|--|----------------------------|------------------------------|----------|----------|
| 31/08/2022 | Listed Security Purchase | 0.00 | 0.00 | 6,329.95 | 6,329.95 |
| 31/08/2022 | Listed Security Purchase | 0.00 | 72.55 | 0.00 | 6,257.40 |
| 31/08/2022 | Listed Security Purchase | 0.00 | 739.65 | 0.00 | 5,517.75 |
| 31/08/2022 | Listed Security Purchase | 0.00 | 1,584.44 | 0.00 | 3,933.31 |
| 31/08/2022 | Listed Security Purchase | 0.00 | 1,890.05 | 0.00 | 2,043.26 |
| 31/08/2022 | Listed Security Purchase | 0.00 | 2,574.05 | 0.00 | 530.79 |
| 31/08/2022 | Listed Security Purchase | 0.00 | 3,720.05 | 0.00 | 4,250.84 |
| 02/09/2022 | Listed Security Purchase | 0.00 | 0.00 | 4,250.84 | 0.00 |
| 30/06/2023 | Closing Balance | 0.00 | 0.00 | 0.00 | 0.00 |
| Other Assets - Unse | ettled Trades / Acquisitions / Units In Listed | Unit Trusts / Global X Ult | tra Short Nasdaq 100 Hedge F | und | |
| 01/07/2022 | Opening Balance | 0.00 | 0.00 | 0.00 | 0.00 |
| 14/07/2022 | Listed Security Purchase | 0.00 | 0.00 | 5,229.95 | 5,229.95 |
| 18/07/2022 | Listed Security Purchase | 0.00 | 5,229.95 | 0.00 | 0.00 |
| 30/06/2023 | Closing Balance | 0.00 | 0.00 | 0.00 | 0.00 |
| Other Assets - Unse | ettled Trades / Acquisitions / Units In Listed | Unit Trusts / Vaneck Aus | stralian Resources ETF | | |
| 01/07/2022 | Opening Balance | 0.00 | 0.00 | 0.00 | 0.00 |
| 02/09/2022 | Listed Security Purchase | 0.00 | 0.00 | 8,279.95 | 8,279.95 |
| 02/09/2022 | Listed Security Purchase | 0.00 | 34.84 | 0.00 | 8,245.11 |
| 06/09/2022 | Listed Security Purchase | 0.00 | 8,245.11 | 0.00 | 0.00 |
| 30/06/2023 | Closing Balance | 0.00 | 0.00 | 0.00 | 0.00 |

| Date | Description | Quantity | Debits | Credits | Balance |
|-------------------|--|-----------------------------|-------------------------------|----------|----------|
| 31/08/2022 | Listed Security Purchase | 0.00 | 0.00 | 6,329.95 | 6,329.95 |
| 31/08/2022 | Listed Security Purchase | 0.00 | 72.55 | 0.00 | 6,257.40 |
| 31/08/2022 | Listed Security Purchase | 0.00 | 739.65 | 0.00 | 5,517.75 |
| 31/08/2022 | Listed Security Purchase | 0.00 | 1,584.44 | 0.00 | 3,933.31 |
| 31/08/2022 | Listed Security Purchase | 0.00 | 1,890.05 | 0.00 | 2,043.26 |
| 31/08/2022 | Listed Security Purchase | 0.00 | 2,574.05 | 0.00 | 530.79 |
| 31/08/2022 | Listed Security Purchase | 0.00 | 3,720.05 | 0.00 | 4,250.84 |
| 02/09/2022 | Listed Security Purchase | 0.00 | 0.00 | 4,250.84 | 0.00 |
| 30/06/2023 | Closing Balance | 0.00 | 0.00 | 0.00 | 0.00 |
| Other Assets - Un | settled Trades / Acquisitions / Units In Liste | d Unit Trusts / Global X Ul | tra Short Nasdaq 100 Hedge Fu | nd | |
| 01/07/2022 | Opening Balance | 0.00 | 0.00 | 0.00 | 0.00 |
| 14/07/2022 | Listed Security Purchase | 0.00 | 0.00 | 5,229.95 | 5,229.95 |
| 18/07/2022 | Listed Security Purchase | 0.00 | 5,229.95 | 0.00 | 0.00 |
| 30/06/2023 | Closing Balance | 0.00 | 0.00 | 0.00 | 0.00 |
| Other Assets - Un | settled Trades / Acquisitions / Units In Liste | d Unit Trusts / Vaneck Au | stralian Resources ETF | | |
| 01/07/2022 | Opening Balance | 0.00 | 0.00 | 0.00 | 0.00 |
| 02/09/2022 | Listed Security Purchase | 0.00 | 0.00 | 8,279.95 | 8,279.95 |
| 02/09/2022 | Listed Security Purchase | 0.00 | 34.84 | 0.00 | 8,245.11 |
| 06/09/2022 | Listed Security Purchase | 0.00 | 8,245.11 | 0.00 | 0.00 |
| 30/06/2023 | Closing Balance | 0.00 | 0.00 | 0.00 | 0.00 |
| 1 | | | | | |



| Date | Description | Quantity | Debits | Credits | Balance |
|-------------------|--|--------------------------|-------------------------------|-----------|-----------|
| Other Assets - Un | settled Trades / Acquisitions / Units In Unliste | d Unit Trusts / AG Freed | om 1 oz Silver Round | | |
| 01/07/2022 | Opening Balance | 0.00 | 0.00 | 0.00 | 0.00 |
| 30/09/2022 | Buy AG Freedom 1 oz Silver Round | 0.00 | 0.00 | 9,350.00 | 9,350.00 |
| 03/10/2022 | Buy AG Freedom 1 oz Silver Round | 0.00 | 9,350.00 | 0.00 | 0.00 |
| 30/06/2023 | Closing Balance | 0.00 | 0.00 | 0.00 | 0.00 |
| Other Assets - Un | settled Trades / Acquisitions / Units In Unliste | d Unit Trusts / As Good | As Gold Premium 1 kilo Silver | Bar | |
| 01/07/2022 | Opening Balance | 0.00 | 0.00 | 0.00 | 0.00 |
| 30/09/2022 | Unlisted Security Purchase | 0.00 | 0.00 | 20,740.00 | 20,740.00 |
| 03/10/2022 | Unlisted Security Purchase | 0.00 | 20,740.00 | 0.00 | 0.00 |
| 17/02/2023 | Unlisted Security Purchase | 0.00 | 0.00 | 49,014.00 | 49,014.00 |
| 17/02/2023 | Unlisted Security Purchase | 0.00 | 20,000.00 | 0.00 | 29,014.00 |
| 17/02/2023 | Unlisted Security Purchase | 0.00 | 29,014.00 | 0.00 | 0.00 |
| 30/06/2023 | Closing Balance | 0.00 | 0.00 | 0.00 | 0.00 |
| Other Assets - Un | settled Trades / Acquisitions / Units In Unliste | d Unit Trusts / As Good | As Gold Premium 10 oz Silver | Bar | |
| 01/07/2022 | Opening Balance | 0.00 | 0.00 | 0.00 | 0.00 |
| 30/09/2022 | Buy As Good As Gold Premium 10 oz Silver Bar | 0.00 | 0.00 | 20,682.00 | 20,682.00 |
| 03/10/2022 | Buy As Good As Gold Premium 10 oz Silver Bar | 0.00 | 20,682.00 | 0.00 | 0.00 |
| 30/06/2023 | Closing Balance | 0.00 | 0.00 | 0.00 | 0.00 |



| Date | Description | Quantity | Debits | Credits | Balance |
|-------------------------|--|----------|-----------|-----------|-----------|
| 01/07/2022 | Opening Balance | 0.00 | 0.00 | 0.00 | 0.00 |
| 08/11/2022 | Electronic Fund Transfer | 0.00 | 0.00 | 15,000.00 | 15,000.00 |
| 08/11/2022 | Electronic Fund Transfer | 0.00 | 15,000.00 | 0.00 | 0.00 |
| 09/11/2022 | Electronic Fund Transfer | 0.00 | 0.00 | 5,000.00 | 5,000.00 |
| 09/11/2022 | Electronic Fund Transfer | 0.00 | 5,000.00 | 0.00 | 0.00 |
| 01/05/2023 | Disbursement Initiated | 0.00 | 0.00 | 11,349.00 | 11,349.00 |
| 01/05/2023 | Disbursement Initiated | 0.00 | 11,349.00 | 0.00 | 0.00 |
| 06/06/2023 | Disbursement Initiated | 0.00 | 0.00 | 1,700.00 | 1,700.00 |
| 06/06/2023 | Disbursement Initiated | 0.00 | 1,700.00 | 0.00 | 0.00 |
| 30/06/2023 | Distributions | 0.00 | 0.00 | 1.88 | 1.88 |
| 30/06/2023 | Distributions | 0.00 | 1.88 | 0.00 | 0.00 |
| 30/06/2023 | Interest Paid & Commissions | 0.00 | 0.00 | 99.96 | 99.96 |
| 30/06/2023 | Interest Paid & Commissions | 0.00 | 99.96 | 0.00 | 0.00 |
| 30/06/2023 | Realised Gain - balancing figure | 0.00 | 0.00 | 608.03 | 608.03 |
| 30/06/2023 | Realised Gain - balancing figure | 0.00 | 608.03 | 0.00 | 0.00 |
| 30/06/2023 | Realised Loss | 0.00 | 0.00 | 7,448.88 | 7,448.88 |
| 30/06/2023 | Realised Loss | 0.00 | 7,448.88 | 0.00 | 0.00 |
| 30/06/2023 | Closing Balance | 0.00 | 0.00 | 0.00 | 0.00 |
| Other Assets - Unsettle | ed Trades / Disposals / Other Assets / AAV | /ECOIN | | | |
| 01/07/2022 | Opening Balance | 0.00 | 0.00 | 0.00 | 0.00 |

| Date | Description | Quantity | Debits | Credits | Balance |
|-------------------------|---|----------|-----------|-----------|-----------|
| 01/07/2022 | Opening Balance | 0.00 | 0.00 | 0.00 | 0.00 |
| 08/11/2022 | Electronic Fund Transfer | 0.00 | 0.00 | 15,000.00 | 15,000.00 |
| 08/11/2022 | Electronic Fund Transfer | 0.00 | 15,000.00 | 0.00 | 0.00 |
| 09/11/2022 | Electronic Fund Transfer | 0.00 | 0.00 | 5,000.00 | 5,000.00 |
| 09/11/2022 | Electronic Fund Transfer | 0.00 | 5,000.00 | 0.00 | 0.00 |
| 01/05/2023 | Disbursement Initiated | 0.00 | 0.00 | 11,349.00 | 11,349.00 |
| 01/05/2023 | Disbursement Initiated | 0.00 | 11,349.00 | 0.00 | 0.00 |
| 06/06/2023 | Disbursement Initiated | 0.00 | 0.00 | 1,700.00 | 1,700.00 |
| 06/06/2023 | Disbursement Initiated | 0.00 | 1,700.00 | 0.00 | 0.00 |
| 30/06/2023 | Distributions | 0.00 | 0.00 | 1.88 | 1.88 |
| 30/06/2023 | Distributions | 0.00 | 1.88 | 0.00 | 0.00 |
| 30/06/2023 | Interest Paid & Commissions | 0.00 | 0.00 | 99.96 | 99.96 |
| 30/06/2023 | Interest Paid & Commissions | 0.00 | 99.96 | 0.00 | 0.00 |
| 30/06/2023 | Realised Gain - balancing figure | 0.00 | 0.00 | 608.03 | 608.03 |
| 30/06/2023 | Realised Gain - balancing figure | 0.00 | 608.03 | 0.00 | 0.00 |
| 30/06/2023 | Realised Loss | 0.00 | 0.00 | 7,448.88 | 7,448.88 |
| 30/06/2023 | Realised Loss | 0.00 | 7,448.88 | 0.00 | 0.00 |
| 30/06/2023 | Closing Balance | 0.00 | 0.00 | 0.00 | 0.00 |
| Other Assets - Unsettle | ed Trades / Disposals / Other Assets / AA | VECOIN | | | |
| 01/07/2022 | Opening Balance | 0.00 | 0.00 | 0.00 | 0.00 |



| Date | Description | Quantity | Debits | Credits | Balance |
|---------------------|--|----------|----------|----------|----------|
| | | | | | |
| 23/04/2023 | Sell AAVE | 0.00 | 0.00 | 46.92 | 46.92 |
| 23/04/2023 | Sell AAVE | 0.00 | 46.92 | 0.00 | 0.00 |
| 30/06/2023 | Closing Balance | 0.00 | 0.00 | 0.00 | 0.00 |
| Other Assets - Unse | ettled Trades / Disposals / Other Assets / Alg | orand | | | |
| 01/07/2022 | Opening Balance | 0.00 | 0.00 | 0.00 | 0.00 |
| 12/11/2022 | Sell ALGO | 0.00 | 0.00 | 2,800.91 | 2,800.91 |
| 12/11/2022 | Sell ALGO | 0.00 | 2,800.91 | 0.00 | 0.00 |
| 30/06/2023 | Closing Balance | 0.00 | 0.00 | 0.00 | 0.00 |
| Other Assets - Unse | ettled Trades / Disposals / Other Assets / Car | rdano | | | |
| 01/07/2022 | Opening Balance | 0.00 | 0.00 | 0.00 | 0.00 |
| 29/08/2022 | Sell ADA | 0.00 | 0.00 | 796.81 | 796.81 |
| 29/08/2022 | Sell ADA | 0.00 | 796.81 | 0.00 | 0.00 |
| 19/09/2022 | Sell ADA | 0.00 | 0.00 | 2,507.05 | 2,507.05 |
| 19/09/2022 | Sell ADA | 0.00 | 2,507.05 | 0.00 | 0.00 |
| 11/10/2022 | Sell ADA | 0.00 | 0.00 | 2,154.62 | 2,154.62 |
| 11/10/2022 | Sell ADA | 0.00 | 2,154.62 | 0.00 | 0.00 |
| 13/11/2022 | Sell ADA | 0.00 | 0.00 | 2,111.36 | 2,111.36 |
| 13/11/2022 | Sell ADA | 0.00 | 2,111.36 | 0.00 | 0.00 |
| 23/04/2023 | Sell ADA | 0.00 | 0.00 | 113.22 | 113.22 |
| 23/04/2023 | Sell ADA | 0.00 | 113.22 | 0.00 | 0.00 |



| Date | Description | Quantity | Debits | Credits | Balance |
|------------------|---------------------------------------|-------------------|----------|----------|----------|
| 30/06/2023 | Closing Balance | 0.00 | 0.00 | 0.00 | 0.00 |
| Other Assets - U | nsettled Trades / Disposals / Other A | ssets / Cartesi | | | |
| 01/07/2022 | Opening Balance | 0.00 | 0.00 | 0.00 | 0.00 |
| 10/12/2022 | Sell CTSI for THETA | 0.00 | 0.00 | 35.48 | 35.48 |
| 10/12/2022 | Sell CTSI for THETA | 0.00 | 35.48 | 0.00 | 0.00 |
| 30/06/2023 | Closing Balance | 0.00 | 0.00 | 0.00 | 0.00 |
| Other Assets - U | nsettled Trades / Disposals / Other A | ssets / ChainLink | | | |
| 01/07/2022 | Opening Balance | 0.00 | 0.00 | 0.00 | 0.00 |
| 12/08/2022 | Sell LINK for ETH | 0.00 | 0.00 | 2,495.41 | 2,495.41 |
| 12/08/2022 | Sell LINK for ETH | 0.00 | 2,495.41 | 0.00 | 0.00 |
| 29/08/2022 | Sell LINK | 0.00 | 0.00 | 2,203.54 | 2,203.54 |
| 29/08/2022 | Sell LINK | 0.00 | 2,203.54 | 0.00 | 0.00 |
| 16/09/2022 | Sell LINK | 0.00 | 0.00 | 992.68 | 992.68 |
| 16/09/2022 | Sell LINK | 0.00 | 992.68 | 0.00 | 0.00 |
| 19/09/2022 | Sell LINK | 0.00 | 0.00 | 2,223.78 | 2,223.78 |
| 19/09/2022 | Sell LINK | 0.00 | 2,223.78 | 0.00 | 0.00 |
| 02/10/2022 | Sell LINK | 0.00 | 0.00 | 911.20 | 911.20 |
| 02/10/2022 | Sell LINK | 0.00 | 911.20 | 0.00 | 0.00 |
| 11/10/2022 | Sell LINK | 0.00 | 0.00 | 908.00 | 908.00 |
| 11/10/2022 | Sell LINK | 0.00 | 908.00 | 0.00 | 0.00 |
| | | | | | |



| Date | Description | Quantity | Debits | Credits | Balance |
|------------------|-------------------------------------|-------------------|----------|----------|----------|
| 10/12/2022 | Sell LINK for NEO | 0.00 | 0.00 | 19.94 | 19.94 |
| 10/12/2022 | Sell LINK for NEO | 0.00 | 19.94 | 0.00 | 0.00 |
| 30/06/2023 | Closing Balance | 0.00 | 0.00 | 0.00 | 0.00 |
| Other Assets - U | nsettled Trades / Disposals / Other | Assets / Dagcoin | | | |
| 01/07/2022 | Opening Balance | 0.00 | 0.00 | 0.00 | 0.00 |
| 29/08/2022 | Sell DAG | 0.00 | 0.00 | 1,182.02 | 1,182.02 |
| 29/08/2022 | Sell DAG | 0.00 | 1,182.02 | 0.00 | 0.00 |
| 23/04/2023 | Sell DAG | 0.00 | 0.00 | 161.03 | 161.03 |
| 23/04/2023 | Sell DAG | 0.00 | 161.03 | 0.00 | 0.00 |
| 30/06/2023 | Closing Balance | 0.00 | 0.00 | 0.00 | 0.00 |
| Other Assets - U | nsettled Trades / Disposals / Other | Assets / dYdX | | | |
| 01/07/2022 | Opening Balance | 0.00 | 0.00 | 0.00 | 0.00 |
| 29/08/2022 | Sell DYDX | 0.00 | 0.00 | 643.27 | 643.27 |
| 29/08/2022 | Sell DYDX | 0.00 | 643.27 | 0.00 | 0.00 |
| 23/04/2023 | Sell DYDX | 0.00 | 0.00 | 166.97 | 166.97 |
| 23/04/2023 | Sell DYDX | 0.00 | 166.97 | 0.00 | 0.00 |
| 30/06/2023 | Closing Balance | 0.00 | 0.00 | 0.00 | 0.00 |
| Other Assets - U | nsettled Trades / Disposals / Other | Assets / Ethereum | | | |
| 01/07/2022 | Opening Balance | 0.00 | 0.00 | 0.00 | 0.00 |
| 29/08/2022 | Sell ETH | 0.00 | 0.00 | 2,774.94 | 2,774.94 |



| Date | Description | Quantity | Debits | Credits | Balance |
|----------------------|--|----------|----------|----------|----------|
| 29/08/2022 | Sell ETH | 0.00 | 2,774.94 | 0.00 | 0.00 |
| 16/09/2022 | Sell ETH | 0.00 | 0.00 | 931.43 | 931.43 |
| 16/09/2022 | Sell ETH | 0.00 | 931.43 | 0.00 | 0.00 |
| 25/09/2022 | Sell ETH | 0.00 | 0.00 | 2,369.60 | 2,369.60 |
| 25/09/2022 | Sell ETH | 0.00 | 2,369.60 | 0.00 | 0.00 |
| 27/04/2023 | Sell ETH | 0.00 | 0.00 | 121.63 | 121.63 |
| 27/04/2023 | Sell ETH | 0.00 | 121.63 | 0.00 | 0.00 |
| 30/06/2023 | Closing Balance | 0.00 | 0.00 | 0.00 | 0.00 |
| Other Assets - Unset | tled Trades / Disposals / Other Assets / Fan | tom | | | |
| 01/07/2022 | Opening Balance | 0.00 | 0.00 | 0.00 | 0.00 |
| 23/04/2023 | Sell FTM | 0.00 | 0.00 | 135.02 | 135.02 |
| 23/04/2023 | Sell FTM | 0.00 | 135.02 | 0.00 | 0.00 |
| 30/06/2023 | Closing Balance | 0.00 | 0.00 | 0.00 | 0.00 |
| Other Assets - Unset | tled Trades / Disposals / Other Assets / GA | S | | | |
| 01/07/2022 | Opening Balance | 0.00 | 0.00 | 0.00 | 0.00 |
| 24/04/2023 | Sell GAS | 0.00 | 0.00 | 460.56 | 460.56 |
| 24/04/2023 | Sell GAS | 0.00 | 460.56 | 0.00 | 0.00 |
| 30/06/2023 | Closing Balance | 0.00 | 0.00 | 0.00 | 0.00 |
| Other Assets - Unset | tled Trades / Disposals / Other Assets / Hec | lera | | | |
| 01/07/2022 | Opening Balance | 0.00 | 0.00 | 0.00 | 0.00 |

| Date | Description | Quantity | Debits | Credits | Balance |
|-----------------------|---|----------|----------|----------|----------|
| 29/08/2022 | Sell ETH | 0.00 | 2,774.94 | 0.00 | 0.00 |
| 16/09/2022 | Sell ETH | 0.00 | 0.00 | 931.43 | 931.43 |
| 16/09/2022 | Sell ETH | 0.00 | 931.43 | 0.00 | 0.00 |
| 25/09/2022 | Sell ETH | 0.00 | 0.00 | 2,369.60 | 2,369.60 |
| 25/09/2022 | Sell ETH | 0.00 | 2,369.60 | 0.00 | 0.00 |
| 27/04/2023 | Sell ETH | 0.00 | 0.00 | 121.63 | 121.63 |
| 27/04/2023 | Sell ETH | 0.00 | 121.63 | 0.00 | 0.00 |
| 30/06/2023 | Closing Balance | 0.00 | 0.00 | 0.00 | 0.00 |
| Other Assets - Unsett | led Trades / Disposals / Other Assets / Fai | ntom | | | |
| 01/07/2022 | Opening Balance | 0.00 | 0.00 | 0.00 | 0.00 |
| 23/04/2023 | Sell FTM | 0.00 | 0.00 | 135.02 | 135.02 |
| 23/04/2023 | Sell FTM | 0.00 | 135.02 | 0.00 | 0.00 |
| 30/06/2023 | Closing Balance | 0.00 | 0.00 | 0.00 | 0.00 |
| Other Assets - Unsett | led Trades / Disposals / Other Assets / GA | S | | | |
| 01/07/2022 | Opening Balance | 0.00 | 0.00 | 0.00 | 0.00 |
| 24/04/2023 | Sell GAS | 0.00 | 0.00 | 460.56 | 460.56 |
| 24/04/2023 | Sell GAS | 0.00 | 460.56 | 0.00 | 0.00 |
| 30/06/2023 | Closing Balance | 0.00 | 0.00 | 0.00 | 0.00 |
| Other Assets - Unsett | led Trades / Disposals / Other Assets / He | dera | | | |
| 01/07/2022 | Opening Balance | 0.00 | 0.00 | 0.00 | 0.00 |

| Date | Description | Quantity | Debits | Credits | Balance |
|-----------------------|---|----------|----------|----------|----------|
| 29/08/2022 | Sell ETH | 0.00 | 2,774.94 | 0.00 | 0.00 |
| 16/09/2022 | Sell ETH | 0.00 | 0.00 | 931.43 | 931.43 |
| 16/09/2022 | Sell ETH | 0.00 | 931.43 | 0.00 | 0.00 |
| 25/09/2022 | Sell ETH | 0.00 | 0.00 | 2,369.60 | 2,369.60 |
| 25/09/2022 | Sell ETH | 0.00 | 2,369.60 | 0.00 | 0.00 |
| 27/04/2023 | Sell ETH | 0.00 | 0.00 | 121.63 | 121.63 |
| 27/04/2023 | Sell ETH | 0.00 | 121.63 | 0.00 | 0.00 |
| 30/06/2023 | Closing Balance | 0.00 | 0.00 | 0.00 | 0.00 |
| Other Assets - Unsett | led Trades / Disposals / Other Assets / Fan | tom | | | |
| 01/07/2022 | Opening Balance | 0.00 | 0.00 | 0.00 | 0.00 |
| 23/04/2023 | Sell FTM | 0.00 | 0.00 | 135.02 | 135.02 |
| 23/04/2023 | Sell FTM | 0.00 | 135.02 | 0.00 | 0.00 |
| 30/06/2023 | Closing Balance | 0.00 | 0.00 | 0.00 | 0.00 |
| Other Assets - Unsett | led Trades / Disposals / Other Assets / GA | S | | | |
| 01/07/2022 | Opening Balance | 0.00 | 0.00 | 0.00 | 0.00 |
| 24/04/2023 | Sell GAS | 0.00 | 0.00 | 460.56 | 460.56 |
| 24/04/2023 | Sell GAS | 0.00 | 460.56 | 0.00 | 0.00 |
| 30/06/2023 | Closing Balance | 0.00 | 0.00 | 0.00 | 0.00 |
| Other Assets - Unsett | led Trades / Disposals / Other Assets / Hec | lera | | | |
| 01/07/2022 | Opening Balance | 0.00 | 0.00 | 0.00 | 0.00 |

| Date | Description | Quantity | Debits | Credits | Balance |
|--------------------|-----------------------------------|--------------------|----------|----------|----------|
| 29/08/2022 | Sell ETH | 0.00 | 2,774.94 | 0.00 | 0.00 |
| 16/09/2022 | Sell ETH | 0.00 | 0.00 | 931.43 | 931.43 |
| 16/09/2022 | Sell ETH | 0.00 | 931.43 | 0.00 | 0.00 |
| 25/09/2022 | Sell ETH | 0.00 | 0.00 | 2,369.60 | 2,369.60 |
| 25/09/2022 | Sell ETH | 0.00 | 2,369.60 | 0.00 | 0.00 |
| 27/04/2023 | Sell ETH | 0.00 | 0.00 | 121.63 | 121.63 |
| 27/04/2023 | Sell ETH | 0.00 | 121.63 | 0.00 | 0.00 |
| 30/06/2023 | Closing Balance | 0.00 | 0.00 | 0.00 | 0.00 |
| Other Assets - Uns | settled Trades / Disposals / Othe | er Assets / Fantom | | | |
| 01/07/2022 | Opening Balance | 0.00 | 0.00 | 0.00 | 0.00 |
| 23/04/2023 | Sell FTM | 0.00 | 0.00 | 135.02 | 135.02 |
| 23/04/2023 | Sell FTM | 0.00 | 135.02 | 0.00 | 0.00 |
| 30/06/2023 | Closing Balance | 0.00 | 0.00 | 0.00 | 0.00 |
| Other Assets - Uns | settled Trades / Disposals / Othe | er Assets / GAS | | | |
| 01/07/2022 | Opening Balance | 0.00 | 0.00 | 0.00 | 0.00 |
| 24/04/2023 | Sell GAS | 0.00 | 0.00 | 460.56 | 460.56 |
| 24/04/2023 | Sell GAS | 0.00 | 460.56 | 0.00 | 0.00 |
| 30/06/2023 | Closing Balance | 0.00 | 0.00 | 0.00 | 0.00 |
| Other Assets - Uns | settled Trades / Disposals / Othe | er Assets / Hedera | | | |
| 01/07/2022 | Opening Balance | 0.00 | 0.00 | 0.00 | 0.00 |



| Date | Description | Quantity | Debits | Credits | Balance |
|--------------------|--|----------|--------|---------|---------|
| 23/04/2023 | Sell HBAR | 0.00 | 0.00 | 59.03 | 59.03 |
| 23/04/2023 | Sell HBAR | 0.00 | 59.03 | 0.00 | 0.00 |
| 30/06/2023 | Closing Balance | 0.00 | 0.00 | 0.00 | 0.00 |
| Other Assets - Uns | ettled Trades / Disposals / Other Assets / Im | mutable | | | |
| 01/07/2022 | Opening Balance | 0.00 | 0.00 | 0.00 | 0.00 |
| 29/08/2022 | Sell IMX | 0.00 | 0.00 | 716.09 | 716.09 |
| 29/08/2022 | Sell IMX | 0.00 | 716.09 | 0.00 | 0.00 |
| 23/04/2023 | Sell IMX | 0.00 | 0.00 | 87.26 | 87.26 |
| 23/04/2023 | Sell IMX | 0.00 | 87.26 | 0.00 | 0.00 |
| 30/06/2023 | Closing Balance | 0.00 | 0.00 | 0.00 | 0.00 |
| Other Assets - Uns | ettled Trades / Disposals / Other Assets / Li | tecoin | | | |
| 01/07/2022 | Opening Balance | 0.00 | 0.00 | 0.00 | 0.00 |
| 19/09/2022 | Sell LTC | 0.00 | 0.00 | 965.75 | 965.75 |
| 19/09/2022 | Sell LTC | 0.00 | 965.75 | 0.00 | 0.00 |
| 10/11/2022 | Sell LTC | 0.00 | 0.00 | 834.90 | 834.90 |
| 10/11/2022 | Sell LTC | 0.00 | 834.90 | 0.00 | 0.00 |
| 23/04/2023 | Sell LTC | 0.00 | 0.00 | 87.85 | 87.85 |
| 23/04/2023 | Sell LTC | 0.00 | 87.85 | 0.00 | 0.00 |
| 30/06/2023 | Closing Balance | 0.00 | 0.00 | 0.00 | 0.00 |
| Other Assets - Uns | ettled Trades / Disposals / Other Assets / Liv | vepeer | | | |
| | | | | | |



| Date | Description | Quantity | Debits | Credits | Balance |
|---------------------|--------------------------------|--------------------|----------|----------|----------|
| 01/07/2022 | Opening Balance | 0.00 | 0.00 | 0.00 | 0.00 |
| 10/12/2022 | Sell LPT for RDD | 0.00 | 0.00 | 0.84 | 0.84 |
| 10/12/2022 | Sell LPT for RDD | 0.00 | 0.84 | 0.00 | 0.00 |
| 30/06/2023 | Closing Balance | 0.00 | 0.00 | 0.00 | 0.00 |
| Other Assets - Unse | ttled Trades / Disposals / Otl | her Assets / Matic | | | |
| 01/07/2022 | Opening Balance | 0.00 | 0.00 | 0.00 | 0.00 |
| 29/08/2022 | Sell MATIC | 0.00 | 0.00 | 779.14 | 779.14 |
| 29/08/2022 | Sell MATIC | 0.00 | 779.14 | 0.00 | 0.00 |
| 10/11/2022 | Sell MATIC | 0.00 | 0.00 | 1,303.05 | 1,303.05 |
| 10/11/2022 | Sell MATIC | 0.00 | 1,303.05 | 0.00 | 0.00 |
| 12/11/2022 | Sell MATIC | 0.00 | 0.00 | 1,236.07 | 1,236.07 |
| 12/11/2022 | Sell MATIC | 0.00 | 1,236.07 | 0.00 | 0.00 |
| 23/04/2023 | Sell MATIC | 0.00 | 0.00 | 105.01 | 105.01 |
| 23/04/2023 | Sell MATIC | 0.00 | 105.01 | 0.00 | 0.00 |
| 30/06/2023 | Closing Balance | 0.00 | 0.00 | 0.00 | 0.00 |
| Other Assets - Unse | ttled Trades / Disposals / Otl | her Assets / NEO | | | |
| 01/07/2022 | Opening Balance | 0.00 | 0.00 | 0.00 | 0.00 |
| 23/04/2023 | Sell NEO | 0.00 | 0.00 | 31.46 | 31.46 |
| 23/04/2023 | Sell NEO | 0.00 | 31.46 | 0.00 | 0.00 |
| 30/06/2023 | Closing Balance | 0.00 | 0.00 | 0.00 | 0.00 |
| | | | | | |



| Date | Description | Quantity | Debits | Credits | Balance |
|------------------------|--|------------|--------|---------|---------|
| | ed Trades / Disposals / Other Assets / N | | | | |
| 01/07/2022 | Opening Balance | 0.00 | 0.00 | 0.00 | 0.00 |
| 24/04/2023 | Sell NMR | 0.00 | 0.00 | 190.19 | 190.19 |
| | | | | | |
| 24/04/2023 | Sell NMR | 0.00 | 190.19 | 0.00 | 0.00 |
| 30/06/2023 | Closing Balance | 0.00 | 0.00 | 0.00 | 0.00 |
| Other Assets - Unsettl | ed Trades / Disposals / Other Assets / O | MG Network | | | |
| 01/07/2022 | Opening Balance | 0.00 | 0.00 | 0.00 | 0.00 |
| 23/04/2023 | Sell OMG | 0.00 | 0.00 | 0.86 | 0.86 |
| 23/04/2023 | Sell OMG | 0.00 | 0.86 | 0.00 | 0.00 |
| 30/06/2023 | Closing Balance | 0.00 | 0.00 | 0.00 | 0.00 |
| Other Assets - Unsettl | ed Trades / Disposals / Other Assets / O | X | | | |
| 01/07/2022 | Opening Balance | 0.00 | 0.00 | 0.00 | 0.00 |
| 10/12/2022 | Sell ZRX for XLM | 0.00 | 0.00 | 61.28 | 61.28 |
| 10/12/2022 | Sell ZRX for XLM | 0.00 | 61.28 | 0.00 | 0.00 |
| 30/06/2023 | Closing Balance | 0.00 | 0.00 | 0.00 | 0.00 |
| Other Assets - Unsettl | ed Trades / Disposals / Other Assets / P | ancakeSwap | | | |
| 01/07/2022 | Opening Balance | 0.00 | 0.00 | 0.00 | 0.00 |
| 23/04/2023 | Sell CAKE | 0.00 | 0.00 | 91.38 | 91.38 |
| 23/04/2023 | Sell CAKE | 0.00 | 91.38 | 0.00 | 0.00 |
| 30/06/2023 | Closing Balance | 0.00 | 0.00 | 0.00 | 0.00 |



| Date | Description | Quantity | Debits | Credits | Balance | | | | |
|-----------------------|---|----------|--------|---------|---------|--|--|--|--|
| Other Assets - Unsett | Other Assets - Unsettled Trades / Disposals / Other Assets / Polkadot | | | | | | | | |
| 01/07/2022 | Opening Balance | 0.00 | 0.00 | 0.00 | 0.00 | | | | |
| 23/04/2023 | Sell DOT | 0.00 | 0.00 | 50.40 | 50.40 | | | | |
| 23/04/2023 | Sell DOT | 0.00 | 50.40 | 0.00 | 0.00 | | | | |
| 30/06/2023 | Closing Balance | 0.00 | 0.00 | 0.00 | 0.00 | | | | |
| Other Assets - Unsett | ed Trades / Disposals / Other Assets / Q | uant | | | | | | | |
| 01/07/2022 | Opening Balance | 0.00 | 0.00 | 0.00 | 0.00 | | | | |
| 23/04/2023 | Sell QNT | 0.00 | 0.00 | 44.89 | 44.89 | | | | |
| 23/04/2023 | Sell QNT | 0.00 | 44.89 | 0.00 | 0.00 | | | | |
| 30/06/2023 | Closing Balance | 0.00 | 0.00 | 0.00 | 0.00 | | | | |
| Other Assets - Unsett | ed Trades / Disposals / Other Assets / R | adicle | | | | | | | |
| 01/07/2022 | Opening Balance | 0.00 | 0.00 | 0.00 | 0.00 | | | | |
| 13/10/2022 | Sell RAD | 0.00 | 0.00 | 931.32 | 931.32 | | | | |
| 13/10/2022 | Sell RAD | 0.00 | 931.32 | 0.00 | 0.00 | | | | |
| 23/04/2023 | Sell RAD | 0.00 | 0.00 | 1.20 | 1.20 | | | | |
| 23/04/2023 | Sell RAD | 0.00 | 1.20 | 0.00 | 0.00 | | | | |
| 30/06/2023 | Closing Balance | 0.00 | 0.00 | 0.00 | 0.00 | | | | |
| Other Assets - Unsett | ed Trades / Disposals / Other Assets / R | eddcoin | | | | | | | |
| 01/07/2022 | Opening Balance | 0.00 | 0.00 | 0.00 | 0.00 | | | | |
| 23/04/2023 | Sell RDD | 0.00 | 0.00 | 131.50 | 131.50 | | | | |



| Date | Description | Quantity | Debits | Credits | Balance | |
|---|--|----------|----------|----------|----------|--|
| 23/04/2023 | Sell RDD | 0.00 | 131.50 | 0.00 | 0.00 | |
| 30/06/2023 | Closing Balance | 0.00 | 0.00 | 0.00 | 0.00 | |
| Other Assets - Unsettled Trades / Disposals / Other Assets / Render Network | | | | | | |
| 01/07/2022 | Opening Balance | 0.00 | 0.00 | 0.00 | 0.00 | |
| 03/10/2022 | Sell RNDR | 0.00 | 0.00 | 920.47 | 920.47 | |
| 03/10/2022 | Sell RNDR | 0.00 | 920.47 | 0.00 | 0.00 | |
| 12/11/2022 | Sell RNDR | 0.00 | 0.00 | 976.63 | 976.63 | |
| 12/11/2022 | Sell RNDR | 0.00 | 976.63 | 0.00 | 0.00 | |
| 24/04/2023 | Sell RNDR | 0.00 | 0.00 | 613.58 | 613.58 | |
| 24/04/2023 | Sell RNDR | 0.00 | 613.58 | 0.00 | 0.00 | |
| 30/06/2023 | Closing Balance | 0.00 | 0.00 | 0.00 | 0.00 | |
| Other Assets - Unsettle | ed Trades / Disposals / Other Assets / Rip | ple | | | | |
| 01/07/2022 | Opening Balance | 0.00 | 0.00 | 0.00 | 0.00 | |
| 29/08/2022 | Sell XRP | 0.00 | 0.00 | 802.60 | 802.60 | |
| 29/08/2022 | Sell XRP | 0.00 | 802.60 | 0.00 | 0.00 | |
| 09/11/2022 | Sell XRP | 0.00 | 0.00 | 3,879.20 | 3,879.20 | |
| 09/11/2022 | Sell XRP | 0.00 | 3,879.20 | 0.00 | 0.00 | |
| 12/11/2022 | Sell XRP | 0.00 | 0.00 | 2,260.79 | 2,260.79 | |
| 12/11/2022 | Sell XRP | 0.00 | 2,260.79 | 0.00 | 0.00 | |
| 23/04/2023 | Sell XRP | 0.00 | 0.00 | 695.64 | 695.64 | |

| Date | Description | Quantity | Debits | Credits | Balance |
|-------------------|------------------------------------|-------------------------|----------|----------|----------|
| 23/04/2023 | Sell RDD | 0.00 | 131.50 | 0.00 | 0.00 |
| 30/06/2023 | Closing Balance | 0.00 | 0.00 | 0.00 | 0.00 |
| Other Assets - Un | settled Trades / Disposals / Other | Assets / Render Network | | | |
| 01/07/2022 | Opening Balance | 0.00 | 0.00 | 0.00 | 0.00 |
| 03/10/2022 | Sell RNDR | 0.00 | 0.00 | 920.47 | 920.47 |
| 03/10/2022 | Sell RNDR | 0.00 | 920.47 | 0.00 | 0.00 |
| 12/11/2022 | Sell RNDR | 0.00 | 0.00 | 976.63 | 976.63 |
| 12/11/2022 | Sell RNDR | 0.00 | 976.63 | 0.00 | 0.00 |
| 24/04/2023 | Sell RNDR | 0.00 | 0.00 | 613.58 | 613.58 |
| 24/04/2023 | Sell RNDR | 0.00 | 613.58 | 0.00 | 0.00 |
| 30/06/2023 | Closing Balance | 0.00 | 0.00 | 0.00 | 0.00 |
| Other Assets - Un | settled Trades / Disposals / Other | Assets / Ripple | | | |
| 01/07/2022 | Opening Balance | 0.00 | 0.00 | 0.00 | 0.00 |
| 29/08/2022 | Sell XRP | 0.00 | 0.00 | 802.60 | 802.60 |
| 29/08/2022 | Sell XRP | 0.00 | 802.60 | 0.00 | 0.00 |
| 09/11/2022 | Sell XRP | 0.00 | 0.00 | 3,879.20 | 3,879.20 |
| 09/11/2022 | Sell XRP | 0.00 | 3,879.20 | 0.00 | 0.00 |
| 12/11/2022 | Sell XRP | 0.00 | 0.00 | 2,260.79 | 2,260.79 |
| 12/11/2022 | Sell XRP | 0.00 | 2,260.79 | 0.00 | 0.00 |
| 23/04/2023 | Sell XRP | 0.00 | 0.00 | 695.64 | 695.64 |

| Date | Description | Quantity | Debits | Credits | Balance | | | |
|----------------------|---|----------|----------|----------|----------|--|--|--|
| | | | | | | | | |
| 23/04/2023 | Sell RDD | 0.00 | 131.50 | 0.00 | 0.00 | | | |
| 30/06/2023 | Closing Balance | 0.00 | 0.00 | 0.00 | 0.00 | | | |
| Other Assets - Unset | Other Assets - Unsettled Trades / Disposals / Other Assets / Render Network | | | | | | | |
| 01/07/2022 | Opening Balance | 0.00 | 0.00 | 0.00 | 0.00 | | | |
| 03/10/2022 | Sell RNDR | 0.00 | 0.00 | 920.47 | 920.47 | | | |
| 03/10/2022 | Sell RNDR | 0.00 | 920.47 | 0.00 | 0.00 | | | |
| 12/11/2022 | Sell RNDR | 0.00 | 0.00 | 976.63 | 976.63 | | | |
| 12/11/2022 | Sell RNDR | 0.00 | 976.63 | 0.00 | 0.00 | | | |
| 24/04/2023 | Sell RNDR | 0.00 | 0.00 | 613.58 | 613.58 | | | |
| 24/04/2023 | Sell RNDR | 0.00 | 613.58 | 0.00 | 0.00 | | | |
| 30/06/2023 | Closing Balance | 0.00 | 0.00 | 0.00 | 0.00 | | | |
| Other Assets - Unset | led Trades / Disposals / Other Assets / Rip | ple | | | | | | |
| 01/07/2022 | Opening Balance | 0.00 | 0.00 | 0.00 | 0.00 | | | |
| 29/08/2022 | Sell XRP | 0.00 | 0.00 | 802.60 | 802.60 | | | |
| 29/08/2022 | Sell XRP | 0.00 | 802.60 | 0.00 | 0.00 | | | |
| 09/11/2022 | Sell XRP | 0.00 | 0.00 | 3,879.20 | 3,879.20 | | | |
| 09/11/2022 | Sell XRP | 0.00 | 3,879.20 | 0.00 | 0.00 | | | |
| 12/11/2022 | Sell XRP | 0.00 | 0.00 | 2,260.79 | 2,260.79 | | | |
| 12/11/2022 | Sell XRP | 0.00 | 2,260.79 | 0.00 | 0.00 | | | |
| 23/04/2023 | Sell XRP | 0.00 | 0.00 | 695.64 | 695.64 | | | |



| Date | Description | Quantity | Debits | Credits | Balance | | |
|---|-----------------------------------|-------------------------|--------|---------|---------|--|--|
| 23/04/2023 | Sell XRP | 0.00 | 695.64 | 0.00 | 0.00 | | |
| 30/06/2023 | Closing Balance | 0.00 | 0.00 | 0.00 | 0.00 | | |
| Other Assets - Unsettled Trades / Disposals / Other Assets / Rune | | | | | | | |
| 01/07/2022 | Opening Balance | 0.00 | 0.00 | 0.00 | 0.00 | | |
| 23/04/2023 | Sell RUNE | 0.00 | 0.00 | 80.29 | 80.29 | | |
| 23/04/2023 | Sell RUNE | 0.00 | 80.29 | 0.00 | 0.00 | | |
| 30/06/2023 | Closing Balance | 0.00 | 0.00 | 0.00 | 0.00 | | |
| Other Assets - Uns | settled Trades / Disposals / Othe | er Assets / SHIBCOIN | | | | | |
| 01/07/2022 | Opening Balance | 0.00 | 0.00 | 0.00 | 0.00 | | |
| 17/09/2022 | Sell SHIB | 0.00 | 0.00 | 879.27 | 879.27 | | |
| 17/09/2022 | Sell SHIB | 0.00 | 879.27 | 0.00 | 0.00 | | |
| 30/06/2023 | Closing Balance | 0.00 | 0.00 | 0.00 | 0.00 | | |
| Other Assets - Uns | settled Trades / Disposals / Othe | er Assets / Solana | | | | | |
| 01/07/2022 | Opening Balance | 0.00 | 0.00 | 0.00 | 0.00 | | |
| 29/08/2022 | Sell SOL | 0.00 | 0.00 | 641.73 | 641.73 | | |
| 29/08/2022 | Sell SOL | 0.00 | 641.73 | 0.00 | 0.00 | | |
| 23/04/2023 | Sell SOL | 0.00 | 0.00 | 48.45 | 48.45 | | |
| 23/04/2023 | Sell SOL | 0.00 | 48.45 | 0.00 | 0.00 | | |
| 30/06/2023 | Closing Balance | 0.00 | 0.00 | 0.00 | 0.00 | | |
| Other Assets - Uns | settled Trades / Disposals / Othe | er Assets / SSV Network | | | | | |

| Date | Description | Quantity | Debits | Credits | Balance | | | | | |
|---------------------|--|----------|--------|---------|---------|--|--|--|--|--|
| 23/04/2023 | Sell XRP | 0.00 | 695.64 | 0.00 | 0.00 | | | | | |
| 30/06/2023 | Closing Balance | 0.00 | 0.00 | 0.00 | 0.00 | | | | | |
| Other Assets - Unse | Other Assets - Unsettled Trades / Disposals / Other Assets / Rune | | | | | | | | | |
| 01/07/2022 | 01/07/2022 0.00 0.00 0.00 0.00 0.00 | | | | | | | | | |
| 23/04/2023 | Sell RUNE | 0.00 | 0.00 | 80.29 | 80.29 | | | | | |
| 23/04/2023 | Sell RUNE | 0.00 | 80.29 | 0.00 | 0.00 | | | | | |
| 30/06/2023 | Closing Balance | 0.00 | 0.00 | 0.00 | 0.00 | | | | | |
| Other Assets - Unse | ettled Trades / Disposals / Other Assets / SH | BCOIN | | | | | | | | |
| 01/07/2022 | Opening Balance | 0.00 | 0.00 | 0.00 | 0.00 | | | | | |
| 17/09/2022 | Sell SHIB | 0.00 | 0.00 | 879.27 | 879.27 | | | | | |
| 17/09/2022 | Sell SHIB | 0.00 | 879.27 | 0.00 | 0.00 | | | | | |
| 30/06/2023 | Closing Balance | 0.00 | 0.00 | 0.00 | 0.00 | | | | | |
| Other Assets - Unse | ettled Trades / Disposals / Other Assets / Sol | ana | | | | | | | | |
| 01/07/2022 | Opening Balance | 0.00 | 0.00 | 0.00 | 0.00 | | | | | |
| 29/08/2022 | Sell SOL | 0.00 | 0.00 | 641.73 | 641.73 | | | | | |
| 29/08/2022 | Sell SOL | 0.00 | 641.73 | 0.00 | 0.00 | | | | | |
| 23/04/2023 | Sell SOL | 0.00 | 0.00 | 48.45 | 48.45 | | | | | |
| 23/04/2023 | Sell SOL | 0.00 | 48.45 | 0.00 | 0.00 | | | | | |
| 30/06/2023 | Closing Balance | 0.00 | 0.00 | 0.00 | 0.00 | | | | | |
| Other Assets - Unse | Other Assets - Unsettled Trades / Disposals / Other Assets / SSV Network | | | | | | | | | |

| Date | Description | Quantity | Debits | Credits | Balance | | | | |
|---------------------|--|----------|--------|---------|---------|--|--|--|--|
| 23/04/2023 | Sell XRP | 0.00 | 695.64 | 0.00 | 0.00 | | | | |
| 30/06/2023 | Closing Balance | 0.00 | 0.00 | 0.00 | 0.00 | | | | |
| Other Assets - Unse | Other Assets - Unsettled Trades / Disposals / Other Assets / Rune | | | | | | | | |
| 01/07/2022 | 01/07/2022 0.00 0.00 0.00 0.00 | | | | | | | | |
| 23/04/2023 | Sell RUNE | 0.00 | 0.00 | 80.29 | 80.29 | | | | |
| 23/04/2023 | Sell RUNE | 0.00 | 80.29 | 0.00 | 0.00 | | | | |
| 30/06/2023 | Closing Balance | 0.00 | 0.00 | 0.00 | 0.00 | | | | |
| Other Assets - Unse | ttled Trades / Disposals / Other Assets / SH | IBCOIN | | | | | | | |
| 01/07/2022 | Opening Balance | 0.00 | 0.00 | 0.00 | 0.00 | | | | |
| 17/09/2022 | Sell SHIB | 0.00 | 0.00 | 879.27 | 879.27 | | | | |
| 17/09/2022 | Sell SHIB | 0.00 | 879.27 | 0.00 | 0.00 | | | | |
| 30/06/2023 | Closing Balance | 0.00 | 0.00 | 0.00 | 0.00 | | | | |
| Other Assets - Unse | ttled Trades / Disposals / Other Assets / Sol | ana | | | | | | | |
| 01/07/2022 | Opening Balance | 0.00 | 0.00 | 0.00 | 0.00 | | | | |
| 29/08/2022 | Sell SOL | 0.00 | 0.00 | 641.73 | 641.73 | | | | |
| 29/08/2022 | Sell SOL | 0.00 | 641.73 | 0.00 | 0.00 | | | | |
| 23/04/2023 | Sell SOL | 0.00 | 0.00 | 48.45 | 48.45 | | | | |
| 23/04/2023 | Sell SOL | 0.00 | 48.45 | 0.00 | 0.00 | | | | |
| 30/06/2023 | Closing Balance | 0.00 | 0.00 | 0.00 | 0.00 | | | | |
| Other Assets - Unse | other Assets - Unsettled Trades / Disposals / Other Assets / SSV Network | | | | | | | | |

| Date | Description | Quantity | Debits | Credits | Balance | | | | |
|---------------------|---|-----------|--------|---------|---------|--|--|--|--|
| 23/04/2023 | Sell XRP | 0.00 | 695.64 | 0.00 | 0.00 | | | | |
| 30/06/2023 | Closing Balance | 0.00 | 0.00 | 0.00 | 0.00 | | | | |
| Other Assets - Unse | other Assets - Unsettled Trades / Disposals / Other Assets / Rune | | | | | | | | |
| 01/07/2022 | 0.00 0.00 0.00 0.00 0.00 0.00 0.00 0.0 | | | | | | | | |
| 23/04/2023 | Sell RUNE | 0.00 | 0.00 | 80.29 | 80.29 | | | | |
| 23/04/2023 | Sell RUNE | 0.00 | 80.29 | 0.00 | 0.00 | | | | |
| 30/06/2023 | Closing Balance | 0.00 | 0.00 | 0.00 | 0.00 | | | | |
| Other Assets - Unse | ettled Trades / Disposals / Other Assets / SH | IBCOIN | | | | | | | |
| 01/07/2022 | Opening Balance | 0.00 | 0.00 | 0.00 | 0.00 | | | | |
| 17/09/2022 | Sell SHIB | 0.00 | 0.00 | 879.27 | 879.27 | | | | |
| 17/09/2022 | Sell SHIB | 0.00 | 879.27 | 0.00 | 0.00 | | | | |
| 30/06/2023 | Closing Balance | 0.00 | 0.00 | 0.00 | 0.00 | | | | |
| Other Assets - Unse | ettled Trades / Disposals / Other Assets / So | lana | | | | | | | |
| 01/07/2022 | Opening Balance | 0.00 | 0.00 | 0.00 | 0.00 | | | | |
| 29/08/2022 | Sell SOL | 0.00 | 0.00 | 641.73 | 641.73 | | | | |
| 29/08/2022 | Sell SOL | 0.00 | 641.73 | 0.00 | 0.00 | | | | |
| 23/04/2023 | Sell SOL | 0.00 | 0.00 | 48.45 | 48.45 | | | | |
| 23/04/2023 | Sell SOL | 0.00 | 48.45 | 0.00 | 0.00 | | | | |
| 30/06/2023 | Closing Balance | 0.00 | 0.00 | 0.00 | 0.00 | | | | |
| Other Assets - Unse | ettled Trades / Disposals / Other Assets / SS | V Network | | | | | | | |



| Date | Description | Quantity | Debits | Credits | Balance | |
|--|--|----------|----------|----------|----------|--|
| 01/07/2022 | Opening Balance | 0.00 | 0.00 | 0.00 | 0.00 | |
| 17/09/2022 | Sell SSV | 0.00 | 0.00 | 595.35 | 595.35 | |
| 17/09/2022 | Sell SSV | 0.00 | 595.35 | 0.00 | 0.00 | |
| 30/06/2023 | Closing Balance | 0.00 | 0.00 | 0.00 | 0.00 | |
| Other Assets - Unset | tled Trades / Disposals / Other Assets / Ste | llar | | | | |
| 01/07/2022 | Opening Balance | 0.00 | 0.00 | 0.00 | 0.00 | |
| 29/08/2022 | Sell XLM | 0.00 | 0.00 | 824.81 | 824.81 | |
| 29/08/2022 | Sell XLM | 0.00 | 824.81 | 0.00 | 0.00 | |
| 13/10/2022 | Sell XLM | 0.00 | 0.00 | 2,604.58 | 2,604.58 | |
| 13/10/2022 | Sell XLM | 0.00 | 2,604.58 | 0.00 | 0.00 | |
| 23/04/2023 | Sell XLM | 0.00 | 0.00 | 79.26 | 79.26 | |
| 23/04/2023 | Sell XLM | 0.00 | 79.26 | 0.00 | 0.00 | |
| 30/06/2023 | Closing Balance | 0.00 | 0.00 | 0.00 | 0.00 | |
| Other Assets - Unset | tled Trades / Disposals / Other Assets / Sys | scoin | | | | |
| 01/07/2022 | Opening Balance | 0.00 | 0.00 | 0.00 | 0.00 | |
| 23/04/2023 | Sell SYS | 0.00 | 0.00 | 62.07 | 62.07 | |
| 23/04/2023 | Sell SYS | 0.00 | 62.07 | 0.00 | 0.00 | |
| 30/06/2023 | Closing Balance | 0.00 | 0.00 | 0.00 | 0.00 | |
| Other Assets - Unsettled Trades / Disposals / Other Assets / Terra 2.0 | | | | | | |
| 01/07/2022 | Opening Balance | 0.00 | 0.00 | 0.00 | 0.00 | |



| Date | Description | Quantity | Debits | Credits | Balance |
|--------------------|--|----------|-----------|-----------|-----------|
| 27/04/2023 | Sell LUNA2 | 0.00 | 0.00 | 6.82 | 6.82 |
| 27/04/2023 | Sell LUNA2 | 0.00 | 6.82 | 0.00 | 0.00 |
| 30/06/2023 | Closing Balance | 0.00 | 0.00 | 0.00 | 0.00 |
| Other Assets - Uns | settled Trades / Disposals / Other Assets / Th | e Graph | | | |
| 01/07/2022 | Opening Balance | 0.00 | 0.00 | 0.00 | 0.00 |
| 23/04/2023 | Sell GRT | 0.00 | 0.00 | 87.64 | 87.64 |
| 23/04/2023 | Sell GRT | 0.00 | 87.64 | 0.00 | 0.00 |
| 30/06/2023 | Closing Balance | 0.00 | 0.00 | 0.00 | 0.00 |
| Other Assets - Uns | settled Trades / Disposals / Other Assets / Th | eta | | | |
| 01/07/2022 | Opening Balance | 0.00 | 0.00 | 0.00 | 0.00 |
| 12/09/2022 | Sell THETA | 0.00 | 0.00 | 880.11 | 880.11 |
| 12/09/2022 | Sell THETA | 0.00 | 880.11 | 0.00 | 0.00 |
| 16/09/2022 | Sell THETA | 0.00 | 0.00 | 1,597.20 | 1,597.20 |
| 16/09/2022 | Sell THETA | 0.00 | 0.00 | 11,596.15 | 13,193.35 |
| 16/09/2022 | Sell THETA | 0.00 | 1,597.20 | 0.00 | 11,596.15 |
| 16/09/2022 | Sell THETA | 0.00 | 11,596.15 | 0.00 | 0.00 |
| 19/09/2022 | Sell THETA | 0.00 | 0.00 | 12,698.40 | 12,698.40 |
| 19/09/2022 | Sell THETA | 0.00 | 12,698.40 | 0.00 | 0.00 |
| 02/10/2022 | Sell THETA | 0.00 | 0.00 | 10,043.43 | 10,043.43 |
| 02/10/2022 | Sell THETA | 0.00 | 10,043.43 | 0.00 | 0.00 |



| Date | Description | Quantity | Debits | Credits | Balance |
|-------------------|-----------------------------------|-----------------------|----------|----------|----------|
| 13/10/2022 | Sell THETA | 0.00 | 0.00 | 7,033.40 | 7,033.40 |
| 13/10/2022 | Sell THETA | 0.00 | 7,033.40 | 0.00 | 0.00 |
| 12/11/2022 | Sell THETA | 0.00 | 0.00 | 2,209.93 | 2,209.93 |
| 12/11/2022 | Sell THETA | 0.00 | 2,209.93 | 0.00 | 0.00 |
| 24/04/2023 | Sell THETA | 0.00 | 0.00 | 6,284.52 | 6,284.52 |
| 24/04/2023 | Sell THETA | 0.00 | 6,284.52 | 0.00 | 0.00 |
| 30/06/2023 | Closing Balance | 0.00 | 0.00 | 0.00 | 0.00 |
| Other Assets - Un | settled Trades / Disposals / Othe | r Assets / Theta Fuel | | | |
| 01/07/2022 | Opening Balance | 0.00 | 0.00 | 0.00 | 0.00 |
| 12/09/2022 | Sell TFUEL | 0.00 | 0.00 | 44.37 | 44.37 |
| 12/09/2022 | Sell TFUEL | 0.00 | 44.37 | 0.00 | 0.00 |
| 16/09/2022 | Sell TFUEL | 0.00 | 0.00 | 80.15 | 80.15 |
| 16/09/2022 | Sell TFUEL | 0.00 | 80.15 | 0.00 | 0.00 |
| 19/09/2022 | Sell TFUEL | 0.00 | 0.00 | 4,348.74 | 4,348.74 |
| 19/09/2022 | Sell TFUEL | 0.00 | 4,348.74 | 0.00 | 0.00 |
| 03/10/2022 | Sell TFUEL | 0.00 | 0.00 | 3,908.82 | 3,908.82 |
| 03/10/2022 | Sell TFUEL | 0.00 | 3,908.82 | 0.00 | 0.00 |
| 10/11/2022 | Sell TFUEL | 0.00 | 0.00 | 1,662.38 | 1,662.38 |
| 10/11/2022 | Sell TFUEL | 0.00 | 1,662.38 | 0.00 | 0.00 |
| 24/04/2023 | Sell TFUEL | 0.00 | 0.00 | 0.07 | 0.07 |
| | | | | | |

| Date | Description | Quantity | Debits | Credits | Balance |
|------------------------|--|----------|----------|----------|----------|
| 13/10/2022 | Sell THETA | 0.00 | 0.00 | 7,033.40 | 7,033.40 |
| 13/10/2022 | Sell THETA | 0.00 | 7,033.40 | 0.00 | 0.00 |
| 12/11/2022 | Sell THETA | 0.00 | 0.00 | 2,209.93 | 2,209.93 |
| 12/11/2022 | Sell THETA | 0.00 | 2,209.93 | 0.00 | 0.00 |
| 24/04/2023 | Sell THETA | 0.00 | 0.00 | 6,284.52 | 6,284.52 |
| 24/04/2023 | Sell THETA | 0.00 | 6,284.52 | 0.00 | 0.00 |
| 30/06/2023 | Closing Balance | 0.00 | 0.00 | 0.00 | 0.00 |
| Other Assets - Unsettl | ed Trades / Disposals / Other Assets / The | ta Fuel | | | |
| 01/07/2022 | Opening Balance | 0.00 | 0.00 | 0.00 | 0.00 |
| 12/09/2022 | Sell TFUEL | 0.00 | 0.00 | 44.37 | 44.37 |
| 12/09/2022 | Sell TFUEL | 0.00 | 44.37 | 0.00 | 0.00 |
| 16/09/2022 | Sell TFUEL | 0.00 | 0.00 | 80.15 | 80.15 |
| 16/09/2022 | Sell TFUEL | 0.00 | 80.15 | 0.00 | 0.00 |
| 19/09/2022 | Sell TFUEL | 0.00 | 0.00 | 4,348.74 | 4,348.74 |
| 19/09/2022 | Sell TFUEL | 0.00 | 4,348.74 | 0.00 | 0.00 |
| 03/10/2022 | Sell TFUEL | 0.00 | 0.00 | 3,908.82 | 3,908.82 |
| 03/10/2022 | Sell TFUEL | 0.00 | 3,908.82 | 0.00 | 0.00 |
| 10/11/2022 | Sell TFUEL | 0.00 | 0.00 | 1,662.38 | 1,662.38 |
| 10/11/2022 | Sell TFUEL | 0.00 | 1,662.38 | 0.00 | 0.00 |
| 24/04/2023 | Sell TFUEL | 0.00 | 0.00 | 0.07 | 0.07 |

| 2404/2023Sell TFUEL0.000.010.000.0027/04/2023Sell TFUEL0.000.002.107.922.107.9227/04/2023Sell TFUEL0.000.002.107.920.000.003006/2023Gloing Balance0.000.00.000.00.000.00.00Optimization of the Assets / Disposition / Disposition of the Assets / Disposition / Disposition of the Assets / Disposition of th | | | | | | | | | |
|--|--|--|----------|----------|----------|----------|--|--|--|
| Z704/2023Sell TFUEL0.000.002.00.92Z704/2023Sell TFUEL0.000.000.000.003006/2023Closing Balanco0.000.000.000.00Object States / Disposals / Other Assets / Disposals / | Date | Description | Quantity | Debits | Credits | Balance | | | |
| 27042023Sell TFUEL0.002,107.020.000.0030062023Cising Balance0.000.000.000.00Other Assets / Disposals / Other Assets / Disposals / Disposals / Disposals / Other Assets / Disposals / Disposa | 24/04/2023 | Sell TFUEL | 0.00 | 0.07 | 0.00 | 0.00 | | | |
| 30/06/2023Roing Balance0.00.000.000.00Deping Balance0.00.000.000.000.0020/07/2024Sel TRU0.00.000.000.000.0020/02023Sel TRU0.00.000.000.000.0030/06/2023Ging Balance0.00.000.000.0030/06/2023Caing Balance0.00.000.000.0030/07/2024Pening Balance0.00.000.000.0030/02023Sel TNI0.00.000.000.0030/02023Sel UNI0.00.000.000.0030/02023Sel UNI0.00.000.000.0030/02023Sel UNI0.00.000.000.0030/02023Sel UNI0.00.000.000.0030/02024Sel UNI0.00.000.000.0030/02025Sel UNI0.00.000.000.0030/02024Sel UNI0.00.000.000.0030/02025Sel UNI0.00.000.000.0030/02026Sel UNI0.00.000.000.0030/02026Sel UNISel UNISel UNISel UNISel UNI30/02026Sel UNISel UNISel UNISel UNISel UNI30/02026Sel UNISel UNISel UNISel UNISel UNI30/02027Sel UNISel UNISel UNI | 27/04/2023 | Sell TFUEL | 0.00 | 0.00 | 2,107.92 | 2,107.92 | | | |
| Other Assets - Unsettle / Disposals / Other Assets / Trades / Disposals / Other Assets / Unsettle / Disposals / Other Assets / Unsettle / Disposals / Other Assets / Disposals / Other Asse | 27/04/2023 | Sell TFUEL | 0.00 | 2,107.92 | 0.00 | 0.00 | | | |
| 01/07/2021Opening Balance0.000.000.000.0023/04/2023Sell TRU0.000.000.000.000.0023/04/2023Sell TRU0.000.000.000.000.0030/06/2023Coing Balance0.000.000.000.000.0001/07/2024Opening Balance0.000.000.000.000.0023/04/2023Sell UNI0.000.000.000.000.0023/04/2023Sell UNI0.000.000.000.000.0030/06/2023Sell UNI0.000.000.000.000.0010/07/2024Sell UNI0.000.000.000.000.0020/04/2023Sell UNI0.000.000.000.000.0010/07/2024Sell UNI0.000.000.000.000.0020/04/2023Sell UNI0.000.000.000.000.0010/07/2024Opening Balance0.000.000.000.000.0020/04/2023Sell VET0.000.000.000.000.0020/04/2023Sell VET0.000.000.000.000.0020/04/2023Sell VET0.000.000.000.000.0020/04/2023Sell VET0.000.000.000.000.0020/04/2023Sell VET0.000.000.000.000.0020/04/2023Sell VET0 | 30/06/2023 | Closing Balance | 0.00 | 0.00 | 0.00 | 0.00 | | | |
| 23/04/2023Rell RU0.000.000.0020/04/2024Sell RU0.000.000.000.000.0030/06/2023Closing Balance0.000.000.000.000.00Cher Assets / Disposals / Other Ass | Other Assets - Unsettl | ed Trades / Disposals / Other Assets / Tru | eFi | | | | | | |
| 23/04/2023Sell TRU0.009.09.079.00.009.00.0030/06/2023Coing Balance0.000.000.000.000.00Other Assets / Unsure Strates / Disposals / Other Assets / Unsure Strates / Unsure Strates / Disposals / Other Assets / Unsure Strates / Disposals / Other Assets / Unsure Strates | 01/07/2022 | Opening Balance | 0.00 | 0.00 | 0.00 | 0.00 | | | |
| And the second | 23/04/2023 | Sell TRU | 0.00 | 0.00 | 90.97 | 90.97 | | | |
| Other Assets - Unsetti- Trades / Disposals / Other Assets / University Other Assets - University Other Assets / Disposals / Other Assets / University 01/07/2022 Opening Balance 0.00 | 23/04/2023 | Sell TRU | 0.00 | 90.97 | 0.00 | 0.00 | | | |
| Orbit Opening Balance 0.00 | 30/06/2023 | Closing Balance | 0.00 | 0.00 | 0.00 | 0.00 | | | |
| A control 2304/2023Control Bell NIControl Boll <td>Other Assets - Unsettl</td> <td>ed Trades / Disposals / Other Assets / Uni</td> <td>swap</td> <td></td> <td></td> <td></td> | Other Assets - Unsettl | ed Trades / Disposals / Other Assets / Uni | swap | | | | | | |
| And the second | 01/07/2022 | Opening Balance | 0.00 | 0.00 | 0.00 | 0.00 | | | |
| And the content of t | 23/04/2023 | Sell UNI | 0.00 | 0.00 | 167.66 | 167.66 | | | |
| ContractContrac | 23/04/2023 | Sell UNI | 0.00 | 167.66 | 0.00 | 0.00 | | | |
| 01/07/2022 Opening Balance 0.00 <t< td=""><td>30/06/2023</td><td>Closing Balance</td><td>0.00</td><td>0.00</td><td>0.00</td><td>0.00</td></t<> | 30/06/2023 | Closing Balance | 0.00 | 0.00 | 0.00 | 0.00 | | | |
| 23/04/2023 Sell VET 0.00 0.00 54.07 54.07 23/04/2023 Sell VET 0.00 0.00 0.00 0.00 0.00 | Other Assets - Unsettled Trades / Disposals / Other Assets / VeChain Token | | | | | | | | |
| 23/04/2023 Sell VET 0.00 0.00 0.00 0.00 | 01/07/2022 | Opening Balance | 0.00 | 0.00 | 0.00 | 0.00 | | | |
| | 23/04/2023 Sell VET 0.00 54.07 | | | | | | | | |
| | 23/04/2023 | Sell VET | 0.00 | 54.07 | 0.00 | 0.00 | | | |
| 30/06/2023 Closing Balance 0.00 0.00 0.00 | | | | | | | | | |
| Other Assets - Unsettled Trades / Disposals / Other Assets / VeThor | | | | | | | | | |



| Non-Yord Conception | | | | | | | |
|--|---|---|-----------|----------|----------|----------|--|
| 23/04/2023Sal VTHO0.000.000.000.000.0023/04/2023Sal VTHO0.000.000.000.000.0030/06/2023Closing Balance0.000.000.000.000.000.000.000.000.000.000.000.000.000.000.000.000.0010/7/2024Opening Balance0.000.000.000.000.0010/7/2025Sel XDC for RDD0.000.000.000.000.0030/06/2023Closing Balance0.000.000.000.0010/7/2024Opening Balance0.000.000.000.0010/7/2025Sal ZL0.000.000.000.0010/02/2024Sal ZL0.000.000.000.0010/02/2025Sal ZL0.000.000.000.0020/02/2024Sal ZL0.000.000.000.0030/02/2025Sal ZL0.000.000.000.0030/02/2025Sal ZL0.000.000.000.0030/02/2024Sal ZL0.000.000.000.0030/02/2025Sal ZL0.000.000.000.0030/02/2025Sal ZL0.000.000.000.0030/02/2026Sal Sal Sal Sal Sal Sal Sal Sal Sal Sal | Date | Description | Quantity | Debits | Credits | Balance | |
| 23/04/2023Bell THQ0.000.000.000.000.0030/06/2023Cosing Balance0.00 </td <td>01/07/2022</td> <td>Opening Balance</td> <td>0.00</td> <td>0.00</td> <td>0.00</td> <td>0.00</td> | 01/07/2022 | Opening Balance | 0.00 | 0.00 | 0.00 | 0.00 | |
| S0/06/2023 Closing Balance 0.00 0.00 Other Assets - Unsetter - Unservation | 23/04/2023 | Sell VTHO | 0.00 | 0.00 | 0.58 | 0.58 | |
| Network Other Assets / Disposals / Other Assets / XDC Vetwork 01/07/2022 Opening Balance 0.00 | 23/04/2023 | Sell VTHO | 0.00 | 0.58 | 0.00 | 0.00 | |
| 01/07/2022Opening Balance0.000.000.000.0010/12/2022Sell XD for RDD0.000.000.000.0030/06/2023Closing Balance0.000.000.000.0030/06/2023Closing Balance0.000.000.000.000.000.000.000.000.000.000.000.000.000.000.000.000.000.000.0010/07/2024Opening Balance0.000.000.000.0019/09/2024Sell ZL0.000.000.000.0023/04/2023Sell ZL0.000.000.000.0030/06/2024Sell ZL0.000.000.000.0030/06/2023Sell ZL0.000.000.000.0030/06/2024Sell ZL0.000.000.000.0030/06/2024Sell ZL0.000.000.000.0030/06/2024Sell ZL0.000.000.000.0030/06/2024Sell ZL0.000.000.000.0030/06/2024Sell ZL0.000.000.000.0030/06/2024Sell ZL0.000.000.000.0030/06/2024Sell SLSell SLSell SLSell SLSell SL30/07/2024Sell SLSell SLSell SLSell SLSell SL30/07/2024Sell SLSell | 30/06/2023 | Closing Balance | 0.00 | 0.00 | 0.00 | 0.00 | |
| 10/12/2022 Sell XDC for RDD 0.00 0.0 | Other Assets - Unse | ettled Trades / Disposals / Other Assets / XD | C Network | | | | |
| 10/12/2022 Sell XDC for RDD 0.00 0.01 0.00 0.00 30/06/2023 Closing Balance 0.00 | 01/07/2022 | Opening Balance | 0.00 | 0.00 | 0.00 | 0.00 | |
| Addition | 10/12/2022 | Sell XDC for RDD | 0.00 | 0.00 | 1.24 | 1.24 | |
| Other Assets - Unsettle / Disposals / Other Assets / Zille 000 | 10/12/2022 | Sell XDC for RDD | 0.00 | 1.24 | 0.00 | 0.00 | |
| Offor/2022 Opening Balance 0.00 | 30/06/2023 | Closing Balance | 0.00 | 0.00 | 0.00 | 0.00 | |
| March 1 March 1 <t< td=""><td>Other Assets - Unse</td><td>ettled Trades / Disposals / Other Assets / Zill</td><td>iqa</td><td></td><td></td><td></td></t<> | Other Assets - Unse | ettled Trades / Disposals / Other Assets / Zill | iqa | | | | |
| And the second | 01/07/2022 | Opening Balance | 0.00 | 0.00 | 0.00 | 0.00 | |
| And Constraint And Con | 19/09/2022 | Sell ZIL | 0.00 | 0.00 | 860.49 | 860.49 | |
| And the control 23/04/2023And the control Sell ZILAnd the control ZILAnd the con | 19/09/2022 | Sell ZIL | 0.00 | 860.49 | 0.00 | 0.00 | |
| And the second | 23/04/2023 | Sell ZIL | 0.00 | 0.00 | 598.51 | 598.51 | |
| Other Assets - Unsettle Trades / Disposals / Boss Energy Limitle 01/07/2022 Opening Balance 0.00 0.00 0.00 0.00 26/09/2022 Listed Security Sale 0.00 0.00 0.00 7,030.05 | 23/04/2023 | Sell ZIL | 0.00 | 598.51 | 0.00 | 0.00 | |
| 01/07/2022 Opening Balance 0.00 0.00 0.00 0.00 26/09/2022 Listed Security Sale 0.00 0.00 0.00 7,030.05 7,030.05 | 30/06/2023 | Closing Balance | 0.00 | 0.00 | 0.00 | 0.00 | |
| 26/09/2022 Listed Security Sale 0.00 0.00 7,030.05 | Other Assets - Unsettled Trades / Disposals / Boss Energy Limited | | | | | | |
| | 01/07/2022 | Opening Balance | 0.00 | 0.00 | 0.00 | 0.00 | |
| 26/09/2022 0.00 0.00 0.00 | 26/09/2022 | Listed Security Sale | 0.00 | 0.00 | 7,030.05 | 7,030.05 | |
| | 26/09/2022 | Listed Security Sale | 0.00 | 7,030.05 | 0.00 | 0.00 | |



| Date | Description | Quantity | Debits | Credits | Balance |
|---------------------|---|---------------|----------|----------|----------|
| 30/06/2023 | Closing Balance | 0.00 | 0.00 | 0.00 | 0.00 |
| Other Assets - Unse | ttled Trades / Disposals / Centrex Limited | | | | |
| 01/07/2022 | Opening Balance | 0.00 | 0.00 | 0.00 | 0.00 |
| 14/09/2022 | Listed Security Sale | 0.00 | 4,896.39 | 0.00 | 4,896.39 |
| 16/09/2022 | Listed Security Sale | 0.00 | 0.00 | 4,896.39 | 0.00 |
| 30/06/2023 | Closing Balance | 0.00 | 0.00 | 0.00 | 0.00 |
| Other Assets - Unse | ttled Trades / Disposals / Costa Group Hole | dings Limited | | | |
| 01/07/2022 | Opening Balance | 0.00 | 0.00 | 0.00 | 0.00 |
| 22/07/2022 | Listed Security Sale | 0.00 | 5,100.05 | 0.00 | 5,100.05 |
| 26/07/2022 | Listed Security Sale | 0.00 | 0.00 | 5,100.05 | 0.00 |
| 30/06/2023 | Closing Balance | 0.00 | 0.00 | 0.00 | 0.00 |
| Other Assets - Unse | ttled Trades / Disposals / Oceanagold Corp | oration | | | |
| 01/07/2022 | Opening Balance | 0.00 | 0.00 | 0.00 | 0.00 |
| 15/08/2022 | Listed Security Sale | 0.00 | 4,730.05 | 0.00 | 4,730.05 |
| 17/08/2022 | Listed Security Sale | 0.00 | 0.00 | 4,730.05 | 0.00 |
| 30/06/2023 | Closing Balance | 0.00 | 0.00 | 0.00 | 0.00 |
| Other Assets - Unse | ttled Trades / Disposals / Paladin Energy L | imited | | | |
| 01/07/2022 | Opening Balance | 0.00 | 0.00 | 0.00 | 0.00 |
| 23/09/2022 | Listed Security Sale | 0.00 | 787.50 | 0.00 | 787.50 |
| 26/09/2022 | Listed Security Sale | 0.00 | 0.00 | 787.50 | 0.00 |



| Date | Description | Quantity | Debits | Credits | Balance | | | | |
|---|---|-------------|----------|----------|----------|--|--|--|--|
| 30/06/2023 | Closing Balance | 0.00 | 0.00 | 0.00 | 0.00 | | | | |
| Other Assets - Unsettle | Other Assets - Unsettled Trades / Disposals / Regis Resources Limited | | | | | | | | |
| 01/07/2022 | Opening Balance | 0.00 | 0.00 | 0.00 | 0.00 | | | | |
| 30/08/2022 | Listed Security Sale | 0.00 | 3,720.05 | 0.00 | 3,720.05 | | | | |
| 31/08/2022 | Listed Security Sale | 0.00 | 0.00 | 3,720.05 | 0.00 | | | | |
| 15/09/2022 | Listed Security Sale | 0.00 | 757.63 | 0.00 | 757.63 | | | | |
| 19/09/2022 | Listed Security Sale | 0.00 | 0.00 | 757.63 | 0.00 | | | | |
| 30/06/2023 | Closing Balance | 0.00 | 0.00 | 0.00 | 0.00 | | | | |
| Other Assets - Unsettle | ed Trades / Disposals / Silver Lake Resour | ces Limited | | | | | | | |
| 01/07/2022 | Opening Balance | 0.00 | 0.00 | 0.00 | 0.00 | | | | |
| 30/08/2022 | Listed Security Sale | 0.00 | 1,890.05 | 0.00 | 1,890.05 | | | | |
| 31/08/2022 | Listed Security Sale | 0.00 | 0.00 | 1,890.05 | 0.00 | | | | |
| 15/09/2022 | Listed Security Sale | 0.00 | 612.99 | 0.00 | 612.99 | | | | |
| 19/09/2022 | Listed Security Sale | 0.00 | 0.00 | 612.99 | 0.00 | | | | |
| 30/06/2023 | Closing Balance | 0.00 | 0.00 | 0.00 | 0.00 | | | | |
| Other Assets - Unsettled Trades / Disposals / SSR Mining Inc. | | | | | | | | | |
| 01/07/2022 | Opening Balance | 0.00 | 0.00 | 0.00 | 0.00 | | | | |
| 30/08/2022 | Listed Security Sale | 0.00 | 72.55 | 0.00 | 72.55 | | | | |
| 31/08/2022 | Listed Security Sale | 0.00 | 0.00 | 72.55 | 0.00 | | | | |
| 08/09/2022 | Listed Security Sale | 0.00 | 4,514.40 | 0.00 | 4,514.40 | | | | |

| Date | Description | Quantity | Debits | Credits | Balance | | | | | |
|-------------------------|---|--------------|----------|----------|----------|--|--|--|--|--|
| 30/06/2023 | Closing Balance | 0.00 | 0.00 | 0.00 | 0.00 | | | | | |
| Other Assets - Unsettle | Other Assets - Unsettled Trades / Disposals / Regis Resources Limited | | | | | | | | | |
| 01/07/2022 | Opening Balance | 0.00 | 0.00 | 0.00 | 0.00 | | | | | |
| 30/08/2022 | Listed Security Sale | 0.00 | 3,720.05 | 0.00 | 3,720.05 | | | | | |
| 31/08/2022 | Listed Security Sale | 0.00 | 0.00 | 3,720.05 | 0.00 | | | | | |
| 15/09/2022 | Listed Security Sale | 0.00 | 757.63 | 0.00 | 757.63 | | | | | |
| 19/09/2022 | Listed Security Sale | 0.00 | 0.00 | 757.63 | 0.00 | | | | | |
| 30/06/2023 | Closing Balance | 0.00 | 0.00 | 0.00 | 0.00 | | | | | |
| Other Assets - Unsettle | ed Trades / Disposals / Silver Lake Resou | rces Limited | | | | | | | | |
| 01/07/2022 | Opening Balance | 0.00 | 0.00 | 0.00 | 0.00 | | | | | |
| 30/08/2022 | Listed Security Sale | 0.00 | 1,890.05 | 0.00 | 1,890.05 | | | | | |
| 31/08/2022 | Listed Security Sale | 0.00 | 0.00 | 1,890.05 | 0.00 | | | | | |
| 15/09/2022 | Listed Security Sale | 0.00 | 612.99 | 0.00 | 612.99 | | | | | |
| 19/09/2022 | Listed Security Sale | 0.00 | 0.00 | 612.99 | 0.00 | | | | | |
| 30/06/2023 | Closing Balance | 0.00 | 0.00 | 0.00 | 0.00 | | | | | |
| Other Assets - Unsettle | Other Assets - Unsettled Trades / Disposals / SSR Mining Inc. | | | | | | | | | |
| 01/07/2022 | Opening Balance | 0.00 | 0.00 | 0.00 | 0.00 | | | | | |
| 30/08/2022 | Listed Security Sale | 0.00 | 72.55 | 0.00 | 72.55 | | | | | |
| 31/08/2022 | Listed Security Sale | 0.00 | 0.00 | 72.55 | 0.00 | | | | | |
| 08/09/2022 | Listed Security Sale | 0.00 | 4,514.40 | 0.00 | 4,514.40 | | | | | |



| Date | Description | Quantity | Debits | Credits | Balance |
|---------------------|-------------------------------------|-----------------------|----------|----------|----------|
| 12/09/2022 | Listed Security Sale | 0.00 | 0.00 | 4,514.40 | 0.00 |
| 14/09/2022 | Listed Security Sale | 0.00 | 482.15 | 0.00 | 482.15 |
| 16/09/2022 | Listed Security Sale | 0.00 | 0.00 | 482.15 | 0.00 |
| 30/06/2023 | Closing Balance | 0.00 | 0.00 | 0.00 | 0.00 |
| Other Assets - Unse | ettled Trades / Disposals / Tulla R | esources PLC | | | |
| 01/07/2022 | Opening Balance | 0.00 | 0.00 | 0.00 | 0.00 |
| 30/08/2022 | Listed Security Sale | 0.00 | 739.65 | 0.00 | 739.65 |
| 31/08/2022 | Listed Security Sale | 0.00 | 0.00 | 739.65 | 0.00 |
| 31/08/2022 | Listed Security Sale | 0.00 | 0.00 | 1,584.44 | 1,584.44 |
| 31/08/2022 | Listed Security Sale | 0.00 | 1,584.44 | 0.00 | 0.00 |
| 01/09/2022 | Listed Security Sale | 0.00 | 34.84 | 0.00 | 34.84 |
| 02/09/2022 | Listed Security Sale | 0.00 | 0.00 | 34.84 | 0.00 |
| 06/09/2022 | Listed Security Sale | 0.00 | 677.04 | 0.00 | 677.04 |
| 08/09/2022 | Listed Security Sale | 0.00 | 0.00 | 677.04 | 0.00 |
| 15/09/2022 | Listed Security Sale | 0.00 | 463.88 | 0.00 | 463.88 |
| 19/09/2022 | Listed Security Sale | 0.00 | 0.00 | 463.88 | 0.00 |
| 30/06/2023 | Closing Balance | 0.00 | 0.00 | 0.00 | 0.00 |
| Other Assets - Unse | ettled Trades / Disposals / Westg | old Resources Limited | | | |
| 01/07/2022 | Opening Balance | 0.00 | 0.00 | 0.00 | 0.00 |
| 26/08/2022 | Listed Security Sale | 0.00 | 1,970.05 | 0.00 | 1,970.05 |



| Date | Description | Quantity | Debits | Credits | Balance |
|--------------------|---|----------------------------|-------------------------------------|-----------------|----------|
| 30/08/2022 | Listed Security Sale | 0.00 | 0.00 | 1,970.05 | 0.00 |
| 31/08/2022 | Listed Security Sale | 0.00 | 0.00 | 2,574.05 | 2,574.05 |
| 31/08/2022 | Listed Security Sale | 0.00 | 2,574.05 | 0.00 | 0.00 |
| 14/09/2022 | Listed Security Sale | 0.00 | 990.05 | 0.00 | 990.05 |
| 16/09/2022 | Listed Security Sale | 0.00 | 0.00 | 990.05 | 0.00 |
| 30/06/2023 | Closing Balance | 0.00 | 0.00 | 0.00 | 0.00 |
| Other Assets - Uns | settled Trades / Disposals / Sundry Asse | ts / Coinspot Cash Accou | nt | | |
| 01/07/2022 | Opening Balance | 0.00 | 0.00 | 0.00 | 0.00 |
| 30/06/2023 | Realised gain | 0.00 | 0.00 | 0.03 | 0.03 |
| 30/06/2023 | Realised gain | 0.00 | 0.03 | 0.00 | 0.00 |
| 30/06/2023 | Closing Balance | 0.00 | 0.00 | 0.00 | 0.00 |
| Other Assets - Uns | settled Trades / Disposals / Units In Liste | ed Unit Trusts / Betashare | s Crude Oil Index Etf-Currency Hedg | ged (Synthetic) | |
| 01/07/2022 | Opening Balance | 0.00 | 0.00 | 0.00 | 0.00 |
| 15/09/2022 | Listed Security Sale | 0.00 | 6,030.05 | 0.00 | 6,030.05 |
| 19/09/2022 | Listed Security Sale | 0.00 | 0.00 | 6,030.05 | 0.00 |
| 30/06/2023 | Closing Balance | 0.00 | 0.00 | 0.00 | 0.00 |
| Other Assets - Uns | settled Trades / Disposals / Units In Liste | ed Unit Trusts / Betashare | s Gold Bullion ETF - Currency Hedg | jed | |
| 01/07/2022 | Opening Balance | 0.00 | 0.00 | 0.00 | 0.00 |
| 15/09/2022 | Listed Security Sale | 0.00 | 5,878.05 | 0.00 | 5,878.05 |
| 19/09/2022 | Listed Security Sale | 0.00 | 0.00 | 5,878.05 | 0.00 |
| | | | | | |

| Date | Description | Quantity | Debits | Credits | Balance |
|-----------------------|--|--------------------------|--------------------------------|------------------|----------|
| 30/08/2022 | Listed Security Sale | 0.00 | 0.00 | 1,970.05 | 0.00 |
| 31/08/2022 | Listed Security Sale | 0.00 | 0.00 | 2,574.05 | 2,574.05 |
| 31/08/2022 | Listed Security Sale | 0.00 | 2,574.05 | 0.00 | 0.00 |
| 14/09/2022 | Listed Security Sale | 0.00 | 990.05 | 0.00 | 990.05 |
| 16/09/2022 | Listed Security Sale | 0.00 | 0.00 | 990.05 | 0.00 |
| 30/06/2023 | Closing Balance | 0.00 | 0.00 | 0.00 | 0.00 |
| Other Assets - Unsett | led Trades / Disposals / Sundry Assets / Co | oinspot Cash Account | | | |
| 01/07/2022 | Opening Balance | 0.00 | 0.00 | 0.00 | 0.00 |
| 30/06/2023 | Realised gain | 0.00 | 0.00 | 0.03 | 0.03 |
| 30/06/2023 | Realised gain | 0.00 | 0.03 | 0.00 | 0.00 |
| 30/06/2023 | Closing Balance | 0.00 | 0.00 | 0.00 | 0.00 |
| Other Assets - Unsett | led Trades / Disposals / Units In Listed Uni | t Trusts / Betashares Cr | ude Oil Index Etf-Currency Hee | dged (Synthetic) | |
| 01/07/2022 | Opening Balance | 0.00 | 0.00 | 0.00 | 0.00 |
| 15/09/2022 | Listed Security Sale | 0.00 | 6,030.05 | 0.00 | 6,030.05 |
| 19/09/2022 | Listed Security Sale | 0.00 | 0.00 | 6,030.05 | 0.00 |
| 30/06/2023 | Closing Balance | 0.00 | 0.00 | 0.00 | 0.00 |
| Other Assets - Unsett | led Trades / Disposals / Units In Listed Uni | t Trusts / Betashares Go | old Bullion ETF - Currency Hed | ged | |
| 01/07/2022 | Opening Balance | 0.00 | 0.00 | 0.00 | 0.00 |
| 15/09/2022 | Listed Security Sale | 0.00 | 5,878.05 | 0.00 | 5,878.05 |
| 19/09/2022 | Listed Security Sale | 0.00 | 0.00 | 5,878.05 | 0.00 |
| | | | | | |

| Date | Description | Quantity | Debits | Credits | Balance |
|----------------------|--|---------------------------|--------------------------------|------------------|----------|
| 30/08/2022 | Listed Security Sale | 0.00 | 0.00 | 1,970.05 | 0.00 |
| 31/08/2022 | Listed Security Sale | 0.00 | 0.00 | 2,574.05 | 2,574.05 |
| 31/08/2022 | Listed Security Sale | 0.00 | 2,574.05 | 0.00 | 0.00 |
| 14/09/2022 | Listed Security Sale | 0.00 | 990.05 | 0.00 | 990.05 |
| 16/09/2022 | Listed Security Sale | 0.00 | 0.00 | 990.05 | 0.00 |
| 30/06/2023 | Closing Balance | 0.00 | 0.00 | 0.00 | 0.00 |
| Other Assets - Unset | tled Trades / Disposals / Sundry Assets / C | oinspot Cash Account | | | |
| 01/07/2022 | Opening Balance | 0.00 | 0.00 | 0.00 | 0.00 |
| 30/06/2023 | Realised gain | 0.00 | 0.00 | 0.03 | 0.03 |
| 30/06/2023 | Realised gain | 0.00 | 0.03 | 0.00 | 0.00 |
| 30/06/2023 | Closing Balance | 0.00 | 0.00 | 0.00 | 0.00 |
| Other Assets - Unset | tled Trades / Disposals / Units In Listed Un | it Trusts / Betashares Cr | ude Oil Index Etf-Currency Hec | Iged (Synthetic) | |
| 01/07/2022 | Opening Balance | 0.00 | 0.00 | 0.00 | 0.00 |
| 15/09/2022 | Listed Security Sale | 0.00 | 6,030.05 | 0.00 | 6,030.05 |
| 19/09/2022 | Listed Security Sale | 0.00 | 0.00 | 6,030.05 | 0.00 |
| 30/06/2023 | Closing Balance | 0.00 | 0.00 | 0.00 | 0.00 |
| Other Assets - Unset | tled Trades / Disposals / Units In Listed Un | it Trusts / Betashares Go | old Bullion ETF - Currency Hed | ged | |
| 01/07/2022 | Opening Balance | 0.00 | 0.00 | 0.00 | 0.00 |
| 15/09/2022 | Listed Security Sale | 0.00 | 5,878.05 | 0.00 | 5,878.05 |
| 19/09/2022 | Listed Security Sale | 0.00 | 0.00 | 5,878.05 | 0.00 |
| | | | | | |

| Date | Description | Quantity | Debits | Credits | Balance |
|---------------------|---|---------------------------|---------------------------------|-----------------|----------|
| 30/08/2022 | Listed Security Sale | 0.00 | 0.00 | 1,970.05 | 0.00 |
| 31/08/2022 | Listed Security Sale | 0.00 | 0.00 | 2,574.05 | 2,574.05 |
| 31/08/2022 | Listed Security Sale | 0.00 | 2,574.05 | 0.00 | 0.00 |
| 14/09/2022 | Listed Security Sale | 0.00 | 990.05 | 0.00 | 990.05 |
| 16/09/2022 | Listed Security Sale | 0.00 | 0.00 | 990.05 | 0.00 |
| 30/06/2023 | Closing Balance | 0.00 | 0.00 | 0.00 | 0.00 |
| Other Assets - Unse | ttled Trades / Disposals / Sundry Assets / C | oinspot Cash Account | | | |
| 01/07/2022 | Opening Balance | 0.00 | 0.00 | 0.00 | 0.00 |
| 30/06/2023 | Realised gain | 0.00 | 0.00 | 0.03 | 0.03 |
| 30/06/2023 | Realised gain | 0.00 | 0.03 | 0.00 | 0.00 |
| 30/06/2023 | Closing Balance | 0.00 | 0.00 | 0.00 | 0.00 |
| Other Assets - Unse | ttled Trades / Disposals / Units In Listed Un | it Trusts / Betashares Cr | ude Oil Index Etf-Currency Hed | ged (Synthetic) | |
| 01/07/2022 | Opening Balance | 0.00 | 0.00 | 0.00 | 0.00 |
| 15/09/2022 | Listed Security Sale | 0.00 | 6,030.05 | 0.00 | 6,030.05 |
| 19/09/2022 | Listed Security Sale | 0.00 | 0.00 | 6,030.05 | 0.00 |
| 30/06/2023 | Closing Balance | 0.00 | 0.00 | 0.00 | 0.00 |
| Other Assets - Unse | ttled Trades / Disposals / Units In Listed Un | it Trusts / Betashares Go | old Bullion ETF - Currency Hedg | ged | |
| 01/07/2022 | Opening Balance | 0.00 | 0.00 | 0.00 | 0.00 |
| 15/09/2022 | Listed Security Sale | 0.00 | 5,878.05 | 0.00 | 5,878.05 |
| 19/09/2022 | Listed Security Sale | 0.00 | 0.00 | 5,878.05 | 0.00 |
| | | | | | |



| Date | Description | Quantity | Debits | Credits | Balance | | | | |
|-----------------------|--|----------------------------|--------------------|-----------|-----------|--|--|--|--|
| 30/06/2023 | Closing Balance | 0.00 | 0.00 | 0.00 | 0.00 | | | | |
| Other Assets - Unsett | Other Assets - Unsettled Trades / Disposals / Units In Listed Unit Trusts / Global X Ultra Short Nasdaq 100 Hedge Fund | | | | | | | | |
| 01/07/2022 | Opening Balance | 0.00 | 0.00 | 0.00 | 0.00 | | | | |
| 15/09/2022 | Listed Security Sale | 0.00 | 4,580.05 | 0.00 | 4,580.05 | | | | |
| 19/09/2022 | Listed Security Sale | 0.00 | 0.00 | 4,580.05 | 0.00 | | | | |
| 30/06/2023 | Closing Balance | 0.00 | 0.00 | 0.00 | 0.00 | | | | |
| Other Assets - Unsett | led Trades / Disposals / Units In Listed U | nit Trusts / Vaneck Austra | lian Resources ETF | | | | | | |
| 01/07/2022 | Opening Balance | 0.00 | 0.00 | 0.00 | 0.00 | | | | |
| 26/09/2022 | Listed Security Sale | 0.00 | 0.00 | 988.00 | 988.00 | | | | |
| 26/09/2022 | Listed Security Sale | 0.00 | 0.00 | 1,509.95 | 2,497.95 | | | | |
| 26/09/2022 | Listed Security Sale | 0.00 | 787.50 | 0.00 | 1,710.45 | | | | |
| 26/09/2022 | Listed Security Sale | 0.00 | 7,030.05 | 0.00 | 5,319.60 | | | | |
| 26/09/2022 | Listed Security Sale | 0.00 | 7,975.05 | 0.00 | 13,294.65 | | | | |
| 28/09/2022 | Listed Security Sale | 0.00 | 0.00 | 13,294.65 | 0.00 | | | | |
| 30/06/2023 | Closing Balance | 0.00 | 0.00 | 0.00 | 0.00 | | | | |
| Other Assets - Unsett | led Trades / Disposals / Interactive Broke | rs (U8477676) | | | | | | | |
| 01/07/2022 | Opening Balance | 0.00 | 0.00 | 0.00 | 0.00 | | | | |
| 30/06/2023 | Realised Gain - balancing figure | 0.00 | 0.00 | 608.03 | 608.03 | | | | |
| 30/06/2023 | Realised Gain - balancing figure | 0.00 | 608.03 | 0.00 | 0.00 | | | | |
| 30/06/2023 | Realised Loss | 0.00 | 0.00 | 7,448.88 | 7,448.88 | | | | |



| Date | Description | Quantity | Debits | Credits | Balance | | | | |
|----------------------|---|-------------------------|---------------------------------|--------------------------|---------|--|--|--|--|
| 30/06/2023 | Realised Loss | 0.00 | 7,448.88 | 0.00 | 0.00 | | | | |
| 30/06/2023 | Closing Balance | 0.00 | 0.00 | 0.00 | 0.00 | | | | |
| Other Assets - Recei | Other Assets - Receivables / Investment Income Receivable / Distributions / Wrap/Platform Assets / Interactive Brokers (U8477676) | | | | | | | | |
| 01/07/2022 | Opening Balance | 0.00 | 0.00 | 0.00 | 0.00 | | | | |
| 30/06/2023 | Distributions | 0.00 | 0.00 | 1.88 | 1.88 | | | | |
| 30/06/2023 | Distributions | 0.00 | 1.88 | 0.00 | 0.00 | | | | |
| 30/06/2023 | Closing Balance | 0.00 | 0.00 | 0.00 | 0.00 | | | | |
| Other Assets - Recei | vables / Investment Income Receivable / Fo | oreign Income / Foreign | Dividend / Shares in Listed Com | panies / SSR Mining Inc. | | | | | |
| 01/07/2022 | Opening Balance | 0.00 | 0.00 | 0.00 | 0.00 | | | | |
| 07/09/2022 | SSR USD 0.07, 25% WHT | 0.00 | 0.00 | 18.56 | 18.56 | | | | |
| 07/09/2022 | SSR USD 0.07, 25% WHT | 0.00 | 18.56 | 0.00 | 0.00 | | | | |
| 30/06/2023 | Closing Balance | 0.00 | 0.00 | 0.00 | 0.00 | | | | |
| Other Assets - Recei | vables / Investment Income Receivable / Ge | eneral Taxable Income / | Other Assets / GAS | | | | | | |
| 01/07/2022 | Opening Balance | 0.00 | 0.00 | 0.00 | 0.00 | | | | |
| 30/06/2023 | Investment Income | 0.00 | 0.00 | 0.45 | 0.45 | | | | |
| 30/06/2023 | Investment Income | 0.00 | 0.45 | 0.00 | 0.00 | | | | |
| 30/06/2023 | Closing Balance | 0.00 | 0.00 | 0.00 | 0.00 | | | | |
| Other Assets - Recei | vables / Investment Income Receivable / Ge | eneral Taxable Income / | Other Assets / Terra 2.0 | | | | | | |
| 01/07/2022 | Opening Balance | 0.00 | 0.00 | 0.00 | 0.00 | | | | |
| 30/06/2023 | Investment Income | 0.00 | 0.00 | 6.24 | 6.24 | | | | |
| | | - | | | | | | | |

| Date | Description | Quantity | Debits | Credits | Balance | | | | |
|-----------------------|---|---------------------------|---------------------------------|---------------------------|---------|--|--|--|--|
| 30/06/2023 | Realised Loss | 0.00 | 7,448.88 | 0.00 | 0.00 | | | | |
| 30/06/2023 | Closing Balance | 0.00 | 0.00 | 0.00 | 0.00 | | | | |
| Other Assets - Receiv | Other Assets - Receivables / Investment Income Receivable / Distributions / Wrap/Platform Assets / Interactive Brokers (U8477676) | | | | | | | | |
| 01/07/2022 | Opening Balance | 0.00 | 0.00 | 0.00 | 0.00 | | | | |
| 30/06/2023 | Distributions | 0.00 | 0.00 | 1.88 | 1.88 | | | | |
| 30/06/2023 | Distributions | 0.00 | 1.88 | 0.00 | 0.00 | | | | |
| 30/06/2023 | Closing Balance | 0.00 | 0.00 | 0.00 | 0.00 | | | | |
| Other Assets - Receiv | ables / Investment Income Receivable / Fo | reign Income / Foreign I | Dividend / Shares in Listed Con | npanies / SSR Mining Inc. | | | | | |
| 01/07/2022 | Opening Balance | 0.00 | 0.00 | 0.00 | 0.00 | | | | |
| 07/09/2022 | SSR USD 0.07, 25% WHT | 0.00 | 0.00 | 18.56 | 18.56 | | | | |
| 07/09/2022 | SSR USD 0.07, 25% WHT | 0.00 | 18.56 | 0.00 | 0.00 | | | | |
| 30/06/2023 | Closing Balance | 0.00 | 0.00 | 0.00 | 0.00 | | | | |
| Other Assets - Receiv | ables / Investment Income Receivable / Ge | eneral Taxable Income / (| Other Assets / GAS | | | | | | |
| 01/07/2022 | Opening Balance | 0.00 | 0.00 | 0.00 | 0.00 | | | | |
| 30/06/2023 | Investment Income | 0.00 | 0.00 | 0.45 | 0.45 | | | | |
| 30/06/2023 | Investment Income | 0.00 | 0.45 | 0.00 | 0.00 | | | | |
| 30/06/2023 | Closing Balance | 0.00 | 0.00 | 0.00 | 0.00 | | | | |
| Other Assets - Receiv | ables / Investment Income Receivable / Ge | eneral Taxable Income / (| Other Assets / Terra 2.0 | | | | | | |
| 01/07/2022 | Opening Balance | 0.00 | 0.00 | 0.00 | 0.00 | | | | |
| 30/06/2023 | Investment Income | 0.00 | 0.00 | 6.24 | 6.24 | | | | |
| | | | | | | | | | |

| Date | Description | Quantity | Debits | Credits | Balance | | | | |
|----------------------|---|-------------------------|---------------------------------|--------------------------|---------|--|--|--|--|
| 30/06/2023 | Realised Loss | 0.00 | 7,448.88 | 0.00 | 0.00 | | | | |
| 30/06/2023 | Closing Balance | 0.00 | 0.00 | 0.00 | 0.00 | | | | |
| Other Assets - Recei | Other Assets - Receivables / Investment Income Receivable / Distributions / Wrap/Platform Assets / Interactive Brokers (U8477676) | | | | | | | | |
| 01/07/2022 | Opening Balance | 0.00 | 0.00 | 0.00 | 0.00 | | | | |
| 30/06/2023 | Distributions | 0.00 | 0.00 | 1.88 | 1.88 | | | | |
| 30/06/2023 | Distributions | 0.00 | 1.88 | 0.00 | 0.00 | | | | |
| 30/06/2023 | Closing Balance | 0.00 | 0.00 | 0.00 | 0.00 | | | | |
| Other Assets - Recei | vables / Investment Income Receivable / Fo | oreign Income / Foreign | Dividend / Shares in Listed Com | panies / SSR Mining Inc. | | | | | |
| 01/07/2022 | Opening Balance | 0.00 | 0.00 | 0.00 | 0.00 | | | | |
| 07/09/2022 | SSR USD 0.07, 25% WHT | 0.00 | 0.00 | 18.56 | 18.56 | | | | |
| 07/09/2022 | SSR USD 0.07, 25% WHT | 0.00 | 18.56 | 0.00 | 0.00 | | | | |
| 30/06/2023 | Closing Balance | 0.00 | 0.00 | 0.00 | 0.00 | | | | |
| Other Assets - Recei | vables / Investment Income Receivable / Ge | eneral Taxable Income / | Other Assets / GAS | | | | | | |
| 01/07/2022 | Opening Balance | 0.00 | 0.00 | 0.00 | 0.00 | | | | |
| 30/06/2023 | Investment Income | 0.00 | 0.00 | 0.45 | 0.45 | | | | |
| 30/06/2023 | Investment Income | 0.00 | 0.45 | 0.00 | 0.00 | | | | |
| 30/06/2023 | Closing Balance | 0.00 | 0.00 | 0.00 | 0.00 | | | | |
| Other Assets - Recei | vables / Investment Income Receivable / Ge | eneral Taxable Income / | Other Assets / Terra 2.0 | | | | | | |
| 01/07/2022 | Opening Balance | 0.00 | 0.00 | 0.00 | 0.00 | | | | |
| 30/06/2023 | Investment Income | 0.00 | 0.00 | 6.24 | 6.24 | | | | |
| | | - | | | | | | | |

| Date | Description | Quantity | Debits | Credits | Balance | | | | |
|--------------------|--|-----------------------------------|--------------------------|---------|---------|--|--|--|--|
| 30/06/2023 | Realised Loss | 0.00 | 7,448.88 | 0.00 | 0.00 | | | | |
| 30/06/2023 | Closing Balance | 0.00 | 0.00 | 0.00 | 0.00 | | | | |
| Other Assets - Ree | Other Assets - Receivables / Investment Income Receivable / Distributions / Wrap/Platform Assets / Interactive Brokers (U8477676) | | | | | | | | |
| 01/07/2022 | Opening Balance | 0.00 | 0.00 | 0.00 | 0.00 | | | | |
| 30/06/2023 | Distributions | 0.00 | 0.00 | 1.88 | 1.88 | | | | |
| 30/06/2023 | Distributions | 0.00 | 1.88 | 0.00 | 0.00 | | | | |
| 30/06/2023 | Closing Balance | 0.00 | 0.00 | 0.00 | 0.00 | | | | |
| Other Assets - Ree | Other Assets - Receivables / Investment Income Receivable / Foreign Income / Foreign Dividend / Shares in Listed Companies / SSR Mining Inc. | | | | | | | | |
| 01/07/2022 | Opening Balance | 0.00 | 0.00 | 0.00 | 0.00 | | | | |
| 07/09/2022 | SSR USD 0.07, 25% WHT | 0.00 | 0.00 | 18.56 | 18.56 | | | | |
| 07/09/2022 | SSR USD 0.07, 25% WHT | 0.00 | 18.56 | 0.00 | 0.00 | | | | |
| 30/06/2023 | Closing Balance | 0.00 | 0.00 | 0.00 | 0.00 | | | | |
| Other Assets - Ree | ceivables / Investment Income Receiva | able / General Taxable Income / (| Other Assets / GAS | | | | | | |
| 01/07/2022 | Opening Balance | 0.00 | 0.00 | 0.00 | 0.00 | | | | |
| 30/06/2023 | Investment Income | 0.00 | 0.00 | 0.45 | 0.45 | | | | |
| 30/06/2023 | Investment Income | 0.00 | 0.45 | 0.00 | 0.00 | | | | |
| 30/06/2023 | Closing Balance | 0.00 | 0.00 | 0.00 | 0.00 | | | | |
| Other Assets - Ree | ceivables / Investment Income Receiva | able / General Taxable Income / (| Other Assets / Terra 2.0 | | | | | | |
| 01/07/2022 | Opening Balance | 0.00 | 0.00 | 0.00 | 0.00 | | | | |
| 30/06/2023 | Investment Income | 0.00 | 0.00 | 6.24 | 6.24 | | | | |
| | | | | | | | | | |

| Date | Description | Quantity | Debits | Credits | Balance |
|------------------------|--|---------------------------|----------------------------------|--------------------------|---------|
| 30/06/2023 | Realised Loss | 0.00 | 7,448.88 | 0.00 | 0.00 |
| 30/06/2023 | Closing Balance | 0.00 | 0.00 | 0.00 | 0.00 |
| Other Assets - Receiva | ables / Investment Income Receivable / Dis | stributions / Wrap/Platfo | orm Assets / Interactive Brokers | (U8477676) | |
| 01/07/2022 | Opening Balance | 0.00 | 0.00 | 0.00 | 0.00 |
| 30/06/2023 | Distributions | 0.00 | 0.00 | 1.88 | 1.88 |
| 30/06/2023 | Distributions | 0.00 | 1.88 | 0.00 | 0.00 |
| 30/06/2023 | Closing Balance | 0.00 | 0.00 | 0.00 | 0.00 |
| Other Assets - Receiva | ables / Investment Income Receivable / Fo | reign Income / Foreign I | Dividend / Shares in Listed Com | panies / SSR Mining Inc. | |
| 01/07/2022 | Opening Balance | 0.00 | 0.00 | 0.00 | 0.00 |
| 07/09/2022 | SSR USD 0.07, 25% WHT | 0.00 | 0.00 | 18.56 | 18.56 |
| 07/09/2022 | SSR USD 0.07, 25% WHT | 0.00 | 18.56 | 0.00 | 0.00 |
| 30/06/2023 | Closing Balance | 0.00 | 0.00 | 0.00 | 0.00 |
| Other Assets - Receiva | ables / Investment Income Receivable / Ge | neral Taxable Income / | Other Assets / GAS | | |
| 01/07/2022 | Opening Balance | 0.00 | 0.00 | 0.00 | 0.00 |
| 30/06/2023 | Investment Income | 0.00 | 0.00 | 0.45 | 0.45 |
| 30/06/2023 | Investment Income | 0.00 | 0.45 | 0.00 | 0.00 |
| 30/06/2023 | Closing Balance | 0.00 | 0.00 | 0.00 | 0.00 |
| Other Assets - Receiva | ables / Investment Income Receivable / Ge | neral Taxable Income / | Other Assets / Terra 2.0 | | |
| 01/07/2022 | Opening Balance | 0.00 | 0.00 | 0.00 | 0.00 |
| 30/06/2023 | Investment Income | 0.00 | 0.00 | 6.24 | 6.24 |



| Date | Description | Quantity | Debits | Credits | Balance | | | | |
|-------------------------|---|---------------------------|------------------------|---------|---------|--|--|--|--|
| 30/06/2023 | Investment Income | 0.00 | 6.24 | 0.00 | 0.00 | | | | |
| 30/06/2023 | Closing Balance | 0.00 | 0.00 | 0.00 | 0.00 | | | | |
| Other Assets - Receivab | ther Assets - Receivables / Investment Income Receivable / General Taxable Income / Other Assets / VeThor | | | | | | | | |
| 01/07/2022 | Opening Balance | 0.00 | 0.00 | 0.00 | 0.00 | | | | |
| 30/06/2023 | Investment Income | 0.00 | 0.00 | 0.11 | 0.11 | | | | |
| 30/06/2023 | Investment Income | 0.00 | 0.11 | 0.00 | 0.00 | | | | |
| 30/06/2023 | Closing Balance | 0.00 | 0.00 | 0.00 | 0.00 | | | | |
| Other Assets - Receivab | oles / Investment Income Receivable / Ger | neral Taxable Income / C | Other Assets / Zilliqa | | | | | | |
| 01/07/2022 | Opening Balance | 0.00 | 0.00 | 0.00 | 0.00 | | | | |
| 30/09/2022 | Investment Income | 0.00 | 0.00 | 3.45 | 3.45 | | | | |
| 30/09/2022 | Investment Income | 0.00 | 3.45 | 0.00 | 0.00 | | | | |
| 30/06/2023 | Closing Balance | 0.00 | 0.00 | 0.00 | 0.00 | | | | |
| Other Assets - Receivab | oles / Investment Income Receivable / Inte | erest / Cash At Bank / Cl | BA Accelerator | | | | | | |
| 01/07/2022 | Opening Balance | 0.00 | 0.00 | 0.00 | 0.00 | | | | |
| 01/07/2022 | Credit Interest | 0.00 | 0.00 | 14.44 | 14.44 | | | | |
| 01/07/2022 | Credit Interest | 0.00 | 14.44 | 0.00 | 0.00 | | | | |
| 01/08/2022 | Credit Interest | 0.00 | 0.00 | 24.12 | 24.12 | | | | |
| 01/08/2022 | Credit Interest | 0.00 | 24.12 | 0.00 | 0.00 | | | | |
| 01/09/2022 | Credit Interest | 0.00 | 0.00 | 59.96 | 59.96 | | | | |
| 01/09/2022 | Credit Interest | 0.00 | 59.96 | 0.00 | 0.00 | | | | |

| Date | Description | Quantity | Debits | Credits | Balance |
|------------------------|---|---------------------------|------------------------|---------|---------|
| 30/06/2023 | Investment Income | 0.00 | 6.24 | 0.00 | 0.00 |
| 30/06/2023 | Closing Balance | 0.00 | 0.00 | 0.00 | 0.00 |
| Other Assets - Receiva | ables / Investment Income Receivable / Ge | neral Taxable Income / C | Other Assets / VeThor | | |
| 01/07/2022 | Opening Balance | 0.00 | 0.00 | 0.00 | 0.00 |
| 30/06/2023 | Investment Income | 0.00 | 0.00 | 0.11 | 0.11 |
| 30/06/2023 | Investment Income | 0.00 | 0.11 | 0.00 | 0.00 |
| 30/06/2023 | Closing Balance | 0.00 | 0.00 | 0.00 | 0.00 |
| Other Assets - Receiva | ables / Investment Income Receivable / Ge | neral Taxable Income / C | Other Assets / Zilliqa | | |
| 01/07/2022 | Opening Balance | 0.00 | 0.00 | 0.00 | 0.00 |
| 30/09/2022 | Investment Income | 0.00 | 0.00 | 3.45 | 3.45 |
| 30/09/2022 | Investment Income | 0.00 | 3.45 | 0.00 | 0.00 |
| 30/06/2023 | Closing Balance | 0.00 | 0.00 | 0.00 | 0.00 |
| Other Assets - Receiva | ables / Investment Income Receivable / Inte | erest / Cash At Bank / Cl | BA Accelerator | | |
| 01/07/2022 | Opening Balance | 0.00 | 0.00 | 0.00 | 0.00 |
| 01/07/2022 | Credit Interest | 0.00 | 0.00 | 14.44 | 14.44 |
| 01/07/2022 | Credit Interest | 0.00 | 14.44 | 0.00 | 0.00 |
| 01/08/2022 | Credit Interest | 0.00 | 0.00 | 24.12 | 24.12 |
| 01/08/2022 | Credit Interest | 0.00 | 24.12 | 0.00 | 0.00 |
| 01/09/2022 | Credit Interest | 0.00 | 0.00 | 59.96 | 59.96 |
| 01/09/2022 | Credit Interest | 0.00 | 59.96 | 0.00 | 0.00 |

| Date | Description | Quantity | Debits | Credits | Balance |
|-------------------------|--|---------------------------|------------------------|---------|---------|
| 30/06/2023 | Investment Income | 0.00 | 6.24 | 0.00 | 0.00 |
| 30/06/2023 | Closing Balance | 0.00 | 0.00 | 0.00 | 0.00 |
| Other Assets - Receivab | bles / Investment Income Receivable / Ge | neral Taxable Income / C | Other Assets / VeThor | | |
| 01/07/2022 | Opening Balance | 0.00 | 0.00 | 0.00 | 0.00 |
| 30/06/2023 | Investment Income | 0.00 | 0.00 | 0.11 | 0.11 |
| 30/06/2023 | Investment Income | 0.00 | 0.11 | 0.00 | 0.00 |
| 30/06/2023 | Closing Balance | 0.00 | 0.00 | 0.00 | 0.00 |
| Other Assets - Receivab | bles / Investment Income Receivable / Ge | neral Taxable Income / C | Other Assets / Zilliqa | | |
| 01/07/2022 | Opening Balance | 0.00 | 0.00 | 0.00 | 0.00 |
| 30/09/2022 | Investment Income | 0.00 | 0.00 | 3.45 | 3.45 |
| 30/09/2022 | Investment Income | 0.00 | 3.45 | 0.00 | 0.00 |
| 30/06/2023 | Closing Balance | 0.00 | 0.00 | 0.00 | 0.00 |
| Other Assets - Receivab | bles / Investment Income Receivable / Inte | erest / Cash At Bank / Cl | BA Accelerator | | |
| 01/07/2022 | Opening Balance | 0.00 | 0.00 | 0.00 | 0.00 |
| 01/07/2022 | Credit Interest | 0.00 | 0.00 | 14.44 | 14.44 |
| 01/07/2022 | Credit Interest | 0.00 | 14.44 | 0.00 | 0.00 |
| 01/08/2022 | Credit Interest | 0.00 | 0.00 | 24.12 | 24.12 |
| 01/08/2022 | Credit Interest | 0.00 | 24.12 | 0.00 | 0.00 |
| 01/09/2022 | Credit Interest | 0.00 | 0.00 | 59.96 | 59.96 |
| 01/09/2022 | Credit Interest | 0.00 | 59.96 | 0.00 | 0.00 |

| Date | Description | Quantity | Debits | Credits | Balance | | | |
|-------------------|---|---|--------------------|---------|---------|--|--|--|
| 30/06/2023 | Investment Income | 0.00 | 6.24 | 0.00 | 0.00 | | | |
| 30/06/2023 | Closing Balance | 0.00 | 0.00 | 0.00 | 0.00 | | | |
| Other Assets - Re | ceivables / Investment Income Ro | eceivable / General Taxable Income / Oth | er Assets / VeThor | | | | | |
| 01/07/2022 | Opening Balance | 0.00 | 0.00 | 0.00 | 0.00 | | | |
| 30/06/2023 | Investment Income | 0.00 | 0.00 | 0.11 | 0.11 | | | |
| 30/06/2023 | Investment Income | 0.00 | 0.11 | 0.00 | 0.00 | | | |
| 30/06/2023 | Closing Balance | 0.00 | 0.00 | 0.00 | 0.00 | | | |
| Other Assets - Re | Other Assets - Receivables / Investment Income Receivable / General Taxable Income / Other Assets / Zilliqa | | | | | | | |
| 01/07/2022 | Opening Balance | 0.00 | 0.00 | 0.00 | 0.00 | | | |
| 30/09/2022 | Investment Income | 0.00 | 0.00 | 3.45 | 3.45 | | | |
| 30/09/2022 | Investment Income | 0.00 | 3.45 | 0.00 | 0.00 | | | |
| 30/06/2023 | Closing Balance | 0.00 | 0.00 | 0.00 | 0.00 | | | |
| Other Assets - Re | ceivables / Investment Income Re | eceivable / Interest / Cash At Bank / CBA | Accelerator | | | | | |
| 01/07/2022 | Opening Balance | 0.00 | 0.00 | 0.00 | 0.00 | | | |
| 01/07/2022 | Credit Interest | 0.00 | 0.00 | 14.44 | 14.44 | | | |
| 01/07/2022 | Credit Interest | 0.00 | 14.44 | 0.00 | 0.00 | | | |
| 01/08/2022 | Credit Interest | 0.00 | 0.00 | 24.12 | 24.12 | | | |
| 01/08/2022 | Credit Interest | 0.00 | 24.12 | 0.00 | 0.00 | | | |
| 01/09/2022 | Credit Interest | 0.00 | 0.00 | 59.96 | 59.96 | | | |
| 01/09/2022 | Credit Interest | 0.00 | 59.96 | 0.00 | 0.00 | | | |
| | | | | | | | | |



| Date | Description | Quantity | Debits | Credits | Balance |
|------------------------|--|---------------------------|------------------------------|---------|---------|
| 01/10/2022 | Credit Interest | 0.00 | 0.00 | 89.52 | 89.52 |
| 01/10/2022 | Credit Interest | 0.00 | 89.52 | 0.00 | 0.00 |
| 01/11/2022 | Credit Interest | 0.00 | 0.00 | 52.37 | 52.37 |
| 01/11/2022 | Credit Interest | 0.00 | 52.37 | 0.00 | 0.00 |
| 01/12/2022 | Credit Interest | 0.00 | 0.00 | 51.55 | 51.55 |
| 01/12/2022 | Credit Interest | 0.00 | 51.55 | 0.00 | 0.00 |
| 01/01/2023 | Credit Interest | 0.00 | 0.00 | 80.98 | 80.98 |
| 01/01/2023 | Credit Interest | 0.00 | 80.98 | 0.00 | 0.00 |
| 01/02/2023 | Credit Interest | 0.00 | 0.00 | 81.31 | 81.31 |
| 01/02/2023 | Credit Interest | 0.00 | 81.31 | 0.00 | 0.00 |
| 01/03/2023 | Credit Interest | 0.00 | 0.00 | 54.62 | 54.62 |
| 01/03/2023 | Credit Interest | 0.00 | 54.62 | 0.00 | 0.00 |
| 01/04/2023 | Credit Interest | 0.00 | 0.00 | 48.81 | 48.81 |
| 01/04/2023 | Credit Interest | 0.00 | 48.81 | 0.00 | 0.00 |
| 01/05/2023 | Credit Interest | 0.00 | 0.00 | 35.77 | 35.77 |
| 01/05/2023 | Credit Interest | 0.00 | 35.77 | 0.00 | 0.00 |
| 01/06/2023 | Credit Interest | 0.00 | 0.00 | 56.23 | 56.23 |
| 01/06/2023 | Credit Interest | 0.00 | 56.23 | 0.00 | 0.00 |
| 30/06/2023 | Closing Balance | 0.00 | 0.00 | 0.00 | 0.00 |
| Other Assets - Receiva | ables / Investment Income Receivable / Int | erest / Cash At Bank / Cl | BA Direct Investment Account | | |

| Date | Description | Quantity | Debits | Credits | Balance |
|---------------------|---|---------------------------|--------|---------|---------|
| 01/07/2022 | Opening Balance | 0.00 | 0.00 | 0.00 | 0.00 |
| 01/10/2022 | Credit Interest | 0.00 | 0.00 | 3.05 | 3.05 |
| 01/10/2022 | Credit Interest | 0.00 | 3.05 | 0.00 | 0.00 |
| 01/11/2022 | Credit Interest | 0.00 | 0.00 | 18.94 | 18.94 |
| 01/11/2022 | Credit Interest | 0.00 | 18.94 | 0.00 | 0.00 |
| 01/12/2022 | Credit Interest | 0.00 | 0.00 | 8.05 | 8.05 |
| 01/12/2022 | Credit Interest | 0.00 | 8.05 | 0.00 | 0.00 |
| 01/03/2023 | Credit Interest | 0.00 | 0.00 | 0.11 | 0.11 |
| 01/03/2023 | Credit Interest | 0.00 | 0.11 | 0.00 | 0.00 |
| 01/04/2023 | Credit Interest | 0.00 | 0.00 | 0.84 | 0.84 |
| 01/04/2023 | Credit Interest | 0.00 | 0.84 | 0.00 | 0.00 |
| 01/05/2023 | Credit Interest | 0.00 | 0.00 | 0.95 | 0.95 |
| 01/05/2023 | Credit Interest | 0.00 | 0.95 | 0.00 | 0.00 |
| 01/06/2023 | Credit Interest | 0.00 | 0.00 | 0.99 | 0.99 |
| 01/06/2023 | Credit Interest | 0.00 | 0.99 | 0.00 | 0.00 |
| 30/06/2023 | Closing Balance | 0.00 | 0.00 | 0.00 | 0.00 |
| Other Assets - Rece | ivables / Member Income Receivable / Cont | ributions / Mr Erich Brow | /n | | |
| 01/07/2022 | Opening Balance | 0.00 | 0.00 | 0.00 | 0.00 |
| 24/11/2022 | Contribution Received | 0.00 | 0.00 | 75.65 | 75.65 |

| Date | Description | Quantity | Debits | Credits | Balance |
|---------------------|------------------------------|--|--------|---------|---------|
| 01/07/2022 | Opening Balance | 0.00 | 0.00 | 0.00 | 0.00 |
| 01/10/2022 | Credit Interest | 0.00 | 0.00 | 3.05 | 3.05 |
| 01/10/2022 | Credit Interest | 0.00 | 3.05 | 0.00 | 0.00 |
| 01/11/2022 | Credit Interest | 0.00 | 0.00 | 18.94 | 18.94 |
| 01/11/2022 | Credit Interest | 0.00 | 18.94 | 0.00 | 0.00 |
| 01/12/2022 | Credit Interest | 0.00 | 0.00 | 8.05 | 8.05 |
| 01/12/2022 | Credit Interest | 0.00 | 8.05 | 0.00 | 0.00 |
| 01/03/2023 | Credit Interest | 0.00 | 0.00 | 0.11 | 0.11 |
| 01/03/2023 | Credit Interest | 0.00 | 0.11 | 0.00 | 0.00 |
| 01/04/2023 | Credit Interest | 0.00 | 0.00 | 0.84 | 0.84 |
| 01/04/2023 | Credit Interest | 0.00 | 0.84 | 0.00 | 0.00 |
| 01/05/2023 | Credit Interest | 0.00 | 0.00 | 0.95 | 0.95 |
| 01/05/2023 | Credit Interest | 0.00 | 0.95 | 0.00 | 0.00 |
| 01/06/2023 | Credit Interest | 0.00 | 0.00 | 0.99 | 0.99 |
| 01/06/2023 | Credit Interest | 0.00 | 0.99 | 0.00 | 0.00 |
| 30/06/2023 | Closing Balance | 0.00 | 0.00 | 0.00 | 0.00 |
| Other Assets - Rece | eivables / Member Income Rec | eivable / Contributions / Mr Erich Brown | | | |
| 01/07/2022 | Opening Balance | 0.00 | 0.00 | 0.00 | 0.00 |
| 24/11/2022 | Contribution Received | 0.00 | 0.00 | 75.65 | 75.65 |
| | | | | | |

| Date | Description | Quantity | Debits | Credits | Balance | | | |
|----------------------|--|--------------------------|-----------|-----------|-----------|--|--|--|
| 24/11/2022 | Direct Credit 012721 ATO ATO008000017526339 | 0.00 | 75.65 | 0.00 | 0.00 | | | |
| 08/12/2022 | Contribution Received | 0.00 | 0.00 | 500.00 | 500.00 | | | |
| 08/12/2022 | Direct Credit 012721 ATO ATO002000017741377 | 0.00 | 500.00 | 0.00 | 0.00 | | | |
| 17/02/2023 | Contribution Allocation | 0.00 | 29,014.00 | 0.00 | 29,014.00 | | | |
| 17/02/2023 | Contribution Received | 0.00 | 0.00 | 29,014.00 | 0.00 | | | |
| 30/06/2023 | Closing Balance | 0.00 | 0.00 | 0.00 | 0.00 | | | |
| Other Assets - Recei | ivables / Member Income Receivable / Contr | ibutions / Mrs Maria Bro | wn | | | | | |
| 01/07/2022 | Opening Balance | 0.00 | 0.00 | 0.00 | 0.00 | | | |
| 08/12/2022 | Contribution Received | 0.00 | 0.00 | 500.00 | 500.00 | | | |
| 08/12/2022 | Direct Credit 012721 ATO ATO002000017741377 | 0.00 | 500.00 | 0.00 | 0.00 | | | |
| 30/06/2023 | Closing Balance | 0.00 | 0.00 | 0.00 | 0.00 | | | |
| Other Assets - Curre | ent Tax Assets / Income Tax Payable | | | | | | | |
| 01/07/2022 | Opening Balance | 0.00 | 0.00 | 0.00 | 0.00 | | | |
| 01/07/2022 | Fund Tax Finalisation | 0.00 | 6,256.91 | 0.00 | 6,256.91 | | | |
| 30/06/2023 | Closing Balance | 0.00 | 0.00 | 0.00 | 6,256.91 | | | |
| Other Assets - Curre | Other Assets - Current Tax Assets / Cash At Bank / CBA Direct Investment Account | | | | | | | |
| 01/07/2022 | Opening Balance | 0.00 | 0.00 | 0.00 | 0.00 | | | |
| 01/11/2022 | Credit Interest | 0.00 | 15.00 | 0.00 | 15.00 | | | |
| 30/06/2023 | Closing Balance | 0.00 | 0.00 | 0.00 | 15.00 | | | |

| Date | Description | Quantity | Debits | Credits | Balance | | |
|------------------------|--|-------------------------------|-----------|-----------|-----------|--|--|
| 24/11/2022 | Direct Credit 012721 ATO ATO008000017526339 | 0.00 | 75.65 | 0.00 | 0.00 | | |
| 08/12/2022 | Contribution Received | 0.00 | 0.00 | 500.00 | 500.00 | | |
| 08/12/2022 | Direct Credit 012721 ATO ATO002000017741377 | 0.00 | 500.00 | 0.00 | 0.00 | | |
| 17/02/2023 | Contribution Allocation | 0.00 | 29,014.00 | 0.00 | 29,014.00 | | |
| 17/02/2023 | Contribution Received | 0.00 | 0.00 | 29,014.00 | 0.00 | | |
| 30/06/2023 | Closing Balance | 0.00 | 0.00 | 0.00 | 0.00 | | |
| Other Assets - Receiva | ables / Member Income Receivable / | Contributions / Mrs Maria Bro | wn | | | | |
| 01/07/2022 | Opening Balance | 0.00 | 0.00 | 0.00 | 0.00 | | |
| 08/12/2022 | Contribution Received | 0.00 | 0.00 | 500.00 | 500.00 | | |
| 08/12/2022 | Direct Credit 012721 ATO ATO002000017741377 | 0.00 | 500.00 | 0.00 | 0.00 | | |
| 30/06/2023 | Closing Balance | 0.00 | 0.00 | 0.00 | 0.00 | | |
| Other Assets - Current | t Tax Assets / Income Tax Payable | | | | | | |
| 01/07/2022 | Opening Balance | 0.00 | 0.00 | 0.00 | 0.00 | | |
| 01/07/2022 | Fund Tax Finalisation | 0.00 | 6,256.91 | 0.00 | 6,256.91 | | |
| 30/06/2023 | Closing Balance | 0.00 | 0.00 | 0.00 | 6,256.91 | | |
| Other Assets - Current | Other Assets - Current Tax Assets / Cash At Bank / CBA Direct Investment Account | | | | | | |
| 01/07/2022 | Opening Balance | 0.00 | 0.00 | 0.00 | 0.00 | | |
| 01/11/2022 | Credit Interest | 0.00 | 15.00 | 0.00 | 15.00 | | |
| 30/06/2023 | Closing Balance | 0.00 | 0.00 | 0.00 | 15.00 | | |

| Date | Description | Quantity | Debits | Credits | Balance | | | |
|------------------------|--|--------------------------|-----------|-----------|-----------|--|--|--|
| 24/11/2022 | Direct Credit 012721 ATO ATO008000017526339 | 0.00 | 75.65 | 0.00 | 0.00 | | | |
| 08/12/2022 | Contribution Received | 0.00 | 0.00 | 500.00 | 500.00 | | | |
| 08/12/2022 | Direct Credit 012721 ATO ATO002000017741377 | 0.00 | 500.00 | 0.00 | 0.00 | | | |
| 17/02/2023 | Contribution Allocation | 0.00 | 29,014.00 | 0.00 | 29,014.00 | | | |
| 17/02/2023 | Contribution Received | 0.00 | 0.00 | 29,014.00 | 0.00 | | | |
| 30/06/2023 | Closing Balance | 0.00 | 0.00 | 0.00 | 0.00 | | | |
| Other Assets - Receiva | ables / Member Income Receivable / Contri | ibutions / Mrs Maria Bro | wn | | | | | |
| 01/07/2022 | Opening Balance | 0.00 | 0.00 | 0.00 | 0.00 | | | |
| 08/12/2022 | Contribution Received | 0.00 | 0.00 | 500.00 | 500.00 | | | |
| 08/12/2022 | Direct Credit 012721 ATO ATO002000017741377 | 0.00 | 500.00 | 0.00 | 0.00 | | | |
| 30/06/2023 | Closing Balance | 0.00 | 0.00 | 0.00 | 0.00 | | | |
| Other Assets - Current | Tax Assets / Income Tax Payable | | | | | | | |
| 01/07/2022 | Opening Balance | 0.00 | 0.00 | 0.00 | 0.00 | | | |
| 01/07/2022 | Fund Tax Finalisation | 0.00 | 6,256.91 | 0.00 | 6,256.91 | | | |
| 30/06/2023 | Closing Balance | 0.00 | 0.00 | 0.00 | 6,256.91 | | | |
| Other Assets - Current | Other Assets - Current Tax Assets / Cash At Bank / CBA Direct Investment Account | | | | | | | |
| 01/07/2022 | Opening Balance | 0.00 | 0.00 | 0.00 | 0.00 | | | |
| 01/11/2022 | Credit Interest | 0.00 | 15.00 | 0.00 | 15.00 | | | |
| 30/06/2023 | Closing Balance | 0.00 | 0.00 | 0.00 | 15.00 | | | |

| Date | Description | Quantity | Debits | Credits | Balance | | |
|------------------------|--|-------------------------------|-----------|-----------|-----------|--|--|
| 24/11/2022 | Direct Credit 012721 ATO ATO008000017526339 | 0.00 | 75.65 | 0.00 | 0.00 | | |
| 08/12/2022 | Contribution Received | 0.00 | 0.00 | 500.00 | 500.00 | | |
| 08/12/2022 | Direct Credit 012721 ATO ATO002000017741377 | 0.00 | 500.00 | 0.00 | 0.00 | | |
| 17/02/2023 | Contribution Allocation | 0.00 | 29,014.00 | 0.00 | 29,014.00 | | |
| 17/02/2023 | Contribution Received | 0.00 | 0.00 | 29,014.00 | 0.00 | | |
| 30/06/2023 | Closing Balance | 0.00 | 0.00 | 0.00 | 0.00 | | |
| Other Assets - Receiva | ables / Member Income Receivable / | Contributions / Mrs Maria Bro | wn | | | | |
| 01/07/2022 | Opening Balance | 0.00 | 0.00 | 0.00 | 0.00 | | |
| 08/12/2022 | Contribution Received | 0.00 | 0.00 | 500.00 | 500.00 | | |
| 08/12/2022 | Direct Credit 012721 ATO ATO002000017741377 | 0.00 | 500.00 | 0.00 | 0.00 | | |
| 30/06/2023 | Closing Balance | 0.00 | 0.00 | 0.00 | 0.00 | | |
| Other Assets - Current | t Tax Assets / Income Tax Payable | | | | | | |
| 01/07/2022 | Opening Balance | 0.00 | 0.00 | 0.00 | 0.00 | | |
| 01/07/2022 | Fund Tax Finalisation | 0.00 | 6,256.91 | 0.00 | 6,256.91 | | |
| 30/06/2023 | Closing Balance | 0.00 | 0.00 | 0.00 | 6,256.91 | | |
| Other Assets - Current | Other Assets - Current Tax Assets / Cash At Bank / CBA Direct Investment Account | | | | | | |
| 01/07/2022 | Opening Balance | 0.00 | 0.00 | 0.00 | 0.00 | | |
| 01/11/2022 | Credit Interest | 0.00 | 15.00 | 0.00 | 15.00 | | |
| 30/06/2023 | Closing Balance | 0.00 | 0.00 | 0.00 | 15.00 | | |



| Date | Description | Quantity | Debits | Credits | Balance | | | | |
|--|---|---------------------------|-----------------------------|--------------------|---------|--|--|--|--|
| Other Assets - Current | Other Assets - Current Tax Assets / Withholding Credits / Shares in Listed Companies / Westgold Resources Limited | | | | | | | | |
| 01/07/2022 | Opening Balance | 0.00 | 0.00 | 0.00 | 18.00 | | | | |
| 01/07/2022 | Fund Tax Finalisation | 0.00 | 0.00 | 18.00 | 0.00 | | | | |
| 30/06/2023 | Closing Balance | 0.00 | 0.00 | 0.00 | 0.00 | | | | |
| Other Assets - Current | t Tax Assets / Withholding Credits / Units I | n Listed Unit Trusts / Va | neck Gold Miners ETF - Vane | ck Gold Miners ETF | | | | | |
| 01/07/2022 | Opening Balance | 0.00 | 0.00 | 0.00 | 29.00 | | | | |
| 01/07/2022 | Fund Tax Finalisation | 0.00 | 0.00 | 29.00 | 0.00 | | | | |
| 30/06/2023 | Closing Balance | 0.00 | 0.00 | 0.00 | 0.00 | | | | |
| Other Assets - Current | t Tax Assets / Franking Credits / Shares in | Listed Companies / AS> | (Limited | | | | | | |
| 01/07/2022 | Opening Balance | 0.00 | 0.00 | 0.00 | 48.77 | | | | |
| 01/07/2022 | Fund Tax Finalisation | 0.00 | 0.00 | 48.77 | 0.00 | | | | |
| 30/06/2023 | Closing Balance | 0.00 | 0.00 | 0.00 | 0.00 | | | | |
| Other Assets - Current | Tax Assets / Franking Credits / Shares in | Listed Companies / Evo | lution Mining Limited | | | | | | |
| 01/07/2022 | Opening Balance | 0.00 | 0.00 | 0.00 | 29.14 | | | | |
| 01/07/2022 | Fund Tax Finalisation | 0.00 | 0.00 | 29.14 | 0.00 | | | | |
| 30/06/2023 | Closing Balance | 0.00 | 0.00 | 0.00 | 0.00 | | | | |
| Other Assets - Current Tax Assets / Foreign Tax Credits / Shares in Listed Companies / SSR Mining Inc. | | | | | | | | | |
| 01/07/2022 | Opening Balance | 0.00 | 0.00 | 0.00 | 0.00 | | | | |
| 07/09/2022 | SSR USD 0.07, 25% WHT | 0.00 | 6.20 | 0.00 | 6.20 | | | | |
| 30/06/2023 | Closing Balance | 0.00 | 0.00 | 0.00 | 6.20 | | | | |



| Date | Description | | D I II. | | Delesse | | | | |
|--------------------------|---|----------------------------|-------------------------|----------|----------|--|--|--|--|
| | | Quantity | Debits | Credits | Balance | | | | |
| Other Assets - Current T | Other Assets - Current Tax Assets / Foreign Tax Credits / Units In Listed Unit Trusts / Vaneck Gold Miners ETF - Vaneck Gold Miners ETF | | | | | | | | |
| 01/07/2022 | Opening Balance | 0.00 | 0.00 | 0.00 | 14.00 | | | | |
| 01/07/2022 F | Fund Tax Finalisation | 0.00 | 0.00 | 14.00 | 0.00 | | | | |
| 30/06/2023 | Closing Balance | 0.00 | 0.00 | 0.00 | 0.00 | | | | |
| Other Assets - Current T | ax Assets / Foreign Tax Credits / Wrap/P | Platform Assets / Interact | tive Brokers (U8477676) | | | | | | |
| 01/07/2022 | Opening Balance | 0.00 | 0.00 | 0.00 | 0.00 | | | | |
| 30/06/2023 E | Distribution - Tax Statement | 0.00 | 0.34 | 0.00 | 0.34 | | | | |
| 30/06/2023 | Closing Balance | 0.00 | 0.00 | 0.00 | 0.34 | | | | |
| Other Assets - Current T | ax Assets / Excessive Foreign Tax Credi | it Writeoff | | | | | | | |
| 01/07/2022 | Opening Balance | 0.00 | 0.00 | 0.00 | 14.00 | | | | |
| 01/07/2022 F | Fund Tax Finalisation | 0.00 | 14.00 | 0.00 | 0.00 | | | | |
| 30/06/2023 E | Excessive foreign tax credit written off | 0.00 | 0.00 | 6.54 | 6.54 | | | | |
| 30/06/2023 | Closing Balance | 0.00 | 0.00 | 0.00 | 6.54 | | | | |
| Other Assets - Current T | ax Assets / Income Tax Instalments Paid | k | | | | | | | |
| 01/07/2022 | Opening Balance | 0.00 | 0.00 | 0.00 | 6,132.00 | | | | |
| 01/07/2022 F | Fund Tax Finalisation | 0.00 | 0.00 | 6,132.00 | 0.00 | | | | |
| 30/09/2022 F | Fund Activity Statement | 0.00 | 2,085.00 | 0.00 | 2,085.00 | | | | |
| 30/06/2023 | Closing Balance | 0.00 | 0.00 | 0.00 | 2,085.00 | | | | |
| Other Creditors and Acc | ruals / Accountancy Fee | | | | | | | | |
| 01/07/2022 | Opening Balance | 0.00 | 0.00 | 0.00 | 0.00 | | | | |



| Date | Description | Quantity | Debits | Credits | Balance |
|-------------------|---|----------------|----------|----------|----------|
| 08/11/2022 | Transfer to CBA A/c NetBank SMSF Emily Cooper | 0.00 | 0.00 | 1,430.00 | 1,430.00 |
| 08/11/2022 | Transfer to CBA A/c NetBank SMSF Emily Cooper | 0.00 | 1,430.00 | 0.00 | 0.00 |
| 30/06/2023 | Closing Balance | 0.00 | 0.00 | 0.00 | 0.00 |
| Other Creditors a | nd Accruals / Actuarial Fee | | | | |
| 01/07/2022 | Opening Balance | 0.00 | 0.00 | 0.00 | 0.00 |
| 08/11/2022 | Transfer to CBA A/c NetBank SMSF Emily Cooper | 0.00 | 0.00 | 97.90 | 97.90 |
| 08/11/2022 | Transfer to CBA A/c NetBank SMSF Emily Cooper | 0.00 | 97.90 | 0.00 | 0.00 |
| 30/06/2023 | Closing Balance | 0.00 | 0.00 | 0.00 | 0.00 |
| Other Creditors a | nd Accruals / Auditor Fee | | | | |
| 01/07/2022 | Opening Balance | 0.00 | 0.00 | 0.00 | 0.00 |
| 08/11/2022 | Transfer to CBA A/c NetBank SMSF Emily Cooper | 0.00 | 0.00 | 330.00 | 330.00 |
| 08/11/2022 | Transfer to CBA A/c NetBank SMSF Emily Cooper | 0.00 | 330.00 | 0.00 | 0.00 |
| 30/06/2023 | Closing Balance | 0.00 | 0.00 | 0.00 | 0.00 |
| Other Creditors a | nd Accruals / Cash At Bank / CBA Direct Inve | stment Account | | | |
| 01/07/2022 | Opening Balance | 0.00 | 0.00 | 0.00 | 0.00 |
| 20/09/2022 | Unpaid Payment Fee | 0.00 | 0.00 | 5.00 | 5.00 |
| 20/09/2022 | Unpaid Payment Fee | 0.00 | 0.00 | 5.00 | 10.00 |



| Date | Description | Quantity | Debits | Credits | Balance |
|--------------------|---|---------------------------|-------------------|----------|----------|
| 20/09/2022 | Unpaid Payment Fee | 0.00 | 5.00 | 0.00 | 5.00 |
| 20/09/2022 | Unpaid Payment Fee | 0.00 | 5.00 | 0.00 | 0.00 |
| 30/06/2023 | Closing Balance | 0.00 | 0.00 | 0.00 | 0.00 |
| Other Creditors ar | nd Accruals / Establishment Fee | | | | |
| 01/07/2022 | Opening Balance | 0.00 | 0.00 | 0.00 | 0.00 |
| 24/04/2023 | Transfer To SMSF Australia NetBank Brown SMSF INV-1334 | 0.00 | 0.00 | 538.00 | 538.00 |
| 24/04/2023 | Transfer To SMSF Australia NetBank Brown SMSF INV-1334 | 0.00 | 538.00 | 0.00 | 0.00 |
| 30/06/2023 | Closing Balance | 0.00 | 0.00 | 0.00 | 0.00 |
| Other Creditors ar | nd Accruals / General Expense | | | | |
| 01/07/2022 | Opening Balance | 0.00 | 0.00 | 0.00 | 0.00 |
| 08/11/2022 | Transfer to xx1951 NetBank Refund expense | 0.00 | 0.00 | 2,194.50 | 2,194.50 |
| 08/11/2022 | Transfer to xx1951 NetBank Refund expense | 0.00 | 2,194.50 | 0.00 | 0.00 |
| 30/06/2023 | Closing Balance | 0.00 | 0.00 | 0.00 | 0.00 |
| Other Creditors ar | nd Accruals / General Expenses / Wrap/Platfor | m Assets / Interactive B | rokers (U8477676) | | |
| 01/07/2022 | Opening Balance | 0.00 | 0.00 | 0.00 | 0.00 |
| 30/06/2023 | Interest Paid & Commissions | 0.00 | 0.00 | 99.96 | 99.96 |
| 30/06/2023 | Interest Paid & Commissions | 0.00 | 99.96 | 0.00 | 0.00 |
| 30/06/2023 | Closing Balance | 0.00 | 0.00 | 0.00 | 0.00 |
| Other Creditors an | nd Accruals / Insurance Premium / Units In Uni | isted Unit Trusts / 1oz (| Gold Bars | | |
| | | | | | |



| Date | Description | Quantity | Debits | Credits | Balance |
|--------------------|---|----------|----------|----------|----------|
| 01/07/2022 | Opening Balance | 0.00 | 0.00 | 0.00 | 0.00 |
| 04/07/2022 | DEFT INSURANCE NetBank BPAY 20362 4054728191701997 Pay insurance | 0.00 | 0.00 | 2,507.78 | 2,507.78 |
| 04/07/2022 | DEFT INSURANCE NetBank BPAY 20362 4054728191701997 Pay insurance | 0.00 | 2,507.78 | 0.00 | 0.00 |
| 30/06/2023 | Closing Balance | 0.00 | 0.00 | 0.00 | 0.00 |
| Other Creditors an | d Accruals / Legal Fee | | | | |
| 01/07/2022 | Opening Balance | 0.00 | 0.00 | 0.00 | 0.00 |
| 24/04/2023 | Transfer To SMSF Australia NetBank Brown SMSF INV-1334 | 0.00 | 0.00 | 1,002.00 | 1,002.00 |
| 24/04/2023 | Transfer To SMSF Australia NetBank Brown SMSF INV-1334 | 0.00 | 1,002.00 | 0.00 | 0.00 |
| 30/06/2023 | Closing Balance | 0.00 | 0.00 | 0.00 | 0.00 |
| Other Taxes Payab | ole / Activity Statement Payable/Refundable | | | | |
| 01/07/2022 | Opening Balance | 0.00 | 0.00 | 0.00 | 2,044.00 |
| 04/07/2022 | PAYG JUNE | 0.00 | 2,044.00 | 0.00 | 0.00 |
| 29/09/2022 | Fund Activity Statement | 0.00 | 2,085.00 | 0.00 | 2,085.00 |
| 30/09/2022 | Fund Activity Statement | 0.00 | 0.00 | 2,085.00 | 0.00 |
| 30/06/2023 | Closing Balance | 0.00 | 0.00 | 0.00 | 0.00 |
| Fund Suspense / C | CBA Accelerator | | | | |
| 01/07/2022 | Opening Balance | 0.00 | 0.00 | 0.00 | 0.00 |
| 01/07/2022 | Credit Interest | 0.00 | 0.00 | 14.44 | 14.44 |
| | | | | | |



| Date | Description | Quantity |
|------------|---|----------|
| 01/07/2022 | Credit Interest | 0.00 |
| 04/07/2022 | DEFT INSURANCE NetBank BPAY 20362 4054728191701997 Pay insurance | 0.00 |
| 04/07/2022 | DEFT INSURANCE NetBank BPAY 20362 4054728191701997 Pay insurance | 0.00 |
| 04/07/2022 | TAX OFFICE PAYMENTS NetBank BPAY 75556 4432656435574260 Qtrly tax assess | 0.00 |
| 04/07/2022 | TAX OFFICE PAYMENTS NetBank BPAY 75556 4432656435574260 Qtrly tax assess | 0.00 |
| 18/07/2022 | Direct Debit 062934 COMMSEC SECURITI COMMSEC | 0.00 |
| 18/07/2022 | Direct Debit 062934 COMMSEC SECURITI COMMSEC | 0.00 |
| 18/07/2022 | Direct Debit 062934 COMMSEC SECURITI COMMSEC | 0.00 |
| 18/07/2022 | Direct Debit 062934 COMMSEC SECURITI COMMSEC | 0.00 |
| 18/07/2022 | Direct Debit 062934 COMMSEC SECURITI COMMSEC | 0.00 |
| 26/07/2022 | Direct Credit 062895 COMMONWEALTH SEC COMMSEC | 0.00 |
| 26/07/2022 | Direct Credit 062895 COMMONWEALTH SEC COMMSEC | 0.00 |
| 29/07/2022 | Transfer To CoinSpot NetBank 996320385152 | 0.00 |
| 29/07/2022 | Transfer To CoinSpot NetBank 996320385152 | 0.00 |
| 31/07/2022 | Transfer To CoinSpot NetBank 996320444836 | 0.00 |



| Balance | Credits | Debits |
|-----------|----------|-----------|
| 0.00 | 0.00 | 14.44 |
| 2,507.78 | 2,507.78 | 0.00 |
| 0.00 | 0.00 | 2,507.78 |
| 2,044.00 | 2,044.00 | 0.00 |
| 0.00 | 0.00 | 2,044.00 |
| 4,549.95 | 4,549.95 | 0.00 |
| 9,139.90 | 4,589.95 | 0.00 |
| 14,269.85 | 5,129.95 | 0.00 |
| 19,499.80 | 5,229.95 | 0.00 |
| 0.00 | 0.00 | 19,499.80 |
| 5,100.05 | 5,100.05 | 0.00 |
| 0.00 | 0.00 | 5,100.05 |
| 5,000.00 | 5,000.00 | 0.00 |
| 0.00 | 0.00 | 5,000.00 |
| 5,000.00 | 5,000.00 | 0.00 |

| Balanc | Credits | Debits | Quantity | Description | Date |
|----------|-----------|-----------|----------|--|------------|
| 0.0 | 0.00 | 5,000.00 | 0.00 | Transfer To CoinSpot NetBank 996320444836 | 31/07/2022 |
| 24.1 | 24.12 | 0.00 | 0.00 | Credit Interest | 01/08/2022 |
| 0.0 | 0.00 | 24.12 | 0.00 | Credit Interest | 01/08/2022 |
| 5,000.0 | 5,000.00 | 0.00 | 0.00 | Transfer To CoinSpot NetBank 996321090046 | 13/08/2022 |
| 0.0 | 0.00 | 5,000.00 | 0.00 | Transfer To CoinSpot NetBank 996321090046 | 13/08/2022 |
| 4,730.0 | 4,730.05 | 0.00 | 0.00 | Direct Credit 062895 COMMONWEALTH SEC COMMSEC | 17/08/2022 |
| 0.0 | 0.00 | 4,730.05 | 0.00 | Direct Credit 062895 COMMONWEALTH SEC COMMSEC | 17/08/2022 |
| 1,970.0 | 1,970.05 | 0.00 | 0.00 | Direct Credit 062895 COMMONWEALTH SEC COMMSEC | 30/08/2022 |
| 0.0 | 0.00 | 1,970.05 | 0.00 | Direct Credit 062895 COMMONWEALTH SEC COMMSEC | 30/08/2022 |
| 20,000.0 | 20,000.00 | 0.00 | 0.00 | Transfer To CoinSpot NetBank 996321864423 | 30/08/2022 |
| 0.0 | 0.00 | 20,000.00 | 0.00 | Transfer To CoinSpot NetBank 996321864423 | 30/08/2022 |
| 59.9 | 59.96 | 0.00 | 0.00 | Credit Interest | 01/09/2022 |
| 0.0 | 0.00 | 59.96 | 0.00 | Credit Interest | 01/09/2022 |
| 92.3 | 92.35 | 0.00 | 0.00 | Direct Credit 062895 COMMONWEALTH SEC COMMSEC | 01/09/2022 |
| 92.3 | 0.00 | 0.00 | 0.00 | Direct Credit 062895 COMMONWEALTH SEC COMMSEC | 02/09/2022 |



| Date | Description | Quantity | Debits | Credits | Balance |
|------------|---|----------|----------|----------|----------|
| 02/09/2022 | Direct Credit 062895 COMMONWEALTH SEC COMMSEC | 0.00 | 0.00 | 4,158.49 | 4,250.84 |
| 02/09/2022 | Direct Credit 062895 COMMONWEALTH SEC COMMSEC | 0.00 | 4,250.84 | 0.00 | 0.00 |
| 06/09/2022 | Direct Debit 062934 COMMSEC SECURITI COMMSEC | 0.00 | 0.00 | 8,245.11 | 8,245.11 |
| 06/09/2022 | Direct Debit 062934 COMMSEC SECURITI COMMSEC | 0.00 | 8,245.11 | 0.00 | 0.00 |
| 07/09/2022 | Direct Credit 458106 SSR DIVIDEND SEP22/00802096 | 0.00 | 0.00 | 18.56 | 18.56 |
| 07/09/2022 | Direct Credit 458106 SSR DIVIDEND SEP22/00802096 | 0.00 | 18.56 | 0.00 | 0.00 |
| 08/09/2022 | Direct Credit 062895 COMMONWEALTH SEC COMMSEC | 0.00 | 0.00 | 677.04 | 677.04 |
| 08/09/2022 | Direct Credit 062895 COMMONWEALTH SEC COMMSEC | 0.00 | 677.04 | 0.00 | 0.00 |
| 12/09/2022 | Direct Credit 062895 COMMONWEALTH SEC COMMSEC | 0.00 | 0.00 | 4,514.40 | 4,514.40 |
| 12/09/2022 | Direct Credit 062895 COMMONWEALTH SEC COMMSEC | 0.00 | 4,514.40 | 0.00 | 0.00 |
| 16/09/2022 | Direct Credit 062895 COMMONWEALTH SEC COMMSEC | 0.00 | 0.00 | 6,368.59 | 6,368.59 |
| 16/09/2022 | Direct Credit 062895 COMMONWEALTH SEC COMMSEC | 0.00 | 482.15 | 0.00 | 5,886.44 |
| 16/09/2022 | Direct Credit 062895 COMMONWEALTH SEC COMMSEC | 0.00 | 990.05 | 0.00 | 4,896.39 |
| 16/09/2022 | Direct Credit 062895 COMMONWEALTH SEC COMMSEC | 0.00 | 4,896.39 | 0.00 | 0.00 |



| Date | Description | Quantity | Debits | Credits | Balance |
|------------|---|----------|-----------|-----------|-----------|
| 19/09/2022 | Direct Credit 062895 COMMONWEALTH SEC COMMSEC | 0.00 | 0.00 | 18,322.65 | 18,322.65 |
| 19/09/2022 | Direct Credit 062895 COMMONWEALTH SEC COMMSEC | 0.00 | 463.88 | 0.00 | 17,858.77 |
| 19/09/2022 | Direct Credit 062895 COMMONWEALTH SEC COMMSEC | 0.00 | 612.99 | 0.00 | 17,245.78 |
| 19/09/2022 | Direct Credit 062895 COMMONWEALTH SEC COMMSEC | 0.00 | 757.63 | 0.00 | 16,488.15 |
| 19/09/2022 | Direct Credit 062895 COMMONWEALTH SEC COMMSEC | 0.00 | 4,580.05 | 0.00 | 11,908.10 |
| 19/09/2022 | Direct Credit 062895 COMMONWEALTH SEC COMMSEC | 0.00 | 5,878.05 | 0.00 | 6,030.05 |
| 19/09/2022 | Direct Credit 062895 COMMONWEALTH SEC COMMSEC | 0.00 | 6,030.05 | 0.00 | 0.00 |
| 23/09/2022 | Transfer to xx9658 CommBank app shares | 0.00 | 0.00 | 10,000.00 | 10,000.00 |
| 23/09/2022 | Transfer to xx9658 CommBank app shares | 0.00 | 10,000.00 | 0.00 | 0.00 |
| 23/09/2022 | Wdl Branch WHYALLA | 0.00 | 0.00 | 50,000.00 | 50,000.00 |
| 23/09/2022 | Wdl Branch WHYALLA | 0.00 | 50,000.00 | 0.00 | 0.00 |
| 29/09/2022 | TAX OFFICE PAYMENTS NetBank BPAY 75556 4432656435574260 Brown SF Tax 2021 | 0.00 | 0.00 | 2,085.00 | 2,085.00 |
| 29/09/2022 | TAX OFFICE PAYMENTS NetBank BPAY 75556 4432656435574260 Brown SF Tax 2021 | 0.00 | 2,085.00 | 0.00 | 0.00 |
| 01/10/2022 | Credit Interest | 0.00 | 0.00 | 89.52 | 89.52 |
| 01/10/2022 | Credit Interest | 0.00 | 89.52 | 0.00 | 0.00 |



| Date | Description | Quantity | Debits | Credits | Balance |
|------------|---|----------|-----------|-----------|-----------|
| 03/10/2022 | Transfer To Gold Australia SA Pty Ltd NetBank SMSF Silver purchase | 0.00 | 0.00 | 9,350.00 | 9,350.00 |
| 03/10/2022 | Transfer To Gold Australia SA Pty Ltd NetBank SMSF Silver purchase | 0.00 | 0.00 | 20,682.00 | 30,032.00 |
| 03/10/2022 | Transfer To Gold Australia SA Pty Ltd NetBank SMSF Silver purchase | 0.00 | 0.00 | 20,740.00 | 50,772.00 |
| 03/10/2022 | Transfer To Gold Australia SA Pty Ltd NetBank SMSF Silver purchase | 0.00 | 20,000.00 | 0.00 | 30,772.00 |
| 04/10/2022 | Transfer To Gold Australia SA Pty Ltd NetBank SMSF Silver purchase | 0.00 | 20,000.00 | 0.00 | 10,772.00 |
| 04/10/2022 | Transfer to other Bank NetBank SI 00019474 | 0.00 | 0.00 | 20,000.00 | 30,772.00 |
| 04/10/2022 | Transfer to other Bank NetBank SI 00019474 | 0.00 | 20,000.00 | 0.00 | 10,772.00 |
| 05/10/2022 | Transfer To Gold Australia SA Pty Ltd NetBank SMSF Silver purchase | 0.00 | 10,772.00 | 0.00 | 0.00 |
| 05/10/2022 | Transfer to other Bank NetBank SI 00019474 | 0.00 | 0.00 | 10,772.00 | 10,772.00 |
| 05/10/2022 | Transfer to other Bank NetBank SI 00019474 | 0.00 | 10,772.00 | 0.00 | 0.00 |
| 01/11/2022 | Credit Interest | 0.00 | 0.00 | 52.37 | 52.37 |
| 01/11/2022 | Credit Interest | 0.00 | 52.37 | 0.00 | 0.00 |
| 08/11/2022 | Transfer from xx9658 NetBank Shares interactive | 0.00 | 0.00 | 20,000.00 | 20,000.00 |
| 08/11/2022 | Transfer from xx9658 NetBank Shares interactive | 0.00 | 20,000.00 | 0.00 | 0.00 |
| 08/11/2022 | Transfer to CBA A/c NetBank SMSF Emily Cooper | 0.00 | 0.00 | 97.90 | 97.90 |
| 08/11/2022 | Transfer to CBA A/c NetBank SMSF Emily Cooper | 0.00 | 0.00 | 330.00 | 427.90 |



| Date | Description | Quantity | Debits | Credits | Balance |
|------------|---|----------|-----------|-----------|-----------|
| 08/11/2022 | Transfer to CBA A/c NetBank SMSF Emily Cooper | 0.00 | 0.00 | 1,430.00 | 1,857.90 |
| 08/11/2022 | Transfer to CBA A/c NetBank SMSF Emily Cooper | 0.00 | 1,857.90 | 0.00 | 0.00 |
| 08/11/2022 | Transfer To INTERACTIVE BROKERS AUSTRALI NetBank U8477676 / Brown Superfund | 0.00 | 0.00 | 15,000.00 | 15,000.00 |
| 08/11/2022 | Transfer To INTERACTIVE BROKERS AUSTRALI NetBank U8477676 / Brown Superfund | 0.00 | 15,000.00 | 0.00 | 0.00 |
| 08/11/2022 | Transfer to xx1951 NetBank Refund expense | 0.00 | 0.00 | 2,194.50 | 2,194.50 |
| 08/11/2022 | Transfer to xx1951 NetBank Refund expense | 0.00 | 2,194.50 | 0.00 | 0.00 |
| 09/11/2022 | Transfer to other Bank NetBank U8477676 Brown SF | 0.00 | 0.00 | 5,000.00 | 5,000.00 |
| 09/11/2022 | Transfer to other Bank NetBank U8477676 Brown SF | 0.00 | 5,000.00 | 0.00 | 0.00 |
| 24/11/2022 | Direct Credit 012721 ATO ATO008000017526339 | 0.00 | 0.00 | 75.65 | 75.65 |
| 24/11/2022 | Direct Credit 012721 ATO ATO008000017526339 | 0.00 | 75.65 | 0.00 | 0.00 |
| 01/12/2022 | Credit Interest | 0.00 | 0.00 | 51.55 | 51.55 |
| 01/12/2022 | Credit Interest | 0.00 | 51.55 | 0.00 | 0.00 |
| 02/12/2022 | Fast Transfer From CoinSpot CREDIT TO ACCOUNT | 0.00 | 0.00 | 21,791.00 | 21,791.00 |
| 02/12/2022 | Fast Transfer From CoinSpot CREDIT TO ACCOUNT | 0.00 | 21,791.00 | 0.00 | 0.00 |
| 08/12/2022 | Direct Credit 012721 ATO ATO002000017741377 | 0.00 | 0.00 | 1,000.00 | 1,000.00 |



| Date | Description | Quantity | Debits | Credits | Balance |
|------------|--|----------|-----------|-----------|-----------|
| 08/12/2022 | Direct Credit 012721 ATO ATO002000017741377 | 0.00 | 1,000.00 | 0.00 | 0.00 |
| 01/01/2023 | Credit Interest | 0.00 | 0.00 | 80.98 | 80.98 |
| 01/01/2023 | Credit Interest | 0.00 | 80.98 | 0.00 | 0.00 |
| 15/01/2023 | Transfer To CoinSpot NetBank 996327990330 | 0.00 | 0.00 | 2,500.00 | 2,500.00 |
| 15/01/2023 | Transfer To CoinSpot NetBank 996327990330 | 0.00 | 2,500.00 | 0.00 | 0.00 |
| 26/01/2023 | Transfer To CoinSpot NetBank 996328469044 | 0.00 | 0.00 | 10,000.00 | 10,000.00 |
| 26/01/2023 | Transfer To CoinSpot NetBank 996328469044 | 0.00 | 10,000.00 | 0.00 | 0.00 |
| 01/02/2023 | Credit Interest | 0.00 | 0.00 | 81.31 | 81.31 |
| 01/02/2023 | Credit Interest | 0.00 | 81.31 | 0.00 | 0.00 |
| 07/02/2023 | CBA CR CARD AUTOPAY PMNT 5520335212921951 | 0.00 | 0.00 | 1,311.21 | 1,311.21 |
| 07/02/2023 | CBA CR CARD AUTOPAY PMNT 5520335212921951 | 0.00 | 1,311.21 | 0.00 | 0.00 |
| 17/02/2023 | Transfer To Gold Australia SA Pty Ltd NetBank SI-00021597 | 0.00 | 0.00 | 20,000.00 | 20,000.00 |
| 17/02/2023 | Transfer To Gold Australia SA Pty Ltd NetBank SI-00021597 | 0.00 | 20,000.00 | 0.00 | 0.00 |
| 01/03/2023 | Credit Interest | 0.00 | 0.00 | 54.62 | 54.62 |
| 01/03/2023 | Credit Interest | 0.00 | 54.62 | 0.00 | 0.00 |
| 03/03/2023 | TAX OFFICE PAYMENTS NetBank BPAY 75556 3009679072175094 over payment super | 0.00 | 0.00 | 500.00 | 500.00 |



| Date | Description | Quantity | Debits | Credits | Balance |
|------------|--|----------|-----------|-----------|-----------|
| 03/03/2023 | TAX OFFICE PAYMENTS NetBank BPAY 75556 3009679072175094 over payment super | 0.00 | 500.00 | 0.00 | 0.00 |
| 07/03/2023 | CBA CR CARD AUTOPAY PMNT 5520335212921951 | 0.00 | 0.00 | 2,862.83 | 2,862.83 |
| 07/03/2023 | CBA CR CARD AUTOPAY PMNT 5520335212921951 | 0.00 | 2,862.83 | 0.00 | 0.00 |
| 01/04/2023 | Credit Interest | 0.00 | 0.00 | 48.81 | 48.81 |
| 01/04/2023 | Credit Interest | 0.00 | 48.81 | 0.00 | 0.00 |
| 04/04/2023 | CBA CR CARD AUTOPAY PMNT 5520335212921951 | 0.00 | 0.00 | 306.99 | 306.99 |
| 04/04/2023 | CBA CR CARD AUTOPAY PMNT 5520335212921951 | 0.00 | 306.99 | 0.00 | 0.00 |
| 14/04/2023 | Transfer to xx6414 NetBank PAY VW | 0.00 | 0.00 | 21,000.00 | 21,000.00 |
| 14/04/2023 | Transfer to xx6414 NetBank PAY VW | 0.00 | 21,000.00 | 0.00 | 0.00 |
| 24/04/2023 | Transfer To SMSF Australia NetBank Brown SMSF INV-1334 | 0.00 | 0.00 | 538.00 | 538.00 |
| 24/04/2023 | Transfer To SMSF Australia NetBank Brown SMSF INV-1334 | 0.00 | 0.00 | 1,002.00 | 1,540.00 |
| 24/04/2023 | Transfer To SMSF Australia NetBank Brown SMSF INV-1334 | 0.00 | 1,540.00 | 0.00 | 0.00 |
| 25/04/2023 | Fast Transfer From CoinSpot CREDIT TO ACCOUNT | 0.00 | 0.00 | 11,000.00 | 11,000.00 |
| 25/04/2023 | Fast Transfer From CoinSpot CREDIT TO ACCOUNT | 0.00 | 11,000.00 | 0.00 | 0.00 |
| 27/04/2023 | Fast Transfer From CoinSpot CREDIT TO ACCOUNT | 0.00 | 0.00 | 2,246.48 | 2,246.48 |



| Date | Description | Quantity | Debits | Credits | Balance |
|---------------------|---|----------|-----------|-----------|-----------|
| 27/04/2023 | Fast Transfer From CoinSpot CREDIT TO ACCOUNT | 0.00 | 2,246.48 | 0.00 | 0.00 |
| 01/05/2023 | 1/BROWN SUPERFUND REF 2023050100019849 RFB/WITHDRAWAL | 0.00 | 0.00 | 11,349.00 | 11,349.00 |
| 01/05/2023 | 1/BROWN SUPERFUND REF 2023050100019849 RFB/WITHDRAWAL | 0.00 | 11,349.00 | 0.00 | 0.00 |
| 01/05/2023 | Credit Interest | 0.00 | 0.00 | 35.77 | 35.77 |
| 01/05/2023 | Credit Interest | 0.00 | 35.77 | 0.00 | 0.00 |
| 01/06/2023 | Credit Interest | 0.00 | 0.00 | 56.23 | 56.23 |
| 01/06/2023 | Credit Interest | 0.00 | 56.23 | 0.00 | 0.00 |
| 06/06/2023 | 1/BROWN SUPERFUND REF 2023060600018288 /RFB/WITHDRAWAL | 0.00 | 0.00 | 1,700.00 | 1,700.00 |
| 06/06/2023 | 1/BROWN SUPERFUND REF 2023060600018288 /RFB/WITHDRAWAL | 0.00 | 1,700.00 | 0.00 | 0.00 |
| 30/06/2023 | Closing Balance | 0.00 | 0.00 | 0.00 | 0.00 |
| Fund Suspense / CBA | Direct Investment Account | | | | |
| 01/07/2022 | Opening Balance | 0.00 | 0.00 | 0.00 | 0.00 |
| 20/09/2022 | Direct Debit 062934 COMMSEC SECURITI COMMSEC | 0.00 | 0.00 | 108.00 | 108.00 |
| 20/09/2022 | Direct Debit 062934 COMMSEC SECURITI COMMSEC | 0.00 | 0.00 | 880.00 | 988.00 |
| 20/09/2022 | Direct Debit 062934 COMMSEC SECURITI COMMSEC | 0.00 | 108.00 | 0.00 | 880.00 |
| 20/09/2022 | Direct Debit 062934 COMMSEC SECURITI COMMSEC | 0.00 | 880.00 | 0.00 | 0.00 |

| Date | Description | Quantity | Debits | Credits | Balance |
|------------|---|----------|-----------|-----------|-----------|
| 20/09/2022 | Return 20/09/22 Direct Debit 062934 COMMSEC SECURITI COMMSEC | 0.00 | 0.00 | 108.00 | 108.00 |
| 20/09/2022 | Return 20/09/22 Direct Debit 062934 COMMSEC SECURITI COMMSEC | 0.00 | 0.00 | 880.00 | 988.00 |
| 20/09/2022 | Return 20/09/22 Direct Debit 062934 COMMSEC SECURITI COMMSEC | 0.00 | 108.00 | 0.00 | 880.00 |
| 20/09/2022 | Return 20/09/22 Direct Debit 062934 COMMSEC SECURITI COMMSEC | 0.00 | 880.00 | 0.00 | 0.00 |
| 20/09/2022 | Unpaid Payment Fee | 0.00 | 0.00 | 5.00 | 5.00 |
| 20/09/2022 | Unpaid Payment Fee | 0.00 | 0.00 | 5.00 | 10.00 |
| 20/09/2022 | Unpaid Payment Fee | 0.00 | 5.00 | 0.00 | 5.00 |
| 20/09/2022 | Unpaid Payment Fee | 0.00 | 5.00 | 0.00 | 0.00 |
| 23/09/2022 | Transfer from xx5086 CommBank app shares | 0.00 | 0.00 | 10,000.00 | 10,000.00 |
| 23/09/2022 | Transfer from xx5086 CommBank app shares | 0.00 | 10,000.00 | 0.00 | 0.00 |
| 28/09/2022 | Direct Credit 062895 COMMONWEALTH SEC COMMSEC | 0.00 | 0.00 | 13,294.65 | 13,294.65 |
| 28/09/2022 | Direct Credit 062895 COMMONWEALTH SEC COMMSEC | 0.00 | 13,294.65 | 0.00 | 0.00 |
| 01/10/2022 | Credit Interest | 0.00 | 0.00 | 3.06 | 3.06 |
| 01/10/2022 | Credit Interest | 0.00 | 0.01 | 0.00 | 3.05 |
| 01/10/2022 | Credit Interest | 0.00 | 3.05 | 0.00 | 0.00 |
| 01/10/2022 | Debit Excess Interest | 0.00 | 0.00 | 0.01 | 0.01 |
| 01/10/2022 | Debit Excess Interest | 0.00 | 0.01 | 0.00 | 0.00 |
| 01/11/2022 | Credit Interest | 0.00 | 0.00 | 33.94 | 33.94 |



| Date | Description | Quantity | Debits | Credits | Balance |
|---------------------|---|----------|-----------|-----------|-----------|
| 01/11/2022 | Credit Interest | 0.00 | 15.00 | 0.00 | 18.94 |
| 01/11/2022 | Credit Interest | 0.00 | 18.94 | 0.00 | 0.00 |
| 01/11/2022 | TFN Withholding Tax | 0.00 | 0.00 | 15.00 | 15.00 |
| 01/11/2022 | TFN Withholding Tax | 0.00 | 15.00 | 0.00 | 0.00 |
| 08/11/2022 | Transfer to xx5086 NetBank Shares interactive | 0.00 | 0.00 | 20,000.00 | 20,000.00 |
| 08/11/2022 | Transfer to xx5086 NetBank Shares interactive | 0.00 | 20,000.00 | 0.00 | 0.00 |
| 01/12/2022 | Credit Interest | 0.00 | 0.00 | 8.05 | 8.05 |
| 01/12/2022 | Credit Interest | 0.00 | 8.05 | 0.00 | 0.00 |
| 01/03/2023 | Credit Interest | 0.00 | 0.00 | 0.11 | 0.11 |
| 01/03/2023 | Credit Interest | 0.00 | 0.11 | 0.00 | 0.00 |
| 01/04/2023 | Credit Interest | 0.00 | 0.00 | 0.84 | 0.84 |
| 01/04/2023 | Credit Interest | 0.00 | 0.84 | 0.00 | 0.00 |
| 01/05/2023 | Credit Interest | 0.00 | 0.00 | 0.95 | 0.95 |
| 01/05/2023 | Credit Interest | 0.00 | 0.95 | 0.00 | 0.00 |
| 01/06/2023 | Credit Interest | 0.00 | 0.00 | 0.99 | 0.99 |
| 01/06/2023 | Credit Interest | 0.00 | 0.99 | 0.00 | 0.00 |
| 30/06/2023 | Closing Balance | 0.00 | 0.00 | 0.00 | 0.00 |
| Fund Suspense / Coi | nspot Cash Account | | | | |
| 01/07/2022 | Opening Balance | 0.00 | 0.00 | 0.00 | 0.00 |
| | | | | | |



| Date | Description | Quantity | Debits | Credits | Balance |
|------------|--|----------|----------|----------|----------|
| 29/07/2022 | Buy LINK | 0.00 | 0.00 | 5,000.00 | 5,000.00 |
| 29/07/2022 | Buy LINK | 0.00 | 5,000.00 | 0.00 | 0.00 |
| 29/07/2022 | Transfer To CoinSpot NetBank 996320385152 | 0.00 | 0.00 | 5,000.00 | 5,000.00 |
| 29/07/2022 | Transfer To CoinSpot NetBank 996320385152 | 0.00 | 5,000.00 | 0.00 | 0.00 |
| 31/07/2022 | Buy ADA | 0.00 | 0.00 | 1,000.00 | 1,000.00 |
| 31/07/2022 | Buy ADA | 0.00 | 1,000.00 | 0.00 | 0.00 |
| 31/07/2022 | Buy DAG | 0.00 | 0.00 | 1,000.00 | 1,000.00 |
| 31/07/2022 | Buy DAG | 0.00 | 1,000.00 | 0.00 | 0.00 |
| 31/07/2022 | Buy XLM | 0.00 | 0.00 | 1,000.00 | 1,000.00 |
| 31/07/2022 | Buy XLM | 0.00 | 1,000.00 | 0.00 | 0.00 |
| 31/07/2022 | Buy XRP | 0.00 | 0.00 | 10.00 | 10.00 |
| 31/07/2022 | Buy XRP | 0.00 | 0.00 | 1,000.00 | 1,010.00 |
| 31/07/2022 | Buy XRP | 0.00 | 10.00 | 0.00 | 1,000.00 |
| 31/07/2022 | Buy XRP | 0.00 | 1,000.00 | 0.00 | 0.00 |
| 31/07/2022 | Transfer To CoinSpot NetBank 996320444836 | 0.00 | 0.00 | 5,000.00 | 5,000.00 |
| 31/07/2022 | Transfer To CoinSpot NetBank 996320444836 | 0.00 | 5,000.00 | 0.00 | 0.00 |
| 08/08/2022 | Buy ETH | 0.00 | 0.00 | 1,024.30 | 1,024.30 |
| 08/08/2022 | Buy ETH | 0.00 | 1,024.30 | 0.00 | 0.00 |



| Date | Description | Quantity | Debits | Credits | Balance |
|------------|--|----------|----------|----------|----------|
| 13/08/2022 | Buy DAG | 0.00 | 0.00 | 1,000.00 | 1,000.00 |
| 13/08/2022 | Buy DAG | 0.00 | 1,000.00 | 0.00 | 0.00 |
| 13/08/2022 | Buy DYDX | 0.00 | 0.00 | 1,000.00 | 1,000.00 |
| 13/08/2022 | Buy DYDX | 0.00 | 1,000.00 | 0.00 | 0.00 |
| 13/08/2022 | Buy IMX | 0.00 | 0.00 | 1,000.00 | 1,000.00 |
| 13/08/2022 | Buy IMX | 0.00 | 1,000.00 | 0.00 | 0.00 |
| 13/08/2022 | Buy MATIC | 0.00 | 0.00 | 1,000.00 | 1,000.00 |
| 13/08/2022 | Buy MATIC | 0.00 | 1,000.00 | 0.00 | 0.00 |
| 13/08/2022 | Buy SOL | 0.00 | 0.00 | 1,000.00 | 1,000.00 |
| 13/08/2022 | Buy SOL | 0.00 | 1,000.00 | 0.00 | 0.00 |
| 13/08/2022 | Transfer To CoinSpot NetBank 996321090046 | 0.00 | 0.00 | 5,000.00 | 5,000.00 |
| 13/08/2022 | Transfer To CoinSpot NetBank 996321090046 | 0.00 | 5,000.00 | 0.00 | 0.00 |
| 29/08/2022 | Sell ADA | 0.00 | 0.00 | 796.81 | 796.81 |
| 29/08/2022 | Sell ADA | 0.00 | 796.81 | 0.00 | 0.00 |
| 29/08/2022 | Sell DAG | 0.00 | 0.00 | 1,182.02 | 1,182.02 |
| 29/08/2022 | Sell DAG | 0.00 | 1,182.02 | 0.00 | 0.00 |
| 29/08/2022 | Sell DYDX | 0.00 | 0.00 | 643.27 | 643.27 |
| 29/08/2022 | Sell DYDX | 0.00 | 643.27 | 0.00 | 0.00 |
| 29/08/2022 | Sell ETH | 0.00 | 0.00 | 2,774.94 | 2,774.94 |



| Balance | Credits | Debits | Quantity | Description | Date |
|----------|----------|----------|----------|-------------|------------|
| 0.00 | 0.00 | 2,774.94 | 0.00 | Sell ETH | 29/08/2022 |
| 716.09 | 716.09 | 0.00 | 0.00 | Sell IMX | 29/08/2022 |
| 0.00 | 0.00 | 716.09 | 0.00 | Sell IMX | 29/08/2022 |
| 2,203.54 | 2,203.54 | 0.00 | 0.00 | Sell LINK | 29/08/2022 |
| 0.00 | 0.00 | 2,203.54 | 0.00 | Sell LINK | 29/08/2022 |
| 779.14 | 779.14 | 0.00 | 0.00 | Sell MATIC | 29/08/2022 |
| 0.00 | 0.00 | 779.14 | 0.00 | Sell MATIC | 29/08/2022 |
| 641.73 | 641.73 | 0.00 | 0.00 | Sell SOL | 29/08/2022 |
| 0.00 | 0.00 | 641.73 | 0.00 | Sell SOL | 29/08/2022 |
| 824.81 | 824.81 | 0.00 | 0.00 | Sell XLM | 29/08/2022 |
| 0.00 | 0.00 | 824.81 | 0.00 | Sell XLM | 29/08/2022 |
| 802.60 | 802.60 | 0.00 | 0.00 | Sell XRP | 29/08/2022 |
| 0.00 | 0.00 | 802.60 | 0.00 | Sell XRP | 29/08/2022 |
| 1,000.00 | 1,000.00 | 0.00 | 0.00 | Buy ETH | 30/08/2022 |
| 0.00 | 0.00 | 1,000.00 | 0.00 | Buy ETH | 30/08/2022 |
| 3,000.00 | 3,000.00 | 0.00 | 0.00 | Buy LINK | 30/08/2022 |
| 0.00 | 0.00 | 3,000.00 | 0.00 | Buy LINK | 30/08/2022 |
| 1,000.00 | 1,000.00 | 0.00 | 0.00 | Buy LTC | 30/08/2022 |
| 0.00 | 0.00 | 1,000.00 | 0.00 | Buy LTC | 30/08/2022 |
| 1,000.01 | 1,000.01 | 0.00 | 0.00 | Buy SHIB | 30/08/2022 |



| Balance | Credits | Debits | Quantity | Description | Date |
|-----------|----------|----------|----------|-------------|------------|
| 0.00 | 0.00 | 1,000.01 | 0.00 | Buy SHIB | 30/08/2022 |
| 2,266.96 | 2,266.96 | 0.00 | 0.00 | Buy TFUEL | 30/08/2022 |
| 5,266.96 | 3,000.00 | 0.00 | 0.00 | Buy TFUEL | 30/08/2022 |
| 3,000.00 | 0.00 | 2,266.96 | 0.00 | Buy TFUEL | 30/08/2022 |
| 0.00 | 0.00 | 3,000.00 | 0.00 | Buy TFUEL | 30/08/2022 |
| 4,000.00 | 4,000.00 | 0.00 | 0.00 | Buy THETA | 30/08/2022 |
| 9,000.00 | 5,000.00 | 0.00 | 0.00 | Buy THETA | 30/08/2022 |
| 16,000.00 | 7,000.00 | 0.00 | 0.00 | Buy THETA | 30/08/2022 |
| 12,000.00 | 0.00 | 4,000.00 | 0.00 | Buy THETA | 30/08/2022 |
| 7,000.00 | 0.00 | 5,000.00 | 0.00 | Buy THETA | 30/08/2022 |
| 0.00 | 0.00 | 7,000.00 | 0.00 | Buy THETA | 30/08/2022 |
| 577.96 | 577.96 | 0.00 | 0.00 | Buy XRP | 30/08/2022 |
| 2,997.98 | 2,420.02 | 0.00 | 0.00 | Buy XRP | 30/08/2022 |
| 2,420.02 | 0.00 | 577.96 | 0.00 | Buy XRP | 30/08/2022 |
| 0.00 | 0.00 | 2,420.02 | 0.00 | Buy XRP | 30/08/2022 |
| 1,000.00 | 1,000.00 | 0.00 | 0.00 | Buy ZIL | 30/08/2022 |
| 0.00 | 0.00 | 1,000.00 | 0.00 | Buy ZIL | 30/08/2022 |
| 100.00 | 100.00 | 0.00 | 0.00 | Buy ZRX | 30/08/2022 |
| 0.00 | 0.00 | 100.00 | 0.00 | Buy ZRX | 30/08/2022 |



| Balance | Credits | Debits | Quantity | Description | Date |
|-----------|-----------|-----------|----------|--|------------|
| 20,000.00 | 20,000.00 | 0.00 | 0.00 | Transfer To CoinSpot NetBank 996321864423 | 30/08/2022 |
| 0.00 | 0.00 | 20,000.00 | 0.00 | Transfer To CoinSpot NetBank 996321864423 | 30/08/2022 |
| 931.43 | 931.43 | 0.00 | 0.00 | Sell ETH | 16/09/2022 |
| 0.00 | 0.00 | 931.43 | 0.00 | Sell ETH | 16/09/2022 |
| 11,596.15 | 11,596.15 | 0.00 | 0.00 | Sell THETA | 16/09/2022 |
| 0.00 | 0.00 | 11,596.15 | 0.00 | Sell THETA | 16/09/2022 |
| 14,000.00 | 14,000.00 | 0.00 | 0.00 | Buy THETA | 17/09/2022 |
| 0.00 | 0.00 | 14,000.00 | 0.00 | Buy THETA | 17/09/2022 |
| 879.27 | 879.27 | 0.00 | 0.00 | Sell SHIB | 17/09/2022 |
| 0.00 | 0.00 | 879.27 | 0.00 | Sell SHIB | 17/09/2022 |
| 595.35 | 595.35 | 0.00 | 0.00 | Sell SSV | 17/09/2022 |
| 0.00 | 0.00 | 595.35 | 0.00 | Sell SSV | 17/09/2022 |
| 2,507.05 | 2,507.05 | 0.00 | 0.00 | Sell ADA | 19/09/2022 |
| 0.00 | 0.00 | 2,507.05 | 0.00 | Sell ADA | 19/09/2022 |
| 2,223.78 | 2,223.78 | 0.00 | 0.00 | Sell LINK | 19/09/2022 |
| 0.00 | 0.00 | 2,223.78 | 0.00 | Sell LINK | 19/09/2022 |
| 965.75 | 965.75 | 0.00 | 0.00 | Sell LTC | 19/09/2022 |
| 0.00 | 0.00 | 965.75 | 0.00 | Sell LTC | 19/09/2022 |
| 4,348.74 | 4,348.74 | 0.00 | 0.00 | Sell TFUEL | 19/09/2022 |



| Balance | Credits | Debits | Quantity | Description | Date |
|-----------|-----------|-----------|----------|-------------|------------|
| 0.00 | 0.00 | 4,348.74 | 0.00 | Sell TFUEL | 19/09/2022 |
| 12,698.40 | 12,698.40 | 0.00 | 0.00 | Sell THETA | 19/09/2022 |
| 0.00 | 0.00 | 12,698.40 | 0.00 | Sell THETA | 19/09/2022 |
| 860.49 | 860.49 | 0.00 | 0.00 | Sell ZIL | 19/09/2022 |
| 0.00 | 0.00 | 860.49 | 0.00 | Sell ZIL | 19/09/2022 |
| 4,000.00 | 4,000.00 | 0.00 | 0.00 | Buy TFUEL | 20/09/2022 |
| 0.00 | 0.00 | 4,000.00 | 0.00 | Buy TFUEL | 20/09/2022 |
| 2,000.00 | 2,000.00 | 0.00 | 0.00 | Buy ADA | 21/09/2022 |
| 0.00 | 0.00 | 2,000.00 | 0.00 | Buy ADA | 21/09/2022 |
| 1,000.00 | 1,000.00 | 0.00 | 0.00 | Buy LTC | 22/09/2022 |
| 0.00 | 0.00 | 1,000.00 | 0.00 | Buy LTC | 22/09/2022 |
| 10,000.00 | 10,000.00 | 0.00 | 0.00 | Buy THETA | 22/09/2022 |
| 0.00 | 0.00 | 10,000.00 | 0.00 | Buy THETA | 22/09/2022 |
| 3,000.00 | 3,000.00 | 0.00 | 0.00 | Buy XLM | 23/09/2022 |
| 0.00 | 0.00 | 3,000.00 | 0.00 | Buy XLM | 23/09/2022 |
| 2,606.41 | 2,606.41 | 0.00 | 0.00 | Buy ETH | 24/09/2022 |
| 0.00 | 0.00 | 2,606.41 | 0.00 | Buy ETH | 24/09/2022 |
| 1,000.00 | 1,000.00 | 0.00 | 0.00 | Buy RAD | 24/09/2022 |
| 0.00 | 0.00 | 1,000.00 | 0.00 | Buy RAD | 24/09/2022 |
| 2,369.60 | 2,369.60 | 0.00 | 0.00 | Sell ETH | 25/09/2022 |



| Date | Description | Quantity | Debits | Credits | Balance |
|------------|-------------|----------|-----------|-----------|-----------|
| 25/09/2022 | Sell ETH | 0.00 | 2,369.60 | 0.00 | 0.00 |
| 01/10/2022 | Buy ADA | 0.00 | 0.00 | 369.60 | 369.60 |
| 01/10/2022 | Buy ADA | 0.00 | 369.60 | 0.00 | 0.00 |
| 01/10/2022 | Buy LINK | 0.00 | 0.00 | 1,000.00 | 1,000.00 |
| 01/10/2022 | Buy LINK | 0.00 | 1,000.00 | 0.00 | 0.00 |
| 01/10/2022 | Buy RNDR | 0.00 | 0.00 | 1,000.00 | 1,000.00 |
| 01/10/2022 | Buy RNDR | 0.00 | 1,000.00 | 0.00 | 0.00 |
| 02/10/2022 | Sell LINK | 0.00 | 0.00 | 911.20 | 911.20 |
| 02/10/2022 | Sell LINK | 0.00 | 911.20 | 0.00 | 0.00 |
| 02/10/2022 | Sell THETA | 0.00 | 0.00 | 10,043.43 | 10,043.43 |
| 02/10/2022 | Sell THETA | 0.00 | 10,043.43 | 0.00 | 0.00 |
| 03/10/2022 | Sell RNDR | 0.00 | 0.00 | 920.47 | 920.47 |
| 03/10/2022 | Sell RNDR | 0.00 | 920.47 | 0.00 | 0.00 |
| 03/10/2022 | Sell TFUEL | 0.00 | 0.00 | 3,908.82 | 3,908.82 |
| 03/10/2022 | Sell TFUEL | 0.00 | 3,908.82 | 0.00 | 0.00 |
| 05/10/2022 | Buy LINK | 0.00 | 0.00 | 1,000.00 | 1,000.00 |
| 05/10/2022 | Buy LINK | 0.00 | 1,000.00 | 0.00 | 0.00 |
| 05/10/2022 | Buy RNDR | 0.00 | 0.00 | 1,000.00 | 1,000.00 |
| 05/10/2022 | Buy RNDR | 0.00 | 1,000.00 | 0.00 | 0.00 |
| 05/10/2022 | Buy TFUEL | 0.00 | 0.00 | 2,000.00 | 2,000.00 |



| Date | Description | Quantity | Debits | Credits | Balance |
|------------|-------------|----------|----------|----------|----------|
| 05/10/2022 | Buy TFUEL | 0.00 | 2,000.00 | 0.00 | 0.00 |
| 05/10/2022 | Buy THETA | 0.00 | 0.00 | 8,000.00 | 8,000.00 |
| 05/10/2022 | Buy THETA | 0.00 | 8,000.00 | 0.00 | 0.00 |
| 11/10/2022 | Sell ADA | 0.00 | 0.00 | 2,154.62 | 2,154.62 |
| 11/10/2022 | Sell ADA | 0.00 | 2,154.62 | 0.00 | 0.00 |
| 11/10/2022 | Sell LINK | 0.00 | 0.00 | 908.00 | 908.00 |
| 11/10/2022 | Sell LINK | 0.00 | 908.00 | 0.00 | 0.00 |
| 13/10/2022 | Sell RAD | 0.00 | 0.00 | 931.32 | 931.32 |
| 13/10/2022 | Sell RAD | 0.00 | 931.32 | 0.00 | 0.00 |
| 13/10/2022 | Sell THETA | 0.00 | 0.00 | 7,033.40 | 7,033.40 |
| 13/10/2022 | Sell THETA | 0.00 | 7,033.40 | 0.00 | 0.00 |
| 13/10/2022 | Sell XLM | 0.00 | 0.00 | 2,604.58 | 2,604.58 |
| 13/10/2022 | Sell XLM | 0.00 | 2,604.58 | 0.00 | 0.00 |
| 31/10/2022 | Buy ALGO | 0.00 | 0.00 | 3,900.00 | 3,900.00 |
| 31/10/2022 | Buy ALGO | 0.00 | 3,900.00 | 0.00 | 0.00 |
| 06/11/2022 | Buy MATIC | 0.00 | 0.00 | 2,000.00 | 2,000.00 |
| 06/11/2022 | Buy MATIC | 0.00 | 2,000.00 | 0.00 | 0.00 |
| 09/11/2022 | Sell XRP | 0.00 | 0.00 | 3,879.20 | 3,879.20 |
| 09/11/2022 | Sell XRP | 0.00 | 3,879.20 | 0.00 | 0.00 |
| 10/11/2022 | Sell LTC | 0.00 | 0.00 | 834.90 | 834.90 |



| Balance | Credits | Debits | Quantity | Description | Date |
|----------|----------|----------|----------|-------------|------------|
| 0.00 | 0.00 | 834.90 | 0.00 | Sell LTC | 10/11/2022 |
| 1,303.05 | 1,303.05 | 0.00 | 0.00 | Sell MATIC | 10/11/2022 |
| 0.00 | 0.00 | 1,303.05 | 0.00 | Sell MATIC | 10/11/2022 |
| 1,662.38 | 1,662.38 | 0.00 | 0.00 | Sell TFUEL | 10/11/2022 |
| 0.00 | 0.00 | 1,662.38 | 0.00 | Sell TFUEL | 10/11/2022 |
| 2,500.00 | 2,500.00 | 0.00 | 0.00 | Buy ADA | 11/11/2022 |
| 0.00 | 0.00 | 2,500.00 | 0.00 | Buy ADA | 11/11/2022 |
| 1,500.00 | 1,500.00 | 0.00 | 0.00 | Buy MATIC | 11/11/2022 |
| 0.00 | 0.00 | 1,500.00 | 0.00 | Buy MATIC | 11/11/2022 |
| 2,500.00 | 2,500.00 | 0.00 | 0.00 | Buy THETA | 11/11/2022 |
| 0.00 | 0.00 | 2,500.00 | 0.00 | Buy THETA | 11/11/2022 |
| 2,500.00 | 2,500.00 | 0.00 | 0.00 | Buy XRP | 11/11/2022 |
| 0.00 | 0.00 | 2,500.00 | 0.00 | Buy XRP | 11/11/2022 |
| 2,800.91 | 2,800.91 | 0.00 | 0.00 | Sell ALGO | 12/11/2022 |
| 0.00 | 0.00 | 2,800.91 | 0.00 | Sell ALGO | 12/11/2022 |
| 1,236.07 | 1,236.07 | 0.00 | 0.00 | Sell MATIC | 12/11/2022 |
| 0.00 | 0.00 | 1,236.07 | 0.00 | Sell MATIC | 12/11/2022 |
| 976.63 | 976.63 | 0.00 | 0.00 | Sell RNDR | 12/11/2022 |
| 0.00 | 0.00 | 976.63 | 0.00 | Sell RNDR | 12/11/2022 |
| 2,209.93 | 2,209.93 | 0.00 | 0.00 | Sell THETA | 12/11/2022 |



| Date | Description | Quantity | Debits | Credits | Balance |
|------------|---|----------|-----------|-----------|-----------|
| 12/11/2022 | Sell THETA | 0.00 | 2,209.93 | 0.00 | 0.00 |
| 12/11/2022 | Sell XRP | 0.00 | 0.00 | 2,260.79 | 2,260.79 |
| 12/11/2022 | Sell XRP | 0.00 | 2,260.79 | 0.00 | 0.00 |
| 13/11/2022 | Sell ADA | 0.00 | 0.00 | 2,111.36 | 2,111.36 |
| 13/11/2022 | Sell ADA | 0.00 | 2,111.36 | 0.00 | 0.00 |
| 02/12/2022 | Fast Transfer From CoinSpot CREDIT TO ACCOUNT | 0.00 | 0.00 | 21,791.00 | 21,791.00 |
| 02/12/2022 | Fast Transfer From CoinSpot CREDIT TO ACCOUNT | 0.00 | 21,791.00 | 0.00 | 0.00 |
| 15/01/2023 | Buy AAVE | 0.00 | 0.00 | 50.00 | 50.00 |
| 15/01/2023 | Buy AAVE | 0.00 | 50.00 | 0.00 | 0.00 |
| 15/01/2023 | Buy ADA | 0.00 | 0.00 | 100.00 | 100.00 |
| 15/01/2023 | Buy ADA | 0.00 | 100.00 | 0.00 | 0.00 |
| 15/01/2023 | Buy CAKE | 0.00 | 0.00 | 100.00 | 100.00 |
| 15/01/2023 | Buy CAKE | 0.00 | 100.00 | 0.00 | 0.00 |
| 15/01/2023 | Buy DAG | 0.00 | 0.00 | 200.00 | 200.00 |
| 15/01/2023 | Buy DAG | 0.00 | 200.00 | 0.00 | 0.00 |
| 15/01/2023 | Buy DOT | 0.00 | 0.00 | 50.00 | 50.00 |
| 15/01/2023 | Buy DOT | 0.00 | 50.00 | 0.00 | 0.00 |
| 15/01/2023 | Buy DYDX | 0.00 | 0.00 | 100.00 | 100.00 |
| 15/01/2023 | Buy DYDX | 0.00 | 100.00 | 0.00 | 0.00 |



| Balance | Credits | Debits | Quantity | Description | Date |
|---------|---------|--------|----------|-------------|------------|
| 100.00 | 100.00 | 0.00 | 0.00 | Buy FTM | 15/01/2023 |
| 0.00 | 0.00 | 100.00 | 0.00 | Buy FTM | 15/01/2023 |
| 50.00 | 50.00 | 0.00 | 0.00 | Buy GRT | 15/01/2023 |
| 0.00 | 0.00 | 50.00 | 0.00 | Buy GRT | 15/01/2023 |
| 50.00 | 50.00 | 0.00 | 0.00 | Buy HBAR | 15/01/2023 |
| 0.00 | 0.00 | 50.00 | 0.00 | Buy HBAR | 15/01/2023 |
| 50.00 | 50.00 | 0.00 | 0.00 | Buy IMX | 15/01/2023 |
| 0.00 | 0.00 | 50.00 | 0.00 | Buy IMX | 15/01/2023 |
| 100.00 | 100.00 | 0.00 | 0.00 | Buy MATIC | 15/01/2023 |
| 0.00 | 0.00 | 100.00 | 0.00 | Buy MATIC | 15/01/2023 |
| 200.00 | 200.00 | 0.00 | 0.00 | Buy NMR | 15/01/2023 |
| 0.00 | 0.00 | 200.00 | 0.00 | Buy NMR | 15/01/2023 |
| 50.00 | 50.00 | 0.00 | 0.00 | Buy QNT | 15/01/2023 |
| 0.00 | 0.00 | 50.00 | 0.00 | Buy QNT | 15/01/2023 |
| 200.00 | 200.00 | 0.00 | 0.00 | Buy RNDR | 15/01/2023 |
| 0.00 | 0.00 | 200.00 | 0.00 | Buy RNDR | 15/01/2023 |
| 100.00 | 100.00 | 0.00 | 0.00 | Buy RUNE | 15/01/2023 |
| 0.00 | 0.00 | 100.00 | 0.00 | Buy RUNE | 15/01/2023 |
| 50.00 | 50.00 | 0.00 | 0.00 | Buy SOL | 15/01/2023 |
| 0.00 | 0.00 | 50.00 | 0.00 | Buy SOL | 15/01/2023 |



| Date | Description | Quantity | Debits | Credits | Balance |
|------------|--|----------|----------|----------|----------|
| 15/01/2023 | Buy SYS | 0.00 | 0.00 | 50.00 | 50.00 |
| 15/01/2023 | Buy SYS | 0.00 | 50.00 | 0.00 | 0.00 |
| 15/01/2023 | Buy THETA | 0.00 | 0.00 | 500.00 | 500.00 |
| 15/01/2023 | Buy THETA | 0.00 | 500.00 | 0.00 | 0.00 |
| 15/01/2023 | Buy TRU | 0.00 | 0.00 | 50.00 | 50.00 |
| 15/01/2023 | Buy TRU | 0.00 | 50.00 | 0.00 | 0.00 |
| 15/01/2023 | Buy UNI | 0.00 | 0.00 | 200.00 | 200.00 |
| 15/01/2023 | Buy UNI | 0.00 | 200.00 | 0.00 | 0.00 |
| 15/01/2023 | Buy VET | 0.00 | 0.00 | 50.00 | 50.00 |
| 15/01/2023 | Buy VET | 0.00 | 50.00 | 0.00 | 0.00 |
| 15/01/2023 | Buy XRP | 0.00 | 0.00 | 100.00 | 100.00 |
| 15/01/2023 | Buy XRP | 0.00 | 100.00 | 0.00 | 0.00 |
| 15/01/2023 | Transfer To CoinSpot NetBank 996327990330 | 0.00 | 0.00 | 2,500.00 | 2,500.00 |
| 15/01/2023 | Transfer To CoinSpot NetBank 996327990330 | 0.00 | 2,500.00 | 0.00 | 0.00 |
| 26/01/2023 | Buy GAS | 0.00 | 0.00 | 139.32 | 139.32 |
| 26/01/2023 | Buy GAS | 0.00 | 0.00 | 278.67 | 417.99 |
| 26/01/2023 | Buy GAS | 0.00 | 139.32 | 0.00 | 278.67 |
| 26/01/2023 | Buy GAS | 0.00 | 278.67 | 0.00 | 0.00 |
| 26/01/2023 | Buy RDD | 0.00 | 0.00 | 400.00 | 400.00 |
| | | | | | |



| Date | Description | Quantity | Debits | Credits | Balance |
|------------|--|----------|-----------|-----------|-----------|
| 26/01/2023 | Buy RDD | 0.00 | 400.00 | 0.00 | 0.00 |
| 26/01/2023 | Buy TFUEL | 0.00 | 0.00 | 2,000.00 | 2,000.00 |
| 26/01/2023 | Buy TFUEL | 0.00 | 2,000.00 | 0.00 | 0.00 |
| 26/01/2023 | Buy THETA | 0.00 | 0.00 | 6,000.00 | 6,000.00 |
| 26/01/2023 | Buy THETA | 0.00 | 6,000.00 | 0.00 | 0.00 |
| 26/01/2023 | Buy XRP | 0.00 | 0.00 | 500.00 | 500.00 |
| 26/01/2023 | Buy XRP | 0.00 | 500.00 | 0.00 | 0.00 |
| 26/01/2023 | Buy ZIL | 0.00 | 0.00 | 500.00 | 500.00 |
| 26/01/2023 | Buy ZIL | 0.00 | 500.00 | 0.00 | 0.00 |
| 26/01/2023 | Transfer To CoinSpot NetBank 996328469044 | 0.00 | 0.00 | 10,000.00 | 10,000.00 |
| 26/01/2023 | Transfer To CoinSpot NetBank 996328469044 | 0.00 | 10,000.00 | 0.00 | 0.00 |
| 23/04/2023 | Sell AAVE | 0.00 | 0.00 | 46.92 | 46.92 |
| 23/04/2023 | Sell AAVE | 0.00 | 46.92 | 0.00 | 0.00 |
| 23/04/2023 | Sell ADA | 0.00 | 0.00 | 113.22 | 113.22 |
| 23/04/2023 | Sell ADA | 0.00 | 113.22 | 0.00 | 0.00 |
| 23/04/2023 | Sell CAKE | 0.00 | 0.00 | 91.38 | 91.38 |
| 23/04/2023 | Sell CAKE | 0.00 | 91.38 | 0.00 | 0.00 |
| 23/04/2023 | Sell DAG | 0.00 | 0.00 | 161.03 | 161.03 |
| 23/04/2023 | Sell DAG | 0.00 | 161.03 | 0.00 | 0.00 |



| Date | Description | Quantity | Debits | Credits | Balance |
|------------|-------------|----------|--------|---------|---------|
| 23/04/2023 | Sell DOT | 0.00 | 0.00 | 50.40 | 50.40 |
| 23/04/2023 | Sell DOT | 0.00 | 50.40 | 0.00 | 0.00 |
| 23/04/2023 | Sell DYDX | 0.00 | 0.00 | 166.97 | 166.97 |
| 23/04/2023 | Sell DYDX | 0.00 | 166.97 | 0.00 | 0.00 |
| 23/04/2023 | Sell FTM | 0.00 | 0.00 | 135.02 | 135.02 |
| 23/04/2023 | Sell FTM | 0.00 | 135.02 | 0.00 | 0.00 |
| 23/04/2023 | Sell GRT | 0.00 | 0.00 | 87.64 | 87.64 |
| 23/04/2023 | Sell GRT | 0.00 | 87.64 | 0.00 | 0.00 |
| 23/04/2023 | Sell HBAR | 0.00 | 0.00 | 59.03 | 59.03 |
| 23/04/2023 | Sell HBAR | 0.00 | 59.03 | 0.00 | 0.00 |
| 23/04/2023 | Sell IMX | 0.00 | 0.00 | 87.26 | 87.26 |
| 23/04/2023 | Sell IMX | 0.00 | 87.26 | 0.00 | 0.00 |
| 23/04/2023 | Sell LTC | 0.00 | 0.00 | 87.85 | 87.85 |
| 23/04/2023 | Sell LTC | 0.00 | 87.85 | 0.00 | 0.00 |
| 23/04/2023 | Sell MATIC | 0.00 | 0.00 | 105.01 | 105.01 |
| 23/04/2023 | Sell MATIC | 0.00 | 105.01 | 0.00 | 0.00 |
| 23/04/2023 | Sell NEO | 0.00 | 0.00 | 31.46 | 31.46 |
| 23/04/2023 | Sell NEO | 0.00 | 31.46 | 0.00 | 0.00 |
| 23/04/2023 | Sell OMG | 0.00 | 0.00 | 0.86 | 0.86 |
| 23/04/2023 | Sell OMG | 0.00 | 0.86 | 0.00 | 0.00 |



| Date | Description | Quantity | Debits | Credits | Balance |
|------------|-------------|----------|--------|---------|---------|
| 23/04/2023 | Sell QNT | 0.00 | 0.00 | 44.89 | 44.89 |
| 23/04/2023 | Sell QNT | 0.00 | 44.89 | 0.00 | 0.00 |
| 23/04/2023 | Sell RAD | 0.00 | 0.00 | 1.20 | 1.20 |
| 23/04/2023 | Sell RAD | 0.00 | 1.20 | 0.00 | 0.00 |
| 23/04/2023 | Sell RDD | 0.00 | 0.00 | 131.50 | 131.50 |
| 23/04/2023 | Sell RDD | 0.00 | 131.50 | 0.00 | 0.00 |
| 23/04/2023 | Sell RUNE | 0.00 | 0.00 | 80.29 | 80.29 |
| 23/04/2023 | Sell RUNE | 0.00 | 80.29 | 0.00 | 0.00 |
| 23/04/2023 | Sell SOL | 0.00 | 0.00 | 48.45 | 48.45 |
| 23/04/2023 | Sell SOL | 0.00 | 48.45 | 0.00 | 0.00 |
| 23/04/2023 | Sell SYS | 0.00 | 0.00 | 62.07 | 62.07 |
| 23/04/2023 | Sell SYS | 0.00 | 62.07 | 0.00 | 0.00 |
| 23/04/2023 | Sell TRU | 0.00 | 0.00 | 90.97 | 90.97 |
| 23/04/2023 | Sell TRU | 0.00 | 90.97 | 0.00 | 0.00 |
| 23/04/2023 | Sell UNI | 0.00 | 0.00 | 167.66 | 167.66 |
| 23/04/2023 | Sell UNI | 0.00 | 167.66 | 0.00 | 0.00 |
| 23/04/2023 | Sell VET | 0.00 | 0.00 | 54.07 | 54.07 |
| 23/04/2023 | Sell VET | 0.00 | 54.07 | 0.00 | 0.00 |
| 23/04/2023 | Sell VTHO | 0.00 | 0.00 | 0.58 | 0.58 |
| 23/04/2023 | Sell VTHO | 0.00 | 0.58 | 0.00 | 0.00 |
| · | | | | | |



| Date | Description | Quantity | Debits | Credits | Balance |
|------------|---|----------|-----------|-----------|-----------|
| 23/04/2023 | Sell XLM | 0.00 | 0.00 | 79.26 | 79.26 |
| 23/04/2023 | Sell XLM | 0.00 | 79.26 | 0.00 | 0.00 |
| 23/04/2023 | Sell XRP | 0.00 | 0.00 | 695.64 | 695.64 |
| 23/04/2023 | Sell XRP | 0.00 | 695.64 | 0.00 | 0.00 |
| 23/04/2023 | Sell ZIL | 0.00 | 0.00 | 598.51 | 598.51 |
| 23/04/2023 | Sell ZIL | 0.00 | 598.51 | 0.00 | 0.00 |
| 24/04/2023 | Sell GAS | 0.00 | 0.00 | 460.56 | 460.56 |
| 24/04/2023 | Sell GAS | 0.00 | 460.56 | 0.00 | 0.00 |
| 24/04/2023 | Sell NMR | 0.00 | 0.00 | 190.19 | 190.19 |
| 24/04/2023 | Sell NMR | 0.00 | 190.19 | 0.00 | 0.00 |
| 24/04/2023 | Sell RNDR | 0.00 | 0.00 | 613.58 | 613.58 |
| 24/04/2023 | Sell RNDR | 0.00 | 613.58 | 0.00 | 0.00 |
| 24/04/2023 | Sell TFUEL | 0.00 | 0.00 | 0.07 | 0.07 |
| 24/04/2023 | Sell TFUEL | 0.00 | 0.07 | 0.00 | 0.00 |
| 24/04/2023 | Sell THETA | 0.00 | 0.00 | 6,284.52 | 6,284.52 |
| 24/04/2023 | Sell THETA | 0.00 | 6,284.52 | 0.00 | 0.00 |
| 25/04/2023 | Fast Transfer From CoinSpot CREDIT TO ACCOUNT | 0.00 | 0.00 | 11,000.00 | 11,000.00 |
| 25/04/2023 | Fast Transfer From CoinSpot CREDIT TO ACCOUNT | 0.00 | 11,000.00 | 0.00 | 0.00 |
| 27/04/2023 | Fast Transfer From CoinSpot CREDIT TO ACCOUNT | 0.00 | 0.00 | 2,246.48 | 2,246.48 |



| Date | Description | Quantity | Debits | Credits | Balance |
|----------------------|---|-------------------------|-----------|-----------|------------|
| 27/04/2023 | Fast Transfer From CoinSpot CREDIT TO ACCOUNT | 0.00 | 2,246.48 | 0.00 | 0.00 |
| 27/04/2023 | Sell ETH | 0.00 | 0.00 | 121.63 | 121.63 |
| 27/04/2023 | Sell ETH | 0.00 | 121.63 | 0.00 | 0.00 |
| 27/04/2023 | Sell LUNA2 | 0.00 | 0.00 | 6.82 | 6.82 |
| 27/04/2023 | Sell LUNA2 | 0.00 | 6.82 | 0.00 | 0.00 |
| 27/04/2023 | Sell TFUEL | 0.00 | 0.00 | 2,107.92 | 2,107.92 |
| 27/04/2023 | Sell TFUEL | 0.00 | 2,107.92 | 0.00 | 0.00 |
| 30/06/2023 | Realised gain | 0.00 | 0.00 | 0.03 | 0.03 |
| 30/06/2023 | Realised gain | 0.00 | 0.03 | 0.00 | 0.00 |
| 30/06/2023 | Closing Balance | 0.00 | 0.00 | 0.00 | 0.00 |
| Member Entitlement A | ccounts / Mr Erich Brown / Account Based | d Pension (40.71% Tax F | ree) | | |
| 01/07/2022 | Opening Balance | 0.00 | 0.00 | 0.00 | 227,709.24 |
| 23/09/2022 | Pension Drawdown - Gross | 0.00 | 50,000.00 | 0.00 | 177,709.24 |
| 07/02/2023 | Pension Drawdown - Gross | 0.00 | 1,311.21 | 0.00 | 176,398.03 |
| 03/03/2023 | Pension Drawdown - Gross | 0.00 | 500.00 | 0.00 | 175,898.03 |
| 07/03/2023 | Pension Drawdown - Gross | 0.00 | 2,862.83 | 0.00 | 173,035.20 |
| 04/04/2023 | Pension Drawdown - Gross | 0.00 | 306.99 | 0.00 | 172,728.21 |
| 14/04/2023 | Pension Drawdown - Gross | 0.00 | 21,000.00 | 0.00 | 151,728.21 |
| 30/06/2023 | Investment Profit or Loss | 0.00 | 0.00 | 13,670.08 | 165,398.29 |

| Date | Description | Quantity | Debits | Credits | Balance |
|----------------------|---|-------------------------|-----------|-----------|------------|
| 27/04/2023 | Fast Transfer From CoinSpot CREDIT TO ACCOUNT | 0.00 | 2,246.48 | 0.00 | 0.00 |
| 27/04/2023 | Sell ETH | 0.00 | 0.00 | 121.63 | 121.63 |
| 27/04/2023 | Sell ETH | 0.00 | 121.63 | 0.00 | 0.00 |
| 27/04/2023 | Sell LUNA2 | 0.00 | 0.00 | 6.82 | 6.82 |
| 27/04/2023 | Sell LUNA2 | 0.00 | 6.82 | 0.00 | 0.00 |
| 27/04/2023 | Sell TFUEL | 0.00 | 0.00 | 2,107.92 | 2,107.92 |
| 27/04/2023 | Sell TFUEL | 0.00 | 2,107.92 | 0.00 | 0.00 |
| 30/06/2023 | Realised gain | 0.00 | 0.00 | 0.03 | 0.03 |
| 30/06/2023 | Realised gain | 0.00 | 0.03 | 0.00 | 0.00 |
| 30/06/2023 | Closing Balance | 0.00 | 0.00 | 0.00 | 0.00 |
| Member Entitlement A | ccounts / Mr Erich Brown / Account Based | d Pension (40.71% Tax F | ree) | | |
| 01/07/2022 | Opening Balance | 0.00 | 0.00 | 0.00 | 227,709.24 |
| 23/09/2022 | Pension Drawdown - Gross | 0.00 | 50,000.00 | 0.00 | 177,709.24 |
| 07/02/2023 | Pension Drawdown - Gross | 0.00 | 1,311.21 | 0.00 | 176,398.03 |
| 03/03/2023 | Pension Drawdown - Gross | 0.00 | 500.00 | 0.00 | 175,898.03 |
| 07/03/2023 | Pension Drawdown - Gross | 0.00 | 2,862.83 | 0.00 | 173,035.20 |
| 04/04/2023 | Pension Drawdown - Gross | 0.00 | 306.99 | 0.00 | 172,728.21 |
| 14/04/2023 | Pension Drawdown - Gross | 0.00 | 21,000.00 | 0.00 | 151,728.21 |
| 30/06/2023 | Investment Profit or Loss | 0.00 | 0.00 | 13,670.08 | 165,398.29 |

| Date | Description | Quantity | Debits | Credits | Balance |
|----------------------|--|----------|--------|-----------|------------|
| 30/06/2023 | Closing Balance | 0.00 | 0.00 | 0.00 | 165,398.29 |
| Member Entitlement A | Accounts / Mr Erich Brown / Accumulation | | | | |
| 01/07/2022 | Opening Balance | 0.00 | 0.00 | 0.00 | 96,918.87 |
| 24/11/2022 | Direct Credit 012721 ATO ATO008000017526339 | 0.00 | 0.00 | 75.65 | 96,994.52 |
| 08/12/2022 | Direct Credit 012721 ATO ATO002000017741377 | 0.00 | 0.00 | 500.00 | 97,494.52 |
| 17/02/2023 | Contribution Allocation | 0.00 | 0.00 | 29,014.00 | 126,508.52 |
| 30/06/2023 | Income Taxes Allocated | 0.00 | 1.10 | 0.00 | 126,507.42 |
| 30/06/2023 | Investment Profit or Loss | 0.00 | 0.00 | 8,057.08 | 134,564.50 |
| 30/06/2023 | Closing Balance | 0.00 | 0.00 | 0.00 | 134,564.50 |
| Member Entitlement A | Accounts / Accumulation | | | | |
| 01/07/2022 | Opening Balance | 0.00 | 0.00 | 0.00 | 571,657.14 |
| 08/12/2022 | Direct Credit 012721 ATO ATO002000017741377 | 0.00 | 0.00 | 500.00 | 572,157.14 |
| 30/06/2023 | Income Taxes Allocated | 0.00 | 5.44 | 0.00 | 572,151.70 |
| 30/06/2023 | Investment Profit or Loss | 0.00 | 0.00 | 42,709.04 | 614,860.74 |
| 30/06/2023 | Closing Balance | 0.00 | 0.00 | 0.00 | 614,860.74 |



Permanent Documents

OCR_Investment Strategy.pdf

OCR_Change of Trustee and Member Deed.pdf

OCR_Trust Deed (2).pdf

OCR_Trust Deed.pdf

EJB SMSF Pty Ltd_ASIC Extract.pdf

ATO Trustee Declaration - Maria.pdf

ATO Trustee Declaration - Erich.pdf





Brown Superfund ABN: 43 265 643 557 Activity Statement Preparation Report - Detail For the period 1 July 2022 to 30 June 2023

| GST Detail | Deferme liferer | | |
|-----------------------------|-----------------|-----------------|------|
| Description | Return Item | Gross (Inc GST) | GS |
| Income (GST Collected) | | | |
| Sales Detail | | | |
| Credit Interest | | 56.23 | 0.00 |
| Credit Interest | | 54.62 | 0.00 |
| Credit Interest | | 48.81 | 0.00 |
| Credit Interest | | 14.44 | 0.00 |
| Credit Interest | | 24.12 | 0.00 |
| Credit Interest | | 59.96 | 0.00 |
| Credit Interest | | 89.52 | 0.00 |
| Credit Interest | | 52.37 | 0.00 |
| Credit Interest | | 51.55 | 0.00 |
| Credit Interest | | 80.98 | 0.00 |
| Credit Interest | | 81.31 | 0.00 |
| Credit Interest | | 35.77 | 0.00 |
| Investment Income | | 3.45 | 0.00 |
| Investment Income | | 6.24 | 0.00 |
| Investment Income | | 0.11 | 0.00 |
| Investment Income | | 0.45 | 0.00 |
| Credit Interest | | 3.05 | 0.00 |
| Credit Interest | | 0.95 | 0.00 |
| Credit Interest | | 33.94 | 0.00 |
| Credit Interest | | 8.05 | 0.00 |
| Credit Interest | | 0.84 | 0.00 |
| Credit Interest | | 0.11 | 0.00 |
| Credit Interest | | 0.99 | 0.00 |
| Total Sales | G1 | 707.86 | 0.00 |
| Export Sales Detail | | | |
| Nil | | | |
| Export Sales | G2 | | |
| Other GST-Free Sales Detail | | | |
| Other GST-Free Sales | G3 | | |
| Total GST Collect on Sales | 1A | | 0.00 |

Outgoings (GST Paid)

| Capital Purchases Detail | |
|--------------------------|-----|
| Nil | |
| Capital Purchases | G10 |

Brown Superfund ABN: 43 265 643 557 Activity Statement Preparation Report - Detail For the period 1 July 2022 to 30 June 2023

Non-Capital Purchases Detail

| Total GST Paid on Purchases | 1B | | 0.00 |
|--|--------------|----------------|--------------|
| Non-Capital Purchases | G11 | 8,978.84 | 0.00 |
| Listed Security Sale | | 29.95 | 0.00 |
| Listed Security Sale | | 29.95 | 0.00 |
| Listed Security Sale | | 29.95 | 0.00 |
| Listed Security Sale | | 29.95 | 0.00 |
| Listed Security Sale | | 29.95 29.95 | 0.00 0.00 |
| Listed Security Sale Listed Security Sale | | 29.95 | 0.00 |
| Listed Security Sale | | 29.95 | 0.00 |
| Listed Security Purchase | | 19.95 | 0.00 |
| Listed Security Sale | | 29.95 | 0.00 |
| Listed Security Purchase | | 29.95 | 0.00 |
| Listed Security Sale | | 29.95 | 0.00 |
| Listed Security Purchase | | 10.00 | 0.00 |
| Listed Security Sale | | 29.95 | 0.00 |
| Listed Security Purchase | | 29.95 | 0.00 |
| Listed Security Sale | | 10.00 | 0.00 |
| Listed Security Sale | | 29.95 | 0.00 |
| Listed Security Sale | | 29.95 | 0.00 |
| Listed Security Sale | | 29.95 | 0.00 |
| Listed Security Sale | | 19.95 | 0.00 |
| Transfer to CBA A/c NetBank SMSF Emily Coo | oper | 97.90 | 0.00 |
| Listed Security Sale | | 19.95 | 0.00 |
| Listed Security Sale | | 29.95 | 0.00 |
| Listed Security Sale | | 29.95 | 0.00 |
| Transfer to CBA A/c NetBank SMSF Emily Cod | oper | 1,430.00 | 0.00 |
| Listed Security Purchase | | 29.95 | 0.00 |
| Listed Security Purchase | | 29.95 | 0.00 |
| Listed Security Purchase | | 29.95 | 0.00 |
| Listed Security Sale | | 29.95 | 0.00 |
| Listed Security Purchase | | 29.95 | 0.00 |
| Transfer To SMSF Australia NetBank Brown S | MSF INV-1334 | 1,002.00 | 0.00 |
| Unpaid Payment Fee | | 5.00 | 0.00 |
| Unpaid Payment Fee | | 5.00 | 0.00 |
| Transfer To SMSF Australia NetBank Brown S | MSF INV-1334 | 538.00 | 0.00 |
| Interest Paid & Commissions | | 99.96 | 0.00 |
| Transfer to xx1951 NetBank Refund expense | | 2,194.50 | 0.00 |
| Transfer to CBA A/c NetBank SMSF Emily Cod | oper | 330.00 | 0.00 |

Brown Superfund ABN: 43 265 643 557 Activity Statement Preparation Report - Detail For the period 1 July 2022 to 30 June 2023

| Description | Return Item | Gross | Tax Withhele |
|------------------------|-------------|-------|--------------|
| Benefit Payment Detail | | | |
| Erich Brown | | | |
| | | | |
| | | | |
| | | | |

<u>Maria Brown</u>

| Total Benefit Payments | W1 | |
|---|----|------|
| Amounts withheld from benefit payments (W1) | W2 | 0.00 |
| Total Amounts Withheld | W5 | 0.00 |

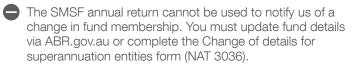
Self-managed superannuation fund annual return

Who should complete this annual return?

Only self-managed superannuation funds (SMSFs) can complete this annual return. All other funds must complete the Fund income tax return 2023 (NAT 71287).

1

The Self-managed superannuation fund annual return instructions 2023 (NAT 71606) (the instructions) can assist you to complete this annual return.



To complete this annual return

- Print clearly, using a BLACK pen only.
- Use BLOCK LETTERS and print one character per box.



Place |X| in ALL applicable boxes.

Postal address for annual returns: Australian Taxation Office **GPO Box 9845** [insert the name and postcode of your capital city]

> For example; Australian Taxation Office **GPO Box 9845** SYDNEY NSW 2001

Section A: Fund information

******* Tax file number (TFN)

To assist processing, write the fund's TFN at the top of pages 3, 5, 7 and 9.

The ATO is authorised by law to request your TFN. You are not obliged to quote your TFN but not quoting it could increase the chance of delay or error in processing your annual return. See the Privacy note in the Declaration.

2 Name of self-managed superannuation fund (SMSF)

Brown Superfund 3 Australian business number (ABN) (if applicable) 43265643557 **Current postal address** 4 PO Box 230 Suburb/town State/territory Postcode 5064 Glen Osmond SA 5 Annual return status Is this an amendment to the SMSF's 2023 return? No Yes Is this the first required return for a newly registered SMSF? B No Yes

1000%+' \$' MS

Fund's tax file number (TFN) ********

6 SMSF auditor

| Auditor's name | | |
|---|---------|----------------------------------|
| Title: MR | | |
| Family name | | |
| Boys | | 7 |
| First given name Other give | n names | — |
| Anthony | | |
| SMSF Auditor Number Auditor's phone number | | |
| 100014140 04 10702708 | | |
| Postal address | | |
| PO Box 3376 | | |
| | | |
| Suburb/town | | State/territory Postcode |
| Rundle Mall | | State/territory Postcode SA 5000 |
| Day Month Year | | 0/1 0000 |
| Date audit was completed A | | |
| Was Part A of the audit report qualified? B No | Yes | |
| Was Part B of the audit report qualified? | Yes | |
| If Part B of the audit report was qualified, have the reported issues been rectified? | Yes | |

7 Electronic funds transfer (EFT)

We need your self-managed super fund's financial institution details to pay any super payments and tax refunds owing to you.

A Fund's financial institution account details

This account is used for super contributions and rollovers. Do not provide a tax agent account here.

| Frich & Maria Brown ATE Brown Superfund | | | | | | |
|---|--------|--|--------------------|------------|--|--|
| Fund account name | | | | | | |
| Fund BSB number | 067167 | | Fund account numbe | r 18245086 | | |

I would like my tax refunds made to this account. \square Go to C.

B Financial institution account details for tax refunds

This account is used for tax refunds. You can provide a tax agent account here.

| BSB number | Account number | |
|--------------|----------------|--|
| Account name | | |
| | | |

C Electronic service address alias

Provide the electronic service address alias (ESA) issued by your SMSF messaging provider. (For example, SMSFdataESAAlias). See instructions for more information.

smsfdataflow

| | 1000%+' \$' N | | | | | | | |
|----|---|--|--|--|--|--|--|--|
| | Fund's tax file number (TFN) ******** | | | | | | | |
| 8 | Status of SMSF Australian superannuation fund A No Yes Yes Fund benefit structure B A Code | | | | | | | |
| | Does the fund trust deed allow acceptance of the Government's Super Co-contribution and Low Income Super Amounts? | | | | | | | |
| 9 | Was the fund wound up during the income year? No X Yes) If yes, provide the date on which the fund was wound up | | | | | | | |
| 10 | Exempt current pension income Did the fund pay retirement phase superannuation income stream benefits to one or more members in the income year? | | | | | | | |
| | To claim a tax exemption for current pension income, you must pay at least the minimum benefit payment under the law. Record exempt current pension income at Label A. | | | | | | | |
| | No Go to Section B: Income. | | | | | | | |
| | Yes X Exempt current pension income amount A \$ 0.00 | | | | | | | |
| | Which method did you use to calculate your exempt current pension income? | | | | | | | |
| | Segregated assets method B | | | | | | | |
| | Unsegregated assets method \mathbf{C} \mathbf{X}) Was an actuarial certificate obtained? \mathbf{D} Yes \mathbf{X} | | | | | | | |
| | Did the fund have any other income that was assessable? | | | | | | | |
| | E Yes X) Go to Section B: Income. | | | | | | | |
| | No Choosing 'No' means that you do not have any assessable income, including no-TFN quoted contributions. Go to Section C: Deductions and non-deductible expenses. (Do not complete Section B: Income.) | | | | | | | |
| | If you are entitled to claim any tax offsets, you can list these at Section D: Income tax calculation statement. | | | | | | | |

Do not complete this section if all superannuation interests in the SMSF were supporting superannuation income streams in the retirement phase for the entire year, there was no other income that was assessable, and you have not realised a deferred notional gain. If you are entitled to claim any tax offsets, you can record these at Section D: Income tax calculation statement.

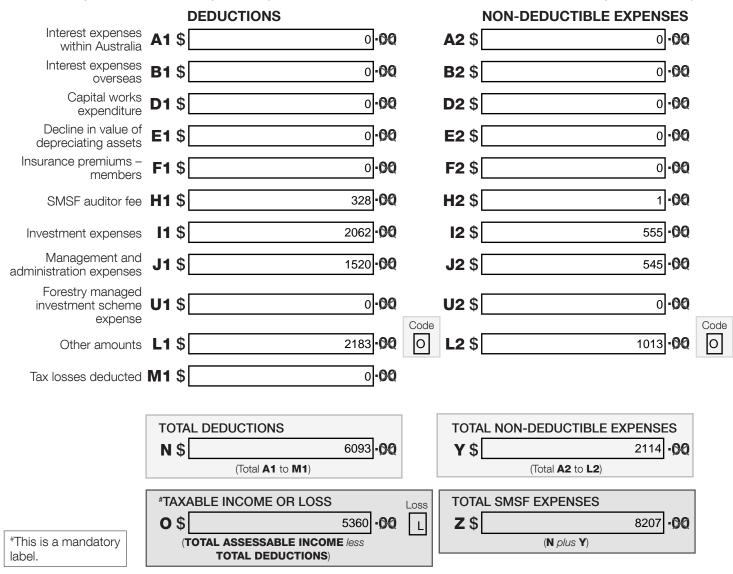
| 11 Income Did you have a capit (CGT) event durin | al gains tax G g the year? | No Yes X | \$10,000 2017 and | I capital loss or total capital gain is gre or you elected to use the transitional C I the deferred notional gain has been n and attach a <i>Capital gains tax (CGT)</i> s | GT relief in ealised, |
|--|-----------------------------------|--|---------------------------------|---|-----------------------|
| | or rollover? | No X Yes | in A \$ | | |
| Net capital gain Gross rent and other leasing and hiring income | | | | 0.00 | |
| | | | | 0 .00 | |
| | | st C \$ | 697 -00 | | |
| Forestry managed investment scheme income | | | | 0 -00 | |
| Gross foreign inc | ome 25 •00 | Net foreign incom | ne D\$ | 25 -00 | Loss |
| Australian franking credits from a New Zealand company | | | | 0.00 | |
| Transfers from foreign funds | | | | 0 .00 | Number |
| Gross payments where ABN not quoted | | | | •00 | |
| Calculation of assessable contributions Gross distribution Assessable employer contributions from partnerships | | | n It | ·00 | Loss |
| R1 \$ 0-90 plus Assessable personal contributions R2 \$ 0-90 plus **No-TFN-quoted contributions R3 \$ 0-90 (an amount must be included even if it is zero) | | *Unfranked divider amou | ^{id} .1.\$ | 0.00 | |
| | | *Franked divider | ^{id} K \$ | 0 .00 | |
| | | amou *Dividend frankir | | 0.00 | |
| | | crea *Gross tru | | 1-00 | Code P |
| less Transfer of liability to life insurance | | | | | |
| company or PS | - 00 | Assessab contributior (R1 plus F plus R3 less R | | 0 00 | |
| Calculation of non-arm's least the second se | | *Other incom | · L | 10 -00 | Code |
| plus *Net non-arm's length trust distributions U2 \$ 0-00 | | | T | 0 .00 | |
| plus *Net other non-arm's ler | ngth income 0 -00 | Net non-arm length incom (subject to 45% tax rat (U1 plus U2 plus U | 's ⊫e ⊖) U\$ 3) | 0 -00 | |
| [#] This is a mandatory label. | | GROSS INCOM (Sum of labels A to l | | 733 -00 | Loss |
| *If an amount is entered at this label, | Exempt cu | irrent pension incom | ne Y \$ | 0 -00 | |
| to ensure the correct tax treatment has TOTAL ASSESSABLE INCOME (W less Y) V \$ | | | | 733 -00 | Loss |

been applied.

Section C: Deductions and non-deductible expenses

12 Deductions and non-deductible expenses

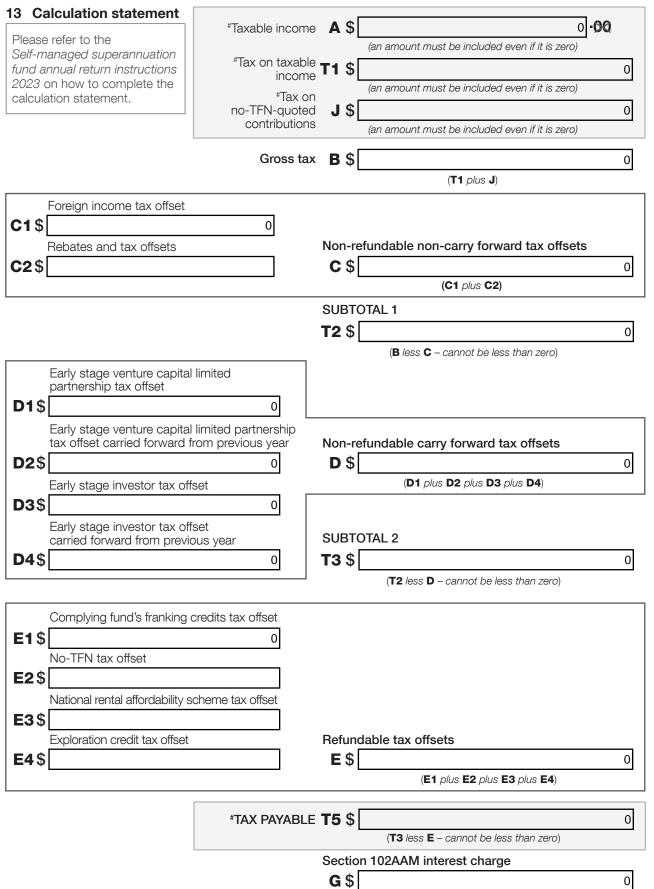
Under 'Deductions' list all expenses and allowances you are entitled to claim a deduction for. Under 'Non-deductible expenses', list all other expenses or normally allowable deductions that you cannot claim as a deduction (for example, all expenses related to exempt current pension income should be recorded in the 'Non-deductible expenses' column).



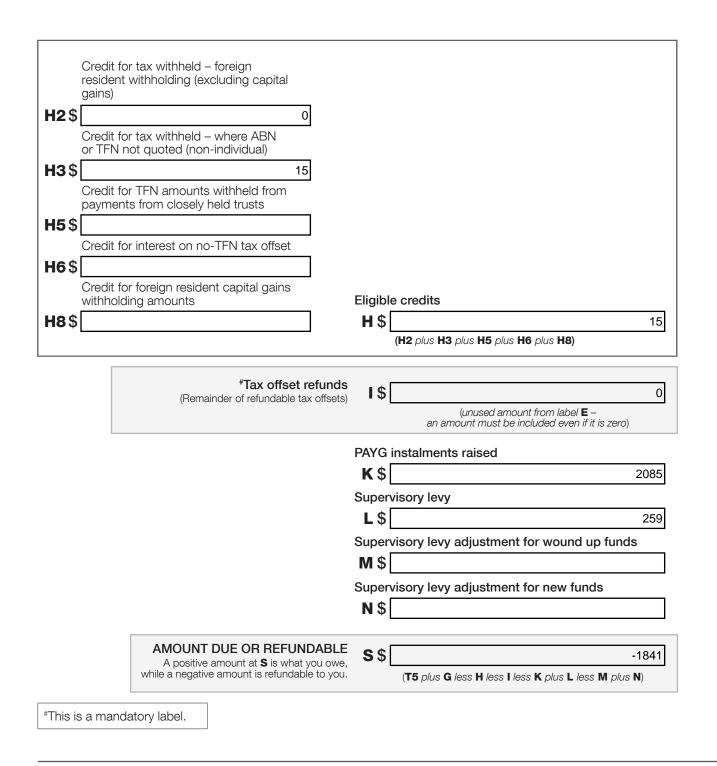
Section D: Income tax calculation statement

#Important:

Section B label R3, Section C label O and Section D labels A,T1, J, T5 and I are mandatory. If you leave these labels blank, you will have specified a zero amount.




1000%+' \$' MS



Section E: Losses

14 Losses

If total loss is greater than \$100,000, complete and attach a *Losses schedule 2023*. Tax losses carried forward to later income years Net capital losses carried forward to later income years



Section F: Member information

MEMBER 1

| Title: MR | | | | | |
|---|---------------------------------------|-------------------------|---|---------------------------|------|
| Family name | | | | | |
| Brown | | | | | |
| First given name | Other given r | names | | | |
| Erich | John | | | | |
| Member's TFN See the Privacy note in the Declaration. | | | Date of birth | Day Month 24/01/1954 | Year |
| Contributions OPENING ACCOU | | Ť | formation | 324628.11 | |
| Refer to instructions for completing these labe | | H \$ | from primary residen | je disposal 0 | |
| Employer contributions A \$ ABN of principal employer A1 | 0 | | late _{Day Month} | ion fund amount | |
| Personal contributions | | | essable foreign supera | 0 nnuation fund amount | |
| CGT small business retirement exemption | 29014 | J \$_ Transfer f | rom reserve: assessat | 0 ble amount | |
| C \$ CGT small business 15-year exemption amo | aunt | K \$ Transfer f | rom reserve: non-asse | 0 essable amount | |
| D \$ Personal injury election | 0 | L \$[| ions from non-comply | 0 | |
| E \$ Spouse and child contributions | 0 | and previ | ously non-complying f | iunds | |
| F \$ | 0 | Any other (including | ^r contributions Super Co-contributio me Super Amounts) | ns and | |
| Other third party contributions G | | Low Inco | me Super Amounts) | 575.65 | |
| TOTAL CONTRIBUTIONS | | f labels A to | 2958 ס M) | 9.65 | |
| Other transactions Allo | cated earnings or losses | | | 21726.06 | Loss |
| Accumulation phase account balance 134564.50 | Inward rollovers and transfers | P \$ | | 0 | |
| Retirement phase account balance – Non CDBIS | Outward rollovers and transfers | Q \$ | | 0 | Cada |
| S2 \$ 165398.29 | Lump Sum payments | R1 \$[| | | |
| Retirement phase account balance – CDBIS S3 \$ 0 | Income stream | R2 \$[| | 75981.03 | Code |
| | payments | | | | |
| 0 TRIS Count CLOSING ACCO | | = S \$_ | (S1 plus S2 plus | 299962.79 S3) | |
| Accumulation | on phase value | X1 \$[| | | |
| | ent phase value | | | | |
| Outstanding li borrowing arrang | mited recourse Jement amount | Y \$[| | | |

1000%+' \$' MS

Fund's tax file number (TFN)

| Μ | EN | ИB | ER | 2 |
|---|----|----|----|---|
| | | | | |

| Title: MRS | | | | |
|--|---|---|-----------|----------------|
| Family name | | | | |
| Brown | | | | |
| First given name | Other given names | | | |
| Maria | | Day | Month | Year |
| Member's TFN | | Date of birth 22/09/ | | ieai |
| See the Privacy note in the Declaration. | | | | |
| | | | | |
| Contributions OPENING ACCOU | NI BALANCE 5 | | 571657.14 | |
| | Drocodo from r | ariman (radidanaa dianaaal | | |
| Refer to instructions for completing these labeled | H \$ | orimary residence disposal | 0 | |
| Employer contributions | Ť | | | |
| A \$ 0 | Receipt date | Day Month Yea | · | |
| ABN of principal employer | L | an automation fund area | t | |
| A1 | | gn superannuation fund amo | | |
| Personal contributions | | fa | | |
| B \$ 0 | J \$ | foreign superannuation fund | | |
| CGT small business retirement exemption | - Ŧ | | 0 | |
| C \$ 0 | K \$ | serve: assessable amount | | |
| CGT small business 15-year exemption amount | ··· · · | | 0 | |
| D \$ 0 | L \$ | serve: non-assessable amou | | |
| Personal injury election | · · · · | | 0 | |
| E \$ 0 | and previously n | om non-complying funds ion-complying funds | | |
| Spouse and child contributions | T \$ | | 0 | |
| F \$ 0 | Any other contri | butions | | |
| Other third party contributions | (including Super | Co-contributions and per Amounts) | | |
| G \$ 0 | M \$ | / | 500 | |
| | | | | |
| TOTAL CONTRIBUTIONS N S | \$ | 500 | | |
| | (Sum of labels A to M) | | | |
| | | | Los | SS |
| Other transactions Allo | cated earnings or losses O \$ | | 42703.60 | |
| | Inward | | | _ |
| Accumulation phase account balance | rollovers and P\$ | | 0 | |
| S1 \$ 614860.74 | transfers | | | |
| Retirement phase account balance | Outward rollovers and Q \$ | | 0 | |
| – Non CDBIS | transfers | | Co | de |
| S2 \$ 0 | Lump Sum R1 \$ | | | ĩ |
| Retirement phase account balance | payments | | | _ |
| – CDBIS | | | | de 7 |
| S3 \$ 0 | stream R2 \$ payments | | | |
| | | | | |
| 0 TRIS Count CLOSING ACCO | UNT BALANCE SS | | 614860.74 | |
| | ŢŢŢŢŢŢŢŢŢŢŢŢŢŢŢŢŢŢŢŢŢŢŢŢŢŢŢŢŢŢŢŢŢŢŢŢŢŢ | (S1 plus S2 plus S3) | | |
| | | | | |
| Accumulatio | on phase value X1 \$ | | | |
| | | | J | |
| Retireme | ent phase value X2 \$ | | | |
| Outstanding li | mited recourse | | | |
| borrowing arrang | | | | |

| Section H: A | Assets an | d liabilities |
|--------------|-----------|---------------|
|--------------|-----------|---------------|

| 15 | ASSETS |
|----|--------|
| 1D | ASSEIS |

| 15a | Australian managed investments | Listed trusts | A | \$ | 0 | -00 |
|-----|---|--|---|----|--------|-----|
| | | Unlisted trusts | B | \$ | 867913 | -00 |
| | | Insurance policy | С | \$ | 0 | -00 |
| | Othe | er managed investments | D | \$ | 0 | -00 |
| 15b | Australian direct investments | Cash and term deposits | E | \$ | 44092 | -00 |
| | Limited recourse borrowing arrangements Australian residential real property | Debt securities | F | \$ | 0 | -00 |
| | J1\$ 0.00 | Loans | G | \$ | 0 | -00 |
| | Australian non-residential real property | Listed shares | н | \$ | 2540 | -00 |
| | J2 \$O•OQ Overseas real property | Unlisted shares | | \$ | 0 | -00 |
| | J3 \$ 0-00 Australian shares | Limited recourse porrowing arrangements | J | \$ | 0 | -90 |
| | J4 \$00 | Non-residential real property | K | \$ | 0 | -00 |
| | Overseas shares J5 \$ 0.00 | Residential real property | L | \$ | 0 | -00 |
| | Other | Collectables and personal use assets | | | | -00 |
| | J6 \$00 | | | | | |
| | Property count J7 0 | Other assets | U | ⊅ | 8370 | •9Q |
| 15c | Other investments | Crypto-Currency | N | \$ | 10 | -00 |
| 15d | Overseas direct investments | Overseas shares | Ρ | \$ | 0 | -00 |
| | Overseas non- | -residential real property | Q | \$ | 0 | -00 |
| | Overseas | residential real property | R | \$ | 0 | -00 |
| | Oversea | s managed investments | S | \$ | 0 | -00 |
| | | Other overseas assets | т | \$ | 0 | -00 |
| | TOTAL AUSTRALIAN AND (Sum of labels | | U | \$ | 922925 | -00 |
| 15e | In-house assets Did the fund have a loan to, lease to or investment in, related parties (known as in-house assets) at the end of the income year? | A No 🗙 Yes 🗍 | | \$ | | -00 |

| | Fund | 's tax file number (| TFI | N) ******* | 100 | 0%+' \$' M: |
|-----|--|----------------------|-----|------------|--------|-------------|
| 15f | Limited recourse borrowing arrangements If the fund had an LRBA were the LRBA borrowings from a licensed financial institution? | No Yes | | | | |
| | Did the members or related parties of the fund use personal guarantees or other security for the LRBA? | No Yes | | | | |
| 16 | LIABILITIES | | | | | |
| | Borrowings for limited recourse borrowing arrangements | | | | | |
| | V1 \$00 | | | | | |
| | Permissible temporary borrowings | | | | | |
| | V2 \$00 | | | | | |
| | Other borrowings | Borrowings | V | \$ | 0 | 00 |
| (| Total member closin total of all CLOSING ACCOUNT BALANCE s fror | | w | \$ | 914823 | 00 |
| | | Reserve accounts | Χ | \$ | 0 - | 00 |
| | | Other liabilities | Y | \$ | 8102 - | 00 |
| | | TOTAL LIABILITIES | Z | \$ | 922925 | 00 |

Section I: Taxation of financial arrangements

| 17 | Taxation o | f financial | arrangements | (TOFA) | |
|----|------------|-------------|--------------|--------|--|
|----|------------|-------------|--------------|--------|--|

| H \$ | Total TOFA gains 📕 💲 |
|-------|----------------------|
| I\$00 | Total TOFA losses |
| | |

Section J: Other information

Family trust election status

| If the trust or fund has made, or is making, a family trust election, write the four-digit income year | |
|---|---|
| specified of the election (for example, for the 2022–23 income year, write 2023). | P |

If revoking or varying a family trust election, print **R** for revoke or print **V** for variation, and complete and attach the *Family trust election, revocation or variation 2023.*

Interposed entity election status

If the trust or fund has an existing election, write the earliest income year specified. If the trust or fund is making one or more elections this year, write the earliest income year being specified and complete an *Interposed entity election or revocation 2023* for each election.

If revoking an interposed entity election, print **R**, and complete and attach the *Interposed entity election or revocation 2023*.

| В | | |
|---|--|--|
| | | |
| | | |
| | | |

D

Section K: Declarations

Penalties may be imposed for false or misleading information in addition to penalties relating to any tax shortfalls.

Important

Before making this declaration check to ensure that all income has been disclosed and the annual return, all attached schedules and any additional documents are true and correct in every detail. If you leave labels blank, you will have specified a zero amount or the label was not applicable to you. If you are in doubt about any aspect of the annual return, place all the facts before the ATO.

Privacy

The ATO is authorised by the *Taxation Administration Act 1953* to request the provision of tax file numbers (TFNs). We will use the TFN to identify the entity in our records. It is not an offence not to provide the TFN. However if you do not provide the TFN, the processing of this form may be delayed.

Taxation law authorises the ATO to collect information and disclose it to other government agencies. For information about your privacy go to **ato.gov.au/privacy**

TRUSTEE'S OR DIRECTOR'S DECLARATION:

I declare that, the current trustees and directors have authorised this annual return and it is documented as such in the SMSF's records. I have received a copy of the audit report and are aware of any matters raised therein. The information on this annual return, including any attached schedules and additional documentation is true and correct.

Authorised trustee's, director's or public officer's signature

| | - | Date | Month Year / / |
|---|---|---|---|
| Preferred trustee or director contact det | ails: | Duto | 1 1 |
| Title: MR | | | |
| Family name | | | |
| Brown | | | 7 |
| First given name | Other given names | | |
| Erich | John | | |
| Phone number 13 00392544 Email address | | | |
| | | | |
| Non-individual trustee name (if applicable) | | | |
| EJB SMSF Pty Ltd | | | |
| ABN of non-individual trustee 43265643557 | re and complete this annual return | Hrs |] |
| The Commissioner of Taxation, as Registrar of provide on this annual return to maintain the int | the Australian Business Register, may tegrity of the register. For further inform | r use the ABN and nation, refer to the i | business details which you instructions. |
| TAX AGENT'S DECLARATION: I declare that the <i>Self-managed superannuation fu</i> provided by the trustees, that the trustees have give correct, and that the trustees have authorised me | ven me a declaration stating that the | | |
| Tax agent's signature | | | |
| | | Day Date | Month Year |
| Tax agent's contact details Title: MS Family name | | | |
| Cooper | | | 7 |
| First given name | Other given names | | - |
| Emily | | | |
| Tax agent's practice | | | |
| SMSF Australia | | | |
| Tax agent's phone number | Reference number | Tax a | gent number |
| 13 00392544 | BROWNSF | | 7257 |



| | Brown Superfund Investment Revaluation as at 30 June 2023 | | | | | | | |
|-------------------------|--|---------------|-----------------|-------------|-----------------|---------------------------|--|--|
| Investment | | Price Date | Market Price | Quantity | Market Value | Change in Market Value | | |
| Listed Se | curities Market | | | | | | | |
| BGL | Bellevue Gold Limited (ASX:BGL) | 30 Jun 2023 | 1.27000 | 2,000.00000 | 2,540.00 | 1,030.05 | | |
| BOE | Boss Energy Limited (ASX:BOE) | 30 Jun 2023 | 3.10000 | 0.00000 | 0.00 | 959.95 | | |
| СХМ | Centrex Limited (ASX:CXM) | 30 Jun 2023 | 0.14000 | 0.00000 | 0.00 | 471.12 | | |
| OGC | Oceanagold Corporation (ASX:OGC) | 29 Aug 2022 | 2.20000 | 0.00000 | 0.00 | 489.95 | | |
| QAU | Betashares Gold Bullion ETF - Currency Hedged (ASX:QAU) | 30 Jun 2023 | 16.27000 | 0.00000 | 0.00 | 773.99 | | |
| SLR | Silver Lake Resources Limited (ASX:SLR) | 30 Jun 2023 | 0.96500 | 0.00000 | 0.00 | 546.84 | | |
| SSR | SSR Mining Inc. (ASX:SSR) | 30 Jun 2023 | 20.97000 | 0.00000 | 0.00 | 819.95 | | |
| TUL | Tulla Resources PLC (ASX:TUL) | 22 Jun 2023 | 0.35000 | 0.00000 | 0.00 | 271.31 | | |
| WGX | Westgold Resources Limited (ASX:WGX) | 30 Jun 2023 | 1.44000 | 0.00000 | 0.00 | 2,368.59 | | |
| Listed Se Unlisted I | curities Market Total Market | | | | 2,540.00 | 7,731.75 | | |
| PMAXAGAKA | ⁰¹² 2022 Australian Kangaroo 1 oz Silver Coin | 30 Jun 2023 | 46.80000 | 200.00000 | 9,360.00 | 3,484.00 | | |
| 10OZAU | Perth Mint 10oz Gold Bar | 30 Jun 2023 | 29,145.80000 | 1.00000 | 29,145.80 | 1,586.80 | | |
| 2HALFAU | Perth Mint 2.5oz Gold Bar | 30 Jun 2023 | 7,305.20000 | 3.00000 | 21,915.60 | 1,246.35 | | |
| AGAGAG100 | As Good As Gold 100oz Silver Bar | 30 Jun 2023 | 3,635.00000 | 81.00000 | 294,435.00 | 29,727.00 | | |
| AGAGAU100 | As Good As Gold 100g Gold Bar | 30 Jun 2023 | 9,412.70000 | 10.00000 | 94,127.00 | 7,711.00 | | |
| AGA-XAGAGF | R0 [·] AG Freedom 1 oz Silver Round | 30 Jun 2023 | 34.22000 | 250.00000 | 8,555.00 | (795.00) | | |
| AGA-XAGAGF | PB1 As Good As Gold Premium 1 kilo Silver Bar | 30 Jun 2023 | 1,187.20000 | 155.00000 | 184,016.00 | 29,249.80 | | |
| AGA-XAGAGF | PB1(As Good As Gold Premium 10 oz Silver Bar | 30 Jun 2023 | 396.20000 | 60.00000 | 23,772.00 | 3,090.00 | | |
| AGA-XAUAGB | ³⁰¹ As Good As Gold 1 oz Gold Bar | 30 Jun 2023 | 2,942.10000 | 50.00000 | 147,105.00 | 12,060.00 | | |
| ANKRCOIN | The Ankr token | 30 Jun 2023 | 0.03127 | 0.95942 | 0.03 | (0.01) | | |
| ATOMCOIN | Cosmos | 30 Jun 2023 | 10.52632 | 0.00095 | 0.01 | 0.00 | | |
| CELOCOIN | Celo | 30 Jun 2023 | 0.64904 | 0.58548 | 0.38 | (0.33) | | |
| CTSICOIN | Cartesi | 30 Jun 2023 | 0.21497 | 0.65126 | 0.14 | (0.01) | | |
| ETHEREUM | Ethereum | 30 Jun 2022 | 0.00000 | 0.00000 | 0.00 | 1.07 | | |
| GASCOIN | GAS | 30 Jun 2023 | 3.98761 | 1.01063 | 4.03 | (0.26) | | |
| 20/7/2023 | 10:20:45AM Fund Reference Code: | Page 1 of 3 | | | | | | |

CHECKUS BROWN

Brown Superfund Investment Revaluation as at 30 June 2023

| Investment | | Price Date | Market Price | Quantity | Market Value | Change in Market Value |
|-----------------------|---|---------------|-----------------|-----------|-----------------|---------------------------|
| Unlisted | Market | | | | | |
| GOLD10Z | 1oz Gold Bars | 30 Jun 2023 | 2,942.10000 | 4.00000 | 11,768.40 | 964.80 |
| GOLD5OZ | 5oz Gold Bars | 30 Jun 2023 | 14,610.40000 | 2.00000 | 29,220.80 | 2,401.80 |
| HNTCOIN | Helium | 30 Jun 2023 | 2.16149 | 0.06477 | 0.14 | (0.72) |
| LINK | ChainLink | 30 Jun 2023 | 9.40439 | 0.00957 | 0.09 | 0.83 |
| LPTCOIN | Livepeer | 30 Jun 2023 | 0.00000 | 0.00022 | 0.00 | 2.52 |
| LUNA2 | Terra 2.0 | 30 Jun 2023 | 0.93262 | 1.83354 | 1.71 | (0.45) |
| NEARCOIN | Near Protocol | 30 Jun 2023 | 1.99424 | 0.04513 | 0.09 | (0.12) |
| NMRCOIN | Numeraire | 30 Jun 2023 | 21.33682 | 0.04593 | 0.98 | (0.21) |
| OMGCOIN | OMG Network | 30 Jun 2022 | 0.00000 | 0.00000 | 0.00 | 2.70 |
| PMA-XAGAKA | 1012As Good As Gold 2022 Australian Kangaroo 1 oz Silver Coin | 30 Jun 2023 | 46.80000 | 200.00000 | 9,360.00 | 3,484.00 |
| RENCOIN | Ren | 30 Jun 2023 | 0.08923 | 0.22413 | 0.02 | (0.02) |
| RNDR | Render Network | 30 Jun 2023 | 3.01872 | 0.44721 | 1.35 | 0.99 |
| RUNECOIN | Rune | 30 Jun 2022 | 0.00000 | 0.00000 | 0.00 | 0.40 |
| SANDCOIN | The Sandbox | 30 Jun 2023 | 0.62769 | 0.36642 | 0.23 | (0.30) |
| SKLCOIN | Skale | 30 Jun 2023 | 0.04860 | 0.61729 | 0.03 | (0.01) |
| SOLCOIN | Solana | 30 Jun 2022 | 0.00000 | 0.00000 | 0.00 | 0.68 |
| SSM01 | Sunshine Mint 1 oz Silver Round | 30 Jun 2023 | 34.22000 | 150.00000 | 5,133.00 | (657.00) |
| THETA | Theta | 30 Jun 2023 | 1.06477 | 0.76073 | 0.81 | (0.38) |
| VETCOIN | VeChain Token | 30 Jun 2022 | 0.00000 | 0.00000 | 0.00 | 0.01 |
| VTHO | VeThor | 30 Jun 2023 | 0.00209 | 28.70027 | 0.06 | (0.34) |
| XDCCOIN | XDC Network | 30 Jun 2023 | 0.04551 | 0.87900 | 0.04 | 2.23 |
| XRP | Ripple | 30 Jun 2023 | 0.71614 | 0.74008 | 0.53 | 0.08 |
| ZILCOIN | Zilliqa | 30 Jun 2023 | 0.00000 | 0.01663 | 0.00 | 0.00 |
| ZRXCOIN | Ox | 30 Jun 2023 | 0.31579 | 0.53834 | 0.17 | 6.40 |
| Unlisted | Market Total | | | | 867,924.44 | 93,568.30 |
| Wrap/Pla | tform Market | | | | | |
| IBWRAP | Interactive Brokers (U8477676) | | | 1.00000 | 12.07 | 0.00 |
| Wrap/Pla ⁻ | tform Market Total | | | | 12.07 | 0.00 |

| Brown Superfund Investment Revaluation as at 30 June 2023 | | | | | | |
|--|-------|--------|----------|------------|--------------|--|
| Investment | Price | Market | Quantity | Market | Change in | |
| | Date | Price | - | Value | Market Value | |
| Fund Total | | | | 870,476.51 | 101,300.05 | |



Brown Superfund Investment Income Comparison Report For the period 1 July 2022 to 30 June 2023

| | | Ledge | r Data | | | А | nnouncement | t Data | |
|-----------------|-----------------------|-----------------|-----------------|-----------|----------|-------------------|--------------------|-----------------|-------------|
| Payment Date | Income Type | Total Income | Tax Credits+ | Diff * | Quantity | Held < 45 Days | Amount Per Unit | Total Income | Tax Credits |
| Cash At Ba | ank | | | | | | | | |
| CBAACCEL | ERATOR: CBA Acce | lerator | | | | | | | |
| 01/07/2022 | Interest | 14.44 | 0.00 | | | | | | |
| 01/08/2022 | Interest | 24.12 | 0.00 | | | | | | |
| 01/09/2022 | Interest | 59.96 | 0.00 | | | | | | |
| 01/10/2022 | Interest | 89.52 | 0.00 | | | | | | |
| 01/11/2022 | Interest | 52.37 | 0.00 | | | | | | |
| 01/12/2022 | Interest | 51.55 | 0.00 | | | | | | |
| 01/01/2023 | Interest | 80.98 | 0.00 | | | | | | |
| 01/02/2023 | Interest | 81.31 | 0.00 | | | | | | |
| 01/03/2023 | Interest | 54.62 | 0.00 | | | | | | |
| 01/04/2023 | Interest | 48.81 | 0.00 | | | | | | |
| 01/05/2023 | Interest | 35.77 | 0.00 | | | | | | |
| 01/06/2023 | Interest | 56.23 | 0.00 | | | | | | |
| | | 649.68 | 0.00 | | | | | | |
| CDIA: CBA | Direct Investment Ac | count | | | | | | | |
| 01/10/2022 | Interest | 3.05 | 0.00 | | | | | | |
| 01/11/2022 | Interest | 33.94 | 0.00 | | | | | | |
| 01/12/2022 | Interest | 8.05 | 0.00 | | | | | | |
| 01/03/2023 | Interest | 0.11 | 0.00 | | | | | | |
| 01/04/2023 | Interest | 0.84 | 0.00 | | | | | | |
| 01/05/2023 | Interest | 0.95 | 0.00 | | | | | | |
| 01/06/2023 | Interest | 0.99 | 0.00 | | | | | | |
| | | 47.93 | 0.00 | | | | | | |
| Total | - | 697.61 | 0.00 | | | | | | |
| Shares in I | Listed Companies | | | | | | | | |
| SSR: SSR N | lining Inc. (ASX:SSR) |) | | | | | | | |
| | Foreign Income | 24.76 | 6.20 | * | 250 | 0 | 0.0743 | 24.76 | 6.1 |
| | | 24.76 | 6.20 | | | | - | 24.76 | 6.1 |
| Total | - | 24.76 | 6.20 | | | | - | 24.76 | 6. |
| Total | - | 0.00 | 0.00 | | | | - | 0.00 |) 0.0 |
| Wrap/Platf | orm Assets | | | | | | | | |
| IBWRAP: In | teractive Brokers (U8 | 8477676) | | | | | | | |
| | Distribution | 1.88 | 0.00 | * | | | | | |
| | | 1.88 | 0.00 | | | | - | 0.00 |) 0.0 |
| | | 1.88 | 0.00 | | | | - | 0.00 | |

+Note: Tax Credits refer to franking credits for domestic income and foreign tax credits where the income is foreign in nature.



Brown Superfund

Tax Accounting Reconciliation

For the period 1 July 2022 to 30 June 2023

| Operating Statement Profit vs. Provision for Income | e Tax | 2023 \$ |
|--|---------------|-------------------|
| Benefits Accrued as a Result of Operations before Income Tax | | 18,544.82 |
| <u>ADD:</u> | | |
| Excess Accounting Loss Carried Forward | | 10,793.00 |
| Non-Deductible Expenses | | 1,540.00 |
| Pension Non-deductible Expenses | | 575.69 |
| Pensions Paid | | 75,981.03 |
| Realised Capital Losses | | 29,388.55 |
| LESS: | | |
| Increase in Market Value | | 101,300.05 |
| Carry Forward Accounting Loss | | 10,793.00 |
| Non-Taxable Contributions | | 30,089.65 |
| Rounding | | 0.39 |
| Taxable Income or Loss | - | (5,360.00) |
| | Income Amount | Tax Amount |
| Gross Tax @ 15% for Concessional Income | (5,360.00) | 0.00 |
| Gross Tax @ 45% for Net Non-Arm's Length Income | 0.00 | 0.00 |
| No-TFN Quoted Contributions @ 32% | 0.00 | 0.00 |
| Change in Carried Forward Losses | 5,360.00 | 0.00 |
| Provision for Income Tax | - | 0.00 |

Provision for Income Tax vs. Income Tax Expense

| Provision for Income Tax | 0.00 |
|---|------|
| ADD: Excessive Foreign Tax Credit Writeoff | 6.54 |
| Income Tax Expense | 6.54 |

Provision for Income Tax vs. Income Tax Payable

| Provision for Income Tax | 0.00 |
|---------------------------------------|------------|
| ADD: | |
| Excessive Foreign Tax Credit Writeoff | 6.54 |
| LESS: | |
| Withholding Credits | 15.00 |
| Foreign Tax Credits | 6.54 |
| Income Tax Instalments Paid | 2,085.00 |
| Income Tax Payable (Receivable) | (2,100.00) |

Tax Accounting Reconciliation

For the period 1 July 2022 to 30 June 2023

Exempt Current Pension Income Settings

Pension Exempt % (Actuarial) Pension Exempt % (Expenses) Assets Segregated For Pensions 21.2100% 0.5051% No



| | | | Tax leturn |
|--|--|-------------|---------------|
| Description | Investment Reference | Date | Ref. Amou |
| Income | | <u>Se</u> | ction B |
| Net Capital Gain | | | |
| Gross Capital Gain - Shares & Units - Listed Shares | As Per Investment Disposals CGT Report | 30 Jun 2023 | A 773. |
| Gross Capital Gain - Shares & Units - Other Shares | As Per Investment Disposals CGT Report | 30 Jun 2023 | A 2,399. |
| Gross Capital Gain - Shares & Units - Other Units | As Per Investment Disposals CGT Report | 30 Jun 2023 | A 127. |
| Gross Capital Gain - Other CGT Assets & Other CGT | As Per Investment Disposals CGT Report | 30 Jun 2023 | A 3,149. |
| Eve <mark>nts</mark> Deferred Capital Gain Realised | | 30 Jun 2023 | A 0. |
| Less Capital Losses Applied | | 30 Jun 2023 | A (6,448.0 |
| Less Discount | | 30 Jun 2023 | A 0. |
| Total Net Capital Gain | | | A 0.0 |
| - | | | |
| Total Gross Rent and Other Leasing & Hir | ing income | | В 0.0 |
| Gross Interest Credit Interest | CBAACCELERATOR: CBA Accelerator | 01 Jul 2022 | C 14. |
| Credit Interest | CBAACCELERATOR: CBA Accelerator | 01 Aug 2022 | C 24. |
| Credit Interest | CBAACCELERATOR: CBA Accelerator | 01 Sep 2022 | C 59. |
| Credit Interest | CBAACCELERATOR: CBA Accelerator | 01 Oct 2022 | C 89. |
| Credit Interest | CBAACCELERATOR: CBA Accelerator | 01 Nov 2022 | C 52. |
| Credit Interest | CBAACCELERATOR: CBA Accelerator | 01 Dec 2022 | C 51. |
| Credit Interest | CBAACCELERATOR: CBA Accelerator | 01 Jan 2023 | C 80. |
| Credit Interest | CBAACCELERATOR: CBA Accelerator | 01 Feb 2023 | C 81. |
| Credit Interest | CBAACCELERATOR: CBA Accelerator | 01 Mar 2023 | C 54. |
| Credit Interest | CBAACCELERATOR: CBA Accelerator | 01 Apr 2023 | C 48. |
| Credit Interest | CBAACCELERATOR: CBA Accelerator | 01 May 2023 | C 35. |
| Credit Interest | CBAACCELERATOR: CBA Accelerator | 01 Jun 2023 | C 56. |
| Credit Interest | CDIA: CBA Direct Investment Account | 01 Oct 2022 | С 3. |
| Credit Interest | CDIA: CBA Direct Investment Account | 01 Nov 2022 | C 33. |
| Credit Interest | CDIA: CBA Direct Investment Account | 01 Dec 2022 | C 8. |
| Credit Interest | CDIA: CBA Direct Investment Account | 01 Mar 2023 | С 0. |
| Credit Interest | CDIA: CBA Direct Investment Account | 01 Apr 2023 | С 0. |
| Credit Interest | CDIA: CBA Direct Investment Account | 01 May 2023 | С 0. |
| Credit Interest | CDIA: CBA Direct Investment Account | 01 Jun 2023 | С 0. |
| Less Rounding | | | C (0. |
| Total Gross Interest | | | C 697.0 |
| Total Forestry Managed Investment Scher | ne Income | | X 0.0 |
| Net Foreign Income | | | |
| Distribution - Tax Statement | IBWRAP: Interactive Brokers (U8477676) | 30 Jun 2023 | D 0. |
| SSR USD 0.07, 25% WHT | SSR: SSR Mining Inc. | 07 Sep 2022 | D 24. |
| Less Rounding | | | D (0. |
| Total Net Foreign Income | | | D 25.0 |
| Total Australian Franking Credits from a N | lew Zealand Company | | E 0.0 |

| | | | Tax Return | |
|--|--|----------------------------|---------------|--------------|
| Description | Investment Reference | Date | Ref. | Amount |
| Total Transfers from Foreign Funds | | | F | 0.00 |
| Total Gross Payments where ABN not quoted | | | H | 0.00 |
| Total Gross Distribution from Partnerships | | | | 0.00 |
| - | | | | |
| Total Unfranked Dividend Amount | | | J | 0.00 |
| Total Franked Dividend Amount | | | K | 0.00 |
| Total Dividend Franking Credit | | | L | 0.00 |
| Gross Trust Distributions Distribution - Tax Statement | IDMDAD: Interactive Drokers (19477676) | 30 Jun 2023 | М | 0.00 |
| Distributions | IBWRAP: Interactive Brokers (U8477676) IBWRAP: Interactive Brokers (U8477676) | 30 Jun 2023 | | 1.88 |
| Less Rounding | | 00 0011 2020 | M | (0.88) |
| Total Gross Trust Distributions | | | М | 1.00 |
| Total Assessable Employer Contributions | | | R1 | 0.00 |
| Total Assessable Personal Contributions | | | | |
| | | | R2 | 0.00 |
| Total No-TFN quoted contributions | | | R3 | 0.00 |
| Total Transfer of Liability to life insurance com | npany or PST | | R6 | 0.00 |
| Total Assessable Contributions | | | R | 0.00 |
| Other Income | | | _ | |
| Investment Income | GASCOIN: GAS | 30 Jun 2023 | S | 0.45 |
| Investment Income | LUNA2: Terra 2.0 VTHO: VeThor | 30 Jun 2023 30 Jun 2023 | S S | 6.24 0.11 |
| Investment Income | ZILCOIN: Zilliga | 30 Sep 2022 | | 3.45 |
| Less Rounding | · | | S | (0.25) |
| Total Other Income | | | S | 10.00 |
| Total Assessable Income Due to Changed Tax | Status of Fund | | т | 0.00 |
| Total Net Non-arm's Length Income | | | U | 0.00 |
| - | | | | 0.00 |
| Exempt Current Pension Income Exempt Current Pension Income | Gross Interest | 30 Jun 2023 | Y | (147.00) |
| Exempt Current Pension Income | Net Foreign Income | 30 Jun 2023 | Υ | (5.00) |
| Exempt Current Pension Income | Other Income | 30 Jun 2023 | Υ | (2.00) |
| Exempt Current Pension Income | Written Off Exempt Current Pension Income | 30 Jun 2023 | Y | 154.00 |
| Total Exempt Current Pension Income | | | Υ | 0.00 |
| Total Assessable Income | | | | 733.00 |
| <u>Deductions</u> | | S | Section C | |
| Total Interest Expenses within Australia | | | Α | 0.00 |
| Total Interest Expenses Overseas | | | B | 0.00 |
| Total Capital Works Deductions | | | D | 0.00 |
| Total Deduction for Decline in Value of Deprec | | | | |
| Total Death or Disability Premiums | 2 | | F | 0.00 |
| Total Death Benefit Increase | | | G | 0.00 |
| | | | | 0.00 |

| | | | Tax Return | |
|--|--|----------------------------|---------------|--------------|
| Description | Investment Reference | Date | Ref. | Amount |
| Approved Auditor Fee | | | | |
| Transfer to CBA A/c NetBank SMSF Emily Cooper | | 08 Nov 2022 | Н | 330.00 |
| Less Current Pension Deductions | | 30 Jun 2023 | Н | (1.67) |
| Less Rounding | | | Н | (0.33) |
| Total Approved Auditor Fee | | | н | 328.00 |
| Investment Expenses | | | | |
| Unpaid Payment Fee | CDIA: CBA Direct Investment Account | 20 Sep 2022 | I | 5.00 |
| Unpaid Payment Fee | CDIA: CBA Direct Investment Account | 20 Sep 2022 | I | 5.00 |
| DEFT INSURANCE NetBank BPAY 20362 4054728191701997 Pay insurance | GOLD1OZ: 1oz Gold Bars | 04 Jul 2022 | I | 2,507.78 |
| Interest Paid & Commissions | IBWRAP: Interactive Brokers (U8477676) | 30 Jun 2023 | I | 99.96 |
| Less Current Pension Deductions | | 30 Jun 2023 | 1 | (555.22) |
| Less Rounding | | | I | (0.52) |
| Total Investment Expenses | | | 1 | 2,062.00 |
| Management and Administration Expenses | | | | |
| Transfer to CBA A/c NetBank SMSF Emily Cooper | | 08 Nov 2022 | J | 1,430.00 |
| Transfer to CBA A/c NetBank SMSF Emily Cooper | | 08 Nov 2022 | J | 97.90 |
| Less Current Pension Deductions | | 30 Jun 2023 | J | (7.72) |
| Less Rounding | | | J | (0.18) |
| Total Management and Administration Exp | enses | | J | 1,520.00 |
| Total Forestry Managed Investment Schem | e Deduction | | U | 0.00 |
| Other Deductions | | | | |
| Transfer to xx1951 NetBank Refund expense | | 08 Nov 2022 | L | 2,194.50 |
| Less Current Pension Deductions | | 30 Jun 2023 | L | (11.08) |
| Less Rounding | | | L | (0.42) |
| Total Other Deductions | | | L | 2,183.00 |
| Tax Losses Deducted | | | | |
| Tax Losses Brought Forward | | 30 Jun 2023 | Μ | 10,793.00 |
| Less Net Exempt Income | | 30 Jun 2023 | Μ | 0.00 |
| Less amount greater than (assessable income less deductions) | | 30 Jun 2023 | Μ | (10,793.00) |
| Total Tax Losses Deducted | | | М | 0.00 |
| Total Deductions | | | | 6,093.00 |
| Taxable Income or Loss | | (V - N) | 0 | -5,360.00 |
| Income Tax Calculation Statement | | S | ection D | |
| | | <u> </u> | | |
| Gross Tax Gross Tax @ 15% for Concessional Income | | 30 Jun 2023 | T1 | 0.00 |
| - | | 30 Jun 2023 | T1 | 0.00 |
| Gross Tax @ 45% for Net Non-Arm's Length Income No-TFN Quoted Contributions @ 32% | | 30 Jun 2023 | J | 0.00 |
| Total Gross Tax | | 30 Juli 2023 | | 0.00 |
| | | | | |
| | | | | |
| - | | 20 1 0000 | 01 | 0.04 |
| Credit: Foreign Tax Income Offset Distribution - Tax Statement SSR USD 0.07, 25% WHT | IBWRAP: Interactive Brokers (U8477676) SSR: SSR Mining Inc. | 30 Jun 2023 07 Sep 2022 | C1 C1 | 0.34 6.20 |

| | | | Тах | |
|--|-------------------------------------|----------------------------|----------------|------------|
| | Investment Deference | | Return Ref. | Amount |
| Description Excessive Foreign Tax Credit Written Off | Investment Reference | Date 30 Jun 2023 | C1 | (6.54) |
| · | | 50 Juli 2023 | | |
| Total Credit: Foreign Tax Income Offset | | | C1 | 0.00 |
| Total Credit: Rebates and Tax Offset | | | C2 | 0.00 |
| Rebates and Offsets | | | С | 0.00 |
| SUBTOTAL | | | | 0.00 |
| Total Credit: Refundable Franking Credits | | | E1 | 0.00 |
| Total Credit: No-TFN Tax Offset | | | E2 | 0.00 |
| Total Credit: Refundable National Rental Afford | dability Scheme Tax Offset | | E3 | 0.00 |
| Total Credit: Interest on Early Payments | | | H1 | 0.00 |
| Total Credit: Foreign Resident Withholding | | | H2 | 0.00 |
| Credit: ABN/TFN Not Quoted (Non-Individual) Credit Interest | CDIA: CBA Direct Investment Account | 01 Nov 2022 | H3 | 15.00 |
| Total Credit: ABN/TFN Not Quoted (Non-Individ | dual) | | H3 | 15.00 |
| Total Credit: Interest on No-TFN Tax Offset | | | H6 | 0.00 |
| Total Eligible Credits | | | | 15.00 |
| Net Tax Payable | | | | (15.00) |
| PAYG Instalments Raised | | | | |
| Fund Activity Statement | | 30 Sep 2022 | K | 2,085.00 |
| Total PAYG Instalments Raised | | | K | 2,085.00 |
| Total Supervisory Levy | | | | 259.00 |
| Total Supervisory Levy Adjustment for Wound | Up Funds | | м | 0.00 |
| Total Supervisory Levy Adjustment for New Fu | inds | | N | 0.00 |
| Total Amount Due / (Refundable) | | | | (1,841.00) |



Brown Superfund

| Member's Detail | Opening Balance | | Incre | ases | | | | Decreases | | | Closing Balance |
|--|--------------------|-----------|------------|-----------|-------------|--------|------|-------------|-------------|-------------|--------------------|
| | | Contrib | Tran In | Profit | Ins Proc | Тах | Ехр | Ins Prem | Tran Out | Ben Paid | |
| Mr Erich Brown | | | | | | | | | | | |
| 1 Spinifex Rtt False Bay SA 5601 | | | | | | | | | | | |
| Accumulation Accumulation | 96,918.87 | 29,589.65 | 0.00 | 8,057.08 | 0.00 | (1.10) | 0.00 | 0.00 | 0.00 | 0.00 | 134,564.50 |
| Pension Account Based Pension (40.71% Ta | 227,709.24 | 0.00 | 0.00 | 13,670.08 | 0.00 | 0.00 | 0.00 | 0.00 | 0.00 | (75,981.03) | 165,398.29 |
| — | 324,628.11 | 29,589.65 | 0.00 | 21,727.16 | 0.00 | (1.10) | 0.00 | 0.00 | 0.00 | (75,981.03) | 299,962.79 |
| Mrs Maria Brown | | | | | | | | | | | |
| 1 Spinifex Rtt False Bay SA 5601 | | | | | | | | | | | |
| Accumulation Accumulation | 571,657.14 | 500.00 | 0.00 | 42,709.04 | 0.00 | (5.44) | 0.00 | 0.00 | 0.00 | 0.00 | 614,860.74 |
| — | 571,657.14 | 500.00 | 0.00 | 42,709.04 | 0.00 | (5.44) | 0.00 | 0.00 | 0.00 | 0.00 | 614,860.74 |
| — | 896,285.25 | 30,089.65 | 0.00 | 64,436.20 | 0.00 | (6.54) | 0.00 | 0.00 | 0.00 | (75,981.03) | 914,823.53 |

Members Summary Report - For the period 1/07/2022 to 30/06/2023



Brown Superfund Investment Summary as at 30 June 2023 Units Unrealised Portfolio Average Market Market Accounting Investment Accounting Weight Cost Price Value Cost Accounting Gain/(Loss) Price (%) (%) Gain/(Loss) Bank CBA Accelerator 40,775.10 40,775.10 4.46% **CBA Direct Investment Account** 3,317.58 3,317.58 0.36% Coinspot Cash Account 0.02 0.02 - % 44,092.70 44,092.70 4.82% Listed Securities Market Bellevue Gold Limited (ASX:BGL) 2,000.00000 0.7550 1.2700 1,509.95 2,540.00 1,030.05 68.22% 0.28% 1,030.05 1,509.95 2,540.00 68.22% 0.28%

Brown Superfund

Investment Summary as at 30 June 2023

| vestment | Units | Average Cost Price | Market Price | Accounting Cost | Market Value | Unrealised Accounting Gain/(Loss) | Accounting Gain/(Loss) (%) | Portfolio Weight (%) |
|--|-----------|--------------------------|-----------------|--------------------|-----------------|---|----------------------------------|----------------------------|
| nlisted Market | | | | | | | | |
| 2022 Australian Kangaroo 1 oz Silver Coin | 200.00000 | 40.4000 | 46.8000 | 8,080.00 | 9,360.00 | 1,280.00 | 15.84% | 1.02% |
| Perth Mint 10oz Gold Bar | 1.00000 | 16,095.6600 | 29,145.8000 | 16,095.66 | 29,145.80 | 13,050.14 | 81.08% | 3.19% |
| Perth Mint 2.5oz Gold Bar | 3.00000 | 3,948.3500 | 7,305.2000 | 11,845.05 | 21,915.60 | 10,070.55 | 85.02% | 2.40% |
| As Good As Gold 100oz Silver Bar | 81.00000 | 3,510.3462 | 3,635.0000 | 284,338.04 | 294,435.00 | 10,096.96 | 3.55% | 32.19% |
| As Good As Gold 100g Gold Bar | 10.00000 | 7,703.7000 | 9,412.7000 | 77,037.00 | 94,127.00 | 17,090.00 | 22.18% | 10.29% |
| AG Freedom 1 oz Silver Round | 250.00000 | 37.4000 | 34.2200 | 9,350.00 | 8,555.00 | (795.00) | (8.50)% | 0.94% |
| As Good As Gold Premium 1 kilo Silver Bar | 155.00000 | 1,094.5419 | 1,187.2000 | 169,654.00 | 184,016.00 | 14,362.00 | 8.47% | 20.12% |
| As Good As Gold Premium 10 oz Silver Bar | 60.00000 | 344.7000 | 396.2000 | 20,682.00 | 23,772.00 | 3,090.00 | 14.94% | 2.60% |
| As Good As Gold 1 oz Gold Bar | 50.00000 | 2,663.0000 | 2,942.1000 | 133,150.00 | 147,105.00 | 13,955.00 | 10.48% | 16.08% |
| The Ankr token | 0.95942 | 0.1876 | 0.0313 | 0.18 | 0.03 | (0.15) | (83.33)% | - % |
| Cosmos | 0.00095 | 42.1053 | 10.5263 | 0.04 | 0.01 | (0.03) | (75.00)% | - % |
| Celo | 0.58548 | 4.6628 | 0.6490 | 2.73 | 0.38 | (2.35) | (86.08)% | - % |
| Cartesi | 0.65126 | 0.2303 | 0.2150 | 0.15 | 0.14 | (0.01) | (6.67)% | - % |
| GAS | 1.01063 | 4.2449 | 3.9876 | 4.29 | 4.03 | (0.26) | (6.06)% | - % |
| 1oz Gold Bars | 4.00000 | 1,623.0650 | 2,942.1000 | 6,492.26 | 11,768.40 | 5,276.14 | 81.27% | 1.29% |
| 5oz Gold Bars | 2.00000 | 7,861.7000 | 14,610.4000 | 15,723.40 | 29,220.80 | 13,497.40 | 85.84% | 3.20% |
| Helium | 0.06477 | 20.2254 | 2.1615 | 1.31 | 0.14 | (1.17) | (89.31)% | - % |
| ChainLink | 0.00957 | 12.5392 | 9.4044 | 0.12 | 0.09 | (0.03) | (25.00)% | - % |
| Livepeer | 0.00022 | 45.4545 | 0.0000 | 0.01 | 0.00 | (0.01) | (100.00)% | - % |
| Terra 2.0 | 1.83354 | 1.1780 | 0.9326 | 2.16 | 1.71 | (0.45) | (20.83)% | - % |
| Near Protocol | 0.04513 | 19.4992 | 1.9942 | 0.88 | 0.09 | (0.79) | (89.77)% | - % |
| Numeraire | 0.04593 | 25.9090 | 21.3368 | 1.19 | 0.98 | (0.21) | (17.65)% | - % |
| As Good As Gold 2022 Australian Kangaroo 1 oz Silver Coin | 200.00000 | 38.7500 | 46.8000 | 7,750.00 | 9,360.00 | 1,610.00 | 20.77% | 1.02% |
| Ren | 0.22413 | 0.5354 | 0.0892 | 0.12 | 0.02 | (0.10) | (83.33)% | - % |
| Render Network | 0.44721 | 0.8050 | 3.0187 | 0.36 | 1.35 | 0.99 | 275.00% | - % |
| The Sandbox | 0.36642 | 4.2028 | 0.6277 | 1.54 | 0.23 | (1.31) | (85.06)% | - % |
| Skale | 0.61729 | 0.3078 | 0.0486 | 0.19 | 0.03 | (0.16) | (84.21)% | - % |
| Sunshine Mint 1 oz Silver Round | 150.00000 | 41.5100 | 34.2200 | 6,226.50 | 5,133.00 | (1,093.50) | (17.56)% | 0.56% |

Brown Superfund

Investment Summary as at 30 June 2023

| Investment | Units | Average Cost Price | Market Price | Accounting Cost | Market Value | Unrealised Accounting Gain/(Loss) | Accounting Gain/(Loss) (%) | Portfolio Weight (%) |
|--------------------------------|----------|--------------------------|-----------------|--------------------|-----------------|---|----------------------------------|----------------------------|
| Unlisted Market | | | | | | | | |
| Theta | 0.76073 | 1.5643 | 1.0648 | 1.19 | 0.81 | (0.38) | (31.93)% | - % |
| VeThor | 28.70027 | 0.0021 | 0.0021 | 0.06 | 0.06 | 0.00 | 0.00% | - % |
| XDC Network | 0.87900 | 0.0910 | 0.0455 | 0.08 | 0.04 | (0.04) | (50.00)% | - % |
| Ripple | 0.74008 | 0.6080 | 0.7161 | 0.45 | 0.53 | 0.08 | 17.78% | - % |
| Zilliqa | 0.01663 | 0.0000 | 0.0000 | 0.00 | 0.00 | 0.00 | 0.00% | - % |
| Ox | 0.53834 | 0.4644 | 0.3158 | 0.25 | 0.17 | (0.08) | (32.00)% | - % |
| | | | | 766,441.21 | 867,924.44 | 101,483.23 | 13.24% | 94.90% |
| Wrap/Platform Market | | | | | | | | |
| Interactive Brokers (U8477676) | | 0.0000 | 0.0000 | 12.07 | 12.07 | 0.00 | 0.00% | - % |
| | | | | 12.07 | 12.07 | 0.00 | 0.00% | - % |
| | | | _ | 812,055.93 | 914,569.21 | 102,513.28 | 12.62% | 100.00% |

The accounting cost is the original cost base adjusted by any subsequent capital call/improvement or capital return transactions. In many cases, it is not the same as the adjusted or reduced cost base, or the reset cost base resulting from the CGT relief. To view the tax cost base and unrealised gain/(loss) for tax purposes refer to the Unrealised Capital Gains Report or change the report parameter to tax cost base.



Brown Superfund Investment Income Summary For the period 1 July 2022 to 30 June 2023

| | | | Add | | | | Less | | | Taxable Income | Indexed Capital | Discounted Capital | Other Capital | CGT Concession |
|---------------------------|--|---------------------|--------------------|----------------|-------------|---------------|-----------------|---------------------------------|------|---------------------------------|--------------------|-----------------------|------------------|-------------------|
| | Total Income | Franking Credits | Foreign Credits | TFN Credits | Tax Free | Tax Exempt | Tax Deferred | Distributed Capital Gains | GST | (excluding Capital Gains) | Gains * | Gains * | Gains * | Amount * |
| Bank CBA Accelera | ator | | | | | | | | | | | | | |
| | 649.68 | 0.00 | 0.00 | 0.00 | 0.00 | 0.00 | 0.00 | 0.00 | 0.00 | 649.68 | 0.00 | 0.00 | 0.00 | 0.00 |
| CBA Direct In | vestment Account | | | | | | | | | | | | | |
| | 32.93 | 0.00 | 0.00 | 15.00 | 0.00 | 0.00 | 0.00 | 0.00 | 0.00 | 47.93 | 0.00 | 0.00 | 0.00 | 0.00 |
| | 682.61 | 0.00 | 0.00 | 15.00 | 0.00 | 0.00 | 0.00 | 0.00 | 0.00 | 697.61 | 0.00 | 0.00 | 0.00 | 0.00 |
| | urities Market nc. (ASX:SSR) | | | | | | | | | | | | | |
| | 18.56 | 0.00 | 6.20 | 0.00 | 0.00 | 0.00 | 0.00 | 0.00 | 0.00 | 24.76 | 0.00 | 0.00 | 0.00 | 0.00 |
| | 18.56 | 0.00 | 6.20 | 0.00 | 0.00 | 0.00 | 0.00 | 0.00 | 0.00 | 24.76 | 0.00 | 0.00 | 0.00 | 0.00 |
| Unlisted Ma GAS | arket | | | | | | | | | | | | | |
| | 0.45 | 0.00 | 0.00 | 0.00 | 0.00 | 0.00 | 0.00 | 0.00 | 0.00 | 0.45 | 0.00 | 0.00 | 0.00 | 0.00 |
| Terra 2.0 | | | | | | | | | | | | | | |
| | 6.24 | 0.00 | 0.00 | 0.00 | 0.00 | 0.00 | 0.00 | 0.00 | 0.00 | 6.24 | 0.00 | 0.00 | 0.00 | 0.00 |
| VeThor | | | | | | | | | | | | | | |
| | 0.11 | 0.00 | 0.00 | 0.00 | 0.00 | 0.00 | 0.00 | 0.00 | 0.00 | 0.11 | 0.00 | 0.00 | 0.00 | 0.00 |
| Zilliqa | | | | | | | | | | | | | | |
| | 3.45 | 0.00 | 0.00 | 0.00 | 0.00 | 0.00 | 0.00 | 0.00 | 0.00 | 3.45 | 0.00 | 0.00 | 0.00 | 0.00 |
| | 10.25 | 0.00 | 0.00 | 0.00 | 0.00 | 0.00 | 0.00 | 0.00 | 0.00 | 10.25 | 0.00 | 0.00 | 0.00 | 0.00 |

Wrap/Platform Market

Interactive Brokers (U8477676)

Brown Superfund Investment Income Summary For the period 1 July 2022 to 30 June 2023

| | | Add | | | | Less | | | Taxable Income | Indexed Capital | Discounted Capital | Other Capital | CGT Concession |
|-----------------|---------------------|--------------------|----------------|----------|---------|-------------------|---------------------------------|------|---------------------------------|--------------------|-----------------------|------------------|-------------------|
| Total Income | Franking Credits | Foreign Credits | TFN Credits | Ta Fr | | Tax t Deferred | Distributed Capital Gains | GST | (excluding Capital Gains) | Gains * | Gains * | Gains * | Amount * |
| 1.88 | 0.00 | 0.34 | 0.00 | 0 | 0.0 | 0.00 | 0.00 | 0.00 | 2.22 | 0.00 | 0.00 | 0.00 | 0.00 |
| 1.88 | 0.00 | 0.34 | 0.00 | 0 | 0.0 | 0.00 | 0.00 | 0.00 | 2.22 | 0.00 | 0.00 | 0.00 | 0.00 |
| 713.30 | 0.00 | 6.54 | 15.00 | 0 | 0.0 0.0 | 0.00 | 0.00 | 0.00 | 734.84 | 0.00 | 0.00 | 0.00 | 0.00 |

* Distributed capital gains components correspond to the cash amount received. You should refer to Realised Capital Gains or Distribution Reconciliation Reports for tax and capital gain reporting purpose.



Brown Superfund Distribution Reconciliation Report For the period 1 July 2022 to 30 June 2023

| | A | ustralian Inco | me | Oti | ner Non-Asse | ssable Amoun | ts | Foreign | Income | | Capital G | Bains | | AMIT | Gross Distr | ribution |
|---------------------|---------------|---------------------|-------------------|---------------|--------------|-----------------|--------------------|----------------------|---------------------------|--------------------------------|-----------------------------|-----------------------------|---------------------------|---|-------------|----------|
| Net Distribution | NPP Income | Franking Credits | Witholding Tax | Tax Exempt | Tax Free | Tax Deferred | Capital Returns | Assesable Amounts | Foreign Tax Credits | Discounted Capital Gains | CGT Concession Amount | Indexed Capital Gains | Other Capital Gains | Net Cost Base Increase/ (Decrease) | Accounting | Tax |
| Wrap/Platform | n Market | | | | | | | | | | | | | | | |
| Interactive B | rokers (U8477 | 676) | | | | | | | | | | | | | | |
| 1.88 | 1.88 | 0.00 | 0.00 | 0.00 | 0.00 | 0.00 | 0.00 | 0.00 | 0.34 | 0.00 | 0.00 | 0.00 | 0.00 | 0.00 | 2.22 | 1.88 |
| 1.88 | 1.88 | 0.00 | 0.00 | 0.00 | 0.00 | 0.00 | 0.00 | 0.00 | 0.34 | 0.00 | 0.00 | 0.00 | 0.00 | 0.00 | 2.22 | 1.88 |
| 1.88 | 1.88 | 0.00 | 0.00 | 0.00 | 0.00 | 0.00 | 0.00 | 0.00 | 0.34 | 0.00 | 0.00 | 0.00 | 0.00 | 0.00 | 2.22 | 1.88 |

Reconciliation

| | A | ustralian Income | Oti | her Non-Ass | essable Amounts | Foreign | Income | | Capital G | ains | | | Gross Distr | ibution |
|-------------------|----------------|---------------------|---------------|-------------|-----------------|----------------------|---------------------------|---------------------------|-----------------------------|-----------------------------|---------------------------|---|-------------|---------|
| | NPP Income | Franking Credits | Tax Exempt | Tax Free | Tax Deferred | Assesable Amounts | Foreign Tax Credits | Disc. Capital Gains | CGT Concession Amount | Indexed Capital Gains | Other Capital Gains | A | ccounting | Tax |
| Gross Accounting | g Distribution | | | | | | | | | | | | | |
| | 1.88 | - | - | - | - | - | 0.34 | - | - | - | - | | 2.22 | - |
| Gross Tax Distrit | bution | | | | | | | | | | | | | |
| | 1.88 | - | - | - | - | - | - | - | - | - | - | | - | 1.88 |
| Net Foreign Inco | ome | | | | | | | | | | | | | |
| | - | - | - | - | - | - | 0.34 | - | - | - | - | | - | 0.34 |
| Net Distributed C | Capital Gain | | | | | | | | | | | | | |
| | - | - | - | - | - | - | - | - | N/A | - | - | | - | - |



Brown Superfund

Realised Capital Gains For the period from 1 July 2022 to 30 June 2023

| | | Acco | ounting Treat | ment | | | | Taxatio | on Treatment | | | |
|--------------------|----------------------|-----------------|------------------|------------|---------------|-----------|-------------|------------|--------------|------------|----------|--------------|
| | Quantity | Proceeds | Excess | Original | Accounting | Cost Base | Calculation | | Capital G | ains Calcu | lation | |
| | | | Tax Value* | Cost | Profit/(Loss) | Adjusted | Reduced | Indexation | Discounted | Other | Deferred | Capital Loss |
| Listed Securities | Market | | | | | | | | | | | |
| Betashares Crude | Oil Index Etf-Currer | ncy Hedged (Syn | thetic) (ASX:OOC |)) | | | | | | | | |
| 15/09/2022 Sale | 1,000.00 | 6,030.05 | | 6,329.95 | (299.90) | | 6,329.95 | | | | | 299.90 |
| | 1,000.00 | 6,030.05 | | 6,329.95 | (299.90) | | 6,329.95 | | | | 0.00 | 299.90 |
| Betashares Gold B | ullion ETF - Curren | cy Hedged (ASX | :QAU) | | | | | | | | | |
| 15/09/2022 Sale | 400.00 | 5,878.05 | | 7,133.99 | (1,255.94) | | 7,480.90 | | | | | 1,602.85 |
| | 400.00 | 5,878.05 | | 7,133.99 | (1,255.94) | | 7,480.90 | | | | 0.00 | 1,602.85 |
| Boss Energy Limit | ed (ASX:BOE) | | | | | | | | | | | |
| 26/09/2022 Sale | 3,000.00 | 7,030.05 | | 6,269.95 | 760.10 | 6,269.95 | | | | 760.10 | | |
| | 3,000.00 | 7,030.05 | | 6,269.95 | 760.10 | 6,269.95 | | | | 760.10 | 0.00 | |
| Centrex Limited (A | SX:CXM) | | | | | | | | | | | |
| 14/09/2022 Sale | 29,411.00 | 4,896.39 | | 4,882.77 | 13.62 | 4,882.77 | | | | 13.62 | | |
| | 29,411.00 | 4,896.39 | | 4,882.77 | 13.62 | 4,882.77 | | | | 13.62 | 0.00 | |
| Costa Group Holdi | ngs Limited (ASX:C | GC) | | | | | | | | | | |
| 22/07/2022 Sale | 2,000.00 | 5,100.05 | | 5,129.95 | (29.90) | | 5,129.95 | | | | | 29.90 |
| | 2,000.00 | 5,100.05 | | 5,129.95 | (29.90) | | 5,129.95 | | | | 0.00 | 29.90 |
| Global X Ultra Sho | rt Nasdaq 100 Hedg | e Fund (ASX:SN | IAS) | | | | | | | | | |
| 15/09/2022 Sale | 1,000.00 | 4,580.05 | | 5,229.95 | (649.90) | | 5,229.95 | | | | | 649.90 |
| | 1,000.00 | 4,580.05 | | 5,229.95 | (649.90) | | 5,229.95 | | | | 0.00 | 649.90 |
| Oceanagold Corpo | ration (ASX:OGC) | | | | | | | | | | | |
| 15/08/2022 Sale | 2,000.00 | 4,730.05 | | 6,009.95 | (1,279.90) | | 6,009.95 | | | | | 1,279.90 |
| | 2,000.00 | 4,730.05 | | 6,009.95 | (1,279.90) | | 6,009.95 | | | | 0.00 | 1,279.90 |
| Paladin Energy Lin | nited (ASX:PDN) | | | | | | | | | | | |
| 23/09/2022 Sale | 1,000.00 | 787.50 | | 988.00 | (200.50) | | 988.00 | | | | | 200.50 |
| | 1,000.00 | 787.50 | | 988.00 | (200.50) | | 988.00 | | | | 0.00 | 200.50 |

| | | Acco | ounting Treat | ment | | | | Taxatio | n Treatment | | | |
|--------------------|--------------------|-----------|---------------|-----------|---------------|-----------|-------------|------------|-------------|------------|----------|--------------|
| | Quantity | Proceeds | Excess | Original | Accounting | Cost Base | Calculation | | Capital G | ains Calcu | lation | |
| | | | Tax Value* | Cost | Profit/(Loss) | Adjusted | Reduced | Indexation | Discounted | Other | Deferred | Capital Loss |
| Listed Securities | Market | | | | | | | | | | | |
| Regis Resources L | imited (ASX:RRL) | | | | | | | | | | | |
| 30/08/2022 Sale | 2,500.00 | 3,720.05 | | 3,824.96 | (104.91) | | 3,824.96 | | | | | 104.91 |
| 15/09/2022 Sale | 500.00 | 757.63 | | 764.99 | (7.36) | | 764.99 | | | | | 7.36 |
| | 3,000.00 | 4,477.68 | | 4,589.95 | (112.27) | | 4,589.95 | | | | 0.00 | 112.27 |
| Silver Lake Resour | ces Limited (ASX:S | SLR) | | | | | | | | | | |
| 30/08/2022 Sale | 1,500.00 | 1,890.05 | | 2,219.67 | (329.62) | | 2,219.67 | | | | | 329.62 |
| 15/09/2022 Sale | 527.00 | 612.99 | | 779.84 | (166.85) | | 779.84 | | | | | 166.85 |
| | 2,027.00 | 2,503.04 | | 2,999.51 | (496.47) | | 2,999.51 | | | | 0.00 | 496.47 |
| SSR Mining Inc. (A | SX:SSR) | | | | | | | | | | | |
| 30/08/2022 Sale | 5.00 | 72.55 | | 139.10 | (66.55) | | 139.10 | | | | | 66.55 |
| 08/09/2022 Sale | 220.00 | 4,514.40 | | 6,120.36 | (1,605.96) | | 6,120.36 | | | | | 1,605.96 |
| 14/09/2022 Sale | 25.00 | 482.15 | | 695.49 | (213.34) | | 695.49 | | | | | 213.34 |
| | 250.00 | 5,069.10 | | 6,954.95 | (1,885.85) | | 6,954.95 | | | | 0.00 | 1,885.85 |
| Tulla Resources Pl | .C (ASX:TUL) | | | | | | | | | | | |
| 30/08/2022 Sale | 1,480.00 | 739.65 | | 864.83 | (125.18) | | 864.83 | | | | | 125.18 |
| 31/08/2022 Sale | 3,047.00 | 1,584.44 | | 1,780.49 | (196.05) | | 1,780.49 | | | | | 196.05 |
| 01/09/2022 Sale | 67.00 | 34.84 | | 39.15 | (4.31) | | 39.15 | | | | | 4.31 |
| 06/09/2022 Sale | 1,302.00 | 677.04 | | 760.82 | (83.78) | | 760.82 | | | | | 83.78 |
| 15/09/2022 Sale | 1,000.00 | 463.88 | | 584.34 | (120.46) | | 584.34 | | | | | 120.46 |
| | 6,896.00 | 3,499.85 | | 4,029.63 | (529.78) | | 4,029.63 | | | | 0.00 | 529.78 |
| Vaneck Australian | Resources ETF (A | SX:MVR) | | | | | | | | | | |
| 26/09/2022 Sale | 250.00 | 7,975.05 | | 8,279.95 | (304.90) | | 8,279.95 | | | | | 304.90 |
| | 250.00 | 7,975.05 | | 8,279.95 | (304.90) | | 8,279.95 | | | | 0.00 | 304.90 |
| Westgold Resource | es Limited (ASX:W | GX) | | | | | | | | | | |
| 26/08/2022 Sale | 2,000.00 | 1,970.05 | | 4,738.59 | (2,768.54) | | 4,738.59 | | | | | 2,768.54 |
| 31/08/2022 Sale | 2,800.00 | 2,574.05 | | 3,184.96 | (610.91) | | 3,184.96 | | | | | 610.91 |
| 14/09/2022 Sale | 1,200.00 | 990.05 | | 1,364.99 | (374.94) | | 1,364.99 | | | | | 374.94 |
| | 6,000.00 | 5,534.15 | | 9,288.54 | (3,754.39) | | 9,288.54 | | | | 0.00 | 3,754.39 |
| Listed Securities | Market Total | 68,091.06 | | 78,117.04 | (10,025.98) | 11,152.72 | 67,311.23 | | | 773.72 | 0.00 | 11,146.61 |

| | | Acco | ounting Treatr | nent | | | | Taxatio | on Treatment | | | |
|-----------------|-----------|----------|----------------|-----------|---------------|-----------|-------------|------------|--------------|------------|----------|--------------|
| | Quantity | Proceeds | Excess | Original | Accounting | Cost Base | Calculation | | Capital G | ains Calcu | lation | |
| | | | Tax Value* | Cost | Profit/(Loss) | Adjusted | Reduced | Indexation | Discounted | Other | Deferred | Capital Loss |
| Unlisted Market | | | | | | | | | | | | |
| AAVECOIN | | | | | | | | | | | | |
| 23/04/2023 Sale | 0.45 | 46.92 | | 50.00 | (3.08) | | 50.00 | | | | | 3.08 |
| | 0.45 | 46.92 | | 50.00 | (3.08) | | 50.00 | | | | 0.00 | 3.08 |
| Algorand | | | | | | | | | | | | |
| 12/11/2022 Sale | 6,431.80 | 2,800.91 | | 3,900.00 | (1,099.09) | | 3,900.00 | | | | | 1,099.09 |
| | 6,431.80 | 2,800.91 | | 3,900.00 | (1,099.09) | | 3,900.00 | | | | 0.00 | 1,099.09 |
| Cardano | | | | | | | | | | | | |
| 29/08/2022 Sale | 1,274.90 | 796.81 | | 1,000.00 | (203.19) | | 1,000.00 | | | | | 203.19 |
| 19/09/2022 Sale | 3,778.14 | 2,507.05 | | 2,670.03 | (162.98) | | 2,670.03 | | | | | 162.98 |
| 11/10/2022 Sale | 3,350.00 | 2,154.62 | | 2,365.77 | (211.15) | | 2,365.77 | | | | | 211.15 |
| 13/11/2022 Sale | 4,268.51 | 2,111.36 | | 2,503.83 | (392.47) | | 2,503.83 | | | | | 392.47 |
| 23/04/2023 Sale | 194.59 | 113.22 | | 100.00 | 13.22 | 100.00 | | | | 13.22 | | |
| | 12,866.14 | 7,683.06 | | 8,639.63 | (956.57) | 100.00 | 8,539.63 | | | 13.22 | 0.00 | 969.79 |
| Cartesi | | | | | | | | | | | | |
| 10/12/2022 Sale | 190.00 | 35.48 | | 44.22 | (8.74) | | 44.22 | | | | | 8.74 |
| | 190.00 | 35.48 | | 44.22 | (8.74) | | 44.22 | | | | 0.00 | 8.74 |
| ChainLink | | | | | | | | | | | | |
| 12/08/2022 Sale | 200.00 | 2,495.41 | | 2,270.78 | 224.63 | 2,269.63 | 1.15 | | | 225.37 | | 0.74 |
| 29/08/2022 Sale | 240.56 | 2,203.54 | | 2,730.37 | (526.83) | | 2,730.37 | | | | | 526.83 |
| 16/09/2022 Sale | 90.00 | 992.68 | | 918.90 | 73.78 | 918.90 | | | | 73.78 | | |
| 19/09/2022 Sale | 203.83 | 2,223.78 | | 2,081.10 | 142.68 | 2,081.10 | | | | 142.68 | | |
| 02/10/2022 Sale | 80.00 | 911.20 | | 985.60 | (74.40) | | 985.60 | | | | | 74.40 |
| 11/10/2022 Sale | 80.00 | 908.00 | | 989.54 | (81.54) | | 989.54 | | | | | 81.54 |
| 10/12/2022 Sale | 2.00 | 19.94 | | 24.74 | (4.80) | | 24.74 | | | | | 4.80 |
| | 896.39 | 9,754.55 | | 10,001.03 | (246.48) | 5,269.63 | 4,731.40 | | | 441.83 | 0.00 | 688.31 |
| Dagcoin | | | | | | | | | | | | |
| 29/08/2022 Sale | 12,061.59 | 1,182.02 | | 2,000.00 | (817.98) | | 2,000.00 | | | | | 817.98 |
| 23/04/2023 Sale | 2,743.75 | 161.03 | | 200.00 | (38.97) | | 200.00 | | | | | 38.97 |
| | 14,805.34 | 1,343.05 | | 2,200.00 | (856.95) | | 2,200.00 | | | | 0.00 | 856.95 |

| | | | Acco | ounting Treat | ment | | | | Taxatio | on Treatment | | | |
|------------|--------|----------|----------|---------------|----------|---------------|-----------|-------------|------------|--------------|------------|----------|--------------|
| | | Quantity | Proceeds | Excess | Original | Accounting | Cost Base | Calculation | | Capital G | ains Calcu | lation | |
| | | | | Tax Value* | Cost | Profit/(Loss) | Adjusted | Reduced | Indexation | Discounted | Other | Deferred | Capital Loss |
| Unlisted N | Market | | | | | | | | | | | | |
| dYdX | | | | | | | | | | | | | |
| 29/08/2022 | Sale | 292.40 | 643.27 | | 1,000.00 | (356.73) | | 1,000.00 | | | | | 356.73 |
| 23/04/2023 | Sale | 45.25 | 166.97 | | 100.00 | 66.97 | 100.00 | | | | 66.97 | | |
| | | 337.65 | 810.24 | | 1,100.00 | (289.76) | 100.00 | 1,000.00 | | | 66.97 | 0.00 | 356.73 |
| Ethereum | | | | | | | | | | | | | |
| 29/08/2022 | Sale | 1.32 | 2,774.94 | | 3,521.32 | (746.38) | | 3,521.32 | | | | | 746.38 |
| 16/09/2022 | Sale | 0.43 | 931.43 | | 1,000.00 | (68.57) | | 1,000.00 | | | | | 68.57 |
| 25/09/2022 | Sale | 1.20 | 2,369.60 | | 2,516.55 | (146.95) | | 2,516.55 | | | | | 146.95 |
| 27/04/2023 | Sale | 0.04 | 121.63 | | 89.86 | 31.77 | 89.86 | | | | 31.77 | | |
| | | 3.00 | 6,197.60 | | 7,127.73 | (930.13) | 89.86 | 7,037.87 | | | 31.77 | 0.00 | 961.90 |
| Fantom | | | | | | | | | | | | | |
| 23/04/2023 | Sale | 211.07 | 135.02 | | 100.00 | 35.02 | 100.00 | | | | 35.02 | | |
| | | 211.07 | 135.02 | | 100.00 | 35.02 | 100.00 | | | | 35.02 | 0.00 | |
| GAS | | | | | | | | | | | | | |
| 24/04/2023 | Sale | 99.00 | 460.56 | | 414.15 | 46.41 | 414.15 | | | | 46.41 | | |
| | | 99.00 | 460.56 | | 414.15 | 46.41 | 414.15 | | | | 46.41 | 0.00 | |
| Hedera | | | | | | | | | | | | | |
| 23/04/2023 | Sale | 657.11 | 59.03 | | 50.00 | 9.03 | 50.00 | | | | 9.03 | | |
| | | 657.11 | 59.03 | | 50.00 | 9.03 | 50.00 | | | | 9.03 | 0.00 | |
| Immutable | | | | | | | | | | | | | |
| 29/08/2022 | Sale | 590.98 | 716.09 | | 1,000.00 | (283.91) | | 1,000.00 | | | | | 283.91 |
| 23/04/2023 | Sale | 60.90 | 87.26 | | 50.00 | 37.26 | 50.00 | | | | 37.26 | | |
| | | 651.88 | 803.35 | | 1,050.00 | (246.65) | 50.00 | 1,000.00 | | | 37.26 | 0.00 | 283.91 |
| Litecoin | | | | | | | | | | | | | |
| 19/09/2022 | Sale | 12.13 | 965.75 | | 1,000.00 | (34.25) | | 1,000.00 | | | | | 34.25 |
| | | 11.00 | 834.90 | | 941.49 | (106.59) | | 941.49 | | | | | 106.59 |
| 23/04/2023 | | 0.68 | 87.85 | | 58.51 | 29.34 | 58.51 | | | | 29.34 | | |
| | | 23.82 | 1,888.50 | | 2,000.00 | (111.50) | 58.51 | 1,941.49 | | | 29.34 | 0.00 | 140.84 |

| | | Acco | ounting Treat | ment | | | | Taxatio | on Treatment | | | |
|-----------------|----------|----------|---------------|----------|---------------|-----------|-------------|------------|--------------|------------|----------|--------------|
| | Quantity | Proceeds | Excess | Original | Accounting | Cost Base | Calculation | | Capital G | ains Calcu | lation | |
| | | | Tax Value* | Cost | Profit/(Loss) | Adjusted | Reduced | Indexation | Discounted | Other | Deferred | Capital Loss |
| Unlisted Market | | | | | | | | | | | | |
| Livepeer | | | | | | | | | | | | |
| 10/12/2022 Sale | 0.08 | 0.84 | | 3.60 | (2.76) | | 3.60 | | | | | 2.76 |
| | 0.08 | 0.84 | | 3.60 | (2.76) | | 3.60 | | | | 0.00 | 2.76 |
| Matic | | | | | | | | | | | | |
| 29/08/2022 Sale | 690.83 | 779.14 | | 1,000.00 | (220.86) | | 1,000.00 | | | | | 220.86 |
| 10/11/2022 Sale | 1,014.00 | 1,303.05 | | 1,999.74 | (696.69) | | 1,999.74 | | | | | 696.69 |
| 12/11/2022 Sale | 833.01 | 1,236.07 | | 1,500.26 | (264.19) | | 1,500.26 | | | | | 264.19 |
| 23/04/2023 Sale | 69.39 | 105.01 | | 100.00 | 5.01 | 100.00 | | | | 5.01 | | |
| | 2,607.23 | 3,423.27 | | 4,600.00 | (1,176.73) | 100.00 | 4,500.00 | | | 5.01 | 0.00 | 1,181.74 |
| NEO | | | | | | | | | | | | |
| 23/04/2023 Sale | 1.87 | 31.46 | | 19.94 | 11.52 | 19.94 | | | | 11.52 | | |
| | 1.87 | 31.46 | | 19.94 | 11.52 | 19.94 | | | | 11.52 | 0.00 | |
| Numeraire | | | | | | | | | | | | |
| 24/04/2023 Sale | 7.70 | 190.19 | | 198.81 | (8.62) | | 198.81 | | | | | 8.62 |
| | 7.70 | 190.19 | | 198.81 | (8.62) | | 198.81 | | | | 0.00 | 8.62 |
| OMG Network | | | | | | | | | | | | |
| 23/04/2023 Sale | 0.49 | 0.86 | | 3.95 | (3.09) | | 3.95 | | | | | 3.09 |
| | 0.49 | 0.86 | | 3.95 | (3.09) | | 3.95 | | | | 0.00 | 3.09 |
| Ox | | | | | | | | | | | | |
| 10/12/2022 Sale | 223.00 | 61.28 | | 109.32 | (48.04) | | 109.32 | | | | | 48.04 |
| | 223.00 | 61.28 | | 109.32 | (48.04) | | 109.32 | | | | 0.00 | 48.04 |
| PancakeSwap | | | | | | | | | | | | |
| 23/04/2023 Sale | 18.35 | 91.38 | | 100.00 | (8.62) | | 100.00 | | | | | 8.62 |
| | 18.35 | 91.38 | | 100.00 | (8.62) | | 100.00 | | | | 0.00 | 8.62 |
| Polkadot | | | | | () | | | | | | | |
| 23/04/2023 Sale | 5.73 | 50.40 | | 50.00 | 0.40 | 50.00 | | | | 0.40 | | |
| | 5.73 | 50.40 | | 50.00 | 0.40 | 50.00 | | | | 0.40 | 0.00 | |
| Quant | | | | | | | | | | | | |
| 23/04/2023 Sale | 0.26 | 44.89 | | 50.00 | (5.11) | | 50.00 | | | | | 5.11 |
| | 0.26 | 44.89 | | 50.00 | (5.11) | | 50.00 | | | | 0.00 | 5.11 |

| | | Acce | ounting Treat | ment | | Taxation Treatment | | | | | | |
|-----------------|---------------|----------|---------------|----------|------------|--------------------|-------------|-------|-----------|--------------|--------|--------|
| | Quantity | Proceeds | Excess | Original | Accounting | Cost Base | Calculation | | Capital G | ains Calcu | lation | |
| | | Cost | Profit/(Loss) | Adjusted | Reduced | Indexation | Discounted | Other | Deferred | Capital Loss | | |
| Unlisted Market | | | | | | | | | | | | |
| Radicle | | | | | | | | | | | | |
| 13/10/2022 Sale | 320.00 | 931.32 | | 998.52 | (67.20) | | 998.52 | | | | | 67.20 |
| 23/04/2023 Sale | 0.48 | 1.20 | | 1.48 | (0.28) | | 1.48 | | | | | 0.28 |
| | 320.48 | 932.52 | | 1,000.00 | (67.48) | | 1,000.00 | | | | 0.00 | 67.48 |
| Reddcoin | | | | | | | | | | | | |
| 23/04/2023 Sale | 838,887.36 | 131.50 | | 402.08 | (270.58) | | 402.08 | | | | | 270.58 |
| | 838,887.36 | 131.50 | | 402.08 | (270.58) | | 402.08 | | | | 0.00 | 270.58 |
| Render Network | | | | | | | | | | | | |
| 03/10/2022 Sale | 1,329.00 | 920.47 | | 998.74 | (78.27) | | 998.74 | | | | | 78.27 |
| 12/11/2022 Sale | 1,236.39 | 976.63 | | 1,001.26 | (24.63) | 1.26 | 1,000.00 | | | 0.06 | | 24.69 |
| 24/04/2023 Sale | 248.00 | 613.58 | | 199.64 | 413.94 | 199.64 | | | | 413.94 | | |
| | 2,813.39 | 2,510.68 | | 2,199.64 | 311.04 | 200.90 | 1,998.74 | | | 414.00 | 0.00 | 102.96 |
| Ripple | | | | | | | | | | | | |
| 29/08/2022 Sale | 1,730.47 | 802.60 | | 1,010.00 | (207.40) | | 1,010.00 | | | | | 207.40 |
| 09/11/2022 Sale | 6,100.00 | 3,879.20 | | 2,955.30 | 923.90 | 2,955.30 | | | | 923.90 | | |
| 12/11/2022 Sale | 4,079.62 | 2,260.79 | | 2,542.68 | (281.89) | 42.68 | 2,500.00 | | | 6.15 | | 288.04 |
| 23/04/2023 Sale | 1,004.00 | 695.64 | | 599.55 | 96.09 | 599.55 | | | | 96.09 | | |
| | 12,914.09 | 7,638.23 | | 7,107.53 | 530.70 | 3,597.53 | 3,510.00 | | | 1,026.14 | 0.00 | 495.44 |
| Rune | | | | | | | | | | | | |
| 23/04/2023 Sale | 39.16 | 80.29 | | 100.51 | (20.22) | | 100.51 | | | | | 20.22 |
| | 39.16 | 80.29 | | 100.51 | (20.22) | | 100.51 | | | | 0.00 | 20.22 |
| SHIBCOIN | | | | | | | | | | | | |
| 17/09/2022 Sale | 52,493,438.32 | 879.27 | | 1,000.01 | (120.74) | | 1,000.01 | | | | | 120.74 |
| | 52,493,438.32 | 879.27 | | 1,000.01 | (120.74) | | 1,000.01 | | | | 0.00 | 120.74 |
| Solana | | | | | | | | | | | | |
| 29/08/2022 Sale | 14.57 | 641.73 | | 1,000.96 | (359.23) | | 1,000.96 | | | | | 359.23 |
| 23/04/2023 Sale | 1.49 | 48.45 | | 50.00 | (1.55) | | 50.00 | | | | | 1.55 |
| | 16.06 | 690.18 | | 1,050.96 | (360.78) | | 1,050.96 | | | | 0.00 | 360.78 |

| | | Acc | ounting Treatr | ment | | Taxation Treatment | | | | | | |
|-----------------|-----------|-----------|----------------|-----------|---------------|--------------------|-------------|------------|------------|------------|----------|--------------|
| | Quantity | Proceeds | Excess | Original | Accounting | Cost Base | Calculation | | Capital G | ains Calcu | lation | |
| | | | Tax Value* | Cost | Profit/(Loss) | Adjusted | Reduced | Indexation | Discounted | Other | Deferred | Capital Loss |
| Unlisted Market | <u>f</u> | | | | | | | | | | | |
| SSV Network | | | | | | | | | | | | |
| 17/09/2022 Sale | 31.80 | 595.35 | | 880.11 | (284.76) | | 880.11 | | | | | 284.76 |
| | 31.80 | 595.35 | | 880.11 | (284.76) | | 880.11 | | | | 0.00 | 284.76 |
| Stellar | | | | | | | | | | | | |
| 29/08/2022 Sale | 5,587.90 | 824.81 | | 1,000.00 | (175.19) | | 1,000.00 | | | | | 175.19 |
| 13/10/2022 Sale | 15,200.00 | 2,604.58 | | 2,982.83 | (378.25) | | 2,982.83 | | | | | 378.25 |
| 23/04/2023 Sale | 563.35 | 79.26 | | 78.45 | 0.81 | 61.28 | 17.17 | | | 5.67 | | 4.86 |
| | 21,351.26 | 3,508.65 | | 4,061.28 | (552.63) | 61.28 | 4,000.00 | | | 5.67 | 0.00 | 558.30 |
| Syscoin | | | | | | | | | | | | |
| 23/04/2023 Sale | 274.12 | 62.07 | | 50.00 | 12.07 | 50.00 | | | | 12.07 | | |
| | 274.12 | 62.07 | | 50.00 | 12.07 | 50.00 | | | | 12.07 | 0.00 | |
| Terra 2.0 | | | | | | | | | | | | |
| 27/04/2023 Sale | 3.67 | 6.82 | | 4.08 | 2.74 | 0.00 | 4.08 | | | 3.41 | | 0.67 |
| | 3.67 | 6.82 | | 4.08 | 2.74 | 0.00 | 4.08 | | | 3.41 | 0.00 | 0.67 |
| The Graph | | | | | | | | | | | | |
| 23/04/2023 Sale | 423.27 | 87.64 | | 50.00 | 37.64 | 50.00 | | | | 37.64 | | |
| | 423.27 | 87.64 | | 50.00 | 37.64 | 50.00 | | | | 37.64 | 0.00 | |
| Theta | | | | | | | | | | | | |
| 12/09/2022 Sale | 500.00 | 880.11 | | 896.75 | (16.64) | | 896.75 | | | | | 16.64 |
| 16/09/2022 Sale | 7,401.17 | 11,596.15 | | 13,308.35 | (1,712.20) | | 13,308.35 | | | | | 1,712.20 |
| 16/09/2022 Sale | 1,000.00 | 1,597.20 | | 1,794.90 | (197.70) | | 1,794.90 | | | | | 197.70 |
| 19/09/2022 Sale | 8,000.00 | 12,698.40 | | 13,445.60 | (747.20) | 0.00 | 13,445.60 | | | 0.00 | | 747.20 |
| 02/10/2022 Sale | 6,220.00 | 10,043.43 | | 10,551.73 | (508.30) | | 10,551.73 | | | | | 508.30 |
| 13/10/2022 Sale | 4,600.00 | 7,033.40 | | 7,951.51 | (918.11) | | 7,951.51 | | | | | 918.11 |
| 12/11/2022 Sale | 1,595.62 | 2,209.93 | | 2,551.16 | (341.23) | | 2,551.16 | | | | | 341.23 |
| 24/04/2023 Sale | 4,242.00 | 6,284.52 | | 6,534.29 | (249.77) | 535.48 | 5,998.81 | | | 51.36 | | 301.13 |
| | 33,558.79 | 52,343.14 | | 57,034.29 | (4,691.15) | 535.48 | 56,498.81 | | | 51.36 | 0.00 | 4,742.51 |

| | | Acco | ounting Treat | ment | | Taxation Treatment | | | | | | |
|-------------------|------------|------------|-----------------|------------|---------------|--------------------|-------------|------------|------------|------------|----------|--------------|
| | Quantity | Proceeds | Excess | Original | Accounting | Cost Base | Calculation | | Capital G | ains Calcu | lation | |
| | | | Tax Value* Cost | | Profit/(Loss) | Adjusted | Reduced | Indexation | Discounted | Other | Deferred | Capital Loss |
| Unlisted Market | | | | | | | | | | | | |
| Theta Fuel | | | | | | | | | | | | |
| 12/09/2022 Sale | 500.00 | 44.37 | | 44.70 | (0.33) | | 44.70 | | | | | 0.33 |
| 16/09/2022 Sale | 1,000.00 | 80.15 | | 89.40 | (9.25) | | 89.40 | | | | | 9.25 |
| 19/09/2022 Sale | 57,224.02 | 4,348.74 | | 5,132.86 | (784.12) | | 5,132.86 | | | | | 784.12 |
| 03/10/2022 Sale | 49,500.00 | 3,908.82 | | 3,999.60 | (90.78) | | 3,999.60 | | | | | 90.78 |
| 10/11/2022 Sale | 24,000.00 | 1,662.38 | | 1,993.74 | (331.36) | | 1,993.74 | | | | | 331.36 |
| 24/04/2023 Sale | 0.90 | 0.07 | | 0.07 | 0.00 | 0.07 | | | | 0.00 | | |
| 27/04/2023 Sale | 28,532.00 | 2,107.92 | | 2,006.59 | 101.33 | 2,000.00 | 6.59 | | | 102.06 | | 0.73 |
| | 160,756.92 | 12,152.45 | | 13,266.96 | (1,114.51) | 2,000.07 | 11,266.89 | | | 102.06 | 0.00 | 1,216.57 |
| TrueFi | | | | | | | | | | | | |
| 23/04/2023 Sale | 982.67 | 90.97 | | 50.00 | 40.97 | 50.00 | | | | 40.97 | | |
| | 982.67 | 90.97 | | 50.00 | 40.97 | 50.00 | | | | 40.97 | 0.00 | |
| Uniswap | | | | | | | | | | | | |
| 23/04/2023 Sale | 20.60 | 167.66 | | 200.00 | (32.34) | | 200.00 | | | | | 32.34 |
| | 20.60 | 167.66 | | 200.00 | (32.34) | | 200.00 | | | | 0.00 | 32.34 |
| VeChain Token | | | | | . , | | | | | | | |
| 23/04/2023 Sale | 1,627.14 | 54.07 | | 50.02 | 4.05 | 50.00 | 0.02 | | | 4.06 | | 0.01 |
| | 1,627.14 | 54.07 | | 50.02 | 4.05 | 50.00 | 0.02 | | | 4.06 | 0.00 | 0.01 |
| VeThor | | | | | | | | | | | | |
| 23/04/2023 Sale | 277.86 | 0.58 | | 0.05 | 0.53 | 0.05 | | | 0.35 | 0.18 | | |
| | 277.86 | 0.58 | | 0.05 | 0.53 | 0.05 | | | 0.35 | 0.18 | 0.00 | |
| XDC Network | | | | | | | | | | | | |
| 10/12/2022 Sale | 39.00 | 1.24 | | 3.55 | (2.31) | | 3.55 | | | | | 2.31 |
| | 39.00 | 1.24 | | 3.55 | (2.31) | | 3.55 | | | | 0.00 | 2.31 |
| Zilliqa | | | | | () | | | | | | | |
| 19/09/2022 Sale | 17,841.78 | 860.49 | | 1,003.15 | (142.66) | 0.34 | 1,002.81 | | | 2.95 | | 145.61 |
| 23/04/2023 Sale | 12,167.00 | 598.51 | | 500.30 | 98.21 | 500.00 | 0.30 | | | 98.23 | | 0.02 |
| | 30,008.78 | 1,459.00 | | 1,503.45 | (44.45) | 500.34 | 1,003.11 | | | 101.18 | 0.00 | 145.63 |
| Unlisted Market 7 | otal | 119,305.15 | | 131,826.90 | (12,521.75) | 13,497.74 | 118,329.16 | | 0.35 | 2,526.52 | 0.00 | 15,048.62 |

| | | Acco | ounting Treat | ment | | Taxation Treatment | | | | | | | |
|---|-------------|------------|---------------|------------|---------------|--------------------|-------------|------------|------------|------------|----------|--------------|--|
| | Quantity | Proceeds | Excess | Original | Accounting | Cost Base | Calculation | | Capital G | ains Calcu | lation | | |
| | | | Tax Value* | - | Profit/(Loss) | Adjusted | Reduced | Indexation | Discounted | Other | Deferred | Capital Loss | |
| <u>Wrap/Platform M</u> Interactive Brokers | | | | | | | | | | | | | |
| 30/06/2023 Dist | 0.00 | 0.00 | | 0.00 | (6,840.85) | | | | | 3,149.88 | | 9,990.73 | |
| | 0.00 | 0.00 | | 0.00 | (6,840.85) | | | | | 3,149.88 | 0.00 | 9,990.73 | |
| Wrap/Platform Ma | nrket Total | 0.00 | | 0.00 | (6,840.85) | | | | | 3,149.88 | 0.00 | 9,990.73 | |
| Grand Total | | 187,396.21 | | 209,943.94 | (29,388.58) | 24,650.46 | 185,640.39 | | 0.35 | 6,450.12 | 0.00 | 36,185.96 | |

* Where there is an Excess Tax Value Amount, the Accounting Profit/(Loss) figure takes account of this. Accounting Profit/(Loss) equals Proceeds less Excess Tax Value less Original Cost.

Capital Gains Tax Return Summary

| | Indexation | Discount | Other | Deferred | Total | Capital Losses |
|---------------------------------------|------------|----------|----------|----------|---------------|----------------|
| Current Year Capital Gains | | | | Delelled | Capital Gains | Capital Losses |
| Shares & Units - Listed Shares | 0.00 | 0.00 | 773.00 | 0.00 | 773.00 | 8,289.00 |
| Shares & Units - Other Shares | 0.00 | 0.00 | 2,399.00 | 0.00 | 2,399.00 | 12,595.00 |
| Shares & Units - Listed Trusts | 0.00 | 0.00 | 0.00 | 0.00 | 0.00 | 2,857.00 |
| Shares & Units - Other Units | 0.00 | 0.00 | 127.00 | 0.00 | 127.00 | 2,453.00 |
| Australian Real Estate | 0.00 | 0.00 | 0.00 | 0.00 | 0.00 | 0.00 |
| Other Real Estate | 0.00 | 0.00 | 0.00 | 0.00 | 0.00 | 0.00 |
| Collectables | 0.00 | 0.00 | 0.00 | 0.00 | 0.00 | 0.00 |
| Other CGT Assets & Other CGT Events | 0.00 | 0.00 | 3,149.00 | 0.00 | 3,149.00 | 9,990.00 |
| Distributed Capital Gains from Trusts | 0.00 | 0.00 | 0.00 | 0.00 | 0.00 | 0.00 |
| | 0.00 | 0.00 | 6,448.00 | 0.00 | 6,448.00 | 36,184.00 |
| Capital Losses Applied | | | | | | |
| Current Year | 0.00 | 0.00 | 6,448.00 | 0.00 | 6,448.00 | |
| Prior Years | 0.00 | 0.00 | 0.00 | 0.00 | 0.00 | |
| — | 0.00 | 0.00 | 6,448.00 | 0.00 | 6,448.00 | |
| Net Capital Gains | | | | | | |
| Net Gain after applying losses | 0.00 | 0.00 | 0.00 | 0.00 | 0.00 | |
| Discount applicable | | 0.00 | | | | |
| Net Gain after applying discount | 0.00 | 0.00 | 0.00 | 0.00 | 0.00 | |



Brown Superfund

(ABN: 43 265 643 557)

Consolidated Member Benefit Totals

| Period | | Member Account Details | | | |
|----------------------------|-----------|---|--------------------------------------|--|--|
| 1 July 2022 - 30 June 2023 | | Residential Address: | 1 Spinifex Rtt False Bay, SA 5601 | | |
| Member | Number: 1 | Date of Birth: | 24 January 1954 | | |
| Mr Erich John Brown | | Date Joined Fund: Eligible Service Date: | 1 May 2015 1 May 2015 | | |
| | | Tax File Number Held: | Yes | | |

Note: this report provides a consolidated view of the Member's interests in the SMSF Refer to the Member Benefit Statements produced for each member account for further details

| Your Accounts | |
|---|-------------|
| Withdrawal Benefit as at 1 Jul 2022 | |
| Accumulation | 96,918.87 |
| Account Based Pension (40.71% Tax Free) | 227,709.24 |
| Total as at 1 Jul 2022 | 324,628.11 |
| | •= :,•=•··· |
| Withdrawal Benefit as at 30 Jun 2023 | |
| | 134,564.50 |
| Withdrawal Benefit as at 30 Jun 2023 | , |

| Your Tax Components | |
|---|------------|
| | |
| Tax Free | 201,894.97 |
| Taxable - Taxed | 98,067.82 |
| Taxable - Untaxed | - |
| Your Preservation Components | |
| Preserved | - |
| Restricted Non Preserved | - |
| Unrestricted Non Preserved | 299,962.79 |
| Your Insurance Benefits | |
| No insurance details have been recorded | |
| Your Beneficiaries | |

No beneficiary details have been recorded



Brown Superfund

(ABN: 43 265 643 557)

Member Benefit Statement

| Period | | Member Account De | tails | |
|--------------------------------------|------------|---|--------------------------------------|------------|
| 1 July 2022 - 30 June 20 |)23 | Residential Address: | 1 Spinifex Rtt False Bay, SA 5601 | |
| Member | Number: 1 | Date of Birth: | 24 January 1954 | |
| Mr Erich John Brown | ı | Date Joined Fund: Eligible Service Date: | 1 May 2015 1 May 2015 | |
| Accumulation Account | | Tax File Number Held: | Yes | |
| Accumulation | | Tax Flie Number Heid. | | |
| | | Account Start Date: | 1 May 2015 | |
| Your Account Summary | | Your Tax Compone | ents | |
| Withdrawal Benefit as at 1 Jul 2022 | 96,918.87 | Tax Free | 100.0000 % | 134,564.50 |
| Increases to your account: | | Taxable - Taxed | | - |
| Government Co-Contributions | 575.65 | Taxable - Untaxed | | - |
| Member Contributions | 29,014.00 | Your Preservation | Components | |
| Share Of Net Fund Income | 8,057.08 | Preserved | | - |
| <u>Total Increases</u> | 37,646.73 | Restricted Non Preser | ved | - |
| Decreases to your account: | | Unrestricted Non Pres | erved | 134,564.50 |
| Tax on Net Fund Income | 1.10 | Your Insurance Be | enefits | |
| <u>Total Decreases</u> | 1.10 | No insurance details h | ave been recorded | |
| Withdrawal Benefit as at 30 Jun 2023 | 134,564.50 | Your Beneficiaries | ; | |

No beneficiary details have been recorded



Brown Superfund

(ABN: 43 265 643 557)

Member Benefit Statement

| Period | | Member Account De | tails | |
|--------------------------------------|---|------------------------|--------------------------------------|------------|
| 1 July 2022 - 30 June 2 | 023 | Residential Address: | 1 Spinifex Rtt False Bay, SA 5601 | |
| Member | Number: 1 | Date of Birth: | 24 January 1954 | |
| Mr Erich John Brown | ı | Date Joined Fund: | 1 May 2015 | |
| Pension Account | | Eligible Service Date: | 1 May 2015 | |
| Account Based Pension (40 719 | % Tax Free) | Tax File Number Held: | Yes | |
| Account Dased Pension (40.71 | Account Based Pension (40.71% Tax Free) | | 1 July 2021 | |
| | | | | |
| Your Account Summary | | Your Tax Compon | ents | |
| Withdrawal Benefit as at 1 Jul 2022 | 227,709.24 | Tax Free | 40.7081 % | 67,330.47 |
| Increases to your account: | | Taxable - Taxed | | 98,067.82 |
| Share Of Net Fund Income | 13,670.08 | Taxable - Untaxed | | - |
| <u>Total Increases</u> | 13,670.08 | Your Preservation | Components | |
| Decreases to your account: | | Preserved | | - |
| Pension Payments | 75,981.03 | Restricted Non Preser | rved | - |
| <u>Total Decreases</u> | 75,981.03 | Unrestricted Non Pres | served | 165,398.29 |
| Withdrawal Benefit as at 30 Jun 2023 | 165,398.29 | Your Insurance Be | enefits | |
| | | No insurance details h | have been recorded | |

Your Beneficiaries

No beneficiary details have been recorded



Trustee

The Trustee of the Fund is as follows:

EJB SMSF Pty Ltd

The directors of the Trustee company are:

Maria Brown and Erich Brown

Availability of Other Fund Information

Additional information regarding your membership is available on request. What your Fund can do is governed by the provisions of its Trust Deed, which is available for inspection. If you require further information or clarification of any aspect of your membership of the Fund, please contact your Fund's Administrator or Trustee.

Trustee Disclaimer

This statement has been prepared by the Trustee for the member whose name appears at the top of this statement. While every effort has been made by the Trustee to ensure the accuracy and completeness of this statement, the Trustee does not accept any liability for any errors, omissions or misprints.

Signed on behalf of the Trustee of the Fund

Maria Brown Director - EJB SMSF Pty Ltd

.....

Erich Brown Director - EJB SMSF Pty Ltd

Statement Date: 30 June 2023



Brown Superfund

(ABN: 43 265 643 557)

Consolidated Member Benefit Totals

| Period | | Member Account Details | |
|---------------------------|-----------|--|--------------------------------------|
| 1 July 2022 - 30 June 202 | 3 | Residential Address: | 1 Spinifex Rtt False Bay, SA 5601 |
| Member | Number: 2 | Date of Birth: | 22 September 1956 |
| Mrs Maria Brown | | Date Joined Fund: Eligible Service Date: Tax File Number Held: | 1 July 2021 21 March 2005 |
| | | Tax File Nulliber Held. | Yes |

Note: this report provides a consolidated view of the Member's interests in the SMSF Refer to the Member Benefit Statements produced for each member account for further details

| Your Accounts | |
|--------------------------------------|------------|
| Withdrawal Benefit as at 1 Jul 2022 | |
| Accumulation | 571,657.14 |
| Total as at 1 Jul 2022 | 571,657.14 |
| Withdrawal Benefit as at 30 Jun 2023 | |
| Accumulation | 614,860.74 |
| Total as at 30 Jun 2023 | 614,860.74 |

| Your Tax Components | |
|---|------------|
| Tax Free | 312,488.07 |
| Taxable - Taxed | 302,372.67 |
| Taxable - Untaxed | - |
| Your Preservation Components | |
| Preserved | - |
| Restricted Non Preserved | - |
| Unrestricted Non Preserved | 614,860.74 |
| Your Insurance Benefits | |
| No insurance details have been recorded | |
| | |

Your Beneficiaries

No beneficiary details have been recorded



Brown Superfund

(ABN: 43 265 643 557)

Member Benefit Statement

| Period | | Member Account De | tails | |
|---|------------|---|--------------------------------------|------------|
| 1 July 2022 - 30 June 2023 | | Residential Address: | 1 Spinifex Rtt False Bay, SA 5601 | |
| Member | Number: 2 | Date of Birth [.] | 22 September 1956 | |
| Mrs Maria Brown | | Date Joined Fund: Eligible Service Date: | 1 July 2021 21 March 2005 | |
| Accumulation Account | | Tax File Number Held: | Yes | |
| Accumulation | | | | |
| | | Account Start Date: | 1 July 2021 | |
| Your Account Summary | | Your Tax Compone | ents | |
| Withdrawal Benefit as at 1 Jul 2022 | 571,657.14 | Tax Free | 50.8226 % | 312,488.07 |
| Increases to your account: | | Taxable - Taxed | | 302,372.67 |
| Government Co-Contributions | 500.00 | Taxable - Untaxed | | - |
| Share Of Net Fund Income | 42,709.04 | Your Preservation | Components | |
| Total Increases | 43,209.04 | Preserved | | - |
| Decreases to your account: | | Restricted Non Preser | ved | - |
| Tax on Net Fund Income | 5.44 | Unrestricted Non Pres | erved | 614,860.74 |
| <u>Total Decreases</u> | 5.44 | Your Insurance Be | enefits | |
| Withdrawal Benefit as at 30 Jun 2023 614,860.74 | | No insurance details have been recorded | | |
| | | Your Beneficiaries | · | |

No beneficiary details have been recorded



Trustee

The Trustee of the Fund is as follows:

EJB SMSF Pty Ltd

The directors of the Trustee company are:

Maria Brown and Erich Brown

Availability of Other Fund Information

Additional information regarding your membership is available on request. What your Fund can do is governed by the provisions of its Trust Deed, which is available for inspection. If you require further information or clarification of any aspect of your membership of the Fund, please contact your Fund's Administrator or Trustee.

Trustee Disclaimer

This statement has been prepared by the Trustee for the member whose name appears at the top of this statement. While every effort has been made by the Trustee to ensure the accuracy and completeness of this statement, the Trustee does not accept any liability for any errors, omissions or misprints.

Signed on behalf of the Trustee of the Fund

Maria Brown Director - EJB SMSF Pty Ltd

.....

Erich Brown Director - EJB SMSF Pty Ltd

Statement Date: 30 June 2023



Brown Superfund Contribution Caps For the Period From 1 July 2022 to 30 June 2023

Non-Concessional

Non-Concessional

104,000.00

Unknown Unknown

110,000.00 0.00 29,014.00 0.00 29,014.00

0.00

80,986.00

Mr Erich Brown

| Date of Birth: | 24 Jan 1954 | | | | | |
|--|--|---|--|--|--|--|
| | | | | | | |
| Age: | 69 (at 30/06/2023) | | | | | |
| Status: | Member may be eligible for th | ne bring forward rule, certain conditions apply | | | | |
| Contributions Su | ummary | | | | | |
| Contributions for the <u>3</u> -year cap in effect | Prior Year Contributions Contributions for the previous 2 years are not confirmed 3-year cap in effect from previous years Total non-concessional contributions in previous 2 years | | | | | |
| Current Year Contri | butions Note | Concessional | | | | |
| Caps | 1 | 27,500.00 | | | | |
| Cumulative Availal | ble Unused Cap 2 | 76,500.00 | | | | |
| Contributions mad | e (to this fund) 3 | 0.00 | | | | |
| Contributions mad | e (to other funds) | 0.00 | | | | |
| Contributions as al | located | 0.00 | | | | |
| Amount above cap | s 4 | 0.00 | | | | |

Notes

Available

1. Non-concessional cap shown does NOT take prior year 'Bring Forward Rule' usage into account

2. Member may be eligible to make catch-up concessional contributions

3. Excludes any unmatched deposits

4 . Any excess concessional contributions are treated as non-concessional

Contributions Breakdown

| ntribution Type Concessional Non-Concessional Other | Source |
|---|---------------|
| | |
| Total Other contributions | 575.65 |
| COVID-19 Re-Contribution | 0.00 |
| Downsizer Contribution | 0.00 |
| Personal injury election | 0.00 |
| Directed termination payment (untaxed) | 0.00 |
| Directed termination payment (taxed) | 0.00 |
| Government Co-Contributions | 575.65 |
| CGT small business 15-year exemption CGT small business retirement exemption | 0.00 0.00 |
| | |
| Foreign superannuation fund Contributions as allocated | 29,014.00 |
| Transfers from reserve | 0.00 0.00 |
| | 0.00 |
| Spouse | 0.00 |
| Personal | 29,014.00 |
| Contributions as allocated | 0.00 |
| Transfers from reserve | 0.00 |
| Foreign superannuation fund | 0.00 |
| Family and friends | 0.00 |
| Personal | 0.00 |
| Employer | 0.00 |
| Contribution Type | <u>Amount</u> |
| | |

| Date | Contribution Type | Concessional | Non-Concessional | Other | Source |
|------|-------------------|--------------|------------------|-------|--------|
| | | | | | |

Brown Superfund Contribution Caps For the Period From 1 July 2022 to 30 June 2023

| Mr Erich Br | own | | | |
|-------------|---------------------------------|-----------|--------|--------|
| 24/11/2022 | Government Co- Contributions | | 75.65 | manual |
| 08/12/2022 | Government Co- Contributions | | 500.00 | manual |
| 17/02/2023 | Personal | 29,014.00 | | manual |
| | Totals: | 29,014.00 | 575.65 | |

Brown Superfund Contribution Caps For the Period From 1 July 2022 to 30 June 2023

Mrs Maria Brown

| | 0.0 | | | |
|--------------------------|---------------------|----------------------|--|------------------|
| Date of Birth: 2 | 2 Sep 1956 | | | |
| Age: 6 | 6 (at 30/06/2023) | | | |
| Status: N | lember may be eli | igible for the bring | g forward rule, certain conditions apply | |
| Contributions Sum | imary | | | |
| Prior Year Contribution | | are not confirmed | | Non-Concessional |
| 3-year cap in effect fro | | | | Unknown |
| Total non-concession | al contributions in | previous 2 years | 5 | Unknown |
| Current Year Contribu | tions | Note | Concessional | Non-Concessional |
| Caps | | 1 | 27,500.00 | 110,000.00 |
| Cumulative Available | Unused Cap | 2 | 0.00 | 0.00 |
| Contributions made (t | to this fund) | 3 | 0.00 | 0.00 |
| Contributions made (t | to other funds) | | 0.00 | 0.00 |
| | | | | |

Non-Concessional 110,000.00 0.00 0.00 0.00 0.00 Contributions as allocated 0.00 Amount above caps 0.00 4 0.00 27,500.00 110,000.00 Available

Notes

1. Non-concessional cap shown does NOT take prior year 'Bring Forward Rule' usage into account

2. Total Superannuation Balance was \$500,000 or more at 30 June 2022, member not eligible to make catch-up concessional contributions

3. Excludes any unmatched deposits

4. Any excess concessional contributions are treated as non-concessional

Contributions Breakdown

| Income Type | <u>Contribution Type</u> | | <u>Amount</u> | |
|-------------|---|--------------------------------------|---------------|--|
| Concession | al Employer | | 0.00 | |
| | Personal | | 0.00 | |
| | Family and friends | | 0.00 | |
| | Foreign superannuation fund | | 0.00 | |
| | Transfers from reserve | | 0.00 | |
| | Contributions as allocated | | 0.00 | |
| NonConcess | sional Personal | | 0.00 | |
| | Spouse | | 0.00 | |
| | Child | | 0.00 | |
| | Transfers from reserve | | 0.00 | |
| | Foreign superannuation fund | Foreign superannuation fund | | |
| | Contributions as allocated | | 0.00 | |
| Other | CGT small business 15-year exemption | CGT small business 15-year exemption | | |
| | CGT small business retirement exemption | | 0.00 | |
| | Government Co-Contributions | | 500.00 | |
| | Directed termination payment (taxed) | | 0.00 | |
| | Directed termination payment (untaxed) | | 0.00 | |
| | Personal injury election | | 0.00 | |
| | Downsizer Contribution | | 0.00 | |
| | COVID-19 Re-Contribution | | 0.00 | |
| | Total Other contributions | | 500.00 | |
| Transaction | IS | | | |
| Date | Contribution Type Concessional Non-Concessional | Other | Source | |
| 08/12/2022 | Government Co- | 500.00 | manual | |
| | Contributions | | | |
| | Totals: | 500.00 | | |



Brown Superfund Pension Withdrawal Limits For the Period 1 July 2022 to 30 June 2023

| Mr Erich Brown YTD Summaries | | | | | | | | |
|---|----------------------|---------------------|----------|--------------|----------|------------------------|---------|---------------|
| | Drawdowns to date | Rqd. for Minimum | Minimum | Rqd for Plan | Plan* | Remaining until Max | Maximum | Tax Free % |
| Account Based Pension (40.71% Tax Free) | 75,981.03 | OK! | 5,690.00 | OK! | 5,690.00 | - | | - 40.71% |
| Totals | | | | | | | | |
| Gross Drawdowns | 75,981.03 | 0.00 | 5,690.00 | 0.00 | 5,690.00 | | | |
| PAYG Tax | 0.00 | 0.00 | 0.00 | 0.00 | 0.00 | | | |
| Net Drawdowns | 75,981.03 | 0.00 | 5,690.00 | 0.00 | 5,690.00 | | | |

*The plan amount is the annual pension review amount or the minimum amount where no review amount is recorded.

Pension Payments

| Account Record Pr | ension (40.71% Tax Free) | | | |
|-------------------|--------------------------|------|------------|--|
| Date | Gross Amount | PAYG | Net Amount | Description |
| 23/09/2022 | 50,000.00 | 0.00 | 50,000.00 | Wdl Branch WHYALLA |
| 07/02/2023 | 1,311.21 | 0.00 | 1,311.21 | CBA CR CARD AUTOPAY PMNT 5520335212921951 |
| 03/03/2023 | 500.00 | 0.00 | 500.00 | TAX OFFICE PAYMENTS NetBank BPAY 75556 3009679072175094 over payment super |
| 07/03/2023 | 2,862.83 | 0.00 | 2,862.83 | CBA CR CARD AUTOPAY PMNT 5520335212921951 |
| 04/04/2023 | 306.99 | 0.00 | 306.99 | CBA CR CARD AUTOPAY PMNT 5520335212921951 |
| 14/04/2023 | 21,000.00 | 0.00 | 21,000.00 | Transfer to xx6414 NetBank PAY VW |
| Totals: | 75,981.03 | 0.00 | 75,981.03 | |



Brown Superfund

Investment Movement Summary For the period 1 July 2022 to 30 June 2023

| | Openir | ng Balance | Acqui | sitions | | Disposa | s | | Closing Bala | ance |
|---|-----------|------------|----------|------------|-----------|----------|---------------|----------|--------------|--------------|
| Investment | Qty | Cost | Qty | Cost | Qty | Proceeds | Profit/(Loss) | Qty | Cost | Market Value |
| Bank_ | | | | | | | | | | |
| CBA Accelerator | | 189,238.18 | | 115,764.04 | | 264,227 | 12 0.00 | | 40,775.10 | 40,775.10 |
| CBA Direct Investment Account | | 0.00 | | 24,330.59 | | 21,013 | 01 0.00 | | 3,317.58 | 3,317.58 |
| Coinspot Cash Account | | 34.27 | | 160,596.48 | | 160,630 | 73 0.00 | | 0.02 | 0.02 |
| | | 189,272.45 | _ | 300,691.11 | | 445,870 | 86 0.00 | - | 44,092.70 | 44,092.70 |
| Listed Securities Market | | | | | | | | | | |
| Bellevue Gold Limited (ASX:BGL) | 0.00 | 0.00 | 2,000.00 | 1,509.95 | 0.00 | 0 | 0.00 | 2,000.00 | 1,509.95 | 2,540.00 |
| Betashares Crude Oil Index Etf-Currency Hedged (Synthetic) (ASX:OOO) | 0.00 | 0.00 | 1,000.00 | 6,329.95 | 1,000.00 | 6,030 | 05 (299.90) | 0.00 | 0.00 | 0.00 |
| Betashares Gold Bullion ETF - Currency Hedged (ASX:QAU) | 400.00 | 7,133.99 | 0.00 | 0.00 | 400.00 | 5,878 | 05 (1,255.94) | 0.00 | 0.00 | 0.00 |
| Boss Energy Limited (ASX:BOE) | 3,000.00 | 6,269.95 | 0.00 | 0.00 | 3,000.00 | 7,030 | 05 760.10 | 0.00 | 0.00 | 0.00 |
| Centrex Limited (ASX:CXM) | 29,411.00 | 4,882.77 | 0.00 | 0.00 | 29,411.00 | 4,896 | 39 13.62 | 0.00 | 0.00 | 0.00 |
| Costa Group Holdings Limited (ASX:CGC) | 0.00 | 0.00 | 2,000.00 | 5,129.95 | 2,000.00 | 5,100 | 05 (29.90) | 0.00 | 0.00 | 0.00 |
| Global X Ultra Short Nasdaq 100 Hedge Fund (ASX:SNAS) | 0.00 | 0.00 | 1,000.00 | 5,229.95 | 1,000.00 | 4,580 | 05 (649.90) | 0.00 | 0.00 | 0.00 |
| Oceanagold Corporation (ASX:OGC) | 2,000.00 | 6,009.95 | 0.00 | 0.00 | 2,000.00 | 4,730 | 05 (1,279.90) | 0.00 | 0.00 | 0.00 |
| Paladin Energy Limited (ASX:PDN) | 0.00 | 0.00 | 1,000.00 | 988.00 | 1,000.00 | 787 | 50 (200.50) | 0.00 | 0.00 | 0.00 |
| Regis Resources Limited (ASX:RRL) | 0.00 | 0.00 | 3,000.00 | 4,589.95 | 3,000.00 | 4,477 | 68 (112.27) | 0.00 | 0.00 | 0.00 |
| Silver Lake Resources Limited (ASX:SLR) | 2,027.00 | 2,999.51 | 0.00 | 0.00 | 2,027.00 | 2,503 | 04 (496.47) | 0.00 | 0.00 | 0.00 |
| SSR Mining Inc. (ASX:SSR) | 250.00 | 6,954.95 | 0.00 | 0.00 | 250.00 | 5,069 | 10 (1,885.85) | 0.00 | 0.00 | 0.00 |
| Tulla Resources PLC (ASX:TUL) | 6,896.00 | 4,029.63 | 0.00 | 0.00 | 6,896.00 | 3,499 | 85 (529.78) | 0.00 | 0.00 | 0.00 |
| Vaneck Australian Resources ETF (ASX:MVR) | 0.00 | 0.00 | 250.00 | 8,279.95 | 250.00 | 7,975 | 05 (304.90) | 0.00 | 0.00 | 0.00 |
| Westgold Resources Limited (ASX:WGX) | 2,000.00 | 4,738.59 | 4,000.00 | 4,549.95 | 6,000.00 | 5,534 | 15 (3,754.39) | 0.00 | 0.00 | 0.00 |

Brown Superfund Investment Movement Summary For the period 1 July 2022 to 30 June 2023

| | Openir | ng Balance | Acqui | sitions | | Disposal | S | | Closing Bala | ance |
|--|--------|------------|-----------|-----------|-----------|----------|----------------|--------|--------------|--------------|
| Investment | Qty | Cost | Qty | Cost | Qty | Proceeds | Profit/(Loss) | Qty | Cost | Market Value |
| | | 43,019.34 | _ | 36,607.65 | | 68,091 | 06 (10,025.98) | - | 1,509.95 | 2,540.00 |
| Unlisted Market | | | | | | | | | | |
| 1oz Gold Bars | 4.00 | 6,492.26 | 0.00 | 0.00 | 0.00 | 0. | 00 0.00 | 4.00 | 6,492.26 | 11,768.40 |
| 2022 Australian Kangaroo 1 oz Silver Coin | 200.00 | 8,080.00 | 0.00 | 0.00 | 0.00 | 0. | 0.00 | 200.00 | 8,080.00 | 9,360.00 |
| 5oz Gold Bars | 2.00 | 15,723.40 | 0.00 | 0.00 | 0.00 | 0. | 00.00 | 2.00 | 15,723.40 | 29,220.80 |
| AAVECOIN | 0.00 | 0.00 | 0.45 | 50.00 | 0.45 | 46. | 92 (3.08) | 0.00 | 0.00 | 0.00 |
| AG Freedom 1 oz Silver Round | 0.00 | 0.00 | 250.00 | 9,350.00 | 0.00 | 0. | 00.00 | 250.00 | 9,350.00 | 8,555.00 |
| Algorand | 0.00 | 0.00 | 6,431.80 | 3,900.00 | 6,431.80 | 2,800 | 91 (1,099.09) | 0.00 | 0.00 | 0.00 |
| As Good As Gold 1 oz Gold Bar | 50.00 | 133,150.00 | 0.00 | 0.00 | 0.00 | 0. | 00.00 | 50.00 | 133,150.00 | 147,105.00 |
| As Good As Gold 100g Gold Bar | 10.00 | 77,037.00 | 0.00 | 0.00 | 0.00 | 0. | 00.00 | 10.00 | 77,037.00 | 94,127.00 |
| As Good As Gold 100oz Silver Bar | 81.00 | 284,338.04 | 0.00 | 0.00 | 0.00 | 0. | 00.00 | 81.00 | 284,338.04 | 294,435.00 |
| As Good As Gold 2022 Australian Kangaroo 1 oz Silver Coin | 200.00 | 7,750.00 | 0.00 | 0.00 | 0.00 | 0. | 0.00 | 200.00 | 7,750.00 | 9,360.00 |
| As Good As Gold Premium 1 kilo Silver Bar | 90.00 | 99,900.00 | 65.00 | 69,754.00 | 0.00 | 0. | 0.00 | 155.00 | 169,654.00 | 184,016.00 |
| As Good As Gold Premium 10 oz Silver Bar | 0.00 | 0.00 | 60.00 | 20,682.00 | 0.00 | 0. | 00 0.00 | 60.00 | 20,682.00 | 23,772.00 |
| Cardano | 0.00 | 0.00 | 12,866.14 | 8,639.63 | 12,866.14 | 7,683 | 06 (956.57) | 0.00 | 0.00 | 0.00 |
| Cartesi | 0.00 | 0.00 | 190.65 | 44.37 | 190.00 | 35. | 48 (8.74) | 0.65 | 0.15 | 0.14 |
| Celo | 0.59 | 2.73 | 0.00 | 0.00 | 0.00 | 0. | 00.00 | 0.59 | 2.73 | 0.38 |
| ChainLink | 0.03 | 1.15 | 896.37 | 10,000.00 | 896.39 | 9,754. | 55 (246.48) | 0.01 | 0.12 | 0.09 |
| Cosmos | 0.00 | 0.04 | 0.00 | 0.00 | 0.00 | 0. | 00 0.00 | 0.00 | 0.04 | 0.01 |
| Dagcoin | 0.00 | 0.00 | 14,805.34 | 2,200.00 | 14,805.34 | 1,343. | 05 (856.95) | 0.00 | 0.00 | 0.00 |
| dYdX | 0.00 | 0.00 | 337.65 | 1,100.00 | 337.65 | 810. | 24 (289.76) | 0.00 | 0.00 | 0.00 |
| Ethereum | 0.00 | 1.61 | 3.00 | 7,126.12 | 3.00 | 6,197. | 60 (930.13) | 0.00 | 0.00 | 0.00 |
| Fantom | 0.00 | 0.00 | 211.07 | 100.00 | 211.07 | 135. | 02 35.02 | 0.00 | 0.00 | 0.00 |
| GAS | 0.00 | 0.00 | 100.01 | 418.44 | 99.00 | 460. | 56 46.41 | 1.01 | 4.29 | 4.03 |
| Hedera | 0.00 | 0.00 | 657.11 | 50.00 | 657.11 | 59. | 03 9.03 | 0.00 | 0.00 | 0.00 |
| Helium | 0.06 | 1.31 | 0.00 | 0.00 | 0.00 | 0. | 00 0.00 | 0.06 | 1.31 | 0.14 |
| Immutable | 0.00 | 0.00 | 651.88 | 1,050.00 | 651.88 | 803. | 35 (246.65) | 0.00 | 0.00 | 0.00 |
| Litecoin | 0.00 | 0.00 | 23.82 | 2,000.00 | 23.82 | 1,888. | 50 (111.50) | 0.00 | 0.00 | 0.00 |
| Livepeer | 0.08 | 3.61 | 0.00 | 0.00 | 0.08 | 0. | 84 (2.76) | 0.00 | 0.01 | 0.00 |

Brown Superfund Investment Movement Summary For the period 1 July 2022 to 30 June 2023

| | Openin | g Balance | Acqui | sitions | | Disposa | S | | Closing Bala | ance |
|---------------------------------|--------|-----------|-------------------|-----------|-------------------|----------|---------------|--------|--------------|--------------|
| Investment | Qty | Cost | Qty | Cost | Qty | Proceeds | Profit/(Loss) | Qty | Cost | Market Value |
| Matic | 0.00 | 0.00 | 2,607.23 | 4,600.00 | 2,607.23 | 3,423 | 27 (1,176.73) | 0.00 | 0.00 | 0.00 |
| Near Protocol | 0.05 | 0.88 | 0.00 | 0.00 | 0.00 | 0 | 00 0.00 | 0.05 | 0.88 | 0.09 |
| NEO | 0.00 | 0.00 | 1.87 | 19.94 | 1.87 | 31 | 46 11.52 | 0.00 | 0.00 | 0.00 |
| Numeraire | 0.00 | 0.00 | 7.75 | 200.00 | 7.70 | 190 | 19 (8.62) | 0.05 | 1.19 | 0.98 |
| OMG Network | 0.49 | 3.95 | 0.00 | 0.00 | 0.49 | 0 | 86 (3.09) | 0.00 | 0.00 | 0.00 |
| Ox | 6.39 | 9.57 | 217.15 | 100.00 | 223.00 | 61 | 28 (48.04) | 0.54 | 0.25 | 0.17 |
| PancakeSwap | 0.00 | 0.00 | 18.35 | 100.00 | 18.35 | 91 | 38 (8.62) | 0.00 | 0.00 | 0.00 |
| Perth Mint 10oz Gold Bar | 1.00 | 16,095.66 | 0.00 | 0.00 | 0.00 | 0 | 00 0.00 | 1.00 | 16,095.66 | 29,145.80 |
| Perth Mint 2.5oz Gold Bar | 3.00 | 11,845.05 | 0.00 | 0.00 | 0.00 | 0 | 00.00 | 3.00 | 11,845.05 | 21,915.60 |
| Polkadot | 0.00 | 0.00 | 5.73 | 50.00 | 5.73 | 50 | 40 0.40 | 0.00 | 0.00 | 0.00 |
| Quant | 0.00 | 0.00 | 0.26 | 50.00 | 0.26 | 44 | 89 (5.11) | 0.00 | 0.00 | 0.00 |
| Radicle | 0.00 | 0.00 | 320.48 | 1,000.00 | 320.48 | 932 | 52 (67.48) | 0.00 | 0.00 | 0.00 |
| Reddcoin | 0.00 | 0.00 | 838,887.36 | 402.08 | 838,887.36 | 131 | 50 (270.58) | 0.00 | 0.00 | 0.00 |
| Ren | 0.22 | 0.12 | 0.00 | 0.00 | 0.00 | 0 | 00.00 | 0.22 | 0.12 | 0.02 |
| Render Network | 0.00 | 0.00 | 2,813.84 | 2,200.00 | 2,813.39 | 2,510 | 68 311.04 | 0.45 | 0.36 | 1.35 |
| Ripple | 0.00 | 0.00 | 12,914.83 | 7,107.98 | 12,914.09 | 7,638 | 23 530.70 | 0.74 | 0.45 | 0.53 |
| Rune | 0.04 | 0.51 | 39.12 | 100.00 | 39.16 | 80 | 29 (20.22) | 0.00 | 0.00 | 0.00 |
| SHIBCOIN | 0.00 | 0.00 | 52,493,438.3 2 | 1,000.01 | 52,493,438.3 2 | | 27 (120.74) | 0.00 | 0.00 | 0.00 |
| Skale | 0.62 | 0.19 | 0.00 | 0.00 | 0.00 | 0 | 00.00 | 0.62 | 0.19 | 0.03 |
| Solana | 0.01 | 0.96 | 16.06 | 1,050.00 | 16.06 | 690 | 18 (360.78) | 0.00 | 0.00 | 0.00 |
| SSV Network | 0.00 | 0.00 | 31.80 | 880.11 | 31.80 | 595 | 35 (284.76) | 0.00 | 0.00 | 0.00 |
| Stellar | 0.00 | 0.00 | 21,351.26 | 4,061.28 | 21,351.26 | 3,508 | 65 (552.63) | 0.00 | 0.00 | 0.00 |
| Sunshine Mint 1 oz Silver Round | 150.00 | 6,226.50 | 0.00 | 0.00 | 0.00 | 0 | 00.00 | 150.00 | 6,226.50 | 5,133.00 |
| Syscoin | 0.00 | 0.00 | 274.12 | 50.00 | 274.12 | 62 | 07 12.07 | 0.00 | 0.00 | 0.00 |
| Terra 2.0 | 0.00 | 0.00 | 5.50 | 6.24 | 3.67 | 6 | 82 2.74 | 1.83 | 2.16 | 1.71 |
| The Ankr token | 0.96 | 0.18 | 0.00 | 0.00 | 0.00 | 0 | 00.00 | 0.96 | 0.18 | 0.03 |
| The Graph | 0.00 | 0.00 | 423.27 | 50.00 | 423.27 | 87 | 64 37.64 | 0.00 | 0.00 | 0.00 |
| The Sandbox | 0.37 | 1.54 | 0.00 | 0.00 | 0.00 | 0 | 00.00 | 0.37 | 1.54 | 0.23 |
| Theta | 0.00 | 0.00 | 33,559.55 | 57,035.48 | 33,558.79 | 52,343 | 14 (4,691.15) | 0.76 | 1.19 | 0.81 |
| Theta Fuel | 0.00 | 0.00 | 160,756.92 | 13,266.96 | 160,756.92 | 12,152 | 45 (1,114.51) | 0.00 | 0.00 | 0.00 |
| TrueFi | 0.00 | 0.00 | 982.67 | 50.00 | 982.67 | 90 | 97 40.97 | 0.00 | 0.00 | 0.00 |
| Uniswap | 0.00 | 0.00 | 20.60 | 200.00 | 20.60 | | | 0.00 | 0.00 | 0.00 |

Brown Superfund Investment Movement Summary For the period 1 July 2022 to 30 June 2023

| | Opening | Balance | Acqui | sitions | | Disposals | 6 | Closing Balance | | ance |
|--------------------------------|---------|------------|-----------|------------|-----------|-----------|----------------|-----------------|------------|--------------|
| Investment | Qty | Cost | Qty | Cost | Qty | Proceeds | Profit/(Loss) | Qty | Cost | Market Value |
| VeChain Token | 0.22 | 0.02 | 1,626.92 | 50.00 | 1,627.14 | 54.0 | 07 4.05 | 0.00 | 0.00 | 0.00 |
| VeThor | 168.74 | 0.00 | 137.82 | 0.11 | 277.86 | 0.5 | 58 0.53 | 28.70 | 0.06 | 0.06 |
| XDC Network | 39.88 | 3.63 | 0.00 | 0.00 | 39.00 | 1.2 | 24 (2.31) | 0.88 | 0.08 | 0.04 |
| Zilliqa | 0.00 | 0.00 | 30,008.79 | 1,503.45 | 30,008.78 | 1,459.0 | 00 (44.45) | 0.02 | 0.00 | 0.00 |
| | | 666,669.91 | _ | 231,598.20 | | 119,305.1 | 15 (12,521.75) | _ | 766,441.21 | 867,924.44 |
| Wrap/Platform Market | | | | | | | | | | |
| Interactive Brokers (U8477676) | | 0.00 | | 20,609.91 | | 20,597.8 | 6,840.85) | | 12.07 | 12.07 |
| | | 0.00 | — | 20,609.91 | | 20,597.8 | (6,840.85) | - | 12.07 | 12.07 |
| Fund Total | | 898,961.70 | _ | 589,506.87 | | 653,864.9 | 01 (29,388.58) | - | 812,055.93 | 914,569.21 |



Casey Block Services ABN: 19 619 574 186

End of Financial Year Statement 2023

Coin Balances as at 30/06/2023 All listed AUD rates are approximate

User: boetaboer@gmail.com

Brown Superfund ABN: 43265643557 16 Williams street Quorn SA 5433

Balance Summary

| COIN | COIN BALANCE | RATE (AUD) | TOTAL (AUD) |
|-------|--------------|------------|-------------|
| AUD | \$0.02 | 1 | \$0.02 |
| XRP | 0.74007165 | 0.71166324 | 0.52668179 |
| LINK | 0.00957489 | 9.12450682 | 0.08736615 |
| HNT | 0.0647639 | 2.09959544 | 0.13597799 |
| THETA | 0.76071726 | 1.07113974 | 0.81483449 |
| CELO | 0.58547635 | 0.65547955 | 0.38376777 |
| REN | 0.22412253 | 0.09248889 | 0.02072884 |
| ZRX | 0.53834685 | 0.32029402 | 0.17242928 |
| SKL | 0.61728626 | 0.04101385 | 0.02531729 |
| ANKR | 0.9594146 | 0.03417078 | 0.03278395 |
| SAND | 0.36642127 | 0.61528505 | 0.22545353 |
| LPT | 0.00022133 | 6.81684082 | 0.00150877 |

| COIN | COIN BALANCE | RATE (AUD) | TOTAL (AUD) |
|-------|--------------|-------------|-------------|
| XDC | 0.87899952 | 0.04942105 | 0.04344108 |
| NEAR | 0.04513289 | 2.03909792 | 0.09203038 |
| ATOM | 0.00094535 | 13.81820379 | 0.01306304 |
| VTHO | 28.700266 | 0.00197107 | 0.05657023 |
| LUNA2 | 1.83353922 | 0.93401692 | 1.71255665 |
| ZIL | 0.0166287 | 0.0309815 | 0.00051518 |
| CTSI | 0.6512605 | 0.22097098 | 0.14390967 |
| RNDR | 0.44720496 | 3.0099497 | 1.34606444 |
| NMR | 0.04593338 | 21.40639279 | 0.98326797 |
| GAS | 1.01063348 | 3.98294496 | 4.02529753 |

Fee Summary

| FEES | GROSS (AUD) |
|-----------|-------------|
| Buy Fees | \$1,195.29 |
| Sell Fees | \$1,205.10 |

Transaction History

| ory | |
|-----|--|
| | |

| DATE | TYPE | COIN | AMOUNT | FEE (AUD) | TOTAL (AUD) |
|------------------------|------|-----------|----------------|---------------|-------------|
| 27/04/2023 04:35 PM | Sell | LUNA2/AUD | 3.66707844 | \$0.06892996 | \$6.82 |
| 27/04/2023 04:35 PM | Sell | ETH/AUD | 0.04284617 | \$1.22859878 | \$121.63 |
| 27/04/2023 04:34 PM | Sell | TFUEL/AUD | 28532.00000094 | \$21.29207705 | \$2,107.92 |
| 24/04/2023 09:50 PM | Sell | TFUEL/AUD | 0.901452 | \$0.00067337 | \$0.07 |
| 24/04/2023 04:05 AM | Sell | THETA/AUD | 4242 | \$63.4800303 | \$6,284.52 |
| 24/04/2023 03:50 AM | Sell | RNDR/AUD | 248 | \$6.19774545 | \$613.58 |
| 24/04/2023 01:27 AM | Sell | GAS/AUD | 99 | \$4.6521 | \$460.56 |
| 24/04/2023 01:20 AM | Sell | NMR/AUD | 7.7 | \$1.9211111 | \$190.19 |
| 23/04/2023 08:17 PM | Sell | XRP/AUD | 1004 | \$7.02669176 | \$695.64 |
| 23/04/2023 04:47 PM | Sell | ZIL/AUD | 12167 | \$6.04552421 | \$598.51 |
| 23/04/2023 04:29 PM | Sell | VTHO/AUD | 277.85951336 | \$0.00584628 | \$0.58 |
| 23/04/2023 04:29 PM | Sell | OMG/AUD | 0.48599965 | \$0.00873179 | \$0.86 |
| 23/04/2023 04:28 PM | Sell | RAD/AUD | 0.47502089 | \$0.01208223 | \$1.2 |
| 23/04/2023 04:27 PM | Sell | NEO/AUD | 1.87485765 | \$0.3177789 | \$31.46 |
| 23/04/2023 04:26 PM | Sell | QNT/AUD | 0.26365745 | \$0.45341092 | \$44.89 |
| 23/04/2023 04:26 PM | Sell | AAVE/AUD | 0.44867193 | \$0.47391539 | \$46.92 |
| 23/04/2023 04:26 PM | Sell | SOL/AUD | 1.48898153 | \$0.48940868 | \$48.45 |
| 23/04/2023 04:25 PM | Sell | DOT/AUD | 5.73394495 | \$0.50910481 | \$50.4 |
| 23/04/2023 04:25 PM | Sell | VET/AUD | 1627.13526752 | \$0.54619151 | \$54.07 |

| DATE | TYPE | COIN | AMOUNT | FEE (AUD) | TOTAL (AUD) |
|------------------------|------|-----------|-----------------|--------------|-------------|
| 23/04/2023 04:25 PM | Sell | HBAR/AUD | 657.10793654 | \$0.59624248 | \$59.03 |
| 23/04/2023 04:24 PM | Sell | SYS/AUD | 274.11829848 | \$0.62692793 | \$62.07 |
| 23/04/2023 04:24 PM | Sell | XLM/AUD | 563.35342426 | \$0.80059919 | \$79.26 |
| 23/04/2023 04:24 PM | Sell | GRT/AUD | 423.27325674 | \$0.8852525 | \$87.64 |
| 23/04/2023 04:23 PM | Sell | LTC/AUD | 0.6836079 | \$0.8873783 | \$87.85 |
| 23/04/2023 04:23 PM | Sell | IMX/AUD | 60.90133982 | \$0.88140848 | \$87.26 |
| 23/04/2023 04:23 PM | Sell | RUNE/AUD | 39.16356104 | \$0.81096263 | \$80.29 |
| 23/04/2023 04:22 PM | Sell | TRU/AUD | 982.66577571 | \$0.91891161 | \$90.97 |
| 23/04/2023 04:22 PM | Sell | CAKE/AUD | 18.34862385 | \$0.92299138 | \$91.38 |
| 23/04/2023 04:21 PM | Sell | MATIC/AUD | 69.3862371 | \$1.06068007 | \$105.01 |
| 23/04/2023 04:21 PM | Sell | ADA/AUD | 194.59265918 | \$1.14360533 | \$113.22 |
| 23/04/2023 04:20 PM | Sell | FTM/AUD | 211.07110141 | \$1.36380501 | \$135.02 |
| 23/04/2023 04:20 PM | Sell | RDD/AUD | 838887.35603193 | \$1.32832305 | \$131.5 |
| 23/04/2023 04:19 PM | Sell | DAG/AUD | 2743.74768495 | \$1.62654351 | \$161.03 |
| 23/04/2023 04:19 PM | Sell | DYDX/AUD | 45.24886877 | \$1.68654875 | \$166.97 |
| 23/04/2023 04:18 PM | Sell | UNI/AUD | 20.59732234 | \$1.69355761 | \$167.66 |
| 26/01/2023 08:15 PM | Buy | RDD/AUD | 834532.97448415 | \$3.96039604 | \$400 |
| 26/01/2023 08:14 PM | Buy | XRP/AUD | 831.43765547 | \$4.95049505 | \$500 |
| 26/01/2023 08:13 PM | Buy | ZIL/AUD | 12161.30758379 | \$4.95049505 | \$500 |
| 26/01/2023 08:12 PM | Buy | TFUEL/AUD | 28452.73999886 | \$19.8019802 | \$2,000 |

| DATE | TYPE | COIN | AMOUNT | FEE (AUD) | TOTAL (AUD) |
|------------------------|------|-----------|---------------|---------------|-------------|
| 26/01/2023 08:11 PM | Buy | THETA/AUD | 3846.64700602 | \$59.40594059 | \$6,000 |
| 26/01/2023 08:10 PM | Buy | GAS/AUD | 66.6021748563 | \$0.2786691 | \$278.67 |
| 26/01/2023 08:10 PM | Buy | GAS/AUD | 33.2978251437 | \$0.1393209 | \$139.32 |
| 15/01/2023 07:00 PM | Buy | SYS/AUD | 274.11829848 | \$0.4950495 | \$50 |
| 15/01/2023 06:59 PM | Buy | TRU/AUD | 982.66577571 | \$0.4950495 | \$50 |
| 15/01/2023 06:58 PM | Buy | SOL/AUD | 1.48898153 | \$0.4950495 | \$50 |
| 15/01/2023 06:58 PM | Buy | IMX/AUD | 60.90133982 | \$0.4950495 | \$50 |
| 15/01/2023 06:57 PM | Buy | GRT/AUD | 423.27325674 | \$0.4950495 | \$50 |
| 15/01/2023 06:57 PM | Buy | DOT/AUD | 5.73394495 | \$0.4950495 | \$50 |
| 15/01/2023 06:56 PM | Buy | HBAR/AUD | 657.10793654 | \$0.4950495 | \$50 |
| 15/01/2023 06:56 PM | Buy | AAVE/AUD | 0.44867193 | \$0.4950495 | \$50 |
| 15/01/2023 06:55 PM | Buy | MATIC/AUD | 69.3862371 | \$0.99009901 | \$100 |
| 15/01/2023 06:55 PM | Buy | QNT/AUD | 0.26365745 | \$0.4950495 | \$50 |
| 15/01/2023 06:54 PM | Buy | VET/AUD | 1626.91569322 | \$0.4950495 | \$50 |
| 15/01/2023 06:52 PM | Buy | XRP/AUD | 173.30241618 | \$0.99009901 | \$100 |
| 15/01/2023 06:49 PM | Buy | ADA/AUD | 194.59265918 | \$0.99009901 | \$100 |
| 15/01/2023 06:46 PM | Buy | THETA/AUD | 368.65000368 | \$4.95049505 | \$500 |
| 15/01/2023 06:45 PM | Buy | RUNE/AUD | 39.12056959 | \$0.99009901 | \$100 |
| 15/01/2023 06:44 PM | Buy | FTM/AUD | 211.07110141 | \$0.99009901 | \$100 |
| 15/01/2023 06:43 PM | Buy | CAKE/AUD | 18.34862385 | \$0.99009901 | \$100 |

| DATE | TYPE | COIN | AMOUNT | FEE (AUD) | TOTAL (AUD) |
|------------------------|------|------------|---------------|---------------|-------------|
| 15/01/2023 06:43 PM | Buy | DYDX/AUD | 45.24886877 | \$0.99009901 | \$100 |
| 15/01/2023 06:42 PM | Buy | NMR/AUD | 7.74593338 | \$1.98019802 | \$200 |
| 15/01/2023 06:39 PM | Buy | RNDR/AUD | 248.44720496 | \$1.98019802 | \$200 |
| 15/01/2023 06:38 PM | Buy | UNI/AUD | 20.59732234 | \$1.98019802 | \$200 |
| 15/01/2023 06:35 PM | Buy | DAG/AUD | 2743.74768495 | \$1.98019802 | \$200 |
| 10/12/2022 03:38 PM | Sell | XDC/RDD | 39 | \$0.01255039 | \$1.24 |
| 10/12/2022 03:37 PM | Sell | CTSI/THETA | 190 | \$0.35838556 | \$35.48 |
| 10/12/2022 03:29 PM | Sell | LINK/NEO | 2 | \$0.20139121 | \$19.94 |
| 10/12/2022 03:27 PM | Sell | LPT/RDD | 0.079 | \$0.00845891 | \$0.84 |
| 10/12/2022 03:25 PM | Sell | ZRX/XLM | 223 | \$0.61897241 | \$61.28 |
| 13/11/2022 05:34 PM | Sell | ADA/AUD | 4268.512045 | \$21.32690901 | \$2,111.36 |
| 12/11/2022 02:10 PM | Sell | MATIC/AUD | 833.0074875 | \$12.48552852 | \$1,236.07 |
| 12/11/2022 11:56 AM | Sell | ALGO/AUD | 6431.80146513 | \$28.29206536 | \$2,800.91 |
| 12/11/2022 11:45 AM | Sell | THETA/AUD | 1595.61915109 | \$22.32255075 | \$2,209.93 |
| 12/11/2022 11:44 AM | Sell | XRP/AUD | 4079.62103818 | \$22.83627628 | \$2,260.79 |
| 12/11/2022 11:17 AM | Sell | RNDR/AUD | 1236.39232519 | \$9.8649121 | \$976.63 |
| 11/11/2022 12:06 PM | Buy | XRP/AUD | 3991.51244793 | \$24.75247525 | \$2,500 |
| 11/11/2022 12:05 PM | Buy | ADA/AUD | 4263.04705551 | \$24.75247525 | \$2,500 |
| 11/11/2022 12:05 PM | Buy | THETA/AUD | 1566.02355299 | \$24.75247525 | \$2,500 |
| 11/11/2022 11:04 AM | Buy | MATIC/AUD | 832.87710177 | \$14.85148515 | \$1,500 |

| DATE | TYPE | COIN | AMOUNT | FEE (AUD) | TOTAL (AUD) |
|------------------------|------|-----------|----------------|----------------|-------------|
| 10/11/2022 01:03 PM | Sell | MATIC/AUD | 1014 | \$13.1621297 | \$1,303.05 |
| 10/11/2022 08:23 AM | Sell | LTC/AUD | 11 | \$8.43333333 | \$834.9 |
| 10/11/2022 05:44 AM | Sell | TFUEL/AUD | 24000 | \$16.79175758 | \$1,662.38 |
| 09/11/2022 05:06 AM | Sell | XRP/AUD | 6100 | \$39.18387374 | \$3,879.2 |
| 06/11/2022 02:24 AM | Buy | MATIC/AUD | 1014.13038573 | \$19.8019802 | \$2,000 |
| 31/10/2022 12:34 PM | Buy | ALGO/AUD | 6431.80146513 | \$38.61386139 | \$3,900 |
| 13/10/2022 06:40 PM | Sell | XLM/AUD | 15200 | \$26.30889697 | \$2,604.58 |
| 13/10/2022 06:11 PM | Sell | THETA/AUD | 4600 | \$71.04444444 | \$7,033.4 |
| 13/10/2022 06:02 PM | Sell | RAD/AUD | 320 | \$9.40729535 | \$931.32 |
| 11/10/2022 11:12 AM | Sell | LINK/AUD | 80 | \$9.17171717 | \$908 |
| 11/10/2022 08:39 AM | Sell | ADA/AUD | 3350 | \$21.76383333 | \$2,154.62 |
| 05/10/2022 05:03 PM | Buy | LINK/AUD | 80.84074373 | \$9.9009901 | \$1,000 |
| 05/10/2022 05:02 PM | Buy | TFUEL/AUD | 24075.21095903 | \$19.8019802 | \$2,000 |
| 05/10/2022 05:02 PM | Buy | THETA/AUD | 4628.02267731 | \$79.20792079 | \$8,000 |
| 05/10/2022 05:01 PM | Buy | RNDR/AUD | 1234.72033584 | \$9.9009901 | \$1,000 |
| 03/10/2022 10:06 AM | Sell | RNDR/AUD | 1329 | \$9.2976303 | \$920.47 |
| 03/10/2022 02:39 AM | Sell | TFUEL/AUD | 49500 | \$39.483 | \$3,908.82 |
| 02/10/2022 09:15 PM | Sell | THETA/AUD | 6220 | \$101.44882828 | \$10,043.43 |
| 02/10/2022 05:05 AM | Sell | LINK/AUD | 80 | \$9.2040404 | \$911.2 |
| 01/10/2022 04:21 PM | Buy | ADA/AUD | 526.86272915 | \$3.65940594 | \$369.6 |

| DATE | TYPE | COIN | AMOUNT | FEE (AUD) | TOTAL (AUD) |
|------------------------|------|-----------|-------------------|----------------|-------------|
| 01/10/2022 04:20 PM | Buy | LINK/AUD | 81.16883116 | \$9.9009901 | \$1,000 |
| 01/10/2022 04:20 PM | Buy | RNDR/AUD | 1330.67198935 | \$9.9009901 | \$1,000 |
| 25/09/2022 11:39 PM | Sell | ETH/AUD | 1.2 | \$23.93539394 | \$2,369.6 |
| 24/09/2022 02:11 PM | Buy | ETH/AUD | 1.24284617 | \$25.8060396 | \$2,606.41 |
| 24/09/2022 02:11 PM | Buy | RAD/AUD | 320.47502089 | \$9.9009901 | \$1,000 |
| 23/09/2022 08:34 PM | Buy | XLM/AUD | 15287.48108174 | \$29.7029703 | \$3,000 |
| 22/09/2022 04:00 AM | Buy | LTC/AUD | 11.6836079 | \$9.9009901 | \$1,000 |
| 22/09/2022 04:00 AM | Buy | THETA/AUD | 5891.71036352 | \$99.00990099 | \$10,000 |
| 21/09/2022 10:58 AM | Buy | ADA/AUD | 2828.60226034 | \$19.8019802 | \$2,000 |
| 20/09/2022 12:06 AM | Buy | TFUEL/AUD | 49504.95049505 | \$39.6039604 | \$4,000 |
| 19/09/2022 08:41 AM | Sell | TFUEL/AUD | 57224.01952702 | \$43.92666024 | \$4,348.74 |
| 19/09/2022 07:11 AM | Sell | LINK/AUD | 203.82957884 | \$22.46243137 | \$2,223.78 |
| 19/09/2022 07:10 AM | Sell | ADA/AUD | 3778.14194836 | \$25.32370243 | \$2,507.05 |
| 19/09/2022 07:10 AM | Sell | LTC/AUD | 12.13409449 | \$9.75507657 | \$965.75 |
| 19/09/2022 07:09 AM | Sell | ZIL/AUD | 17841.77795938 | \$8.69182939 | \$860.49 |
| 19/09/2022 04:19 AM | Sell | THETA/AUD | 8000 | \$128.26666667 | \$12,698.4 |
| 17/09/2022 09:24 AM | Buy | THETA/AUD | 8329.86255727 | \$138.61386139 | \$14,000 |
| 17/09/2022 03:16 AM | Sell | SSV/AUD | 31.80306047 | \$6.01366962 | \$595.35 |
| 17/09/2022 03:08 AM | Sell | SHIB/AUD | 52493438.32020998 | \$8.88146557 | \$879.27 |
| 16/09/2022 11:58 PM | Sell | THETA/AUD | 7401.16968355 | \$117.13285515 | \$11,596.15 |

| DATE | TYPE | COIN | AMOUNT | FEE (AUD) | TOTAL (AUD) |
|------------------------|------|------------|----------------------|---------------|-------------|
| 16/09/2022 11:51 PM | Sell | ETH/AUD | 0.43359374 | \$9.40841479 | \$931.43 |
| 16/09/2022 12:51 PM | Sell | THETA/ADA | 1000 | \$16.13337101 | \$1,597.2 |
| 16/09/2022 12:50 PM | Sell | LINK/ADA | 90 | \$10.02709645 | \$992.68 |
| 16/09/2022 12:49 PM | Sell | TFUEL/ADA | 1000 | \$0.80957808 | \$80.15 |
| 12/09/2022 09:38 PM | Sell | TFUEL/CTSI | 500 | \$0.44813778 | \$44.37 |
| 12/09/2022 09:36 PM | Sell | THETA/SSV | 500 | \$8.89002571 | \$880.11 |
| 30/08/2022 03:33 PM | Buy | TFUEL/AUD | 25358.0617016 | \$22.44514851 | \$2,266.96 |
| 30/08/2022 03:33 PM | Buy | THETA/AUD | 2787.84499581 | \$49.5049505 | \$5,000 |
| 30/08/2022 03:32 PM | Buy | ZRX/AUD | 217.14819278 | \$0.99009901 | \$100 |
| 30/08/2022 03:31 PM | Buy | THETA/AUD | 2228.53640871 | \$39.6039604 | \$4,000 |
| 30/08/2022 03:30 PM | Buy | SHIB/AUD | 52493438.32020998 | \$9.90108911 | \$1,000.01 |
| 30/08/2022 03:29 PM | Buy | LINK/AUD | 293.82957884 | \$29.7029703 | \$3,000 |
| 30/08/2022 03:28 PM | Buy | LTC/AUD | 12.13409448927 | \$1 | \$1,000 |
| 30/08/2022 03:26 PM | Buy | XRP/AUD | 1192.1603235827401 | \$0.57796028 | \$577.96 |
| 30/08/2022 03:26 PM | Buy | XRP/AUD | 4995.9482666741105 | \$2.42001924 | \$2,420.02 |
| 30/08/2022 03:25 PM | Buy | ETH/AUD | 0.433593742229999997 | \$0.99999998 | \$1,000 |
| 30/08/2022 02:46 PM | Buy | ZIL/AUD | 17722.32658702 | \$9.9009901 | \$1,000 |
| 30/08/2022 02:45 PM | Buy | TFUEL/AUD | 33365.95782542 | \$29.7029703 | \$3,000 |
| 30/08/2022 02:44 PM | Buy | THETA/AUD | 3884.78827903 | \$69.30693069 | \$7,000 |
| 29/08/2022 04:43 PM | Sell | SOL/AUD | 14.57486052 | \$6.48213241 | \$641.73 |

| DATE | TYPE | COIN | AMOUNT | FEE (AUD) | TOTAL (AUD) |
|------------------------|------|-----------|----------------|---------------|-------------|
| 29/08/2022 04:43 PM | Sell | DYDX/AUD | 292.39766081 | \$6.4977258 | \$643.27 |
| 29/08/2022 04:42 PM | Sell | IMX/AUD | 590.98162047 | \$7.23325686 | \$716.09 |
| 29/08/2022 04:42 PM | Sell | MATIC/AUD | 690.83435519 | \$7.87011058 | \$779.14 |
| 29/08/2022 04:42 PM | Sell | ADA/AUD | 1274.89714767 | \$8.04863174 | \$796.81 |
| 29/08/2022 04:42 PM | Sell | XRP/AUD | 1730.47004917 | \$8.10711234 | \$802.6 |
| 29/08/2022 04:41 PM | Sell | XLM/AUD | 5587.90330692 | \$8.33145094 | \$824.81 |
| 29/08/2022 04:41 PM | Sell | DAG/AUD | 12061.58944678 | \$11.93963338 | \$1,182.02 |
| 29/08/2022 04:40 PM | Sell | LINK/AUD | 240.56141294 | \$22.25800548 | \$2,203.54 |
| 29/08/2022 04:40 PM | Sell | ETH/AUD | 1.31995544 | \$28.02972042 | \$2,774.94 |
| 13/08/2022 02:46 PM | Buy | SOL/AUD | 14.56876456 | \$9.9009901 | \$1,000 |
| 13/08/2022 02:45 PM | Buy | DYDX/AUD | 292.39766081 | \$9.9009901 | \$1,000 |
| 13/08/2022 02:45 PM | Buy | IMX/AUD | 590.98162047 | \$9.9009901 | \$1,000 |
| 13/08/2022 02:44 PM | Buy | MATIC/AUD | 690.83435519 | \$9.9009901 | \$1,000 |
| 13/08/2022 02:44 PM | Buy | DAG/AUD | 6010.51840721 | \$9.9009901 | \$1,000 |
| 12/08/2022 10:34 AM | Sell | LINK/ETH | 200 | \$25.20616453 | \$2,495.41 |
| 08/08/2022 05:33 PM | Buy | ETH/AUD | 0.39546888 | \$10.14158416 | \$1,024.3 |
| 31/07/2022 11:44 AM | Buy | ADA/AUD | 1274.89714767 | \$9.9009901 | \$1,000 |
| 31/07/2022 11:23 AM | Buy | XLM/AUD | 5587.90330692 | \$9.9009901 | \$1,000 |
| 31/07/2022 11:23 AM | Buy | XRP/AUD | 1714.00461752 | \$9.9009901 | \$1,000 |
| 31/07/2022 11:19 AM | Buy | DAG/AUD | 6051.07103957 | \$9.9009901 | \$1,000 |

| DATE | TYPE | COIN | AMOUNT | FEE (AUD) | TOTAL (AUD) |
|------------------------|------|----------|--------------|--------------|-------------|
| 31/07/2022 02:29 AM | Buy | XRP/AUD | 16.46543165 | \$0.0990099 | \$10 |
| 29/07/2022 06:38 PM | Buy | LINK/AUD | 440.52863436 | \$49.5049505 | \$5,000 |

Deposit History

| CREATED | TYPE | REFERENCE | AMOUNT (AUD) |
|---------------------|------|------------------------------------|--------------|
| 26/01/2023 08:04 PM | POLi | 59BA550CCFCD4278E4444AB7LNUDNW9X9V | \$10,000 |
| 15/01/2023 06:24 PM | POLi | 59BA550CCFCD4278E4444AB7G2E9YGRPNW | \$2,500 |
| 30/08/2022 02:58 PM | POLi | 59BA550CCFCD4278E4444AB78KJPB9GDLA | \$20,000 |
| 13/08/2022 02:42 PM | POLi | 59BA550CCFCD4278E4444AB7YFL24JKD19 | \$5,000 |
| 31/07/2022 11:16 AM | POLi | 59BA550CCFCD4278E4444AB7PBTMDL611H | \$5,000 |
| 29/07/2022 06:35 PM | POLi | 59BA550CCFCD4278E4444AB7344U3RNWLU | \$5,000 |
| Total Deposits | | | \$47,500 |

Withdrawal History

| CREATED | STATUS | AMOUNT (AUD) |
|---------------------|-----------|--------------|
| 27/04/2023 04:37 PM | completed | \$2,246.48 |
| 25/04/2023 09:42 AM | completed | \$11,000 |
| 02/12/2022 10:04 PM | completed | \$21,791 |

Send Transaction History

No sends.

Receive Transaction History

| DATE | COIN | ADDRESS | AMOUNT | AUD AMOUNT |
|---------------------|-------|-------------------|-------------|------------|
| 15/06/2023 11:42 AM | LUNA2 | Terra 2.0 Airdrop | 0.91676961 | \$0.83 |
| 24/05/2023 10:17 AM | VTHO | GAS Credit | 12.37090233 | \$0.02 |
| 23/05/2023 11:57 AM | GAS | GAS Credit | 0.01869498 | \$0.08 |
| 17/05/2023 06:12 PM | LUNA2 | Terra 2.0 Airdrop | 0.91676961 | \$1.33 |

| DATE | COIN | ADDRESS | AMOUNT | AUD AMOUNT |
|------------------------|-------|--------------------|-------------|------------|
| 27/04/2023 02:17 PM | VTHO | GAS Credit | 16.32936367 | \$0.04 |
| 27/04/2023 01:33 PM | GAS | GAS Credit | 0.0248874 | \$0.12 |
| 15/04/2023 08:28 AM | LUNA2 | Terra 2.0 Airdrop | 0.91676961 | \$2.01 |
| 28/03/2023 11:07 AM | VTHO | GAS Credit | 16.32624742 | \$0.03 |
| 28/03/2023 10:27 AM | GAS | GAS Credit | 0.02487858 | \$0.13 |
| 15/03/2023 08:48 PM | LUNA2 | Terra 2.0 Airdrop | 0.91676961 | \$2.07 |
| 15/02/2023 09:04 PM | GAS | GAS Credit | 0.02491843 | \$0.12 |
| 15/02/2023 02:35 PM | VTHO | GAS Credit | 8.55097406 | \$0.02 |
| 45 /00 /0007 40.40 DNA | | Tours O.O. Aindron | 0.01676061 | ቀሳ ደኅ |

Financial Year Summary

1 JULY 2022 - 30 JUNE 2023



| Portfolio Valuation | Account Number | Account Name | Value as at 30 June 2023 |
|---------------------|----------------|--|--------------------------|
| Shares | 2686946 | MR ERICH JOHN BROWN + MR ERIC JOHN BROWN <brown SUPERFUND A/C></brown | \$0.00 |
| TOTAL PORTFOLIO VAL | UE | | \$0.00 |

Allocation as at 30 June 2023

Shares in your portfolio

There are no holdings on this account.

| Estimated Interest & Dividends | 2022-2023 Financial Year |
|---|--------------------------|
| Est. Franked Dividends | \$0.00 |
| Est. Unfranked Dividends | \$18.57 |
| Est. Franking Credits | \$0.00 |
| Est. Interest Received from Interest Rate Securities | \$0.00 |
| TOTAL INCOME | \$18.57 |

| Fees & Charges | 2022-2023 Financial Year |
|--------------------------------|--------------------------|
| Total Brokerage (inc. GST) | \$688.85 |
| Total Subscriptions (inc. GST) | \$0.00 |
| Other Fees (inc. GST) | \$0.00 |
| TOTAL FEES & CHARGES | \$688.85 |

Sectors in your portfolio

There are no holdings on this account.

Financial Year Summary



1 JULY 2022 - 30 JUNE 2023

This statement only provides information for CDIA accounts that have been designated as the settlement account for your Commonwealth Securities Limited Share Trading account as at 30 June. Please refer to NetBank for interest income from all other CBA accounts.

The interest shown is net of any non-resident or TFN withholding tax (if applicable). Please refer to Netbank for bank fees paid on your designated CDIA settlement account in the financial year.

The total brokerage outlined does not include any rebates you may have received over the financial year. Refer to your transaction statement records for this information. This report only includes an estimate of dividends paid for holdings held with Commonwealth Securities Limited as at the ex-dividend date. For instance, any dividends paid prior to holdings being transferred to Commonwealth Securities Limited are not included.

This statement is an estimated summary document only and it is not intended to replace any document which contains information that may be required for taxation purposes. You should therefore refer to your CHESS statements, dividend statements, confirmation contract notes and other investment or bank account statements for your records in this regard. This statement may not include information on accounts which have been closed, switched product type, transferred Holder Identification Number (HIN), or switched Participant Identification Number (PID) during the financial year.

This statement is issued by Commonwealth Securities Limited ABN 60 067 254 399 AFSL 238814 (CommSec), a wholly owned but non-guaranteed subsidiary of the Commonwealth Bank of Australia ABN 48 123 124 AFSL 234945. CommSec is a Market Participant of ASX Limited and Cboe Australia Pty Limited, a Clearing Participant of ASX Clear Pty Limited and a Settlement Participant of ASX Settlement Pty Limited. Information contained in this statement is believed to be accurate at the time the statement is generated. CBA and its subsidiaries do not accept any liability for any errors or omissions contained in this statement, no any responsibility for any action taken in reliance on this statement. This document contains general information only and does not take into account your individual objectives, financial and taxation situations or needs. Before acting on the information, consider the appropriateness of your own objectives, needs, financial and taxation situation and, if necessary, seek appropriate independent financial and taxation advice. CBA is not a registered tax (financial) adviser under the Tax Agent Services Act 2009. If there are any errors in this statement, please contact us.

Address: Commonwealth Securities Limited, Locked Bag 22, Australia Square NSW 1215 | Phone: 13 15 19 | Website: www.commsec.com.au

If you are not satisfied with the service or advice you receive from us, you are entitled to complain. We have established procedures to ensure that all enquiries and complaints are properly dealt with. Please refer to our Financial Services Guide for more information. If an issue has not been resolved to your satisfaction, you can lodge a complaint with the Australian Financial Complaints Authority. AFCA provides fair and independent financial services complaint resolution that is free to consumers. Website: www.afca.org.au, Telephone: 1800 931 678 (free call), Email: info@afca.org.au, In writing to: Australian Financial Complaints Authority, GPO Box 3, Melbourne VIC 3001.

Portfolio Valuation

30 JUNE 2023

SHARES - 2686946 - HIN 70996324

MR ERICH JOHN BROWN + MR ERIC JOHN BROWN < BROWN SUPERFUND A/C>

| Portfolio | Units | Unit Price | Portfolio Value | % of Portfolio |
|--|-------|------------|-----------------|----------------|
| There are no holdings on this account. | | | | |
| | | Sub Total | \$0.00 | 0.00% |

CommSec

Portfolio Valuation



30 JUNE 2023

The total brokerage outlined does not include any rebates you may have received over the financial year. Refer to your transaction statement records for this information.

This report only includes an estimate of dividends paid for holdings held with Commonwealth Securities Limited as at the ex-dividend date. For instance, any dividends paid prior to holdings being transferred to Commonwealth Securities Limited are not included.

This statement is an estimated summary document only and it is not intended to replace any document which contains information that may be required for taxation purposes. You should therefore refer to your CHESS statements, dividend statements, confirmation contract notes and other investment or bank account statements for your records in this regard. This statement may not include information on accounts which have been closed, switched product type, transferred Holder Identification Number (HIN), or switched Participant Identification Number (PID) during the financial year.

This statement is issued by Commonwealth Securities Limited ABN 60 067 254 399 AFSL 238814 (CommSec), a wholly owned but non-guaranteed subsidiary of the Commonwealth Bank of Australia ABN 48 123 124 AFSL 234945. CommSec is a Market Participant of ASX Limited and Cboe Australia Pty Limited, a Clearing Participant of ASX Clear Pty Limited and a Settlement Participant of ASX Settlement Pty Limited. Information contained in this statement is believed to be accurate at the time the statement is generated. CBA and its subsidiaries do not accept any liability for any errors or omissions contained in this statement, or any responsibility for any action taken in reliance on this statement. This document contains general information only and does not take into account your individual objectives, financial and taxation situations or needs. Before acting on the information, consider the appropriateness of your own objectives, needs, financial and taxation situation and, if necessary, seek appropriate independent financial and taxation advice. CBA is not a registered tax (financial) adviser under the Tax Agent Services Act 2009. If there are any errors in this statement, please contact us.

Address: Commonwealth Securities Limited, Locked Bag 22, Australia Square NSW 1215 | Phone: 13 15 19 | Website: www.commsec.com.au

If you are not satisfied with the service or advice you receive from us, you are entitled to complain. We have established procedures to ensure that all enquiries and complaints are properly dealt with. Please refer to our Financial Services Guide for more information. If an issue has not been resolved to your satisfaction, you can lodge a complaint with the Australian Financial Complaints Authority. AFCA provides fair and independent financial services complaint resolution that is free to consumers. Website: www.afca.org.au, Telephone: 1800 931 678 (free call), Email: info@afca.org.au, In writing to: Australian Financial Complaints Authority, GPO Box 3, Melbourne VIC 3001.

1 JULY 2022 - 30 JUNE 2023



| | Total Buys and Sells | 2022 - 2023 Financial Year |
|--------------|------------------------------------|----------------------------|
| MR ERIC JOHN | Total Buys (inc. Brokerage + GST) | \$34,109.70 |
| IND A/C> | Total Sells (inc. Brokerage + GST) | \$52,298.46 |

MR ERICH JOHN BROWN + MR ERIC JOHI BROWN <BROWN SUPERFUND A/C>

SHARES - 2686946 - HIN 70996324

| | | 1 |
|--|--|---|
| | | |
| | | |
| | | |
| | | |

| CGC - COSTA GROUP HOLDINGS FPO (ORDINARY FULLY PAID) | | | | | | | | | |
|--|------|----------|------------|-------------|---------------|--------|-----------|-------------|--|
| Date | Туре | Quantity | Unit Price | Trade Value | Brokerage+GST | GST | CNote | Total Value | |
| 22-Jul-2022 | Sell | -2,000 | \$2.5650 | -\$5,130.00 | \$29.95 | \$2.72 | 135427623 | -\$5,100.05 | |
| 14-Jul-2022 | Buy | 2,000 | \$2.5500 | \$5,100.00 | \$29.95 | \$2.72 | 135199545 | \$5,129.95 | |
| | | | | Sub Total | \$59.90 | \$5.44 | | \$29.90 | |

| CXM - CENTREX LIMITED FPO (ORDINARY FULLY PAID) | | | | | | | | | | |
|---|----------|----------|------------|-------------|---------------|--------|-----------|-------------|--|--|
| Date | Туре | Quantity | Unit Price | Trade Value | Brokerage+GST | GST | CNote | Total Value | | |
| 14-Sep-20 | 022 Sell | -29,411 | \$.1675 | -\$4,926.34 | \$29.95 | \$2.72 | 137029499 | -\$4,896.39 | | |
| | | | | Sub Total | \$29.95 | \$2.72 | | -\$4,896.39 | | |

| MVR - V | MVR - VANECK RESOURCES ETF UNITS (VANECK AUSTRALIAN RESOURCES ETF) | | | | | | | | | |
|----------|--|----------|------------|-------------|---------------|--------|-----------|-------------|--|--|
| Date | Туре | Quantity | Unit Price | Trade Value | Brokerage+GST | GST | CNote | Total Value | | |
| 02-Sep-2 | 022 Buy | 250 | \$33.0000 | \$8,250.00 | \$29.95 | \$2.72 | 136663333 | \$8,279.95 | | |
| | | | | Sub Total | \$29.95 | \$2.72 | | \$8,279.95 | | |

| OGC - OCEANAGOLD CORP. CDI 1:1 (CHESS DEPOSITARY INTEREST 1:1) | | | | | | | | | |
|--|----------|----------|------------|-------------|---------------|--------|-----------|-------------|--|
| Date | Туре | Quantity | Unit Price | Trade Value | Brokerage+GST | GST | CNote | Total Value | |
| 15-Aug-2 | 022 Sell | -2,000 | \$2.3800 | -\$4,760.00 | \$29.95 | \$2.72 | 136042334 | -\$4,730.05 | |
| | | | | Sub Total | \$29.95 | \$2.72 | | -\$4,730.05 | |

| 000 - BETASHARESCRUDEOIL ETF UNITS (BETASHARES CRUDE OIL INDEX ETF - CH (SYNTHETIC)) | | | | | | | | | |
|--|---------|----------|------------|-------------|---------------|--------|-----------|-------------|--|
| Date | Туре | Quantity | Unit Price | Trade Value | Brokerage+GST | GST | CNote | Total Value | |
| 15-Sep-202 | 22 Sell | -1,000 | \$6.0600 | -\$6,060.00 | \$29.95 | \$2.72 | 137040548 | -\$6,030.05 | |
| 31-Aug-202 | 22 Buy | 1,000 | \$6.3000 | \$6,300.00 | \$29.95 | \$2.72 | 136573686 | \$6,329.95 | |
| | | | | Sub Total | \$59.90 | \$5.44 | | \$299.90 | |

| QAU - B | QAU - BETASHARES GOLD ETF ETF UNITS (BETASHARES GOLD BULLION ETF - CURRENCY HEDGED) | | | | | | | | | |
|----------|---|----------|------------|-------------|---------------|--------|-----------|-------------|--|--|
| Date | Туре | Quantity | Unit Price | Trade Value | Brokerage+GST | GST | CNote | Total Value | | |
| 15-Sep-2 | 2022 Sell | -400 | \$14.7700 | -\$5,908.00 | \$29.95 | \$2.72 | 137050920 | -\$5,878.05 | | |
| | | | | Sub Total | \$29.95 | \$2.72 | | -\$5,878.05 | | |

1 JULY 2022 - 30 JUNE 2023

| RRL - REGIS RESOURCES FPO (ORDINARY FULLY PAID) | | | | | | | | | | |
|---|------|----------|------------|-------------|---------------|--------|-----------|-------------|--|--|
| Date | Туре | Quantity | Unit Price | Trade Value | Brokerage+GST | GST | CNote | Total Value | | |
| 15-Sep-2022 | Sell | -500 | \$1.5752 | -\$787.58 | \$29.95 | \$2.72 | 137047539 | -\$757.63 | | |
| 30-Aug-2022 | Sell | -2,500 | \$1.5000 | -\$3,750.00 | \$29.95 | \$2.72 | 136535640 | -\$3,720.05 | | |
| 14-Jul-2022 | Buy | 3,000 | \$1.5200 | \$4,560.00 | \$29.95 | \$2.72 | 135206807 | \$4,589.95 | | |
| | | | | Sub Total | \$89.85 | \$8.16 | | \$112.27 | | |

| SLR - SILVER LAKE RESOURCE FPO (ORDINARY FULLY PAID) | | | | | | | | | | |
|--|------|----------|------------|-------------|---------------|--------|-----------|-------------|--|--|
| Date | Туре | Quantity | Unit Price | Trade Value | Brokerage+GST | GST | CNote | Total Value | | |
| 15-Sep-2022 | Sell | -527 | \$1.2200 | -\$642.94 | \$29.95 | \$2.72 | 137047804 | -\$612.99 | | |
| 30-Aug-2022 | Sell | -1,500 | \$1.2800 | -\$1,920.00 | \$29.95 | \$2.72 | 136536457 | -\$1,890.05 | | |
| | | | | Sub Total | \$59.90 | \$5.44 | | -\$2,503.04 | | |

| SNAS - ETFS SNAS TMF UNITS (ETFS ULTRA SHORT NASDAQ 100 HEDGE FUND) | | | | | | | | | | | |
|---|------|----------|------------|-------------|---------------|--------|-----------|-------------|--|--|--|
| Date | Туре | Quantity | Unit Price | Trade Value | Brokerage+GST | GST | CNote | Total Value | | | |
| 15-Sep-2022 | Sell | -1,000 | \$4.6100 | -\$4,610.00 | \$29.95 | \$2.72 | 137047968 | -\$4,580.05 | | | |
| 14-Jul-2022 | Buy | 1,000 | \$5.2000 | \$5,200.00 | \$29.95 | \$2.72 | 135215565 | \$5,229.95 | | | |
| | | | | Sub Total | \$59.90 | \$5.44 | | \$649.90 | | | |

| SSR - SSR MINING INC. CDI 1:1 (CDI 1:1 FOREIGN EXEMPT TSX) | | | | | | | | | | |
|--|---------|----------|------------|-------------|---------------|--------|-----------|-------------|--|--|
| Date | Туре | Quantity | Unit Price | Trade Value | Brokerage+GST | GST | CNote | Total Value | | |
| 14-Sep-202 | 22 Sell | -25 | \$20.4840 | -\$512.10 | \$29.95 | \$2.72 | 137030292 | -\$482.15 | | |
| 08-Sep-202 | 22 Sell | -220 | \$20.5200 | -\$4,514.40 | \$0.00 | \$0.00 | 136824003 | -\$4,514.40 | | |
| 30-Aug-202 | 22 Sell | -5 | \$20.5000 | -\$102.50 | \$29.95 | \$2.72 | 136572502 | -\$72.55 | | |
| | | | | Sub Total | \$59.90 | \$5.44 | | -\$5,069.10 | | |

TUL - TULLA RESOURCES CDI 1:1 (CHESS DEPOSITARY INTERESTS 1:1)

| | | • | | | · · · · · · · · · · · · · · · · · · · | | | |
|-------------|------|----------|------------|-------------|---------------------------------------|--------|-----------|-------------|
| Date | Туре | Quantity | Unit Price | Trade Value | Brokerage+GST | GST | CNote | Total Value |
| 15-Sep-2022 | Sell | -1,000 | \$.4938 | -\$493.83 | \$29.95 | \$2.72 | 137049517 | -\$463.88 |
| 06-Sep-2022 | Sell | -1,302 | \$.5200 | -\$677.04 | \$0.00 | \$0.00 | 136749003 | -\$677.04 |
| 01-Sep-2022 | Sell | -67 | \$.5200 | -\$34.84 | \$0.00 | \$0.00 | 136661981 | -\$34.84 |
| 31-Aug-2022 | Sell | -3,047 | \$.5200 | -\$1,584.44 | \$0.00 | \$0.00 | 136615627 | -\$1,584.44 |
| 30-Aug-2022 | Sell | -1,480 | \$.5200 | -\$769.60 | \$29.95 | \$2.72 | 136572503 | -\$739.65 |
| | | | | Sub Total | \$59.90 | \$5.44 | | -\$3,499.85 |

| WGX - WESTGOLD RESOURCES. FPO (ORDINARY FULLY PAID) | | | | | | | | | | |
|---|--------|----------|------------|-------------|---------------|--------|-----------|-------------|--|--|
| Date | Туре | Quantity | Unit Price | Trade Value | Brokerage+GST | GST | CNote | Total Value | | |
| 14-Sep-202 | 2 Sell | -1,200 | \$.8500 | -\$1,020.00 | \$29.95 | \$2.72 | 137029775 | -\$990.05 | | |
| 31-Aug-202 | 2 Sell | -2,800 | \$.9300 | -\$2,604.00 | \$29.95 | \$2.72 | 136612043 | -\$2,574.05 | | |

1 JULY 2022 - 30 JUNE 2023

| WGX - WESTGOLD RESOURCES. FPO | |
|-------------------------------|--|
| TECHCOLOUR RECOORDED. IT O | |

| Date | Туре | Quantity | Unit Price | Trade Value | Brokerage+GST | GST | CNote | Total Value |
|-------------|--------|----------|------------|-------------|---------------|---------|-----------|-------------|
| 26-Aug-202 | 2 Sell | -2,000 | \$1.0000 | -\$2,000.00 | \$29.95 | \$2.72 | 136446735 | -\$1,970.05 |
| 14-Jul-2022 | Buy | 4,000 | \$1.1300 | \$4,520.00 | \$29.95 | \$2.72 | 135201446 | \$4,549.95 |
| | | | | Sub Total | \$119.80 | \$10.88 | | -\$984.20 |

1 JULY 2022 - 30 JUNE 2023

CommSec

The transaction summary is only able to display information available to Commonwealth Securities Limited. Certain transactions may not be displayed, including but not limited to transactions made off market such as Initial Public Offerings (IPOs) and Delivery vs Payment Settlements (DvP). Transactions regarding corporate actions or stock transfers are not included and can be found on your statements as issued by the company or the share registry. Transactions for Issuer Sponsored holdings placed outside of this account are not included in this summary. Links to some of the key share registries can be found below:

Computershare (http://www.computershare.com/au/Pages/default.aspx)

Link Market Services (https://investorcentre.linkmarketservices.com.au/Login.aspx/Login)

Boardroom Limited (https://boardroomlimited.com.au) Security Transfer Registrars (https://www.securitytransfer.com.au)

Advanced Share Registry Services (http://www.advancedshare.com.au/Home.aspx)

The total brokerage outlined does not include any rebates you may have received over the financial year. Refer to your transaction statement records for this information. This report only includes an estimate of dividends paid for holdings held with Commonwealth Securities Limited as at the ex-dividend date. For instance, any dividends paid prior to holdings being transferred to Commonwealth Securities Limited are not included.

This statement is an estimated summary document only and it is not intended to replace any document which contains information that may be required for taxation purposes. You should therefore refer to your CHESS statements, dividend statements, confirmation contract notes and other investment or bank account statements for your records in this regard. This statement may not include information on accounts which have been closed, switched product type, transferred Holder Identification Number (HIN), or switched Participant Identification Number (PID) during the financial year.

This statement is issued by Commonwealth Securities Limited ABN 60 067 254 399 AFSL 238814 (CommSec), a wholly owned but non-guaranteed subsidiary of the Commonwealth Bank of Australia ABN 48 123 124 AFSL 234945. CommSec is a Market Participant of ASX Limited and Cboe Australia Pty Limited, a Clearing Participant of ASX Clear Pty Limited and a Settlement Participant of ASX Settlement Pty Limited. Information contained in this statement is believed to be accurate at the time the statement is generated. CBA and its subsidiaries do not accept any liability for any errors or omissions contained in this statement, or any responsibility for any action taken in reliance on this statement. This document contains general information only and does not take into account your individual objectives, financial and taxation situations or needs. Before acting on the information, consider the appropriateness of your own objectives, needs, financial and taxation situation and, if necessary, seek appropriate independent financial and taxation advice. CBA is not a registered tax (financial) adviser under the Tax Agent Services Act 2009. If there are any errors in this statement, please contact us.

Address: Commonwealth Securities Limited, Locked Bag 22, Australia Square NSW 1215 | Phone: 13 15 19 | Website: www.commsec.com.au

If you are not satisfied with the service or advice you receive from us, you are entitled to complain. We have established procedures to ensure that all enquiries and complaints are properly dealt with. Please refer to our Financial Services Guide for more information. If an issue has not been resolved to your satisfaction, you can lodge a complaint with the Australian Financial Complaints Authority. AFCA provides fair and independent financial services complaint resolution that is free to consumers. Website: www.afca.org.au, Telephone: 1800 931 678 (free call), Email: info@afca.org.au, In writing to: Australian Financial Complaints Authority, GPO Box 3, Melbourne VIC 3001.

Interest & Estimated Dividend Summary

\$0.00

1 JULY 2022 - 30 JUNE 2023

SHARES - 2686946 - HIN 70996324

MR ERICH JOHN BROWN + MR ERIC JOHN BROWN < BROWN SUPERFUND A/C>

| ESTIMATED DIVIDEND SUMMARY | | | | | | | | | | |
|--|-----------------|---------|-----------------------|-----------|--------------------------|------------------------|------------------------|-------------------------|--|--|
| SSR - SSR MINING INC. CDI 1:1 (CDI 1:1 FOREIGN EXEMPT TSX) | | | | | | | | | | |
| Ex-div date | Payment Date | Туре | Dividend per share | Units | Est. Unfranked Amount | Est. Franked Amount | Est. Total Dividend | Est. Franking Credit | | |
| 11-Aug-2022 | 07-Sep-2022 | Interim | \$0.0743 | 250 | \$18.57 | \$0.00 | \$18.57 | \$0.00 | | |
| | | | | Sub Total | \$18.57 | \$0.00 | \$18.57 | \$0.00 | | |
| | | | | TOTAL | \$18.57 | \$0.00 | \$18.57 | \$0.00 | | |

ESTIMATED INTEREST RECEIVED

There are no transactions on this account.

TOTAL



1 JULY 2022 - 30 JUNE 2023

(1) This is an estimate prepared by Commonwealth Securities Limited based upon units that you hold in accordance with our records and may not distinguish between cash dividends or dividends reinvested through any particular company's dividend reinvestment plan. Your actual entitlement will be determined by information recorded in the company's share registry at the relevant record dates. Amounts that may have been withheld for failing to provide your tax file number to your share registries are not disclosed on this report.

Dividends are estimated by CommSec based on the total registered Units held on the Record Date of the dividend. The following fields are estimated in accordance with the calculations outlined below:

- (a) Units = Total registered units of security held on the Record Date of the dividend
- (b) Est. Unfranked Amount = Units X Dividend per security X Unfranked % (c) Est. Franked Amount = Units X Dividend per security X Franked %
- (d) Est. Franking Credit = (Est. Franked Amount X company tax rate)/(100 company tax rate)
- (e) Est. Total Dividend = Units x Dividend per security

(2) In order to be eligible to claim the benefit of a franking credit, you must be a 'qualified person'. You will be a qualified person if you satisfy: One of the specific concessions in the legislation (for example, you are an individual whose total franking credit entitlement for the income year does not exceed \$5,000); and/or

The 45-day rule The 45-day rule requires that if you are an Australian tax resident shareholder, you must have held the security 'at risk' for at least 45 consecutive days, not including date of purchase and date of sale. Where the 45 day holding requirement has not been satisfied, the 45-day rule may apply to deny the franking credits attached to the dividend received in respect of the particular security. The 45-day rule is complex. You

45 day holding requirement has not been satisfied, the 45-day rule may apply to deny the franking credits attached to the dividend received in respect of the particular security. The 45-day rule is complex. You should obtain your own taxation advice to understand how these provisions apply to you.

Please refer to the statements provided by the Share Registry for tax return purposes. These may include details of any foreign tax credits you may be entitled to and breakdown of any trust distribution you may have received.

For details of the components of your ASX listed trust distributions you will need to refer to the Annual Tax Statement issued by the trust manager.

The total brokerage outlined does not include any rebates you may have received over the financial year. Refer to your transaction statement records for this information. This report only includes an estimate of dividends paid for holdings held with Commonwealth Securities Limited as at the ex-dividend date. For instance, any dividends paid prior to holdings being transferred to

Commonwealth Securities Limited are not included.

This statement is an estimated summary document only and it is not intended to replace any document which contains information that may be required for taxation purposes. You should therefore refer to your CHESS statements, dividend statements, confirmation contract notes and other investment or bank account statements for your records in this regard. This statement may not include information on accounts which have been closed, switched product type, transferred Holder Identification Number (HIN), or switched Participant Identification Number (PID) during the financial year.

This statement is issued by Commonwealth Securities Limited ABN 60 067 254 399 AFSL 238814 (CommSec), a wholly owned but non-guaranteed subsidiary of the Commonwealth Bank of Australia ABN 48 123 124 AFSL 234945. CommSec is a Market Participant of ASX Limited and Cboe Australia Pty Limited, a Clearing Participant of ASX Clear Pty Limited and a Settlement Participant of ASX Settlement Pty Limited. Information contained in this statement is believed to be accurate at the time the statement is generated. CBA and its subsidiaries do not accept any liability for any errors or omissions contained in this statement. This document contains generated information only and does not take into account your individual objectives, financial and taxation situations or needs. Before acting on the information, consider the appropriateness of your own objectives, needs, financial and taxation and, if necessary, seek appropriate independent financial and taxation advice. CBA is not a registered tax (financial) adviser under the Tax Agent Services Act 2009. If there are any errors in this statement, please contact us.

Address: Commonwealth Securities Limited, Locked Bag 22, Australia Square NSW 1215 | Phone: 13 15 19 | Website: www.commsec.com.au

If you are not satisfied with the service or advice you receive from us, you are entitled to complain. We have established procedures to ensure that all enquiries and complaints are properly dealt with. Please refer to our Financial Services Guide for more information. If an issue has not been resolved to your satisfaction, you can lodge a complaint with the Australian Financial Complaints Authority. AFCA provides fair and independent financial services complaint resolution that is free to consumers. Website: www.afca.org.au, Telephone: 1800 931 678 (free call), Email: info@afca.org.au, In writing to: Australian Financial Complaints Authority, GPO Box 3, Melbourne VIC 3001.

1 JULY 2022 - 30 JUNE 2023

| GLOSSARY | |
|------------------------------------|--|
| Units | The number of registered securities that you own. |
| Unit Price | The Portfolio Valuation 'Unit Price' is calculated using a 'Reference' Price provided by the ASX which takes into account an adjustment to determine value at Close of Market if the Security does not trade in the Closing Single Price Auction on the Valuation Date. |
| Brokerage | The fee or charge that is paid by you when transacting a buy or sell. |
| Holder Identification Number (HIN) | When you are CHESS sponsored with a Broker you will be issued a unique number, called a HIN. Multiple holdings can be registered under the single HIN. A HIN starts with the letter X and usually followed by 10 numbers, e.g. X0001234567. |
| Dividend | A dividend is a payment made to shareholders from the company. This payment is a portion of the company's profits. ASX listed companies typically pay dividends twice a year, usually as an 'interim' dividend and a 'final dividend'. From time to time, a company may also pay a 'special' dividend. |
| Ex-dividend date | The ex-dividend date occurs two business days before the company's Record Date. To be entitled to a dividend a shareholder must have purchased the shares before the ex-dividend date. If you purchase shares on or after that date, the previous owner of the shares (and not you) is entitled to the dividend. |
| Interim dividend | A dividend paid during the year, usually accompanying a company's interim financial statements. |
| Final dividend | A dividend paid at the end of a company's financial year, representing a return based on the previous twelve months' financial performance and the future outlook. |
| Special dividend | A dividend paid by the company outside typical recurring (interim and final) dividend cycle. |
| Record date | The record date is the date the share registries use in determining who is entitled to a dividend or entitlement associated with a security. Those who held the security in the company and were on the register on the record date are eligible for the entitlement. |
| Payment date | The date on which a declared dividend is scheduled to be paid. |
| Unfranked dividend | Dividends which do not carry a franking credit. |
| Franked dividend | Franked dividends are paid to security holders out of profits on which the company has already paid tax. |
| Franking /Imputation Credit | A franking credit is your share of tax paid by a company on the profits from which your dividend is paid. They are also known as Imputation Credits. |
| Total subscription | Total subscription can include, but is not limited to market data and research subscription fees and share trade alerts. |
| Other fees | Other fees can include, but are not limited to: Off market transfer fees, conditional trading fees, rejection fees, early and late settlement fees, fail fees, SRN query, rebooking fees, cheque payment fee or cheque dishonour fees and the printing and posting of contract notes. |
| Corporate action (CA) | Any action initiated by the company or corporation, for the purpose of giving an entitlement to shareholders. |
| | |

CommSec

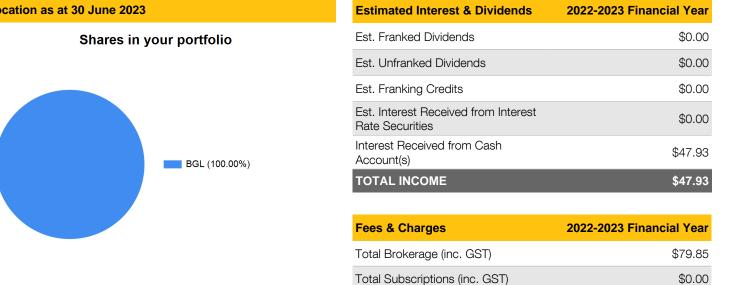
Financial Year Summary

1 JULY 2022 - 30 JUNE 2023



| Portfolio Valuation | Account Number | Account Name | Value as at 30 June 2023 |
|---------------------|----------------|---|--------------------------|
| Shares | 4806229 | MR ERICH JOHN BORNMAN BROWN + MRS MARIA BROWN <brown a="" c="" sf=""></brown> | \$2,540.00 |
| CDIA | 32859658 | MR ERICH JOHN BORNMAN BROWN + MRS MARIA BROWN <brown a="" c="" sf=""></brown> | \$3,317.58 |
| TOTAL PORTFOLIO VAL | UE | | \$5 857 58 |

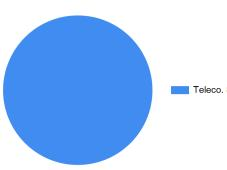
Allocation as at 30 June 2023



Other Fees (inc. GST)

TOTAL FEES & CHARGES

Sectors in your portfolio



Teleco. Services (100.00%)

\$0.00

\$79.85

Financial Year Summary



1 JULY 2022 - 30 JUNE 2023

This statement only provides information for CDIA accounts that have been designated as the settlement account for your Commonwealth Securities Limited Share Trading account as at 30 June. Please refer to NetBank for interest income from all other CBA accounts.

The interest shown is net of any non-resident or TFN withholding tax (if applicable). Please refer to Netbank for bank fees paid on your designated CDIA settlement account in the financial year.

The total brokerage outlined does not include any rebates you may have received over the financial year. Refer to your transaction statement records for this information. This report only includes an estimate of dividends paid for holdings held with Commonwealth Securities Limited as at the ex-dividend date. For instance, any dividends paid prior to holdings being transferred to Commonwealth Securities Limited are not included.

This statement is an estimated summary document only and it is not intended to replace any document which contains information that may be required for taxation purposes. You should therefore refer to your CHESS statements, dividend statements, confirmation contract notes and other investment or bank account statements for your records in this regard. This statement may not include information on accounts which have been closed, switched product type, transferred Holder Identification Number (HIN), or switched Participant Identification Number (PID) during the financial year.

This statement is issued by Commonwealth Securities Limited ABN 60 067 254 399 AFSL 238814 (CommSec), a wholly owned but non-guaranteed subsidiary of the Commonwealth Bank of Australia ABN 48 123 124 AFSL 234945. CommSec is a Market Participant of ASX Limited and Cboe Australia Pty Limited, a Clearing Participant of ASX Clear Pty Limited and a Settlement Participant of ASX Settlement Pty Limited. Information contained in this statement is believed to be accurate at the time the statement is generated. CBA and its subsidiaries do not accept any liability for any errors or omissions contained in this statement, no any responsibility for any action taken in reliance on this statement. This document contains general information only and does not take into account your individual objectives, financial and taxation situations or needs. Before acting on the information, consider the appropriateness of your own objectives, needs, financial and taxation situation and, if necessary, seek appropriate independent financial and taxation advice. CBA is not a registered tax (financial) adviser under the Tax Agent Services Act 2009. If there are any errors in this statement, please contact us.

Address: Commonwealth Securities Limited, Locked Bag 22, Australia Square NSW 1215 | Phone: 13 15 19 | Website: www.commsec.com.au

If you are not satisfied with the service or advice you receive from us, you are entitled to complain. We have established procedures to ensure that all enquiries and complaints are properly dealt with. Please refer to our Financial Services Guide for more information. If an issue has not been resolved to your satisfaction, you can lodge a complaint with the Australian Financial Complaints Authority. AFCA provides fair and independent financial services complaint resolution that is free to consumers. Website: www.afca.org.au, Telephone: 1800 931 678 (free call), Email: info@afca.org.au, In writing to: Australian Financial Complaints Authority, GPO Box 3, Melbourne VIC 3001.

Portfolio Valuation



30 JUNE 2023

SHARES - 4806229 - HIN 113129247

MR ERICH JOHN BORNMAN BROWN + MRS MARIA BROWN < BROWN SF A/C>

| Portfolio | Units | Unit Price | Portfolio Value | % of Portfolio |
|---|-------|------------|-----------------|----------------|
| BGL - BELLEVUE GOLD LTD FPO (ORDINARY FULLY PAID) | 2,000 | \$1.2700 | \$2,540.00 | 43.36% |
| | | Sub Total | \$2,540.00 | 43.36% |
| | | | | |
| Cash Accounts | | | Portfolio Value | % of Portfolio |
| | | | | |

| | TOTAL | \$5,857.58 | 100.00% |
|-----------------------|-------|------------|---------|
| CDIA - 06716732859658 | | \$3,317.58 | 56.64% |

Portfolio Valuation



30 JUNE 2023

This statement only provides information for CDIA accounts that have been designated as the settlement account for your Commonwealth Securities Limited Share Trading account as at 30 June. Please refer to NetBank for interest income from all other CBA accounts.

The interest shown is net of any non-resident or TFN withholding tax (if applicable). Please refer to Netbank for bank fees paid on your designated CDIA settlement account in the financial year.

The total brokerage outlined does not include any rebates you may have received over the financial year. Refer to your transaction statement records for this information. This report only includes an estimate of dividends paid for holdings held with Commonwealth Securities Limited as at the ex-dividend date. For instance, any dividends paid prior to holdings being transferred to Commonwealth Securities Limited are not included.

This statement is an estimated summary document only and it is not intended to replace any document which contains information that may be required for taxation purposes. You should therefore refer to your CHESS statements, dividend statements, confirmation contract notes and other investment or bank account statements for your records in this regard. This statement may not include information on accounts which have been closed, switched product type, transferred Holder Identification Number (HIN), or switched Participant Identification Number (PID) during the financial year.

This statement is issued by Commonwealth Securities Limited ABN 60 067 254 399 AFSL 238814 (CommSec), a wholly owned but non-guaranteed subsidiary of the Commonwealth Bank of Australia ABN 48 123 124 AFSL 234945. CommSec is a Market Participant of ASX Limited and Cboe Australia Pty Limited, a Clearing Participant of ASX Clear Pty Limited and a Settlement Participant of ASX Settlement Pty Limited. Information contained in this statement is believed to be accurate at the time the statement is generated. CBA and its subsidiaries do not accept any liability for any errors or omissions contained in this statement, or any responsibility for any action taken in reliance on this statement. This document contains general information only and does not take into account your individual objectives, financial and taxation situations or needs. Before acting on the information, consider the appropriateness of your own objectives, needs, financial and taxation situation and, if necessary, seek appropriate independent financial and taxation advice. CBA is not a registered tax (financial) adviser under the Tax Agent Services Act 2009. If there are any errors in this statement, please contact us.

Address: Commonwealth Securities Limited, Locked Bag 22, Australia Square NSW 1215 | Phone: 13 15 19 | Website: www.commsec.com.au

If you are not satisfied with the service or advice you receive from us, you are entitled to complain. We have established procedures to ensure that all enquiries and complaints are properly dealt with. Please refer to our Financial Services Guide for more information. If an issue has not been resolved to your satisfaction, you can lodge a complaint with the Australian Financial Complaints Authority. AFCA provides fair and independent financial services complaint resolution that is free to consumers. Website: www.afca.org.au, Telephone: 1800 931 678 (free call), Email: info@afca.org.au, In writing to: Australian Financial Complaints Authority, GPO Box 3, Melbourne VIC 3001.

Transaction Summary

1 JULY 2022 - 30 JUNE 2023



| | Total Buys and Sells | 2022 - 2023 Financial Year |
|---|------------------------------------|----------------------------|
| MR ERICH JOHN BORNMAN BROWN + MRS | Total Buys (inc. Brokerage + GST) | \$2,389.95 |
| MARIA BROWN <brown a="" c="" sf=""></brown> | Total Sells (inc. Brokerage + GST) | \$15,792.60 |

SHARES - 4806229 - HIN 113129247

| BGL - BE | ELLEVUE GOL | D LTD FPO (OR | | LY PAID) | | | | |
|----------|-------------|---------------|------------|-------------|---------------|--------|-----------|-------------|
| Date | Туре | Quantity | Unit Price | Trade Value | Brokerage+GST | GST | CNote | Total Value |
| 23-Sep-2 | 022 Buy | 2,000 | \$.7450 | \$1,490.00 | \$19.95 | \$1.81 | 137245925 | \$1,509.95 |
| | | | | Sub Total | \$19.95 | \$1.81 | | \$1,509.95 |

| BOE - BO | OSS ENERGY I | LTD FPO (ORDI | NARY FULL | (PAID) | | | | |
|----------|--------------|---------------|------------|-------------|---------------|--------|-----------|-------------|
| Date | Туре | Quantity | Unit Price | Trade Value | Brokerage+GST | GST | CNote | Total Value |
| 26-Sep-2 | 022 Sell | -3,000 | \$2.3500 | -\$7,050.00 | \$19.95 | \$1.81 | 137286490 | -\$7,030.05 |
| | | | | Sub Total | \$19.95 | \$1.81 | | -\$7,030.05 |

| MVR - VA | NECK RESOL | JRCES ETF UN | TS (VANECK | | RESOURCES ETF) | | | |
|-----------|------------|--------------|------------|-------------|----------------|--------|-----------|-------------|
| Date | Туре | Quantity | Unit Price | Trade Value | Brokerage+GST | GST | CNote | Total Value |
| 26-Sep-20 |)22 Sell | -250 | \$31.9800 | -\$7,995.00 | \$19.95 | \$1.81 | 137299999 | -\$7,975.05 |
| | | | | Sub Total | \$19.95 | \$1.81 | | -\$7,975.05 |

| PDN - PAL | ADIN ENE | RGY LTD FPO (O | RDINARY FU | ILLY PAID) | | | | |
|------------|----------|----------------|------------|-------------|---------------|--------|-----------|-------------|
| Date | Туре | Quantity | Unit Price | Trade Value | Brokerage+GST | GST | CNote | Total Value |
| 23-Sep-202 | 2 Sell | -1,000 | \$.7975 | -\$797.50 | \$10.00 | \$0.91 | 137247693 | -\$787.50 |
| 16-Sep-202 | 2 Buy | 1,000 | \$.8700 | \$870.00 | \$10.00 | \$0.91 | 137079632 | \$880.00 |
| | | | | Sub Total | \$20.00 | \$1.82 | | \$92.50 |

Transaction Summary

1 JULY 2022 - 30 JUNE 2023

CommSec

The transaction summary is only able to display information available to Commonwealth Securities Limited. Certain transactions may not be displayed, including but not limited to transactions made off market such as Initial Public Offerings (IPOs) and Delivery vs Payment Settlements (DvP). Transactions regarding corporate actions or stock transfers are not included and can be found on your statements as issued by the company or the share registry. Transactions for Issuer Sponsored holdings placed outside of this account are not included in this summary. Links to some of the key share registries can be found below:

Computershare (http://www.computershare.com/au/Pages/default.aspx)

Link Market Services (https://investorcentre.linkmarketservices.com.au/Login.aspx/Login)

Boardroom Limited (https://boardroomlimited.com.au) Security Transfer Registrars (https://www.securitytransfer.com.au)

Advanced Share Registry Services (http://www.advancedshare.com.au/Home.aspx)

The total brokerage outlined does not include any rebates you may have received over the financial year. Refer to your transaction statement records for this information. This report only includes an estimate of dividends paid for holdings held with Commonwealth Securities Limited as at the ex-dividend date. For instance, any dividends paid prior to holdings being transferred to Commonwealth Securities Limited are not included.

This statement is an estimated summary document only and it is not intended to replace any document which contains information that may be required for taxation purposes. You should therefore refer to your CHESS statements, dividend statements, confirmation contract notes and other investment or bank account statements for your records in this regard. This statement may not include information on accounts which have been closed, switched product type, transferred Holder Identification Number (HIN), or switched Participant Identification Number (PID) during the financial year.

This statement is issued by Commonwealth Securities Limited ABN 60 067 254 399 AFSL 238814 (CommSec), a wholly owned but non-guaranteed subsidiary of the Commonwealth Bank of Australia ABN 48 123 124 AFSL 234945. CommSec is a Market Participant of ASX Limited and Cboe Australia Pty Limited, a Clearing Participant of ASX Clear Pty Limited and a Settlement Participant of ASX Settlement Pty Limited. Information contained in this statement is believed to be accurate at the time the statement is generated. CBA and its subsidiaries do not accept any liability for any errors or omissions contained in this statement, or any responsibility for any action taken in reliance on this statement. This document contains general information only and does not take into account your individual objectives, financial and taxation situations or needs. Before acting on the information, consider the appropriateness of your own objectives, needs, financial and taxation situation and, if necessary, seek appropriate independent financial and taxation advice. CBA is not a registered tax (financial) adviser under the Tax Agent Services Act 2009. If there are any errors in this statement, please contact us.

Address: Commonwealth Securities Limited, Locked Bag 22, Australia Square NSW 1215 | Phone: 13 15 19 | Website: www.commsec.com.au

If you are not satisfied with the service or advice you receive from us, you are entitled to complain. We have established procedures to ensure that all enquiries and complaints are properly dealt with. Please refer to our Financial Services Guide for more information. If an issue has not been resolved to your satisfaction, you can lodge a complaint with the Australian Financial Complaints Authority. AFCA provides fair and independent financial services complaint resolution that is free to consumers. Website: www.afca.org.au, Telephone: 1800 931 678 (free call), Email: info@afca.org.au, In writing to: Australian Financial Complaints Authority, GPO Box 3, Melbourne VIC 3001.

1 JULY 2022 - 30 JUNE 2023

SHARES - 4806229 - HIN 113129247

MR ERICH JOHN BORNMAN BROWN + MRS MARIA BROWN < BROWN SF A/C>

| ESTIMATED DIVIDEND SUMMARY | | |
|--|-------|----------|
| There are no transactions on this account. | | |
| TOTAL | | \$0.00 |
| | | |
| ESTIMATED INTEREST RECEIVED | | |
| There are no transactions on this account. | | |
| TOTAL | | \$0.00 |
| INTEREST INCOME SUMMARY | | |
| Account | | Interest |
| CDIA - 32859658 | | \$47.93 |
| | TOTAL | \$47.93 |

1 JULY 2022 - 30 JUNE 2023

This statement only provides information for CDIA accounts that have been designated as the settlement account for your Commonwealth Securities Limited Share Trading account as at 30 June. Please refer to NetBank for interest income from all other CBA accounts.

The interest shown is net of any non-resident or TFN withholding tax (if applicable). Please refer to Netbank for bank fees paid on your designated CDIA settlement account in the financial year.

The total brokerage outlined does not include any rebates you may have received over the financial year. Refer to your transaction statement records for this information.

This report only includes an estimate of dividends paid for holdings held with Commonwealth Securities Limited as at the ex-dividend date. For instance, any dividends paid prior to holdings being transferred to Commonwealth Securities Limited are not included.

This statements an estimated summary document only and it is not intended to replace any document which contains information that may be required for taxation purposes. You should therefore refer to your CHESS statements, dividend statements, confirmation contract notes and other investment or bank account statements for your records in this regard. This statement may not include information on accounts which have been closed, switched product type, transferred Holder Identification Number (HIN), or switched Participant Identification Number (PID) during the financial year.

This statement is issued by Commonwealth Securities Limited ABN 60 067 254 399 AFSL 238814 (CommSec), a wholly owned but non-guaranteed subsidiary of the Commonwealth Bank of Australia ABN 48 123 124 AFSL 234945. CommSec is a Market Participant of ASX Limited and Cboe Australia Pty Limited, a Clearing Participant of ASX Clear Pty Limited and a Settlement Participant of ASX Settlement Pty Limited. Information contained in this statement is believed to be accurate at the time the statement is generated. CBA and its subsidiaries do not accept any liability for any errors or omissions contained in this statement, or any responsibility for any action taken in reliance on this statement. This document contains general information only and does not take into account your individual objectives, financial and taxation situations or needs. Before acting on the information, consider the appropriateness of your own objectives, needs, financial and taxation situation and, if necessary, seek appropriate independent financial and taxation advice. CBA is not a registered tax (financial) adviser under the Tax Agent Services Act 2009. If there are any errors in this statement, please contact us.

Address: Commonwealth Securities Limited, Locked Bag 22, Australia Square NSW 1215 | Phone: 13 15 19 | Website: www.commsec.com.au

If you are not satisfied with the service or advice you receive from us, you are entitled to complain. We have established procedures to ensure that all enquiries and complaints are properly dealt with. Please refer to our Financial Services Guide for more information. If an issue has not been resolved to your satisfaction, you can lodge a complaint with the Australian Financial Complaints Authority. AFCA provides fair and independent financial services complaint resolution that is free to consumers. Website: www.afca.org.au, Telephone: 1800 931 678 (free call), Email: info@afca.org.au, In writing to: Australian Financial Complaints Authority, GPO Box 3, Melbourne VIC 3001.

1 JULY 2022 - 30 JUNE 2023

| GLOSSARY | |
|------------------------------------|--|
| Units | The number of registered securities that you own. |
| Unit Price | The Portfolio Valuation 'Unit Price' is calculated using a 'Reference' Price provided by the ASX which takes into account an adjustment to determine value at Close of Market if the Security does not trade in the Closing Single Price Auction on the Valuation Date. |
| Brokerage | The fee or charge that is paid by you when transacting a buy or sell. |
| Holder Identification Number (HIN) | When you are CHESS sponsored with a Broker you will be issued a unique number, called a HIN. Multiple holdings can be registered under the single HIN. A HIN starts with the letter X and usually followed by 10 numbers, e.g. X0001234567. |
| Dividend | A dividend is a payment made to shareholders from the company. This payment is a portion of the company's profits. ASX listed companies typically pay dividends twice a year, usually as an 'interim' dividend and a 'final dividend'. From time to time, a company may also pay a 'special' dividend. |
| Ex-dividend date | The ex-dividend date occurs two business days before the company's Record Date. To be entitled to a dividend a shareholder must have purchased the shares before the ex-dividend date. If you purchase shares on or after that date, the previous owner of the shares (and not you) is entitled to the dividend. |
| Interim dividend | A dividend paid during the year, usually accompanying a company's interim financial statements. |
| Final dividend | A dividend paid at the end of a company's financial year, representing a return based on the previous twelve months' financial performance and the future outlook. |
| Special dividend | A dividend paid by the company outside typical recurring (interim and final) dividend cycle. |
| Record date | The record date is the date the share registries use in determining who is entitled to a dividend or entitlement associated with a security. Those who held the security in the company and were on the register on the record date are eligible for the entitlement. |
| Payment date | The date on which a declared dividend is scheduled to be paid. |
| Unfranked dividend | Dividends which do not carry a franking credit. |
| Franked dividend | Franked dividends are paid to security holders out of profits on which the company has already paid tax. |
| Franking /Imputation Credit | A franking credit is your share of tax paid by a company on the profits from which your dividend is paid. They are also known as Imputation Credits. |
| Total subscription | Total subscription can include, but is not limited to market data and research subscription fees and share trade alerts. |
| Other fees | Other fees can include, but are not limited to: Off market transfer fees, conditional trading fees, rejection fees, early and late settlement fees, fail fees, SRN query, rebooking fees, cheque payment fee or cheque dishonour fees and the printing and posting of contract notes. |
| Corporate action (CA) | Any action initiated by the company or corporation, for the purpose of giving an entitlement to shareholders. |
| | |

CommSec

InteractiveBrokers

Activity Statement

July 1, 2022 - June 30, 2023

Interactive Brokers Australia Pty Ltd., AFSL 453554, ABN 98 166 929 568, Level 40, Grosvenor Place, 255 George Street, Sydney NSW

| Account Information | |
|------------------------------|--|
| Name | Brown Superfund |
| Account | U8477676 |
| Address of Account Holder(s) | PO Box 2010 Whyalla Norrie, AU-SA 5608 Australia |
| Account Type | Individual |
| Customer Type | Trust |
| Account Capabilities | Cash |
| Base Currency | AUD |

| Total Long Short Total ash 10.00 12.07 0.00 12.07 Total 10.00 12.07 0.00 12.07 | 2.07 |
|--|------|
| | |
| Total 10.00 12.07 0.00 12.07 | 2.07 |
| | |
| | |

| Change in NAV | Total |
|-----------------------------|-----------|
| Starting Value | 10.00 |
| Mark-to-Market | -6,850.83 |
| Deposits & Withdrawals | 6,951.00 |
| Dividends | 2.23 |
| Withholding Tax | -0.34 |
| Change in Dividend Accruals | -0.01 |
| Interest | -1.45 |
| Change in Interest Accruals | 0.03 |
| Commissions | -98.54 |
| Other FX Translations | -0.01 |
| Ending Value | 12.07 |

| Mark-to-Market | Performance Sumr | nary | | | | | | | | |
|----------------|------------------|---------|-------|---------|----------|-------------|--------------------|-------|---------|------|
| | Qua | intity | Pri | ice | | | Mark-to-Market P/L | | | |
| Symbol | Prior | Current | Prior | Current | Position | Transaction | Commissions | Other | Total | Code |
| Stocks | | | | | | | | | | |
| DNA | 0 | 0 | | | -968.13 | 45.35 | -15.99 | 0.00 | -938.77 | |
| ESTE | 0 | 0 | | | 58.68 | -11.58 | -2.98 | 0.00 | 44.13 | |
| KLXE | 0 | 0 | | | -83.99 | -56.94 | -2.98 | 0.00 | -143.91 | |
| LBRT | 0 | 0 | | | -50.11 | -17.96 | -2.97 | 1.89 | -69.15 | |

| | Quan | tity | Price | | | Ma | rk-to-Market P/L | | | |
|--------------------------------|-------|---------|--------|---------|-----------|-------------|------------------|-------|-----------|-----|
| Symbol | Prior | Current | Prior | Current | Position | Transaction | Commissions | Other | Total | Cod |
| Total Stocks | | | | | -1,043.55 | -41.13 | -24.92 | 1.89 | -1,107.71 | |
| Equity and Index Options | | | | | | | | | | |
| CTRA 21APR23 30 C | 0 | 0 | | | -237.59 | -30.19 | -0.36 | 0.00 | -268.13 | |
| FXI 17FEB23 24 P | 0 | 0 | | | -988.54 | -11.28 | -5.10 | 0.00 | -1,004.92 | |
| INSW 17MAR23 49 C | 0 | 0 | | | -561.75 | -43.90 | -0.36 | 0.00 | -606.02 | |
| LIN 21APR23 290 P | 0 | 0 | | | -1,524.11 | -463.73 | -2.01 | 0.00 | -1,989.85 | |
| PBF 17MAR23 55 C | 0 | 0 | | | -561.76 | 30.28 | -1.57 | 0.00 | -533.06 | |
| RRC 17MAR23 29 C | 0 | 0 | | | -333.13 | -127.48 | -4.87 | 0.00 | -465.48 | |
| UPS 17MAR23 175 P | 0 | 0 | | | -4,196.51 | 473.38 | -5.70 | 0.00 | -3,728.83 | |
| XRX 21JUL23 17 P | 0 | 0 | | | 4,508.52 | -2,051.09 | -41.23 | 0.00 | 2,416.20 | |
| Total Equity and Index Option | ns | | | | -3,894.87 | -2,224.01 | -61.20 | 0.00 | -6,180.08 | |
| Forex | | | | | | | | | | |
| AUD | 10.00 | 12.07 | 1.0000 | 1.0000 | 0.00 | 0.00 | 0.00 | 0.00 | 0.00 | |
| USD | 0.00 | 0.00 | | 1.5007 | 380.50 | -27.77 | -12.42 | 0.00 | 340.31 | |
| Total Forex | | | | | 380.50 | -27.77 | -12.42 | 0.00 | 340.31 | |
| Total (All Assets) | | | | | -4,557.92 | -2,292.91 | -98.54 | 1.89 | -6,947.48 | |
| Broker Interest Paid and Recei | ived | | | | | | | | -1.45 | |
| Withholding on Interest Receiv | ed | | | | | | | | -0.34 | |
| Total P/L for Statement Perio | bd | | | | | | | | -6,948.93 | |

| | | | | Realized | | | | | Unrealized | | | | |
|-----------------------------------|-----------|------------|-----------|------------|----------|-----------|------------|----------|------------|----------|-------|-----------|------|
| Symbol | Cost Adj. | S/T Profit | S/T Loss | L/T Profit | L/T Loss | Total | S/T Profit | S/T Loss | L/T Profit | L/T Loss | Total | Total | Code |
| Stocks | | | | | | | | | | | | | |
| DNA | 0.00 | 0.00 | -926.74 | 0.00 | 0.00 | -926.74 | 0.00 | 0.00 | 0.00 | 0.00 | 0.00 | -926.74 | |
| ESTE | 0.00 | 47.77 | 0.00 | 0.00 | 0.00 | 47.77 | 0.00 | 0.00 | 0.00 | 0.00 | 0.00 | 47.77 | |
| KLXE | 0.00 | 0.00 | -141.58 | 0.00 | 0.00 | -141.58 | 0.00 | 0.00 | 0.00 | 0.00 | 0.00 | -141.58 | |
| LBRT | 0.00 | 0.00 | -67.96 | 0.00 | 0.00 | -67.96 | 0.00 | 0.00 | 0.00 | 0.00 | 0.00 | -67.96 | |
| Total Stocks | 0.00 | 47.77 | -1,136.27 | 0.00 | 0.00 | -1,088.50 | 0.00 | 0.00 | 0.00 | 0.00 | 0.00 | -1,088.50 | |
| Equity and Index Options | | | | | | | | | | | | | |
| CTRA 21APR23 30 C | 0.00 | 0.00 | -272.32 | 0.00 | 0.00 | -272.32 | 0.00 | 0.00 | 0.00 | 0.00 | 0.00 | -272.32 | |
| FXI 17FEB23 24 P | 0.00 | 0.00 | -986.24 | 0.00 | 0.00 | -986.24 | 0.00 | 0.00 | 0.00 | 0.00 | 0.00 | -986.24 | |
| INSW 17MAR23 49 C | 0.00 | 0.00 | -596.02 | 0.00 | 0.00 | -596.02 | 0.00 | 0.00 | 0.00 | 0.00 | 0.00 | -596.02 | |
| LIN 21APR23 290 P | 0.00 | 0.00 | -2,094.08 | 0.00 | 0.00 | -2,094.08 | 0.00 | 0.00 | 0.00 | 0.00 | 0.00 | -2,094.08 | |
| PBF 17MAR23 55 C | 0.00 | 0.00 | -538.99 | 0.00 | 0.00 | -538.99 | 0.00 | 0.00 | 0.00 | 0.00 | 0.00 | -538.99 | |
| RRC 17MAR23 29 C | 0.00 | 0.00 | -475.40 | 0.00 | 0.00 | -475.40 | 0.00 | 0.00 | 0.00 | 0.00 | 0.00 | -475.40 | |
| UPS 17MAR23 175 P | 0.00 | 0.00 | -3,881.48 | 0.00 | 0.00 | -3,881.48 | 0.00 | 0.00 | 0.00 | 0.00 | 0.00 | -3,881.48 | |
| XRX 21JUL23 17 P | 0.00 | 2,378.84 | 0.00 | 0.00 | 0.00 | 2,378.84 | 0.00 | 0.00 | 0.00 | 0.00 | 0.00 | 2,378.84 | |
| Total Equity and Index Options | 0.00 | 2,378.84 | -8,844.53 | 0.00 | 0.00 | -6,465.70 | 0.00 | 0.00 | 0.00 | 0.00 | 0.00 | -6,465.70 | |
| Forex | | | | | | | | | | | | | |
| USD | 0.00 | 115.25 | -9.92 | 0.00 | 0.00 | 105.32 | 0.00 | 0.00 | 0.00 | 0.00 | 0.00 | 105.32 | |
| Total Forex | 0.00 | 115.25 | -9.92 | 0.00 | 0.00 | 105.32 | 0.00 | 0.00 | 0.00 | 0.00 | 0.00 | 105.32 | |

| Realized & Unrea | Realized & Unrealized Performance Summary | | | | | | | | | | | | |
|--------------------|---|------------|-----------|------------|----------|-----------|------------|----------|------------|----------|-------|-----------|------|
| | | | | Realized | | | | | Unrealized | | | | |
| Symbol | Cost Adj. | S/T Profit | S/T Loss | L/T Profit | L/T Loss | Total | S/T Profit | S/T Loss | L/T Profit | L/T Loss | Total | Total | Code |
| Total (All Assets) | 0.00 | 2,541.85 | -9,990.73 | 0.00 | 0.00 | -7,448.88 | 0.00 | 0.00 | 0.00 | 0.00 | 0.00 | -7,448.88 | |
| | | | | | | | | | | | | | |

| Cash Report | |
|-----------------------------------|------------|
| | Total |
| Base Currency Summary | |
| Starting Cash | 10.00 |
| Commissions | -98.54 |
| Deposits | 20,000.00 |
| Withdrawals | -13,049.00 |
| Dividends | 2.23 |
| Broker Interest Paid and Received | -1.45 |
| Trades (Sales) | 49,032.34 |
| Trades (Purchase) | -56,028.68 |
| Withholding Tax | -0.34 |
| Cash FX Translation Gain/Loss | 145.51 |
| Ending Cash | 12.07 |
| Ending Settled Cash | 12.07 |
| AUD | |
| Starting Cash | 10.00 |
| Commissions | -12.42 |
| Deposits | 20,000.00 |
| Withdrawals | -13,049.00 |
| Broker Interest Paid and Received | 1.17 |
| Trades (Sales) | 14,591.32 |
| Trades (Purchase) | -21,529.00 |
| Ending Cash | 12.07 |
| Ending Settled Cash | 12.07 |
| USD | |
| Starting Cash | 0.00 |
| Commissions | -58.42 |
| Dividends | 1.50 |
| Broker Interest Paid and Received | -1.78 |
| Trades (Sales) | 23,375.18 |
| Trades (Purchase) | -23,316.25 |
| Withholding Tax | -0.23 |
| Ending Cash | 0.00 |
| Ending Settled Cash | 0.00 |

| Trades | | | | | | | | | | |
|--------|-----------|----------|----------|----------|----------|----------|-------|--------------|---------|------|
| Symbol | Date/Time | Quantity | T. Price | C. Price | Proceeds | Comm/Fee | Basis | Realized P/L | MTM P/L | Code |
| Stocks | | | | | | | | | | |

| Trades | | | | | | | | | | |
|------------------------------------|-------------------------|----------|----------|----------|-----------|----------|-----------|--------------|---------|------|
| USD | | | | | | | | | | |
| DNA | 2022-11-30, 01:33:14 | 1,000 | 1.8600 | 1.8500 | -1,860.00 | -5.00 | 1,865.00 | 0.00 | -10.00 | 0 |
| DNA | 2023-04-24, 23:30:01 | -100 | 1.3100 | 1.2700 | 131.00 | -1.02 | -186.50 | -56.52 | 4.00 | C;P |
| DNA | 2023-04-25, 23:31:42 | -900 | 1.2500 | 1.2100 | 1,125.00 | -4.64 | -1,678.50 | -558.14 | 36.00 | C;P |
| Total DNA | | 0 | | | -604.00 | -10.66 | 0.00 | -614.66 | 30.00 | |
| ESTE | 2023-02-23, 01:30:00 | 40 | 12.7100 | 12.9500 | -508.40 | -1.00 | 509.40 | 0.00 | 9.60 | 0 |
| ESTE | 2023-04-24, 23:30:00 | -40 | 13.5600 | 13.9900 | 542.40 | -1.01 | -509.40 | 31.99 | -17.20 | C;P |
| Total ESTE | | 0 | | | 34.00 | -2.01 | 0.00 | 31.99 | -7.60 | |
| KLXE | 2023-02-23, 01:30:02 | 40 | 12.2700 | 11.8500 | -490.80 | -1.00 | 491.80 | 0.00 | -16.80 | 0 |
| KLXE | 2023-04-24, 23:30:02 | -40 | 9.9500 | 10.4900 | 398.00 | -1.01 | -491.80 | -94.81 | -21.60 | С |
| Total KLXE | | 0 | | | -92.80 | -2.01 | 0.00 | -94.81 | -38.40 | |
| LBRT | 2023-02-23, 01:30:00 | 30 | 14.8200 | 14.8800 | -444.60 | -1.00 | 445.60 | 0.00 | 1.80 | 0 |
| LBRT | 2023-04-24, 23:30:00 | -30 | 13.3700 | 13.8300 | 401.10 | -1.01 | -445.60 | -45.51 | -13.80 | С |
| Total LBRT | | 0 | | | -43.50 | -2.01 | 0.00 | -45.51 | -12.00 | |
| Total | | | | | -706.30 | -16.68 | 0.00 | -722.98 | -28.00 | |
| Total in AUD | | • " | | | -1,005.86 | -24.92 | -57.72 | -1,088.50 | -41.13 | • • |
| Symbol Equity and Index Options | Date/Time | Quantity | T. Price | C. Price | Proceeds | Comm/Fee | Basis | Realized P/L | MTM P/L | Code |
| USD | | | | | | | | | | |
| CTRA 21APR23 30 C | 2022-11-22, 01:30:03 | 1 | 1.8200 | 1.6206 | -182.00 | -0.24 | 182.24 | 0.00 | -19.94 | 0 |
| CTRA 21APR23 30 C | 2023-04-22, 06:20:00 | -1 | 0.0000 | 0.0000 | 0.00 | 0.00 | -182.24 | -182.24 | 0.00 | C;Ep |
| Total CTRA 21APR23 30 C | | 0 | | | -182.00 | -0.24 | 0.00 | -182.24 | -19.94 | |
| FXI 17FEB23 24 P | 2022-11-23, 02:50:32 | 5 | 1.3500 | 1.3350 | -675.00 | -3.39 | 678.39 | 0.00 | -7.50 | 0 |
| FXI 17FEB23 24 P | 2023-02-18, 08:20:00 | -5 | 0.0000 | 0.0000 | 0.00 | 0.00 | -678.39 | -678.39 | 0.00 | C;Ep |
| Total FXI 17FEB23 24 P | | 0 | | | -675.00 | -3.39 | 0.00 | -678.39 | -7.50 | |
| INSW 17MAR23 49 C | 2023-03-18, 07:20:00 | -1 | 0.0000 | 0.0000 | 0.00 | 0.00 | -399.24 | -399.24 | 0.00 | C;Ep |
| Total INSW 17MAR23 49 C | | -1 | | | 0.00 | 0.00 | -399.24 | -399.24 | 0.00 | |
| INSW 17MAR23 50 C | 2022-11-22, 01:32:35 | 1 | 3.9900 | 3.7000 | -399.00 | -0.24 | 399.24 | 0.00 | -29.00 | 0 |
| Total INSW 17MAR23 50 C | | 1 | | | -399.00 | -0.24 | 399.24 | 0.00 | -29.00 | |
| LIN 21APR23 290 P | 2022-12-15, 01:30:01 | 2 | 7.0000 | 5.4086 | -1,400.00 | -1.38 | 1,401.38 | 0.00 | -318.28 | O;P |
| LIN 21APR23 290 P | 2023-04-22, 06:20:00 | -2 | 0.0000 | 0.0000 | 0.00 | 0.00 | -1,401.38 | -1,401.38 | 0.00 | C;Ep |
| Total LIN 21APR23 290 P | | 0 | | | -1,400.00 | -1.38 | 0.00 | -1,401.38 | -318.28 | |
| PBF 17MAR23 55 C | 2022-11-22, 01:30:02 | 1 | 3.6000 | 3.8000 | -360.00 | -1.04 | 361.04 | 0.00 | 20.00 | 0 |
| PBF 17MAR23 55 C | 2023-03-18, 07:20:00 | -1 | 0.0000 | 0.0000 | 0.00 | 0.00 | -361.04 | -361.04 | 0.00 | C;Ep |
| Total PBF 17MAR23 55 C | | 0 | | | -360.00 | -1.04 | 0.00 | -361.04 | 20.00 | |

| Trades | | | | | | | | | | |
|------------------------|-------------------------|----------|----------|--------|-----------|-------------|-----------|-----------|------------|------|
| RRC 17MAR23 29 C | 2023-01-31, 01:30:01 | 5 | 0.6300 | 0.4500 | -315.00 | -3.44 | 318.44 | 0.00 | -90.00 | O;P |
| RRC 17MAR23 29 C | 2023-03-18, 07:20:00 | -5 | 0.0000 | 0.0000 | 0.00 | 0.00 | -318.44 | -318.44 | 0.00 | C;Ep |
| Total RRC 17MAR23 29 C | | 0 | | | -315.00 | -3.44 | 0.00 | -318.44 | -90.00 | |
| UPS 17MAR23 175 P | 2023-01-31, 01:32:12 | 4 | 6.5000 | 7.3250 | -2,600.00 | -2.75 | 2,602.75 | 0.00 | 330.00 | O;P |
| UPS 17MAR23 175 P | 2023-03-18, 00:30:43 | -4 | 0.0100 | 0.0000 | 4.00 | -1.21 | -2,602.75 | -2,599.96 | 4.00 | С |
| Total UPS 17MAR23 175 | P | 0 | | | -2,596.00 | -3.96 | 0.00 | -2,599.96 | 334.00 | |
| XRX 21JUL23 17 P | 2023-02-09, 01:30:00 | 10 | 2.1900 | 1.9630 | -2,190.00 | -6.99 | 2,196.99 | 0.00 | -227.00 | O;P |
| XRX 21JUL23 17 P | 2023-02-09, 01:30:00 | 10 | 2.1900 | 1.9630 | -2,190.00 | -6.99 | 2,196.99 | 0.00 | -227.00 | O;P |
| XRX 21JUL23 17 P | 2023-04-21, 23:30:04 | -20 | 3.0000 | 3.4669 | 6,000.00 | -14.08 | -4,393.98 | 1,591.94 | -933.80 | C;P |
| Total XRX 21JUL23 17 P | | 0 | | | 1,620.00 | -28.06 | 0.00 | 1,591.94 | -1,387.80 | |
| Total | | | | | -4,307.00 | -41.74 | 0.00 | -4,348.74 | -1,498.52 | |
| Total in AUD | | | | | -5,962.72 | -61.20 | -441.78 | -6,465.70 | -2,224.01 | |
| Symbol | Date/Time | Quantity | T. Price | | Proceeds | Comm in AUD | | | MTM in AUD | Code |
| Forex | | | | | | | | | | |
| USD | | | | | | | | | | |
| AUD.USD | 2022-11-22, 01:31:12 | -821 | 0.66112 | | 542.78 | 0.00 | | | 0.71 | L |
| AUD.USD | 2022-11-22, 01:31:12 | -1 | 0.66215 | | 0.66 | 0.00 | | | 0.00 | L |
| AUD.USD | 2022-11-22, 01:33:35 | -604 | 0.66165 | | 399.64 | 0.00 | | | 1.01 | L |
| AUD.USD | 2022-11-23, 02:51:33 | -1,022 | 0.66355 | | 678.15 | 0.00 | | | -2.00 | L |
| AUD.USD | 2022-11-25, 10:01:33 | 0.4748 | 0.67649 | | -0.32 | 0.00 | | | 0.00 | |
| AUD.USD | 2022-11-30, 01:35:14 | -2,781 | 0.67065 | | 1,865.08 | -0.06 | | | 7.66 | L |
| AUD.USD | 2022-12-06, 14:00:19 | -1 | 0.6713 | | 0.67 | 0.00 | | | 0.00 | L |
| AUD.USD | 2022-12-08, 11:40:23 | 0.6081 | 0.6725 | | -0.41 | 0.00 | | | 0.00 | |
| AUD.USD | 2022-12-15, 01:32:02 | -2,043 | 0.6860 | | 1,401.50 | -0.04 | | | -1.02 | L |
| AUD.USD | 2022-12-17, 11:46:10 | 0.182 | 0.66865 | | -0.12 | 0.00 | | | 0.00 | |
| AUD.USD | 2023-01-06, 13:53:57 | -1 | 0.6762 | | 0.68 | 0.00 | | | -0.02 | L |
| AUD.USD | 2023-01-10, 11:45:26 | 0.6454 | 0.69135 | | -0.45 | 0.00 | | | 0.00 | |
| AUD.USD | 2023-01-31, 01:32:02 | -451 | 0.70705 | | 318.88 | 0.00 | | | 0.66 | L |
| AUD.USD | 2023-01-31, 01:33:13 | -3,680 | 0.70715 | | 2,602.31 | -0.07 | | | 5.91 | L |
| AUD.USD | 2023-02-06, 11:07:05 | -1 | 0.69195 | | 0.69 | 0.00 | | | 0.01 | L |
| AUD.USD | 2023-02-08, 11:49:21 | 0.3163 | 0.69597 | | -0.22 | 0.00 | | | 0.00 | |
| AUD.USD | 2023-02-09, 01:32:01 | -6,321 | 0.69515 | | 4,394.04 | -0.13 | | | 25.32 | L |

| Trades | | | | | | | |
|---------------|-------------------------|-------------|---------|-----------|--------|--------|---|
| AUD.USD | 2023-02-11, 11:46:10 | 0.0898 | 0.6919 | -0.06 | 0.00 | 0.00 | |
| AUD.USD | 2023-02-23, 01:31:03 | -2,120 | 0.6826 | 1,447.11 | -0.04 | 6.39 | L |
| AUD.USD | 2023-02-25, 11:43:39 | 0.4639 | 0.67262 | -0.31 | 0.00 | 0.00 | |
| AUD.USD | 2023-03-06, 11:08:33 | -2 | 0.67545 | 1.35 | 0.00 | 0.01 | L |
| AUD.USD | 2023-03-08, 11:43:54 | 0.9278 | 0.65845 | -0.61 | 0.00 | 0.00 | |
| AUD.USD | 2023-03-23, 10:43:15 | 6.0793 | 0.6685 | -4.06 | 0.00 | 0.00 | |
| AUD.USD | 2023-04-25, 19:19:52 | 11,181.27 | 0.66665 | -7,453.99 | -2.99 | -68.30 | |
| AUD.USD | 2023-05-01, 15:57:53 | 1,686.49 | 0.6641 | -1,120.00 | -3.02 | -2.69 | |
| AUD.USD | 2023-05-03, 14:01:27 | -1,680 | 0.66675 | 1,120.14 | -3.00 | -1.13 | |
| AUD.USD | 2023-05-29, 11:38:55 | 1,712.4 | 0.65405 | -1,120.00 | -3.07 | -0.30 | |
| AUD.USD | 2023-05-31, 09:45:34 | 1.3709 | 0.65179 | -0.89 | 0.00 | 0.00 | |
| Total AUD.USD | | -6,937.6817 | | 5,072.23 | -12.42 | -27.77 | |
| Total | | | | 5,072.23 | -12.42 | -27.77 | |
| Total in AUD | | | | 6,909.92 | -12.42 | -27.77 | |

Interest Accruals

| Base Currency Summary | |
|-------------------------------|-------|
| Starting Accrual Balance | 0.00 |
| Interest Accrued | -1.42 |
| Accrual Reversal | 1.45 |
| FX Translation | -0.03 |
| Ending Accrual Balance | 0.00 |
| AUD | |
| Starting Accrual Balance | 0.00 |
| Interest Accrued | 1.17 |
| Accrual Reversal | -1.17 |
| Ending Accrual Balance | 0.00 |
| USD | |
| Starting Accrual Balance | 0.00 |
| Interest Accrued | -1.78 |
| Accrual Reversal | 1.78 |
| Ending Accrual Balance | 0.00 |
| Ending Accrual Balance in AUD | 0.00 |
| | |

| Date | Description | Amount |
|-------------------|----------------------------------|--------|
| AUD | | |
| 2022-07-06 | AUD Credit Interest for Jun-2022 | 0.05 |
| 2022-12-05 | AUD Credit Interest for Nov-2022 | 0.97 |
| 2023-01-05 | AUD Credit Interest for Dec-2022 | 0.15 |
| Total | | 1.17 |
| USD | | |
| 2022-12-05 | USD Debit Interest for Nov-2022 | -0.34 |
| 2023-01-05 | USD Debit Interest for Dec-2022 | -0.23 |
| 2023-02-03 | USD Debit Interest for Jan-2023 | -0.47 |
| 2023-03-03 | USD Debit Interest for Feb-2023 | -0.74 |
| Total | | -1.78 |
| Total in AUD | | -2.62 |
| Total Interest in | -1.45 | |

| Date | Description | Amount |
|------------|---------------------------------------|------------|
| AUD | | |
| 2022-11-08 | Electronic Fund Transfer | 15,000.00 |
| 2022-11-09 | Electronic Fund Transfer | 5,000.00 |
| 2023-04-28 | Cancellation | 11,349.00 |
| 2023-04-28 | Disbursement Initiated by Maria Brown | -11,349.00 |
| 2023-05-01 | Disbursement Initiated by Maria Brown | -11,349.00 |
| 2023-06-06 | Disbursement Initiated by Maria Brown | -1,700.00 |
| Total | | 6,951.00 |

| Withholding Tax | | | | | | | |
|-----------------|--|--------|------|--|--|--|--|
| Date | Description | Amount | Code | | | | |
| USD | | | | | | | |
| 2023-03-21 | LBRT(US53115L1044) Cash Dividend USD 0.05 per Share - US Tax | -0.23 | | | | | |
| Total | | -0.23 | | | | | |
| Total in AUE | | -0.34 | | | | | |

| Dividends | | |
|--------------|---|--------|
| Date | Description | Amount |
| USD | | |
| 2023-03-21 | LBRT(US53115L1044) Cash Dividend USD 0.05 per Share (Ordinary Dividend) | 1.50 |
| Total | | 1.50 |
| Total in AUD | | 2.23 |

Change in Dividend Accruals

| Symbol | Date | Ex Date | Pay Date | Quantity | Quantity Tax | | Gross Rate | Gross Amount | Net Amount | Code |
|------------------|-------------------|------------|------------|----------|--------------|------|------------|--------------|------------|------|
| Starting Dividen | d Accruals in AUD | | | | | | | | 0.00 | |
| Stocks | | | | | | | | | | |
| USD | | | | | | | | | | |
| LBRT | 2023-03-03 | 2023-03-03 | 2023-03-20 | 30 | 0.23 | 0.00 | 0.05 | 1.50 | 1.27 | Po |
| LBRT | 2023-03-21 | 2023-03-03 | 2023-03-20 | 30 | -0.23 | 0.00 | 0.05 | -1.50 | -1.27 | Re |
| Total | | | | | 0.00 | 0.00 | | 0.00 | 0.00 | |

| Change in [| Dividend Accrua | lls | | | | | | | | |
|-----------------|-----------------|---------|----------|----------|------|------|------------|--------------|------------|------|
| Symbol | Date | Ex Date | Pay Date | Quantity | Tax | Fee | Gross Rate | Gross Amount | Net Amount | Code |
| Total in AUD | | | | | 0.00 | 0.00 | | -0.02 | -0.01 | |
| Ending Dividend | Accruals in AUD | | | | | | | | 0.00 | |

Financial Instrument Information

| Symbol | Description | Conid | | Security II | | Listing Exch | | Multiplier | | Туре | Code | |
|--------------------------|---------------------------------|-----------|---------|-------------|------------|--------------|-----|----------------|------|--------|------|-----|
| Stocks | | | | | | | | | | | | |
| DNA | GINKGO BIOWORKS HOLDINGS INC | 514485024 | | US376112 | <1000 | NYSE | | 1 | | COMMON | | |
| ESTE | EARTHSTONE ENERGY INC - A | 274947109 | | US27032I | 03044 | NYSE | | 1 | | COMMON | | |
| KLXE | KLX ENERGY SERVICES HOLDING | 436736648 | | US48253I | _2051 | NASDAQ | | 1 | | COMMON | | |
| LBRT | LIBERTY ENERGY INC | 302202060 | | US53115I | _1044 | NYSE | | 1 | | COMMON | | |
| Symbol | Description | Conid | Listing | Exch | Multiplier | Expiry | | Delivery Month | Туре | Strike | e Co | ode |
| Equity and Index Options | | | | | | | | | | | | |
| CTRA 230421C00030000 | CTRA 21APR23 30 C | 580037364 | CBOE | | 100 | 2023-04 | -21 | 2023-04 | С | 30 | | |
| FXI 230217P00024000 | FXI 17FEB23 24 P | 567893587 | CBOE | | 100 | 2023-02 | -17 | 2023-02 | Р | 24 | | |
| INSW 230317C00049000 | INSW 17MAR23 49 C | 586092891 | CBOE | | 100 | 2023-03 | -17 | 2023-03 | С | 49 | | |
| LIN 230421P00290000 | LIN 21APR23 290 P | 580244432 | CBOE | | 100 | 2023-04 | -21 | 2023-04 | Р | 290 | | |
| PBF 230317C00055000 | PBF 17MAR23 55 C | 590005754 | CBOE | | 100 | 2023-03 | -17 | 2023-03 | С | 55 | | |
| RRC 230317C00029000 | RRC 17MAR23 29 C | 573832909 | CBOE | | 100 | 2023-03 | -17 | 2023-03 | С | 29 | | |
| UPS 230317P00175000 | UPS 17MAR23 175 P | 609340744 | CBOE | | 100 | 2023-03 | -17 | 2023-03 | Р | 175 | | |
| XRX 230721P00017000 | XRX 21JUL23 17 P | 598588819 | CBOE | | 100 | 2023-07 | -21 | 2023-07 | Р | 17 | | |

Codes

| Code | Meaning | Code (Cont.) | Meaning (Cont.) |
|------|---|--------------|--|
| Α | Assignment | LD | Adjusted by Loss Disallowed from Wash Sale |
| ADR | ADR Fee Accrual | LI | Last In, First Out (LIFO) tax basis election |
| AEx | Automatic exercise for dividend-related recommendation. | LT | Long Term P/L |
| AFx | AutoFX conversion resulting from trading | Lo | Direct Loan |
| Adj | Adjustment | М | Entered manually by IB |
| Al | Allocation | MEx | Manual exercise for dividend-related recommendation. |
| Aw | Away Trade | ML | Maximize Losses tax basis election |
| В | Automatic Buy-in | MLG | Maximize Long Term Gain tax basis election |
| Во | Direct Borrow | MLL | Maximize Long Term Loss tax basis election |
| С | Closing Trade | MSG | Maximize Short Term Gain tax basis election |
| CD | Cash Delivery | MSL | Maximize Short Term Loss tax basis election |
| CP | Complex Position | 0 | Opening Trade |
| Са | Cancelled | Р | Partial Execution |
| Со | Corrected Trade | PI | Price Improvement |
| Сх | Part or all of this transaction was a Crossing executed as dual agent by IB for two IB customers | Po | Interest or Dividend Accrual Posting |

| Codes | | | |
|-------|--|--------------|--|
| Code | Meaning | Code (Cont.) | Meaning (Cont.) |
| ETF | ETF Creation/Redemption | Pr | Part or all of this transaction was executed by the Exchange as a Crossing by IB against ar IB affiliate and is therefore classified as a Principal and not an agency trade |
| Ep | Resulted from an Expired Position | R | Dividend Reinvestment |
| Ex | Exercise | RED | Redemption to Investor |
| FP | The fractional portion of this trade was executed against IB or an affiliate. | RI | Recurring Investment |
| FPA | The fractional portion of this trade was executed against IB or an affiliate. IB acted as agent for the whole share portion of this trade. | RP | IB acted as agent for the fractional share portion of this trade, which was executed by an IB affiliate as riskless principal. |
| G | Trade in Guaranteed Account Segment | RPA | IB acted as agent for both the fractional share portion and the whole share portion of this trade; the fractional share portion was executed by an IB Affiliate as riskless principal. |
| GEA | Exercise or Assignment resulting from offsetting positions | Rb | Rebill |
| HC | Highest Cost tax basis election | Re | Interest or Dividend Accrual Reversal |
| HFI | Investment Transferred to Hedge Fund | Ri | Reimbursement |
| HFR | Redemption from Hedge Fund | SI | This order was solicited by Interactive Brokers |
| I | Internal Transfer | SL | Specific Lot tax basis election |
| IA | The transaction was executed against IB or an affiliate | SO | This order was marked as solicited by your Introducing Broker |
| IM | A portion of the order was executed against IB or an affiliate; IB acted as agent on a portion. | SS | Customer designated this trade for shortened settlement and so is subject to execution at prices above the prevailing market |
| INV | Investment Transfer from Investor | ST | Short Term P/L |
| IPO | This transaction was executed as part of an IPO in which IB was a member of the selling group and is classified as a Principal trade. | т | Transfer |
| L | Ordered by IB (Margin Violation) | Un | Unvested shares from stock grant |

Notes/Legal Notes

Notes

- 1. This statement has been prepared by Interactive Brokers Australia Pty Ltd AFSL 453554, ABN 98 166 929 568, Level 40, Grosvenor Place, 255 George Street, Sydney NSW to confirm the Transactions covered herein. IBA is a participant of ASX market, the ASX 24 market and the Chi-X Australia market.
- 2. Transactions in products on Australia exchanges which settle via CHESS ((including ordinary shares, units, bonds, hybrids, CDIs, exchange-traded Australian Government Bonds (AGBs), exchange-traded products (including ETFs), warrants and instalments)) settle on trade date plus two days, i.e. T+2, and options and futures settle on trade date plus one day, i.e. T+1. Share (including stock) transactions on international exchanges generally settle on trade date plus 3 days, i.e. T+3 (some exchanges have longer or shorter settlement periods) and options and futures traded on international exchanges settle on the trade date plus one day, i.e. T+1. A reference to a "trade date" is a reference to the trade date in the place where the market for the relevant product is located. Ending settled cash reflects the cash which has actually settled.
- 3. Initial and maintenance margin requirements are available within the Account Window of the Trader Workstation.
- 4. Quantities preceded by a "-" sign indicate sell transactions. Other transactions are purchases.
- 5. In case of partial executions, commissions are charged on the total quantity executed on the original order. The commission is displayed on the first partial execution only.
- 6. Each closed lot indicated above with a reference to note (6) was chosen by the end of the trading day to be sold versus the specific opening purchase identified in that row.
- 7. Times are displayed in Australian Eastern Standard Time (AEST)/Australian Eastern Daylight Savings Time (AEDT); there will therefore be a difference between the times reported in this statement/report and the times that a trade is reported by the exchange to have occurred in markets which operate in a different time zone. This report covers the period which begins at 10am on a given day through to 10am on the day following the given day unless otherwise indicated.
- 8. You are responsible for promptly checking this statement. You must immediately notify IBA if you become aware that there is an error in this statement. We are entitled to assume that the trades confirmed in this statement are correct unless you notify us of any error within 24 hours following IBA (or someone on its behalf) giving you this statement. If IBA confirms execution or cancellation in error and you delay reporting such error, IBA reserves the right to remove the Transaction from the account or require you to accept the Transaction, in IBA's absolute discretion. Please contact the Interactive Brokers Australia Customer Service Department through by lodging a ticket via account management or via the other means outlined on our website. You may also contact IB by phone, but if you report an error by phone, you should reconfirm such oral communication in writing.
- 9. Unless otherwise noted, Interactive Brokers acted as agent in the execution of all exchange traded products. IBA acts as principal in all over-the-counter transactions, including foreign currency spot and contracts for difference and derivatives issued to you under the Stock Yield Enhancement Program.
- 10. All VWAP trades are effected pursuant to an average price formula based on a reference price provided by a third-party data provider. Additional information and reference prices are available upon request. IBA, as agent, effects VWAP transactions through a market making affiliate, which acts as principal in such transactions and may have a long or short position in the security and may have profited or lost in connection with the transaction.
- 11. All reports, statements and confirmations issued by IBA are subject to the Applicable Laws, the directions, decisions and requirements of the relevant market operator, the clearing rules and where relevant, the relevant settlement rules, the customs and usages of the relevant financial market and the correction of errors and omissions.

Notes/Legal Notes

- 12. Trades in Cash Market Products (as that term is defined in the relevant market integrity rules) on ASX and Chi-X Australia are cleared by BNP Paribas Securities Services, ARBN 149 440 291, AFSL 402467, who is a participant of ASX Clear Pty Ltd and ASX Settlement Pty Ltd. Trades in Derivative Products on ASX and all products on ASX 24 are cleared by Interactive Brokers Australia as a participant of ASX Clear Pty Ltd and ASX Clear Pty Ltd. If your transaction was a crossing transaction, IBA may have either acted on behalf of (i) both the buyer and seller of this transaction, or (ii) on behalf of the buyer or seller on one side of the transaction and act as Principal on the other side. Under the Corporations Act 2001, where IBA enters into an exchange traded derivatives on a customer's behalf, IB is regarded as having issued the derivative to the customer.
- 13. Applicable fees for your transactions is available on the Interactive Brokers Australia website www.interactivebrokers.com.au under "Pricing".
- 14. Borrow Fee Rate represents the cost to borrow stock expressed in percent per annum. It is applied to the collateral value on the stock borrow contract and is separate from any interest earned on credit cash balances. Similarly, Loan Fee Rate represents the benefit to lend stock. A positive rate indicates a cost to the borrower/benefit to the lender and a negative rate indicates a benefit to the borrower/cost to the lender. In general, the fee rates for hard-to-borrow stocks are higher than for normal availability stocks.
- 15. The closing prices on this Activity Statement are indicative and may come from third-party sources. While Interactive Brokers Australia reasonably believes the information presented in this statement is correct, Interactive Brokers Australia does not warrant the accuracy of the prices provided by third-party sources.
- 16. All Market Data and Research services are provided through Global Financial Information Services (GmbH).
- 17. Market data is provided by Global Financial Information Services (GmbH). Your local broker collects amounts owed for fees and tax for such data on behalf of Global Financial Information Services (GmbH). Note, you are responsible for any applicable taxes relating to the provision of these services.

Offshore Markets Notes: The following specific notices relate to transactions occurring on non-Australian markets only:

- 18. Affiliates of Interactive Brokers Australia receive compensation from fund companies in connection with the purchase and holding of mutual fund shares by customers of Interactive Brokers LLC. Such compensation includes, but is not limited to, Rule 12b-1 fees which are paid out of the funds assets. The source and amount of any remuneration received will be furnished upon written request of the customer.
- 19. The following entities clear non-Australian exchange transactions: Interactive Brokers LLC; Interactive Brokers Canada Inc.; Interactive Brokers Hong Kong Limited; Interactive Brokers Securities Japan, Inc.; Interactive Brokers (U.K.) Limited; Timber Hill Europe AG; Timber Hill LLC; ABN Amro Clearing Singapore Pte. Ltd.; BBVA Bancomer, S.A.; BNP Paribas Securities Services, Milan Branch; Citibank International plc; Euroclear Bank S.A./N.V.; Shinhan Securities Co., Ltd.; Skandinaviska Enskilda Banken AB.; Skandinaviska Enskilda Berchang Banking, Oslo Branch
- 20. Trades marked with the exchange indicator of TMBR were effected by IBA as agent through a market making affiliate, which acted as principal in the transaction and may have a long or short position in the security and may have profited or lost in connection with the transaction.
- 21. Affiliates of IBA may also receive liquidity rebates from Alternative Trading Systems and exchanges for certain orders. Affiliates of IBA may receive payment for some option orders pursuant to exchange-mandated marketing fee programs or other arrangements. Affiliates of IBA do not generally accept payment for order flow for security futures orders. The source and nature of any compensation received by an affiliate of IBA in connection with any transaction is available upon written request of the customer. For further information, including a full list of IBA's affiliates, check the IB AU website or email help@interactivebrokers.com.

Gold Australia (SA) Pty Ltd ABN 72 641 570 309

T/A As Good As Gold Australia Suite 5, Level 1, 161 Ward Street North Adelaide South Australia 5006

TAX INVOICE SI-00021597

| BILL TO | SHIP TO | | | | | SI-00021597 |
|---|---|-------|----------|---------------------------------------|-------|---------------------------------|
| Brown Superfund | | | | Invoice Da Payment I | | 17/02/2023 19/02/2023 |
| Whyalla Norrie South Australia Australia 5608 | | | | Online Ord Salespers Delivery M | on: | Jarrad Panes Vault |
| Code | Product Description | Qty | Price | GST | Total | Price (Ex. GST) |
| AGA-XAGAGPB1 | As Good As Gold Premium 1 kilo Silver Bar | 45.00 | 1,089.20 | 0.00 | | 49,014.00 |

COMMENTS

TERMS OF SALE

Your order is locked-in and all prices have been confirmed. This sales invoice constitutes a legally binding contract between "You" the buyer and "As Good As Gold Australia" the seller, as per our terms of trade.

PAYMENT DETAILS

| Pay by Direc | ct Deposit | Subtotal Freight Charges | 49,014.00 0.00 |
|---|--------------------------|-----------------------------|-------------------|
| ACCOUNT NAME Gold Australia (SA) Pty Ltd | BANK NAME Westpac | Total GST | 0.00 |
| BSB NUMBER 035-002 | REFERENCE SI-00021597 | | |
| ACCOUNT NUMBER 460 633 | | Total Amount AUD | 49,014.00 |



Gold Australia (SA) Pty Ltd ABN 72 641 570 309 Level 30, 91 King William Street ADELAIDE SA 5000 AUSTRALIA

 Invoice Number
 SI-00019474

 Invoice Date
 30 Sep 2022

 Payment Due
 02 Oct 2022

Brown Superfund PO Box 2010 WHYALLA NORRIE SOUTH AUSTRALIA 5608 AUSTRALIA

| Description | Quantity | Unit Price | GST | Amount AUD |
|---|----------|--------------|---------------|------------|
| AGA-XAGAGFR01 - AG Freedom 1 oz Silver Round | 250.00 | 37.40 | GST Free | 9,350.00 |
| AGA-XAGAGPB10 - As Good As Gold Premium 10 oz Silver Bar | 60.00 | 344.70 | GST Free | 20,682.00 |
| AGA-XAGAGPB1 - As Good As Gold Premium 1 kilo Silver Bar | 20.00 | 1,037.00 | GST Free | 20,740.00 |
| | | | Subtotal | 50,772.00 |
| | | т | otal GST Free | 0.00 |
| | | Invoi | ce Total AUD | 50,772.00 |
| | | Total Net Pa | ayments AUD | 50,772.00 |
| | | Bala | nce Due AUD | 0.00 |

PAYMENT DETAILS



ACCOUNT NAME Gold Australia (SA) Pty Ltd BANK NAME Westpac REFERENCE

ACCOUNT NUMBER 460 633

BSB NUMBER

035-002

SI-00019474



Australian Government

AgentSMSF AUSTRALIA PTY LTDClientTHE TRUSTEE FOR BROWNSUPERFUNDABN43 265 643 557TFN967 907 217

Activity statement 004

| Date generated | 12 July 2023 |
|----------------|--------------|
| Overdue | \$0.00 |
| Not yet due | \$0.00 |
| Balance | \$0.00 |
| | |

Transactions

9 results found - from 12 July 2021 to 12 July 2023 sorted by processed date ordered newest to oldest

| Processed date | Effective date | Description | Debit (DR) | Credit (CR) | Balance |
|----------------|----------------|---|------------|-------------|---------------|
| 3 Oct 2022 | 30 Sep 2022 | Payment received | | \$2,085.00 | \$0.00 |
| 28 Sep 2022 | 28 Oct 2022 | Original Activity Statement for the period ending 30 Sep 22 - PAYG Instalments | \$2,085.00 | | \$2,085.00 DR |
| 5 Jul 2022 | 4 Jul 2022 | Payment received | | \$2,044.00 | \$0.00 |
| 28 Jun 2022 | 28 Jul 2022 | Original Activity Statement for the period ending 30 Jun 22 - PAYG Instalments | \$2,044.00 | | \$2,044.00 DR |
| 27 Apr 2022 | 26 Apr 2022 | Payment received | | \$2,044.00 | \$0.00 |
| 28 Mar 2022 | 28 Apr 2022 | Original Activity Statement for the period ending 31 Mar 22 - PAYG Instalments | \$2,044.00 | | \$2,044.00 DR |
| 5 Jan 2022 | 4 Jan 2022 | Payment received | | \$2,044.00 | \$0.00 |
| 22 Dec 2021 | 28 Feb 2022 | Original Activity Statement for the period ending 31 Dec 21 - PAYG Instalments | \$2,044.00 | | \$2,044.00 DR |
| 5 Nov 2021 | 16 May 2022 | Original Activity Statement for the period ending 30 Jun 21 | | \$0.00 | \$0.00 |



Australian Government Australian Taxation Office AgentSMSF AUSTRALIA PTY LTDClientTHE TRUSTEE FOR BROWNSUPERFUNDABN43 265 643 557TFN967 907 217

Income tax 002

| Date generated | 12 July 2023 |
|----------------|---------------|
| Overdue | \$2,104.68 DR |
| Not yet due | \$0.00 |
| Balance | \$2,104.68 DR |

Transactions

4 results found - from 12 July 2021 to 12 July 2023 sorted by processed date ordered newest to oldest

| Processed date | Effective date | Description | Debit (DR) | Credit (CR) | Balance |
|----------------|----------------|--|------------|-------------|---------------|
| 8 Nov 2022 | 8 Nov 2022 | General interest charge | | | \$2,104.68 DR |
| 8 Nov 2022 | 8 Nov 2022 | Tax return Self Man Superfund - Income Tax for the period from 01 Jul 21 to 30 Jun 22 | | \$5,997.91 | \$2,104.68 DR |
| 1 Jun 2022 | 1 Jun 2022 | General interest charge | | | \$8,102.59 DR |
| 29 Nov 2021 | 16 May 2022 | Tax return Self Man Superfund - Income Tax for the period from 01 Jul 20 to 30 Jun 21 | \$8,102.59 | | \$8,102.59 DR |



Due Date: 01 May 2023

TAX INVOICE

Trustee for Brown Superfund 1 Spinifex Rte FALSE BAY SA 5601 AUSTRALIA Invoice Number INV-1334 Invoice Date 24 Apr 2023

| | | Amount Due | \$1,540.00 |
|--|-----------------------------------|----------------|------------|
| | Payn | nents Received | 0.00 |
| | | Invoice Total | 1,540.00 |
| | | Total GST 10% | 91.09 |
| | | Subtotal | 1,448.91 |
| Change of Self Managed Superannuation Fund to a corporation accounting disbursements | e trustee including all legal and | 10% | 1,002.00 |
| On charging Australian Securities & Investment Commission | ASIC) setup fees at cost. | No GST | 538.00 |
| For Professional Services including: | | | |
| Description | | GST | Amount |

Account payment terms are STRICTLY 7 days net accounts@smsfaustralia.com

How to Pay



EFT directly into our bank account: Account: SMSF Australia Pty Ltd BSB: 065-004 Account No: 1108 1117 Reference: Name and INV-1334



Credit card payment via Stripe VISA or MasterCard Accepted *3% surcharge oncharged*



Phone:

1300 392 544

Head Office:

435 Fullarton Road Highgate SA 5063

Due Date: 04 Nov 2022

TAX INVOICE

| Trustee for Brown Superfund | Invoice Number | Invoice Date |
|-----------------------------|----------------|--------------|
| 16 Williams St | INV-1174 | 28 Oct 2022 |
| QUORN SA 5433 AUSTRALIA | | |

| Description | | GST | Amount |
|---|--------------------------------------|--------|------------|
| For Professional Services including: | | | |
| Accounting time completing entry, reconciliations, members s for the fund | tatements, financials and tax return | 10% | 1,155.00 |
| Audit costs including disbursement to independent auditor | | 10% | 330.00 |
| Class Super Software costs oncharged | | 10% | 275.00 |
| Fee for actuarial certificate | | 10% | 97.90 |
| | Sul | btotal | 1,689.00 |
| | Total GS | Г 10% | 168.90 |
| | Invoice | Total | 1,857.90 |
| | Payments Rec | eived | 0.00 |
| | Amoun | t Due | \$1,857.90 |

Account payment terms are STRICTLY 7 days net accounts@smsfaustralia.com

How to Pay



EFT directly into our bank account: Account: SMSF Australia Pty Ltd BSB: 065-004 Account No: 1108 1117 Reference: Name and INV-1174



Credit card payment via Stripe VISA or MasterCard Accepted 3% surcharge oncharged



| Account Number | 067167 18245086 |
|----------------|-----------------|
| Page | 1 of 4 |

ERICH JOHN BROWN AND ERIC JOHN BROWN ATF BROWN SUPERFUND 1 SPINIFEX RTE FALSE BAY SA Australia 5601

01 July 2023

Dear ERICH JOHN BROWN AND ERIC JOHN BROWN ATF BROWN SUPERFUND,

Here's your account information and a list of transactions from 01/07/22-01/07/23.

| Account name | ERICH JOHN BROWN AND ERIC JOHN BROWN ATF BROWN SUPERFUND |
|----------------|--|
| BSB | 067167 |
| Account number | 18245086 |
| Account type | Accel Cash |
| Date opened | 15/07/2015 |

| Date | Transaction details | Amount | Balance |
|-------------|---|--------------|--------------|
| 01 Jul 2022 | Credit Interest | \$14.44 | \$189,252.62 |
| 04 Jul 2022 | TAX OFFICE PAYMENTS NetBank BPAY 75556 4432656435574260 Qtrly tax assess | -\$2,044.00 | \$187,208.62 |
| 04 Jul 2022 | DEFT INSURANCE NetBank BPAY 20362 4054728191701997 Pay insurance | -\$2,507.78 | \$184,700.84 |
| 18 Jul 2022 | Direct Debit 062934 COMMSEC SECURITI COMMSEC | -\$19,499.80 | \$165,201.04 |
| 26 Jul 2022 | Direct Credit 062895 COMMONWEALTH SEC COMMSEC | \$5,100.05 | \$170,301.09 |
| 29 Jul 2022 | Transfer To CoinSpot NetBank 996320385152 | -\$5,000.00 | \$165,301.09 |
| 31 Jul 2022 | Transfer To CoinSpot NetBank 996320444836 | -\$5,000.00 | \$160,301.09 |
| 01 Aug 2022 | Credit Interest | \$24.12 | \$160,325.21 |
| 13 Aug 2022 | Transfer To CoinSpot NetBank 996321090046 | -\$5,000.00 | \$155,325.21 |
| 17 Aug 2022 | Direct Credit 062895 COMMONWEALTH SEC COMMSEC | \$4,730.05 | \$160,055.26 |
| 30 Aug 2022 | Transfer To CoinSpot NetBank 996321864423 | -\$20,000.00 | \$140,055.26 |
| 30 Aug 2022 | Direct Credit 062895 COMMONWEALTH SEC COMMSEC | \$1,970.05 | \$142,025.31 |
| 01 Sep 2022 | Credit Interest | \$59.96 | \$142,085.27 |
| 01 Sep 2022 | Direct Credit 062895 COMMONWEALTH SEC COMMSEC | \$92.35 | \$142,177.62 |

| | | Account Number 067167 182 | | 18245086 |
|-------------|--|---------------------------|--------|--------------|
| | | Page | 2 of 4 | |
| Date | Transaction details | Am | ount | Balance |
| 02 Sep 2022 | Direct Credit 062895 COMMONWEALTH SEC COMMSEC | \$4,15 | 58.49 | \$146,336.11 |
| 06 Sep 2022 | Direct Debit 062934 COMMSEC SECURITI COMMSEC | -\$8,24 | 15.11 | \$138,091.00 |
| 07 Sep 2022 | Direct Credit 458106 SSR DIVIDEND SEP22/00802096 | \$^ | 8.56 | \$138,109.56 |
| 08 Sep 2022 | Direct Credit 062895 COMMONWEALTH SEC COMMSEC | \$67 | 7.04 | \$138,786.60 |
| 12 Sep 2022 | Direct Credit 062895 COMMONWEALTH SEC COMMSEC | \$4,5 | 4.40 | \$143,301.00 |
| 16 Sep 2022 | Direct Credit 062895 COMMONWEALTH SEC COMMSEC | \$6,36 | 8.59 | \$149,669.59 |
| 19 Sep 2022 | Direct Credit 062895 COMMONWEALTH SEC COMMSEC | \$18,32 | 22.65 | \$167,992.24 |
| 23 Sep 2022 | Wdl Branch WHYALLA | -\$50,00 | 00.00 | \$117,992.24 |
| 23 Sep 2022 | Transfer to xx9658 CommBank app shares | -\$10,00 | 00.00 | \$107,992.24 |
| 29 Sep 2022 | TAX OFFICE PAYMENTS NetBank BPAY 75556 4432656435574260 Brown SF Tax 2021 | -\$2,08 | 35.00 | \$105,907.24 |
| 01 Oct 2022 | Credit Interest | \$8 | 39.52 | \$105,996.76 |
| 03 Oct 2022 | Transfer To Gold Australia SA Pty Ltd NetBank SMSF Silver purchase | -\$20,00 | 0.00 | \$85,996.76 |
| 04 Oct 2022 | Transfer to other Bank NetBank SI 00019474 | -\$20,00 | 0.00 | \$65,996.76 |
| 05 Oct 2022 | Transfer to other Bank NetBank SI 00019474 | -\$10,77 | 72.00 | \$55,224.76 |
| 01 Nov 2022 | Credit Interest | \$5 | 52.37 | \$55,277.13 |
| 08 Nov 2022 | Transfer to CBA A/c NetBank SMSF Emily Cooper | -\$1,85 | 57.90 | \$53,419.23 |
| 08 Nov 2022 | Transfer from xx9658 NetBank Shares interactive | \$20,00 | 00.00 | \$73,419.23 |
| 08 Nov 2022 | Transfer To INTERACTIVE BROKERS AUSTRALI NetBank U8477676 / Brown Superfund | -\$15,00 | 00.00 | \$58,419.23 |
| 08 Nov 2022 | Transfer to xx1951 NetBank Refund expense | -\$2,19 | 94.50 | \$56,224.73 |
| 09 Nov 2022 | Transfer to other Bank NetBank U8477676 Brown SF | -\$5,00 | 00.00 | \$51,224.73 |
| 24 Nov 2022 | Direct Credit 012721 ATO ATO008000017526339 | \$7 | 75.65 | \$51,300.38 |
| 01 Dec 2022 | Credit Interest | \$5 | 51.55 | \$51,351.93 |
| 02 Dec 2022 | Fast Transfer From CoinSpot CREDIT TO ACCOUNT | \$21,79 | 91.00 | \$73,142.93 |
| 08 Dec 2022 | Direct Credit 012721 ATO ATO002000017741377 | \$1,00 | 00.00 | \$74,142.93 |

| | | Account Number | 067167 18245086 | | |
|-------------|--|----------------|-----------------|-------------|--|
| | · | Page | 3 of 4 | 3 of 4 | |
| Date | Transaction details | Ar | nount | Balance | |
| 01 Jan 2023 | Credit Interest | 9 | 80.98 | \$74,223.91 | |
| 15 Jan 2023 | Transfer To CoinSpot NetBank 996327990330 | -\$2,5 | 500.00 | \$71,723.91 | |
| 26 Jan 2023 | Transfer To CoinSpot NetBank 996328469044 | -\$10,0 | 00.00 | \$61,723.91 | |
| 01 Feb 2023 | Credit Interest | 9 | 681.31 | \$61,805.22 | |
| 07 Feb 2023 | CBA CR CARD AUTOPAY PMNT 55203352129219 | 951 -\$1,3 | 811.21 | \$60,494.01 | |
| 17 Feb 2023 | Transfer To Gold Australia SA Pty Ltd NetBank SI-00021597 | | 00.00 | \$40,494.01 | |
| 01 Mar 2023 | Credit Interest | 9 | 54.62 | \$40,548.63 | |
| 03 Mar 2023 | TAX OFFICE PAYMENTS NetBank BPAY 75556 3009679072175094 over payment super | -\$5 | 500.00 | \$40,048.63 | |
| 07 Mar 2023 | CBA CR CARD AUTOPAY PMNT 55203352129219 | 951 -\$2,8 | 62.83 | \$37,185.80 | |
| 01 Apr 2023 | Credit Interest | 9 | 648.81 | \$37,234.61 | |
| 04 Apr 2023 | CBA CR CARD AUTOPAY PMNT 5520335212921951 | | 806.99 | \$36,927.62 | |
| 14 Apr 2023 | Transfer to xx6414 NetBank PAY VW | -\$21,0 | 00.00 | \$15,927.62 | |
| 24 Apr 2023 | Transfer To SMSF Australia NetBank Brown SMSF INV-1334 | | 640.00 | \$14,387.62 | |
| 25 Apr 2023 | Fast Transfer From CoinSpot CREDIT TO ACCOUNT | | 00.00 | \$25,387.62 | |
| 27 Apr 2023 | Fast Transfer From CoinSpot CREDIT TO ACCOUNT | | 246.48 | \$27,634.10 | |
| 01 May 2023 | Credit Interest | 9 | 35.77 | \$27,669.87 | |
| 01 May 2023 | 1/BROWN SUPERFUND REF 2023050100019849 /RFB/WITHDRAWAL | \$11,3 | 349.00 | \$39,018.87 | |
| 01 Jun 2023 | Credit Interest | 9 | 56.23 | \$39,075.10 | |
| 06 Jun 2023 | 1/BROWN SUPERFUND REF 2023060600018288 /RFB/WITHDRAWAL | \$1,7 | 00.00 | \$40,775.10 | |
| 01 Jul 2023 | Credit Interest | 9 | 60.76 | \$40,835.86 | |
| | | | | | |

Any pending transactions haven't been included in this list. Proceeds of cheques aren't available until cleared.

| Account Number | 067167 18245086 |
|----------------|-----------------|
| Page | 4 of 4 |

If you have questions or need more information, go to commbank.com.au/support.

Yours sincerely,

3/hy.

Brian Moseley General Manager, Retail Customer Service



ւլլլոլուրդիկուրդիներիլիներիներիներին

THE TRUSTEE FOR BROWN SUPERFUND PO BOX 2010 WHYALLA NORRIE SA 5608 Our reference: 7134930994696 Phone: 13 10 20 ABN: 43 265 643 557

8 December 2022

Superannuation remittance advice

To whom it may concern

An amount of \$1,000.00 has been forwarded to you from the super co-contribution account for THE TRUSTEE FOR BROWN SUPERFUND as per the enclosed remittance advice.

More information about the remittance process is provided on the back of this page, but if you have any questions please phone **13 10 20** between 8.00am and 6.00pm, Monday to Friday.

Yours faithfully

Grant Brodie Deputy Commissioner of Taxation

Reading your remittance advice

This remittance advice provides details of super co-contribution payments credited to you for one or more of your members.

Payment for and account details

These details are provided so you can reconcile each payment with the correct member account.

Where you have made a claim for payment, the member and account details will match those you reported to us as part of your claim.

Remittance reference number

This is a unique identifier we assign to the remittance of a member's super co-contribution payment.

It is important to note this number as it needs to be quoted if you are not accepting a particular payment on this remittance.

Payment

This is the total amount of super co-contribution being credited for a member.

Tax file numbers

From 1 July 2007, funds cannot accept any member contributions, including super co-contributions paid by the Australian Taxation Office unless the fund holds a tax file number for that member.

What should you do if you will not be accepting one or more payments on the remittance? You will need to complete a *Superannuation payment variation advice* (NAT 8451) statement and lodge it and your repayment with us on or before **13 January 2023**.

The *Completing the Superannuation payment variation advice* (NAT 8450) statement instructions will help you fill out this form.

Your repayment can be sent electronically to us by BPAY[®] or direct credit, or by cheque enclosed with the completed form.

If you are paying by cheque, please refer to the 'How to pay' information on the *Superannuation payment variation advice* (NAT 8451) statement. This will help you to complete the repayment details.

HOW TO PAY

Your payment reference number (PRN) is:

BPAY[®]



Biller code: 75556 Ref:

Telephone & Internet Banking - BPAY®

Contact your bank or financial institution to make this payment from your cheque, savings, debit or credit card account. More info: www.bpay.com.au

CREDIT OR DEBIT CARD

Pay online with your credit or debit card at www.governmenteasypay.gov.au/PayATO To pay by phone, call the Government EasyPay service on 1300 898 089. A card payment fee applies.

OTHER PAYMENT OPTIONS

For other payment options, visit www.ato.gov.au/paymentoptions

Superannuation remittance advice

Provider:THE TRUSTEE FOR BROWN SUPERFUNDTax file number:967 907 217Remittance type:Super co-contribution

| Payment for | Account/Other ID | TFN | Date of birth | Remittance reference number | Financial year | Payment |
|-----------------|--------------------------|-------------|---------------|-----------------------------|-------------------|---------------|
| Erich Brown | SMSF11344226397 2 | 824 190 701 | 24/1/1954 | 7028691369901 | 2022 | \$500.00 |
| Maria Brown | SMSF11999131004 0 | 824 191 287 | 22/9/1956 | 7028691369934 | 2022 | \$500.00 |
| | De | escription | | Processed date | • | Credit |
| Payment details | Super co-contribution re | emittance | | 07 December 2 | 2022 | \$1,000.00 CR |
| | | | | Total payment am | ount | \$1,000.00 CR |



ւլիկիկներիկիկներիներիներիներիներիներին

THE TRUSTEE FOR BROWN SUPERFUND PO BOX 2010 WHYALLA NORRIE SA 5608 Our reference: 7134626398773 Phone: 13 10 20 ABN: 43 265 643 557

24 November 2022

Superannuation remittance advice

To whom it may concern

An amount of \$75.65 has been forwarded to you from the low income super amount account for THE TRUSTEE FOR BROWN SUPERFUND as per the enclosed remittance advice.

More information about the remittance process is provided on the back of this page, but if you have any questions please phone **13 10 20** between 8.00am and 6.00pm, Monday to Friday.

Yours faithfully

Grant Brodie Deputy Commissioner of Taxation

Reading your remittance advice

This remittance advice provides details of low income super amounts credited to you for one or more of your members.

Payment for and account details

These details are provided so you can reconcile each payment with the correct member account.

Where you have made a claim for payment, the member and account details will match those you reported to us as part of your claim.

Remittance reference number

This is a unique identifier we assign to the remittance of a member's low income super amount payment.

It is important to note this number as it needs to be quoted if you are not accepting a particular payment on this remittance.

Payment

This is the total amount of low income super amounts being credited for a member.

Tax file numbers

From 1 July 2007, funds cannot accept any member contributions, including low income super amount paid by the Australian Taxation Office unless the fund holds a tax file number for that member.

What should you do if you will not be accepting one or more payments on the remittance? You will need to complete a *Superannuation payment variation advice* (NAT 8451) statement and lodge it and your repayment with us on or before **30 December 2022**.

The *Completing the Superannuation payment variation advice* (NAT 8450) statement instructions will help you fill out this form.

Your repayment can be sent electronically to us by BPAY® or direct credit, or by cheque enclosed with the completed form.

If you are paying by cheque, please refer to the 'How to pay' information on the *Superannuation payment variation advice* (NAT 8451) statement. This will help you to complete the repayment details.

HOW TO PAY

Your payment reference number (PRN) is:

BPAY[®]



Biller code: 75556 Ref:

Telephone & Internet Banking - BPAY®

Contact your bank or financial institution to make this payment from your cheque, savings, debit or credit card account. More info: www.bpay.com.au

CREDIT OR DEBIT CARD

Pay online with your credit or debit card at www.governmenteasypay.gov.au/PayATO To pay by phone, call the Government EasyPay service on 1300 898 089. A card payment fee applies.

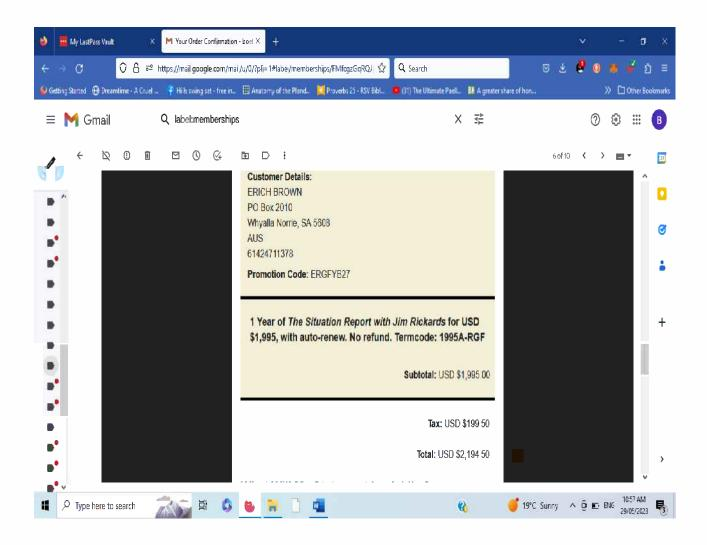
OTHER PAYMENT OPTIONS

For other payment options, visit www.ato.gov.au/paymentoptions

Superannuation remittance advice

Provider:THE TRUSTEE FOR BROWN SUPERFUNDTax file number:967 907 217Remittance type:Low income super amount

| Payment for | Account/Other ID | TFN | Date of birth | Remittance reference number | Financial year | Payment |
|-----------------|----------------------|----------------|---------------|-----------------------------|-------------------|------------|
| Erich Brown | SMSF11344226397 2 | 824 190 701 | 24/1/1954 | 7028633505396 | 2022 | \$75.65 |
| | | | | | | |
| | De | escription | | Processed date | • | Credit |
| Payment details | Low income super amo | ount remittanc | e | 23 November 2 | 2022 | \$75.65 CR |
| | | | | Total payment amo | ount | \$75.65 CR |





| Account Number | 067167 32859658 |
|----------------|-----------------|
| Page | 1 of 2 |

MR ERICH JOHN BORNMAN BROWN + MRS MARIA BROWN ITF BROWN SF 1 SPINIFEX RTE FALSE BAY SA Australia 5601

13 July 2023

Dear MR ERICH JOHN BORNMAN BROWN + MRS MARIA BROWN ITF BROWN SF,

Here's your account information and a list of transactions from 01/09/22-13/07/23.

| Account name | MR ERICH JOHN BORNMAN BROWN + MRS MARIA BROWN ITF BROWN SF |
|----------------|--|
| BSB | 067167 |
| Account number | 32859658 |
| Account type | CDIA |
| Date opened | 13/09/2022 |

| Date | Transaction details | Amount | Balance |
|-------------|--|--------------|-------------|
| 20 Sep 2022 | Direct Debit 062934 COMMSEC SECURITI COMMSEC | -\$880.00 | -\$880.00 |
| 20 Sep 2022 | Return 20/09/22 Direct Debit 062934 COMMSEC SECURITI COMMSEC | \$880.00 | \$0.00 |
| 20 Sep 2022 | Unpaid Payment Fee | -\$5.00 | -\$5.00 |
| 20 Sep 2022 | Direct Debit 062934 COMMSEC SECURITI COMMSEC | -\$108.00 | -\$113.00 |
| 20 Sep 2022 | Return 20/09/22 Direct Debit 062934 COMMSEC SECURITI COMMSEC | \$108.00 | -\$5.00 |
| 20 Sep 2022 | Unpaid Payment Fee | -\$5.00 | -\$10.00 |
| 23 Sep 2022 | Transfer from xx5086 CommBank app shares | \$10,000.00 | \$9,990.00 |
| 28 Sep 2022 | Direct Credit 062895 COMMONWEALTH SEC COMMSEC | \$13,294.65 | \$23,284.65 |
| 01 Oct 2022 | Credit Interest | \$3.06 | \$23,287.71 |
| 01 Oct 2022 | Debit Excess Interest | -\$0.01 | \$23,287.70 |
| 01 Nov 2022 | Credit Interest | \$33.94 | \$23,321.64 |
| 01 Nov 2022 | TFN Withholding Tax | -\$15.00 | \$23,306.64 |
| 08 Nov 2022 | Transfer to xx5086 NetBank Shares interactive | -\$20,000.00 | \$3,306.64 |
| 01 Dec 2022 | Credit Interest | \$8.05 | \$3,314.69 |
| 01 Mar 2023 | Credit Interest | \$0.11 | \$3,314.80 |
| 01 Apr 2023 | Credit Interest | \$0.84 | \$3,315.64 |

| | | Account Nun | nber 0671 | 67 32859658 |
|-------------|---------------------|-------------|-----------|-------------|
| | | Page | 2 of 2 | 2 |
| Date | Transaction details | | Amount | Balance |
| 01 May 2023 | Credit Interest | | \$0.95 | \$3,316.59 |
| 01 Jun 2023 | Credit Interest | | \$0.99 | \$3,317.58 |
| 01 Jul 2023 | Credit Interest | | \$0.95 | \$3,318.53 |
| | | | | |

Any pending transactions haven't been included in this list. Proceeds of cheques aren't available until cleared.

If you have questions or need more information, go to commbank.com.au/support.

Yours sincerely,

3/hy.

Brian Moseley General Manager, Retail Customer Service

As Good As Gold 100 gram Gold Bar




Samsung Galaxy A22 5G

As Good As Gold Premium 100 oz Silver Bar



Sunshine Mint 1 oz Silver Round



2022 Australian Kangaroo 1 oz silver coins




Samsung Galaxy A22 5G

As Good As Gold 100 gram Gold Bar



As Good As Gold 1 oz Gold Bar



opricot actuaries

Brown Superfund

ACTUARIAL CERTIFICATE

Apricot Actuaries Pty Ltd ABN 44 613 006 769

www.apricotactuaries.com.au 03 6240 1575



20/07/2023

EJB SMSF Pty Ltd as trustee(s) for Brown Superfund c/o Emily Cooper from BARTLEY PARTNERS PTY LTD

ACTUARY'S CERTIFICATE UNDER SECTION 295-390 2022/23

When a complying superannuation fund has assets in retirement phase, a proportion of the fund's income can be exempt from income tax. This is referred to as exempt current pension income (ECPI).

ECPI can work in two ways:

(1) Segregated assets

The ordinary income and statutory income that an SMSF earns from segregated current pension assets is tax exempt.

We understand that your fund is not eligible to use the segregated method for the purposes of claiming ECPI.

(2) Proportionate method (s295-390)

Where a fund contains assets that are in retirement phase and not treated as segregated for the purpose of ECPI then under section 295-390 of the Income Tax Assessment Act a proportion of the income from those assets is tax exempt. The proportion is equal to:

> Average value of unsegregated current pension liabilities Average value of unsegregated superannuation liabilities

The value of these liabilities must be specified by an Actuary in an Actuary's certificate obtained by the trustee before the date for lodgement of the fund's income tax return. am pleased to attach your certificate for 2022/23.

Apricot Actuaries 42 Sandy Bay Rd, Battery Point, Tasmania, 7004, Australia

CONTACTS PHONE

Your accountant has ordered this certificate on your behalf. Please review the information in the attached certificate which should be read in its entirety.

Yours sincerely,

Alle

Jim Hennington BComm, FIAA, DipFP Fellow of the Institute of Actuaries of Australia

Apricot Actuaries 42 Sandy Bay Rd, Battery Point, Tasmania, 7004, Australia

CONTACTS

PHONE

EMAIL

WEB 03 6240 1575 info@apricotactuaries.com.au www.apricotactuaries.com.au

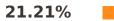


S295-390 ACTUARIAL CERTIFICATE

| Fund name: | Brown Superfund |
|----------------------|---|
| Tax year: | 2022/23 |
| Reference: | A56821689811633 |
| Fund type: | Accumulation and account-based income stream benefits (pension) only |
| Certificate type: | Actuarial certificate for the purposes of section 295-390 of the Income Tax Assessment Act 1997 – Exempt Income |
| Trustee name: | EJB SMSF Pty Ltd |

ECPI - PROPORTIONATE METHOD:

I hereby certify that the tax exempt proportion of the Fund's applicable income (from assets that were not segregated or deemed to be segregated) for the 2022/23 financial year is:



This percentage should only be applied to income from unsegregated assets, including the income from unsegregated assets earned over the following periods:

01/07/2022 - 30/06/2023

This calculation is based on data supplied by Emily Cooper from BARTLEY PARTNERS PTY LTD on behalf of the trustee(s). A summary of the key data is provided in the following pages.

Please carefully read the following pages which contain details of the information used in this actuarial certificate, including the methodology used and the assumptions I have made. These form part of the certificate and should be read in their entirety.

I confirm that this actuarial certificate has been prepared in accordance with Professional Standard 406 issued by the Actuaries Institute and other relevant professional standards.

Date: 20/07/2023

Alle

Jim Hennington, Fellow of the Institute of Actuaries of Australia Find out more about your actuary on LinkedIn

Apricot Actuaries

42 Sandy Bay Rd, Battery Point, Tasmania, 7004, Australia

CONTACTS

PHONE

EMAIL 03 6240 1575 info@apricotactuaries.com.au

WEB www.apricotactuaries.com.au

What to do with this certificate

Ordinary income and statutory income that a complying superannuation fund earns from assets held to provide pension benefits is exempt from income tax. This is referred to as exempt current pension income (ECPI).

Where the fund has retirement phase assets that are not segregated (or deemed to be segregated) then an exempt proportion is calculated by an Actuary. This proportion is applied to the net ordinary assessable income of those unsegregated assets including net capital gains, but excluding assessable contributions and non-arm's length income. Income derived from segregated assets (or assets that the ATO deems to have been segregated) must be dealt with separately.

The total ECPI for this tax year is therefore calculated as:

Income from assets that were unsegregated
 x ECPI proportion

Key information used

The following information was provided by your accountant, for the purpose of completing your fund's actuarial certificate for the 2022/23 financial year. Please note that we have relied on this information and have not checked the terms of the Fund's Trust Deed and rules.

Member 1:

Erich John Brown

Member 2:

Maria Brown

| Opening balances at 01/07/2022: ^{Note 1} | |
|---|---------------|
| Retirement phase income stream balances (=liabilities) | \$ 227,709.24 |
| Non-retirement phase balances | \$ 668,576.01 |
| Total assets (=superannuation liabilities) | \$ 896,285.25 |
| Plus | |
| Non-concessional contributions | \$ 30,089.65 |
| Concessional contributions | \$ 0.00 |
| Transfers in | \$ 0.00 |
| Minus | |
| Lump sum withdrawals | \$ 0.00 |
| Pension payments/withdrawals | \$ 75,981.03 |
| Equals | |
| Balance before income and expenses | \$ 850,393.87 |
| Preliminary net income | \$ 24,605.35 |
| Closing balance at 30/06/2023: Note 1 | \$ 874,999.22 |

Based on the information provided, this superannuation fund contains only accumulation and account-based type income stream benefits (commonly referred to as pensions). These include allocated pensions, market linked pensions, and account-based income streams (including transition to retirement pensions). It does not contain other types of accumulation or income stream benefits such as defined benefits. I have relied on the assessment of the fund's accountant to check that the pensions valued meet the requirements to be considered a Retirement Phase superannuation income stream under the Act in this tax year.

Note 1:

I understand that the information supplied to me was based on draft financial statements. Should this information change materially then this actuarial certificate should be revised accordingly.

My calculation of the average value of unsegregated current pension liabilities of the fund during the tax year was \$ 183,062.89. The average value of unsegregated superannuation liabilities of the fund during the tax year was \$ 862,897.65.

Assumptions made

There are sometimes instances where our staff need to make assumptions in relation to the information provided to us. If you are concerned these assumptions are inaccurate, please contact our staff directly and we will organise a free amended certificate. The following assumptions were made in relation to this order:

- All assets which produced non-arm's length income were excluded from the application.
- Your accounting platform has indicated you wish to use the proportionate method and calculate the actuarial percentage across the whole financial year. If you wish to instead use the deemed segregated method, you will need to make the change in your accounting software. Instruction: Class/BGL

Methodology I have used

By definition, the liabilities of an accumulation account or account-based income stream, without any guarantees, are equal to the value of the assets backing it. As such, I am satisfied that the amount of the assets at the end of the year, together with the Fund's future earnings and contributions, will provide the amount required to discharge in full the fund's liabilities as they fall due. No recommendation is needed with regard to future contributions or adequacy opinion.

The value of current pension liabilities and superannuation liabilities at any particular time is therefore the account balance of the member or reserve at that date. Accordingly, the average values for this certificate have been determined using a daily weighted average calculation which takes into account details of the fund's relevant transactions over the year (as summarised in the key information above). Since the fund design consists only of account-based benefits, no assumption has been made (or is needed) regarding rates of future return on the Fund's assets; pension increases; or a discount rate. We have however assumed that the fund will comply with Superannuation Industry Supervision (SIS) regulation requirements for allocated pensions, market linked pensions and/or account-based income streams.

Minimum pension standards

The standards for account-based income streams include a requirement for a minimum amount to be paid to the member over the year depending on the member's age, opening account balance and date of commencement. Where the minimum pension standards are not met the earnings on the assets supporting that income stream may not be eligible for an exemption from income tax and the tax exempt proportion shown in this certificate may not be correct.

We used the information provided to us to perform a preliminary validation that the pension standards were met. Where actual pension payments were lower than we expected, we have flagged this for your accountant to consider and to confirm to us that the standards were indeed met. We have not made further investigations to certify that the precise minimums were in fact paid.

| Holding Description | Quantity | Price | | Mar | ket Value | |
|---|----------|-------|-----------|-----|------------|--------------------|
| AG Freedom 1 oz Silver Round | 250 | \$ | 34.22 | \$ | 8,555.00 | spot price is used |
| As Good As Gold Premium 10 oz Silver Bar | 60 | \$ | 396.20 | \$ | 23,772.00 | <i>S1</i> |
| Perth Mint 10oz Gold Bar | 1 | \$ | 29,145.80 | \$ | 29,145.80 | G1 |
| Perth Mint 2.5oz Gold Bar | 3 | \$ | 7,305.20 | \$ | 21,915.60 | G2 |
| As Good As Gold 100oz Silver Bar | 81 | \$ | 3,635.00 | \$ | 294,435.00 | <i>S2</i> |
| As Good As Gold 100g Gold Bar | 10 | \$ | 9,412.70 | \$ | 94,127.00 | G3 |
| As Good As Gold Premium 1 kilo Silver Bar | 155 | \$ | 1,187.20 | \$ | 184,016.00 | <i>S3</i> |
| As Good As Gold 1 oz Gold Bar | 50 | \$ | 2,942.10 | \$ | 147,105.00 | G4 |
| 1oz Gold Bars | 4 | \$ | 2,942.10 | \$ | 11,768.40 | G4 |
| 5oz Gold Bars | 2 | \$ | 14,610.40 | \$ | 29,220.80 | G2 |
| 2022 Australian Kangaroo 1 oz Silver Coin | 200 | \$ | 46.80 | \$ | 9,360.00 | <i>C1</i> |
| As Good As Gold 2022 Australian Kangaroo 1 oz Silver Coin | 200 | \$ | 46.80 | \$ | 9,360.00 | <i>C1</i> |
| Sunshine Mint 1 oz Silver Round | 150 | \$ | 34.22 | \$ | 5,133.00 | spot price is used |



Latest Market Prices - Retail

Friday, 30 June 2023 5:01 PM - Exchange Rate: USD -> AUD \$.6627

| | Gold | | | |
|-----------|-------------------------------|-------------|-------------|--|
| | Spot Price AUD \$ 2881.08 | USD \$ | 1909.29 | Spot Price AUD \$ |
| | ABC Gold | | | per KG AUD \$ 110 |
| | Product | Sell | BuyBack | ABC Silver |
| | 1oz ABC (Pool Alloc) Gold | \$2,908.10 | \$2,828.30 | Product |
| | 1/2oz ABC Cast Bar Gold | \$1,494.50 | \$1,414.10 | TTOPACE |
| <i>C1</i> | 1oz Gold Cast Bar | \$2,942.10 | \$2,828.30 | 1oz Silver Coin Generic |
| G4 | 2oz Gold Cast Bar | \$5,872.20 | \$5,656.50 | 10oz ABC Bullion Cast B |
| | Loong 37.5grm Gold Cast Bar | \$3,552.40 | \$3,409.80 | 500g ABC Bullion Cast E |
| | 50g ABC Gold Cast Bar 9999 | \$4,733.30 | \$4,546.40 | 1kg ABC Bullion Cast Ba |
| G3 | 100grm Gold Cast Bar | \$9,412.70 | \$9,092.90 | 100oz ABC Silver Cast E 5kg ABC Bullion Cast Ba |
| G2 | 5oz Gold Cast Bar | \$14,610.40 | \$14,141.30 | 1kg Silver (Pool Allocate |
| | 250g Gold Cast Bar | \$23,433.10 | \$22,733.60 | |
| G1 | 10oz Gold Cast Bar | \$29,145.80 | \$28,282.70 | PAMP Silver |
| 01 | 500gma Gold Cast Bar | \$46,813,40 | \$45,464.40 | 1kg PAMP Cast Bar Silv |
| | 1kg ABC Buillon Cast Bar Gold | \$93,526.70 | \$90,928.90 | |
| | PAMP Gold | | | |
| | | | 22 22 20 | |

| Oliver | | | |
|----------------------------------|---------------|------------|--|
| pot Price AUD \$ 34.22 | USD \$ 22.679 | | |
| er KG AUD \$ 1101 | USD \$ 730 | | |
| ABC Silver | | | |
| roduct | Sel | BuyBack | |
| foz Silver Coin Generic Brand | \$42.20 | \$32.70 | |
| I0oz ABC Bullion Cast Bar Silver | \$396.20 | \$327.20 | |
| 500g ABC Bullion Cast Bar Silver | \$624.10 | \$525.90 | |
| Ikg ABC Bullion Cast Bar Silver | \$1.187.20 | \$1.051.90 | |
| 100oz ABC Silver Cast Bar 999 | \$3.635.00 | \$3.271.80 | |
| 5kg ABC Bullion Cast Bar Silver | \$5,810.90 | \$5,259.40 | |
| kg Silver (Pool Allocated) | \$1.140.40 | \$1.051.90 | |
| AMP Silver | | | |
| 1kg PAMP Cast Bar Silver | \$1,190.20 | \$1,041.00 | |
| | | | |

Silver

for PAMP Suisse Gold Minted Bar

| Silver Coins | | |
|--|---------|---------|
| 1oz Silver Kangaroo Coin | \$46.80 | \$32.70 |
| 1oz Silver Krugerrand Coln | \$44.50 | \$32.70 |
| 102 Britannia Silver coin KING CHARLES | \$44.20 | \$32.70 |

Investment Strategy for Brown Superfund

The SMSF Investment Strategy for the above named Fund is detailed below.

Overview

This Investment Strategy is created in compliance with the SIS Act. As part of this Investment Strategy the Trustees acknowledge that:

The Fund accepts employer and member contributions as the laws allow.

The Fund accepts transfers from other superannuation funds and from a spouse as the laws allow.

The Fund can Invest in accordance with this Investment Strategy.

The Fund provides benefits to members upon retirement as the laws allow.

The Fund allows access to any unrestricted non-preserved benefits as the laws allow.

The Fund provides other activities as allowed by the laws and regulations from time to time.

Investment Objectives

The objective of the Fund is to maximise benefits for the purposes of providing Retirement Benefits to the Fund Members in accordance with the Trust Deed governing the Fund's operations. The Investment Objectives which have been considered by the Trustees of the Fund in formulating the Investment Strategy include:

The Trustee will act prudently to pursue the maximum rate of return possible, subject to acceptable risk and diversification parameters.

The Trustee will take into account the number of years to retirement of the Members when considering investment options.

The Trustee will establish a tolerance within the Fund to short term fluctuations in income and capital values given the profile of the Member's ages.

The Trustees will have proper regard to the risks associated with the investments given the Funds Objectives and cash flow requirements.

The Trustee will invest to ensure sufficient liquidity is retained within the Fund to meet benefit payments and other liabilities as they fall due.

The Trustees before investing in a particular asset will have proper regard to the balance between the risk and return, so as to maximize the rate of return on Member's entitlements subject to an appropriate level of risk.

Investment Review

The Investment Objectives of the Fund will be reviewed annually and at such other times as a significant event occurs which affects the Fund.



Investment Strategy

With regard to the investment objectives outlined above the Trustees have adopted to pursue an investment Strategy aimed at accumulating over the long term some or all of the following asset classes:

ASX Listed Securities ASX Listed and Exchange Traded Options ASX Listed Warrants International Listed Securities Australian and International CFDs Australian and International Managed Funds Cash Term Deposits Bonds Debentures Other Cash Based Investments Property Investment with or without borrowings Physical Metals and Commodities Foreign Exchange Other Assets that the Trustee considers appropriate to the extent permitted by the Trust Deed and Super Laws.

Percentage Investment Range

The Trustees consider that no specific percentage range for each of the above asset classes should be adopted but that each asset class should be considered on its own investment merits having regard to an appropriate degree of diversification noting that diversification is only one factor to be considered in this strategy.

Single Asset Investment Strategy

A single asset strategy may be adopted by the Fund if the asset proposed to be invested in is considered by the Trustee to satisfy a core purpose of the Fund's Investment Objectives and provided that the Trustee is satisfied that no other benefit (excepting incidental benefits) is conferred upon members or associated parties.

Arms Length Basis

All investments by the Fund shall be on an arms length basis and will be acquired, maintained or disposed of on commercial terms at market rates of returns.

Maximising Member Returns

The Trustee considers that this Investment Strategy will fulfil the principal objective of maximising member returns having regard to risk and is consistent with the investment objectives of the Fund.

Limited Recourse Borrowings

The Trustee may borrow money under a limited recourse loan as provided for under sections 67A and 67B of the SIS Act. The Borrowings may be used for any permitted purpose including the purchasing, refinancing, repair and maintenance of an Acquirable Asset such as a Property.



Insurance

The Trustee notes that they cannot accept the transfer of an existing insurance policy from a member, or a relative of a member but may arrange new Insurance cover for members within the Fund.

Arranging insurance cover is an important part of the fund's investment strategy to provide benefits for members and their family. The Trustee has considered whether insurance, such as life insurance, income protection insurance and disability cover or other permissible cover should be held for one or more members. Arranging insurance cover will depend on the age, applicable premium and extent of cover appropriate and is subject to the availability of insurance in respect of a member. Whilst the trustee can generally claim a tax deduction for the insurance premium, excluding trauma cover, the trustee also takes into account the restricted tax deductibility of premiums for an "own occupation" definition for disability cover.

Paying Debts

The Trustee is obliged to pay tax, expenses and benefits on behalf of the Fund. The Trustee ensures that it holds sufficient cash (or readily realisable assets) to meet such obligations.

Personal Assets and Fund Assets to be kept separate

The Trustee must ensure that money and other assets of the Fund are kept separate from those held by the Trustee personally.


Revalue annually

When preparing the documents such as the statement of the Fund's financial position, the trustee must ensure that the Fund's assets are valued at their market value.

Review

The Trustees are to regularly review the Funds investment strategy and evidence this review in the minutes of trustee meetings held during the income year. The Trustees may review this strategy as required, but it will be reviewed at least annually.

John Brown



SIGN HERE



Maria Brown

("The New Trustee")

and

Erich John Brown Eric John Brown

("The Existing Trustees")

DEED OF APPOINTMENT OF TRUSTEE

OF THE

Brown Superfund



DEED OF APPOINTMENT OF TRUSTEE

THIS DEED OF APPOINTMENT OF TRUSTEE IS MADE THE 17 September 2019 ("Date of Appointment")

("the Existing Trustee(s)")

AND Maria Brown

BETWEEN

Erich John Brown

Eric John Brown

("the New Trustee(s)")

THIS DEED WITNESSES

- 1. The new Trustee has consented to its appointment as trustee of the Fund as testified by their execution of this Deed.
- 2. In accordance with the powers conferred on the Existing Trustee by the trust deed, the New Trustee is appointed to be Trustee of the Fund to act as trustee of the Fund upon the terms and powers contained in the trust deed.
- 3. The appointment shall commence on the date specified in this deed.
- 4. The New Trustee consents to its appointment as trustee of the Fund as from the Date of Appointment and agrees to administer the Fund in accordance with the terms and powers contained in the trust deed.
- 5. The new trustee declares that it is not disqualified from acting as trustee under the Superannuation Industry (Supervision) Act 1993 and undertakes to resign its office upon being disqualified from so acting.
- 6. The Existing Trustee agree to arrange for a transfer of all assets of the Fund in their possession or under their control to the New Trustee and the Existing Trustee as trustees for the Fund with all practicable speed and to do all such further actions, matters and things as shall be required to vest the assets of the Fund in the New Trustee and Existing Trustee.
- 7. The parties by their execution of this Deed agree that the appointment of the New Trustee shall take effect on the Date of Appointment.



EXECUTED BY THE PARTIES AS A DEED:

SIGNED SEALED AND DELIVERED by the said Erich John Brown as Existing Trustee in the Presence of:

Sacha Drum (Print name of adult witness)

WITNESS MUST SIGN

(Signature of adult witness who is not a party to this deed)

SIGNED SEALED AND DELIVERED by the said Eric John Brown as Existing Trustee in the Presence of:

Sacha Bru (Print name of adult witness)


WITNESS SIGN

1

(Signature of adult witness who is not a party to this deed)









EXECUTED BY THE PARTIES AS A DEED:

SIGNED SEALED AND DELIVERED by the said Maria Brown as New Trustee in the Presence of:

Sacha Brom (Print name of adult witness)

WITNESS MUST Bignature of adult witness who is not a party to this deed) SIGN

} Usocun) Maria Brown





Brown Superfund

Individual Trustee Declarations

I, Maria Brown make the following declarations:

- I have not been convicted of an offence against or arising out of a law of the Commonwealth, a State, a Territory or a foreign country, being an offence in respect of dishonest conduct.
- I have not had a civil penalty order made against me under the Superannuation Industry (Supervision) Act 1993.
- I am not an insolvent under administration.
- I have not been disqualified under section 120A of the Superannuation Industry (Supervision) Act 1993.

Date: 17 September 2019

Signed:

Mitsrau. Maria Brown

Trustee



Consent to Appointment as Trustee

I consent to being appointed a trustee of the Brown Superfund

Date: 17 September 2019

Signed:

Maria Brown

SIGN HERE



Brown Superfund

RESOLUTION OF TRUSTEE

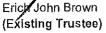
Erich John Brown AND Eric John Brown (Existing Trustees) being the Trustees of the above Fund DO HEREBY RESOLVE as follows:

AUTHORISED SIGNATORY:

That Maria Brown (New Trustee(s)) may complete and sign on behalf of the Trustee any documentation of whatever kind required to:-

- 1. make, acquire, change, redeem or dispose of any investment in the Fund;
- open an account with any bank or financial institution and to operate any such account but without limiting the generality of the foregoing to sign, draw and endorse cheques and other negotiable or transferable instruments on any such account and to close the same;
- 3. acquire any policy of assurance or insurance, and to pay premiums, transfer, surrender, change the status of and deal with such policies.

DATED the 17 September 2019



Eric John Brown Existing Truste







Brown Superfund MINUTES OF TRUSTEES DATED THE 17 September 2019

.

Appointment of Trustees:

It was noted that Maria Brown (New Trustee) has given notice to the Existing Trustees in accordance with the Deed of Trust to be appointed as Trustees of the Brown Superfund.

It was hereby resolved that Maria Brown (New Trustee(s)) be appointed as Trustees of the Trust.

Closure:

There being no further business the meeting was then closed.

..... Erich John Brown

(Existing Trustee)

SIGN HERE

John Brown ting Trustee)





Brown Superfund

Product Disclosure Statement

| Member name: | Maria Brown | |
|---------------|-------------|--|
| Trustee name: | Maria Brown | |

Important information about the operation of your Self Managed Superannuation Fund is contained in the Product Disclosure Statement. A copy of the Product Disclosure Statement Is included with this documentation and can be found in the section marked "Documents to be retained by you".





I understand that as an individual trustee or director of the corporate trustee of

Fund name

| | - | - | | |
|-----------------|---|---|-------|------|
| Brown Superfund | | | | |
| | | | - | |

I am responsible for ensuring that the fund is operated in accordance with the Superannuation Industry (Supervision) Act 1993 (SISA) and other relevant legislation. The Commissioner of Taxation (the Commissioner) has the authority and responsibility for administering the legislation and enforcing trustees' compliance with the law.

I must keep myself informed of changes to the legislation relevant to the operation of my fund and ensure the trust deed is kept up to date in accordance with the law and the needs of the members.

If I do not comply with the legislation, the Commissioner may take the following actions:

- Impose administrative penalties on me
- give me a written direction to rectify any contraventions or undertake a course of education
- enter into agreements with me to rectify any contraventions of the legislation
- a disqualify me from being a trustee or director of a corporate trustee of any superannuation fund in the future
- remove the fund's complying status, which may result in significant adverse tax consequences for the fund
- prosecute me under the law, which may result in fines or imprisonment.

Sole purpose

I understand it is my responsibility to ensure the fund is maintained for the purpose of providing benefits to the members upon their retirement (or attainment of a certain age) or their beneficiaries if a member dies. I understand that I should regularly evaluate whether the fund continues to be the appropriate vehicle to meet this purpose.

Trustee duties

I understand that by law I must at all times:

- act honestly in all matters concerning the fund
- * exercise skill, care and diligence in managing the fund
- act in the best interests of all the members of the fund
- keep records of decisions made about the running of the fund, including the appointment of professional advisers and the retirement of members and payment of benefits
- ensure that my money and other assets are kept separate from the money and other assets of the fund
- in take appropriate action to protect the fund's assets (for example, have sufficient evidence of the ownership of fund assets)
- a refrain from entering into any contract or do anything that would prevent me from, or hinder me in, properly performing or exercising my functions or powers as a trustee or director of the corporate trustee of the fund
- allow all members of the fund to have access to information and documents as required, including details about
- the financial situation of the fund
- the investments of the fund
- the members' benefit entitlements.

I also understand that by law I must prepare, implement and regularly review an investment strategy having regard to all the circumstances of the fund, which include, but are not limited to:

- athe risks associated with the fund's investments
- e the likely return from investments, taking into account the fund's objectives and expected cash flow requirements
- investment diversity and the fund's exposure to risk due to inadequate diversification
- the liquidity of the fund's investments having regard to the fund's expected cash flow requirements in discharging its existing and prospective liabilities (including benefit payments)
- a whether the trustees of the fund should hold insurance cover for one or more members of the fund.

Accepting contributions and paying benefits

I understand that I can only accept contributions and pay benefits (income streams or lump sums) to members or their beneficiaries when the conditions specified in the law and the fund trust deed have been met.

Investment restrictions

I understand that, as a trustee or director of the corporate trustee of the fund, subject to certain limited exceptions specified in the law, I am prohibited from:

- giving financial assistance using the resources of the fund to a member of the fund or a member's relative (financial assistance means any assistance that improves the financial position of a person directly or indirectly, including the provision of credit)
- acquiring assets (other than business real property, listed securities, certain in-house assets and acquisitions made under mergers, allowed by special determinations or acquisitions from the trustee or investment manager of another regulated super fund as a result of a breakdown of a relationship) for the fund from members or other related parties of the fund



- borrowing money (or maintaining an existing borrowing) on behalf of the fund except in certain limited circumstances (while limited recourse borrowing arrangements are permitted, they can be complex and particular conditions must be met to ensure that legal requirements are not breached)
- acquiring an in-house asset if the fund's in-house assets exceed 5% of the market value of the fund's total assets, or the in-house assets will exceed 5% of the market value of the fund's total assets by acquiring the asset (in-house assets are loans to, or investments in, related parties of the fund – including trusts – or assets subject to a lease or lease arrangement between the trustee and a member, relative or other related party)
- a entering into investments that are not made or maintained on an arm's length (commercial) basis (this ensures the purchase or sale price of the fund's assets and any earnings from those assets reflects their market value).

Administration

I understand that the trustees of the fund must:

- keep and retain for at least 10 years
- minutes of all trustee meetings at which matters affecting the fund were considered (this includes investment decisions and decisions to appoint members and trustees, the retirement of members and payment of benefits)
- records of all changes of trustees, including directors of the corporate trustee
- each trustee's consent to be appointed as a trustee of the fund or a director of the corporate trustee
- all trustee declarations
- copies of all reports given to members
- documented decisions about storage of collectables and personal use assets
- a ensure that the following are prepared and retained for at least five years
 - an annual statement of the financial position of the fund
 - an annual operating statement
 - copies of all annual returns lodged
 - accounts and statements that accurately record and explain the transactions and financial position of the fund including asset market valuation
 - copies of Transfer balance account reports lodged
 - copies of any other statements you are required to lodge with us or provide to other super funds
- appoint an approved SMSF auditor each year, no later than 45 days before the due date for lodgment of the fund's annual return and provide documents to the auditor as requested
- le lodge the fund's annual return, completed in its entirety, by the due date
- review the independent audit report received from the approved SMSF auditor and take action as required
- notify the ATO within 28 days of any changes to the
 - membership of the fund, or trustees or directors of the corporate trustee
 - name of the fund
 - contact person and their contact details
- postal address, registered address or address for service of notices for the fund
- e notify the ATO in writing within 21 days if the fund becomes an Australian Prudential Regulation Authority (APRA) regulated fund.

DECLARATION

By signing this declaration I acknowledge that I understand my duties and responsibilities as a trustee or director of the corporate trustee of the self-managed superannuation fund named on this declaration (or if the fund's name changes, that name). I understand that:

- I must ensure this document is retained for at least 10 years or while I remain a trustee or director of the corporate trustee (whichever is longer) and, if I fail to do this, penalties may apply.
- Administrative penalties can be imposed on me for not complying with the legislation
- I may have to make this document available for inspection by a member of staff of the ATO and, if I fail to do this, penalties may apply.
- I do not have access to the government's financial assistance program that is available to trustees of APRA regulated funds in the case of financial loss due to fraudulent conduct or theft.

Trustee's or director's name Maria Brown Trustee's or director's signature Date Montin Witness' name (witness must be 18 years old or over) Sacha Brown Witness' signature Date 091 Page 2

Eric John Brown

("The Retiring Trustee")

and

Erich John Brown Maria Brown

("The Existing Trustees")

DEED OF RETIREMENT OF TRUSTEE

OF THE

Brown Superfund



DEED OF RETIREMENT OF TRUSTEE

| THIS DEED OF RETIREMENT OF TRUSTEE IS MADE ON THE 17 September 2019 | ("Date of Retirement") |
|--|------------------------------|
| BETWEEN | |
| Erich John Brown | ("the Existing Trustees(s)") |
| Maria Brown | |
| | |

AND

Eric John Brown

("the Retiring Trustee(s)")

THIS DEED WITNESSES

- 1. The retiring trustee(s) have given notice of their intention to retire as trustee(s) of the Brown Superfund in accordance with the Deed of Trust.
- 2. The existing trustee(s) have resolved to accept the retirement of the retiring trustee(s).
- 3. The retiring trustee(s) agree to arrange for a transfer of all assets of the Fund in its possession and under its control to the existing trustee(s) with all practicable speed and to do all such further actions, matters and things as shall be required to vest the assets in the Fund in the existing trustee(s).



EXECUTED BY THE PARTIES AS A DEED:

SIGNED SEALED AND DELIVERED by the said Eric John Brown as Retiring Trustee in the Presence of:

(Print name of adult witness)

WITNESS MUST (Signature of adult witness who is not a party to this deed) SIGN

SIGN HERE John Brown



EXECUTED BY THE PARTIES AS A DEED:

SIGNED SEALED AND DELIVERED by the said Erich John Brown as Existing Trustee in the Presence of:

Print name of adult witness)

WITNESS MUST SIGN (Signature of adult witness who is not a party to this deed)

SIGNED SEALED AND DELIVERED by the said Maria Brown as Existing Trustee in the Presence of:

(Print name of adult witness)

WITNESS MUST SIGN

(Signature of adult witness who is not a party to this deed)

) Erich John Brown



) Maria Brown





Brown Superfund

NOTICE TO EXISTING TRUSTEE

Eric John Brown, the trustee(s) of the Brown Superfund (The Trust) hereby gives notice of their intention to retire from the position of trustee of the Trust subject to the provisions of the Deed of Trust.

DATED THE 17 September 2019

SIGNED:

Fric John Brown in their capacity as Retiring trustee for and en behalf of Brown Superfund





Brown Superfund

MINUTES OF A MEETING OF TRUSTEES

DATED THE 17 September 2019

Retirement of Trustees:

It was noted that Eric John Brown (the retiring trustee) of the Brown Superfund has given notice to the Trustees in accordance with the trust deed of their intention to retire as trustee of the Trust.

It was hereby resolved that the resignation of the retiring trustee be accepted.

There being no further business the meeting was then closed.

Erich John Brown in their capacity as trustee for and on behalf of Brown Superfund

Mubran.

Maria Brown in their capacity as trustee for and on behalf of Brown Superfund







Closure:

Brown Superfund

Notice to the Rollover Fund

(To be provided to your Rollover Superannuation Fund Institution or employer where applicable.)

To whom it may concern

The Trustee(s) of the Fund certify/ies that the Fund:

- 1 Is a regulated superannuation fund under the Superannuation Industry Supervision Act 1993 (SIS Act).
- 2 Is not subject to a direction under Section 63 of the SIS Act and is therefore able to accept employer contributions.
- 3 Is empowered by the Fund's trust deed to receive rolled over or transferred benefits and contributions from any source.
- 4 Has received consent to the rollover from the relevant member, as set out below, in accordance with r6.28(1)(b) of the Superannuation Industry (Supervision) Regulations 1994.

Date: 17 September 2019

Signed for and on behalf of the Trustee(s):

| | A |
|-----------------------|------------------|
| Signature of Trustee: | |
| | |
| Name: | Erich John Brown |

Misrau

SIGN HERE



Signature of Trustee:

Maria Brown

Name:



Schedule 2

Fund Details:

| Fund name: | Brown Superfund |
|--------------------------|---------------------------------------|
| Fund establishment date: | 01 May 2015 |
| Fund address: | 32 Charlotte Street COOKTOWN QLD 4895 |

Appointment of New Trustee/Member Details:

| Date of Appointing Trustee/Member: | 17 September 2019 |
|------------------------------------|-------------------|
| Trustee/Member name(s): | Maria Brown |
| | |
| | |
| | |

Resigning Trustee/Member Details:

| Date of Resigning Trustee/Member: | 17 September 2019 | |
|-----------------------------------|-------------------|--|
| Trustee/Member name(s): | Eric John Brown | |
| | | |
| | | |
| | | |

Trustee Details:

| Trustee name(s): | Erich John Brown Maria Brown |
|------------------|---------------------------------|
| | |

Member Details:

| Member name(s); | Erich John Brown Maria Brown |
|-----------------|---------------------------------|
| | |



EXECUTED BY THE PARTIES AS A DEED:

SIGNED SEALED AND DELIVERED by the Trustee in the presence of:

WITNESS cha

Signature of witness

ame of witness

ANY person over 18 years of age who is Not a Fund Trustee or Member can be a witness to the Trust Deed.

SIGNED SEALED AND DELIVERED by the Trustee in the presence of:

WITNESS MUST Sacha Brown SIGN

MUST

SIGN

Signature of witness

vame of witness

ANY person over 18 years of age who is Not a Fund Trustee or Member can be a witness to the Trust Deed.

SIGNED SEALED AND DELIVERED by the Member in the presence of:

WITNESS MUST Jacha B SIGN Signature of witness

Vame of witness

ANY person over 18 years of age who is Not a Fund Trustee or Member can be a witness to the Trust Deed.

SIGNED SEALED AND DELIVERED by the Member in the presence of:



Jacha Signature of witness

dame of witness

ANY person over 18 years of age who is Not a Fund Trustee or Member can be a witness to the Trust Deed.



SIGN

HERE

Erich John Brown

)

)

)

))

)

)

)

)

))

Artu

Maria Brown

SIGN HERE

Erich John Brown

SIGN HERE

Maria Brown



Superannuation Trust Deed for a Self-Managed Fund

Brown Superfund

The Trustee named in the Schedule and

The Members named in the Schedule

Contents

| 1. | Definiti | ons | 2 | |
|----|------------|---|----|--|
| 2. | Fund e | stablishment | 7 | |
| | 2.1 | Establishment and purpose of the Fund | 7 | |
| | 2.2 | Trustee of the Fund and decisions | 7 | |
| | 2.3 | Deed subject to superannuation law | 8 | |
| 3. | Membe | rship | 8 | |
| | 3.1 | Initial Members | | |
| | 3.2 | Additional Members | | |
| | 3.3 | Date of additional Member's commencement as Trustee | | |
| | 3.4 | Membership Conditions and Disclosures | | |
| | 3.5 | Membership and Fund compliance | | |
| | 3.6 | Ceasing to be a Member | | |
| | 3.7 | Minor as a Member | | |
| 4. | Fund a | ccounts | 11 | |
| | 4.1 | Trustee must establish certain types of account | | |
| | 4.2 | Accumulation Accounts | | |
| | 4.3 | Contributions-split requests | | |
| | 4.4 | Income Account | | |
| | 4.5 4.6 | Equalisation Account Accounts – General Provisions | | |
| _ | | | | |
| 5. | Contrib | putions | | |
| | 5.1 | Types of Contributions | | |
| | 5.2 | Making contributions | | |
| | 5.3 | Failure to contribute | | |
| | 5.4 5.5 | Unacceptable contributions | | |
| | 5.6 | Allocation of contributions Reduction of contributions by employer | | |
| | 5.7 | Contributions and tax | | |
| 6. | ••• | nent | | |
| 0. | | Investments - General | | |
| | 6.1 6.2 | Investments - General | | |
| _ | | | | |
| 7. | Benefit | s - general | | |
| | 7.1 | Preserved and non-preserved benefits | | |
| | 7.2 | Payments – general | 19 | |
| 8. | Pensio | Pensions - general | | |
| | 8.1 | Funding and payment of pensions | 20 | |
| | 8.2 | Type of pensions | 20 | |
| | 8.3 | Pension account | | |
| | 8.4 | Pensions – general | | |
| | 8.5 | Trustee's general right to commute pensions | | |
| | 8.6 | Qualification of pensions as asset test exempt income streams | | |
| 9. | Death, | Death, disability and retirement benefits | | |
| | 9.1 | Death benefit payments | | |
| | 9.2 | Death benefit | | |
| | 9.3 | Death benefit agreement payment arrangements | | |
| | 9.4 0.5 | Binding Death Benefit Notice Payment Arrangements | | |
| | 9.5 9.6 | Non-Binding Death Benefit Notice Payment Arrangements Death of Member of former Member | | |
| | 9.6 9.7 | Discharge of Trustee | | |
| | 9.8 | Total and permanent disablement benefit | | |
| | 9.9 | Temporary total disablement benefit | | |
| | 9.10 | Retirement benefits | | |

10. 10.1 10.2 10.3 10.4 11. 11.1 11.2 11.3 Application of forfeiture account......27 11.4 11.5 11.6 12. 12.1 12.212.3 12.4 13. 13.1 13.2 13.3 13.413.5 13.6 13.7 13.8 13.914. 14.1 14.2 14.3 14.4 14.5 14.6 14.7 14.8 14.9 14.10 14.11 14.12 14.13 14.14 14.15 14.16 14.17 14.18 14.19 14.20 14.21 14.22 14.23 14.24 14.25 14.26 14.27 15. Miscellaneous 15.1 15.2 15.3

| 15.4 15.5 15.6 | Dispute resolution Interpretation Proper law | |
|----------------------|--|----|
| Schedule 1 | Product Disclosure Statement | 38 |
| Schedule 2 | Fund Details | 39 |
| Schedule 3 | Member Application Form | 40 |

Superannuation Trust Deed For A Self-Managed Fund

BETWEEN

THE TRUSTEE NAMED IN SCHEDULE 2

AND

THE MEMBERS NAMED IN SCHEDULE 2

(Members)

(Trustee)

Background

- A. The Members wish to establish the Fund and have requested the Trustee to act as trustee of the Fund.
- B. The Trustee has agreed to act as trustee of the Fund.
- C. The Members have agreed to be the first members of the fund.
- D. The Fund is to be an indefinitely continuing self managed superannuation fund under the *Superannuation Industry (Supervision) Act* 1993.
- E. The parties have entered into this Deed to give effect to their common intentions.

THIS DEED WITNESSES

1. Definitions

In this Deed, unless expressed or implied to the contrary:

Annuity means what it means under superannuation law.

Approved benefit arrangement means an arrangement into which or from which assets of the Fund can be transferred without a breach of superannuation law. It includes a roll over fund, a complying superannuation fund, an approved deposit fund and an annuity arrangement.

Approved deposit fund means a fund which is a complying ADF under section 995-1 of the Tax Act.

Amount standing to the credit in relation to an accumulation account, includes an amount the Trustee decides to pay to that account from the equalisation account (if any).

Assets means the cash, investments and other property of the Fund held by the Trustee on the trusts established by or under this Deed, including:

- (a) any amount standing to the credit of the Fund on or after the date when this Deed commences;
- (b) contributions made by a Member;
- (c) contributions made by an employer;
- (d) contributions allowed by this Deed that are made by another person as permitted by superannuation law;

- (e) interest, dividends, distributions, profits and other benefits of any kind arising from investments and accumulation of income;
- (f) the proceeds of any annuity or insurance policy effected by the Trustee;
- (g) the value of any annuity or insurance policy effected by the Trustee;
- (h) money, investments and other property received by the Trustee as a roll over payment; and
- (i) shortfall components and financial assistance received by the Trustee.

Beneficiary means a person immediately and absolutely entitled to a benefit under this Deed in respect of a Member. It does not include a Member except where that Member is immediately and absolutely entitled to a benefit under this Deed in respect of another Member.

Benefit means an amount payable out of the Fund to or in respect of a Member or beneficiary.

Benefit entitlement means an amount in the Fund which may become payable to a Member, dependant or beneficiary, but to which that person has not become absolutely entitled. It includes a contingent right to payment.

Binding death benefit notice means a notice given by a Member or beneficiary to the Trustee in accordance with regulation 6.17A of the SIS Regulations and with this Deed.

Business day means Monday to Friday excluding public holidays in Victoria.

Business hours means between 9:00 am and 5:00 pm on a business day.

Complying superannuation fund means a complying superannuation fund under superannuation law.

Contributions means gross contributions made to the Fund (before any tax which the Fund may be required to pay in respect of that contribution) in accordance with this Deed.

Corporation means a constitutional corporation under superannuation law.

Death benefit agreement means all, or that part of, an agreement describing the Trustee's obligations concerning the payment of benefits on a Member's death which:

directs the Trustee to pay the benefits to a person to whom those benefits may be paid in accordance with superannuation law;

has been executed by the Trustee and the Member; and

has not later been

- (i) terminated by the Member; or
- (ii) replaced by a separate death benefit agreement with the agreement of the Trustee and the Member.

Deed means this deed executed by the Trustee and the Members.

Dependant has the same meaning as in section 10 of the SIS Act.

Doctor means a registered medical practitioner.

Eligible roll over fund means what it means in Part 24 of the SIS Act.

Employment termination payment means the same as it means in the Tax Act.

Employee means a person who is an eligible person under superannuation law for the purpose of an employer making contributions in order to avoid a liability for the superannuation guarantee charge under the *Superannuation Guarantee (Administration) Act* 1992.

Employer means what it means under superannuation law.

Employment relationship – an employment relationship exists between 2 persons if any of the following applies:

- (a) one person is an employee of the other within the ordinary meaning of that term, or within the meaning of section 15A of the SIS Act, or is taken to be an employee under superannuation law;
- (b) one person is the Trustee of a trust of which the other person, or a relative of the other person, is a beneficiary;
- (c) one person is a member of a partnership in which the other person, or a relative of the other person, is either a partner or a director of a body corporate that is a partner; or
- (d) one person is a member of a partnership in which the other person, or a relative of the other person, is a beneficiary of a trust, the Trustee of which is a partner.

However, an employment relationship does not exist between 2 persons if superannuation law has the contrary effect.

Excess contributions means contributions by or on behalf of a Member which exceed the annual cap amounts for concessional contributions and non-concessional contributions as defined in sections 292-20 and 292-85 respectively of the Tax Act.

Expenses of the Fund means the expenses for which the Trustee is entitled to be reimbursed under this Deed.

Family Law Act means the Family Law Act 1975 (Cth).

Fund means the fund established by this Deed, the name of which is set out in Schedule 2.

Fund earning rate means the positive or negative earning rate the Trustee determines after taking account of any provision or reserve for future contingencies.

Fund establishment date means the date specified in Schedule 2.

Fund year means the 12 month period ending on 30 June or a substitute date decided on by the Trustee. At the beginning of the trust, and at the end of the trust, it means the lesser period ending on that date, or commencing on the following day.

Gainful employment means what it means under superannuation law. It includes gainful employment on a full-time basis and gainful employment on a part-time basis.

Insurance policy means an insurance policy effected on the life of the Member or a beneficiary of the Member, or in respect of the Member's or beneficiary's illness, accident or disablement.

Interdependency relationship has the same meaning as in the SIS Act.

Levy means a levy payable by the Fund under superannuation law.

Member means an Initial Member or a person who has been admitted as a Member of the Fund in accordance with the Deed, and **Members** has a corresponding meaning.

Member Application Form means a form acceptable to the Trustee by which a person may apply to become a member of the Fund, including the form set out in Schedule 3.

Non-binding nomination form means a notice given by a Member or beneficiary to the Trustee nominating one or more dependants of that person who are to receive some or all of the benefits payable on the Member's or beneficiary's death, but which form does not meet the requirements of regulation 6.17A of the SIS Regulations.

Non-Member spouse means a person who is:

- (a) a spouse or former spouse of a Member; or
- (b) a Non-Member Spouse within the meaning of that term under Part VIIIB of the Family Law Act.

Non-preserved amount means an amount (including a roll over payment) that is payable to or in respect of a Member that is not subject to cashing restrictions under superannuation law at the time of payment.

Normal retirement age means 65 or another age that is at least 55 (or, if the Trustee is not a corporation, 60) that is accepted by superannuation law and is agreed by the Trustee.

Payment flag means an agreement or court order referred to in clause 12.2.

Payment split means a payment split under Part VIIIB of the Family Law Act.

Pension account means a pension account established under clause 8.3.

Pension age means what it means under superannuation law.

Pension dependant means a dependant of a Member to whom a pension may be paid on the Member's death, as defined by regulation 6.21(2A) of the SIS Regulations.

Preservation age has the same meaning as in regulation 6.01 of the SIS Regulations.

Preserved benefit has the same meaning as preserved payment benefit.

Preserved payment means a payment made to the Fund which is required to be preserved under superannuation law if the Fund is to be a complying superannuation fund.

Preserved payment benefit means a benefit arising from a preserved payment.

Regulator means the particular Commonwealth body responsible for the administration of the relevant aspect of superannuation. It may be the Australian Taxation Office, the Australian Prudential Regulation Authority, the Australian Securities and Investments Commission or some other body.

Relative for the purpose of the definition of 'employment relationship' and for the purpose of eligibility to be a Trustee or director of the Trustee, means each of the following in respect of a person:

- (a) a parent, grandparent, child, grandchild, sibling, uncle, aunt, great aunt, great uncle, nephew, niece, first cousin or second cousin of the person;
- (b) another person who has any such relationship to the person by reason of adoption or remarriage; and
- (C) the spouse or former spouse of the person or of any of the persons listed in the subparagraphs (a) and (b).

For any other purpose, **Relative** means each of the following in respect of a person:

- (d) the parent, grandparent, brother, sister, uncle, aunt, nephew, niece, lineal descendant or adopted child of the person or of the spouse of the person; and
- (e) the spouse of the person or of any person listed in sub-paragraph (d).

Retires in relation to employment, means retirement under regulation 6.01(7) of the SIS Regulations.

Reversionary beneficiary means an eligible dependant for the purpose of superannuation law, including a Pension Dependant, nominated by a pensioner as his or her residuary beneficiary.

Roll over payment includes a transitional employment termination payment or an employment termination payment made or received by the Trustee in accordance with superannuation law and an eligible benefit payment rolled out of or in to a complying superannuation fund.

RSA Regulations means the regulations made under the Retirement Savings Account Act 1997.

Securities includes fully paid and partly paid shares, fully paid and partly paid stocks, debentures, notes, bonds, mortgages, options and other similar securities. Neither security nor registration is required.

Self-managed superannuation fund has the same meaning as in section 17A of the SIS Act.

Shortfall component means what it means in section 64 of the *Superannuation Guarantee* (*Administration*) *Act* 1992 and regulations made under that Act.

SIS Act means the Superannuation Industry (Supervision) Act 1993 (Cth).

SIS Regulations means the Superannuation Industry (Supervision) Regulations 1994 (Cth).

Spouse means a person legally married to the Member at any time; and a person who is not legally married to the Member, but who, in the Trustee's opinion, lives or lived with the Member on a bona fide domestic basis as the partner of that Member. If there are 2 or more persons who are spouses within this definition, 'spouse' means that person or those persons whom the Trustee decides to treat as the spouse or spouses.

Superannuation law means any law of the Commonwealth of Australia including the *Corporations Act* 2001 and the *Social Security Act* 1991, which deals with any aspect of superannuation or taxation in relation to superannuation, or any lawful requirement in relation to the Fund by the Commissioner of Taxation, the Australian Taxation Office, APRA, ASIC or any other body that has responsibility in connection with the regulation of superannuation. It includes changes to any superannuation law after the date of this Deed. It also includes any proposed law or lawful requirement that the Trustee believes may have retrospective effect.

Tax includes any form of taxation, surcharge, levy, duty or other government charge that the Trustee is required to pay out of the Fund, or a Member, former Member or beneficiary is required to pay.

Tax Act means the Tax Act 1936 and the Tax Act 1997.

Tax Act 1936 means the Income Tax Assessment Act 1936.

Tax Act 1997 means the Income Tax Assessment Act 1997.

Temporary total disablement means what it means in the relevant insurance policy effected by the Trustee. If there is no such policy, it means total physical or mental disablement that is not total and permanent disablement that makes the relevant Member incapable of continuing in the gainful employment that the Member was in immediately before the incapacity.

Total permanent disablement means what it means in the relevant insurance policy effected by the Trustee. If there is no such policy, it means such total physical or mental disablement that the Trustee is reasonably satisfied that the relevant Member is unlikely ever again to be able to engage in gainful employment for which the Member is reasonably qualified by education, training or experience.

Transition to retirement pension means a pension to be paid by the Fund under superannuation law, paid as a transition to retirement pension under the conditions set out in Regulation 6.01(2) of the SIS Regulations

Transitional employment termination payment means what it means in section 82-130 of the Tax Act 1997.

Trustee means the Trustee or the Trustees of the Fund from time to time.

Unclaimed benefits means benefits described as 'unclaimed money' under superannuation law.

Unrestricted non-preserved benefit means what it means under superannuation law.

Withdrawal benefit means the minimum benefit that must be paid to a Member on withdrawal from the Fund under superannuation law. To the extent that a Member's contributions have been applied towards an endowment or whole of life policy, the Member's withdrawal benefit is the surrender value of that policy.

2. Fund establishment

2.1 Establishment and purpose of the Fund

- 2.1.1 The Trustee and the Members hereby establish the Fund as a self-managed superannuation fund under the SIS Act by executing this Deed and with effect from the Fund establishment date. It is an indefinitely continuing superannuation fund.
- 2.1.2 Where the Trustees are individuals, the sole or primary purpose of the fund is to provide old age pensions to the Members on their retirement. Where the Trustee is a constitutional corporation, the sole or primary purpose of the fund is to provide old age pensions and other benefits to the Members on their retirement.

2.2 Trustee of the Fund and decisions

- 2.2.1 The initial Trustee is named in Schedule 2 of this Deed. The Trustee accepts the appointment. The Fund is vested in the Trustee. No other person (including a Member) has any legal or beneficial interest in any asset of the Fund except to the extent expressly stated elsewhere in this Deed. The Trustee must manage the Fund in accordance with this Deed.
- 2.2.2 Subject to clause 2.2.3, if there is more than one Trustee they must act jointly.
- 2.2.3 Where the Trustees are individuals, any Trustee may call a meeting of Trustees by providing 7 days' written notice to each of the other Trustees at their address listed in Schedule 2 (or to any other address of a Trustee if that Trustee has informed each of the other Trustees of the other address). The following rules apply to any such meeting:
 - (a) Unless agreed to by all the Trustees, the meeting may only be within business hours;
 - (b) A Trustee may attend the meeting by phone;
 - (c) A quorum for the meeting will be all the Trustees, and if all the Trustees are not in attendance within 15 minutes after the scheduled time the meeting will be adjourned for 5 business days, to be held at the same time of day (adjourned meeting);
 - (d) At the adjourned meeting, the quorum of Trustees will be those Trustees in attendance; and
 - (e) At any meeting, if the Trustees are unable to reach a decision unanimously or by majority then decisions will be made by poll, with each Trustee having the number of votes equal to the nearest dollar figure (rounded up) representing the value of the benefits of the Member whom that Trustee represents.
- 2.2.4 Where the Trustee is a constitutional corporation, the Trustee may only make decisions under this Deed in the manner set out in the Trustee's constitution.

2.3 Deed subject to superannuation law

- 2.3.1 This Deed is to be interpreted so as to comply with superannuation law. In particular, it is to be construed so that the Fund it establishes qualifies as a self-managed superannuation fund and qualifies for concessional tax treatment under the *Tax Act*. To the extent that anything in this Deed is inconsistent with superannuation law, it is to be severed from the Deed. Any obligation imposed by superannuation law in respect of the Fund established by this Deed that is not expressed in this Deed is nonetheless to be regarded as incorporated in it by reference.
- 2.3.2 The Trustee must not do or fail to do anything as Trustee of the Fund that would result in either of the following:
 - (a) A breach of law, including superannuation law; or
 - (b) The Fund ceasing to qualify as a self-managed fund under superannuation law or to qualify for concessional tax treatment under the Tax Act.

3. Membership

3.1 Initial Members

- 3.1.1 The initial Members of the fund are named in Schedule 2 and the Trustee agrees that they have completed all formalities necessary for their admission as Members.
- 3.1.2 The initial Members of the Fund agree to be bound by this Deed.

3.2 Additional Members

- 3.2.1 The Trustee may appoint a person as an additional Member of the Fund if he or she has completed and signed a Member application form, or if the Trustee has otherwise accepted the person as a Member.
- 3.2.2 If the Trustee is a constitutional corporation, then the additional Member agrees to do all things necessary to become a director of the Trustee including by providing an executed consent to act in the required form and such other documents as are required by superannuation law.
- 3.2.3 If the Trustees are individuals, the additional Member must become a Trustee and must provide an executed form of consent and such other executed documents as are required by superannuation law for that purpose. This must occur when the person becomes a Member, unless the additional Member is unable to become a Trustee or director of a Trustee under superannuation law.
- 3.2.4 On written request by the Trustee, a Member or applicant for Membership of the Fund must supply the Trustee with information that the Trustee thinks necessary for any purpose. This extends to submitting to a medical examination by a doctor who is acceptable to the Trustee.
- 3.2.5 If a Member fails to do so, the Trustee may refuse to accept further contributions in respect of that Member may decline to accept the applicant as a Member.
- 3.2.6 Subject to clause 3.7, the Trustee must not accept a person as an additional Member of the Fund unless each of the following conditions is met:
 - (a) The total number of Members would be no more than 4;
 - (b) The person is not disqualified from being a Trustee or a director of the Trustee of the Fund;

- (c) The person is not in an employment relationship with another Member of the Fund except another Member who is also a relative of that person; and
- (d) The Trustee is satisfied that the person will become a Trustee or a director of the Trustee of the fund on being accepted as Member of the Fund.
- 3.2.7 An additional Member becomes bound by this Deed as if he or she were an initial party to this Deed.
- 3.2.8 An additional Member's Membership commences on the date the Trustee specifies when accepting the person as a Member. If no date is specified, the additional Member's Membership commences on the date the Trustee accepts his or her application.

3.3 Date of additional Member's commencement as Trustee

Provided that an additional Member has complied in all respects with clause 3.2:

- 3.3.1 Where the Trustees are individuals, an additional Member becomes a Trustee of the Fund on the date his or her Membership commences; and
- 3.3.2 Where the Trustee is a constitutional corporation, an additional Member becomes director of the Trustee on the date his or her Membership commences.

3.4 Membership Conditions and Disclosures

- 3.4.1 The Trustee may impose any conditions the Trustee thinks fit on the Membership of a Member and a Member's rights and duties. The Trustee may remove or vary any condition at any time.
- 3.4.2 Either before, or as soon as practicable after a person becomes a Member of the Fund (and not later than 3 months after the person becomes a Member), the Trustee must ensure that the Member is given a product disclosure statement (in the form set out in Schedule 1, updated as required) which the superannuation law requires to be given to new Members of the Fund.
- 3.4.3 The Trustee must ensure that Members, former Members and beneficiaries are provided with information in writing, or copies of accounts, records and documents of the Fund, that the superannuation law requires them to be given.
- 3.4.4 As soon as practicable after a person ceases to be a Member of the Fund, the Trustee must ensure that that person (or his or her legal personal representative) is given a written statement of the information the superannuation law requires to be given to persons who cease to be Members of the Fund.
- 3.4.5 A dependant of a Member is not entitled to any additional information relating to the operation or conduct of the Fund which the Trustee thinks it is inappropriate to disclose.

3.5 Membership and Fund compliance

- 3.5.1 A Member must immediately inform the Trustee if the Member becomes aware that either of the following may happen:
 - (a) The Member may enter into an employment relationship with another Member who is not also a relative of the Member; or
 - (b) The Member may be disqualified from being a Trustee or a director of the Trustee of the Fund.
- 3.5.2 A Member and the Trustee must ensure that the Member ceases to be a Member of the Fund within 6 months after either of the following happens:

- (a) The Member enters into an employment relationship with another Member who is not also a relative of the Member; or
- (b) The Member is disqualified from being a Trustee or a director of the Trustee of the Fund.
- 3.5.3 If a Member of the Fund enters into an employment relationship with another Member who is not also a relative of the Member, or becomes disqualified from being a Trustee or a director of the Trustee of the Fund, the Trustee and the Members must do whatever is necessary to ensure that, within 6 months after the Member entered into the employment relationship or became disqualified:
 - (a) No Member of the Fund is in an employment relationship with another Member who is not also a relative of the Member; and
 - (b) No Member of the Fund is disqualified from being a Trustee or a director of the Trustee of the Fund.
- 3.5.4 The types of things that may be done to ensure compliance include each of the following:
 - (a) A Member may request the Member's benefits or entitlement in the Fund to be paid in accordance with this Deed or to be transferred or rolled over to an approved benefit arrangement under clause 13.9; or
 - (b) The Trustee may transfer the Member's benefits or entitlement in the Fund to an eligible roll over fund under clause 13.9.

3.6 Ceasing to be a Member

- 3.6.1 A person ceases to be a Member of the Fund as soon as the first of the following happens:
 - (a) The person dies;
 - (b) The person ceases to be a Trustee or a director of the Trustee of the Fund;
 - (C) When payment of all the Member's benefits is made to the Member or to an approved benefit arrangement for the Member; or
 - (d) When benefits payable to or for the Member cease to be payable.
- 3.6.2 When a person ceases to be a Member of the Fund, the person ceases to be a Trustee or director of the Trustee of the Fund (as applicable), if he or she has not already ceased to act in that role.

3.7 Minor as a Member

- 3.7.1 A minor, being a person who is under 18 years of age, may be a Member of the Fund provided the superannuation law is complied with. In relation to a Member who is a minor:
 - (a) The minor's parent or guardian must make the application for the minor to become a Member in the form set out in Schedule 3
 - (b) or in the form otherwise approved by the Trustee; and
 - (c) Decisions in relation to the minor's membership must be made by the minor's parent or guardian until:
 - (i) the minor turns 18; or

- (ii) after the minor turns 16, the time at which the parent or guardian notifies the Fund that the minor will be making decisions in relation to the minor's membership.
- 3.7.2 When the minor turns 18, if the Trustees are individuals then the minor becomes a Trustee of the Fund or, if the Trustee is a constitutional corporation, then the minor becomes a director of the Trustee of the Fund provided that the Trustee and the Member have done everything necessary to appoint that Member as a director of the Trustee.

4. Fund accounts

4.1 Trustee must establish certain types of account

The Trustee must establish:

- 4.1.1 An accumulation account and/or a pension account in respect of each Member or beneficiary for each class; and
- 4.1.2 An income account.

4.2 Accumulation Accounts

- 4.2.1 The Trustee may credit (and in the case of clause (k), must allot and credit) each of the following to the accumulation account of a Member according to the class to which they are relevant:
 - (a) Contributions made by a Member;
 - (b) Contributions made in respect of the Member or a beneficiary of that Member by an employer;
 - (c) Other contributions allowed under this Deed and superannuation law that are made in respect of the Member;
 - (d) Positive earnings transferred from the income account;
 - (e) A shortfall component paid in respect of that Member after any tax that is payable in relation to it has been deducted from it;
 - (f) An amount paid to the Trustee as a transfer or roll over payment in respect of that Member which the Trustee thinks it appropriate to credit to the account;
 - (g) A forfeited amount allocated to the Member or beneficiary under clause 11.4;
 - (h) An amount transferred from the pension account of a beneficiary of the Member;
 - The proceeds of an annuity or insurance policy effected by the Trustee in respect of the Member or a beneficiary of the Member which the Trustee thinks it appropriate to credit to the account;
 - (j) Financial assistance under section 23 of the SIS Act which the Trustee thinks it appropriate to credit to the account;
 - (k) An amount deducted from the accumulation account of another Member pursuant to a contributions-split request made by that other Member and accepted by the Trustee; and
 - (I) Any other amount the Trustee thinks it appropriate to credit to the account.

- 4.2.2 The Trustee may debit each of the following from the accumulation account of a Member according to the class to which they are relevant:
 - (a) The proportion that the Trustee thinks appropriate of the expenses of the Fund;
 - (b) The proportion that the Trustee thinks appropriate of either of the following:
 - (iii) tax payable in respect of contributions or any shortfall component that are paid to the Fund; or
 - (iv) any earnings of the Fund credited to the accumulation account or arising as a result of a roll over payment;
 - (c) A payment of a benefit to or in respect of the Member or a beneficiary of the Member except a payment from a pension account;
 - (d) An amount paid out of the Fund in respect of the Member or a beneficiary of the Member as a transfer or roll over payment;
 - (e) The cost of any annuity or policy of insurance effected by the Trustee in respect of the Member or a beneficiary of the Member; and the proportion that the Trustee thinks equitable of any group policy effected by the Trustee in respect of the Member or beneficiary and another Member or beneficiary;
 - (f) The amount of a lien in respect of an indemnity exercised by the Trustee in accordance with this Deed;
 - (g) An amount forfeited in accordance with this Deed;
 - (h) The proportion that the Trustee thinks appropriate of any negative earnings of the Fund determined in accordance with this Deed;
 - (i) An amount paid to indemnify the Trustee in accordance with this Deed;
 - (i) An amount credited to the pension account of a Member or beneficiary;
 - (k) The proportion that the Trustee thinks appropriate of a levy;
 - (I) The amount of tax attributable to the Member or a beneficiary of the Member;
 - (m) An amount to be allotted and credited to the accumulation account of another Member pursuant to a contributions-split request made by the Member whose accumulation account is to be debited and accepted by the Trustee; and
 - (n) Any other amount the Trustee thinks it appropriate to debit.

4.3 Contributions-split requests

- 4.3.1 A Member may ask the Trustee (in a way that satisfies the requirements of superannuation law) that contributions made to the Fund in respect of that Member in the previous financial year be:
 - (a) Allotted to the accumulation account of that Member's spouse; or
 - (b) Rolled-over or transferred to the Trustee of an approved benefit arrangement of which that Member's spouse has joined or is eligible to join.
- 4.3.2 The Trustee must allot, roll-over or transfer the relevant contributions pursuant to a request received under clause 4.3.1 provided:

- (a) The request satisfies the requirements of superannuation law;
- (b) The Trustee is satisfied that the allotment, roll-over or transfer complies with superannuation law; and
- (C) The amount of the contributions that the Trustee allots, rolls-over or transfers does not exceed the amount in the Member's accumulation account, taking into account any amount that the Trustee otherwise determines to debit from the Member's accumulation account.

4.4 Income Account

- 4.4.1 The Trustee may credit each of the following to the income account of the Fund:
 - (a) Income and profits of the Fund;
 - (b) Adjustment credits made in accordance with clause 4.4.3;
 - (c) The proceeds of an insurance policy which the Trustee decides not to credit to a Member's or beneficiary's accumulation or pension account;
 - (d) A surplus resulting from a valuation under clause 4.6.3;
 - (e) Financial assistance received by the Fund under section 23 of the SIS Act which the Trustee decides not to credit to a Member's or beneficiary's accumulation or pension account; and
 - (f) Any other amount the Trustee thinks it appropriate to credit.
- 4.4.2 The Trustee may debit each of the following to the income account of the Fund:
 - (a) The expenses of the Fund, except those the Trustee debits from a Member's or beneficiary's accumulation or pension account;
 - (b) Tax payable or likely to become payable in respect of contributions, shortfall components, or income and profits of the fund, except tax the Trustee debits from a Member's or beneficiary's accumulation or pension account;
 - (c) Adjustment debits made in accordance with 4.4.3;
 - (d) The cost of an insurance policy which the Trustee decides not to debit from a Member's or beneficiary's accumulation or pension account;
 - (e) A deficiency resulting from a valuation under clause 4.6.3;
 - (f) The amount of a levy, except an amount the Trustee debits from a Member's or beneficiary's accumulation or pension account;
 - (g) Any loss on the disposal of an investment of the fund; and
 - (h) Any other amount the Trustee things appropriate to debit.
- 4.4.3 At the end of each Fund year, the Trustee must determine the Fund earning rate.
- 4.4.4 When determining a Fund earning rate in respect of a period (whether at the end of a Fund year or on an interim basis):
 - (a) The Trustee must allocate amounts from the income account to each accumulation or pension account in proportion to the amount standing to the credit of that account at the beginning of the relevant period;

- (b) The Trustee must make an appropriate adjustment for any amount credited or debited to the account since the beginning of the relevant period; and
- (C) The Trustee may take into account the need for any provision or reserve for future contingencies and, instead of crediting that amount to an accumulation or pension account, credit that amount to the equalisation account or reserve (if permitted by superannuation law).

4.5 Equalisation Account

- 4.5.1 The Trustee may establish an equalisation account which the Trustee may use for any of the following purposes:
 - (a) To give effect to the reserving strategy the Trustee establishes to smooth the investment earnings of the Fund;
 - (b) To increase the Fund earning rate;
 - (c) To pay the expenses of the Fund;
 - (d) To pay tax payable by the Fund;
 - (e) To provide for any contingencies;
 - (f) To provide an amount to or for a Member, former Member, pensioner, beneficiary, including adding to an accumulation or pension account, provided there is no breach of superannuation law; or
 - (g) To do anything else the Trustee decides to do, provided there is no breach of trust or superannuation law.
- 4.5.2 The Trustee may credit the equalisation account with any of the following:
 - (a) The portion the Trustee thinks fit of an amount paid into the Fund as a transfer or roll over payment;
 - (b) An amount transferred from the forfeiture account under clause 11.4;
 - (c) An amount transferred from a pension account under clause 8.3; or
 - (d) Any other amount the Trustee thinks it appropriate to credit.
- 4.5.3 The Trustee may debit the equalisation account with any of the following:
 - (a) An amount necessary to give effect to the purposes set out in clause 4.5.1; or
 - (b) Any other amount the Trustee thinks it appropriate to debit.

4.6 Accounts – General Provisions

- 4.6.1 The Trustee must make provision for the payment of any tax payable in relation to the taxable income of the Fund and must deduct any tax that is payable and that has not already been deducted from the income account or an accumulation or pension account.
- 4.6.2 The Trustee may establish or maintain any other account for or reserve of the Fund that the Trustee thinks necessary or desirable or that is required or permitted by superannuation law. The Trustee may use such accounts or reserves for any purpose permitted by superannuation law and may credit or debit amounts from such accounts or reserves as the Trustee sees fit.

- 4.6.3 The Trustee must value the assets of the Fund at the end of each Fund year, when superannuation law requires it, and when the Trustee thinks it appropriate to do so. The Trustee must also determine whether there is a surplus or deficiency which it is equitable in the Trustee's opinion to transfer to the income account.
- 4.6.4 If the Trustee is required to establish an interim Fund earning rate, clause 4.4.4 applies and the Trustee must do so in accordance with any requirements imposed by superannuation law and on a basis the Trustee believes to be equitable. If the Regulator or superannuation law requires it, the Trustee must inform Members of that basis.
- 4.6.5 The Trustee may only credit or debit accounts established in respect of the Fund in the manner permitted by this Deed provided that superannuation law does not prohibit in any way any such amounts from being so credited or debited.

5. Contributions

5.1 Types of Contributions

- 5.1.1 With the Trustee's consent, a Member may make any contributions to the Fund that the Member decides to. The Trustee and Member may agree that contributions can be paid by deduction from wages or salary.
- 5.1.2 An employer of a Member may make any contributions to the Fund in respect of that Member with the Trustee's and the Member's consent.
- 5.1.3 With the consent of the Trustee and the Member, any other person including:
 - (a) A spouse of that Member;
 - (b) Another Member;
 - (c) Another Trustee of a regulated superannuation fund (including pursuant to a contributions-split requested by the Member's spouse); and
 - (d) Any State, Territory or Federal government (including under the Federal government's co-contribution scheme) may make contributions to the Fund in respect of that Member.

5.2 Making contributions

A contribution to the Fund must be made in the way the Trustee directs. It must be made within the time specified by superannuation law. It may be made in cash, or by the transfer of assets in accordance with superannuation law. The only assets that may be transferred are those that are authorised investments under clause 6.1.

5.3 Failure to contribute

In the absence of an agreement, neither a Member nor his or her employer is under an obligation to make a contribution to the Fund in respect of the Member. A failure to do so does not affect the Member's membership of the Fund.

5.4 Unacceptable contributions

- 5.4.1 The Trustee must not accept any of the following:
 - (a) A contribution that is not permitted by superannuation law;
 - (b) A contribution or shortfall component the acceptance of which would prevent the Fund from qualifying as a complying superannuation Fund; or

- (c) An employer contribution or shortfall component which the regulator lawfully directs the Trustee not to accept.
- 5.4.2 The Trustee may refuse to accept:
 - (a) a contribution that the Trustee has determined not to accept because the Trustee has not been informed of the relevant Member's tax file number; and
 - (b) excess contributions.
- 5.4.3 If excess contributions are made to the Fund by or in respect of a Member, then the Trustee may:
 - (a) release funds to the Member if the Trustee has received a Member release authority; and
 - (b) release funds to the Commissioner of Taxation where the Trustee has received an ATO release authority.
- 5.4.4 If the Trustee becomes aware that a contribution or shortfall component has been accepted in breach of clause 5.4.1 or 5.4.2, the Trustee must refund the amount within any time specified by superannuation law. However, the Trustee may deduct each of the following from that amount:
 - (a) Any amount which an insurer may have charged in respect of any extra cover provided on the basis of the contribution or shortfall charge;
 - (b) Reasonable administration charges; and
 - (c) Any amounts on account of amounts of tax for which the Fund may be liable.
- 5.4.5 The Trustee may reduce the benefits of the Member to those which the Member would have had if the contribution or shortfall component had not been accepted.

5.5 Allocation of contributions

If the Trustee receives a contribution in a month, the Trustee must allocate the contribution to the relevant Member of the Fund:

- 5.5.1 Within 28 days after the end of the month; or
- 5.5.2 If it is not reasonably practicable to allocate the contribution to the relevant Member of the Fund within 28 days after the end of the month within such longer period as is reasonable in the circumstances.

5.6 Reduction of contributions by employer

An Employer who is under an obligation to make contributions in respect of a Member may, with the Trustee's consent, reduce the amount of those contributions to the extent that it becomes required to make contributions in respect of that Member to another Fund of which the Member is also a Member.

5.7 Contributions and tax

- 5.7.1 Either the Trustee or the employer or other appropriate body must deduct any tax that is payable in relation to any contribution or shortfall component before it is credited to the Member's accumulation account.
- 5.7.2 The Trustee must make provision for any surcharge or other amount that is payable under the *Superannuation Contributions Tax (Assessment and Collection) Act* 1997 and related legislation, and must deduct the amount from the relevant contributions.

6. Investment

6.1 Investments - General

- 6.1.1 The Trustee must invest any assets of the Fund that are not required for payment of benefits or other amounts under this Deed. The Trustee must do so in accordance with the current investment strategy or strategies. The following are the types of investment in which the assets may be invested:
 - (a) Investments in which it is permissible to invest trust funds under the law of any jurisdiction in Australia;
 - (b) Securities in any company incorporated anywhere, whether carrying on business in Australia or not;
 - (C) Deposit (whether secured or not) with a bank, friendly society, building society, credit co-operative, Trustee company, or other registered financial institution;
 - (d) Real or personal property, including an improvement to that property;
 - (e) Units (including sub-units) in a unit trust established or situated anywhere in the world) by subscription or purchase (including joint subscription or purchase). Whether the units are fully paid or partly paid, and whether their issue involves a contingent or reserve liability is irrelevant;
 - (f) Futures, options or any other synthetic investment;
 - (g) Hedging, swapping or any similar arrangement, even though it is not linked to any property of the Fund;
 - (h) Deposit (whether secured or not) with, or loan (whether secured or not) to, any person (including an employer) on any terms the Trustee thinks reasonable. The fact that the Trustee has a direct or indirect interest in the deposit or borrowing or may benefit directly or indirectly from it is irrelevant;
 - (i) A policy or annuity with an insurer, whether by proposal or purchase;
 - (j) Limited recourse borrowing or receipts;
 - By way of a limited recourse borrowing arrangement in accordance with clause 13.6; and
 - (I) Any other investment allowed by superannuation law that the Trustee thinks appropriate.
- 6.1.2 The Trustee must not invest in any investment that is not permitted by superannuation law. The Trustee must not make an investment in the form of a loan or other financial assistance to a Member or a relative of a Member.
- 6.1.3 The Trustee must formulate one or more investment strategies for the Fund. The Trustee must inform Members and beneficiaries of the strategies adopted by the Trustee. The Trustee may review and change a strategy at any time. The Trustee must monitor the strategies to ensure that they remain appropriate.
- 6.1.4 The Trustee may sell, transfer or vary any investment at the Trustee's absolute discretion in accordance with this Deed. The Trustee must do so in the interests of Members and beneficiaries. The Trustee must monitor the investments to ensure that they remain appropriate.

6.2 Investment choice

- 6.2.1 The Trustee may decide to allow one or more Members or beneficiaries to choose between investment strategies. If the Trustee does, the Trustee must establish a range of investment strategies, and may designate particular assets for those strategies. The Trustee must provide the Members or beneficiaries with information concerning the strategies and the relevant investment objectives to enable the Member or beneficiary to choose between them on an informed basis. The Trustee must also provide them with information concerning their rights under this Deed.
- 6.2.2 A Member or beneficiary who has been offered investment choice by the Trustee may choose one or more of the strategies prepared by the Trustee by completing any documents the Trustee requires. On having done so, the Member or beneficiary may direct the Trustee to invest any part of the Fund that is held for that person in accordance with those strategies. Any direction must be in accordance with superannuation law.
- 6.2.3 A Member or beneficiary who has directed the Trustee to invest any part of the Fund that is held for that person in accordance with those strategies may not direct the Trustee to invest in any particular investment. However, the Member or beneficiary may request the Trustee to develop an investment specific strategy and to make it available to that Member or beneficiary. The Trustee may accept or reject the request.
- 6.2.4 The Trustee must monitor any strategies adopted by Members or beneficiaries for investment choice to ensure that they remain appropriate for the Members or beneficiaries to whom they are available.
- 6.2.5 If a Member adopts a strategy for investment choice, the Trustee must do each of the following:
 - (a) Establish a sub-account of the income account in respect of that strategy;
 - (b) Credit and debit that sub-account in relation to any amount attributable to that strategy as if it were the income account itself;
 - (c) Allocate earnings (which may be positive or negative) attributable to that strategy to the Member's or beneficiary's accumulation account or pension account in a way that the Trustee thinks equitable; and
 - (d) Determine an earning rate for that sub-account, in the same manner as the Trustee determines a Fund earning rate, in which case clause 4.4.4 applies to that determination.
- 6.2.6 The Trustee may sell, transfer or vary any investment made in accordance with a strategy for investment choice, at the Trustee's absolute discretion in accordance with this Deed. The Trustee must do so in the interests of the relevant Members or beneficiaries. The Trustee must monitor the investments to ensure that they remain appropriate.

7. Benefits - general

7.1 Preserved and non-preserved benefits

- 7.1.1 The Trustee must not pay out to a Member or a dependant of a Member any preserved payment benefit that superannuation law does not allow the Trustee to pay out.
- 7.1.2 The Trustee may pay a Member or, if applicable, a dependant of a Member, a preserved payment benefit in any of the following circumstances:
 - (a) The Member reaches the relevant preservation age and takes a transition to retirement pension in accordance with clause 8;

- (b) The Member retires from gainful employment on or after reaching the relevant preservation age;
- (c) The Member becomes totally and permanently disabled;
- (d) The Member becomes totally and temporarily disabled;
- (e) The Member reaches age 65;
- (f) The Member dies; or
- (g) Any other circumstance allowed by superannuation law.
- 7.1.3 With the Trustee's consent, a Member may withdraw any part of the non-preserved amount in the Member's accumulation account. The Member must apply to the Trustee in writing for the withdrawal in a form acceptable to the Trustee. The Trustee may set a minimum withdrawal amount by notifying the Members of the Fund.
- 7.1.4 A Member's benefit entitlement will vest in accordance with superannuation law. The Trustee must cash or commence to cash a Member's benefit entitlement as soon as practicable after the Member dies. If a lump sum is payable, the Trustee may pay it in several stages: an initial payment and then subsequent payments.

7.2 Payments – general

- 7.2.1 If a Member ceases to be, or is about to cease as, a Member of the Fund, the Trustee may pay an amount that the Trustee thinks appropriate from the equalisation account (if any) into the Member's accumulation account.
- 7.2.2 Where the Trustee is to make a payment because a Member has died (a death benefit), the Trustee may pass on to the recipient of that payment any benefit that would accrue to the Fund if a deduction were allowed under section 295-485 of the *Income Tax Assessment Act* 1997.
- 7.2.3 If a Member or beneficiary requests it, the Trustee may retain any part of a benefit in the Fund. The Trustee may do so until one of the following occurs:
 - (a) The Member or beneficiary decides otherwise;
 - (b) The Member or beneficiary dies;
 - (c) The amount has to be paid under this Deed or superannuation law; or
 - (d) The Trustee decides otherwise.

The payment the Trustee then makes must be the amount standing to the credit of the Member's or beneficiary's accumulation account at that time.

- 7.2.4 If a Member or beneficiary is entitled to a benefit which includes an interest in an insurance policy, the Trustee may assign that policy to the Member or beneficiary, or to any of the dependants of the Member the Trustee thinks fit. The Trustee must debit the value of the policy to the relevant accumulation or pension account. Neither the Trustee nor an employer is liable for any further payment of premiums in relation to the policy.
- 7.2.5 On written request by the Trustee, an applicant, Member or beneficiary must supply the Trustee with information that the Trustee thinks necessary for any purpose. This extends to submitting to a medical examination by a doctor who is acceptable to the Trustee. If an applicant, Member or beneficiary fails to do so, the Trustee may suspend collection of contributions in respect of that person, may withhold benefits from that person, and may impose conditions on the person, as the Trustee thinks fit.

7.2.6 The Trustee may adjust any benefit payable to or in respect of a Member if an applicant, Member or beneficiary has supplied false or misleading information to the Trustee, or has deliberately withheld information from the Trustee, that affects or is likely to affect the Fund or benefits payable to or in respect of that Member.

8. Pensions - general

8.1 Funding and payment of pensions

- 8.1.1 When any benefit becomes payable to a Member under this Deed or in accordance with superannuation law, the Trustee has a discretion to decide whether to pay from any part of the benefit one or more pensions to the Member or to use the benefit payable to acquire one or more annuities in the name of the Member. The pensions or annuities will be in substitution for the relevant part of any lump sum benefit that was payable to the Member for the amounts credited to the Member's pension account as a transfer of a roll over payment under clause 8.3.2.
- 8.1.2 The Trustee must obtain an actuarial certificate in accordance with superannuation law in relation to any pension that the Trustee decides to pay, unless either section 295-390 (or any other provision) of the Tax Act provides otherwise in which case the Trustee has a discretion as to whether to obtain an actuarial certificate.
- 8.1.3 The Trustee may fund a person's pension by purchasing an annuity payable to the Trustee.

8.2 Type of pensions

The relevant Member or beneficiary may choose the type of pension that is to be paid, including a transition to retirement pension. However, the pension must be of a type that is allowed by superannuation law or is acceptable to the Regulator. It may include a pension wholly determined by reference to policies of life assurance purchased or obtained by the Trustee of a regulated superannuation fund solely for the purposes of providing benefits to Members of that fund. The pension must be paid in accordance with the requirements of the superannuation law.

8.3 Pension account

- 8.3.1 If the Trustee decides to pay a pension to a person in accordance with this Deed, the Trustee must establish a pension account in the name of that person.
- 8.3.2 The Trustee may credit each of the following amounts to the person's pension account subject to superannuation law:
 - (a) The amount the Trustee believes necessary to fund the pension;
 - (b) The amount paid into the Fund in respect of the pensioner as a transfer or roll over payment which the Trustee thinks it appropriate to credit to that account;
 - (c) Earnings of the Fund which the Trustee thinks it appropriate to credit to that account;
 - (d) A shortfall component paid in respect of the pensioner;
 - (e) Contributions lawfully paid in respect of the relevant Member;
 - (f) Adjustment credits made in accordance with clause 4.4.3;
 - (g) The proceeds of an annuity or insurance policy effected by the Trustee in respect of the pensioner which the Trustee thinks it appropriate to credit to the account;
 - (h) Financial assistance under section 23 of the SIS Act which the Trustee thinks it appropriate to credit to the account; and

- (i) Any other amount the Trustee thinks it appropriate to credit to the account.
- 8.3.3 The Trustee may debit each of the following amounts to the person's pension account subject to superannuation law:
 - (a) The proportion that the Trustee thinks appropriate of the expenses of the fund;
 - (b) The proportion that the Trustee thinks equitable of any negative earnings of the Fund determined in accordance with clauses 4.4.3, 6.2.5 or 8.4.1;
 - (C) The proportion of the loss on the disposal of investments of the Fund that the Trustee thinks equitable;
 - (d) Amounts transferred from the Fund in respect of the pensioner as a transfer of a roll over payment which the Trustee thinks it appropriate to debit to the account;
 - (e) Payments made to or in respect of the pensioner or a reversionary beneficiary under this Deed;
 - (f) The cost of an insurance policy or annuity effected by the Trustee in respect of the pensioner which are not debited from the Member's accumulation account;
 - (g) The proportion of any tax payable in respect of the pension account, or the earnings of the Fund that are credited to the pensioner's account or which arise from a roll over payment that the Trustee thinks equitable;
 - (h) The proportion of an amount paid in respect of an indemnity to the Trustee or other person under this Deed that the Trustee thinks equitable;
 - (i) The amount of a levy that the Trustee thinks equitable;
 - (i) An amount transferred to the accumulation account of a beneficiary; and
 - (k) Any other amount that the trustee thinks it appropriate to debit from the account.

8.4 Pensions – general

- 8.4.1 In determining the amount standing to the credit of an accumulation account at the time a benefit or pension is calculated or becomes payable, the Trustee must make an adjustment to the account that the Trustee thinks equitable on the basis of the Interim Fund Earning Rate determined by the Trustee as at that date. Clause 4.4.4 applies to that determination and that determination must be made in respect of the period from the beginning of the current Fund year to the relevant date. The income account must be credited or debited accordingly.
- 8.4.2 The Trustee may segregate from other assets those assets which are to fund the pension of a person under this Deed. The Trustee must value those assets at least annually. If they are insufficient or more than sufficient to fund the pension, the Trustee must do anything that superannuation law requires. The Trustee must obtain any certificate of adequacy that the Trustee considers necessary in respect of those assets in order to comply with the *Tax Act* or superannuation law.
- 8.4.3 On the death of a pensioner being paid a pension, the Trustee must, subject to Superannuation Law:
 - (a) act in accordance with the terms on which the relevant pension is paid, including as to payment of the pension to a Reversionary Beneficiary; and
 - (b) then if there is no Reversionary Beneficiary, or if there is any residue in the Pension Account for any reason, pay that residue as a death benefit in accordance with clauses 9 to 11 of this Deed.

8.5 Trustee's general right to commute pensions

- 8.5.1 On written request by a pensioner, or in accordance with superannuation law or this Deed, the Trustee may commute any part of a pension to a lump sum, and pay it to the relevant person or his or her legal personal representative.
- 8.5.2 The commutation must be allowed by, and be in accordance with, superannuation law.
- 8.5.3 If the Trustee commutes only part of a pension to a lump sum, the Trustee must then adjust the amount of the pension payable as required by superannuation law.

8.6 Qualification of pensions as asset test exempt income streams

The Trustee may decide that a pension should qualify as an asset test exempt income stream (as that term is defined by the *Social Security Act* 1991). If the Trustee so decides:

- 8.6.1 The superannuation law prevails over the terms of this Deed to the extent of any inconsistency;
- 8.6.2 This Deed is deemed to contain any provision that is required by superannuation law; and
- 8.6.3 This Deed is deemed not to contain any provision that is required to be excluded by superannuation law.

9. Death, disability and retirement benefits

9.1 Death benefit payments

The Trustee must pay the death benefit of a current Member of the Fund. The Trustee can do that under:

- 9.1.1 a death benefit agreement;
- 9.1.2 a binding death benefit notice; or
- 9.1.3 a non-binding death benefit notice.

9.2 Death benefit

In the ways set out in this clause 9, the Trustee must pay the full amount standing to the credit of the accumulation account, and any pension account residue referred to in clause 8.4.3, either as a lump sum, or as one or more pensions or annuities, or both.

9.3 Death benefit agreement payment arrangements

- 9.3.1 On the death of a Member or beneficiary who has a death benefit agreement:
 - (a) the death benefit agreement prevails over clause 9.4 and over any binding death benefit notice or non-binding nomination form;
 - (b) the Trustee must pay, or apply, the relevant benefit in accordance with the rules set out in the death benefit agreement; and
 - (c) clause 10 of this Deed applies to the payment of the relevant benefit.
- 9.3.2 A death benefit agreement need be executed only by the Trustee and the relevant Member or beneficiary. On execution, the terms of any death benefit agreement form part of the Deed. They are to be read together with this Deed and in accordance with the following rules:

- (b) if there is a death benefit agreement, then any binding death benefit notice is to be treated as not in effect for the purposes of this Deed and of regulation 6.17A(4) of the SIS Regulations (but see also the next clause which can overrule this clause);
- (C) if there is any inconsistency between the death benefit agreement and the remaining provisions of this Deed, then the terms of the Death benefit agreement prevail to the extent of that inconsistency – except that clause 2.3 of this Deed prevails over the agreement; and
- (d) if part of the death benefit agreement is invalid because it directs the Trustee to pay part, or all, of the benefits to a person to whom those benefits may not be paid in accordance with superannuation law (disallowed benefits) then:
 - (i) clause 9.3.1(b) does not apply in respect of the disallowed benefits;
 - (ii) clauses 9.3.1(a), and 9.3.2 (a) to 9.3.2 (c) apply to any part of the death benefit agreement which remains valid (and to the payment of death benefits other than disallowed benefits); and
 - (iii) clauses 9.3.2 (a) to 9.3.2 (c) apply for the purpose of determining the disallowed benefits, and the disallowed benefits must be paid in accordance with the remainder of this clause 9.

9.4 Binding Death Benefit Notice Payment Arrangements

After the death of a Member or Beneficiary who has given the Trustee a Binding Death Benefit Notice, the Trustee must comply with that notice subject to clauses 9.2 and 9.3.

9.5 Non-Binding Death Benefit Notice Payment Arrangements

If after the death of a Member or Beneficiary, not all Death Benefits have been paid or applied in accordance with the Death Benefit Agreement or Binding Death Benefit Notice, then the Trustee must pay or apply the relevant benefit in a way that the Trustee thinks fit in accordance with the following Rules:

- 9.5.1 If the Member or Beneficiary has left dependants, then the Trustee must pay or apply the benefit to or for the benefit of anyone or more of the dependants of the Member of Beneficiary a legal person or personal representatives of the Member of Beneficiary. The Trustee may do so in any proportions the Trustee thinks fit and may take into account the Member's wishes contained in a non-binding nomination form.
- 9.5.2 If the Member or Beneficiary has not left any dependants but does have a legal personal representative, then the Trustee must pay the benefit to the legal personal representatives of the Member of Beneficiary.
- 9.5.3 If the Member of Beneficiary has not left any dependants and has no legal personal representative, then the Trustee may pay or apply the benefit to or for the benefit of any individual at the Trustee's discretion. The Trustee may do so in any proportions the Trustee thinks fit.
- 9.5.4 If the Trustee has not paid or applied the benefit to or for the benefit of any person under the proceeding sub-clauses 9.5.1, 9.5.2 and 9.5.3, then the Trustee must treat the benefit as a forfeited benefit entitlement.

9.6 Death of Member of former Member

If a Member of former Member who has become entitled to a lump sum benefit dies before the payment is made, then the Trustee must pay the amount in accordance with clauses 9.2 to 9.5.

9.7 Discharge of Trustee

The receipt by a dependant, legal personal representative, relative or other person of any part of a benefit under either of the previous clauses 9.2 to 9.6 discharges the Trustee from liability in relation to it. The Trustee is not responsible for seeing to its application.

9.8 Total and permanent disablement benefit

The Trustee must pay a benefit to a Member whom the Trustee believes to be totally and permanently disabled unless requested otherwise by the Member. The benefit may be either of the following:

- 9.8.1 A lump sum equal to the full amount standing to the credit of the accumulation account or pension account of the Member; or
- 9.8.2 One or more pensions or annuities representing that amount.

9.9 Temporary total disablement benefit

- 9.9.1 The Trustee must pay a benefit to a Member whom the Trustee believes to be temporarily totally disabled unless requested otherwise by the Member. The benefit must be in the form of a pension or annuity that represent the following amounts:
 - (a) In the case where the Trustee is entitled to a benefit under an insurance policy in relation to the Member's temporary total disablement, the amount payable to the Trustee; or
 - (b) In any other case, the amount decided by the Trustee, provided it does not reduce the minimum withdrawal benefit of the Member under superannuation law.

The Member is not entitled to commute any part of this benefit.

- 9.9.2 The Trustee must cease paying the benefit for temporary total disablement:
 - (a) In a case where the Trustee is entitled to benefit under an insurance policy in relation to the Member's temporary total disablement, when the Trustee ceases to be entitled to that benefit; or
 - (b) In any other case, when the Member ceases to be temporarily totally disabled, or reaches normal retirement age, or becomes entitled to another benefit under this Deed or requests that the benefit ceases to be paid.
- 9.9.3 The Trustee must pay the benefit in respect of temporary total disablement in the following way:
 - (a) In a case where the Trustee is entitled to benefit under an insurance policy in relation to the Member's temporary total disablement, in the way the benefit is paid by the insurer; or
 - (b) In any other case, in the way the Trustee decides.
- 9.9.4 A Member may suspend his or her contributions during a period while he or she is receiving a benefit in relation to temporary total disablement.
- 9.9.5 A Member does not cease being a Member because he or she is receiving a benefit in respect of temporary total disablement.

9.10 Retirement benefits

- 9.10.1 The Trustee may pay a Member the retirement benefit at the Member's request if either of the following applies:
 - (a) The Member retires from employment with their employer on or after reaching normal retirement age; or
 - (b) The Member becomes entitled under superannuation law to the payment of a benefit despite still being employed.

The Trustee must pay the benefit in any form permitted by superannuation law, including in the form of a lump sum representing the amount standing to the credit of the Member's accumulation account or pension account. However, the Trustee may elect to use part or all of that amount, instead, to purchase one or more pensions or annuities decided on in consultation with the Member. The Trustee must immediately inform Members of the election.

- 9.10.2 On request by a Member, the Trustee must pay a benefit to that Member in each of the following cases:
 - (a) The Member ceased to be employed before normal retirement age, but has reached the relevant preservation age;
 - (b) The Member retired from an arrangement under which the Member was gainfully employed and has reached 60 or another age prescribed by superannuation law; or
 - (c) In any other case as permitted by superannuation law.

The Trustee must pay the benefit in any form permitted by superannuation law, including in the form of a lump sum representing the amount standing to the credit of the Member's accumulation account or pension account. However, the Trustee may elect to use part or all of that amount, instead, to purchase one or more pensions or annuities decided on in consultation with the Member. The Trustee must immediately inform Members of the election.

10. Payment of benefit

10.1 Notice of payments and claims

- 10.1.1 The Trustee may give notice that a benefit is payable to the following persons:
 - (a) If the benefit is payable to a Member, to that Member;
 - (b) If the benefit is payable on the death of a Member, to the nominated beneficiary, the reversionary beneficiary, the legal personal representatives of the Member, known dependants of the Member and any other person the Trustee reasonably believes may have an entitlement or interest in the benefit; or
 - (C) In any other case, any persons the Trustee reasonably believes may have an entitlement or interest in the benefit.
- 10.1.2 The Trustee may give a person written notice of the time within which that person may claim an entitlement to the benefit and of how to make that claim. If the person satisfies the Trustee that he or she is entitled to a benefit, the Trustee must notify any persons to whom a notice was required to be sent under clause 10.1.1 to enable them to object to a payment to that person. If no objection is received or the specified period for objecting has passed, the Trustee must pay the relevant part of the benefit to that person.

- 10.1.3 If a person makes a claim out of time to an entitlement to a benefit, the Trustee is not bound to make any payment to that person.
- 10.1.4 The Trustee must give the Regulator a statement of any unclaimed benefits and must pay them to the Regulator as required by superannuation law.

10.2 Payments – general

- 10.2.1 Either the Trustee or an insurer or other appropriate body must deduct any tax that is payable in relation to a benefit before that benefit is paid.
- 10.2.2 The Trustee may send a benefit to the postal address that the person entitled to it has last notified to the Trustee, or to the bank account into which that person has asked the benefit to be paid, or to some other place the Trustee decides on.
- 10.2.3 A person to whom a benefit becomes payable must notify the Trustee of his or her full residential address, and of any change in that address. He or she must also notify the Trustee of a bank account into which he or she asks the benefit to be paid.
- 10.2.4 On request by the Trustee, a person to whom a benefit is paid must give the Trustee a receipt and release for the payment in the form required by the Trustee.

10.3 Person under legal disability

- 10.3.1 If a person to whom the Trustee is to pay any part of a benefit is under a legal disability, or the Trustee believes that it would be in that person's best interests for the Trustee not to make the payment to that person, the Trustee may make the payment in any of the following ways as the Trustee thinks fit:
 - (a) To or for the maintenance, education, advancement, support or benefit of the person on any conditions; or
 - (b) To, and for the benefit of, another person who appears to the Trustee to be any of the following: the Trustee, spouse, child, parent or guardian of the person, or a person having custody of that person.
- 10.3.2 The receipt by a person of a payment in accordance with clause 10.3.1 discharges the Trustee from liability in relation to it. The Trustee is not responsible for seeing to its application.

10.4 Transfer of assets

With the consent of a Member or beneficiary to whom a benefit is payable, the Trustee may, instead of paying or transferring cash, transfer investments of equivalent value to the Member or beneficiary or to the Trustee of the relevant approved benefit arrangement.

11. Forfeiture of benefit entitlements

Note: Forfeiture accounts are now generally prohibited. Maddocks recommends that you seek professional advice before establishing such an account.

11.1 Forfeiture account

The Trustee may establish or maintain a forfeiture account into which the Trustee must pay any amount forfeited under this Deed. Money held in that account does not form part of an accumulation account or pension account. The Trustee must credit any income from that money to the forfeiture account.

11.2 Circumstances of forfeiture

- 11.2.1 All benefit entitlements of a person are forfeited in each of the events in clauses (a) to (f) unless the Trustee has determined otherwise within six months after the relevant event. The Trustee's determination has effect from the date specified by the Trustee which may be a date before the date of the event:
 - (a) The person assigns or charges, or attempts to assign or charge a benefit entitlement, except in accordance with superannuation law;
 - (b) The person's interest in a benefit entitlement becomes payable to or vested in another person or a government or public authority;
 - (c) The person is or becomes insolvent or has committed or commits an act of bankruptcy;
 - (d) The person is unable personally to receive or enjoy any part of the entitlement;
 - (e) In the Trustee's opinion, the person is incapable of managing his or her affairs; or
 - (f) In the Trustee's opinion, the person is guilty of fraud or dishonesty.
- 11.2.2 This clause does not apply to the extent that it would be made ineffective by the *Bankruptcy Act* 1966 or superannuation law.

11.3 Forfeiture of residue

A person forfeits the residue in an accumulation account or pension account if the Trustee is satisfied that the person has been paid all benefits that he or she is entitled to be paid under this Deed.

11.4 Application of forfeiture account

The Trustee may pay or apply forfeited money held in the forfeiture account in any one or more of the following ways in accordance with superannuation law:

- 11.4.1 To or for the benefit of the relevant person or the dependants of the relevant Member in any proportions the Trustee decides on;
- 11.4.2 To the Trustee of the relevant Member's estate;
- 11.4.3 To or for the benefit of other Members or their dependants who have rights to receive benefits under this Deed;
- 11.4.4 To provide additional benefits to other Members or their dependants in accordance with superannuation law;
- 11.4.5 To the equalisation account (if any);
- 11.4.6 To any employees of the Member or former Member the Trustee thinks appropriate; or
- 11.4.7 To any other person or entity the Regulator approves in writing.

11.5 Limit in relation to payments to Member or dependants

The Trustee must not make a payment under clause 11.4 to a Member who is still being employed by an employer, except for the purpose of relieving the hardship of that Member or his or her dependants.

11.6 Possible adjustment to entitlements

If the event that gave rise to forfeiture of an entitlement in respect of a Member ceases to affect that Member, the Trustee may re-establish any rights in the Member that the Trustee thinks fit. They must not be greater than they were before the forfeiture.

12. Provisions relating to the *Family Law Act*

12.1 Payment splits

- 12.1.1 If the Trustee receives a splitting agreement or court order under Part VIIIB of the Family Law Act, then provided the agreement or court order has been properly served and subject to superannuation law, the Trustee may:
 - (a) Vary the relevant Member's benefit or benefit entitlement on such bases (including by commutation of any pension having regard to the advice of an actuary) and at any time the Trustee determines from time to time, to the extent permitted by superannuation law; and
 - (b) Make a payment to the non-Member spouse or a transfer in respect of the non-Member spouse in accordance with clause 12.3.
- 12.1.2 The Trustee may as it determines from time to time subject to superannuation law, make rules dealing with:
 - (a) The valuation of a non-Member spouse's benefit or benefit entitlement (including any adjustments);
 - (b) The timing of the calculation of the non-Member spouse's benefit or benefit entitlement; or
 - (c) Other matters relating to the payment split or the non-Member spouse's benefit or benefit entitlement.
- 12.1.3 If the Trustee is required by superannuation law or considers that it is appropriate to defer giving effect to a payment split, then provided the splitting agreement has been served properly, the Trustee must:
 - (a) Record the existence of the agreement or court order; and
 - (b) Keep a record of the non-Member spouse's benefit or benefit entitlement on such basis (including a notional basis) and in such manner as the Trustee determines from time to time subject to superannuation law.

12.2 Flagging agreements

- 12.2.1 If the Trustee receives a flagging agreement or court order under Part VIIIB of the Family Law Act, then provided the agreement or court order has been properly served, the Trustee must:
 - (a) Record the existence of the agreement or court order; and
 - (b) Defer payment of the benefit to or in respect of the relevant Member until the agreement or court order is lifted.

12.3 Transfer of non-Member spouse interests

- 12.3.1 If the Trustee receives a splitting agreement or court order under Part VIIIB of the Family Law Act, the agreement or court order has been validly served, then if any amount becomes payable in respect of the non-Member spouse under that agreement or order:
 - (a) The Trustee must pay that amount to the non-Member spouse if the non-Member asks for that payment in writing; or
 - (b) The Trustee must transfer that amount to another fund (including an eligible rollover fund) in respect of that non-Member spouse if the non-Member asks for that transfer in writing.
- 12.3.2 Any payment amount under this clause must be in accordance with superannuation law. The receipt by the non-Member spouse or the Trustee of that other fund will sufficiently discharge the Trustee of its liability in respect of that non-Member spouse.

12.4 Refusal to admit as Member

Provided that the Trustee acts in accordance with superannuation law, the Trustee may refuse to admit a non-Member spouse as a Member of the Fund.

13. Trustee's powers

13.1 Powers and discretion

- 13.1.1 The Trustee has all the powers in relation to the assets of the Fund that the Trustee would have if the Trustee were the legal and beneficial owner of those assets. It also has all the powers that a Trustee has at law and the powers specifically conferred on the Trustee by this Deed.
- 13.1.2 The Trustee has an absolute discretion in relation to exercising or not exercising any power under this Deed or at law, and in relation to the way in which any power is exercised. The Trustee's decision on such a matter is final and binding.

13.2 Delegation of power and directions

- 13.2.1 The Trustee may delegate to another person, including one or more Trustees or one or more directors of the Trustee, any power or duty on any terms the Trustee thinks fit. The Trustee may alter or revoke any delegation.
- 13.2.2 The Trustee is not subject to direction in exercising any power under this Deed or at law, except to the extent indicated under superannuation law.

13.3 Specific powers

- 13.3.1 To exclude any possible doubt, the Trustee has the power to do any of the following to the extent allowed by superannuation law:
 - (a) To borrow money, on security or not;
 - (b) To underwrite or sub-underwrite risks, contingencies or liabilities under a superannuation arrangement conducted by an employer under an agreement for the transfer of employees to the Fund;
 - (c) To indemnify a person;
 - (d) To open and operate bank accounts in the usual way, and to draw, make, accept, endorse, discount, execute, issue or otherwise deal with all forms of negotiable or

transferable instruments and to enter into any bill facilities or other form of banking facilities; and

(e) To do anything the Trustee considers necessary or desirable in connection with performing its obligations under this Deed.

13.4 Limit on borrowing

The Trustee must not (except as provided by this deed in clause 13.6 and superannuation law):

- 13.4.1 borrow money; or
- 13.4.2 maintain an existing borrowing of money.

13.5 Trustee may grant security over asset

The Trustee may, to the extent allowed by superannuation law, mortgage, pledge, charge, assign or otherwise provide as security, any asset of the Fund for the purpose of the Trustee borrowing or maintaining a borrowing of money including (without limitation) for the purpose of a "limited recourse borrowing arrangement" referred to clause 13.6.

Note: there are strict requirements which must be met for a borrowing, any associated mortgaging or charging of assets, to be lawful (see part 7 of the SIS Act). A breach of those requirements is a strict liability offence (see Part 7 of the SIS Act). It is recommended that you seek professional advice before entering into any arrangements under which the Fund borrows money or mortgages or charges its assets.

13.6 When borrowing is allowed (including "limited recourse borrowing arrangements")

- 13.6.1 The Trustee may borrow or maintain a borrowing of money in any one or more of the following cases:
 - (a) to enable the Trustee to pay a surcharge or advance instalment which the Trustee is required to pay under the *Superannuation Contributions Tax (Assessment and Collection)* Act 1997 – as long as the borrowing complies with section 67(2A) of the SIS Act;
 - (b) to enable the Trustee to settle a transaction to acquire any one or more of the securities listed in section 67(3)(a) of the SIS Act – as long as the borrowing complies with all of the requirements of section 67(3) of the SIS Act;
 - (c) under an arrangement (a "limited recourse borrowing arrangement") which the Trustee enters, or has entered into, in which the money borrowed is, or has been, used to acquire an asset that superannuation law allows the Trustee to acquire – as long as the borrowing complies with Part 7 of the SIS Act.
- 13.6.2 Clause 13.6.1 does not limit the circumstances in which the Trustee may borrow or maintain a borrowing of money.

Note: there are strict requirements which must be met for a borrowing, any associated mortgaging or charging of assets, to be lawful (see part 7 of the SIS Act). A breach of those requirements is a strict liability offence (see Part 7 of the SIS Act). It is recommended that you seek professional advice before entering into any arrangements under which the Fund borrows money or mortgages or charges its assets.

13.7 Insurance

- 13.7.1 The Trustee may arrange one or more insurance policies with one or more insurers to secure the benefit of a Member. A policy may be a group policy or an individual policy.
- 13.7.2 The Trustee is not bound to arrange one or more insurance policies, except where the Trustee has informed the Member or beneficiary that the Trustee will arrange a policy of a

specified type and amount and the Member or beneficiary has not asked the Trustee in writing not to do so, or has withdrawn his or her request for the Trustee to arrange that policy. Even so, the Trustee is not bound to arrange a policy that the Trustee is unable to arrange.

13.7.3 If an insurer will only insure a Member or beneficiary on conditions that are inconsistent with the conditions in respect of a benefit payable in respect of the Member or beneficiary, the Trustee may impose the policy conditions on that benefit despite the conditions stated in this Deed.

13.8 Powers – general

- 13.8.1 The Trustee may exercise any power under this Deed or at law despite the fact that the Trustee has a direct or indirect interest in the exercise of that power, or may benefit directly or indirectly from its exercise.
- 13.8.2 A Trustee and any director of the Trustee must disclose a conflict of interests of the type described in clause 13.8.1 in accordance with superannuation law.

13.9 Benefits transfers

- 13.9.1 On written request by a Member or beneficiary, the Trustee may transfer to the Trustee of an approved benefit arrangement any part of the amount in the Fund that represents the Member's or beneficiary's benefit or benefit entitlement (including any amount in a pension account). The Trustee may only do so if the following conditions are met:
 - (a) The Member or beneficiary is eligible to join or has joined the arrangement;
 - (b) The Trustee is satisfied that the transfer complies with superannuation law; and
 - (c) The amount the Trustee transfers must not exceed the amount in the Member's or beneficiary's accumulation account, except to the extent of any amount that the Trustee decides to add to that account from the equalisation account (if any) under clause 4.5.
- 13.9.2 The Member or beneficiary must complete and execute any documents required by the Tax Act for the transfer to be completed as a roll over payment. A receipt from the approved benefit arrangement discharges the Trustee from all liability in respect of the amount transferred. The Trustee is not responsible for seeing to the application of that amount by the approved benefit arrangement. On completion of the transfer, the Member or beneficiary (and anyone entitled to claim in any way in respect of that person) ceases to have any rights against the Trustee or the Fund in respect of the relevant amount.
- 13.9.3 The Trustee may transfer to the Trustee of an approved benefit arrangement that is a successor fund to the Fund under superannuation law any part of the amount in the Fund that represents a benefit entitlement. The consent of the Member or beneficiary is not required. Nor is it necessary that the Member already be a Member of the successor Fund.
- 13.9.4 In accordance with superannuation law, the Trustee may transfer to an eligible roll over fund any part of the amount in the fund that represents a Member's or beneficiary's benefit entitlement. The Trustee must do so if superannuation law requires it.
- 13.9.5 With the consent of a Member or beneficiary to whom or in respect of whom a transfer is to be made under this clause 13.9, the Trustee may, instead of paying or transferring cash, transfer investments of equivalent value to the Member or beneficiary or to the Trustee of the relevant approved benefit arrangement.
- 13.9.6 The Trustee may take over or acquire by transfer from an approved benefit arrangement any part of the assets of that arrangement that represent the interest of a participant in that arrangement who has become or is to become a Member or beneficiary of the Fund. The Trustee will hold the amount on trust for that person in the relevant accumulation or pension account. The person will have rights in respect of that amount that are equivalent to the

rights he or she had under the approved benefit arrangement. The Trustee may decide that the person is to be treated as having been a Member of the Fund from the time he or she became a Member of the approved benefit arrangement.

14. Fund Administration

14.1 Dealing with money received

The Trustee must ensure that any money received by the Fund is dealt with as soon as practicable in one of the following ways:

- 14.1.1 Deposited to the credit of the Fund in an account kept with a bank, friendly society, building society, or other similar body chosen by the Trustee or otherwise invested in accordance with clause 6;
- 14.1.2 Paid to the credit of an insurer for the payment of premiums in relation to a policy of insurance effected by the Trustee for the purposes of the Fund; or
- 14.1.3 Paid into the trust account of a lawyer, accountant or investment manager appointed in accordance with this Deed.

14.2 Effect of receipts

A receipt given by the Trustee or the secretary of the Fund or another person authorised by the Trustee in writing to issue receipts is a sufficient discharge to the person by whom money is paid to the Fund.

14.3 Employers to provide information to Trustee

On written request by the Trustee, an employer must give the Trustee any information which it has or can obtain that is, in the Trustee's opinion, necessary or desirable for managing and administering the Fund. The Trustee may act on that information and is not required to verify it.

14.4 Compliance

The Trustee must comply with superannuation law and with any directions of the Regulator in relation to the Fund.

14.5 Trustee may not charge fees

The Trustee must not charge any fees in relation to acting as Trustee under this Deed or performing any services in respect of the Fund.

14.6 Trustee entitled to be reimbursed for expenses

The Trustee is entitled to be reimbursed from the Fund for all expenses, taxes, levies, charges, fees and other amounts necessarily or reasonably incurred in acting as Trustee under this Deed.

14.7 Trustee to keep records and accounts

The Trustee must keep proper records and accounts of all money received by the Fund and paid out by it, including adequate details of all dealings by the Fund in connection with that money.

14.8 Trustee to collect money owing to the Fund

The Trustee must ensure that money owing to the Fund is collected promptly and dealt with in accordance with this Deed.

14.9 Trustee to keep records, accounts, books etc

The Trustee must ensure that all records, books, accounts, minutes, reports and other documents are maintained and kept safe in accordance with superannuation law for the period required by that law.

14.10 Documents to be prepared

The Trustee must ensure that each of the following is prepared in respect of the Fund in accordance with superannuation law:

- 14.10.1 A statement of its financial position;
- 14.10.2 An operating statement; and
- 14.10.3 Any other account or statement required by superannuation law.

14.11 Annual return

The Trustee must ensure that an annual return and any other documents required under superannuation law are prepared and lodged with the Regulator in accordance with that law.

14.12 Audit

The Trustee must arrange for the books, accounts and records of the Fund to be audited annually or as required by superannuation law by an auditor qualified in accordance with superannuation law.

14.13 Disclosure requirements

The Trustee must ensure that information and documents are provided to each of the following persons in accordance with the requirements of superannuation law:

- 14.13.1 Employers;
- 14.13.2 The Regulator;
- 14.13.3 The actuary (if one is appointed);
- 14.13.4 The auditor; and
- 14.13.5 Any other person.

14.14 Availability of books and records

The Trustee must ensure that the books of the Fund and information relating to it are available for inspection and copying, and that access is provided to premises where the books and information are available to be inspected and copied, in accordance with superannuation law.

14.15 Availability of Deed and documents

The Trustee must ensure that this Deed and any other documents (or copies of the Deed and documents) are made available for inspection by a Member, or by a beneficiary on the beneficiary's request, as required by superannuation law. It is sufficient if they are available for inspection at the place of business of a Trustee.

14.16 Appointment of auditor

The Trustee may appoint a suitably qualified person as auditor of the Fund.

14.17 Appointment of actuary

The Trustee may appoint as actuary of the Fund:

- 14.17.1 An actuary who is a Fellow of the Institute of Actuaries of Australia;
- 14.17.2 A Member of a firm or company of which at least one Member or director is a Fellow of the Institute of Actuaries of Australia; or
- 14.17.3 An auditor who is appropriately qualified and is independent according to criteria specified by superannuation law.

14.18 Appointment of administration manager, investment manager, custodian

The Trustee may appoint one or more suitably qualified persons to act, in relation to the Fund or a specified part of the Fund, an investment manager, administration manager and, or alternatively, a custodian.

14.19 Superannuation law to be observed

Any appointment by the Trustee must be in accordance with superannuation law.

14.20 Trustee may remove person from office

The Trustee may remove from office a person the Trustee has appointed to an office.

14.21 Trustee not bound by advice

Except to the extent required by superannuation law, the Trustee is not bound to follow the advice of a person the Trustee has appointed.

14.22 Liability of the Trustee is limited

Where the Trustees are individuals, to the extent allowed by superannuation law, neither the Trustee nor an employee of the Trustee is liable for anything done or not done in connection with acting as Trustee, unless at least one of the following applies:

- 14.22.1 The Trustee failed to act honestly;
- 14.22.2 The Trustee intentionally or recklessly failed to exercise the degree of care required; or
- 14.22.3 The Trustee incurred a monetary penalty under a civil penalty order made in accordance with superannuation law.

14.23 Liability of the Trustee is limited

Where the Trustee is a constitution corporation, to the extent allowed by superannuation law, neither the Trustee nor any of its directors, officers or employees is liable for anything done or not done in connection with acting as Trustee, unless at least one of the following applies:

- 14.23.1 The person fails to act honestly;
- 14.23.2 The person intentionally or recklessly fails to exercise the degree of care and diligence the person is required to exercise; or
- 14.23.3 The person incurs a monetary penalty under a civil penalty order made in accordance with superannuation law.

14.24 Indemnity

To the extent allowed by superannuation law, the Trustee (and, if the Trustee is a constitutional corporation then each of its directors and its officers and employees) is entitled to an indemnity from the Fund in all cases where the person is not liable under the preceding clause. The Trustee has a lien on the assets of the Fund for this purpose.

14.25 Other persons who may act

- 14.25.1 Subject to superannuation law, the Trustee may appoint the following persons to act as a Trustee or director of the Trustee of the Fund:
 - (a) The legal personal representative of a deceased Member, from the date of the Member's death until the Member's death benefits begin to be paid;
 - (b) The legal personal representative of a Member, while he or she holds an enduring power of attorney in respect of the Member or while the Member is under a legal disability;
 - (c) Where the Trustees are individuals, the legal personal representative, parent or guardian of a Member who is a minor; or
 - (d) Any other person if the superannuation law allows that person to be a Trustee or director of the Trustee and the Fund would remain a self-managed superannuation fund.
- 14.25.2 If there is no person willing and able to act as Trustee, including on account of the death of all Members, the legal personal representative of the last surviving Member may make more appointments under clause 14.25.1.

14.26 Continuity of office

When a person ceases to be a Trustee or becomes a Trustee, any other person acting as Trustee must do everything necessary to vest the Fund in the new or remaining Trustees and must deliver all records and other books to the new or remaining Trustees.

14.27 Appointment of Trustee

- 14.27.1 The Trustee will determine who acts as Trustee in accordance with this Deed and superannuation law for the Fund to continue as a self-managed superannuation fund and will take the necessary steps to appoint or remove the persons or body to or from the office of Trustee. The Trustee may accept the Trustee's resignation in writing for this purpose.
- 14.27.2 The appointment or removal of a Trustee must be in writing and must immediately be advised to any other Trustee.
- 14.27.3 Where the Trustee is unable or unwilling to determine who will act as Trustee then the majority of Members of the Fund will determine who will act as Trustee. If there are no Members in the Fund, the former Members of the Fund (or their legal personal representatives) will determine who acts as Trustee of the Fund.

15. Miscellaneous

15.1 Winding-up

- 15.1.1 The Trustee may elect to wind up the Fund on a specified date in the following cases:
 - (a) The Trustee decides to wind up the Fund; or

(b) There are no longer any Members of the Fund.

The Trustee must elect to wind up the Fund on a specified date if the Regulator requires the Fund to be wound up.

- 15.1.2 After deducting from the assets of the Fund the costs of administering and winding up the Fund, the Trustee must pay the benefits in the following order to the extent that the assets of the Fund are sufficient to do so:
 - (a) Benefits to which Members, former Members or their dependants are entitled but which they have not been paid on the day before the termination date; and
 - (b) Additional benefits to Members, former Members or their dependants as the Trustee thinks appropriate.

15.2 Legal rights of Member not affected by this Deed

Nothing in this Deed affects any right a person may have to claim compensation or damages at common law or under statute.

15.3 Variation

- 15.3.1 The Trustee may vary this Deed either prospectively or retrospectively. The Trustee may do so by written resolution or Deed. If superannuation law requires it, the Trustee must promptly give a certified copy of the resolution or a copy of the Deed to the Regulator.
- 15.3.2 The Trustee does not have power to vary this Deed so as to do either of the following:
 - (a) Adversely alter the rights of a Member to accrued benefits or the amount of those accrued benefits that arise before the variation is effected; or
 - (b) Reduce the amount of any other entitlement that is or may become payable in relation to a time before the date of the variation.
- 15.3.3 However, clause 15.3.2 does not apply if the reduction is necessary to enable the Fund to comply with superannuation law or if each affected Member, or the Regulator, consents in writing to the reduction.
- 15.3.4 The Trustee also does not have power to vary this Deed in a way that would have either of the following effects:
 - (a) Unless the Trustee is a corporation, altering the purpose of the Fund so that it is no longer solely or primarily the provision of old age pensions under superannuation law; or
 - (b) Unless the sole or primary purpose of the fund is to provide old age pensions to Members, allowing any person except a corporation to be appointed Trustee of the Fund.
- 15.3.5 If superannuation law requires it, the Trustee must inform Members and beneficiaries in writing of the nature and purpose of the variation and its effect on their entitlements or rights. The Trustee must do so in accordance with superannuation law.

15.4 Dispute resolution

If superannuation law requires it, the Trustee must establish a system complying with that law for dealing with enquiries and complaints from Members, beneficiaries and dependants.

15.5 Interpretation

A reference in this Deed to:

- 15.5.1 A statute includes regulations under it and consolidations, amendments, re-enactments or replacements of any of them;
- 15.5.2 A person includes a firm, partnership, joint venture, association, corporation or other corporate body;
- 15.5.3 A person includes the legal personal representatives, successors and assigns of that person;
- 15.5.4 Anybody which no longer exists or has been reconstituted, renamed, replaced or whose powers and functions have been removed or transferred to another body or agency, whether expressly or impliedly, is a reference to the body which most closely serves the purpose or objects of the first-mentioned body;
- 15.5.5 A clause, schedule or appendix is reference to a clause, schedule or appendix in or to this Deed;
- 15.5.6 This or any other document includes the document as varied or replaced regardless of any change in the identity of the parties;
- 15.5.7 The singular includes the plural and vice versa; and
- 15.5.8 A gender includes the other gender.

15.6 Proper law

This Deed is governed by and is to be construed in accordance with the laws of the State or Territory in which this Deed is executed. The parties consent to the exercise of jurisdiction by the courts of that place.

Schedule 1

Form of Product Disclosure Statement

The Product Disclosure Statement begins on the next page

This page has been left intentionally blank

Product Disclosure Statement

(Documentation to be kept by you)

This page has been left intentionally blank

Introduction

This PDS contains a summary of the important provisions of the fund's deed and the effects which those provisions may have on you. The Corporations Act requires that you be given this PDS within 3 months after you become a member of the fund.

If you have any questions at any time, you should refer those to the trustee. However, the trustee can only provide you with information – so you will need to seek your own legal, accounting and financial advice.

Terms which are capitalised in this PDS are either defined in the fund's deed or are contained in Schedule 1.

You should consider getting professional advice about the fund

Your decision to become a member of the fund is important and involves issues including retirement planning, estate planning, taxation, and social security. The trustee strongly recommends that you consider consulting an appropriately qualified adviser before you decide to become a member or to have contributions made to the fund on your behalf.

This PDS is prepared for your general information only and is not, and is not intended to be, a recommendation to become a member of the fund. This PDS does not take into account your investment objectives, financial situation or retirement planning needs. You should not base a decision whether to become a member solely on the information in this PDS. You need to consider, and obtain advice on, the suitability of the fund in view of your investment objectives, financial situation and retirement planning needs.

Information about your potential benefits

1. Details of potential lump sum benefits

1.1 On your retirement

On your retirement, you will become entitled to a lump sum benefit, equal to the amount in your Accumulation Account on your retirement. As the definition of retirement in Schedule 1 suggests, there will be some circumstances in which you will become entitled to payment of a retirement benefit while you are still employed or when you retire and have reached the relevant Preservation Age. Your trustee will be able to advise you further in this regard at the relevant time.

1.2 Total and permanent disability

If you become totally and permanently disabled, you may become entitled to a lump sum benefit from your Accumulation Account. Your trustee will be able to advise you further in this regard at the relevant time.

1.3 Temporary total disability

If you become totally disabled temporarily, you may become entitled to payment of a pension or annuity representing the amount:

 decided by the trustee, provided it does not infringe the limit set out in the superannuation law; or payable to the trustee under an insurance policy which the trustee may have purchased and which covers the disability you suffer (premiums for these insurance policies are generally paid by the trustee from your Accumulation Account but may be paid out of other Accounts of the fund (such as the Income Account)).

1.4 On death

On your death, the trustee may choose to or may be required to pay a pension or lump sum benefit from your Accumulation Account and any pension account to the persons named in your 'Death Benefit: Beneficiary Nomination' (which is on your Application for Membership) or to your dependants. The trustee may have also taken out a life insurance policy for you which may also entitle your dependants, or some other person, to a pension or lump sum benefit. Your 'Death Benefit: Beneficiary Nomination' can be binding or non-binding on the trustee (you can choose). Binding nominations need to be renewed every 3 years.

To overcome the requirement to renew binding nominations every 3 years, you can also choose to implement a 'death benefit agreement' under the fund's deed.

Your death benefits will also include any residue in a pension account previously established for you, unless the arrangements in respect of that pension are that the pension will revert on your death to a Pension Dependant.

Generally speaking, you should seek professional advice concerning what plans need to be made in respect of your death benefits and what options are available to you.

The Deed provides for:

- *death benefit agreements* (which bind the trustee and which do not expire, see clause 9.3);
- **binding death benefit notices** (which binds the trustee but which expire after 3 years or earlier if replaced or revoked); and
- **non-binding nomination forms** (which do not bind the trustee and which do not expire until replaced or revoked).

Death benefit agreements take priority over binding death benefit notices and non-binding nomination forms.

What you need to consider

When you, as a member, are considering signing a death denefit agreement, a binding death benefit notice or a non-binding nomination form it is important to consider that:

• a death benefit agreement takes priority over any binding death benefit notice or any nonbinding nomination form;

- to the extent permitted by superannuation law, the trustee must pay or apply the relevant benefit in accordance with the death benefit agreement. Therefore if you sign a binding death benefit notice or a non-binding nomination form, then they will have no effect on any earlier or later death benefit agreement that you sign; and
- if any part of a death benefit agreement is invalid, then the trustee (as required by the fund's deed) will pay or apply the "invalid" part of the death benefit in accordance with any binding death benefit notice, or by reference to any non-binding nomination form, you have signed.

1.5 Other circumstances

'Severe Financial Hardship' – in the case of severe financial hardship, you may be able to apply to have all benefits owing to you, paid to you by the trustee. There are certain conditions to be met and the benefits can only be paid to you to meet expenses in the nature of treatment of life-threatening illnesses, prevention of foreclosure under a mortgage, medical transport costs, palliative care costs and so on.

2. Details of potential income benefits

Income benefits where you retire or reach your preservation age

When you become entitled to payment of a **lump sum benefit**, the trustee may allow you to choose to receive that lump sum in the form of regularly paid income. This is called a pension. The fund can only provide you with an 'account-based pension'.

The rules for an 'account-based pension' include:

- Minimum annual amount: a minimum amount of the capital funding the pension must be paid to the pensioner each year. The minimum, which is expressed as a percentage of the capital, is determined by reference to the pensioner's age. You should speak to your adviser about relief from minimum pension payment amounts as the government does provide relief from time to time.
- **No maximum**: there will be no maximum amount that can be paid in a year, reflecting the fact that pensions and lump sums will be taxed in the same way. Reasonable Benefit Limits do not apply from 1 July 2007.
- But a maximum for transition to retirement pensions: pensioners being paid a transition to retirement pension will only be able to be paid a maximum of 10% of the capital per annum.
- **Transfer on death**: on death, the pension may only be transferred to a Pension Dependant or cashed as a lump sum to the pensioner's dependants or estate.

Existing pensions

If this PDS is being provided as a consequence of an update to the fund's existing deed, and the fund is presently paying you a pension, then:

- the pension will be deemed to meet the current rules provided that it was commenced before 20 September 2007 in accordance with the rules that applied at that time;
- if the pension is a complying pension (such as a life pension) then it will only be able to be terminated pursuant to the rules as they were in force before 1 July 2007; and
- if the pension is an allocated pension then it may be transferred to an 'account-based' pension without having to first be commuted.

Social Security Eligibility

Your eligibility for a government age pension is means tested.

The assets test reduces the amount of any aged pension payments to which a member may be eligible. This will give you a part pension, which will reduce to zero once your assets reach the amount set out in the current asset tables specified by the Government. The current asset tables are available at <u>http://www.humanservices.gov.au/customer/enablers/assets/.</u>

Income benefits where you may not have retired but you have reached your preservation age.

In some circumstances, you may be able to be paid a pension before you actually retire but after you have reached your preservation age. In the fund's deed these are referred to as 'Transition to retirement pensions'.

2.1 Transition to retirement pensions

Once you reach your preservation age you may still be restricted from accessing your superannuation benefits (because, for instance, you may not have retired). However, once you reach your preservation age you may access a non-commutable pension, or what the fund's deed refers to as a transition to retirement pension.

So you may receive an 'account-based' pension as a 'transition to retirement pension', but additional restrictions apply if you want to commute (or cash out) that pension. Essentially the transition to retirement pensions are 'non-commutable' but there are some very limited exceptions. If you are interested in a transition to retirement pension, you should discuss this in detail with the trustee before requesting the payment of such a pension.

3. Taxation of benefits

3.1 Seek advice

This section is general only. You must seek professional advice concerning your own circumstances and how tax will impact on your participation in the fund and on amounts payable to you.

3.2 Benefits paid to you

Superannuation benefits paid to persons aged less than 60 are taxed as follows:

- Lump sum benefits have two components: an exempt component and a taxed component. The exempt component is tax free (it includes amounts such as pre-1983 contributions and undeducted contributions). The taxed component is tax free up to a low rate threshold (initially in 2008-2009 \$145,000, in 2010-2011 \$160,000, in 2011-2012 \$165,000, in 2012-2013 \$175,000, in 2013-2014 \$180,000 and in 2014-2015 \$185,000). After that threshold, it is taxed at 16.5% (including Medicare levy) except where the recipient is aged less than 55, in which case the whole taxed component is taxed at 21.5% (including Medicare levy).
- **Pension benefits** are taxed in a similar manner to lump sums at the moment, though overall tax can be less in some circumstances. Once the recipient turns 60, the pension is tax free.
- Proportional drawdown: In both cases, payments are deemed to include both exempt and taxable components, paid in proportion to the amount these components constitute of the recipient's total benefit.

3.3 Death benefits

Benefits paid in the event of your death are taxed as follows:

- **Lump sum benefits** to a member's dependant are tax free, as long as they are also a death benefits dependant as defined in section 302-195 of the ITAA97. Lump sum benefits paid to a dependant (who is not a death benefits dependant for ITAA97 purposes) have the taxable component taxed at 16.5% (including Medicare levy).
- **Reversionary pensions** are taxed according to the age of the primary and reversionary beneficiaries. If the primary beneficiary was aged 60 or over at the time of death, then the payments to the reversionary will be tax free. If the primary beneficiary was aged less than 60, then the payments will be taxed at the reversionary beneficiary's marginal tax rate until the reversionary turns 60 (then it will be tax-free). However, a reversionary pension will only be payable to a Pension Dependant. Also a pension paid to a Pension Dependant who is a child will have to be cashed to a lump sum when the child turns 25 (unless they're permanently disabled).
- Pensions can only revert to a Pension Dependant: simply being a dependant is not sufficient. Therefore, these benefits must be paid as a lump sum to a dependant or the member's estate.

Information about risks associated with the fund

4. Details of risks: General

The assets of the fund must be invested in accordance with an appropriate investment strategy as devised by the trustee. Although the trustee decides on an investment strategy aimed at increasing the value of the fund's assets, this value can be reduced by movements in the underlying value of the fund's assets, for instances movement in share or property prices. This may mean the value of the assets held in the fund for your benefit, or to pay you a pension, may be reduced. Indeed, if the performance of the fund's assets is very poor, the value of the assets held in the fund for your benefit, or to pay you a pension, may be reduced. Indeed, if the performance of the fund's assets is very poor, the value of the contributions made to the fund on your behalf. Poor investment performance may also affect the trustee's capacity to make payments to you or to sustain the level of payments made to you. More information about risks associated with the fund borrowing in order to invest are set out under "Investment of fund assets" at paragraph 10 below.

If you choose to receive a pension then the amounts you receive are calculated by reference to the value of the assets in the fund. Therefore, if the value of the assets decreases, there may be a corresponding decrease in benefit or pension amounts payable to you and you effectively bear the risk associated with potentially poor investment performance of those assets. Broadly speaking, 100% of the amount used to fund the pension will be taken into account for the aged pension means test.

Finally, if a benefit payable to you is commuted so that the trustee may purchase:

- an annuity from a third party (such as a life assurance company), then you will have a regular income stream and the associated risk will be born by the third party; or
- an 'account-based' pension from a third party (such as a life assurance company), then the situation is the same as for an 'account-based' pension from the trustee and you effectively bear the risk associated with the variations in the value of the assets which fund the pension.

5. Regulatory Risk

The fund is a self-managed superannuation fund regulated by the ATO. As a member, you will also have to be a trustee, or a director of the corporate trustee. These persons are responsible for ensuring the fund complies with all relevant superannuation laws, as enforced by the ATO.

Serious consequences flow if the fund is operated in a manner inconsistent with these rules. The consequences include prosecution by the ATO or a determination by the ATO that the fund is non-complying, with the result that the concessional tax treatment of the fund ends.

You must ensure that you are familiar with, and understand these rules. If you are not confident of this, then you should seek professional advice as to whether you will be in a position to comply with these obligations on joining the fund as a member.

Information about amounts paid to the fund for or by you

6. Contributions

If you have an employer then they must contribute a certain portion of your income to superannuation. In most cases, you can chose for those contributions to be made to the fund. In this situation, contributions made personally by you are unlikely to be deductible for taxation purposes although if you are on a smaller wage, you may be entitled to a co-contribution from the Federal Government (that is, the Government will match your payments to set units in certain circumstances which are described generally under "Superannuation co-contributions" below).

If you are unemployed or self-employed, then you may make contributions to the fund yourself. These contributions are deductible for tax purposes, subject to the caps discussed immediately below.

Alternatively you may make contributions, or another person may make contributions on your behalf.

Superannuation co-contributions

You will be eligible to receive a co-contribution from the Federal Government up to a maximum amount (\$500 in 2013-2014 and 2014-2015) if:

- you make one or more eligible personal super contributions by 30 June of a financial year;
- your total income is less than the prescribed amount (\$48,516 for 2013-2014 and \$49,488 for 2014-2015). Co-contribution income thresholds from previous financial years can be found at https://www.ato.gov.au;
- 10% of your income is from employment sources, such as an employer or running your own business;
- you are 71 years or younger; and
- you lodge your income tax return.

Tax on concessional contributions: A tax of 15% applies to superannuation contributions by individuals who exceed a high income threshold of \$300,000. Where an individual's adjusted income and low-tax contributions are greater than \$300,000, they may have to pay an extra 15% tax on either of the following amounts, whichever is less:

- excess over the threshold; or
- actual taxable contributions.

This means that:

- if your excess is greater that your taxable contributions, you will pay the extra 15% tax on all your taxable contributions; alternatively
- if your excess is less that your taxable contributions, you will pay the extra 15% tax (30% tax in total) on the excess and 15% tax only on the rest of your taxable contributions.

You should seek advice concerning what amounts are included in your income for the purposes of this assessment.

Caps on concessional contributions: This paragraph sets out the cap which applies to concessional contributions. How much you can contribute to your super before having to pay extra tax depends on your age at the end of the financial year:

| Financial Year | Concession (General Cap) | Age | Tax on amounts over the cap | |
|----------------|--------------------------|---|--|--|
| 2011 - 2012 | \$25,000 | under 50 years old | 31.5% | |
| 2012 - 2013 | \$25,000 | under 50 years old | 31.5% | |
| | \$25,000 | under 50 years old | | |
| 2013 – 2014 | \$35,000 | 59 years old or over on 30 June 2013 | Included in your income | |
| | \$30,000 | under 49 years old | tax return and taxed at your marginal rates. | |
| 2014 – 2015 | \$35,000 | 49 years old or over on 30 June 2014 | | |

There is 15% tax payable by your fund on concessional contributions paid into your superannuation fund (subject to the discussion above about the high income threshold). For 2013-14 and later years, if you exceed your concessional contributions cap the excess contributions are included in your taxable income. You will receive a non-refundable tax offset equal to the 15% tax paid by your fund on this amount. Generally, concessional contributions can only be made by employers or persons who are self-employed.

Caps on non-concessional contributions: This paragraph sets out the cap which applies to nonconcessional contributions as follows:

| Financial Year | Non-Concession Cap | Tax on amounts over the cap |
|----------------|--------------------|-----------------------------|
| 2011 – 2012 | \$150,000 | 46.5% |
| 2012 – 2013 | \$150,000 | 46.5% |
| 2013 – 2014 | \$150,000 | 46.5% |
| 2014 – 2015 | \$180,000 | 47% |

In addition, if you are under 65 and eligible to contribute to super, then you may bring forward two years of contributions and contribute \$450,000 of non-concessional contributions in one year, and not make any contributions for the following two years.

Contributions-splitting

Spouses may split superannuation contributions between them. Contributions-splitting allows members to ask the trustee to transfer certain contributions made after 1 January 2006 (**Splittable contributions**) made in respect of the member to the superannuation fund, or account of that member's spouse.

The contributions splitting applications must be lodged with the fund by 30 June in the financial year.

At present, the split can only take place in respect of splittable contributions made in the previous financial year.

Information about amounts deducted from the fund

7. Debits from your Accumulation and Pension Accounts

The trustee can make deductions from your Accumulation or Pension Accounts to, for example, meet the fund's expenses, to pay taxes (or to set aside for anticipated taxes), to pay for an insurance policy or Annuity premiums or to pay an amount from your Pension Account to your Accumulation Account or vice versa.

8. Other application of income

The trustee also:

- maintains an income account: This is a general account of the fund and does not relate to a specific member. Amounts such as the income and profits of the fund or proceeds of insurance policies (which the trustee decides not to pay to a member or beneficiary) are paid into this account. From this income account the trustee can make payments to your Accumulation Account, but it may also make deductions from the income account to:
 - pay the expenses of the fund;
 - pay taxes due and payable, or likely to become due and payable;
 - pay costs of insurance policies;
 - meet losses suffered on disposal of an asset of the fund and so on.
 - may maintain an Equalisation Account: This is also a general account of the fund. The trustee may decide to pay amounts into this account to:

- smooth the investment earnings of the fund (that is, to even out years of good growth and performance with years of poor growth and performance);
- provide for tax liabilities;
- pay fund expenses;
- otherwise provide for contingencies of the fund.

The trustee is not permitted to charge fees in relation to the services it provides to the fund.

Other significant information about the fund

9. Preservation Age

Set out below are the Preservation Ages relevant to members of the fund:

- for a person born before 1 July 1960 55 years;
- for a person born during the year 1 July 1960 to 30 June 1961 56 years;
- for a person born during the year 1 July 1961 to 30 June 1962 57 years;
- for a person born during the year 1 July 1962 to 30 June 1963 58 years;
- for a person born during the year 1 July 1963 to 30 June 1964 59 years; and
- for a person born after 30 June 1964 60 years.

10. Investment of fund assets

The trustee is permitted to make a wide range of investments provided that they accord with the trustee's investment strategy. The trustee is required to establish an investment strategy or strategies, outlining how the assets of the fund will be invested. The trustee can alter the strategy or strategies provided they remain appropriate. If the trustee offers more than one strategy, you may choose the appropriate strategy but you cannot choose the investments the trustee is to make within the strategy.

The trustee cannot loan money from the fund to a member or a member's relative.

The trustee may borrow money to make any investment — but only in restricted circumstances. In such cases:

- the only fund asset that may be used as security for the borrowing is the asset that the fund is acquiring with the borrowed money;
- the asset acquired must be an asset which the fund could ordinarily and lawfully acquire (for example, the fund is prohibited from acquiring assets which do not satisfy the sole purpose test in section 62 of the SIS Act this stays the same even though the fund is borrowing to

acquire the asset);

 the terms on which the asset is acquired must meet strict requirements set out in superannuation law.

The risks associated with any investment (as described generally under "Details of risks: General" at paragraph 4 above) increase when made using borrowed money. You should always obtain professional advice before making any such investment.

The trustee is required to hold money and other assets of the fund separately from those which it holds personally and not for the fund's members.

When preparing statements of the fund's financial position, the fund's operating statement or any other account or statement required by the SIS Act or the SIS Regulations, the trustee is required to value the fund's assets at their market value. 'Market value' has a specific meaning under section 10 of the SIS Act and means the amount that a willing buyer of the asset could be reasonably expected to pay to acquire the asset from a willing seller if certain assumptions were made.

11. Taxation

11.1 Income of the fund

For tax purposes, the fund's income is divided into 2 components:

- Special Component: which includes the fund's special income (income such as private company distributions, non arms-length income, trust distributions), reduced by tax deductions relating to that special income.
- Standard Component: which is the total of all fund income, less the Special Component.

The Standard Component is taxed at the concessional rate of 15% in the hands of the trustee. The Special Component is taxed at the rate of 45%.

11.2 Contributions

Contributions to the fund (made by your employer, yourself, your spouse, etc) are generally treated as contributions of capital and will not be included in the fund's Income. However, if the person making a contribution is entitled to a tax deduction in relation to that contribution, then the contribution will usually be treated as fund Income and will be taxed as outlined in paragraph 11.1 above.

Information about the deductibility of contributions is in paragraph 6 above.

11.3 Surcharge on High Income Earners

With effect from 1 July 2005 the superannuation contributions surcharge was abolished in respect of all contributions made on or after 1 July 2005. However it still applies to contributions made before that

date. From 1 July 2012 the arrangements in respect of a high income threshold of \$300,000 apply (see discussion at paragraph 6).

11.4 Low Income Spouse Offset

If a person makes a contribution on behalf of a member who is their low income (or no income) spouse, the person making the contribution may be entitled to a tax offset.

A member who makes a contribution can get the full tax rebate if:

- they contribute at least \$3,000 to their spouse's account; and
- their spouse's assessable income is less than \$10,800 for the financial year.

If you contribute less than \$3,000, the tax offset will be equivalent to 18% of your contributions. If your spouse's income is higher than \$10,800, the tax offset reduces until it cuts out when your spouse's income reaches \$13,800.

Examples of how to calculate the offset can be found at https://www.ato.gov.au.

12. The fund deed

You should read the trust deed carefully and seek professional advice if you do not understand it.

13. Other considerations concerning investments made by the fund

The trustee is required to inform you of whether labour standards or environmental, social or ethical considerations are, or will be, taken into account when the trustee selects, retains or realises an investment. At this stage, the trustee does not take any such considerations into account. However, the trustee is obviously free to incorporate this into its investment strategy if it sees fit.

14. Contacting the trustee for additional information

If at any time you require further information including information concerning the fund, the fund deed, the fund's performance or your rights as a member, you can contact the trustee using the contact details at the beginning of this PDS.

Product Disclosure Statement – Schedule 1

Definitions

Where a term is capitalised in this PDS, the meaning is either explained below or is explained in the trust deed:

Accumulation Account means the account established for you by the trustee. Each member of the fund has an Accumulation Account, into which are paid that member's contributions or contributions made on behalf of that member, as well as other amounts specific to that member (such as the proceeds of an insurance policy taken out by the trustee for your benefit).

Annuity means what it means under superannuation law. Essentially, it refers to a financial product which is purchased by providing a lump sum (capital) to the financial product supplier who undertakes to pay you an income for a specified time. Unlike a pension, the capital disappears when you purchase the annuity and you receive a contractual right to receive income.

Commute refers to when a right to receive a **regular payment** (like pension or annuity payments) is converted into the right to receive a **lump sum payment**.

Dependant – in relation to a member, former member or beneficiary (the 'primary person'), means each of the following:

- the spouse or widow or widower of that primary person.
- any child of that primary person, including a person who, in the trustee's opinion, is or was actually maintained by the primary person as the child of the primary person.
- any person with whom the primary person has an interdependency relationship.
- any other person who, in the trustee's opinion, was substantially dependent on the primary person at the relevant time.

Pension refers to a financial product which is purchased by providing a lump sum (capital) to the financial product supplier, who invests the lump sum, manages that investment, and pays you a regular income from the proceeds of those investments. As well as paying you the proceeds of the investments, the financial product supplier may include in your payments part of the initial capital you contributed.

Pension Dependant means a dependant of a member to whom a pension may be paid on the member's death, as defined by regulation 6.21(2A) of the SIS Regulations.

Preservation Age means what it means under superannuation law. Essentially it is the minimum age after which your benefit arising from a preserved payment may be paid to you. Those ages are set out in paragraph 9 above.

Preserved Payment means a payment made to the fund which is required to be preserved under superannuation law if the fund is to be a complying superannuation fund.

Retirement occurs:

- if you have reached a Preservation Age less than 60, and an arrangement under which you were gainfully employed comes to an end, and the trustee is reasonably satisfied that you never intend to become gainfully employed (either full time or part time); or
- if you have reached age 60 and an arrangement under which you were gainfully employed has come to an end and either of the following circumstances apply, and you have attained that age on or before ending employment; or
- the trustee is reasonably satisfied that you never intend to become gainfully employed (either full time or part time).

Superannuation Contributions Surcharge means an amount which you may be liable to pay if your taxable income is greater than the relevant superannuation surcharge level for a year of income.

Schedule 2

Fund Details:

| Fund name: | Brown Superfund | |
|--------------------------|--|--|
| Fund establishment date: | 01 May 2015 | |
| Fund Address: | 2B Stainfield Drive INVERELL NSW 2360 | |

Initial Trustee Details:

| Trustees Name(s): | Erich John Brown | |
|-------------------|------------------|--|
| | Eric John Brown | |
| | | |
| | | |

Initial Member Details:

| Members Name(s): | Erich John Brown | |
|------------------|------------------|--|
| | Eric John Brown | |
| | | |
| | | |
| | · | |

EXECUTED BY THE PARTIES AS A DEED:

| SIGNED SEALED AND DELIVERED by the Trustee in the presence of: WITNESS MUST SIGN And And And And And And And And And And | SIGN |
|---|------|
| Andrea Auidson Name of witness Any person over 18 years of age who is <u>Not</u> a Fund Trustee or Member can be a witness to the Trust Deed. SIGNED SEALED AND DELIVERED by | SIGN |
| the Trustee in the presence of: WITNESS MUST SIGN Signature of witness | |
| Andrea Davidson Name of witness ANY person over 18 years of age who is <u>Not</u> a Fund Trustee or Member can be a witness to the Trust Deed. SIGNED SEALED AND DELIVERED by the Member in the presence of: | SIGN |
| WITNESS MUST SIGN Signature of witness Andrea Davidson | |
| Name of witness JP 15 2020 ANY person over 18 years of age who is Not a Fund Trustee or Member can be a witness to the Trust Deed. SIGNED SEALED AND DELIVERED by the Member in the presence of: | SIGN |
| WITNESS MUST SIGN Andrea Davidson Signature of witness Andrea Davidson | |
| AV OIL COLOGICS I Name of witness ANY person over 18 years of age who is <u>Not</u> a Fund Trustee or Member can be a witness to the Trust Deed. | |
| | |

Schedule 3 Member Application Form

Sample Only

Member Application Form

[##Name of Fund] (Fund)

Date:

To the Trustee [##Name of fund] [##Address of trustee]

The person named below, applies to become a member of the Fund and agrees to be bound by, and to comply with, the terms of the deed by which the Fund was established, as if the person had been a member of the Fund, and a party to that deed, from the date on which the trustee accepts the person's application for membership.

Signed for and on behalf of the person applying for membership:

Applicant name: Applicant address: Applicant date of birth:

Superannuation Trust Deed for a Self-Managed Fund

Brown Superfund

The Trustee named in the Schedule and

The Members named in the Schedule

Contents

| 1. | Definiti | ons | 2 | | |
|----|------------|---|----|--|--|
| 2. | Fund e | stablishment | 7 | | |
| | 2.1 | Establishment and purpose of the Fund | 7 | | |
| | 2.2 | Trustee of the Fund and decisions | 7 | | |
| | 2.3 | Deed subject to superannuation law | 8 | | |
| 3. | Membe | Membership | | | |
| | 3.1 | Initial Members | | | |
| | 3.2 | Additional Members | | | |
| | 3.3 | Date of additional Member's commencement as Trustee | | | |
| | 3.4 | Membership Conditions and Disclosures | | | |
| | 3.5 | Membership and Fund compliance | | | |
| | 3.6 | Ceasing to be a Member | | | |
| | 3.7 | Minor as a Member | | | |
| 4. | Fund a | ccounts | 11 | | |
| | 4.1 | Trustee must establish certain types of account | | | |
| | 4.2 | Accumulation Accounts | | | |
| | 4.3 | Contributions-split requests | | | |
| | 4.4 | Income Account | | | |
| | 4.5 4.6 | Equalisation Account Accounts – General Provisions | | | |
| _ | | | | | |
| 5. | Contrib | putions | | | |
| | 5.1 | Types of Contributions | | | |
| | 5.2 | Making contributions | | | |
| | 5.3 | Failure to contribute | | | |
| | 5.4 5.5 | Unacceptable contributions | | | |
| | 5.6 | Allocation of contributions Reduction of contributions by employer | | | |
| | 5.7 | Contributions and tax | | | |
| 6. | ••• | nent | | | |
| 0. | | Investments - General | | | |
| | 6.1 6.2 | Investments - General | | | |
| _ | | | | | |
| 7. | Benefit | s - general | | | |
| | 7.1 | Preserved and non-preserved benefits | | | |
| | 7.2 | Payments – general | 19 | | |
| 8. | Pensio | ns - general | 20 | | |
| | 8.1 | Funding and payment of pensions | 20 | | |
| | 8.2 | Type of pensions | 20 | | |
| | 8.3 | Pension account | | | |
| | 8.4 | Pensions – general | | | |
| | 8.5 | Trustee's general right to commute pensions | | | |
| | 8.6 | Qualification of pensions as asset test exempt income streams | | | |
| 9. | Death, | disability and retirement benefits | 22 | | |
| | 9.1 | Death benefit payments | | | |
| | 9.2 | Death benefit | | | |
| | 9.3 | Death benefit agreement payment arrangements | | | |
| | 9.4 0.5 | Binding Death Benefit Notice Payment Arrangements | | | |
| | 9.5 9.6 | Non-Binding Death Benefit Notice Payment Arrangements Death of Member of former Member | | | |
| | 9.6 9.7 | Discharge of Trustee | | | |
| | 9.8 | Total and permanent disablement benefit | | | |
| | 9.9 | Temporary total disablement benefit | | | |
| | 9.10 | Retirement benefits | | | |

10. 10.1 10.2 10.3 10.4 11. 11.1 11.2 11.3 Application of forfeiture account......27 11.4 11.5 11.6 12. 12.1 12.212.3 12.4 13. 13.1 13.2 13.3 13.413.5 13.6 13.7 13.8 13.914. 14.1 14.2 14.3 14.4 14.5 14.6 14.7 14.8 14.9 14.10 14.11 14.12 14.13 14.14 14.15 14.16 14.17 14.18 14.19 14.20 14.21 14.22 14.23 14.24 14.25 14.26 14.27 15. Miscellaneous 15.1 15.2 15.3

| 15.4 15.5 15.6 | Dispute resolution Interpretation Proper law | |
|----------------------|--|----|
| Schedule 1 | Product Disclosure Statement | 38 |
| Schedule 2 | Fund Details | 39 |
| Schedule 3 | Member Application Form | 40 |

Superannuation Trust Deed For A Self-Managed Fund

BETWEEN

THE TRUSTEE NAMED IN SCHEDULE 2

AND

THE MEMBERS NAMED IN SCHEDULE 2

(Members)

(Trustee)

Background

- A. The Members wish to establish the Fund and have requested the Trustee to act as trustee of the Fund.
- B. The Trustee has agreed to act as trustee of the Fund.
- C. The Members have agreed to be the first members of the fund.
- D. The Fund is to be an indefinitely continuing self managed superannuation fund under the *Superannuation Industry (Supervision) Act* 1993.
- E. The parties have entered into this Deed to give effect to their common intentions.

THIS DEED WITNESSES

1. Definitions

In this Deed, unless expressed or implied to the contrary:

Annuity means what it means under superannuation law.

Approved benefit arrangement means an arrangement into which or from which assets of the Fund can be transferred without a breach of superannuation law. It includes a roll over fund, a complying superannuation fund, an approved deposit fund and an annuity arrangement.

Approved deposit fund means a fund which is a complying ADF under section 995-1 of the Tax Act.

Amount standing to the credit in relation to an accumulation account, includes an amount the Trustee decides to pay to that account from the equalisation account (if any).

Assets means the cash, investments and other property of the Fund held by the Trustee on the trusts established by or under this Deed, including:

- (a) any amount standing to the credit of the Fund on or after the date when this Deed commences;
- (b) contributions made by a Member;
- (c) contributions made by an employer;
- (d) contributions allowed by this Deed that are made by another person as permitted by superannuation law;

- (e) interest, dividends, distributions, profits and other benefits of any kind arising from investments and accumulation of income;
- (f) the proceeds of any annuity or insurance policy effected by the Trustee;
- (g) the value of any annuity or insurance policy effected by the Trustee;
- (h) money, investments and other property received by the Trustee as a roll over payment; and
- (i) shortfall components and financial assistance received by the Trustee.

Beneficiary means a person immediately and absolutely entitled to a benefit under this Deed in respect of a Member. It does not include a Member except where that Member is immediately and absolutely entitled to a benefit under this Deed in respect of another Member.

Benefit means an amount payable out of the Fund to or in respect of a Member or beneficiary.

Benefit entitlement means an amount in the Fund which may become payable to a Member, dependant or beneficiary, but to which that person has not become absolutely entitled. It includes a contingent right to payment.

Binding death benefit notice means a notice given by a Member or beneficiary to the Trustee in accordance with regulation 6.17A of the SIS Regulations and with this Deed.

Business day means Monday to Friday excluding public holidays in Victoria.

Business hours means between 9:00 am and 5:00 pm on a business day.

Complying superannuation fund means a complying superannuation fund under superannuation law.

Contributions means gross contributions made to the Fund (before any tax which the Fund may be required to pay in respect of that contribution) in accordance with this Deed.

Corporation means a constitutional corporation under superannuation law.

Death benefit agreement means all, or that part of, an agreement describing the Trustee's obligations concerning the payment of benefits on a Member's death which:

directs the Trustee to pay the benefits to a person to whom those benefits may be paid in accordance with superannuation law;

has been executed by the Trustee and the Member; and

has not later been

- (i) terminated by the Member; or
- (ii) replaced by a separate death benefit agreement with the agreement of the Trustee and the Member.

Deed means this deed executed by the Trustee and the Members.

Dependant has the same meaning as in section 10 of the SIS Act.

Doctor means a registered medical practitioner.

Eligible roll over fund means what it means in Part 24 of the SIS Act.

Employment termination payment means the same as it means in the Tax Act.

Employee means a person who is an eligible person under superannuation law for the purpose of an employer making contributions in order to avoid a liability for the superannuation guarantee charge under the *Superannuation Guarantee (Administration) Act* 1992.

Employer means what it means under superannuation law.

Employment relationship – an employment relationship exists between 2 persons if any of the following applies:

- (a) one person is an employee of the other within the ordinary meaning of that term, or within the meaning of section 15A of the SIS Act, or is taken to be an employee under superannuation law;
- (b) one person is the Trustee of a trust of which the other person, or a relative of the other person, is a beneficiary;
- (c) one person is a member of a partnership in which the other person, or a relative of the other person, is either a partner or a director of a body corporate that is a partner; or
- (d) one person is a member of a partnership in which the other person, or a relative of the other person, is a beneficiary of a trust, the Trustee of which is a partner.

However, an employment relationship does not exist between 2 persons if superannuation law has the contrary effect.

Excess contributions means contributions by or on behalf of a Member which exceed the annual cap amounts for concessional contributions and non-concessional contributions as defined in sections 292-20 and 292-85 respectively of the Tax Act.

Expenses of the Fund means the expenses for which the Trustee is entitled to be reimbursed under this Deed.

Family Law Act means the Family Law Act 1975 (Cth).

Fund means the fund established by this Deed, the name of which is set out in Schedule 2.

Fund earning rate means the positive or negative earning rate the Trustee determines after taking account of any provision or reserve for future contingencies.

Fund establishment date means the date specified in Schedule 2.

Fund year means the 12 month period ending on 30 June or a substitute date decided on by the Trustee. At the beginning of the trust, and at the end of the trust, it means the lesser period ending on that date, or commencing on the following day.

Gainful employment means what it means under superannuation law. It includes gainful employment on a full-time basis and gainful employment on a part-time basis.

Insurance policy means an insurance policy effected on the life of the Member or a beneficiary of the Member, or in respect of the Member's or beneficiary's illness, accident or disablement.

Interdependency relationship has the same meaning as in the SIS Act.

Levy means a levy payable by the Fund under superannuation law.

Member means an Initial Member or a person who has been admitted as a Member of the Fund in accordance with the Deed, and **Members** has a corresponding meaning.

Member Application Form means a form acceptable to the Trustee by which a person may apply to become a member of the Fund, including the form set out in Schedule 3.

Non-binding nomination form means a notice given by a Member or beneficiary to the Trustee nominating one or more dependants of that person who are to receive some or all of the benefits payable on the Member's or beneficiary's death, but which form does not meet the requirements of regulation 6.17A of the SIS Regulations.

Non-Member spouse means a person who is:

- (a) a spouse or former spouse of a Member; or
- (b) a Non-Member Spouse within the meaning of that term under Part VIIIB of the Family Law Act.

Non-preserved amount means an amount (including a roll over payment) that is payable to or in respect of a Member that is not subject to cashing restrictions under superannuation law at the time of payment.

Normal retirement age means 65 or another age that is at least 55 (or, if the Trustee is not a corporation, 60) that is accepted by superannuation law and is agreed by the Trustee.

Payment flag means an agreement or court order referred to in clause 12.2.

Payment split means a payment split under Part VIIIB of the Family Law Act.

Pension account means a pension account established under clause 8.3.

Pension age means what it means under superannuation law.

Pension dependant means a dependant of a Member to whom a pension may be paid on the Member's death, as defined by regulation 6.21(2A) of the SIS Regulations.

Preservation age has the same meaning as in regulation 6.01 of the SIS Regulations.

Preserved benefit has the same meaning as preserved payment benefit.

Preserved payment means a payment made to the Fund which is required to be preserved under superannuation law if the Fund is to be a complying superannuation fund.

Preserved payment benefit means a benefit arising from a preserved payment.

Regulator means the particular Commonwealth body responsible for the administration of the relevant aspect of superannuation. It may be the Australian Taxation Office, the Australian Prudential Regulation Authority, the Australian Securities and Investments Commission or some other body.

Relative for the purpose of the definition of 'employment relationship' and for the purpose of eligibility to be a Trustee or director of the Trustee, means each of the following in respect of a person:

- (a) a parent, grandparent, child, grandchild, sibling, uncle, aunt, great aunt, great uncle, nephew, niece, first cousin or second cousin of the person;
- (b) another person who has any such relationship to the person by reason of adoption or remarriage; and
- (C) the spouse or former spouse of the person or of any of the persons listed in the subparagraphs (a) and (b).

For any other purpose, **Relative** means each of the following in respect of a person:

- (d) the parent, grandparent, brother, sister, uncle, aunt, nephew, niece, lineal descendant or adopted child of the person or of the spouse of the person; and
- (e) the spouse of the person or of any person listed in sub-paragraph (d).

Retires in relation to employment, means retirement under regulation 6.01(7) of the SIS Regulations.

Reversionary beneficiary means an eligible dependant for the purpose of superannuation law, including a Pension Dependant, nominated by a pensioner as his or her residuary beneficiary.

Roll over payment includes a transitional employment termination payment or an employment termination payment made or received by the Trustee in accordance with superannuation law and an eligible benefit payment rolled out of or in to a complying superannuation fund.

RSA Regulations means the regulations made under the Retirement Savings Account Act 1997.

Securities includes fully paid and partly paid shares, fully paid and partly paid stocks, debentures, notes, bonds, mortgages, options and other similar securities. Neither security nor registration is required.

Self-managed superannuation fund has the same meaning as in section 17A of the SIS Act.

Shortfall component means what it means in section 64 of the *Superannuation Guarantee* (*Administration*) *Act* 1992 and regulations made under that Act.

SIS Act means the Superannuation Industry (Supervision) Act 1993 (Cth).

SIS Regulations means the Superannuation Industry (Supervision) Regulations 1994 (Cth).

Spouse means a person legally married to the Member at any time; and a person who is not legally married to the Member, but who, in the Trustee's opinion, lives or lived with the Member on a bona fide domestic basis as the partner of that Member. If there are 2 or more persons who are spouses within this definition, 'spouse' means that person or those persons whom the Trustee decides to treat as the spouse or spouses.

Superannuation law means any law of the Commonwealth of Australia including the *Corporations Act* 2001 and the *Social Security Act* 1991, which deals with any aspect of superannuation or taxation in relation to superannuation, or any lawful requirement in relation to the Fund by the Commissioner of Taxation, the Australian Taxation Office, APRA, ASIC or any other body that has responsibility in connection with the regulation of superannuation. It includes changes to any superannuation law after the date of this Deed. It also includes any proposed law or lawful requirement that the Trustee believes may have retrospective effect.

Tax includes any form of taxation, surcharge, levy, duty or other government charge that the Trustee is required to pay out of the Fund, or a Member, former Member or beneficiary is required to pay.

Tax Act means the Tax Act 1936 and the Tax Act 1997.

Tax Act 1936 means the Income Tax Assessment Act 1936.

Tax Act 1997 means the Income Tax Assessment Act 1997.

Temporary total disablement means what it means in the relevant insurance policy effected by the Trustee. If there is no such policy, it means total physical or mental disablement that is not total and permanent disablement that makes the relevant Member incapable of continuing in the gainful employment that the Member was in immediately before the incapacity.

Total permanent disablement means what it means in the relevant insurance policy effected by the Trustee. If there is no such policy, it means such total physical or mental disablement that the Trustee is reasonably satisfied that the relevant Member is unlikely ever again to be able to engage in gainful employment for which the Member is reasonably qualified by education, training or experience.

Transition to retirement pension means a pension to be paid by the Fund under superannuation law, paid as a transition to retirement pension under the conditions set out in Regulation 6.01(2) of the SIS Regulations

Transitional employment termination payment means what it means in section 82-130 of the Tax Act 1997.

Trustee means the Trustee or the Trustees of the Fund from time to time.

Unclaimed benefits means benefits described as 'unclaimed money' under superannuation law.

Unrestricted non-preserved benefit means what it means under superannuation law.

Withdrawal benefit means the minimum benefit that must be paid to a Member on withdrawal from the Fund under superannuation law. To the extent that a Member's contributions have been applied towards an endowment or whole of life policy, the Member's withdrawal benefit is the surrender value of that policy.

2. Fund establishment

2.1 Establishment and purpose of the Fund

- 2.1.1 The Trustee and the Members hereby establish the Fund as a self-managed superannuation fund under the SIS Act by executing this Deed and with effect from the Fund establishment date. It is an indefinitely continuing superannuation fund.
- 2.1.2 Where the Trustees are individuals, the sole or primary purpose of the fund is to provide old age pensions to the Members on their retirement. Where the Trustee is a constitutional corporation, the sole or primary purpose of the fund is to provide old age pensions and other benefits to the Members on their retirement.

2.2 Trustee of the Fund and decisions

- 2.2.1 The initial Trustee is named in Schedule 2 of this Deed. The Trustee accepts the appointment. The Fund is vested in the Trustee. No other person (including a Member) has any legal or beneficial interest in any asset of the Fund except to the extent expressly stated elsewhere in this Deed. The Trustee must manage the Fund in accordance with this Deed.
- 2.2.2 Subject to clause 2.2.3, if there is more than one Trustee they must act jointly.
- 2.2.3 Where the Trustees are individuals, any Trustee may call a meeting of Trustees by providing 7 days' written notice to each of the other Trustees at their address listed in Schedule 2 (or to any other address of a Trustee if that Trustee has informed each of the other Trustees of the other address). The following rules apply to any such meeting:
 - (a) Unless agreed to by all the Trustees, the meeting may only be within business hours;
 - (b) A Trustee may attend the meeting by phone;
 - (c) A quorum for the meeting will be all the Trustees, and if all the Trustees are not in attendance within 15 minutes after the scheduled time the meeting will be adjourned for 5 business days, to be held at the same time of day (adjourned meeting);
 - (d) At the adjourned meeting, the quorum of Trustees will be those Trustees in attendance; and
 - (e) At any meeting, if the Trustees are unable to reach a decision unanimously or by majority then decisions will be made by poll, with each Trustee having the number of votes equal to the nearest dollar figure (rounded up) representing the value of the benefits of the Member whom that Trustee represents.
- 2.2.4 Where the Trustee is a constitutional corporation, the Trustee may only make decisions under this Deed in the manner set out in the Trustee's constitution.

2.3 Deed subject to superannuation law

- 2.3.1 This Deed is to be interpreted so as to comply with superannuation law. In particular, it is to be construed so that the Fund it establishes qualifies as a self-managed superannuation fund and qualifies for concessional tax treatment under the *Tax Act*. To the extent that anything in this Deed is inconsistent with superannuation law, it is to be severed from the Deed. Any obligation imposed by superannuation law in respect of the Fund established by this Deed that is not expressed in this Deed is nonetheless to be regarded as incorporated in it by reference.
- 2.3.2 The Trustee must not do or fail to do anything as Trustee of the Fund that would result in either of the following:
 - (a) A breach of law, including superannuation law; or
 - (b) The Fund ceasing to qualify as a self-managed fund under superannuation law or to qualify for concessional tax treatment under the Tax Act.

3. Membership

3.1 Initial Members

- 3.1.1 The initial Members of the fund are named in Schedule 2 and the Trustee agrees that they have completed all formalities necessary for their admission as Members.
- 3.1.2 The initial Members of the Fund agree to be bound by this Deed.

3.2 Additional Members

- 3.2.1 The Trustee may appoint a person as an additional Member of the Fund if he or she has completed and signed a Member application form, or if the Trustee has otherwise accepted the person as a Member.
- 3.2.2 If the Trustee is a constitutional corporation, then the additional Member agrees to do all things necessary to become a director of the Trustee including by providing an executed consent to act in the required form and such other documents as are required by superannuation law.
- 3.2.3 If the Trustees are individuals, the additional Member must become a Trustee and must provide an executed form of consent and such other executed documents as are required by superannuation law for that purpose. This must occur when the person becomes a Member, unless the additional Member is unable to become a Trustee or director of a Trustee under superannuation law.
- 3.2.4 On written request by the Trustee, a Member or applicant for Membership of the Fund must supply the Trustee with information that the Trustee thinks necessary for any purpose. This extends to submitting to a medical examination by a doctor who is acceptable to the Trustee.
- 3.2.5 If a Member fails to do so, the Trustee may refuse to accept further contributions in respect of that Member may decline to accept the applicant as a Member.
- 3.2.6 Subject to clause 3.7, the Trustee must not accept a person as an additional Member of the Fund unless each of the following conditions is met:
 - (a) The total number of Members would be no more than 4;
 - (b) The person is not disqualified from being a Trustee or a director of the Trustee of the Fund;

- (c) The person is not in an employment relationship with another Member of the Fund except another Member who is also a relative of that person; and
- (d) The Trustee is satisfied that the person will become a Trustee or a director of the Trustee of the fund on being accepted as Member of the Fund.
- 3.2.7 An additional Member becomes bound by this Deed as if he or she were an initial party to this Deed.
- 3.2.8 An additional Member's Membership commences on the date the Trustee specifies when accepting the person as a Member. If no date is specified, the additional Member's Membership commences on the date the Trustee accepts his or her application.

3.3 Date of additional Member's commencement as Trustee

Provided that an additional Member has complied in all respects with clause 3.2:

- 3.3.1 Where the Trustees are individuals, an additional Member becomes a Trustee of the Fund on the date his or her Membership commences; and
- 3.3.2 Where the Trustee is a constitutional corporation, an additional Member becomes director of the Trustee on the date his or her Membership commences.

3.4 Membership Conditions and Disclosures

- 3.4.1 The Trustee may impose any conditions the Trustee thinks fit on the Membership of a Member and a Member's rights and duties. The Trustee may remove or vary any condition at any time.
- 3.4.2 Either before, or as soon as practicable after a person becomes a Member of the Fund (and not later than 3 months after the person becomes a Member), the Trustee must ensure that the Member is given a product disclosure statement (in the form set out in Schedule 1, updated as required) which the superannuation law requires to be given to new Members of the Fund.
- 3.4.3 The Trustee must ensure that Members, former Members and beneficiaries are provided with information in writing, or copies of accounts, records and documents of the Fund, that the superannuation law requires them to be given.
- 3.4.4 As soon as practicable after a person ceases to be a Member of the Fund, the Trustee must ensure that that person (or his or her legal personal representative) is given a written statement of the information the superannuation law requires to be given to persons who cease to be Members of the Fund.
- 3.4.5 A dependant of a Member is not entitled to any additional information relating to the operation or conduct of the Fund which the Trustee thinks it is inappropriate to disclose.

3.5 Membership and Fund compliance

- 3.5.1 A Member must immediately inform the Trustee if the Member becomes aware that either of the following may happen:
 - (a) The Member may enter into an employment relationship with another Member who is not also a relative of the Member; or
 - (b) The Member may be disqualified from being a Trustee or a director of the Trustee of the Fund.
- 3.5.2 A Member and the Trustee must ensure that the Member ceases to be a Member of the Fund within 6 months after either of the following happens:

- (a) The Member enters into an employment relationship with another Member who is not also a relative of the Member; or
- (b) The Member is disqualified from being a Trustee or a director of the Trustee of the Fund.
- 3.5.3 If a Member of the Fund enters into an employment relationship with another Member who is not also a relative of the Member, or becomes disqualified from being a Trustee or a director of the Trustee of the Fund, the Trustee and the Members must do whatever is necessary to ensure that, within 6 months after the Member entered into the employment relationship or became disqualified:
 - (a) No Member of the Fund is in an employment relationship with another Member who is not also a relative of the Member; and
 - (b) No Member of the Fund is disqualified from being a Trustee or a director of the Trustee of the Fund.
- 3.5.4 The types of things that may be done to ensure compliance include each of the following:
 - (a) A Member may request the Member's benefits or entitlement in the Fund to be paid in accordance with this Deed or to be transferred or rolled over to an approved benefit arrangement under clause 13.9; or
 - (b) The Trustee may transfer the Member's benefits or entitlement in the Fund to an eligible roll over fund under clause 13.9.

3.6 Ceasing to be a Member

- 3.6.1 A person ceases to be a Member of the Fund as soon as the first of the following happens:
 - (a) The person dies;
 - (b) The person ceases to be a Trustee or a director of the Trustee of the Fund;
 - (C) When payment of all the Member's benefits is made to the Member or to an approved benefit arrangement for the Member; or
 - (d) When benefits payable to or for the Member cease to be payable.
- 3.6.2 When a person ceases to be a Member of the Fund, the person ceases to be a Trustee or director of the Trustee of the Fund (as applicable), if he or she has not already ceased to act in that role.

3.7 Minor as a Member

- 3.7.1 A minor, being a person who is under 18 years of age, may be a Member of the Fund provided the superannuation law is complied with. In relation to a Member who is a minor:
 - (a) The minor's parent or guardian must make the application for the minor to become a Member in the form set out in Schedule 3
 - (b) or in the form otherwise approved by the Trustee; and
 - (c) Decisions in relation to the minor's membership must be made by the minor's parent or guardian until:
 - (i) the minor turns 18; or

- (ii) after the minor turns 16, the time at which the parent or guardian notifies the Fund that the minor will be making decisions in relation to the minor's membership.
- 3.7.2 When the minor turns 18, if the Trustees are individuals then the minor becomes a Trustee of the Fund or, if the Trustee is a constitutional corporation, then the minor becomes a director of the Trustee of the Fund provided that the Trustee and the Member have done everything necessary to appoint that Member as a director of the Trustee.

4. Fund accounts

4.1 Trustee must establish certain types of account

The Trustee must establish:

- 4.1.1 An accumulation account and/or a pension account in respect of each Member or beneficiary for each class; and
- 4.1.2 An income account.

4.2 Accumulation Accounts

- 4.2.1 The Trustee may credit (and in the case of clause (k), must allot and credit) each of the following to the accumulation account of a Member according to the class to which they are relevant:
 - (a) Contributions made by a Member;
 - (b) Contributions made in respect of the Member or a beneficiary of that Member by an employer;
 - (c) Other contributions allowed under this Deed and superannuation law that are made in respect of the Member;
 - (d) Positive earnings transferred from the income account;
 - (e) A shortfall component paid in respect of that Member after any tax that is payable in relation to it has been deducted from it;
 - (f) An amount paid to the Trustee as a transfer or roll over payment in respect of that Member which the Trustee thinks it appropriate to credit to the account;
 - (g) A forfeited amount allocated to the Member or beneficiary under clause 11.4;
 - (h) An amount transferred from the pension account of a beneficiary of the Member;
 - The proceeds of an annuity or insurance policy effected by the Trustee in respect of the Member or a beneficiary of the Member which the Trustee thinks it appropriate to credit to the account;
 - (j) Financial assistance under section 23 of the SIS Act which the Trustee thinks it appropriate to credit to the account;
 - (k) An amount deducted from the accumulation account of another Member pursuant to a contributions-split request made by that other Member and accepted by the Trustee; and
 - (I) Any other amount the Trustee thinks it appropriate to credit to the account.

- 4.2.2 The Trustee may debit each of the following from the accumulation account of a Member according to the class to which they are relevant:
 - (a) The proportion that the Trustee thinks appropriate of the expenses of the Fund;
 - (b) The proportion that the Trustee thinks appropriate of either of the following:
 - (iii) tax payable in respect of contributions or any shortfall component that are paid to the Fund; or
 - (iv) any earnings of the Fund credited to the accumulation account or arising as a result of a roll over payment;
 - (c) A payment of a benefit to or in respect of the Member or a beneficiary of the Member except a payment from a pension account;
 - (d) An amount paid out of the Fund in respect of the Member or a beneficiary of the Member as a transfer or roll over payment;
 - (e) The cost of any annuity or policy of insurance effected by the Trustee in respect of the Member or a beneficiary of the Member; and the proportion that the Trustee thinks equitable of any group policy effected by the Trustee in respect of the Member or beneficiary and another Member or beneficiary;
 - (f) The amount of a lien in respect of an indemnity exercised by the Trustee in accordance with this Deed;
 - (g) An amount forfeited in accordance with this Deed;
 - (h) The proportion that the Trustee thinks appropriate of any negative earnings of the Fund determined in accordance with this Deed;
 - (i) An amount paid to indemnify the Trustee in accordance with this Deed;
 - (i) An amount credited to the pension account of a Member or beneficiary;
 - (k) The proportion that the Trustee thinks appropriate of a levy;
 - (I) The amount of tax attributable to the Member or a beneficiary of the Member;
 - (m) An amount to be allotted and credited to the accumulation account of another Member pursuant to a contributions-split request made by the Member whose accumulation account is to be debited and accepted by the Trustee; and
 - (n) Any other amount the Trustee thinks it appropriate to debit.

4.3 Contributions-split requests

- 4.3.1 A Member may ask the Trustee (in a way that satisfies the requirements of superannuation law) that contributions made to the Fund in respect of that Member in the previous financial year be:
 - (a) Allotted to the accumulation account of that Member's spouse; or
 - (b) Rolled-over or transferred to the Trustee of an approved benefit arrangement of which that Member's spouse has joined or is eligible to join.
- 4.3.2 The Trustee must allot, roll-over or transfer the relevant contributions pursuant to a request received under clause 4.3.1 provided:

- (a) The request satisfies the requirements of superannuation law;
- (b) The Trustee is satisfied that the allotment, roll-over or transfer complies with superannuation law; and
- (C) The amount of the contributions that the Trustee allots, rolls-over or transfers does not exceed the amount in the Member's accumulation account, taking into account any amount that the Trustee otherwise determines to debit from the Member's accumulation account.

4.4 Income Account

- 4.4.1 The Trustee may credit each of the following to the income account of the Fund:
 - (a) Income and profits of the Fund;
 - (b) Adjustment credits made in accordance with clause 4.4.3;
 - (c) The proceeds of an insurance policy which the Trustee decides not to credit to a Member's or beneficiary's accumulation or pension account;
 - (d) A surplus resulting from a valuation under clause 4.6.3;
 - (e) Financial assistance received by the Fund under section 23 of the SIS Act which the Trustee decides not to credit to a Member's or beneficiary's accumulation or pension account; and
 - (f) Any other amount the Trustee thinks it appropriate to credit.
- 4.4.2 The Trustee may debit each of the following to the income account of the Fund:
 - (a) The expenses of the Fund, except those the Trustee debits from a Member's or beneficiary's accumulation or pension account;
 - (b) Tax payable or likely to become payable in respect of contributions, shortfall components, or income and profits of the fund, except tax the Trustee debits from a Member's or beneficiary's accumulation or pension account;
 - (c) Adjustment debits made in accordance with 4.4.3;
 - (d) The cost of an insurance policy which the Trustee decides not to debit from a Member's or beneficiary's accumulation or pension account;
 - (e) A deficiency resulting from a valuation under clause 4.6.3;
 - (f) The amount of a levy, except an amount the Trustee debits from a Member's or beneficiary's accumulation or pension account;
 - (g) Any loss on the disposal of an investment of the fund; and
 - (h) Any other amount the Trustee things appropriate to debit.
- 4.4.3 At the end of each Fund year, the Trustee must determine the Fund earning rate.
- 4.4.4 When determining a Fund earning rate in respect of a period (whether at the end of a Fund year or on an interim basis):
 - (a) The Trustee must allocate amounts from the income account to each accumulation or pension account in proportion to the amount standing to the credit of that account at the beginning of the relevant period;

- (b) The Trustee must make an appropriate adjustment for any amount credited or debited to the account since the beginning of the relevant period; and
- (C) The Trustee may take into account the need for any provision or reserve for future contingencies and, instead of crediting that amount to an accumulation or pension account, credit that amount to the equalisation account or reserve (if permitted by superannuation law).

4.5 Equalisation Account

- 4.5.1 The Trustee may establish an equalisation account which the Trustee may use for any of the following purposes:
 - (a) To give effect to the reserving strategy the Trustee establishes to smooth the investment earnings of the Fund;
 - (b) To increase the Fund earning rate;
 - (c) To pay the expenses of the Fund;
 - (d) To pay tax payable by the Fund;
 - (e) To provide for any contingencies;
 - (f) To provide an amount to or for a Member, former Member, pensioner, beneficiary, including adding to an accumulation or pension account, provided there is no breach of superannuation law; or
 - (g) To do anything else the Trustee decides to do, provided there is no breach of trust or superannuation law.
- 4.5.2 The Trustee may credit the equalisation account with any of the following:
 - (a) The portion the Trustee thinks fit of an amount paid into the Fund as a transfer or roll over payment;
 - (b) An amount transferred from the forfeiture account under clause 11.4;
 - (c) An amount transferred from a pension account under clause 8.3; or
 - (d) Any other amount the Trustee thinks it appropriate to credit.
- 4.5.3 The Trustee may debit the equalisation account with any of the following:
 - (a) An amount necessary to give effect to the purposes set out in clause 4.5.1; or
 - (b) Any other amount the Trustee thinks it appropriate to debit.

4.6 Accounts – General Provisions

- 4.6.1 The Trustee must make provision for the payment of any tax payable in relation to the taxable income of the Fund and must deduct any tax that is payable and that has not already been deducted from the income account or an accumulation or pension account.
- 4.6.2 The Trustee may establish or maintain any other account for or reserve of the Fund that the Trustee thinks necessary or desirable or that is required or permitted by superannuation law. The Trustee may use such accounts or reserves for any purpose permitted by superannuation law and may credit or debit amounts from such accounts or reserves as the Trustee sees fit.

- 4.6.3 The Trustee must value the assets of the Fund at the end of each Fund year, when superannuation law requires it, and when the Trustee thinks it appropriate to do so. The Trustee must also determine whether there is a surplus or deficiency which it is equitable in the Trustee's opinion to transfer to the income account.
- 4.6.4 If the Trustee is required to establish an interim Fund earning rate, clause 4.4.4 applies and the Trustee must do so in accordance with any requirements imposed by superannuation law and on a basis the Trustee believes to be equitable. If the Regulator or superannuation law requires it, the Trustee must inform Members of that basis.
- 4.6.5 The Trustee may only credit or debit accounts established in respect of the Fund in the manner permitted by this Deed provided that superannuation law does not prohibit in any way any such amounts from being so credited or debited.

5. Contributions

5.1 Types of Contributions

- 5.1.1 With the Trustee's consent, a Member may make any contributions to the Fund that the Member decides to. The Trustee and Member may agree that contributions can be paid by deduction from wages or salary.
- 5.1.2 An employer of a Member may make any contributions to the Fund in respect of that Member with the Trustee's and the Member's consent.
- 5.1.3 With the consent of the Trustee and the Member, any other person including:
 - (a) A spouse of that Member;
 - (b) Another Member;
 - (c) Another Trustee of a regulated superannuation fund (including pursuant to a contributions-split requested by the Member's spouse); and
 - (d) Any State, Territory or Federal government (including under the Federal government's co-contribution scheme) may make contributions to the Fund in respect of that Member.

5.2 Making contributions

A contribution to the Fund must be made in the way the Trustee directs. It must be made within the time specified by superannuation law. It may be made in cash, or by the transfer of assets in accordance with superannuation law. The only assets that may be transferred are those that are authorised investments under clause 6.1.

5.3 Failure to contribute

In the absence of an agreement, neither a Member nor his or her employer is under an obligation to make a contribution to the Fund in respect of the Member. A failure to do so does not affect the Member's membership of the Fund.

5.4 Unacceptable contributions

- 5.4.1 The Trustee must not accept any of the following:
 - (a) A contribution that is not permitted by superannuation law;
 - (b) A contribution or shortfall component the acceptance of which would prevent the Fund from qualifying as a complying superannuation Fund; or

- (c) An employer contribution or shortfall component which the regulator lawfully directs the Trustee not to accept.
- 5.4.2 The Trustee may refuse to accept:
 - (a) a contribution that the Trustee has determined not to accept because the Trustee has not been informed of the relevant Member's tax file number; and
 - (b) excess contributions.
- 5.4.3 If excess contributions are made to the Fund by or in respect of a Member, then the Trustee may:
 - (a) release funds to the Member if the Trustee has received a Member release authority; and
 - (b) release funds to the Commissioner of Taxation where the Trustee has received an ATO release authority.
- 5.4.4 If the Trustee becomes aware that a contribution or shortfall component has been accepted in breach of clause 5.4.1 or 5.4.2, the Trustee must refund the amount within any time specified by superannuation law. However, the Trustee may deduct each of the following from that amount:
 - (a) Any amount which an insurer may have charged in respect of any extra cover provided on the basis of the contribution or shortfall charge;
 - (b) Reasonable administration charges; and
 - (c) Any amounts on account of amounts of tax for which the Fund may be liable.
- 5.4.5 The Trustee may reduce the benefits of the Member to those which the Member would have had if the contribution or shortfall component had not been accepted.

5.5 Allocation of contributions

If the Trustee receives a contribution in a month, the Trustee must allocate the contribution to the relevant Member of the Fund:

- 5.5.1 Within 28 days after the end of the month; or
- 5.5.2 If it is not reasonably practicable to allocate the contribution to the relevant Member of the Fund within 28 days after the end of the month within such longer period as is reasonable in the circumstances.

5.6 Reduction of contributions by employer

An Employer who is under an obligation to make contributions in respect of a Member may, with the Trustee's consent, reduce the amount of those contributions to the extent that it becomes required to make contributions in respect of that Member to another Fund of which the Member is also a Member.

5.7 Contributions and tax

- 5.7.1 Either the Trustee or the employer or other appropriate body must deduct any tax that is payable in relation to any contribution or shortfall component before it is credited to the Member's accumulation account.
- 5.7.2 The Trustee must make provision for any surcharge or other amount that is payable under the *Superannuation Contributions Tax (Assessment and Collection) Act* 1997 and related legislation, and must deduct the amount from the relevant contributions.

6. Investment

6.1 Investments - General

- 6.1.1 The Trustee must invest any assets of the Fund that are not required for payment of benefits or other amounts under this Deed. The Trustee must do so in accordance with the current investment strategy or strategies. The following are the types of investment in which the assets may be invested:
 - (a) Investments in which it is permissible to invest trust funds under the law of any jurisdiction in Australia;
 - (b) Securities in any company incorporated anywhere, whether carrying on business in Australia or not;
 - (C) Deposit (whether secured or not) with a bank, friendly society, building society, credit co-operative, Trustee company, or other registered financial institution;
 - (d) Real or personal property, including an improvement to that property;
 - (e) Units (including sub-units) in a unit trust established or situated anywhere in the world) by subscription or purchase (including joint subscription or purchase). Whether the units are fully paid or partly paid, and whether their issue involves a contingent or reserve liability is irrelevant;
 - (f) Futures, options or any other synthetic investment;
 - (g) Hedging, swapping or any similar arrangement, even though it is not linked to any property of the Fund;
 - (h) Deposit (whether secured or not) with, or loan (whether secured or not) to, any person (including an employer) on any terms the Trustee thinks reasonable. The fact that the Trustee has a direct or indirect interest in the deposit or borrowing or may benefit directly or indirectly from it is irrelevant;
 - (i) A policy or annuity with an insurer, whether by proposal or purchase;
 - (j) Limited recourse borrowing or receipts;
 - By way of a limited recourse borrowing arrangement in accordance with clause 13.6; and
 - (I) Any other investment allowed by superannuation law that the Trustee thinks appropriate.
- 6.1.2 The Trustee must not invest in any investment that is not permitted by superannuation law. The Trustee must not make an investment in the form of a loan or other financial assistance to a Member or a relative of a Member.
- 6.1.3 The Trustee must formulate one or more investment strategies for the Fund. The Trustee must inform Members and beneficiaries of the strategies adopted by the Trustee. The Trustee may review and change a strategy at any time. The Trustee must monitor the strategies to ensure that they remain appropriate.
- 6.1.4 The Trustee may sell, transfer or vary any investment at the Trustee's absolute discretion in accordance with this Deed. The Trustee must do so in the interests of Members and beneficiaries. The Trustee must monitor the investments to ensure that they remain appropriate.

6.2 Investment choice

- 6.2.1 The Trustee may decide to allow one or more Members or beneficiaries to choose between investment strategies. If the Trustee does, the Trustee must establish a range of investment strategies, and may designate particular assets for those strategies. The Trustee must provide the Members or beneficiaries with information concerning the strategies and the relevant investment objectives to enable the Member or beneficiary to choose between them on an informed basis. The Trustee must also provide them with information concerning their rights under this Deed.
- 6.2.2 A Member or beneficiary who has been offered investment choice by the Trustee may choose one or more of the strategies prepared by the Trustee by completing any documents the Trustee requires. On having done so, the Member or beneficiary may direct the Trustee to invest any part of the Fund that is held for that person in accordance with those strategies. Any direction must be in accordance with superannuation law.
- 6.2.3 A Member or beneficiary who has directed the Trustee to invest any part of the Fund that is held for that person in accordance with those strategies may not direct the Trustee to invest in any particular investment. However, the Member or beneficiary may request the Trustee to develop an investment specific strategy and to make it available to that Member or beneficiary. The Trustee may accept or reject the request.
- 6.2.4 The Trustee must monitor any strategies adopted by Members or beneficiaries for investment choice to ensure that they remain appropriate for the Members or beneficiaries to whom they are available.
- 6.2.5 If a Member adopts a strategy for investment choice, the Trustee must do each of the following:
 - (a) Establish a sub-account of the income account in respect of that strategy;
 - (b) Credit and debit that sub-account in relation to any amount attributable to that strategy as if it were the income account itself;
 - (c) Allocate earnings (which may be positive or negative) attributable to that strategy to the Member's or beneficiary's accumulation account or pension account in a way that the Trustee thinks equitable; and
 - (d) Determine an earning rate for that sub-account, in the same manner as the Trustee determines a Fund earning rate, in which case clause 4.4.4 applies to that determination.
- 6.2.6 The Trustee may sell, transfer or vary any investment made in accordance with a strategy for investment choice, at the Trustee's absolute discretion in accordance with this Deed. The Trustee must do so in the interests of the relevant Members or beneficiaries. The Trustee must monitor the investments to ensure that they remain appropriate.

7. Benefits - general

7.1 Preserved and non-preserved benefits

- 7.1.1 The Trustee must not pay out to a Member or a dependant of a Member any preserved payment benefit that superannuation law does not allow the Trustee to pay out.
- 7.1.2 The Trustee may pay a Member or, if applicable, a dependant of a Member, a preserved payment benefit in any of the following circumstances:
 - (a) The Member reaches the relevant preservation age and takes a transition to retirement pension in accordance with clause 8;

- (b) The Member retires from gainful employment on or after reaching the relevant preservation age;
- (c) The Member becomes totally and permanently disabled;
- (d) The Member becomes totally and temporarily disabled;
- (e) The Member reaches age 65;
- (f) The Member dies; or
- (g) Any other circumstance allowed by superannuation law.
- 7.1.3 With the Trustee's consent, a Member may withdraw any part of the non-preserved amount in the Member's accumulation account. The Member must apply to the Trustee in writing for the withdrawal in a form acceptable to the Trustee. The Trustee may set a minimum withdrawal amount by notifying the Members of the Fund.
- 7.1.4 A Member's benefit entitlement will vest in accordance with superannuation law. The Trustee must cash or commence to cash a Member's benefit entitlement as soon as practicable after the Member dies. If a lump sum is payable, the Trustee may pay it in several stages: an initial payment and then subsequent payments.

7.2 Payments – general

- 7.2.1 If a Member ceases to be, or is about to cease as, a Member of the Fund, the Trustee may pay an amount that the Trustee thinks appropriate from the equalisation account (if any) into the Member's accumulation account.
- 7.2.2 Where the Trustee is to make a payment because a Member has died (a death benefit), the Trustee may pass on to the recipient of that payment any benefit that would accrue to the Fund if a deduction were allowed under section 295-485 of the *Income Tax Assessment Act* 1997.
- 7.2.3 If a Member or beneficiary requests it, the Trustee may retain any part of a benefit in the Fund. The Trustee may do so until one of the following occurs:
 - (a) The Member or beneficiary decides otherwise;
 - (b) The Member or beneficiary dies;
 - (c) The amount has to be paid under this Deed or superannuation law; or
 - (d) The Trustee decides otherwise.

The payment the Trustee then makes must be the amount standing to the credit of the Member's or beneficiary's accumulation account at that time.

- 7.2.4 If a Member or beneficiary is entitled to a benefit which includes an interest in an insurance policy, the Trustee may assign that policy to the Member or beneficiary, or to any of the dependants of the Member the Trustee thinks fit. The Trustee must debit the value of the policy to the relevant accumulation or pension account. Neither the Trustee nor an employer is liable for any further payment of premiums in relation to the policy.
- 7.2.5 On written request by the Trustee, an applicant, Member or beneficiary must supply the Trustee with information that the Trustee thinks necessary for any purpose. This extends to submitting to a medical examination by a doctor who is acceptable to the Trustee. If an applicant, Member or beneficiary fails to do so, the Trustee may suspend collection of contributions in respect of that person, may withhold benefits from that person, and may impose conditions on the person, as the Trustee thinks fit.

7.2.6 The Trustee may adjust any benefit payable to or in respect of a Member if an applicant, Member or beneficiary has supplied false or misleading information to the Trustee, or has deliberately withheld information from the Trustee, that affects or is likely to affect the Fund or benefits payable to or in respect of that Member.

8. Pensions - general

8.1 Funding and payment of pensions

- 8.1.1 When any benefit becomes payable to a Member under this Deed or in accordance with superannuation law, the Trustee has a discretion to decide whether to pay from any part of the benefit one or more pensions to the Member or to use the benefit payable to acquire one or more annuities in the name of the Member. The pensions or annuities will be in substitution for the relevant part of any lump sum benefit that was payable to the Member for the amounts credited to the Member's pension account as a transfer of a roll over payment under clause 8.3.2.
- 8.1.2 The Trustee must obtain an actuarial certificate in accordance with superannuation law in relation to any pension that the Trustee decides to pay, unless either section 295-390 (or any other provision) of the Tax Act provides otherwise in which case the Trustee has a discretion as to whether to obtain an actuarial certificate.
- 8.1.3 The Trustee may fund a person's pension by purchasing an annuity payable to the Trustee.

8.2 Type of pensions

The relevant Member or beneficiary may choose the type of pension that is to be paid, including a transition to retirement pension. However, the pension must be of a type that is allowed by superannuation law or is acceptable to the Regulator. It may include a pension wholly determined by reference to policies of life assurance purchased or obtained by the Trustee of a regulated superannuation fund solely for the purposes of providing benefits to Members of that fund. The pension must be paid in accordance with the requirements of the superannuation law.

8.3 Pension account

- 8.3.1 If the Trustee decides to pay a pension to a person in accordance with this Deed, the Trustee must establish a pension account in the name of that person.
- 8.3.2 The Trustee may credit each of the following amounts to the person's pension account subject to superannuation law:
 - (a) The amount the Trustee believes necessary to fund the pension;
 - (b) The amount paid into the Fund in respect of the pensioner as a transfer or roll over payment which the Trustee thinks it appropriate to credit to that account;
 - (c) Earnings of the Fund which the Trustee thinks it appropriate to credit to that account;
 - (d) A shortfall component paid in respect of the pensioner;
 - (e) Contributions lawfully paid in respect of the relevant Member;
 - (f) Adjustment credits made in accordance with clause 4.4.3;
 - (g) The proceeds of an annuity or insurance policy effected by the Trustee in respect of the pensioner which the Trustee thinks it appropriate to credit to the account;
 - (h) Financial assistance under section 23 of the SIS Act which the Trustee thinks it appropriate to credit to the account; and

- (i) Any other amount the Trustee thinks it appropriate to credit to the account.
- 8.3.3 The Trustee may debit each of the following amounts to the person's pension account subject to superannuation law:
 - (a) The proportion that the Trustee thinks appropriate of the expenses of the fund;
 - (b) The proportion that the Trustee thinks equitable of any negative earnings of the Fund determined in accordance with clauses 4.4.3, 6.2.5 or 8.4.1;
 - (C) The proportion of the loss on the disposal of investments of the Fund that the Trustee thinks equitable;
 - (d) Amounts transferred from the Fund in respect of the pensioner as a transfer of a roll over payment which the Trustee thinks it appropriate to debit to the account;
 - (e) Payments made to or in respect of the pensioner or a reversionary beneficiary under this Deed;
 - (f) The cost of an insurance policy or annuity effected by the Trustee in respect of the pensioner which are not debited from the Member's accumulation account;
 - (g) The proportion of any tax payable in respect of the pension account, or the earnings of the Fund that are credited to the pensioner's account or which arise from a roll over payment that the Trustee thinks equitable;
 - (h) The proportion of an amount paid in respect of an indemnity to the Trustee or other person under this Deed that the Trustee thinks equitable;
 - (i) The amount of a levy that the Trustee thinks equitable;
 - (i) An amount transferred to the accumulation account of a beneficiary; and
 - (k) Any other amount that the trustee thinks it appropriate to debit from the account.

8.4 Pensions – general

- 8.4.1 In determining the amount standing to the credit of an accumulation account at the time a benefit or pension is calculated or becomes payable, the Trustee must make an adjustment to the account that the Trustee thinks equitable on the basis of the Interim Fund Earning Rate determined by the Trustee as at that date. Clause 4.4.4 applies to that determination and that determination must be made in respect of the period from the beginning of the current Fund year to the relevant date. The income account must be credited or debited accordingly.
- 8.4.2 The Trustee may segregate from other assets those assets which are to fund the pension of a person under this Deed. The Trustee must value those assets at least annually. If they are insufficient or more than sufficient to fund the pension, the Trustee must do anything that superannuation law requires. The Trustee must obtain any certificate of adequacy that the Trustee considers necessary in respect of those assets in order to comply with the *Tax Act* or superannuation law.
- 8.4.3 On the death of a pensioner being paid a pension, the Trustee must, subject to Superannuation Law:
 - (a) act in accordance with the terms on which the relevant pension is paid, including as to payment of the pension to a Reversionary Beneficiary; and
 - (b) then if there is no Reversionary Beneficiary, or if there is any residue in the Pension Account for any reason, pay that residue as a death benefit in accordance with clauses 9 to 11 of this Deed.

8.5 Trustee's general right to commute pensions

- 8.5.1 On written request by a pensioner, or in accordance with superannuation law or this Deed, the Trustee may commute any part of a pension to a lump sum, and pay it to the relevant person or his or her legal personal representative.
- 8.5.2 The commutation must be allowed by, and be in accordance with, superannuation law.
- 8.5.3 If the Trustee commutes only part of a pension to a lump sum, the Trustee must then adjust the amount of the pension payable as required by superannuation law.

8.6 Qualification of pensions as asset test exempt income streams

The Trustee may decide that a pension should qualify as an asset test exempt income stream (as that term is defined by the *Social Security Act* 1991). If the Trustee so decides:

- 8.6.1 The superannuation law prevails over the terms of this Deed to the extent of any inconsistency;
- 8.6.2 This Deed is deemed to contain any provision that is required by superannuation law; and
- 8.6.3 This Deed is deemed not to contain any provision that is required to be excluded by superannuation law.

9. Death, disability and retirement benefits

9.1 Death benefit payments

The Trustee must pay the death benefit of a current Member of the Fund. The Trustee can do that under:

- 9.1.1 a death benefit agreement;
- 9.1.2 a binding death benefit notice; or
- 9.1.3 a non-binding death benefit notice.

9.2 Death benefit

In the ways set out in this clause 9, the Trustee must pay the full amount standing to the credit of the accumulation account, and any pension account residue referred to in clause 8.4.3, either as a lump sum, or as one or more pensions or annuities, or both.

9.3 Death benefit agreement payment arrangements

- 9.3.1 On the death of a Member or beneficiary who has a death benefit agreement:
 - (a) the death benefit agreement prevails over clause 9.4 and over any binding death benefit notice or non-binding nomination form;
 - (b) the Trustee must pay, or apply, the relevant benefit in accordance with the rules set out in the death benefit agreement; and
 - (c) clause 10 of this Deed applies to the payment of the relevant benefit.
- 9.3.2 A death benefit agreement need be executed only by the Trustee and the relevant Member or beneficiary. On execution, the terms of any death benefit agreement form part of the Deed. They are to be read together with this Deed and in accordance with the following rules:

- (b) if there is a death benefit agreement, then any binding death benefit notice is to be treated as not in effect for the purposes of this Deed and of regulation 6.17A(4) of the SIS Regulations (but see also the next clause which can overrule this clause);
- (C) if there is any inconsistency between the death benefit agreement and the remaining provisions of this Deed, then the terms of the Death benefit agreement prevail to the extent of that inconsistency except that clause 2.3 of this Deed prevails over the agreement; and
- (d) if part of the death benefit agreement is invalid because it directs the Trustee to pay part, or all, of the benefits to a person to whom those benefits may not be paid in accordance with superannuation law (disallowed benefits) then:
 - (i) clause 9.3.1(b) does not apply in respect of the disallowed benefits;
 - (ii) clauses 9.3.1(a), and 9.3.2 (a) to 9.3.2 (c) apply to any part of the death benefit agreement which remains valid (and to the payment of death benefits other than disallowed benefits); and
 - (iii) clauses 9.3.2 (a) to 9.3.2 (c) apply for the purpose of determining the disallowed benefits, and the disallowed benefits must be paid in accordance with the remainder of this clause 9.

9.4 Binding Death Benefit Notice Payment Arrangements

After the death of a Member or Beneficiary who has given the Trustee a Binding Death Benefit Notice, the Trustee must comply with that notice subject to clauses 9.2 and 9.3.

9.5 Non-Binding Death Benefit Notice Payment Arrangements

If after the death of a Member or Beneficiary, not all Death Benefits have been paid or applied in accordance with the Death Benefit Agreement or Binding Death Benefit Notice, then the Trustee must pay or apply the relevant benefit in a way that the Trustee thinks fit in accordance with the following Rules:

- 9.5.1 If the Member or Beneficiary has left dependants, then the Trustee must pay or apply the benefit to or for the benefit of anyone or more of the dependants of the Member of Beneficiary a legal person or personal representatives of the Member of Beneficiary. The Trustee may do so in any proportions the Trustee thinks fit and may take into account the Member's wishes contained in a non-binding nomination form.
- 9.5.2 If the Member or Beneficiary has not left any dependants but does have a legal personal representative, then the Trustee must pay the benefit to the legal personal representatives of the Member of Beneficiary.
- 9.5.3 If the Member of Beneficiary has not left any dependants and has no legal personal representative, then the Trustee may pay or apply the benefit to or for the benefit of any individual at the Trustee's discretion. The Trustee may do so in any proportions the Trustee thinks fit.
- 9.5.4 If the Trustee has not paid or applied the benefit to or for the benefit of any person under the proceeding sub-clauses 9.5.1, 9.5.2 and 9.5.3, then the Trustee must treat the benefit as a forfeited benefit entitlement.

9.6 Death of Member of former Member

If a Member of former Member who has become entitled to a lump sum benefit dies before the payment is made, then the Trustee must pay the amount in accordance with clauses 9.2 to 9.5.

9.7 Discharge of Trustee

The receipt by a dependant, legal personal representative, relative or other person of any part of a benefit under either of the previous clauses 9.2 to 9.6 discharges the Trustee from liability in relation to it. The Trustee is not responsible for seeing to its application.

9.8 Total and permanent disablement benefit

The Trustee must pay a benefit to a Member whom the Trustee believes to be totally and permanently disabled unless requested otherwise by the Member. The benefit may be either of the following:

- 9.8.1 A lump sum equal to the full amount standing to the credit of the accumulation account or pension account of the Member; or
- 9.8.2 One or more pensions or annuities representing that amount.

9.9 Temporary total disablement benefit

- 9.9.1 The Trustee must pay a benefit to a Member whom the Trustee believes to be temporarily totally disabled unless requested otherwise by the Member. The benefit must be in the form of a pension or annuity that represent the following amounts:
 - (a) In the case where the Trustee is entitled to a benefit under an insurance policy in relation to the Member's temporary total disablement, the amount payable to the Trustee; or
 - (b) In any other case, the amount decided by the Trustee, provided it does not reduce the minimum withdrawal benefit of the Member under superannuation law.

The Member is not entitled to commute any part of this benefit.

- 9.9.2 The Trustee must cease paying the benefit for temporary total disablement:
 - (a) In a case where the Trustee is entitled to benefit under an insurance policy in relation to the Member's temporary total disablement, when the Trustee ceases to be entitled to that benefit; or
 - (b) In any other case, when the Member ceases to be temporarily totally disabled, or reaches normal retirement age, or becomes entitled to another benefit under this Deed or requests that the benefit ceases to be paid.
- 9.9.3 The Trustee must pay the benefit in respect of temporary total disablement in the following way:
 - (a) In a case where the Trustee is entitled to benefit under an insurance policy in relation to the Member's temporary total disablement, in the way the benefit is paid by the insurer; or
 - (b) In any other case, in the way the Trustee decides.
- 9.9.4 A Member may suspend his or her contributions during a period while he or she is receiving a benefit in relation to temporary total disablement.
- 9.9.5 A Member does not cease being a Member because he or she is receiving a benefit in respect of temporary total disablement.

9.10 Retirement benefits

- 9.10.1 The Trustee may pay a Member the retirement benefit at the Member's request if either of the following applies:
 - (a) The Member retires from employment with their employer on or after reaching normal retirement age; or
 - (b) The Member becomes entitled under superannuation law to the payment of a benefit despite still being employed.

The Trustee must pay the benefit in any form permitted by superannuation law, including in the form of a lump sum representing the amount standing to the credit of the Member's accumulation account or pension account. However, the Trustee may elect to use part or all of that amount, instead, to purchase one or more pensions or annuities decided on in consultation with the Member. The Trustee must immediately inform Members of the election.

- 9.10.2 On request by a Member, the Trustee must pay a benefit to that Member in each of the following cases:
 - (a) The Member ceased to be employed before normal retirement age, but has reached the relevant preservation age;
 - (b) The Member retired from an arrangement under which the Member was gainfully employed and has reached 60 or another age prescribed by superannuation law; or
 - (c) In any other case as permitted by superannuation law.

The Trustee must pay the benefit in any form permitted by superannuation law, including in the form of a lump sum representing the amount standing to the credit of the Member's accumulation account or pension account. However, the Trustee may elect to use part or all of that amount, instead, to purchase one or more pensions or annuities decided on in consultation with the Member. The Trustee must immediately inform Members of the election.

10. Payment of benefit

10.1 Notice of payments and claims

- 10.1.1 The Trustee may give notice that a benefit is payable to the following persons:
 - (a) If the benefit is payable to a Member, to that Member;
 - (b) If the benefit is payable on the death of a Member, to the nominated beneficiary, the reversionary beneficiary, the legal personal representatives of the Member, known dependants of the Member and any other person the Trustee reasonably believes may have an entitlement or interest in the benefit; or
 - (C) In any other case, any persons the Trustee reasonably believes may have an entitlement or interest in the benefit.
- 10.1.2 The Trustee may give a person written notice of the time within which that person may claim an entitlement to the benefit and of how to make that claim. If the person satisfies the Trustee that he or she is entitled to a benefit, the Trustee must notify any persons to whom a notice was required to be sent under clause 10.1.1 to enable them to object to a payment to that person. If no objection is received or the specified period for objecting has passed, the Trustee must pay the relevant part of the benefit to that person.

- 10.1.3 If a person makes a claim out of time to an entitlement to a benefit, the Trustee is not bound to make any payment to that person.
- 10.1.4 The Trustee must give the Regulator a statement of any unclaimed benefits and must pay them to the Regulator as required by superannuation law.

10.2 Payments – general

- 10.2.1 Either the Trustee or an insurer or other appropriate body must deduct any tax that is payable in relation to a benefit before that benefit is paid.
- 10.2.2 The Trustee may send a benefit to the postal address that the person entitled to it has last notified to the Trustee, or to the bank account into which that person has asked the benefit to be paid, or to some other place the Trustee decides on.
- 10.2.3 A person to whom a benefit becomes payable must notify the Trustee of his or her full residential address, and of any change in that address. He or she must also notify the Trustee of a bank account into which he or she asks the benefit to be paid.
- 10.2.4 On request by the Trustee, a person to whom a benefit is paid must give the Trustee a receipt and release for the payment in the form required by the Trustee.

10.3 Person under legal disability

- 10.3.1 If a person to whom the Trustee is to pay any part of a benefit is under a legal disability, or the Trustee believes that it would be in that person's best interests for the Trustee not to make the payment to that person, the Trustee may make the payment in any of the following ways as the Trustee thinks fit:
 - (a) To or for the maintenance, education, advancement, support or benefit of the person on any conditions; or
 - (b) To, and for the benefit of, another person who appears to the Trustee to be any of the following: the Trustee, spouse, child, parent or guardian of the person, or a person having custody of that person.
- 10.3.2 The receipt by a person of a payment in accordance with clause 10.3.1 discharges the Trustee from liability in relation to it. The Trustee is not responsible for seeing to its application.

10.4 Transfer of assets

With the consent of a Member or beneficiary to whom a benefit is payable, the Trustee may, instead of paying or transferring cash, transfer investments of equivalent value to the Member or beneficiary or to the Trustee of the relevant approved benefit arrangement.

11. Forfeiture of benefit entitlements

Note: Forfeiture accounts are now generally prohibited. Maddocks recommends that you seek professional advice before establishing such an account.

11.1 Forfeiture account

The Trustee may establish or maintain a forfeiture account into which the Trustee must pay any amount forfeited under this Deed. Money held in that account does not form part of an accumulation account or pension account. The Trustee must credit any income from that money to the forfeiture account.

11.2 Circumstances of forfeiture

- 11.2.1 All benefit entitlements of a person are forfeited in each of the events in clauses (a) to (f) unless the Trustee has determined otherwise within six months after the relevant event. The Trustee's determination has effect from the date specified by the Trustee which may be a date before the date of the event:
 - (a) The person assigns or charges, or attempts to assign or charge a benefit entitlement, except in accordance with superannuation law;
 - (b) The person's interest in a benefit entitlement becomes payable to or vested in another person or a government or public authority;
 - (c) The person is or becomes insolvent or has committed or commits an act of bankruptcy;
 - (d) The person is unable personally to receive or enjoy any part of the entitlement;
 - (e) In the Trustee's opinion, the person is incapable of managing his or her affairs; or
 - (f) In the Trustee's opinion, the person is guilty of fraud or dishonesty.
- 11.2.2 This clause does not apply to the extent that it would be made ineffective by the *Bankruptcy Act* 1966 or superannuation law.

11.3 Forfeiture of residue

A person forfeits the residue in an accumulation account or pension account if the Trustee is satisfied that the person has been paid all benefits that he or she is entitled to be paid under this Deed.

11.4 Application of forfeiture account

The Trustee may pay or apply forfeited money held in the forfeiture account in any one or more of the following ways in accordance with superannuation law:

- 11.4.1 To or for the benefit of the relevant person or the dependants of the relevant Member in any proportions the Trustee decides on;
- 11.4.2 To the Trustee of the relevant Member's estate;
- 11.4.3 To or for the benefit of other Members or their dependants who have rights to receive benefits under this Deed;
- 11.4.4 To provide additional benefits to other Members or their dependants in accordance with superannuation law;
- 11.4.5 To the equalisation account (if any);
- 11.4.6 To any employees of the Member or former Member the Trustee thinks appropriate; or
- 11.4.7 To any other person or entity the Regulator approves in writing.

11.5 Limit in relation to payments to Member or dependants

The Trustee must not make a payment under clause 11.4 to a Member who is still being employed by an employer, except for the purpose of relieving the hardship of that Member or his or her dependants.

11.6 Possible adjustment to entitlements

If the event that gave rise to forfeiture of an entitlement in respect of a Member ceases to affect that Member, the Trustee may re-establish any rights in the Member that the Trustee thinks fit. They must not be greater than they were before the forfeiture.

12. Provisions relating to the *Family Law Act*

12.1 Payment splits

- 12.1.1 If the Trustee receives a splitting agreement or court order under Part VIIIB of the Family Law Act, then provided the agreement or court order has been properly served and subject to superannuation law, the Trustee may:
 - (a) Vary the relevant Member's benefit or benefit entitlement on such bases (including by commutation of any pension having regard to the advice of an actuary) and at any time the Trustee determines from time to time, to the extent permitted by superannuation law; and
 - (b) Make a payment to the non-Member spouse or a transfer in respect of the non-Member spouse in accordance with clause 12.3.
- 12.1.2 The Trustee may as it determines from time to time subject to superannuation law, make rules dealing with:
 - (a) The valuation of a non-Member spouse's benefit or benefit entitlement (including any adjustments);
 - (b) The timing of the calculation of the non-Member spouse's benefit or benefit entitlement; or
 - (c) Other matters relating to the payment split or the non-Member spouse's benefit or benefit entitlement.
- 12.1.3 If the Trustee is required by superannuation law or considers that it is appropriate to defer giving effect to a payment split, then provided the splitting agreement has been served properly, the Trustee must:
 - (a) Record the existence of the agreement or court order; and
 - (b) Keep a record of the non-Member spouse's benefit or benefit entitlement on such basis (including a notional basis) and in such manner as the Trustee determines from time to time subject to superannuation law.

12.2 Flagging agreements

- 12.2.1 If the Trustee receives a flagging agreement or court order under Part VIIIB of the Family Law Act, then provided the agreement or court order has been properly served, the Trustee must:
 - (a) Record the existence of the agreement or court order; and
 - (b) Defer payment of the benefit to or in respect of the relevant Member until the agreement or court order is lifted.

12.3 Transfer of non-Member spouse interests

- 12.3.1 If the Trustee receives a splitting agreement or court order under Part VIIIB of the Family Law Act, the agreement or court order has been validly served, then if any amount becomes payable in respect of the non-Member spouse under that agreement or order:
 - (a) The Trustee must pay that amount to the non-Member spouse if the non-Member asks for that payment in writing; or
 - (b) The Trustee must transfer that amount to another fund (including an eligible rollover fund) in respect of that non-Member spouse if the non-Member asks for that transfer in writing.
- 12.3.2 Any payment amount under this clause must be in accordance with superannuation law. The receipt by the non-Member spouse or the Trustee of that other fund will sufficiently discharge the Trustee of its liability in respect of that non-Member spouse.

12.4 Refusal to admit as Member

Provided that the Trustee acts in accordance with superannuation law, the Trustee may refuse to admit a non-Member spouse as a Member of the Fund.

13. Trustee's powers

13.1 Powers and discretion

- 13.1.1 The Trustee has all the powers in relation to the assets of the Fund that the Trustee would have if the Trustee were the legal and beneficial owner of those assets. It also has all the powers that a Trustee has at law and the powers specifically conferred on the Trustee by this Deed.
- 13.1.2 The Trustee has an absolute discretion in relation to exercising or not exercising any power under this Deed or at law, and in relation to the way in which any power is exercised. The Trustee's decision on such a matter is final and binding.

13.2 Delegation of power and directions

- 13.2.1 The Trustee may delegate to another person, including one or more Trustees or one or more directors of the Trustee, any power or duty on any terms the Trustee thinks fit. The Trustee may alter or revoke any delegation.
- 13.2.2 The Trustee is not subject to direction in exercising any power under this Deed or at law, except to the extent indicated under superannuation law.

13.3 Specific powers

- 13.3.1 To exclude any possible doubt, the Trustee has the power to do any of the following to the extent allowed by superannuation law:
 - (a) To borrow money, on security or not;
 - (b) To underwrite or sub-underwrite risks, contingencies or liabilities under a superannuation arrangement conducted by an employer under an agreement for the transfer of employees to the Fund;
 - (c) To indemnify a person;
 - (d) To open and operate bank accounts in the usual way, and to draw, make, accept, endorse, discount, execute, issue or otherwise deal with all forms of negotiable or

transferable instruments and to enter into any bill facilities or other form of banking facilities; and

(e) To do anything the Trustee considers necessary or desirable in connection with performing its obligations under this Deed.

13.4 Limit on borrowing

The Trustee must not (except as provided by this deed in clause 13.6 and superannuation law):

- 13.4.1 borrow money; or
- 13.4.2 maintain an existing borrowing of money.

13.5 Trustee may grant security over asset

The Trustee may, to the extent allowed by superannuation law, mortgage, pledge, charge, assign or otherwise provide as security, any asset of the Fund for the purpose of the Trustee borrowing or maintaining a borrowing of money including (without limitation) for the purpose of a "limited recourse borrowing arrangement" referred to clause 13.6.

Note: there are strict requirements which must be met for a borrowing, any associated mortgaging or charging of assets, to be lawful (see part 7 of the SIS Act). A breach of those requirements is a strict liability offence (see Part 7 of the SIS Act). It is recommended that you seek professional advice before entering into any arrangements under which the Fund borrows money or mortgages or charges its assets.

13.6 When borrowing is allowed (including "limited recourse borrowing arrangements")

- 13.6.1 The Trustee may borrow or maintain a borrowing of money in any one or more of the following cases:
 - (a) to enable the Trustee to pay a surcharge or advance instalment which the Trustee is required to pay under the *Superannuation Contributions Tax (Assessment and Collection)* Act 1997 – as long as the borrowing complies with section 67(2A) of the SIS Act;
 - (b) to enable the Trustee to settle a transaction to acquire any one or more of the securities listed in section 67(3)(a) of the SIS Act – as long as the borrowing complies with all of the requirements of section 67(3) of the SIS Act;
 - (c) under an arrangement (a "limited recourse borrowing arrangement") which the Trustee enters, or has entered into, in which the money borrowed is, or has been, used to acquire an asset that superannuation law allows the Trustee to acquire – as long as the borrowing complies with Part 7 of the SIS Act.
- 13.6.2 Clause 13.6.1 does not limit the circumstances in which the Trustee may borrow or maintain a borrowing of money.

Note: there are strict requirements which must be met for a borrowing, any associated mortgaging or charging of assets, to be lawful (see part 7 of the SIS Act). A breach of those requirements is a strict liability offence (see Part 7 of the SIS Act). It is recommended that you seek professional advice before entering into any arrangements under which the Fund borrows money or mortgages or charges its assets.

13.7 Insurance

- 13.7.1 The Trustee may arrange one or more insurance policies with one or more insurers to secure the benefit of a Member. A policy may be a group policy or an individual policy.
- 13.7.2 The Trustee is not bound to arrange one or more insurance policies, except where the Trustee has informed the Member or beneficiary that the Trustee will arrange a policy of a

specified type and amount and the Member or beneficiary has not asked the Trustee in writing not to do so, or has withdrawn his or her request for the Trustee to arrange that policy. Even so, the Trustee is not bound to arrange a policy that the Trustee is unable to arrange.

13.7.3 If an insurer will only insure a Member or beneficiary on conditions that are inconsistent with the conditions in respect of a benefit payable in respect of the Member or beneficiary, the Trustee may impose the policy conditions on that benefit despite the conditions stated in this Deed.

13.8 Powers – general

- 13.8.1 The Trustee may exercise any power under this Deed or at law despite the fact that the Trustee has a direct or indirect interest in the exercise of that power, or may benefit directly or indirectly from its exercise.
- 13.8.2 A Trustee and any director of the Trustee must disclose a conflict of interests of the type described in clause 13.8.1 in accordance with superannuation law.

13.9 Benefits transfers

- 13.9.1 On written request by a Member or beneficiary, the Trustee may transfer to the Trustee of an approved benefit arrangement any part of the amount in the Fund that represents the Member's or beneficiary's benefit or benefit entitlement (including any amount in a pension account). The Trustee may only do so if the following conditions are met:
 - (a) The Member or beneficiary is eligible to join or has joined the arrangement;
 - (b) The Trustee is satisfied that the transfer complies with superannuation law; and
 - (c) The amount the Trustee transfers must not exceed the amount in the Member's or beneficiary's accumulation account, except to the extent of any amount that the Trustee decides to add to that account from the equalisation account (if any) under clause 4.5.
- 13.9.2 The Member or beneficiary must complete and execute any documents required by the Tax Act for the transfer to be completed as a roll over payment. A receipt from the approved benefit arrangement discharges the Trustee from all liability in respect of the amount transferred. The Trustee is not responsible for seeing to the application of that amount by the approved benefit arrangement. On completion of the transfer, the Member or beneficiary (and anyone entitled to claim in any way in respect of that person) ceases to have any rights against the Trustee or the Fund in respect of the relevant amount.
- 13.9.3 The Trustee may transfer to the Trustee of an approved benefit arrangement that is a successor fund to the Fund under superannuation law any part of the amount in the Fund that represents a benefit entitlement. The consent of the Member or beneficiary is not required. Nor is it necessary that the Member already be a Member of the successor Fund.
- 13.9.4 In accordance with superannuation law, the Trustee may transfer to an eligible roll over fund any part of the amount in the fund that represents a Member's or beneficiary's benefit entitlement. The Trustee must do so if superannuation law requires it.
- 13.9.5 With the consent of a Member or beneficiary to whom or in respect of whom a transfer is to be made under this clause 13.9, the Trustee may, instead of paying or transferring cash, transfer investments of equivalent value to the Member or beneficiary or to the Trustee of the relevant approved benefit arrangement.
- 13.9.6 The Trustee may take over or acquire by transfer from an approved benefit arrangement any part of the assets of that arrangement that represent the interest of a participant in that arrangement who has become or is to become a Member or beneficiary of the Fund. The Trustee will hold the amount on trust for that person in the relevant accumulation or pension account. The person will have rights in respect of that amount that are equivalent to the

rights he or she had under the approved benefit arrangement. The Trustee may decide that the person is to be treated as having been a Member of the Fund from the time he or she became a Member of the approved benefit arrangement.

14. Fund Administration

14.1 Dealing with money received

The Trustee must ensure that any money received by the Fund is dealt with as soon as practicable in one of the following ways:

- 14.1.1 Deposited to the credit of the Fund in an account kept with a bank, friendly society, building society, or other similar body chosen by the Trustee or otherwise invested in accordance with clause 6;
- 14.1.2 Paid to the credit of an insurer for the payment of premiums in relation to a policy of insurance effected by the Trustee for the purposes of the Fund; or
- 14.1.3 Paid into the trust account of a lawyer, accountant or investment manager appointed in accordance with this Deed.

14.2 Effect of receipts

A receipt given by the Trustee or the secretary of the Fund or another person authorised by the Trustee in writing to issue receipts is a sufficient discharge to the person by whom money is paid to the Fund.

14.3 Employers to provide information to Trustee

On written request by the Trustee, an employer must give the Trustee any information which it has or can obtain that is, in the Trustee's opinion, necessary or desirable for managing and administering the Fund. The Trustee may act on that information and is not required to verify it.

14.4 Compliance

The Trustee must comply with superannuation law and with any directions of the Regulator in relation to the Fund.

14.5 Trustee may not charge fees

The Trustee must not charge any fees in relation to acting as Trustee under this Deed or performing any services in respect of the Fund.

14.6 Trustee entitled to be reimbursed for expenses

The Trustee is entitled to be reimbursed from the Fund for all expenses, taxes, levies, charges, fees and other amounts necessarily or reasonably incurred in acting as Trustee under this Deed.

14.7 Trustee to keep records and accounts

The Trustee must keep proper records and accounts of all money received by the Fund and paid out by it, including adequate details of all dealings by the Fund in connection with that money.

14.8 Trustee to collect money owing to the Fund

The Trustee must ensure that money owing to the Fund is collected promptly and dealt with in accordance with this Deed.

14.9 Trustee to keep records, accounts, books etc

The Trustee must ensure that all records, books, accounts, minutes, reports and other documents are maintained and kept safe in accordance with superannuation law for the period required by that law.

14.10 Documents to be prepared

The Trustee must ensure that each of the following is prepared in respect of the Fund in accordance with superannuation law:

- 14.10.1 A statement of its financial position;
- 14.10.2 An operating statement; and
- 14.10.3 Any other account or statement required by superannuation law.

14.11 Annual return

The Trustee must ensure that an annual return and any other documents required under superannuation law are prepared and lodged with the Regulator in accordance with that law.

14.12 Audit

The Trustee must arrange for the books, accounts and records of the Fund to be audited annually or as required by superannuation law by an auditor qualified in accordance with superannuation law.

14.13 Disclosure requirements

The Trustee must ensure that information and documents are provided to each of the following persons in accordance with the requirements of superannuation law:

- 14.13.1 Employers;
- 14.13.2 The Regulator;
- 14.13.3 The actuary (if one is appointed);
- 14.13.4 The auditor; and
- 14.13.5 Any other person.

14.14 Availability of books and records

The Trustee must ensure that the books of the Fund and information relating to it are available for inspection and copying, and that access is provided to premises where the books and information are available to be inspected and copied, in accordance with superannuation law.

14.15 Availability of Deed and documents

The Trustee must ensure that this Deed and any other documents (or copies of the Deed and documents) are made available for inspection by a Member, or by a beneficiary on the beneficiary's request, as required by superannuation law. It is sufficient if they are available for inspection at the place of business of a Trustee.

14.16 Appointment of auditor

The Trustee may appoint a suitably qualified person as auditor of the Fund.

14.17 Appointment of actuary

The Trustee may appoint as actuary of the Fund:

- 14.17.1 An actuary who is a Fellow of the Institute of Actuaries of Australia;
- 14.17.2 A Member of a firm or company of which at least one Member or director is a Fellow of the Institute of Actuaries of Australia; or
- 14.17.3 An auditor who is appropriately qualified and is independent according to criteria specified by superannuation law.

14.18 Appointment of administration manager, investment manager, custodian

The Trustee may appoint one or more suitably qualified persons to act, in relation to the Fund or a specified part of the Fund, an investment manager, administration manager and, or alternatively, a custodian.

14.19 Superannuation law to be observed

Any appointment by the Trustee must be in accordance with superannuation law.

14.20 Trustee may remove person from office

The Trustee may remove from office a person the Trustee has appointed to an office.

14.21 Trustee not bound by advice

Except to the extent required by superannuation law, the Trustee is not bound to follow the advice of a person the Trustee has appointed.

14.22 Liability of the Trustee is limited

Where the Trustees are individuals, to the extent allowed by superannuation law, neither the Trustee nor an employee of the Trustee is liable for anything done or not done in connection with acting as Trustee, unless at least one of the following applies:

- 14.22.1 The Trustee failed to act honestly;
- 14.22.2 The Trustee intentionally or recklessly failed to exercise the degree of care required; or
- 14.22.3 The Trustee incurred a monetary penalty under a civil penalty order made in accordance with superannuation law.

14.23 Liability of the Trustee is limited

Where the Trustee is a constitution corporation, to the extent allowed by superannuation law, neither the Trustee nor any of its directors, officers or employees is liable for anything done or not done in connection with acting as Trustee, unless at least one of the following applies:

- 14.23.1 The person fails to act honestly;
- 14.23.2 The person intentionally or recklessly fails to exercise the degree of care and diligence the person is required to exercise; or
- 14.23.3 The person incurs a monetary penalty under a civil penalty order made in accordance with superannuation law.

14.24 Indemnity

To the extent allowed by superannuation law, the Trustee (and, if the Trustee is a constitutional corporation then each of its directors and its officers and employees) is entitled to an indemnity from the Fund in all cases where the person is not liable under the preceding clause. The Trustee has a lien on the assets of the Fund for this purpose.

14.25 Other persons who may act

- 14.25.1 Subject to superannuation law, the Trustee may appoint the following persons to act as a Trustee or director of the Trustee of the Fund:
 - (a) The legal personal representative of a deceased Member, from the date of the Member's death until the Member's death benefits begin to be paid;
 - (b) The legal personal representative of a Member, while he or she holds an enduring power of attorney in respect of the Member or while the Member is under a legal disability;
 - (c) Where the Trustees are individuals, the legal personal representative, parent or guardian of a Member who is a minor; or
 - (d) Any other person if the superannuation law allows that person to be a Trustee or director of the Trustee and the Fund would remain a self-managed superannuation fund.
- 14.25.2 If there is no person willing and able to act as Trustee, including on account of the death of all Members, the legal personal representative of the last surviving Member may make more appointments under clause 14.25.1.

14.26 Continuity of office

When a person ceases to be a Trustee or becomes a Trustee, any other person acting as Trustee must do everything necessary to vest the Fund in the new or remaining Trustees and must deliver all records and other books to the new or remaining Trustees.

14.27 Appointment of Trustee

- 14.27.1 The Trustee will determine who acts as Trustee in accordance with this Deed and superannuation law for the Fund to continue as a self-managed superannuation fund and will take the necessary steps to appoint or remove the persons or body to or from the office of Trustee. The Trustee may accept the Trustee's resignation in writing for this purpose.
- 14.27.2 The appointment or removal of a Trustee must be in writing and must immediately be advised to any other Trustee.
- 14.27.3 Where the Trustee is unable or unwilling to determine who will act as Trustee then the majority of Members of the Fund will determine who will act as Trustee. If there are no Members in the Fund, the former Members of the Fund (or their legal personal representatives) will determine who acts as Trustee of the Fund.

15. Miscellaneous

15.1 Winding-up

- 15.1.1 The Trustee may elect to wind up the Fund on a specified date in the following cases:
 - (a) The Trustee decides to wind up the Fund; or

(b) There are no longer any Members of the Fund.

The Trustee must elect to wind up the Fund on a specified date if the Regulator requires the Fund to be wound up.

- 15.1.2 After deducting from the assets of the Fund the costs of administering and winding up the Fund, the Trustee must pay the benefits in the following order to the extent that the assets of the Fund are sufficient to do so:
 - (a) Benefits to which Members, former Members or their dependants are entitled but which they have not been paid on the day before the termination date; and
 - (b) Additional benefits to Members, former Members or their dependants as the Trustee thinks appropriate.

15.2 Legal rights of Member not affected by this Deed

Nothing in this Deed affects any right a person may have to claim compensation or damages at common law or under statute.

15.3 Variation

- 15.3.1 The Trustee may vary this Deed either prospectively or retrospectively. The Trustee may do so by written resolution or Deed. If superannuation law requires it, the Trustee must promptly give a certified copy of the resolution or a copy of the Deed to the Regulator.
- 15.3.2 The Trustee does not have power to vary this Deed so as to do either of the following:
 - (a) Adversely alter the rights of a Member to accrued benefits or the amount of those accrued benefits that arise before the variation is effected; or
 - (b) Reduce the amount of any other entitlement that is or may become payable in relation to a time before the date of the variation.
- 15.3.3 However, clause 15.3.2 does not apply if the reduction is necessary to enable the Fund to comply with superannuation law or if each affected Member, or the Regulator, consents in writing to the reduction.
- 15.3.4 The Trustee also does not have power to vary this Deed in a way that would have either of the following effects:
 - (a) Unless the Trustee is a corporation, altering the purpose of the Fund so that it is no longer solely or primarily the provision of old age pensions under superannuation law; or
 - (b) Unless the sole or primary purpose of the fund is to provide old age pensions to Members, allowing any person except a corporation to be appointed Trustee of the Fund.
- 15.3.5 If superannuation law requires it, the Trustee must inform Members and beneficiaries in writing of the nature and purpose of the variation and its effect on their entitlements or rights. The Trustee must do so in accordance with superannuation law.

15.4 Dispute resolution

If superannuation law requires it, the Trustee must establish a system complying with that law for dealing with enquiries and complaints from Members, beneficiaries and dependants.

15.5 Interpretation

A reference in this Deed to:

- 15.5.1 A statute includes regulations under it and consolidations, amendments, re-enactments or replacements of any of them;
- 15.5.2 A person includes a firm, partnership, joint venture, association, corporation or other corporate body;
- 15.5.3 A person includes the legal personal representatives, successors and assigns of that person;
- 15.5.4 Anybody which no longer exists or has been reconstituted, renamed, replaced or whose powers and functions have been removed or transferred to another body or agency, whether expressly or impliedly, is a reference to the body which most closely serves the purpose or objects of the first-mentioned body;
- 15.5.5 A clause, schedule or appendix is reference to a clause, schedule or appendix in or to this Deed;
- 15.5.6 This or any other document includes the document as varied or replaced regardless of any change in the identity of the parties;
- 15.5.7 The singular includes the plural and vice versa; and
- 15.5.8 A gender includes the other gender.

15.6 Proper law

This Deed is governed by and is to be construed in accordance with the laws of the State or Territory in which this Deed is executed. The parties consent to the exercise of jurisdiction by the courts of that place.

Schedule 1

Form of Product Disclosure Statement

The Product Disclosure Statement begins on the next page

This page has been left intentionally blank

Product Disclosure Statement

(Documentation to be kept by you)

This page has been left intentionally blank

Introduction

This PDS contains a summary of the important provisions of the fund's deed and the effects which those provisions may have on you. The Corporations Act requires that you be given this PDS within 3 months after you become a member of the fund.

If you have any questions at any time, you should refer those to the trustee. However, the trustee can only provide you with information – so you will need to seek your own legal, accounting and financial advice.

Terms which are capitalised in this PDS are either defined in the fund's deed or are contained in Schedule 1.

You should consider getting professional advice about the fund

Your decision to become a member of the fund is important and involves issues including retirement planning, estate planning, taxation, and social security. The trustee strongly recommends that you consider consulting an appropriately qualified adviser before you decide to become a member or to have contributions made to the fund on your behalf.

This PDS is prepared for your general information only and is not, and is not intended to be, a recommendation to become a member of the fund. This PDS does not take into account your investment objectives, financial situation or retirement planning needs. You should not base a decision whether to become a member solely on the information in this PDS. You need to consider, and obtain advice on, the suitability of the fund in view of your investment objectives, financial situation and retirement planning needs.

Information about your potential benefits

1. Details of potential lump sum benefits

1.1 On your retirement

On your retirement, you will become entitled to a lump sum benefit, equal to the amount in your Accumulation Account on your retirement. As the definition of retirement in Schedule 1 suggests, there will be some circumstances in which you will become entitled to payment of a retirement benefit while you are still employed or when you retire and have reached the relevant Preservation Age. Your trustee will be able to advise you further in this regard at the relevant time.

1.2 Total and permanent disability

If you become totally and permanently disabled, you may become entitled to a lump sum benefit from your Accumulation Account. Your trustee will be able to advise you further in this regard at the relevant time.

1.3 Temporary total disability

If you become totally disabled temporarily, you may become entitled to payment of a pension or annuity representing the amount:

 decided by the trustee, provided it does not infringe the limit set out in the superannuation law; or payable to the trustee under an insurance policy which the trustee may have purchased and which covers the disability you suffer (premiums for these insurance policies are generally paid by the trustee from your Accumulation Account but may be paid out of other Accounts of the fund (such as the Income Account)).

1.4 On death

On your death, the trustee may choose to or may be required to pay a pension or lump sum benefit from your Accumulation Account and any pension account to the persons named in your 'Death Benefit: Beneficiary Nomination' (which is on your Application for Membership) or to your dependants. The trustee may have also taken out a life insurance policy for you which may also entitle your dependants, or some other person, to a pension or lump sum benefit. Your 'Death Benefit: Beneficiary Nomination' can be binding or non-binding on the trustee (you can choose). Binding nominations need to be renewed every 3 years.

To overcome the requirement to renew binding nominations every 3 years, you can also choose to implement a 'death benefit agreement' under the fund's deed.

Your death benefits will also include any residue in a pension account previously established for you, unless the arrangements in respect of that pension are that the pension will revert on your death to a Pension Dependant.

Generally speaking, you should seek professional advice concerning what plans need to be made in respect of your death benefits and what options are available to you.

The Deed provides for:

- *death benefit agreements* (which bind the trustee and which do not expire, see clause 9.3);
- **binding death benefit notices** (which binds the trustee but which expire after 3 years or earlier if replaced or revoked); and
- **non-binding nomination forms** (which do not bind the trustee and which do not expire until replaced or revoked).

Death benefit agreements take priority over binding death benefit notices and non-binding nomination forms.

What you need to consider

When you, as a member, are considering signing a death denefit agreement, a binding death benefit notice or a non-binding nomination form it is important to consider that:

• a death benefit agreement takes priority over any binding death benefit notice or any nonbinding nomination form;

- to the extent permitted by superannuation law, the trustee must pay or apply the relevant benefit in accordance with the death benefit agreement. Therefore if you sign a binding death benefit notice or a non-binding nomination form, then they will have no effect on any earlier or later death benefit agreement that you sign; and
- if any part of a death benefit agreement is invalid, then the trustee (as required by the fund's deed) will pay or apply the "invalid" part of the death benefit in accordance with any binding death benefit notice, or by reference to any non-binding nomination form, you have signed.

1.5 Other circumstances

'Severe Financial Hardship' – in the case of severe financial hardship, you may be able to apply to have all benefits owing to you, paid to you by the trustee. There are certain conditions to be met and the benefits can only be paid to you to meet expenses in the nature of treatment of life-threatening illnesses, prevention of foreclosure under a mortgage, medical transport costs, palliative care costs and so on.

2. Details of potential income benefits

Income benefits where you retire or reach your preservation age

When you become entitled to payment of a **lump sum benefit**, the trustee may allow you to choose to receive that lump sum in the form of regularly paid income. This is called a pension. The fund can only provide you with an 'account-based pension'.

The rules for an 'account-based pension' include:

- Minimum annual amount: a minimum amount of the capital funding the pension must be paid to the pensioner each year. The minimum, which is expressed as a percentage of the capital, is determined by reference to the pensioner's age. You should speak to your adviser about relief from minimum pension payment amounts as the government does provide relief from time to time.
- **No maximum**: there will be no maximum amount that can be paid in a year, reflecting the fact that pensions and lump sums will be taxed in the same way. Reasonable Benefit Limits do not apply from 1 July 2007.
- But a maximum for transition to retirement pensions: pensioners being paid a transition to retirement pension will only be able to be paid a maximum of 10% of the capital per annum.
- **Transfer on death**: on death, the pension may only be transferred to a Pension Dependant or cashed as a lump sum to the pensioner's dependants or estate.

Existing pensions

If this PDS is being provided as a consequence of an update to the fund's existing deed, and the fund is presently paying you a pension, then:

- the pension will be deemed to meet the current rules provided that it was commenced before 20 September 2007 in accordance with the rules that applied at that time;
- if the pension is a complying pension (such as a life pension) then it will only be able to be terminated pursuant to the rules as they were in force before 1 July 2007; and
- if the pension is an allocated pension then it may be transferred to an 'account-based' pension without having to first be commuted.

Social Security Eligibility

Your eligibility for a government age pension is means tested.

The assets test reduces the amount of any aged pension payments to which a member may be eligible. This will give you a part pension, which will reduce to zero once your assets reach the amount set out in the current asset tables specified by the Government. The current asset tables are available at <u>http://www.humanservices.gov.au/customer/enablers/assets/.</u>

Income benefits where you may not have retired but you have reached your preservation age.

In some circumstances, you may be able to be paid a pension before you actually retire but after you have reached your preservation age. In the fund's deed these are referred to as 'Transition to retirement pensions'.

2.1 Transition to retirement pensions

Once you reach your preservation age you may still be restricted from accessing your superannuation benefits (because, for instance, you may not have retired). However, once you reach your preservation age you may access a non-commutable pension, or what the fund's deed refers to as a transition to retirement pension.

So you may receive an 'account-based' pension as a 'transition to retirement pension', but additional restrictions apply if you want to commute (or cash out) that pension. Essentially the transition to retirement pensions are 'non-commutable' but there are some very limited exceptions. If you are interested in a transition to retirement pension, you should discuss this in detail with the trustee before requesting the payment of such a pension.

3. Taxation of benefits

3.1 Seek advice

This section is general only. You must seek professional advice concerning your own circumstances and how tax will impact on your participation in the fund and on amounts payable to you.

3.2 Benefits paid to you

Superannuation benefits paid to persons aged less than 60 are taxed as follows:

- Lump sum benefits have two components: an exempt component and a taxed component. The exempt component is tax free (it includes amounts such as pre-1983 contributions and undeducted contributions). The taxed component is tax free up to a low rate threshold (initially in 2008-2009 \$145,000, in 2010-2011 \$160,000, in 2011-2012 \$165,000, in 2012-2013 \$175,000, in 2013-2014 \$180,000 and in 2014-2015 \$185,000). After that threshold, it is taxed at 16.5% (including Medicare levy) except where the recipient is aged less than 55, in which case the whole taxed component is taxed at 21.5% (including Medicare levy).
- **Pension benefits** are taxed in a similar manner to lump sums at the moment, though overall tax can be less in some circumstances. Once the recipient turns 60, the pension is tax free.
- Proportional drawdown: In both cases, payments are deemed to include both exempt and taxable components, paid in proportion to the amount these components constitute of the recipient's total benefit.

3.3 Death benefits

Benefits paid in the event of your death are taxed as follows:

- **Lump sum benefits** to a member's dependant are tax free, as long as they are also a death benefits dependant as defined in section 302-195 of the ITAA97. Lump sum benefits paid to a dependant (who is not a death benefits dependant for ITAA97 purposes) have the taxable component taxed at 16.5% (including Medicare levy).
- **Reversionary pensions** are taxed according to the age of the primary and reversionary beneficiaries. If the primary beneficiary was aged 60 or over at the time of death, then the payments to the reversionary will be tax free. If the primary beneficiary was aged less than 60, then the payments will be taxed at the reversionary beneficiary's marginal tax rate until the reversionary turns 60 (then it will be tax-free). However, a reversionary pension will only be payable to a Pension Dependant. Also a pension paid to a Pension Dependant who is a child will have to be cashed to a lump sum when the child turns 25 (unless they're permanently disabled).
- Pensions can only revert to a Pension Dependant: simply being a dependant is not sufficient. Therefore, these benefits must be paid as a lump sum to a dependant or the member's estate.

Information about risks associated with the fund

4. Details of risks: General

The assets of the fund must be invested in accordance with an appropriate investment strategy as devised by the trustee. Although the trustee decides on an investment strategy aimed at increasing the value of the fund's assets, this value can be reduced by movements in the underlying value of the fund's assets, for instances movement in share or property prices. This may mean the value of the assets held in the fund for your benefit, or to pay you a pension, may be reduced. Indeed, if the performance of the fund's assets is very poor, the value of the assets held in the fund for your benefit, or to pay you a pension, may be reduced. Indeed, if the performance of the fund's assets is very poor, the value of the contributions made to the fund on your behalf. Poor investment performance may also affect the trustee's capacity to make payments to you or to sustain the level of payments made to you. More information about risks associated with the fund borrowing in order to invest are set out under "Investment of fund assets" at paragraph 10 below.

If you choose to receive a pension then the amounts you receive are calculated by reference to the value of the assets in the fund. Therefore, if the value of the assets decreases, there may be a corresponding decrease in benefit or pension amounts payable to you and you effectively bear the risk associated with potentially poor investment performance of those assets. Broadly speaking, 100% of the amount used to fund the pension will be taken into account for the aged pension means test.

Finally, if a benefit payable to you is commuted so that the trustee may purchase:

- an annuity from a third party (such as a life assurance company), then you will have a regular income stream and the associated risk will be born by the third party; or
- an 'account-based' pension from a third party (such as a life assurance company), then the situation is the same as for an 'account-based' pension from the trustee and you effectively bear the risk associated with the variations in the value of the assets which fund the pension.

5. Regulatory Risk

The fund is a self-managed superannuation fund regulated by the ATO. As a member, you will also have to be a trustee, or a director of the corporate trustee. These persons are responsible for ensuring the fund complies with all relevant superannuation laws, as enforced by the ATO.

Serious consequences flow if the fund is operated in a manner inconsistent with these rules. The consequences include prosecution by the ATO or a determination by the ATO that the fund is non-complying, with the result that the concessional tax treatment of the fund ends.

You must ensure that you are familiar with, and understand these rules. If you are not confident of this, then you should seek professional advice as to whether you will be in a position to comply with these obligations on joining the fund as a member.

Information about amounts paid to the fund for or by you

6. Contributions

If you have an employer then they must contribute a certain portion of your income to superannuation. In most cases, you can chose for those contributions to be made to the fund. In this situation, contributions made personally by you are unlikely to be deductible for taxation purposes although if you are on a smaller wage, you may be entitled to a co-contribution from the Federal Government (that is, the Government will match your payments to set units in certain circumstances which are described generally under "Superannuation co-contributions" below).

If you are unemployed or self-employed, then you may make contributions to the fund yourself. These contributions are deductible for tax purposes, subject to the caps discussed immediately below.

Alternatively you may make contributions, or another person may make contributions on your behalf.

Superannuation co-contributions

You will be eligible to receive a co-contribution from the Federal Government up to a maximum amount (\$500 in 2013-2014 and 2014-2015) if:

- you make one or more eligible personal super contributions by 30 June of a financial year;
- your total income is less than the prescribed amount (\$48,516 for 2013-2014 and \$49,488 for 2014-2015). Co-contribution income thresholds from previous financial years can be found at https://www.ato.gov.au;
- 10% of your income is from employment sources, such as an employer or running your own business;
- you are 71 years or younger; and
- you lodge your income tax return.

Tax on concessional contributions: A tax of 15% applies to superannuation contributions by individuals who exceed a high income threshold of \$300,000. Where an individual's adjusted income and low-tax contributions are greater than \$300,000, they may have to pay an extra 15% tax on either of the following amounts, whichever is less:

- excess over the threshold; or
- actual taxable contributions.

This means that:

- if your excess is greater that your taxable contributions, you will pay the extra 15% tax on all your taxable contributions; alternatively
- if your excess is less that your taxable contributions, you will pay the extra 15% tax (30% tax in total) on the excess and 15% tax only on the rest of your taxable contributions.

You should seek advice concerning what amounts are included in your income for the purposes of this assessment.

Caps on concessional contributions: This paragraph sets out the cap which applies to concessional contributions. How much you can contribute to your super before having to pay extra tax depends on your age at the end of the financial year:

| Financial Year | Concession (General Cap) | Age | Tax on amounts over the cap |
|----------------|--------------------------|---|--|
| 2011 - 2012 | \$25,000 | under 50 years old | 31.5% |
| 2012 - 2013 | \$25,000 | under 50 years old | 31.5% |
| | \$25,000 | under 50 years old | |
| 2013 – 2014 | \$35,000 | 59 years old or over on 30 June 2013 | Included in your income |
| | \$30,000 | under 49 years old | tax return and taxed at your marginal rates. |
| 2014 – 2015 | \$35,000 | 49 years old or over on 30 June 2014 | |

There is 15% tax payable by your fund on concessional contributions paid into your superannuation fund (subject to the discussion above about the high income threshold). For 2013-14 and later years, if you exceed your concessional contributions cap the excess contributions are included in your taxable income. You will receive a non-refundable tax offset equal to the 15% tax paid by your fund on this amount. Generally, concessional contributions can only be made by employers or persons who are self-employed.

Caps on non-concessional contributions: This paragraph sets out the cap which applies to nonconcessional contributions as follows:

| Financial Year | Non-Concession Cap | Tax on amounts over the cap |
|----------------|--------------------|-----------------------------|
| 2011 – 2012 | \$150,000 | 46.5% |
| 2012 – 2013 | \$150,000 | 46.5% |
| 2013 – 2014 | \$150,000 | 46.5% |
| 2014 – 2015 | \$180,000 | 47% |

In addition, if you are under 65 and eligible to contribute to super, then you may bring forward two years of contributions and contribute \$450,000 of non-concessional contributions in one year, and not make any contributions for the following two years.

Contributions-splitting

Spouses may split superannuation contributions between them. Contributions-splitting allows members to ask the trustee to transfer certain contributions made after 1 January 2006 (**Splittable contributions**) made in respect of the member to the superannuation fund, or account of that member's spouse.

The contributions splitting applications must be lodged with the fund by 30 June in the financial year.

At present, the split can only take place in respect of splittable contributions made in the previous financial year.

Information about amounts deducted from the fund

7. Debits from your Accumulation and Pension Accounts

The trustee can make deductions from your Accumulation or Pension Accounts to, for example, meet the fund's expenses, to pay taxes (or to set aside for anticipated taxes), to pay for an insurance policy or Annuity premiums or to pay an amount from your Pension Account to your Accumulation Account or vice versa.

8. Other application of income

The trustee also:

- maintains an income account: This is a general account of the fund and does not relate to a specific member. Amounts such as the income and profits of the fund or proceeds of insurance policies (which the trustee decides not to pay to a member or beneficiary) are paid into this account. From this income account the trustee can make payments to your Accumulation Account, but it may also make deductions from the income account to:
 - pay the expenses of the fund;
 - pay taxes due and payable, or likely to become due and payable;
 - pay costs of insurance policies;
 - meet losses suffered on disposal of an asset of the fund and so on.
 - may maintain an Equalisation Account: This is also a general account of the fund. The trustee may decide to pay amounts into this account to:

- smooth the investment earnings of the fund (that is, to even out years of good growth and performance with years of poor growth and performance);
- provide for tax liabilities;
- pay fund expenses;
- otherwise provide for contingencies of the fund.

The trustee is not permitted to charge fees in relation to the services it provides to the fund.

Other significant information about the fund

9. Preservation Age

Set out below are the Preservation Ages relevant to members of the fund:

- for a person born before 1 July 1960 55 years;
- for a person born during the year 1 July 1960 to 30 June 1961 56 years;
- for a person born during the year 1 July 1961 to 30 June 1962 57 years;
- for a person born during the year 1 July 1962 to 30 June 1963 58 years;
- for a person born during the year 1 July 1963 to 30 June 1964 59 years; and
- for a person born after 30 June 1964 60 years.

10. Investment of fund assets

The trustee is permitted to make a wide range of investments provided that they accord with the trustee's investment strategy. The trustee is required to establish an investment strategy or strategies, outlining how the assets of the fund will be invested. The trustee can alter the strategy or strategies provided they remain appropriate. If the trustee offers more than one strategy, you may choose the appropriate strategy but you cannot choose the investments the trustee is to make within the strategy.

The trustee cannot loan money from the fund to a member or a member's relative.

The trustee may borrow money to make any investment — but only in restricted circumstances. In such cases:

- the only fund asset that may be used as security for the borrowing is the asset that the fund is acquiring with the borrowed money;
- the asset acquired must be an asset which the fund could ordinarily and lawfully acquire (for example, the fund is prohibited from acquiring assets which do not satisfy the sole purpose test in section 62 of the SIS Act this stays the same even though the fund is borrowing to

acquire the asset);

 the terms on which the asset is acquired must meet strict requirements set out in superannuation law.

The risks associated with any investment (as described generally under "Details of risks: General" at paragraph 4 above) increase when made using borrowed money. You should always obtain professional advice before making any such investment.

The trustee is required to hold money and other assets of the fund separately from those which it holds personally and not for the fund's members.

When preparing statements of the fund's financial position, the fund's operating statement or any other account or statement required by the SIS Act or the SIS Regulations, the trustee is required to value the fund's assets at their market value. 'Market value' has a specific meaning under section 10 of the SIS Act and means the amount that a willing buyer of the asset could be reasonably expected to pay to acquire the asset from a willing seller if certain assumptions were made.

11. Taxation

11.1 Income of the fund

For tax purposes, the fund's income is divided into 2 components:

- Special Component: which includes the fund's special income (income such as private company distributions, non arms-length income, trust distributions), reduced by tax deductions relating to that special income.
- Standard Component: which is the total of all fund income, less the Special Component.

The Standard Component is taxed at the concessional rate of 15% in the hands of the trustee. The Special Component is taxed at the rate of 45%.

11.2 Contributions

Contributions to the fund (made by your employer, yourself, your spouse, etc) are generally treated as contributions of capital and will not be included in the fund's Income. However, if the person making a contribution is entitled to a tax deduction in relation to that contribution, then the contribution will usually be treated as fund Income and will be taxed as outlined in paragraph 11.1 above.

Information about the deductibility of contributions is in paragraph 6 above.

11.3 Surcharge on High Income Earners

With effect from 1 July 2005 the superannuation contributions surcharge was abolished in respect of all contributions made on or after 1 July 2005. However it still applies to contributions made before that

date. From 1 July 2012 the arrangements in respect of a high income threshold of \$300,000 apply (see discussion at paragraph 6).

11.4 Low Income Spouse Offset

If a person makes a contribution on behalf of a member who is their low income (or no income) spouse, the person making the contribution may be entitled to a tax offset.

A member who makes a contribution can get the full tax rebate if:

- they contribute at least \$3,000 to their spouse's account; and
- their spouse's assessable income is less than \$10,800 for the financial year.

If you contribute less than \$3,000, the tax offset will be equivalent to 18% of your contributions. If your spouse's income is higher than \$10,800, the tax offset reduces until it cuts out when your spouse's income reaches \$13,800.

Examples of how to calculate the offset can be found at https://www.ato.gov.au.

12. The fund deed

You should read the trust deed carefully and seek professional advice if you do not understand it.

13. Other considerations concerning investments made by the fund

The trustee is required to inform you of whether labour standards or environmental, social or ethical considerations are, or will be, taken into account when the trustee selects, retains or realises an investment. At this stage, the trustee does not take any such considerations into account. However, the trustee is obviously free to incorporate this into its investment strategy if it sees fit.

14. Contacting the trustee for additional information

If at any time you require further information including information concerning the fund, the fund deed, the fund's performance or your rights as a member, you can contact the trustee using the contact details at the beginning of this PDS.

Product Disclosure Statement – Schedule 1

Definitions

Where a term is capitalised in this PDS, the meaning is either explained below or is explained in the trust deed:

Accumulation Account means the account established for you by the trustee. Each member of the fund has an Accumulation Account, into which are paid that member's contributions or contributions made on behalf of that member, as well as other amounts specific to that member (such as the proceeds of an insurance policy taken out by the trustee for your benefit).

Annuity means what it means under superannuation law. Essentially, it refers to a financial product which is purchased by providing a lump sum (capital) to the financial product supplier who undertakes to pay you an income for a specified time. Unlike a pension, the capital disappears when you purchase the annuity and you receive a contractual right to receive income.

Commute refers to when a right to receive a **regular payment** (like pension or annuity payments) is converted into the right to receive a **lump sum payment**.

Dependant – in relation to a member, former member or beneficiary (the 'primary person'), means each of the following:

- the spouse or widow or widower of that primary person.
- any child of that primary person, including a person who, in the trustee's opinion, is or was actually maintained by the primary person as the child of the primary person.
- any person with whom the primary person has an interdependency relationship.
- any other person who, in the trustee's opinion, was substantially dependent on the primary person at the relevant time.

Pension refers to a financial product which is purchased by providing a lump sum (capital) to the financial product supplier, who invests the lump sum, manages that investment, and pays you a regular income from the proceeds of those investments. As well as paying you the proceeds of the investments, the financial product supplier may include in your payments part of the initial capital you contributed.

Pension Dependant means a dependant of a member to whom a pension may be paid on the member's death, as defined by regulation 6.21(2A) of the SIS Regulations.

Preservation Age means what it means under superannuation law. Essentially it is the minimum age after which your benefit arising from a preserved payment may be paid to you. Those ages are set out in paragraph 9 above.

Preserved Payment means a payment made to the fund which is required to be preserved under superannuation law if the fund is to be a complying superannuation fund.

Retirement occurs:

- if you have reached a Preservation Age less than 60, and an arrangement under which you were gainfully employed comes to an end, and the trustee is reasonably satisfied that you never intend to become gainfully employed (either full time or part time); or
- if you have reached age 60 and an arrangement under which you were gainfully employed has come to an end and either of the following circumstances apply, and you have attained that age on or before ending employment; or
- the trustee is reasonably satisfied that you never intend to become gainfully employed (either full time or part time).

Superannuation Contributions Surcharge means an amount which you may be liable to pay if your taxable income is greater than the relevant superannuation surcharge level for a year of income.

Schedule 2

Fund Details:

| Fund name: | Brown Superfund | |
|--------------------------|--|--|
| Fund establishment date: | 01 May 2015 | |
| Fund Address: | 2B Stainfield Drive INVERELL NSW 2360 | |

Initial Trustee Details:

| Trustees Name(s): | Erich John Brown | |
|-------------------|------------------|--|
| | Eric John Brown | |
| | | |
| | | |

Initial Member Details:

| Members Name(s): | Erich John Brown | |
|------------------|------------------|--|
| | Eric John Brown | |
| | | |
| | | |
| | · | |

EXECUTED BY THE PARTIES AS A DEED:

| SIGNED SEALED AND DELIVERED by the Trustee in the presence of: WITNESS MUST SIGN And And And And And And And And And And | SIGN |
|---|------|
| Andrea Auidson Name of witness Any person over 18 years of age who is <u>Not</u> a Fund Trustee or Member can be a witness to the Trust Deed. SIGNED SEALED AND DELIVERED by | SIGN |
| the Trustee in the presence of: WITNESS MUST SIGN Signature of witness | |
| Andrea Davidson Name of witness ANY person over 18 years of age who is <u>Not</u> a Fund Trustee or Member can be a witness to the Trust Deed. SIGNED SEALED AND DELIVERED by the Member in the presence of: | SIGN |
| WITNESS MUST SIGN Signature of witness Andrea Davidson | |
| Name of witness JP 15 2020 ANY person over 18 years of age who is Not a Fund Trustee or Member can be a witness to the Trust Deed. SIGNED SEALED AND DELIVERED by the Member in the presence of: | SIGN |
| WITNESS MUST SIGN Andrea Davidson Signature of witness Andrea Davidson | |
| AV OIL COLOGICS I Name of witness ANY person over 18 years of age who is <u>Not</u> a Fund Trustee or Member can be a witness to the Trust Deed. | |
| | |

Schedule 3 Member Application Form

Sample Only

Member Application Form

[##Name of Fund] (Fund)

Date:

To the Trustee [##Name of fund] [##Address of trustee]

The person named below, applies to become a member of the Fund and agrees to be bound by, and to comply with, the terms of the deed by which the Fund was established, as if the person had been a member of the Fund, and a party to that deed, from the date on which the trustee accepts the person's application for membership.

Signed for and on behalf of the person applying for membership:

Applicant name: Applicant address: Applicant date of birth:



ASIC

Australian Securities & Investments Commission

Registered Agents

Company: EJB SMSF PTY LTD ACN 667 870 975

Company details

Date company registered10-05-2023Company next review date10-05-2024Company typeAustralian Proprietary CompanyCompany statusRegisteredHome unit companyNoSuperannuation trustee
companyYesNon profit companyNo

Registered office

UNIT 8, 435-439 FULLARTON ROAD, HIGHGATE SA 5063

Principal place of business

1 SPINIFEX ROUTE , FALSE BAY SA 5601

Officeholders

BROWN, ERICH JOHN Born 24-01-1954 at SOUTH AFRICA 1 SPINIFEX ROUTE , FALSE BAY SA 5601 Office(s) held: Director, appointed 10-05-2023 Secretary, appointed 10-05-2023

BROWN, MARIA

Born 22-09-1956 at SOUTH AFRICA 1 SPINIFEX ROUTE , FALSE BAY SA 5601 Office(s) held: Director, appointed 10-05-2023

Company share structure

| Share class | Share description | Number issued | Total amount paid | Total amount unpaid |
|------------------|-------------------|--------------------------------------|-------------------|--------------------------|
| ORD | ORDINARY | 180 | 180.00 | 0.00 |
| Member | 'S | | | |
| BROWN | , MARIA | 1 SPINIFEX ROUTE , FALSE BAY SA 5601 | | |
| Share cla ORD | SS | Total number heldFully paidBene90Yes | | Beneficially held Yes |
| BROWN | , ERICH JOHN | 1 SPINIFEX ROUTE , FALSE BAY SA 5601 | | |
| Share cla ORD | SS | Total number held 90 | Fully paid Yes | Beneficially held Yes |

Document history

These are the documents most recently received by ASIC from this organisation.

Received Number FormDescription

Status

10-05-2023 4EAC16219 201 APPLICATION FOR INCORPORATION (DIVN 1) Processed and imaged

> ASIC Home | Privacy Statement | Conditions of use | Feedback Copyright 2003 Australian Securities & Investments Commission.



I understand that as an individual trustee or director of the corporate trustee of

Fund name

| Brown Superfur | nd | | |
|----------------|----|--|--|
| | | | |

I am responsible for ensuring that the fund complies with the *Superannuation Industry (Supervision) Act 1993* (SISA) and other relevant legislation. The Commissioner of Taxation (the Commissioner) has the authority and responsibility for administering the legislation and enforcing the fund's compliance with the law.

I must keep myself informed of changes to the legislation relevant to the operation of my fund and ensure the trust deed is kept up to date in accordance with the law and the needs of the members.

If I do not comply with the legislation, the Commissioner may take the following actions:

- impose administrative penalties on me
- enter into agreements with me to rectify any contraventions of the legislation
- disqualify me from being a trustee or director of a corporate trustee of any superannuation fund in the future
- remove the fund's complying status, which may result in significant adverse tax consequences for the fund
- prosecute me under the law, which may result in fines or imprisonment.

SOLE PURPOSE

I understand it is my responsibility to ensure the fund is only maintained for the purpose of providing benefits to the members upon their retirement (or attainment of a certain age) or their beneficiaries if a member dies. I understand that I should regularly evaluate whether the fund continues to be the appropriate vehicle to meet this purpose.

TRUSTEE DUTIES

I understand that by law I must at all times:

- act honestly in all matters concerning the fund
- exercise skill, care and diligence in managing the fund
- act in the best interests of all the members of the fund
- ensure that members only access their super benefits if they have met a legitimate condition of release
- refrain from entering into transactions that circumvent restrictions on the payment of benefits
- ensure that my money and other assets are kept separate from the money and other assets of the fund
- take appropriate action to protect the fund's assets (for example, have sufficient evidence of the ownership of fund assets)
- refrain from entering into any contract or do anything that would prevent me from, or hinder me in, properly performing or exercising my functions or powers as a trustee or director of the corporate trustee of the fund
- allow all members of the fund to have access to information and documents as required, including details about
 - the financial situation of the fund
 - the investments of the fund
 - the members' benefit entitlements.

I also understand that by law I must prepare, implement and regularly review an investment strategy having regard to all the circumstances of the fund, which include, but are not limited to:

- the risks associated with the fund's investments
- the likely return from investments, taking into account the fund's objectives and expected cash flow requirements
- investment diversity and the fund's exposure to risk due to inadequate diversification
- the liquidity of the fund's investments having regard to the fund's expected cash flow requirements in discharging its existing and prospective liabilities (including benefit payments)
- whether the trustees of the fund should hold insurance cover for one or more members of the fund.

Investment restrictions

I understand that, as a trustee or director of the corporate trustee of the fund, subject to certain limited exceptions specified in the law, I am prohibited from:

- lending money of the fund to, or providing financial assistance to, a member of the fund or a member's relative (financial assistance means any assistance that improves the financial position of a person directly or indirectly, including the provision of credit)
- acquiring assets (other than business real property, listed securities, certain in-house assets and acquisitions made under mergers allowed by special determinations or acquisitions as a result of a breakdown of a relationship) for the fund from members or other related parties of the fund
- borrowing money (or maintaining an existing borrowing) on behalf of the fund except in certain limited circumstances (while limited recourse borrowing arrangements are permitted, they can be complex and particular conditions must be met to ensure that legal requirements are not breached)

- having more than 5% of the market value of the fund's total assets at the end of the income year as in-house assets (these are loans to, or investments in, related parties of the fund including trusts or assets subject to a lease or lease arrangement between the trustee and a member, relative or other related party)
- entering into investments on behalf of the fund that are not made or maintained on an arm's length (commercial) basis (this ensures the purchase or sale price of the fund's assets and any earnings from those assets reflects their market value).

Accepting contributions and paying benefits

I understand that I can only accept contributions and pay benefits (income streams or lump sums) to members or their beneficiaries when the conditions specified in the law and the fund trust deed have been met.

Administration

I understand that the trustees of the fund must:

keep and retain for at least 10 years

- minutes of all trustee meetings at which matters affecting the fund were considered (this includes investment decisions and decisions to appoint members and trustees)
- records of all changes of trustees, including directors of the corporate trustee
- each trustee's consent to be appointed as a trustee of the fund or a director of the corporate trustee
- all trustee declarations
- copies of all reports given to members
- ensure that the following are prepared and retained for at least five years
- an annual statement of the financial position of the fund
- an annual operating statement
- copies of all annual returns lodged
- accounts and statements that accurately record and explain the transactions and financial position of the fund
- ensure that an approved auditor is appointed within the prescribed period (currently this is no later than 31 days before the due date for lodgment of the fund's annual return but this may change to 45 days) to audit the fund for each income year, and provide that auditor with documents as requested
- lodge the fund's annual return, completed in its entirety, by the due date
- notify the ATO within 28 days of any changes to the
- membership of the fund, or trustees or directors of the corporate trustee
- name of the fund
- contact person and their contact details
- postal address, registered address or address for service of notices for the fund
- notify the ATO in writing within 28 days of the fund being wound up or after becoming aware that the fund has ceased to be an SMSF.

DECLARATION

By signing this declaration I acknowledge that I understand my duties and responsibilities as a trustee or director of the corporate trustee of the self-managed superannuation fund named on this declaration (or if the fund's name changes, that name). I understand that:

- I must ensure this document is retained for at least 10 years or while I remain a trustee or director of the corporate trustee (whichever is longer) and, if I fail to do this, penalties may apply.
- I may have to make this document available for inspection by a member of staff of the ATO and, if I fail to do this, penalties may apply.
- I do not have access to the government's financial assistance program that is available to trustees of Australian Prudential Regulation Authority (APRA) regulated funds in the case of financial loss due to fraudulent conduct or theft.

Trustee's or director's name

Maria Brown

Trustee's or director's signature



Witness' name (witness must be 18 years old or over)

Witness' signature

| Date | | |
|------|-------|------|
| Day | Month | Year |
| | / / | |



I understand that as an individual trustee or director of the corporate trustee of

Fund name

| Brown Superfur | nd | | |
|----------------|----|--|--|
| | | | |

I am responsible for ensuring that the fund complies with the *Superannuation Industry (Supervision) Act 1993* (SISA) and other relevant legislation. The Commissioner of Taxation (the Commissioner) has the authority and responsibility for administering the legislation and enforcing the fund's compliance with the law.

I must keep myself informed of changes to the legislation relevant to the operation of my fund and ensure the trust deed is kept up to date in accordance with the law and the needs of the members.

If I do not comply with the legislation, the Commissioner may take the following actions:

- impose administrative penalties on me
- enter into agreements with me to rectify any contraventions of the legislation
- disqualify me from being a trustee or director of a corporate trustee of any superannuation fund in the future
- remove the fund's complying status, which may result in significant adverse tax consequences for the fund
- prosecute me under the law, which may result in fines or imprisonment.

SOLE PURPOSE

I understand it is my responsibility to ensure the fund is only maintained for the purpose of providing benefits to the members upon their retirement (or attainment of a certain age) or their beneficiaries if a member dies. I understand that I should regularly evaluate whether the fund continues to be the appropriate vehicle to meet this purpose.

TRUSTEE DUTIES

I understand that by law I must at all times:

- act honestly in all matters concerning the fund
- exercise skill, care and diligence in managing the fund
- act in the best interests of all the members of the fund
- ensure that members only access their super benefits if they have met a legitimate condition of release
- refrain from entering into transactions that circumvent restrictions on the payment of benefits
- ensure that my money and other assets are kept separate from the money and other assets of the fund
- take appropriate action to protect the fund's assets (for example, have sufficient evidence of the ownership of fund assets)
- refrain from entering into any contract or do anything that would prevent me from, or hinder me in, properly performing or exercising my functions or powers as a trustee or director of the corporate trustee of the fund
- allow all members of the fund to have access to information and documents as required, including details about
 - the financial situation of the fund
 - the investments of the fund
 - the members' benefit entitlements.

I also understand that by law I must prepare, implement and regularly review an investment strategy having regard to all the circumstances of the fund, which include, but are not limited to:

- the risks associated with the fund's investments
- the likely return from investments, taking into account the fund's objectives and expected cash flow requirements
- investment diversity and the fund's exposure to risk due to inadequate diversification
- the liquidity of the fund's investments having regard to the fund's expected cash flow requirements in discharging its existing and prospective liabilities (including benefit payments)
- whether the trustees of the fund should hold insurance cover for one or more members of the fund.

Investment restrictions

I understand that, as a trustee or director of the corporate trustee of the fund, subject to certain limited exceptions specified in the law, I am prohibited from:

- lending money of the fund to, or providing financial assistance to, a member of the fund or a member's relative (financial assistance means any assistance that improves the financial position of a person directly or indirectly, including the provision of credit)
- acquiring assets (other than business real property, listed securities, certain in-house assets and acquisitions made under mergers allowed by special determinations or acquisitions as a result of a breakdown of a relationship) for the fund from members or other related parties of the fund
- borrowing money (or maintaining an existing borrowing) on behalf of the fund except in certain limited circumstances (while limited recourse borrowing arrangements are permitted, they can be complex and particular conditions must be met to ensure that legal requirements are not breached)

- having more than 5% of the market value of the fund's total assets at the end of the income year as in-house assets (these are loans to, or investments in, related parties of the fund including trusts or assets subject to a lease or lease arrangement between the trustee and a member, relative or other related party)
- entering into investments on behalf of the fund that are not made or maintained on an arm's length (commercial) basis (this ensures the purchase or sale price of the fund's assets and any earnings from those assets reflects their market value).

Accepting contributions and paying benefits

I understand that I can only accept contributions and pay benefits (income streams or lump sums) to members or their beneficiaries when the conditions specified in the law and the fund trust deed have been met.

Administration

I understand that the trustees of the fund must:

keep and retain for at least 10 years

- minutes of all trustee meetings at which matters affecting the fund were considered (this includes investment decisions and decisions to appoint members and trustees)
- records of all changes of trustees, including directors of the corporate trustee
- each trustee's consent to be appointed as a trustee of the fund or a director of the corporate trustee
- all trustee declarations
- copies of all reports given to members
- ensure that the following are prepared and retained for at least five years
- an annual statement of the financial position of the fund
- an annual operating statement
- copies of all annual returns lodged
- accounts and statements that accurately record and explain the transactions and financial position of the fund
- ensure that an approved auditor is appointed within the prescribed period (currently this is no later than 31 days before the due date for lodgment of the fund's annual return but this may change to 45 days) to audit the fund for each income year, and provide that auditor with documents as requested
- lodge the fund's annual return, completed in its entirety, by the due date
- notify the ATO within 28 days of any changes to the
- membership of the fund, or trustees or directors of the corporate trustee
- name of the fund
- contact person and their contact details
- postal address, registered address or address for service of notices for the fund
- notify the ATO in writing within 28 days of the fund being wound up or after becoming aware that the fund has ceased to be an SMSF.

DECLARATION

By signing this declaration I acknowledge that I understand my duties and responsibilities as a trustee or director of the corporate trustee of the self-managed superannuation fund named on this declaration (or if the fund's name changes, that name). I understand that:

- I must ensure this document is retained for at least 10 years or while I remain a trustee or director of the corporate trustee (whichever is longer) and, if I fail to do this, penalties may apply.
- I may have to make this document available for inspection by a member of staff of the ATO and, if I fail to do this, penalties may apply.
- I do not have access to the government's financial assistance program that is available to trustees of Australian Prudential Regulation Authority (APRA) regulated funds in the case of financial loss due to fraudulent conduct or theft.

Trustee's or director's name

Erich Brown

Trustee's or director's signature



Witness' name (witness must be 18 years old or over)

Witness' signature

| Date | | |
|------|-------|------|
| Day | Month | Year |
| | / / | |