Workpapers - 2022 Financial Year Heyndyk Superannuation Fund Preparer: Kelly Fu Reviewer: Kelly Fu Printed: 13 April 2023

Lead Schedule

2022 Financial Year

Code	Workpaper	CY Balance	LY Balance	Change	Status
23900	Dividends Received	(\$412.50)	(\$103.02)	300.41%	Completed
24700	Changes in Market Values of Investments	\$89,183.94	(\$116,718.62)	(176.41)%	Completed
25000	Interest Received	(\$407.04)	(\$1,015.93)	(59.93)%	Completed
26500	Other Investment Income		(\$23.14)	100%	N/A - Not Applicable
28000	Property Income	(\$78,000.00)	(\$76,500.00)	1.96%	Completed
30100	Accountancy Fees	\$1,870.00	\$1,870.00	0%	Completed
30400	ATO Supervisory Levy	\$259.00	\$259.00	0%	Completed
30700	Auditor's Remuneration	\$825.00	\$825.00	0%	Completed
31500	Bank Charges	\$20.00	\$5.00	300%	Completed
41600	Pensions Paid	\$53,490.00	\$44,721.00	19.61%	Completed
48500	Income Tax Expense	(\$94.61)	(\$41.14)	129.97%	Completed
49000	Profit/Loss Allocation Account	(\$66,733.79)	\$146,721.85	(145.48)%	Completed
50000	Members	(\$1,513,941.11)	(\$1,580,674.90)	(4.22)%	Completed
60400	Bank Accounts	\$52,550.08	\$30,560.44	71.95%	Completed
60800	Term Deposits	\$145,625.36	\$145,218.32	0.28%	Completed
68000	Sundry Debtors	\$5,170.00		100%	Completed
77250	Real Estate Properties (Australian - Non Residential)	\$1,294,085.22	\$1,383,721.00	(6.48)%	Completed

Code	Workpaper	CY Balance	LY Balance	Change	Status
77600	Shares in Listed Companies (Australian)	\$18,324.18	\$23,042.34	(20.48)%	Completed
84000	GST Payable/Refundable	(\$1,908.34)	(\$1,908.34)	0%	Completed
85000	Income Tax Payable /Refundable	\$94.61	\$41.14	129.97%	Completed
А	Financial Statements				N/A - Not Applicable
В	Permanent Documents				N/A - Not Applicable
С	Other Documents				N/A - Not Applicable
D	Pension Documentation				N/A - Not Applicable
E	Estate Planning				N/A - Not Applicable

23900 - Dividends Received

2022 Financial Year

Preparer Kelly Fu	Reviewer Kelly Fu	Status Completed			
Account Code	Description	CY Balance	LY Balance	Change	
CIM.AX	Cimic Group Limited	(\$239.70)		100%	
TAH.AX	Tabcorp Holdings Limited	(\$172.80)	(\$103.02)	67.73%	
	TOTAL	CY Balance	LY Balance		
		(\$412.50)	(\$103.02)		

Supporting Documents

- O Dividend Reconciliation Report Report
- Investment Income Comparison Report Report
- ° CIM_Payment_Advice_2021_10_07.pdf CIM.AX
- O CIM_Payment_Advice_2021_07_05.pdf CIM.AX
- TAH_Dividend_Advice_2022_03_17.pdf [TAH.AX]
- TAH_Dividend_Advice_2021_09_17.pdf TAH.AX

- ✓ Attach copies of all dividend statements.
- ☑ Attach copy of Dividend Reconciliation Report
- ☑ Attach copy of Investment Income Comparison Report

Dividend Reconciliation Report

For The Period 01 July 2021 - 30 June 2022

		A	ustralian Income		l	Foreign Income		Withh	eld	
Date	Net Payment Received	Unfranked	Franked	Franking Credits	Foreign Income	Foreign Credits	NZ Credits	TFN Withheld	Non-Resident	LIC Deduction
Shares in Listed Comp	anies (Australian)									
CIM.AX Cimic Group Li	imited									
05/07/2021	141.00	112.80	28.20	12.09						
07/10/2021	98.70	78.96	19.74	8.46						
	239.70	191.76	47.94	20.55						
TAH.AX Tabcorp Holdi	ngs Limited									
17/09/2021	89.60	0.00	89.60	38.40						
17/03/2022	83.20	0.00	83.20	35.66						
	172.80	0.00	172.80	74.06						
_	412.50	191.76	220.74	94.61						

Dividend Reconciliation Report

For The Period 01 July 2021 - 30 June 2022

			ustralian Income		Foreign Income			Withheld		
Date	Net Payment Received	Unfranked	Franked	Franking Credits	Foreign Income	Foreign Credits	NZ Credits	TFN Withheld	Non-Resident	LIC Deduction
TOTAL	412.50	191.76	220.74	94.61						

Tax Return Reconciliation

	Totals	Tax Return Label
Unfranked	191.76	J
Franked Dividends	220.74	K
Franking Credits	94.61	L

Investment Income Comparison Report

As at 30 June 2022

			Ledger Data		ASX & UUT Data						
Investment		Transaction Date	Income Amount	Franking Credit	Date Payab	le Ex Div/Dist Date	Units On Hand	45 Day Qualified	Amount per share/unit	Estimated Income	Estimated Franking*
Reconciled											
Shares in Lis	sted Companies (Australian)										
CIM.AX	Cimic Group Limited	05/07/2021	141.00	12.09	05/07/2021	11/06/2021	235.00	235.00	0.6000	141.00	12.09
CIM.AX	Cimic Group Limited	07/10/2021	98.70	8.46	07/10/2021	15/09/2021	235.00	235.00	0.4200	98.70	8.46
TAH.AX	Tabcorp Holdings Limited	17/09/2021	89.60	38.40	17/09/2021	25/08/2021	1,280.00	1,280.00	0.0700	89.60	38.40
TAH.AX	Tabcorp Holdings Limited	17/03/2022	83.20	35.66	17/03/2022	22/02/2022	1,280.00	1,280.00	0.0650	83.20	35.66
		-	412.50	94.61					1.1550	412.50	94.61
		=	412.50	94.61					1.1550	412.50	94.61

^{*}Franking credit is estimated using 45 day qualified units. The estimation might not be accurate for preference shares and hedging arrangements.



⊢ 018093 000 CIM

հվ**իկիկիկիկիկիկինումիկու**ն

MR ADRIANUS MARINUS HEYNDYK & MS GERTRAUD UELLENDAHL <HEYNDYK SUPER FUND A/C> **PO BOX 567** STIRLING SA 5152

Update your information:

Online:

www.computershare.com.au/easyupdate/cim

By Mail:

Computershare Investor Services Pty Limited GPO Box 2975 Melbourne Victoria 3001 Australia

Enquiries:

(within Australia) 1300 855 080 (international) +61 3 9415 4000

Holder Identification Number (HIN)

HIN WITHHELD

ASX Code CIM TFN/ABN Status Quoted Record Date 16 September 2021 Payment Date 7 October 2021 Direct Credit Reference No. 819672

Interim Dividend for the Half Year Ended 30 June 2021

Dear Shareholder,

This payment represents the interim dividend of 42 cents per share for the half year ended 30 June 2021. This dividend is paid on the shares registered in your name and entitled to participate as at 7:00pm AEST on the Record Date of 16 September 2021. This payment is 20% franked at the corporate tax rate of 30% and 80% unfranked which is declared to be conduit foreign income (CFI).

Please register at www.computershare.com.au/easyupdate/cim in order to update your tax file number, bank account and other details online.

Yours sincerely CIMIC Group Limited

Class Description	Amount per Share	Number of Shares	Franked Amount	Unfranked Amount	Gross Payment
Fully Paid Ordinary Shares	42 cents	235	\$19.74	\$78.96	\$98.70
				Net Payment	\$98.70
				Franking Credit	\$8.46

Note: You should retain this statement to assist you in preparing your tax return. All currency references are quoted in Australian dollars unless otherwise stated.

Your Payment Instruction

COMMONWEALTH BANK OF AUSTRALIA BSB: 065-129 Account number: XXXX91

Amount Deposited

AUD\$98.70



⊢ 017093 000 CIM

MR ADRIANUS MARINUS HEYNDYK & MS GERTRAUD UELLENDAHL <HEYNDYK SUPER FUND A/C> **PO BOX 567** STIRLING SA 5152

Update your information:

Online:

www.computershare.com.au/easyupdate/cim

By Mail:

Computershare Investor Services Pty Limited GPO Box 2975 Melbourne Victoria 3001 Australia

Enquiries:

(within Australia) 1300 855 080 (international) +61 3 9415 4000

Holder Identification Number (HIN)

HIN WITHHELD

ASX Code CIM TFN/ABN Status Quoted 15 June 2021 Record Date Payment Date 5 July 2021 Direct Credit Reference No. 819942

Final Dividend for the Full Year Ended 31 December 2020

Dear Shareholder,

This payment represents the final dividend of 60 cents per share for the full year ended 31 December 2020. This dividend is paid on the shares registered in your name and entitled to participate as at 7:00pm AEST on the Record Date of 15 June 2021. This payment is 20% franked at the corporate tax rate of 30% and 80% unfranked which is declared to be conduit foreign income (CFI).

Please register at www.computershare.com.au/easyupdate/cim in order to update your tax file number, bank account and other details online.

Yours sincerely CIMIC Group Limited

Class Description	Amount per Share	Number of Shares	Franked Amount	Unfranked Amount	Gross Payment
Fully Paid Ordinary Shares	60 cents	235	\$28.20	\$112.80	\$141.00
				Net Payment	\$141.00
				Franking Credit	\$12.09

Note: You should retain this statement to assist you in preparing your tax return. All currency references are quoted in Australian dollars unless otherwise stated.

Your Payment Instruction

COMMONWEALTH BANK OF AUSTRALIA BSB: 065-129 Account number: XXXX91

Amount Deposited

AUD\$141.00

Payment Advice



TABCORP HOLDINGS LIMITED

ABN: 66 063 780 709

FRANKING INFORMATION

MR ADRIANUS MARINUS HEYNDYK & MS GERTRAUD UELLENDAHL <HEYNDYK SUPER FUND A/C> PO BOX 567 STIRLING SA 5152

All Registry communications to:

C/- Link Market Services Limited Locked Bag A14, Sydney South, NSW, 1235

Telephone: +61 1300 665 661

ASX Code: TAH

Email: tabcorp@linkmarketservices.com.au Website: www.linkmarketservices.com.au

DIVIDEND STATEMENT

Reference No.: X*******8715
Payment Date: 17 March 2022
Record Date: 23 February 2022

Security Description	Dividend Rate per Share	Participating Shares	Unfranked Amount	Franked Amount	Total Payment	Franking Credit
TAH - ORDINARY FULLY PAID	\$0.065	1,280	\$0.00	\$83.20	\$83.20	\$35.66
	L		\$0.00			
	N	Net Amount				
	R	Represented By:				
			AUD 83.20			
BANKING INSTRUCTIONS	The amount of AUD 83.20 was deposited to the bank account detailed below:					
	COMMONWEALTH BANK OF AUSTRALIA					
	A M HEYNDY BSB: 065-129					

202. 000 120 P.CC. 1201

DIRECT CREDIT REFERENCE NO.: 1272572960

Franked Rate per Share \$0.065 Franking Percentage 100% Company Tax Rate 30%

The total amount together with the franking credit (if any) should be disclosed as assessable income in your Australian tax return.

Payment Advice



TABCORP HOLDINGS LIMITED

ABN: 66 063 780 709

MR ADRIANUS MARINUS HEYNDYK & MS GERTRAUD UELLENDAHL <HEYNDYK SUPER FUND A/C> PO BOX 567 STIRLING SA 5152

All Registry communications to:

C/- Link Market Services Limited

Locked Bag A14, Sydney South, NSW, 1235

Telephone: +61 1300 665 661

ASX Code: TAH

Email: tabcorp@linkmarketservices.com.au Website: www.linkmarketservices.com.au

DIVIDEND STATEMENT

Reference No.: X******8715
Payment Date: 17 September 2021
Record Date: 26 August 2021

100%

Security Description	Dividend Rate per Share	Participating Shares	Unfranked Amount	Franked Amount	Total Payment	Franking Credit		
TAH - ORDINARY FULLY PAID	\$0.07	1,280	\$0.00	\$89.60	\$89.60	\$38.40		
	L		\$0.00					
	N	Net Amount						
	R	Represented By:						
		Direct Credit amo	ount		AUD 89.60			
BANKING INSTRUCTIONS	The amount of AUD 89.60 was deposited to the bank account detailed below:							
	COMMONWE	COMMONWEALTH BANK OF AUSTRALIA						
	A M HEYNDYK & G UELLENDAHL BSB: 065-129 ACC: **1291							
	DIRECT CRE	DIT REFERENCE NO	D.: 1265164385					
FRANKING INFORMATION	Franked Rate	per Share			\$0.07			

The total amount together with the franking credit (if any) should be disclosed as assessable income in your Australian tax return.

Franking Percentage Company Tax Rate

24700 - Changes in Market Values of Investments

2022 Financial Year

Preparer Kelly Fu	Reviewer Kelly Fu	Status	s Completed	
Account Code	Description	CY Balance	LY Balance	Change
24700	Changes in Market Values of Investments	\$89,183.94	(\$116,718.62)	(176.41)%
	TOTAL	CY Balance	LY Balance	
		\$89,183.94	(\$116,718.62)	

Supporting Documents

- O Net Capital Gains Reconciliation Report
- Market Movement Report
- Realised Capital Gain Report Report

- ☐ Attach copies of Source Documentation (Contract Notes, Broker Statements, Chess Statements, Contracts of Sale, Managed Fund Statements etc)
- ☑ Attach copy of Market Movement report
- ☑ Attach copy of Net Capital Gains Reconciliation
- ☑ Attach copy of Realised Capital Gain Report
- ☐ Ensure all Asset Disposals have been entered
- ☑ Ensure all Market Values have been entered for June 30
- ☐ Ensure all Tax Deferred Distributions have been entered

Market Movement Report

As at 30 June 2022

					Unrealised				Realised		Т
Investment	Date	Description	Units	Accounting Cost Movement	Market Movement	Depreciation	Balance	Consideration	Accounting Cost Base	Accounting Profit/(loss)	
2B.AX - A2E	3 Australia Limit	ed				<u> </u>					
	01/07/2021	Opening Balance	1,000.00	0.00	0.00	0.00	1,260.00	0.00	0.00	0.00	
	31/03/2022	Revaluation	0.00	0.00	130.00	0.00	1,390.00	0.00	0.00	0.00	
	30/04/2022	Revaluation	0.00	0.00	(125.00)	0.00	1,265.00	0.00	0.00	0.00	
	30/06/2022	Revaluation	0.00	0.00	(165.00)	0.00	1,100.00	0.00	0.00	0.00	
	30/06/2022		1,000.00	0.00	(160.00)	0.00	1,100.00	0.00	0.00	0.00	
CIM.AX - Cim	ic Group Limite	d	,		(22 22,		,				
	01/07/2021	Opening Balance	235.00	0.00	0.00	0.00	4,648.30	0.00	0.00	0.00	
	31/03/2022	Revaluation	0.00	0.00	526.40	0.00	5,174.70	0.00	0.00	0.00	
	30/04/2022	Revaluation	0.00	0.00	(4.70)	0.00	5,170.00	0.00	0.00	0.00	
	10/05/2022	Merger	(235.00)	(8,714.95)	0.00	0.00	(3,544.95)	5,170.00	8,714.95	(3,544.95)	
	10/05/2022	Writeback	0.00	0.00	3,544.95	0.00	0.00	0.00	0.00	0.00	
	30/06/2022		0.00	(8,714.95)	4,066.65	0.00	0.00	5,170.00	8,714.95	(3,544.95)	
RANGERD1	I - 197 Grange I	Road Findon SA 5023		, ,	•			·	•	,	
-	01/07/2021	Opening Balance	1.00	0.00	0.00	0.00	1,379,635.78	0.00	0.00	0.00	
	30/06/2022	Revaluation	0.00	0.00	(89,635.78)	0.00	1,290,000.00	0.00	0.00	0.00	
	30/06/2022		1.00	0.00	(89,635.78)	0.00	1,290,000.00	0.00	0.00	0.00	
OAN.AX - Qa	ntas Airways Lir	mited			(00,00000)		,,,,,,,,,,,,,,,,,,,,,,,,,,,,,,,,,,,,,,,	-			
2	01/07/2021	Opening Balance	2,254.00	0.00	0.00	0.00	10,503.64	0.00	0.00	0.00	
	31/03/2022	Revaluation	0.00	0.00	1,352.40	0.00	11,856.04	0.00	0.00	0.00	
	30/04/2022	Revaluation	0.00	0.00	766.36	0.00	12,622.40	0.00	0.00	0.00	
	30/06/2022	Revaluation	0.00	0.00	(2,547.02)	0.00	10,075.38	0.00	0.00	0.00	
	30/06/2022		2,254.00	0.00	(428.26)	0.00	10,075.38	0.00	0.00	0.00	
TAH.AX - Tab	corp Holdings L	imited	,		, ,		•				
	01/07/2021	Opening Balance	1,280.00	0.00	0.00	0.00	6,630.40	0.00	0.00	0.00	
	31/03/2022	Revaluation	0.00	0.00	38.40	0.00	6,668.80	0.00	0.00	0.00	
	30/04/2022	Revaluation	0.00	0.00	320.00	0.00	6,988.80	0.00	0.00	0.00	
	26/05/2022	Demerger	0.00	(6,128.48)	0.00	0.00	860.32				
	30/06/2022	Revaluation	0.00	0.00	502.88	0.00	1,363.20	0.00	0.00	0.00	
	30/06/2022		1,280.00	(6,128.48)	861.28	0.00	1,363.20	0.00	0.00	0.00	
LC.AX - The	Lottery Corpora	ation Limited	,	., -,			,				
	26/05/2022	Demerger	1,280.00	6,128.48	0.00	0.00	6,128.48				
	30/06/2022	Revaluation	0.00	0.00	(342.88)	0.00	5,785.60	0.00	0.00	0.00	

Market Movement Report

As at 30 June 2022

			Unrealised			Realised			Total		
Investment	Date	Description	Units	Accounting Cost Movement	Market Movement	Depreciation	Balance	Consideration	Accounting Cost Base	Accounting Profit/(loss)	
	30/06/2022		1,280.00	6,128.48	(342.88)	0.00	5,785.60	0.00	0.00	0.00	
Total Market	Movement				(85,638.99)					(3,544.95)	(89,183.94)

Realised Capital Gains Report

For The Period 01 July 2021 - 30 June 2022

Investment	Accounting Treatment				Tax Treatment							
Purchase Contract Date	Disposal Contract Date	Units	Cost	Proceeds	Accounting Profit/(Loss)	Adjusted Cost Base	Reduced Cost Base	Indexed Cost Base	Indexed Gains	Discounted Gains (Gross)	Other Gains	Capital Loss
Shares in Lis	ted Companies (Australian)										
CIM.AX - C	Cimic Group Limite	d										
20/04/2007	10/05/2022	235.00	8,714.95	5,170.00	(3,544.95)	8,714.95	8,714.95	0.00	0.00	0.00	0.00	(3,544.95)
		235.00	8,714.95	5,170.00	(3,544.95)	8,714.95	8,714.95	0.00	0.00	0.00	0.00	(3,544.95)
		235.00	8,714.95	5,170.00	(3,544.95)	8,714.95	8,714.95	0.00	0.00	0.00	0.00	(3,544.95)
		235.00	8,714.95	5,170.00	(3,544.95)	8,714.95	8,714.95	0.00	0.00	0.00	0.00	(3,544.95)

Capital Gains Reconciliation Report

For The Period 01 July 2021 - 30 June 2022

	Total	Discounted	Indexed	Other	Notional
Losses available to offset					
Losses available to offset					
Carried forward from prior losses	28,857.00				
Carried forward from prior losses - Collectables	0.00				
Current year capital losses	0.00				
Current year capital losses - Collectables	0.00				
Total Losses Available	28,857.00				
Total Losses Available - Collectables	0.00				
Capital Gains					
Capital gains from disposal of assets	0.00	0.00	0.00	0.00	0.00
Capital gains from disposal of assets - Collectables	0.00	0.00	0.00	0.00	0.00
Capital gains from trust distributions	0.00	0.00	0.00	0.00	0.00
Capital Gains Before Losses applied	0.00	0.00	0.00	0.00	0.00
Losses and discount applied					
Losses applied	0.00	0.00	0.00	0.00	0.00
Losses applied - Collectables	0.00	0.00	0.00	0.00	0.00
Capital gains after losses applied	0.00	0.00	0.00	0.00	0.00
Capital gains after losses applied - Collectables	0.00	0.00	0.00	0.00	0.00
CGT Discount applied	0.00				
CGT Discount applied - Collectables					
	0.00				

Capital Gains Reconciliation Report

For The Period 01 July 2021 - 30 June 2022

	Total	Discounted	Indexed	Other	Notional
Net Capital Gain					
Net capital gain	0.00				
Net capital gain - Collectables	0.00				
Total Net Capital Gain (11A)	0.00				
Net Capital Losses Carried Forward to later income					
Net Capital Losses Carried Forward to later income years	28,857.00				
Net Capital Losses Carried Forward to later income years - Collectables	0.00				
Total Net Capital Losses Carried Forward to later income years (14V)	28,857.00				

<u>Note</u>

Refer to Realised Gains Report for details of Disposals at a Security level

Refer to Distribution Reconciliation Report for Trust Distribution details at a Security level

25000 - Interest Received

2022 Financial Year

Preparer Kelly Fu	Reviewer Kelly Fu	Status	Completed	
Account Code	Description	CY Balance	LY Balance	Change
BSATD3860	Bank SA Term Deposit ***3860	(\$407.04)	(\$1,014.43)	(59.88)%
CBA00901291	CBA - Premium Business Account ***1291		(\$1.50)	100%
	TOTAL	CY Balance	LY Balance	
		(\$407.04)	(\$1,015.93)	

Supporting Documents

- Interest Reconciliation Report Report
- o 60800 BSA TD 2022.pdf

- ☑ Attach Interest Reconciliation Report
- ☑ Ensure all interest has been recorded from Bank Statements
- ☑ Review Statements to ensure all TFN withheld has been input

Heyndyk Superannuation Fund Interest Reconciliation Report

For The Period 01 July 2021 - 30 June 2022

Date	Payment Amount	Gross Interest	TFN Withheld	Foreign Income	Foreign Credits
Term Deposits					
BSATD3860 Bank SA Term Deposit ***3860					
22/11/2021	153.73	153.73			
22/06/2022	253.31	253.31			
	407.04	407.04			
	407.04	407.04			
TOTAL	407.04	407.04			

Tax Return Reconciliation

	Totals	Tax Return Label
Gross Interest	407.04	11C







Term Deposit Account Statement

Date: 22nd December 2022

եվիրդիդիդիդիկիիիիիինիկիիրՈիկուիիեսկերդե

00454/047

HEYNDYK SUPERANNUATION FUND PO BOX 567 STIRLING SA 5152

Account Details

Number:

079 4038423860

Title:

HEYNDYK SUPERANNUATION FUND

Statement of your Term Deposit.

Investment Details

\$145,625.36 Opening balance \$145,625.36 Closing balance 2.25% pa Interest rate 12 Months Term 22 Jun 2022 Open/Rollover date 22 Jun 2023 Maturity At Maturity Interest payment frequency Added to Principal Interest paid method

Interest and Tax Details

Financial Year	1 JUL 2021 - 30 JUN 2022	1 JUL 2022 - 30 JUN 2023
Interest paid	\$407.04	\$0.00
TFN Withholding Tax	\$0.00	\$0.00
Non Resident Withholding Tax	\$0.00	\$0.00

Statement Period Activity From 22 Jun 2022 to 22 Dec 2022

*** No activity this statement period ***

Important Information

Maturity date shown is the date the term deposit matures unless it is withdrawn early. The Closing balance is the balance of your account on the last day of this statement period. Interest paid is gross interest which excludes any withholding tax deductions, on your term deposit during this statement period. Any adjustments to interest due to an early withdrawal will be reflected in the amount shown. The net interest paid to you is the Gross interest less any withholding tax deductions on your term deposit during the statement period. Withholding tax may be deducted if your Tax File Number (TFN) or Australian Business Number

26500 - Other Investment Income

2022 Financial Year

Preparer Kelly Fu	Reviewer Kelly Fu	Status	s N/A - Not Applic	cable
Account Code	Description	CY Balance	LY Balance	Change
OTHER	Other Income		(\$23.14)	100%
	TOTAL	CY Balance	LY Balance	
			(\$23.14)	

Supporting Documents

O General Ledger Report

Standard Checklist

☐ Attach all source documentation

General Ledger

As at 30 June 2022

Transaction Date	Description	Units	Debit	Credit	Balance \$
					0.00 DR

Total Debits: 0.00
Total Credits: 0.00

28000 - Property Income

2022 Financial Year

Preparer Kelly Fu	Reviewer Kelly Fu	Status		
Account Code	Description	CY Balance	LY Balance	Change
GRANGERD1	197 Grange Road Findon SA 5023	(\$78,000.00)	(\$76,500.00)	1.96%
	TOTAL	CY Balance	LY Balance	
		(\$78,000.00)	(\$76,500.00)	

Supporting Documents

- O General Ledger Report
- o 28000 Lease agreement.pdf

- ✓ Attach all source documentation e.g. Rental Statements, Lease Statements
- ☐ Attach Rental Property Statement Report

General Ledger

As at 30 June 2022

Transaction Date	Description	Units	Debit	Credit	Balance \$
Property Income	e (28000)				
197 Grange R	oad Findon SA 5023 (GRANGERD1)				
05/07/2021	Chq Dep Branch MOUNT BARKER			1,500.00	1,500.00 CR
19/07/2021	Chq Dep Branch MOUNT BARKER			3,000.00	4,500.00 CR
02/08/2021	Chq Dep Branch MOUNT BARKER			3,000.00	7,500.00 CR
07/08/2021	Transfer From GEORGE BELL rent 197 grg rd 060821 rent			1,500.00	9,000.00 CR
13/08/2021	Transfer From GEORGE BELL RENT 197 GRG RD 130821 RENT			1,500.00	10,500.00 CR
20/08/2021	Transfer From GEORGE BELL RENT 197 GRANGE RD			1,500.00	12,000.00 CR
27/08/2021	Transfer From GEORGE BELL rent 197 grg rd			1,500.00	13,500.00 CR
03/09/2021	Transfer From GEORGE BELL rent 197 grg rd			1,500.00	15,000.00 CR
10/09/2021	Transfer From GEORGE BELL RENT 197 GRG RD			1,500.00	16,500.00 CR
17/09/2021	Transfer From GEORGE BELL rent 197 grg rd			1,500.00	18,000.00 CR
24/09/2021	Transfer From GEORGE BELL rent 197 grg rd			1,500.00	19,500.00 CR
01/10/2021	Transfer From GEORGE BELL RENT 197 GRG RD			1,500.00	21,000.00 CR
08/10/2021	Transfer From GEORGE BELL rent 197 grg rd			1,500.00	22,500.00 CR
15/10/2021	Transfer From GEORGE BELL RENT 197 GRG RD			1,500.00	24,000.00 CR
22/10/2021	Transfer From GEORGE BELL rent 197 grg rd			1,500.00	25,500.00 CR
29/10/2021	Transfer From GEORGE BELL rent 197 grg rd			1,500.00	27,000.00 CR
05/11/2021	Transfer From GEORGE BELL rent 197 grg rd			1,500.00	28,500.00 CR
12/11/2021	Transfer From GEORGE BELL rent 197 grg rd			1,500.00	30,000.00 CR
19/11/2021	Transfer From GEORGE BELL rent 197 grg rd			1,500.00	31,500.00 CR
26/11/2021	Transfer From GEORGE BELL rent 197 grg rd			1,500.00	33,000.00 CR
03/12/2021	Transfer From GEORGE BELL RENT 197 GRG RD			1,500.00	34,500.00 CR
10/12/2021	Transfer From GEORGE BELL rent 197 grg rd			1,500.00	36,000.00 CR
17/12/2021	Transfer From GEORGE BELL rent 197 grg rd			1,500.00	37,500.00 CR
24/12/2021	Transfer From GEORGE BELL rent 197 grg rd			1,500.00	39,000.00 CR
31/12/2021	Transfer From GEORGE BELL RENT 197 GRG RD			1,500.00	40,500.00 CR
07/01/2022	Transfer From GEORGE BELL rent 197 grg rd			1,500.00	42,000.00 CR
14/01/2022	Transfer From GEORGE BELL rent 197 grg rd			1,500.00	43,500.00 CR
21/01/2022	Transfer From GEORGE BELL rent 197 grg rd			1,500.00	45,000.00 CR
28/01/2022	Transfer From GEORGE BELL RENT 197 GRG RD			1,500.00	46,500.00 CR
04/02/2022	Transfer From GEORGE BELL RENT 197 GRG RD			1,500.00	48,000.00 CR
11/02/2022	Transfer From GEORGE BELL RENT 197			1,500.00	49,500.00 CR
18/02/2022	GRG RD Transfer From GEORGE BELL rent 197 grg rd			1,500.00	51,000.00 CR
25/02/2022	Transfer From GEORGE BELL RENT 197			1,500.00	52,500.00 CR
04/03/2022	GRG RD Transfer From GEORGE BELL RENT 197 GRG RD			1,500.00	54,000.00 CR

General Ledger

As at 30 June 2022

Transaction Date	Description	Units	Debit	Credit	Balance \$
11/03/2022	Transfer From GEORGE BELL rent 197 grg rd			1,500.00	55,500.00 CR
18/03/2022	Transfer From GEORGE BELL RENT 197 GRG RD			1,500.00	57,000.00 CR
25/03/2022	Transfer From GEORGE BELL rent 197 grg rd			1,500.00	58,500.00 CR
01/04/2022	Transfer From GEORGE BELL RENT 197 GRG RD			1,500.00	60,000.00 CR
08/04/2022	Transfer From GEORGE BELL RENT 197 GRG RD			1,500.00	61,500.00 CR
14/04/2022	Transfer From GEORGE BELL rent 197 grg rd			1,500.00	63,000.00 CR
22/04/2022	Transfer From GEORGE BELL Rent 197 grange rd			1,500.00	64,500.00 CR
29/04/2022	Transfer From GEORGE BELL RENT 197 GRG RD			1,500.00	66,000.00 CR
06/05/2022	Transfer From GEORGE BELL RENT 197 GRG RD			1,500.00	67,500.00 CR
13/05/2022	Transfer From GEORGE BELL RENT 197 GRG RD			1,500.00	69,000.00 CR
20/05/2022	Transfer From GEORGE BELL rent 197 grg rd			1,500.00	70,500.00 CR
27/05/2022	Transfer From GEORGE BELL rent 197 grg rd			1,500.00	72,000.00 CR
03/06/2022	Transfer From GEORGE BELL rent 197 grg rd			1,500.00	73,500.00 CR
10/06/2022	Transfer From GEORGE BELL rent 197 grg rd			1,500.00	75,000.00 CR
17/06/2022	Transfer From GEORGE BELL RENT 197 GRG RD			1,500.00	76,500.00 CR
24/06/2022	Transfer From GEORGE BELL RENT 197 GRG RD			1,500.00	78,000.00 CR
				78,000.00	78,000.00 CR

Total Debits: 0.00

Total Credits: 78,000.00

PREMISES

- The Landlord gives the Tenant the right to occupy the premises located at...
- 197 GRANGE ROAD AND 1 CRITTENDEN ROAD
- FINDON S.A 5023 ADJACENT PROPERTIES

(Premises), including all fixtures and fittings listed in the inventory sheet attached to this Agreement (which inventory shall form an integral part of this Agreement), signed by the Parties as being an accurate account of all fixtures and fittings located in or on the Premises.

PERMITTED

The Premises shall only be used for the following purpose(s)

USE OF

5 AS PER MEMORANDUM OF ARTICLES

PREMISES

(Leave blank if there is not going to be a security deposit):

SECURITY 6.

The Tenant must pay a security deposit of \$..... to the Landlord or

DEPOSIT the Landlord's

agent on or before the date of signing this Agreement. The security deposit will be held in a prescribed trust account for that purpose. Unless otherwise agreed between the Parties, the security deposit will accrue interest at the rate of % per annum. All costs and fees relating to the prescribed trust account (if any) shall be at the cost of the Tenant.

RENT

A MONTHLY...... rental of \$...6,500.00 plus GST, is payable in advance and in equal 12 installments starting on the 1ST day of July 2013 (Rent). The Rent must be paid:

- To the Landlord at POB 567 STIRLING S.A 5151 or
- At any other reasonable place the Landlord names in writing; or
- Into the following account COMMONWEALTH BANK ACC NO 065 129 0090 1291 C)
- or any other account nominated by the Landlord.

TERM

The initial term of this Agreement is 5 YEARS commencing on 1ST July 2013...... and ending on 30 June 2018..... (Term).

OPTION TO RENEW

Subject to the Tenant's compliance with all of the terms and conditions of this Agreement, the Landlord offers the Tenant a renewal for an additional term of 5 YEARS years. In the event that the Tenant does not exercise their option to renew this Agreement in accordance with this provision, the Tenant agrees, at all times, to be bound by all of the remaining terms and conditions of this Agreement.

\$6500×12 = \$\$\$ovo annally.

30100 - Accountancy Fees

2022 Financial Year

Preparer Kelly Fu	Reviewer Kelly Fu	Status	s Completed	
Account Code	Description	CY Balance	LY Balance	Change
30100	Accountancy Fees	\$1,870.00	\$1,870.00	0%
	TOTAL	CY Balance	LY Balance	
		\$1,870.00	\$1,870.00	

Supporting Documents

- O General Ledger Report
- o 30100 Accounting fee paid 2022.pdf

- ☐ Attach all source documentation
- ☐ Ensure all Transactions have been entered

General Ledger

As at 30 June 2022

Transaction Description Date	Units	Debit	Credit	Balance \$
Accountancy Fees (30100)				
Accountancy Fees (30100)				
19/05/2022 000350		1,870.00		1,870.00 DR
		1,870.00		1,870.00 DR

Total Debits: 1,870.00

Total Credits: 0.00



PH: (08) 8271 9555 FAX: (08) 8271 9522 reception@pdkfinancial.com.au ABN 15 600 661 381

TAX INVOICE

Invoice Date 02 May 2022

Invoice No. 43426

Client Code HODGSF

Heyndyk Superannuation Fund PO Box 567 STIRLING SA 5152

To our Professional Fees and Charges in attending to the following :-

Preparation of Financial Statements and Statutory Minutes for the Heyndyk Superannuation Fund for the year ended 30 June 2021.

Preparation and lodgement of Fund Income Tax Return for the Heyndyk Superannuation Fund for the year ended 30 June 2021 including schedules as required.

Preparation of pension documentation.

Invoice No:

×

Client Code: HODGSF

Our Fee Total 1,700.00 Plus: GST 170.00 **TOTAL FEE** \$1.870.00

	Remittance Advice - Please return with your payment
	Payment required within Fourteen (14) Days from date of Invoice
	Invoice Due Date - 16 May 2022
Please forward cheques to:	Credit Card: Mastercard/Visa (Please circle)
PDK Financial Synergy P/L PO Box 3685 ADELAIDE SA 5000	Card No: Expires:/
For Direct Deposit: BSB: 035-000	Name on Card:
Account No: 683075	Signature:

Invoice No: 43426 Amount Due: \$1,870.00 Amount Pa Liability limited by a scheme approved under Professional Standards Legislation

Amount Paid: \$_

30400 - ATO Supervisory Levy

2022 Financial Year

Preparer Kelly Fu	Reviewer Kelly Fu	Status	Completed	
Account Code	Description	CY Balance	LY Balance	Change
30400	ATO Supervisory Levy	\$259.00	\$259.00	0%
	TOTAL	CY Balance	LY Balance	
		\$259.00	\$259.00	

Supporting Documents

O General Ledger Report

- ✓ Attach all source documentation
- ☑ Ensure all Transactions have been entered

General Ledger

As at 30 June 2022

Transaction Description Date	Units	Debit	Credit	Balance \$
ATO Supervisory Levy (30400)				
ATO Supervisory Levy (30400)				
23/05/2022 000351		259.00		259.00 DR
		259.00		259.00 DR

Total Debits: 259.00
Total Credits: 0.00

30700 - Auditor's Remuneration

2022 Financial Year

Preparer Kelly Fu	Reviewer Kelly Fu	Status	Completed	
Account Code	Description	CY Balance	LY Balance	Change
30700	Auditor's Remuneration	\$825.00	\$825.00	0%
	TOTAL	CY Balance	LY Balance	
		\$825.00	\$825.00	

Supporting Documents

- O General Ledger Report
- o 30700 Auditing fee paid 2022.pdf

- ✓ Attach all source documentation
- ☑ Ensure all Transactions have been entered

General Ledger

As at 30 June 2022

Transaction Description Date	Units	Debit	Credit	Balance \$
Auditor's Remuneration (30700)				
Auditor's Remuneration (30700)				
19/05/2022 000350		825.00		825.00 DR
		825.00		825.00 DR

Total Debits: 825.00
Total Credits: 0.00



PH: (08) 8271 9555 FAX: (08) 8271 9522 reception@pdkfinancial.com.au ABN 15 600 661 381

TAX INVOICE

Invoice Date 02 May 2022

Invoice No. 43425

Client Code HODGSF

Heyndyk Superannuation Fund PO Box 567 STIRLING SA 5152

To our Professional Fees and Charges in attending to the following :-

Annual audit of the records, financial statements and tax return of the Heyndyk Superannuation Fund for the year ended 30 June 2021 as required under SIS Regulations.

Preparation of Audit Report.

Review of statutory minute book documentation for history of fund per requirements under SIS Legislation.

Our Fee Total 750.00 Plus: GST 75.00 **TOTAL FEE** \$825.00

<	

Remittance Advice - Please return with your payment

Payment required within Fourteen (14) Days from date of Invoice

Invoice Due Date - 16 May 2022

Please forward cheques to:

PDK Financial Synergy P/L

PO Box 3685

Card No: ADELAIDE SA 5000

Invoice No:

For Direct Deposit:

BSB: 035-000 Account No: 683075

Client Code: HODGSF

Credit Card: Mastercard/Visa (Please circle)

Name on Card:

Expires:

Signature:

43425 Amount Due: \$825.00 Amount Paid: \$_ Liability limited by a scheme approved under Professional Standards Legislation

31500 - Bank Charges

2022 Financial Year

Preparer Kelly Fu	Reviewer Kelly Fu	Status	S Completed	
Account Code	Description	CY Balance	LY Balance	Change
31500	Bank Charges	\$20.00	\$5.00	300%
	TOTAL	CY Balance	LY Balance	:
		\$20.00	\$5.00	

Supporting Documents

O General Ledger Report

- ✓ Attach all source documentation
- ☑ Ensure all Transactions have been entered

General Ledger

As at 30 June 2022

Transaction Date	Description	Units	Debit	Credit	Balance \$
Bank Charges (3	31500)				
Bank Charges	(31500)				
01/07/2021	BANK CHARGES - Paper Statement Fee		2.50		2.50 DR
01/09/2021	BANK CHARGES - Paper Statement Fee		2.50		5.00 DR
01/10/2021	Paper Statement Fee		2.50		7.50 DR
01/12/2021	Paper Statement Fee		2.50		10.00 DR
01/01/2022	Paper Statement Fee		2.50		12.50 DR
01/03/2022	Paper Statement Fee		2.50		15.00 DR
01/04/2022	Paper Statement Fee		2.50		17.50 DR
01/06/2022	Paper Statement Fee		2.50		20.00 DR
			20.00		20.00 DR

Total Debits: 20.00

Total Credits: 0.00

41600 - Pensions Paid

2022 Financial Year

Preparer Kelly Fu	Reviewer Kelly Fu	Status		
Account Code	Description	CY Balance	LY Balance	Change
HEYADR00004P	(Pensions Paid) Heyndyk, Adrianus - Pension (Pension)	\$53,490.00	\$44,721.00	19.61%
	TOTAL	CY Balance	LY Balance	
		\$53,490.00	\$44,721.00	

Supporting Documents

O Pension Summary Report (Report)

Standard Checklist

- ☑ Attach copy of Pension Summary Report
- ☑ Ensure Member(s) have been advised of pension for coming year
- ☑ Ensure Minimum Pension has been paid for each account

Pension Summary

As at 30 June 2022

Member Name: Heyndyk, Adrianus

Member Age: 78* (Date of Birth: Provided)

Member Code	Pension Type	Pension Start Date	Tax Free	Min / PF	Minimum	Maximum	Gross Pension Payments	PAYG	Net Pension Payment	Amount to reach Minimum
HEYADR 00004P	Account Based Pension	01/07/2012	6.29%	3.00%	\$47,420.00*	N/A	\$53,490.00	\$0.00	\$53,490.00	NIL

^{*}COVID-19 50% reduction has been applied to the minimum pension amount.

			\$47,420.00	\$0.00	\$53,490.00	\$0.00	\$53,490.00	\$0.00
Total :								
			\$47,420.00	\$0.00	\$53,490.00	\$0.00	\$53,490.00	\$0.00

^{*}Age as at 01/07/2021 or pension start date for new pensions.

48500 - Income Tax Expense

2022 Financial Year

Preparer Kelly Fu	Reviewer Kelly Fu	Status Completed				
Account Code	Description	CY Balance	LY Balance	Change		
48500	Income Tax Expense	(\$94.61)	(\$41.14)	129.97%		
	TOTAL	CY Balance	LY Balance			
		(\$94.61)	(\$41.14)			

Supporting Documents

No supporting documents

49000 - Profit/Loss Allocation Account

2022 Financial Year

Preparer Kelly Fu	Reviewer Kelly Fu	Status		
Account Code	Description	CY Balance	LY Balance	Change
49000	Profit/Loss Allocation Account	(\$66,733.79)	\$146,721.85	(145.48)%
	TOTAL	CY Balance	LY Balance	
		(\$66,733.79)	\$146,721.85	

Supporting Documents

No supporting documents

50000 - Members

2022 Financial Year

Preparer Kelly FuReviewer Kelly FuStatus Completed

Account Code	Description	Opening Balance	Contribution Income	Earnings	Member Payments	Tax & Fees	Closing Balance	Change
HEYADR00004P	Heyndyk, Adrianus - Pension (Pension)	(\$1,580,674.90)		\$13,243.79	\$53,490.00		(\$1,513,941.11)	(4.22)%
	TOTAL	Opening Balance	Contribution Income	Earnings	Member Payments	Tax & Fees	Closing Balance	
		(\$1,580,674.90)		\$13,243.79	\$53,490.00		(\$1,513,941.11)	

Supporting Documents

Members Summary Report

• Members Statements Report

Standard Checklist

☑ Attach copies of Members Statements

Members Statement

Adrianus Heyndyk

6 Sprigg Road

Picadilly, South Australia, 5151, Australia

Your Details

Date of Birth: Provided
Age: 79
Tax File Number: Provided
Date Joined Fund: 18/01/2001
Service Period Start Date: 18/01/2001

Date Left Fund:

Member Code: HEYADR00004P
Account Start Date: 01/07/2012
Account Phase: Retirement Phase

Account Description: Pension

Nominated Beneficiaries:

N/A

Nomination Type:

N/A

Vested Benefits:

1,513,941.11

Total Death Benefit:

1,513,941.11

Current Salary:
Previous Salary:
Disability Benefit:

0.00

0.00

Your Balance

Total Benefits 1,513,941.11

Preservation Components

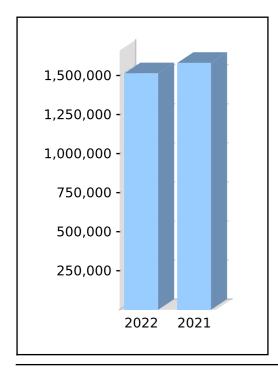
Preserved

Unrestricted Non Preserved 1,513,941.11

Restricted Non Preserved

Tax Components

Tax Free (6.29%) 95,297.08 Taxable 1,418,644.03



Your Detailed Account Summary

This Year

Opening balance at 01/07/2021

1,580,674.90

Increases to Member account during the period

Employer Contributions

Personal Contributions (Concessional)

Personal Contributions (Non Concessional)

Government Co-Contributions

Other Contributions

Proceeds of Insurance Policies

Transfers In

Net Earnings (13,243.79)

Internal Transfer In

Decreases to Member account during the period

Pensions Paid 53,490.00

Contributions Tax

Income Tax

No TFN Excess Contributions Tax

Excess Contributions Tax

Refund Excess Contributions

Division 293 Tax

Insurance Policy Premiums Paid

Management Fees

Member Expenses

Benefits Paid/Transfers Out

Superannuation Surcharge Tax

Internal Transfer Out

Closing balance at 30/06/2022 1,513,941.11

Members Statement

Jacqueline Klomp

45 Beach Street

Grange, South Australia, 5022, Australia

Your Details

Date of Birth: Provided
Age: 51
Tax File Number: Provided
Date Joined Fund: 06/02/2020

Service Period Start Date:

Date Left Fund:

Member Code: KLOJAC00001A
Account Start Date: 06/02/2020

Account Phase: Accumulation Phase

Account Description: Accumulation

Nominated Beneficiaries:

N/A

Nomination Type:

N/A

Vested Benefits:

Total Death Benefit:

Your Balance

Total Benefits

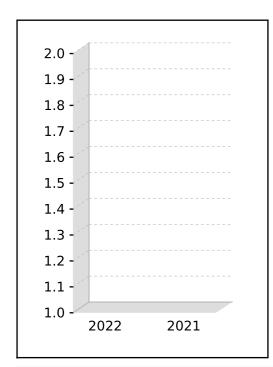
Preservation Components

Preserved

Unrestricted Non Preserved Restricted Non Preserved

Tax Components

Tax Free Taxable



Your Detailed Account Summary

This Year

Opening balance at 01/07/2021

Increases to Member account during the period

Employer Contributions

Personal Contributions (Concessional)

Personal Contributions (Non Concessional)

Government Co-Contributions

Other Contributions

Proceeds of Insurance Policies

Transfers In

Net Earnings

Internal Transfer In

Decreases to Member account during the period

Pensions Paid

Contributions Tax

Income Tax

No TFN Excess Contributions Tax

Excess Contributions Tax

Refund Excess Contributions

Division 293 Tax

Insurance Policy Premiums Paid

Management Fees

Member Expenses

Benefits Paid/Transfers Out

Superannuation Surcharge Tax

Internal Transfer Out

Closing balance at 30/06/2022

0.00

Heyndyk Superannuation Fund Members Summary As at 30 June 2022

	Increases				Decreases						
Opening Balances	Contributions	Transfers In	Net Earnings	Insurance Proceeds	Pensions Paid	Contributions Tax	Taxes Paid	Benefits Paid/ Transfers Out	Insurance Premiums	Member Expenses	Closing Balance
Adrianus Heynd	yk (Age: 79)										
HEYADR00004P	- Pension - Tax Free	e: 6.29%									
1,580,674.90			(13,243.79)		53,490.00						1,513,941.11
1,580,674.90			(13,243.79)		53,490.00						1,513,941.11
Jacqueline Klom	p (Age: 51)										
KLOJAC00001A	- Accumulation										
1,580,674.90			(13,243.79)		53,490.00						1,513,941.11

60400 - Bank Accounts

2022 Financial Year

Preparer Kelly Fu	Reviewer Kelly Fu	Reviewer Kelly Fu Status		
Account Code	Description	CY Balance	LY Balance	Change
CBA00901291	CBA - Premium Business Account ***1291	\$52,550.08	\$30,560.44	71.95%
	TOTAL	CY Balance	LY Balance	
		\$52,550.08	\$30,560.44	

Supporting Documents

- O Bank Statement Report Report
- o 60400 CBA bank statements 2022.pdf

Standard Checklist

- ☑ Attach Copies of Bank Statements
- ☑ Attach copy of Bank Statement Report
- ☑ Ensure all Balances match Statement Balances at June 30
- ☑ Ensure all Transactions have been entered

Bank Statement Report

For The Period 01 July 2021 to 30 June 2022

Chart Code: 60400 / CBA00901291

Account Name: CBA - Premium Business Account ***1291

BSB and Account Number: 065129 00901291

Closing Balance Opening Balance Total Debits Total Credits

\$ 30,560.44 \$ 64,222.86 \$ 52,550.08 \$ 86,212.50

	Used

BGL Bank Data Service Variance Statement Balance

Date	Description	Debit	Credit	Ledger Balance	Statement Balance	Variance
		\$	\$	\$	\$	\$
01/07/2021	Opening Balance			30,560.44		
01/07/2021	BANK CHARGES - Paper Statement Fee	2.50		30,557.94		
05/07/2021	Chq Dep Branch MOUNT BARKER		1,650.00	32,207.94		
05/07/2021	Direct Credit 207278 CIM LIMITED JUL21-00819942		141.00	32,348.94		
19/07/2021	[System Matched Income Data] Chq Dep Branch MOUNT BARKER		3,300.00	35,648.94		
02/08/2021	Chq Dep Branch MOUNT BARKER		3,300.00	38,948.94		
07/08/2021	Transfer From GEORGE BELL rent 197 grg rd 060821		1,650.00	40,598.94		
13/08/2021	rent Transfer From GEORGE BELL RENT 197 GRG RD		1,650.00	42,248.94		
16/08/2021	130821 RENT Wdl Branch MOUNT BARKER	10,000.00		32,248.94		
20/08/2021	Transfer From GEORGE BELL RENT 197 GRANGE		1,650.00	33,898.94		
27/08/2021	RD Transfer From GEORGE BELL rent 197 grg rd		1,650.00	35,548.94		
01/09/2021	BANK CHARGES - Paper Statement Fee	2.50		35,546.44		
03/09/2021	Transfer From GEORGE BELL rent 197 grg rd		1,650.00	37,196.44		
10/09/2021	Transfer From GEORGE BELL RENT 197 GRG RD		1,650.00	38,846.44		
17/09/2021	Transfer From GEORGE BELL rent 197 grg rd		1,650.00	40,496.44		
17/09/2021	Direct Credit 071224 TAH FNL DIV 001265164385		89.60	40,586.04		
24/09/2021	[System Matched Income Data] Transfer From GEORGE BELL rent 197 grg rd		1,650.00	42,236.04		

Bank Statement Report

For The Period 01 July 2021 to 30 June 2022

Date	Description	Debit \$	Credit \$	Ledger Balance \$	Statement Balance \$	Variance \$
01/10/2021	Paper Statement Fee	2.50		42,233.54		
01/10/2021	Transfer From GEORGE BELL RENT 197 GRG RD		1,650.00	43,883.54		
07/10/2021	Direct Credit 207278 CIM LIMITED OCT21-00819672		98.70	43,982.24		
08/10/2021	[System Matched Income Data] Transfer From GEORGE BELL rent 197 grg rd		1,650.00	45,632.24		
11/10/2021	Wdl Branch MOUNT BARKER	10,000.00		35,632.24		
15/10/2021	Transfer From GEORGE BELL RENT 197 GRG RD		1,650.00	37,282.24		
22/10/2021	Transfer From GEORGE BELL rent 197 grg rd		1,650.00	38,932.24		
29/10/2021	Transfer From GEORGE BELL rent 197 grg rd		1,650.00	40,582.24		
05/11/2021	Transfer From GEORGE BELL rent 197 grg rd		1,650.00	42,232.24		
12/11/2021	Transfer From GEORGE BELL rent 197 grg rd		1,650.00	43,882.24		
19/11/2021	Transfer From GEORGE BELL rent 197 grg rd		1,650.00	45,532.24		
22/11/2021	Wdl Branch MOUNT BARKER	10,000.00		35,532.24		
26/11/2021	Transfer From GEORGE BELL rent 197 grg rd		1,650.00	37,182.24		
01/12/2021	Paper Statement Fee	2.50		37,179.74		
03/12/2021	Transfer From GEORGE BELL RENT 197 GRG RD		1,650.00	38,829.74		
10/12/2021	Transfer From GEORGE BELL rent 197 grg rd		1,650.00	40,479.74		
17/12/2021	Transfer From GEORGE BELL rent 197 grg rd		1,650.00	42,129.74		
24/12/2021	Transfer From GEORGE BELL rent 197 grg rd		1,650.00	43,779.74		
31/12/2021	Transfer From GEORGE BELL RENT 197 GRG RD		1,650.00	45,429.74		
01/01/2022	Paper Statement Fee	2.50		45,427.24		
07/01/2022	Transfer From GEORGE BELL rent 197 grg rd		1,650.00	47,077.24		
	·	2.50	1,650.00	•		

Bank Statement Report

For The Period 01 July 2021 to 30 June 2022

Date	Description	Debit \$	Credit \$	Ledger Balance \$	Statement Balance \$	Variance \$
14/01/2022	Transfer From GEORGE BELL rent 197 grg rd	•	1,650.00	48,727.24	Ψ	Ψ
18/01/2022	Wdl Branch MOUNT BARKER	10,000.00	1,000.00	38,727.24		
21/01/2022	Transfer From GEORGE BELL rent 197 grg rd	10,000.00	1,650.00	40,377.24		
28/01/2022	Transfer From GEORGE BELL RENT 197 GRG RD		1,650.00	42,027.24		
04/02/2022	Transfer From GEORGE BELL RENT 197 GRG RD		1,650.00	43,677.24		
11/02/2022	Transfer From GEORGE BELL RENT 197 GRG RD		1,650.00	45,327.24		
18/02/2022	Transfer From GEORGE BELL rent 197 grg rd		1,650.00	46,977.24		
21/02/2022	Wdl Branch MOUNT BARKER	10,000.00		36,977.24		
25/02/2022	Transfer From GEORGE BELL RENT 197 GRG RD		1,650.00	38,627.24		
01/03/2022	Paper Statement Fee	2.50		38,624.74		
04/03/2022	Transfer From GEORGE BELL RENT 197 GRG RD		1,650.00	40,274.74		
11/03/2022	Transfer From GEORGE BELL rent 197 grg rd		1,650.00	41,924.74		
17/03/2022	Direct Credit 071224 TAH ITM DIV 001272572960		83.20	42,007.94		
18/03/2022	[System Matched Income Data] Transfer From GEORGE BELL RENT 197 GRG RD		1,650.00	43,657.94		
25/03/2022	Transfer From GEORGE BELL rent 197 grg rd		1,650.00	45,307.94		
01/04/2022	Paper Statement Fee	2.50		45,305.44		
01/04/2022	Transfer From GEORGE BELL RENT 197 GRG RD		1,650.00	46,955.44		
08/04/2022	Transfer From GEORGE BELL RENT 197 GRG RD		1,650.00	48,605.44		
14/04/2022	Transfer From GEORGE BELL rent 197 grg rd		1,650.00	50,255.44		
22/04/2022	Transfer From GEORGE BELL Rent 197 grange rd		1,650.00	51,905.44		
26/04/2022	Wdl Branch MOUNT BARKER	10,000.00		41,905.44		

Bank Statement Report

For The Period 01 July 2021 to 30 June 2022

Date	Description	Debit \$	Credit \$	Ledger Balance \$	Statement Balance \$	Variance \$
29/04/2022	Transfer From GEORGE BELL RENT 197 GRG RD		1,650.00	43,555.44		
06/05/2022	Transfer From GEORGE BELL RENT 197 GRG RD		1,650.00	45,205.44		
13/05/2022	Transfer From GEORGE BELL RENT 197 GRG RD		1,650.00	46,855.44		
19/05/2022	000350	2,695.00		44,160.44		
20/05/2022	Transfer From GEORGE BELL rent 197 grg rd		1,650.00	45,810.44		
23/05/2022	000351	217.86		45,592.58		
27/05/2022	Transfer From GEORGE BELL rent 197 grg rd		1,650.00	47,242.58		
31/05/2022	000352	1,290.00		45,952.58		
01/06/2022	Paper Statement Fee	2.50		45,950.08		
03/06/2022	Transfer From GEORGE BELL rent 197 grg rd		1,650.00	47,600.08		
10/06/2022	Transfer From GEORGE BELL rent 197 grg rd		1,650.00	49,250.08		
17/06/2022	Transfer From GEORGE BELL RENT 197 GRG RD		1,650.00	50,900.08		
24/06/2022	Transfer From GEORGE BELL RENT 197 GRG RD		1,650.00	52,550.08		
30/06/2022	CLOSING BALANCE			52,550.08		
		64,222.86	86,212.50			

Bank Statement Report

For The Period 01 July 2021 to 30 June 2022

Chart Code: 60800 / BSATD3860

Account Name: Bank SA Term Deposit ***3860

BSB and Account Number:

\$ 145,218.32

Opening Balance - Total Debits + Total Credits = Closing Balance

\$ 407.04

\$ 145,625.36

Date	Description	Debit	Credit	Ledger Balance	Statement Balance	Variance
		\$	\$	\$	\$	\$
01/07/2021	Opening Balance			145,218.32		
22/11/2021	Interest		153.73	145,372.05		
22/06/2022	Interest		253.31	145,625.36		
30/06/2022	CLOSING BALANCE			145,625.36		
			407.04			

Data Feed Used



Australian credit licence 234945

եվՈրՈլիՈլիՈրիլիեսդոնընթոլե

047

THE SECRETARY HEYNDYK SUPERANNUATION FUND PO BOX 567 STIRLING SA 5152



Statement 246 (Page 1 of 2) **Account Number** 06 5129 00901291 Statement Period 12 Jun 2022 - 11 Jul 2022 \$45,847.58 CR Closing Balance **Enquiries** 13 1998 (24 hours a day, 7 days a week)



Business Transaction Account

If this account has an attached overdraft limit or facility which is secured over your primary place of residence or over a residential Investment property you should ensure that the property is insured in accordance with the terms and conditions of the mortgage. If you have any queries about your insurance cover you should contact your insurer. Information on property insurance can also be found on www.moneysmart.gov.au. Note, if this account has an attached overdraft limit or facility and we send you a statement every 4 or 6 months, we will update your statement preference to every 3 months as part of changes made to the new Banking Code of Practice from 1 July 2019.

HEYNDYK SUPERANNUATION FUND Name:

Have you checked your statement today? It's easy to find out more information about each of your Note:

transactions by logging on to the CommBank App or NetBank. Should you have any questions on fees or see an error please contact us on the details above. Cheque proceeds are available when

cleared.

Date	Transaction		Debit	Credit	Balance
12 Jun	2022 OPENING BALANCE				\$49,250.08 CR
17 Jun	Transfer From GEORGE BELL RENT 197 GRG RD	RENT		1,650.00	\$50,900.08 CR
24 Jun	Transfer From GEORGE BELL RENT 197 GRG RD	Aint		1,650.00	\$52,550.08 CR
01 Jul	Paper Statement Fee		2.50		\$52,547.58 CR
01 Jul	Transfer From GEORGE BELL rent 197 grg rd	PENT		1,650.00	\$54,197.58 CR
04 Jul	Wdl Branch MOUNT BARKER	TRANS TO PRIVATE	10,000.00		\$44,197.58 CR
08 Jul	Transfer From GEORGE BELL rent 197 grg rd	RENT		1,650.00	\$45,847.58 CR
11 Jul :	2022 CLOSING BALANCE				\$45,847.58 CR

Opening balance	(#1)	Total debits	+	Total credits	=	Closing balance	
\$49,250.08 CR		\$10,002.50		\$6,600.00		\$45,847.58 CR	



Commonwealth Bank of Australia ABN 48 123 123 124 AFSL and Australian credit licence 234945



եփկիվըՍդիկիկիհեսթելիսլե

047

THE SECRETARY
HEYNDYK SUPERANNUATION FUND
PO BOX 567
STIRLING SA 5152

Your Statement

Statement 245

(Page 1 of 2)

Account Number

06 5129 00901291

Statement

Period

12 May 2022 - 11 Jun 2022

Closing Balance

\$49,250.08 CR

Enquiries

13 1998

(24 hours a day, 7 days a week)



Business Transaction Account

If this account has an attached overdraft limit or facility which is secured over your primary place of residence or over a residential Investment property you should ensure that the property is insured in accordance with the terms and conditions of the mortgage. If you have any queries about your insurance cover you should contact your insurer. Information on property insurance can also be found on www.moneysmart.gov.au. Note, if this account has an attached overdraft limit or facility and we send you a statement every 4 or 6 months, we will update your statement preference to every 3 months as part of changes made to the new Banking Code of Practice from 1 July 2019.

Name:

HEYNDYK SUPERANNUATION FUND

Note:

Have you checked your statement today? It's easy to find out more information about each of your transactions by logging on to the CommBank App or NetBank. Should you have any questions on fees or see an error please contact us on the details above. Cheque proceeds are available when cleared.

Date Transaction	Debit	Credit	Balance
12 May 2022 OPENING BALANCE			\$45,205.44 CR
13 May Transfer From GEORGE BELL RENT 197 GRG RD		1,650.00	\$46,855.44 CR
19 May Chq 000350 presented PTS K	2,695.00		\$44,160.44 CR
20 May Transfer From GEORGE BELL rent 197 grg rd		1,650.00	\$45,810.44 CR
23 May Chq 000351 presented ATO SUPER LEVY	217.86		\$45,592.58 CR
27 May Transfer From GEORGE BELL rent 197 grg rd		1,650.00	\$47,242.58 CR
31 May Chq 000352 presented LAND TAR	1,290.00		\$45,952.58 CR
01 Jun Paper Statement Fee	2.50		\$45,950.08 CR
03 Jun Transfer From GEORGE BELL rent 197 grg rd		1,650.00	\$47,600.08 CR
10 Jun Transfer From GEORGE BELL rent 197 grg rd		1,650.00	\$49,250.08 CR
11 Jun 2022 CLOSING BALANCE			\$49,250.08 CR

Opening balance	•	Total debits	+	Total credits	=	Closing balance
\$45,205.44 CR		\$4,205.36		\$8,250.00		\$49,250.08 CR



ե**իկիլկիսիթիկին**որելիոլն

047

THE SECRETARY
HEYNDYK SUPERANNUATION FUND
PO BOX 567
STIRLING SA 5152

Your Statement

Statement 244 (Page 1 of 2)

Account Number

06 5129 00901291

Statement

Period 12 Apr 2022 - 11 May 2022

Closing Balance

\$45,205.44 CR

Enquiries

13 1998

(24 hours a day, 7 days a week)



Business Transaction Account

If this account has an attached overdraft limit or facility which is secured over your primary place of residence or over a residential Investment property you should ensure that the property is insured in accordance with the terms and conditions of the mortgage. If you have any queries about your insurance cover you should contact your insurer. Information on property insurance can also be found on www.moneysmart.gov.au. Note, if this account has an attached overdraft limit or facility and we send you a statement every 4 or 6 months, we will update your statement preference to every 3 months as part of changes made to the new Banking Code of Practice from 1 July 2019.

Name: HEYNDYK SUPERANNUATION FUND

Note:

Have you checked your statement today? It's easy to find out more information about each of your transactions by logging on to the CommBank App or NetBank. Should you have any questions on fees or see an error please contact us on the details above. Cheque proceeds are available when

cleared.

Date	Transaction		Debit	Credit	Balance
12 Apr	2022 OPENING BALANCE				\$48,605.44 CR
14 Apr	Transfer From GEORGE BELL rent 197 grg rd			1,650.00	\$50,255.44 CR
22 Apr	Transfer From GEORGE BELL Rent 197 grange rd			1,650.00	\$51,905.44 CR
26 Apr	Wdl Branch MOUNT BARKER	TRANS TO PROVOTE	10,000.00		\$41,905.44 CR
29 Apr	Transfer From GEORGE BELL RENT 197 GRG RD			1,650.00	\$43,555.44 CR
06 May	Transfer From GEORGE BELL RENT 197 GRG RD			1,650.00	\$45,205.44 CR
11 May	2022 CLOSING BALANCE				\$45,205.44 CR

Opening balance	-	Total debits	+	Total credits	=	Closing balance
\$48.605.44 CR		\$10,000.00		\$6,600.00		\$45,205.44 CR



Commonwealth Bank of Australia ABN 48 123 123 124 AFSL and Australian credit licence 234945

<u>Ե</u>ԱՐՈՐՈՐՈՐՈՐՈՐԵՐԻՐ

047

THE SECRETARY
HEYNDYK SUPERANNUATION FUND
PO BOX 567
STIRLING SA 5152



 Statement 243
 (Page 1 of 2)

 Account Number
 06 5129 00901291

 Statement Period
 12 Mar 2022 - 11 Apr 2022

 Closing Balance
 \$48,605.44 CR

Enquiries

(24 hours a day, 7 days a week)

13 1998



Business Transaction Account

If this account has an attached overdraft limit or facility which is secured over your primary place of residence or over a residential Investment property you should ensure that the property is insured in accordance with the terms and conditions of the mortgage. If you have any queries about your insurance cover you should contact your insurer. Information on property insurance can also be found on www.moneysmart.gov.au. Note, if this account has an attached overdraft limit or facility and we send you a statement every 4 or 6 months, we will update your statement preference to every 3 months as part of changes made to the new Banking Code of Practice from 1 July 2019.

Name: HEYNDYK SUPERANNUATION FUND

Note: Have you checked your statement today? It's easy to find out more information about each of your

transactions by logging on to the CommBank App or NetBank. Should you have any questions on fees or see an error please contact us on the details above. Cheque proceeds are available when

cleared.

Date	Transaction		Debit	Credit	Balance
12 Mar	· 2022 OPENING BALANCE				\$41,924.74 CR
17 Mar	Direct Credit 071224 TAH ITM DIV 001272572960	DIVIDOM		83.20	\$42,007.94 CR
18 Mar	Transfer From GEORGE BELL RENT 197 GRG RD			1,650.00	\$43,657.94 CR
25 Mar	Transfer From GEORGE BELL rent 197 grg rd			1,650.00	\$45,307.94 CR
01 Apr	Paper Statement Fee		2.50		\$45,305.44 CR
01 Apr	Transfer From GEORGE BELL RENT 197 GRG RD			1,650.00	\$46,955.44 CR
08 Apr	Transfer From GEORGE BELL RENT 197 GRG RD			1,650.00	\$48,605.44 CR
11 Apr	2022 CLOSING BALANCE				\$48,605.44 CR

Opening balance	Œ	Total debits	+	Total credits	=	Closing balance
\$41,924.74 CR		\$2.50		\$6,683.20		\$48,605.44 CR



եվ Միկ Ալ ԱՄՄ ԱՄԱ Մար հլ Մայ և

047

THE SECRETARY
HEYNDYK SUPERANNUATION FUND
PO BOX 567
STIRLING SA 5152

Your Statement

 Statement 242
 (Page 1 of 2)

 Account Number
 06 5129 00901291

 Statement Period
 12 Feb 2022 - 11 Mar 2022

 Closing Balance
 \$41,924.74 CR

Enquiries

(24 hours a day, 7 days a week)

13 1998



Business Transaction Account

If this account has an attached overdraft limit or facility which is secured over your primary place of residence or over a residential Investment property you should ensure that the property is insured in accordance with the terms and conditions of the mortgage. If you have any queries about your insurance cover you should contact your insurer. Information on property insurance can also be found on www.moneysmart.gov.au. Note, if this account has an attached overdraft limit or facility and we send you a statement every 4 or 6 months, we will update your statement preference to every 3 months as part of changes made to the new Banking Code of Practice from 1 July 2019.

Name: HEYNDYK SUPERANNUATION FUND

Note: Have you checked your statement today? It's easy to find out more information about each of your

transactions by logging on to the CommBank App or NetBank. Should you have any questions on fees or see an error please contact us on the details above. Cheque proceeds are available when

cleared.

Date	Transaction			Debit	Credit	Balance
12 Feb	2022 OPENING BALANCE					\$45,327.24 CR
18 Feb	Transfer From GEORGE BELL rent 197 grg rd				1,650.00	\$46,977.24 CR
21 Feb	Wdl Branch MOUNT BARKER	TRANS	TO PAW ATE	10,000.00		\$36,977.24 CR
25 Feb	Transfer From GEORGE BELL RENT 197 GRG RD				1,650.00	\$38,627.24 CR
01 Mar	Paper Statement Fee			2.50		\$38,624.74 CR
04 Mar	Transfer From GEORGE BELL RENT 197 GRG RD				1,650.00	\$40,274.74 CR
11 Mar	Transfer From GEORGE BELL rent 197 grg rd				1,650.00	\$41,924.74 CR
11 Mar	2022 CLOSING BALANCE					\$41,924.74 CR
	Opening bala	nce -	Total debits	+ Total	credits =	Closing balance

Opening balance	Total debits	+	Total credits	=	Closing palance
\$45,327.24 CR	\$10,002.50		\$6,600.00		\$41,924.74 CR



եվ Սիլ Սլ Սկ Սկ Սեհոր Ալ Արգ հ

047

THE SECRETARY
HEYNDYK SUPERANNUATION FUND
PO BOX 567
STIRLING SA 5152



Statement 241 (Page 1 of 2)

Account Number 06 5129 00901291

Statement

Period 12 Jan 2022 - 11 Feb 2022

Closing Balance

\$45,327.24 CR

Enquiries

13 1998

(24 hours a day, 7 days a week)



Business Transaction Account

If this account has an attached overdraft limit or facility which is secured over your primary place of residence or over a residential Investment property you should ensure that the property is insured in accordance with the terms and conditions of the mortgage. If you have any queries about your insurance cover you should contact your insurer. Information on property insurance can also be found on www.moneysmart.gov.au. Note, if this account has an attached overdraft limit or facility and we send you a statement every 4 or 6 months, we will update your statement preference to every 3 months as part of changes made to the new Banking Code of Practice from 1 July 2019.

Name: HEYNDYK SUPERANNUATION FUND

Note: Have you checked your statement to

Have you checked your statement today? It's easy to find out more information about each of your transactions by logging on to the CommBank App or NetBank. Should you have any questions on fees or see an error please contact us on the details above. Cheque proceeds are available when

cleared.

Date	Transaction				Debit	Credit	Balance
12 Jan	2022 OPENING BALANCE						\$47,077.24 CR
14 Jan	Transfer From GEORGE BELL rent 197 grg rd					1,650.00	\$48,727.24 CR
18 Jan	Wdl Branch MOUNT BARKER	TRANS	10	PRIVERE	10,000.00		\$38,727.24 CR
21 Jan	Transfer From GEORGE BELL rent 197 grg rd					1,650.00	\$40,377.24 CR
28 Jan	Transfer From GEORGE BELL RENT 197 GRG RD					1,650.00	\$42,027.24 CR
04 Feb	Transfer From GEORGE BELL RENT 197 GRG RD					1,650.00	\$43,677.24 CR
11 Feb	Transfer From GEORGE BELL RENT 197 GRG RD					1,650.00	\$45,327.24 CR
11 Feb	2022 CLOSING BALANCE						\$45,327.24 CR

Opening balance	-	Total debits	+	Total credits	=	Closing balance
\$47,077.24 CR		\$10,000.00		\$8,250.00		\$45,327.24 CR



Commonwealth Bank of Australia ABN 48 123 123 124 AFSL and Australian credit licence 234945

հվՈրկիկիկիիիիկինորդիկո<u>ւ</u>ն

047

THE SECRETARY
HEYNDYK SUPERANNUATION FUND
PO BOX 567
STIRLING SA 5152



 Statement 240
 (Page 1 of 2)

 Account Number
 06 5129 00901291

 Statement Period
 12 Dec 2021 - 11 Jan 2022

 Closing Balance
 \$47,077.24 CR

 Enquiries
 13 1998

(24 hours a day, 7 days a week)



Business Transaction Account

If this account has an attached overdraft limit or facility which is secured over your primary place of residence or over a residential Investment property you should ensure that the property is insured in accordance with the terms and conditions of the mortgage. If you have any queries about your insurance cover you should contact your insurer. Information on property insurance can also be found on www.moneysmart.gov.au. Note, if this account has an attached overdraft limit or facility and we send you a statement every 4 or 6 months, we will update your statement preference to every 3 months as part of changes made to the new Banking Code of Practice from 1 July 2019.

Name: HEYNDYK SUPERANNUATION FUND

Note: Have you checked your statement today? It's easy to find out more information about each of your

transactions by logging on to the CommBank App or NetBank. Should you have any questions on fees or see an error please contact us on the details above. Cheque proceeds are available when

cleared.

Date Transaction	Debit	Credit	Balance
12 Dec 2021 OPENING BALANCE			\$40,479.74 CR
17 Dec Transfer From GEORGE BEL rent 197 grg rd	L	1,650.00	\$42,129.74 CR
24 Dec Transfer From GEORGE BEL rent 197 grg rd	L.	1,650.00	\$43,779.74 CR
31 Dec Transfer From GEORGE BEL RENT 197 GRG RD	L	1,650.00	\$45,429.74 CR
01 Jan Paper Statement Fee	2.50		\$45,427.24 CR
07 Jan Transfer From GEORGE BEL rent 197 grg rd	L	1,650.00	\$47,077.24 CR
11 Jan 2022 CLOSING BALANCE			\$47,077.24 CR

Opening balance	•	Total debits	+	Total credits	=	Closing balance
\$40,479.74 CR		\$2.50		\$6,600.00		\$47,077.24 CR



երրկիրկիրիրի հեղակիդե

047

THE SECRETARY
HEYNDYK SUPERANNUATION FUND
PO BOX 567
STIRLING SA 5152

Your Statement

Statement 239

(Page 1 of 2)

Account Number

06 5129 00901291

Statement

Period

12 Nov 2021 - 11 Dec 2021

Closing Balance

\$40,479.74 CR

Enquiries

13 1998

(24 hours a day, 7 days a week)



Business Transaction Account

If this account has an attached overdraft limit or facility which is secured over your primary place of residence or over a residential Investment property you should ensure that the property is insured in accordance with the terms and conditions of the mortgage. If you have any queries about your insurance cover you should contact your insurer. Information on property insurance can also be found on www.moneysmart.gov.au. Note, if this account has an attached overdraft limit or facility and we send you a statement every 4 or 6 months, we will update your statement preference to every 3 months as part of changes made to the new Banking Code of Practice from 1 July 2019.

Name: HEYND'

HEYNDYK SUPERANNUATION FUND

Note:

Have you checked your statement today? It's easy to find out more information about each of your transactions by logging on to the CommBank App or NetBank. Should you have any questions on fees or see an error please contact us on the details above. Cheque proceeds are available when cleared.

Date Transaction	Debit	Credit	Balance
12 Nov 2021 OPENING BALANCE			\$42,232.24 CR
12 Nov Transfer From GEORGE BELL rent 197 grg rd		1,650.00	\$43,882.24 CR
19 Nov Transfer From GEORGE BELL rent 197 grg rd		1,650.00	\$45,532.24 CR
22 Nov Wdl Branch MOUNT BARKER + progree TO PRIVATE	10,000.00		\$35,532.24 CR
26 Nov Transfer From GEORGE BELL rent 197 grg rd		1,650.00	\$37,182.24 CR
01 Dec Paper Statement Fee	2.50		\$37,179.74 CR
03 Dec Transfer From GEORGE BELL RENT 197 GRG RD		1,650.00	\$38,829.74 CR
10 Dec Transfer From GEORGE BELL rent 197 grg rd		1,650.00	\$40,479.74 CR
11 Dec 2021 CLOSING BALANCE			\$40,479.74 CR

Opening balance	- Total deb	its +	Total credits	=	Closing balance
\$42,232,24 CR	\$10,002	.50	\$8,250.00		\$40,479.74 CR



նվՈրկիլՈվՈՍՈՐՈՐԻ հայտիլիայն

047

THE SECRETARY
HEYNDYK SUPERANNUATION FUND
PO BOX 567
STIRLING SA 5152



Statement 238 (Page 1 of 2)

Account Number 06 5129 00901291

Statement

Period 12 Oct 2021 - 11 Nov 2021

Closing Balance

\$42,232.24 CR

\$42,232,24 CR

\$6,600.00

Enquiries

13 1998

(24 hours a day, 7 days a week)



Business Transaction Account

If this account has an attached overdraft limit or facility which is secured over your primary place of residence or over a residential Investment property you should ensure that the property is insured in accordance with the terms and conditions of the mortgage. If you have any queries about your insurance cover you should contact your insurer. Information on property insurance can also be found on www.moneysmart.gov.au. Note, if this account has an attached overdraft limit or facility and we send you a statement every 4 or 6 months, we will update your statement preference to every 3 months as part of changes made to the new Banking Code of Practice from 1 July 2019.

Name: HEYNDYK SUPERANNUATION FUND

Note: Have you checked your statement today? It's easy to find out more information about each of your

\$35,632.24 CR

transactions by logging on to the CommBank App or NetBank. Should you have any questions on

fees or see an error please contact us on the details above. Cheque proceeds are available when

cleared.

The date of transactions shown here may be different on your other transaction lists (for example, the transaction list that appears on the CommBank app).

Date	Transaction			Debit Cre	dit Balance
12 Oct	2021 OPENING BALANCE				\$35,632.24 CR
15 Oct	Transfer From GEORGE BELL RENT 197 GRG RD			1,650.	00 \$37,282.24 CR
22 Oct	Transfer From GEORGE BELL rent 197 grg rd			1,650.	00 \$38,932.24 CR
29 Oct	Transfer From GEORGE BELL rent 197 grg rd			1,650.	00 \$40,582.24 CR
05 Nov	Transfer From GEORGE BELL rent 197 grg rd			1,650.	00 \$42,232.24 CR
11 Nov	2021 CLOSING BALANCE				\$42,232.24 CR
	Opening balance	- Total	debits +	Total credits	= Closing balance

Nil



Commonwealth Bank of Australia ABN 48 123 123 124 AFSL and Australian credit licence 234945



047

THE SECRETARY
HEYNDYK SUPERANNUATION FUND
PO BOX 567
STIRLING SA 5152



 Statement 237
 (Page 1 of 2)

 Account Number
 06 5129 00901291

 Statement Period
 12 Sep 2021 - 11 Oct 2021

 Closing Balance
 \$35,632.24 CR

 Enquiries
 13 1998

(24 hours a day, 7 days a week)



Business Transaction Account

If this account has an attached overdraft limit or facility which is secured over your primary place of residence or over a residential Investment property you should ensure that the property is insured in accordance with the terms and conditions of the mortgage. If you have any queries about your insurance cover you should contact your insurer. Information on property insurance can also be found on www.moneysmart.gov.au. Note, if this account has an attached overdraft limit or facility and we send you a statement every 4 or 6 months, we will update your statement preference to every 3 months as part of changes made to the new Banking Code of Practice from 1 July 2019.

Name: HEYNDYK SUPERANNUATION FUND

Note: Have you checked your statement today? It's easy to find out more information about each of your

transactions by logging on to the CommBank App or NetBank. Should you have any questions on fees or see an error please contact us on the details above. Cheque proceeds are available when

cleared.

Balance	Credit	Debit		Transaction	Date
\$38,846.44 CR				2021 OPENING BALANCE	12 Sep
\$40,496.44 CR	1,650.00			Transfer From GEORGE BELL rent 197 grg rd	17 Sep
\$40,586.04 CR	89.60		DIVIDIM	Direct Credit 071224 TAH FNL DIV 001265164385	17 Sep
\$42,236.04 CR	1,650.00			Transfer From GEORGE BELL rent 197 grg rd	24 Sep
\$42,233.54 CR		2.50		Paper Statement Fee	01 Oct
\$43,883.54 CR	1,650.00			Transfer From GEORGE BELL RENT 197 GRG RD	01 Oct
\$43,982.24 CR	98.70		DIVINENT	Direct Credit 207278 CIM LIMITED OCT21/00819672	07 Oct
\$45,632.24 CR	1,650.00			Transfer From GEORGE BELL rent 197 grg rd	08 Oct
\$35,632.24 CR		10,000.00	INS TO DRWATE	Wdl Branch MOUNT BARKER 786	11 Oct
\$35,632.24 CR			,	2021 CLOSING BALANCE	

Opening balance	 Total debits 	+	Total credits	=	Closing balance
\$38,846.44 CR	\$10,002.50		\$6,788.30		\$35,632.24 CR



եվՈրվերկիկիկիկինորդիկոցե

047

THE SECRETARY
HEYNDYK SUPERANNUATION FUND
PO BOX 567
STIRLING SA 5152



Statement 236 (Page 1 of 2)

Account Number 06 5129 00901291

Statement

Period 12 Aug 2021 - 11 Sep 2021

Closing Balance

\$38,846.44 CR

Enquiries

13 1998

(24 hours a day, 7 days a week)



Business Transaction Account

If this account has an attached overdraft limit or facility which is secured over your primary place of residence or over a residential Investment property you should ensure that the property is insured in accordance with the terms and conditions of the mortgage. If you have any queries about your insurance cover you should contact your insurer. Information on property insurance can also be found on www.moneysmart.gov.au. Note, if this account has an attached overdraft limit or facility and we send you a statement every 4 or 6 months, we will update your statement preference to every 3 months as part of changes made to the new Banking Code of Practice from 1 July 2019.

Name: HEYNDYK SUPERANNUATION FUND

Note: Have

Have you checked your statement today? It's easy to find out more information about each of your transactions by logging on to the CommBank App or NetBank. Should you have any questions on fees or see an error please contact us on the details above. Cheque proceeds are available when cleared.

Date Transaction		Debit	Credit	Balance
12 Aug 2021 OPENING BALANCE				\$40,598.94 CR
13 Aug Transfer From GEORGE BELL RENT 197 GRG RD 130821	RENG		1,650.00	\$42,248.94 CR
16 Aug Wdl Branch MOUNT BARKER	rrang to privat	2 - 10,000.00		\$32,248.94 CR
20 Aug Transfer From GEORGE BELL RENT 197 GRANGE RD	ß		1,650.00	\$33,898.94 CR
27 Aug Transfer From GEORGE BELL rent 197 grg rd			1,650.00	\$35,548.94 CR
01 Sep Paper Statement Fee		2.50		\$35,546.44 CR
03 Sep Transfer From GEORGE BELL rent 197 grg rd			1,650.00	\$37,196.44 CR
10 Sep Transfer From GEORGE BELL RENT 197 GRG RD			1,650.00	\$38,846.44 CR
11 Sep 2021 CLOSING BALANCE				\$38,846.44 CR

Opening balance	-	Total debits	+	Total credits	=	Closing balance
\$40,598.94 CR		\$10,002.50		\$8,250.00		\$38,846.44 CR



երրկիրիորորենակիցն

047

THE SECRETARY
HEYNDYK SUPERANNUATION FUND
PO BOX 567
STIRLING SA 5152



 Statement 235
 (Page 1 of 2)

 Account Number
 06 5129 00901291

 Statement Period
 12 Jul 2021 - 11 Aug 2021

 Closing Balance
 \$40,598.94 CR

Enquiries

(24 hours a day, 7 days a week)

13 1998



Business Transaction Account

If this account has an attached overdraft limit or facility which is secured over your primary place of residence or over a residential Investment property you should ensure that the property is insured in accordance with the terms and conditions of the mortgage. If you have any queries about your insurance cover you should contact your insurer. Information on property insurance can also be found on www.moneysmart.gov.au. Note, if this account has an attached overdraft limit or facility and we send you a statement every 4 or 6 months, we will update your statement preference to every 3 months as part of changes made to the new Banking Code of Practice from 1 July 2019.

Name: HEYNDYK SUPERANNUATION FUND

Note: Have you checked your statement today? It's easy to find out more information about each of your

transactions by logging on to the CommBank App or NetBank. Should you have any questions on fees or see an error please contact us on the details above. Cheque proceeds are available when

cleared.

Date	Transaction		Debit	Credit	Balance
12 Jul	2021 OPENING BALANCE				\$32,348.94 CR
19 Jul	Chq Dep Branch MOUNT BARKER	PERT Y 2		3,300.00	\$35,648.94 CR
02 Aug	Chq Dep Branch MOUNT BARKER	RENT x 1		3,300.00	\$38,948.94 CR
07 Aug	Transfer From GEORGE BELL rent 197 grg rd 060821	RENT		1,650.00	\$40,598.94 CR
11 Aug	2021 CLOSING BALANCE				\$40,598.94 CR

Opening balance	1(4)	Total debits	+	Total credits	=	Closing balance
\$32,348.94 CR		Nil		\$8,250.00		\$40,598.94 CR



Australian credit licence 234945

երիկիկիկիկինորկիցն

047

THE SECRETARY HEYNDYK SUPERANNUATION FUND PO BOX 567 STIRLING SA 5152



Statement 234

(Page 1 of 2)

Account Number

06 5129 00901291

Statement

Period

12 Jun 2021 - 11 Jul 2021

Closing Balance

\$32,348.94 CR

Enquiries

13 1998

(24 hours a day, 7 days a week)



Business Transaction Account

If this account has an attached overdraft limit or facility which is secured over your primary place of residence or over a residential Investment property you should ensure that the property is insured in accordance with the terms and conditions of the mortgage. If you have any queries about your insurance cover you should contact your insurer. Information on property insurance can also be found on www.moneysmart.gov.au. Note, if this account has an attached overdraft limit or facility and we send you a statement every 4 or 6 months, we will update your statement preference to every 3 months as part of changes made to the new Banking Code of Practice from 1 July 2019.


Name:

HEYNDYK SUPERANNUATION FUND

Note:

Have you checked your statement today? It's easy to find out more information about each of your transactions by logging on to the CommBank App or NetBank. Should you have any questions on fees or see an error please contact us on the details above. Cheque proceeds are available when cleared.

Date	Transaction		D	ebit	Credit	Balance
12 Jun	2021 OPENING BALANCE					\$25,610.44 CR
15 Jun	Chq Dep Branch MOUNT BARKER	RENT			1,650.00	\$27,260.44 CR
21 Jun	Chq Dep Branch MOUNT BARKER	PANT			1,650.00	\$28,910.44 CR
28 Jun	Chq Dep Branch MOUNT BARKER	RENT			1,650.00	\$30,560.44 CR
01 Jul	CREDIT INTEREST EARNED on this a to June 30, 2021 is \$1.50					
01 Jul	Paper Statement Fee			2.50		\$30,557.94 CR
05 Jul	Direct Credit 207278 CIM LIMITED JUL21/00819942	SHARES	BIJIBENT		141.00	\$30,698.94 CR
05 Jul	Chq Dep Branch MOUNT BARKER	AENT			1,650.00	\$32,348.94 CR
11 Jul 2	2021 CLOSING BALANCE					\$32,348.94 CR



60800 - Term Deposits

2022 Financial Year

Preparer Kelly Fu	Reviewer Kelly Fu	Status	s Completed	
Account Code	Description	CY Balance	LY Balance	Change
BSATD3860	Bank SA Term Deposit ***3860	\$145,625.36	\$145,218.32	0.28%
	TOTAL	CY Balance	LY Balance	
		\$145,625.36	\$145,218.32	

Supporting Documents

- O General Ledger Report
- o 60800 BSA TD 2022.pdf

Standard Checklist

- ✓ Attach Copies of Statements and Interest slips
- ☑ Ensure all Transactions have been entered

General Ledger

As at 30 June 2022

Transaction Date	Description	Units	Debit	Credit	Balance \$
Term Deposits	(60800)				
Bank SA Tern	n Deposit ***3860 (BSATD3860)				
01/07/2021	Opening Balance				145,218.32 DR
22/11/2021	Interest		153.73		145,372.05 DR
22/06/2022	Interest		253.31		145,625.36 DR
			407.04		145,625.36 DR

Total Debits: 407.04
Total Credits: 0.00







Term Deposit Account Statement

Date: 22nd December 2022

եվիրդիդիդիդիկիիիիիինիկիիրՈիկուիիեսկերդե

00454/047

HEYNDYK SUPERANNUATION FUND PO BOX 567 STIRLING SA 5152

Account Details

Number:

079 4038423860

Title:

HEYNDYK SUPERANNUATION FUND

Statement of your Term Deposit.

Investment Details

\$145,625.36 Opening balance \$145,625.36 Closing balance 2.25% pa Interest rate 12 Months Term 22 Jun 2022 Open/Rollover date 22 Jun 2023 Maturity At Maturity Interest payment frequency Added to Principal Interest paid method

Interest and Tax Details

Financial Year	1 JUL 2021 - 30 JUN 2022	1 JUL 2022 - 30 JUN 2023
Interest paid	\$407.04	\$0.00
TFN Withholding Tax	\$0.00	\$0.00
Non Resident Withholding Tax	\$0.00	\$0.00

Statement Period Activity From 22 Jun 2022 to 22 Dec 2022

*** No activity this statement period ***

Important Information

Maturity date shown is the date the term deposit matures unless it is withdrawn early. The Closing balance is the balance of your account on the last day of this statement period. Interest paid is gross interest which excludes any withholding tax deductions, on your term deposit during this statement period. Any adjustments to interest due to an early withdrawal will be reflected in the amount shown. The net interest paid to you is the Gross interest less any withholding tax deductions on your term deposit during the statement period. Withholding tax may be deducted if your Tax File Number (TFN) or Australian Business Number

68000 - Sundry Debtors

2022 Financial Year

Preparer Kelly Fu	Reviewer Kelly Fu	Status	S Completed	
Account Code	Description	CY Balance	LY Balance	Change
68000	Sundry Debtors	\$5,170.00		100%
	TOTAL	CY Balance	LY Balance	-
		\$5,170.00		

Supporting Documents

O General Ledger Report

Standard Checklist

☑ Match to Source Documentation

General Ledger

As at 30 June 2022

Transaction Date	Description	Units	Debit	Credit	Balance \$
Sundry Debtors	s (68000 <u>)</u>				
Sundry Debto	ors (68000)				
10/05/2022	CIM.AX merger / takeover as at 10/05/2022 Payment received on 29/7/2022		5,170.00		5,170.00 DR
			5,170.00		5,170.00 DR

Total Debits: 5,170.00

Total Credits: 0.00

77250 - Real Estate Properties (Australian - Non Residential)

2022 Financial Year

	Reviewer Kel	ly Fu	Statu	s Completed	
Description	CY Units	CY Balance	LY Units	LY Balance	Change
197 Grange Road Findon SA 5023	1.000000	\$1,290,000.00	1.000000	\$1,379,635.78	(6.5)%
Property Improvements (2013)		\$2,368.63		\$2,368.63	0%
Property Improvement (2020) Retaining Wall		\$1,716.59		\$1,716.59	0%
TOTAL	CY Units	CY Balance	LY Units	LY Balance	
	197 Grange Road Findon SA 5023 Property Improvements (2013) Property Improvement (2020) Retaining Wall	Description CY Units 197 Grange Road Findon SA 5023 Property Improvements (2013) Property Improvement (2020) Retaining Wall	Description CY Units Balance 197 Grange Road Findon SA 5023 Property Improvements (2013) Property Improvement (2020) Retaining Wall CY Units Balance \$1,290,000.00 \$1,290,000.00 \$1,290,000.00 \$1,290,000.00 \$1,290,000.00 \$1,716.59	Description CY Units CY Balance LY Units 197 Grange 1.000000 \$1,290,000.00 1.000000 SA 5023 \$2,368.63 \$2,368.63 Property Improvement (2013) \$1,716.59 \$1,716.59 Retaining Wall CY Units CY Units LY Units	Description CY Units CY Balance LY Units LY Balance 197 Grange Road Findon SA 5023 1.000000 \$1,290,000.00 1.000000 \$1,379,635.78 Property Improvements (2013) \$2,368.63 \$2,368.63 \$2,368.63 Property Improvement (2020) Retaining Wall \$1,716.59 \$1,716.59 \$1,716.59

\$1,294,085.22

1.000000

\$1,383,721.00

Supporting Documents

- O General Ledger Report
- O Investment Movement Report Report
- o 2022 SMSF Minute Property Declaration.pdf
- o 77250 2022 Property valuation 189-197 Grange Road, Findon, SA 5023 realestate.pdf

1.000000

- o CT V5214 F179 (189-197 Grange Rd, Findon SA 5023).pdf
- ° CT V5214 F178 (185-187 Grange Rd & 1-3 Crittenden Rd, Findon SA 5023).pdf
- o CT V5214 F177 (189-197 Grange Rd, Findon SA 5023).pdf

Standard Checklist

- ☐ Attach copies of Purchase or Sale contracts if property was purchased or disposed of during the year.
- ✓ Attach copy of current certificate of title.
- ☑ Attach Declaration of Trust
- ☑ Ensure all Investments are valued correctly at June 30
- ☑ Ensure the investment is in accordance with the Fund's investment strategy
- ☑ Ensure the investment is in accordance with the SIS Act

General Ledger

As at 30 June 2022

Transaction Date	Description	Units	Debit	Credit	Balance \$
Real Estate Pro	perties (Australian - Non Residential) (77250)				
197 Grange R	Road Findon SA 5023 (GRANGERD1)				
01/07/2021	Opening Balance	1.00			1,379,635.78 DR
30/06/2022	Revaluation - 30/06/2022 @ \$1,290,000.000000 (Exit) - 1.000000 Units on hand			89,635.78	1,290,000.00 DR
		1.00		89,635.78	1,290,000.00 DR
Property Impr	ovements (2013) (GRANGERDIMP)				
01/07/2021	Opening Balance				2,368.63 DR
		0.00			2,368.63 DR
Property Impr	ovement (2020) Retaining Wall (GRANGERDIMP2)				
01/07/2021	Opening Balance				1,716.59 DR
		0.00			1,716.59 DR

Total Debits: 0.00

Total Credits: 89,635.78

Investment Movement Report

As at 30 June 2022

Investment	Opening Ba	lance	Addition	ns		Disposals		C	losing Balance	
	Units	Cost	Units	Cost	Units	Cost	Accounting Profit/(Loss)	Units	Cost	Market Value
Bank Accounts										
CBA - Premiu	um Business Acco	ount ***1291								
		30,560.44		86,212.50		(64,222.86)			52,550.08	52,550.08
	_	30,560.44		86,212.50		(64,222.86)			52,550.08	52,550.08
Term Deposits										
Bank SA Teri	m Deposit ***3860)								
		145,218.32		407.04					145,625.36	145,625.36
	_	145,218.32		407.04					145,625.36	145,625.36
Real Estate Pro	perties (Australia	an - Non Residential)							
GRANGERD	1 - 197 Grange Ro	oad Findon SA 5023								
	1.00	540,793.87						1.00	540,793.87	1,290,000.00
GRANGERD	IMP2 - Property Ir	mprovement (2020) R 1,716.59	Retaining Wall						1,716.59	1,716.59
GRANGERD	IMP - Property Im	provements (2013)								
		2,368.63							2,368.63	2,368.63
	_	544,879.09							544,879.09	1,294,085.22
Shares in Listed	l Companies (Au	stralian)								
A2B.AX - A2I	B Australia Limited	d								
	1,000.00	10,444.96						1,000.00	10,444.96	1,100.00
CIM.AX - Cim	nic Group Limited									
	235.00	8,714.95			(235.00)	(8,714.95)	(3,544.95)		0.00	
QAN.AX - Qa	antas Airways Limi	ited								
	2,254.00	12,221.95						2,254.00	12,221.95	10,075.38

Investment Movement Report

As at 30 June 2022

Investment	Opening B	alance	Addition	s		Disposals		C	losing Balance	
	Units	Cost	Units	Cost	Units	Cost	Accounting Profit/(Loss)	Units	Cost	Market Value
TAH.AX -	Tabcorp Holdings L	imited								
	1,280.00	7,451.95				(6,128.48)	0.00	1,280.00	1,323.47	1,363.20
TLC.AX -	The Lottery Corpora	ation Limited								
			1,280.00	6,128.48				1,280.00	6,128.48	5,785.60
		38,833.81		6,128.48		(14,843.43)	(3,544.95)		30,118.86	18,324.18
		759,491.66		92,748.02		(79,066.29)	(3,544.95)		773,173.39	1,510,584.84



Title and Valuation Package 12/04/2023 10:34AM

20230412002398

Certificate of Title

Title Reference CT 5214/177
Status CURRENT

Easement NO

Owner Number 14004088

Address for Notices PO BOX 567 STIRLING 5152

Area 750m² (APPROXIMATE)

Estate Type

Fee Simple

Registered Proprietor

ADRIANUS MARINUS HEYNDYK GERTRAULD ELEONORE ADELE ULLENDAHL OF PO BOX 567 STERLING SA 5152 WITH NO SURVIVORSHIP

Description of Land

ALLOTMENT 54 FILED PLAN 117566 IN THE AREA NAMED FINDON HUNDRED OF YATALA

Last Sale Details

Dealing Reference TRANSFER (T) 10486740

Dealing Date 22/06/2006

Sale Price \$475,000

Sale Type TRANSFER OF A PARTIAL INTEREST OR AN INTEREST IN MULTIPLE TITLES

Constraints

Encumbrances

NIL

Stoppers

NIL

Valuation Numbers

Valuation Number	Status	Property Location Address
2523942004	CURRENT	189-197 GRANGE ROAD, FINDON, SA 5023

Notations

Dealings Affecting Title

NIL

Land Services SA Page 1 of 3



Title and Valuation Package 12/04/2023 10:34AM

20230412002398

Notations on Plan

NIL

Registrar-General's Notes

NIL

Administrative Interests

NIL

Valuation Record

Valuation Number 2523942004

Type Site & Capital Value

Date of Valuation 01/01/2022

Status CURRENT

Operative From 01/07/1977

Property Location 189-197 GRANGE ROAD, FINDON, SA 5023

Local Government CHARLES STURT

Owner Names GERTRAULD ELEONORE ADELE ULLENDAHL

ADRIANUS MARINUS HEYNDYK

Owner Number 14004088

Address for Notices PO BOX 567 STIRLING 5152

Zone / Subzone SB - Suburban Business\\

Water Available Yes

Sewer Available Yes

Land Use 2187 - Boat And Marine Sales

Description SHOWRM W/S

Local Government

Description

Commercial - Shop

Parcels

Plan/Parcel	Title Reference(s)	
F117566 ALLOTMENT 54	CT 5214/177	
D3794 ALLOTMENT 133	CT 5214/179	

Values

Financial Year	Site Value	Capital Value	Notional Site Value	Notional Capital Value	Notional Type
Current	\$890,000	\$1,150,000			
Previous	\$810,000	\$1,000,000			

Land Services SA Page 2 of 3



Title and Valuation Package 12/04/2023 10:34AM

20230412002398

Building Details

Valuation Number 2523942004

Building Style Not Available

Year Built 1975

Building Condition Good

Wall Construction Brick

Roof Construction Steel Decking

Equivalent Main Area 497 sqm

Number of Main Rooms Not Available

Note - this information is not guaranteed by the Government of South Australia

Land Services SA Page 3 of 3



Title and Valuation Package 12/04/2023 10:37AM

20230412002463

Certificate of Title

Title Reference CT 5214/179
Status CURRENT

Easement NO

Owner Number 14004088

Address for Notices PO BOX 567 STIRLING 5152

Area 660m² (APPROXIMATE)

Estate Type

Fee Simple

Registered Proprietor

ADRIANUS MARINUS HEYNDYK GERTRAULD ELEONORE ADELE ULLENDAHL OF PO BOX 567 STERLING SA 5152 WITH NO SURVIVORSHIP

Description of Land

ALLOTMENT 133 DEPOSITED PLAN 3794 IN THE AREA NAMED FINDON HUNDRED OF YATALA

Last Sale Details

Dealing Reference TRANSFER (T) 10486740

Dealing Date 22/06/2006

Sale Price \$475,000

Sale Type TRANSFER OF A PARTIAL INTEREST OR AN INTEREST IN MULTIPLE TITLES

Constraints

Encumbrances

NIL

Stoppers

NIL

Valuation Numbers

Valuation Number	Status	Property Location Address
2523942004	CURRENT	189-197 GRANGE ROAD, FINDON, SA 5023

Notations

Dealings Affecting Title

NIL

Land Services SA Page 1 of 3



Title and Valuation Package 12/04/2023 10:37AM

20230412002463

Notations on Plan

NIL

Registrar-General's Notes

NIL

Administrative Interests

NIL

Valuation Record

Valuation Number 2523942004

Type Site & Capital Value

Date of Valuation 01/01/2022

Status CURRENT

Operative From 01/07/1977

Property Location 189-197 GRANGE ROAD, FINDON, SA 5023

Local Government CHARLES STURT

Owner Names ADRIANUS MARINUS HEYNDYK

GERTRAULD ELEONORE ADELE ULLENDAHL

Owner Number 14004088

Address for Notices PO BOX 567 STIRLING 5152

Zone / Subzone SB - Suburban Business\\

Water Available Yes

Sewer Available Yes

Land Use 2187 - Boat And Marine Sales

Description SHOWRM W/S

Local Government

Description

Commercial - Shop

Parcels

Plan/Parcel	Title Reference(s)	
F117566 ALLOTMENT 54	CT 5214/177	
D3794 ALLOTMENT 133	CT 5214/179	

Values

Financial Year	Site Value	Capital Value	Notional Site Value	Notional Capital Value	Notional Type
Current	\$890,000	\$1,150,000			
Previous	\$810,000	\$1,000,000			

Land Services SA Page 2 of 3



Title and Valuation Package 12/04/2023 10:37AM

20230412002463

Building Details

Valuation Number 2523942004

Building Style Not Available

Year Built 1975

Building Condition Good

Wall Construction Brick

Roof Construction Steel Decking

Equivalent Main Area 497 sqm

Number of Main Rooms Not Available

Note - this information is not guaranteed by the Government of South Australia

Land Services SA Page 3 of 3



Title and Valuation Package 12/04/2023 10:35AM

20230412002420

Certificate of Title

Title Reference CT 5214/178
Status CURRENT

Easement NO

Owner Number 14004088

Address for Notices PO BOX 567 STIRLING 5152

Area 650m² (APPROXIMATE)

Estate Type

Fee Simple

Registered Proprietor

ADRIANUS MARINUS HEYNDYK GERTRAULD ELEONORE ADELE ULLENDAHL OF PO BOX 567 STERLING SA 5152 WITH NO SURVIVORSHIP

Description of Land

ALLOTMENT 134 DEPOSITED PLAN 3794 IN THE AREA NAMED FINDON HUNDRED OF YATALA

Last Sale Details

Dealing Reference TRANSFER (T) 10486727

Dealing Date 22/06/2006

Sale Price \$112,000

Sale Type TRANSFER FOR FULL MONETARY CONSIDERATION

Constraints

Encumbrances

NIL

Stoppers

NIL

Valuation Numbers

Valuation Number	Status	Property Location Address
2523943509	CURRENT	185-187 GRANGE ROAD, FINDON, SA 5023
2523946013	CURRENT	1-3 CRITTENDEN ROAD, FINDON, SA 5023

Notations

Dealings Affecting Title

Land Services SA Page 1 of 4



Title and Valuation Package 12/04/2023 10:35AM

20230412002420

NIL

Notations on Plan

Registrar-General's Notes

NIL

Administrative Interests

NIL

Valuation Record

Valuation Number 2523943509

Type Capital Value

Date of Valuation 01/01/2022

Status CURRENT

Operative From 01/07/2019

Property Location 185-187 GRANGE ROAD, FINDON, SA 5023

Local Government CHARLES STURT

Owner Names ADRIANUS MARINUS HEYNDYK

NILS UELLENDAHL SUSANNE LAWRENCE

GERTRAUD ELEONORE ADELE UELLENDAHL

G. UELLENDAHL PTY. LTD.

Owner Number 7113759*

Address for Notices POST OFFICE BOX 567, STIRLING, SA 5152

Zone / Subzone SB - Suburban Business\\

Water Available Yes

Sewer Available Yes

Land Use 2187 - Boat And Marine Sales

Description ShroomOffWshop

Local Government

Description

Commercial - Shop

Parcels

Plan/Parcel	Title Reference(s)
D3794 ALLOTMENT 134	CT 5214/178
D3794 ALLOTMENT 103	CT 5312/415
D3794 ALLOTMENT 102	CT 5312/317

Values

Land Services SA Page 2 of 4



Title and Valuation Package 12/04/2023 10:35AM

20230412002420

Financial Year	Site Value	Capital Value	Notional Site Value	Notional Capital Value	Notional Type
Current		\$1,225,000			
Previous		\$1,100,000			

Occupants

Occupant Id	Property Id	Occupant Name	Land Use	Local Governm ent Descripti on	Site Value	Capital Value	Notional Site Value	Notional Capital Value	Notional Type
110	185 Grange Road	Carline Findon	2910 - Motor Vehicle Repair Services	Industry - Light		\$797,675			
100	1-3 Crittende n Road	Hodge Marine	2187 - Boat And Marine Sales	Commerc ial - Shop		\$427,325			

Building Details

Valuation Number 2523943509

Building Style Not Available

Year Built Not Available

Building Condition Not Available

Wall Construction Not Available

Roof Construction Not Available

Equivalent Main Area 785 sqm

Number of Main Rooms Not Available

Valuation Record

Valuation Number 2523946013

Type Site Value

Date of Valuation 01/01/2022

Status CURRENT

Operative From 01/07/2019

Property Location 1-3 CRITTENDEN ROAD, FINDON, SA 5023

Local Government CHARLES STURT

Owner Names GERTRAULD ELEONORE ADELE ULLENDAHL

ADRIANUS MARINUS HEYNDYK

Owner Number 14004088

Address for Notices PO BOX 567 STIRLING 5152

Land Services SA Page 3 of 4



Sewer Available

Product
Date/Time
Customer Reference
Order ID

Title and Valuation Package 12/04/2023 10:35AM

20230412002420

Zone / Subzone SB - Suburban Business\\

Water Available No

Land Use 2900 - Workshop

Description WSHOP/WHSE

Local Government Description

t Industry - Light

No

Parcels

Plan/Parcel	Title Reference(s)
D3794 ALLOTMENT 134	CT 5214/178

Values

Financial Year	Site Value	Capital Value	Notional Site Value	Notional Capital Value	Notional Type
Current	\$290,000				
Previous	\$260,000				

Building Details

Valuation Number 2523946013 **Building Style** Not Available Year Built Not Available **Building Condition** Not Available Not Available **Wall Construction Roof Construction** Not Available **Equivalent Main Area** Not Available **Number of Main Rooms** Not Available

Note - this information is not guaranteed by the Government of South Australia

Land Services SA Page 4 of 4

Minutes of a meeting of the Trustee(s)

held on 30 June 2022 at 6 Sprigg Road, Picadilly, South Australia 5151

PRESENT:	Adrianus Heyndyk and Gertrau	d Uellendahl
MINUTES:	The following declaration is ma financial year ended 30 June 2	de in respect of the assets listed below for the 022:
	Property	185-197 Grange Road, Findon SA 5023 1-3 Crittenden Road, Findon SA 5023
	Land Title Reference	Volume 5214 Folio 177, 178, 179
	Registered Proprietor(s)	Adrianus Heyndyk Gertraud Uellendahl
	Proportion Owned by Fund (if less than 100%)	100%
	 There are no liens or example. The valuation of the assequirements of SIS Fact. We confirm that revaluation which would The property is rented. 	etor hold the property in trust for the Fund. encumbrances on the property. sset is at market value in accordance with the Regulation 8.02B and subsection 10(1) of the SIS no event has occurred since the date of the last I cause a significant change to that valuation. It to a member (or related party of the Fund) at and under normal commercial arrangements.
CLOSURE:	All resolutions for this meeting Regulations.	were made in accordance with the SISA and
	There being no further busines	s the meeting then closed.
	Signed as a true record –	
	Adrianus Heyndyk	
	Chairperson	

- skip to Main Navigation
- skip to Content



Reward your move with Origin Movers RewardsTM Rest only. T&Cs apply



Menu



- Sign in
- Join
- .
- Buy
- Rent
- Sold
- Share
- New homes
- Find agents
- <u>Lifestyle</u>
- News
- Commercial

Property Value Grange Road 189-197 Grange Road

197 Grange Road,

Search

Lot 103 Grange Road

- ESTIMATED VALUE
- TIMELINE
- EQUITY
- ABOUT
- SIMILAR HOMES
- MARKET TRENDS
- SCHOOLS

197 Grange Road

Lot 103 Grange Road

197 Grange Road

OFF MARKET

This property is **not currently for sale or rent** on realestate.com.au

189-197 Grange Road

Findon SA 5023

Bedrooms - Bathrooms - Car Spaces -

Tracking property

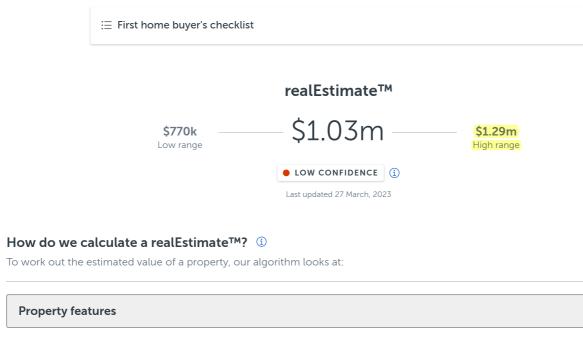
You are currently tracking this property.

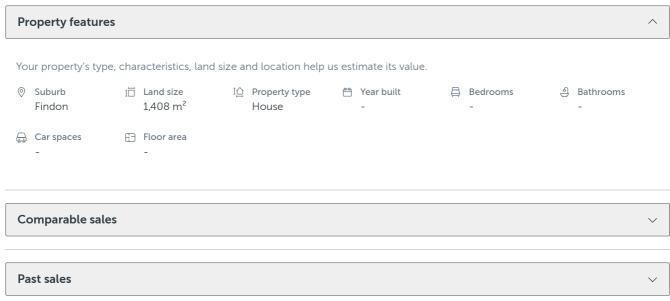




Next best steps for buyers

<u>⊪</u> Track your loan





How much do you trust this value estimate?



Want a professional opinion?

Find a local agent to help you understand what your property is worth.

Get a market appraisal

Property sale history

• 2006 June 2006 \$475,000



This information is supplied by Realestate.com.au (ABN 21 080 195 535) on behalf of Proptrack Pty Ltd (ABN 43 127 386 298)

Copyright and Legal Disclaimers about Property Data

Calculate your equity

Equity is the difference between the current value of your home and how much you owe on it. Find out how much equity you may be able to access from your home loan.

Estimated property value

\$

Outstanding loan amount

\$

Your estimated equity



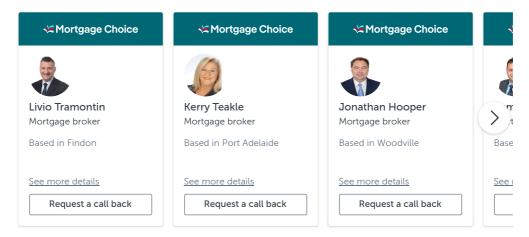


You own approximately --% of your property. You could potentially unlock \$-- (i)

Track your equity over time

Add your home loan details to your realestate.com.au account and we'll monitor your equity and home loan against the market so you can set and forget and never miss an opportunity to save.

Unlock your equity with local mortgage brokers



About this house

189-197 Grange Road is a house. See land size, building size and more below

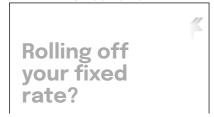
Land size 1,408 m²

Floor area Unavailable

Year built Unavailable

Data supplied by PropTrack

This property attributes information is based on historical and current data supplied to our affiliate companies by State government agencies. This information constitutes "Third Party Content" for the purposes of our website terms of use. realestate.com.au Pty Ltd does not make any warranty as to the accuracy, completeness or reliability of the information or accept any liability arising in any way from any omissions or errors. The information should not be regarded as advice or relied upon by you or any other person and we recommend that you seek professional advice before making any property decisions.



Learn more

T&Cs, fees, charges, eligibility and lending criteria apply.

Market Activity for houses in Findon, SA

- 43 For sale
- 176 Recently sold
- 13 Open for inspections this week
- 5 Auctions upcoming

Findon market wrap for all houses

\$703,000 MEDIAN SALE PRICE 18.2% ANNUAL GROWTH

SPONSORED

Ray White What's your property worth? Get a guide to the market. Get the guide

Important information on local market data

The information published regarding market data is of a general nature only and does not consider your personal or investment objectives, financial situation or particular needs. Information is based on historical data and past performance is not necessarily indicative of future results. Realestate.com.au does not hold an Australian financial services or credit license and cannot provide any endorsement, recommendation or suggestion about any information or products displayed on this property profile. We strongly recommend that you obtain independent advice before you make any financial decisions using the information or investment tools contained on the property investment destination site, and we make no warranty as to the accuracy, completeness or reliability of the information or investment tools, nor do we accept any liability and responsibility arising in any way from omissions or errors contained on the property investment destination.

Featured news, tips and guides



How to house hunt with a partner 3 min read

8 things to tick off before moving day

Presented by **OPTUS**



First home buyer grants: who's eligible?

3 min read



What are your property non-negotiables?
3 min read



A behind-the-sce to conveyancing 4 min read

Similar homes in Findon

Looking at similar homes in Findon, SA 5023 can help you better understand this house's potential value.

Sold For Sale For Rent



36 Centenary Avenue, Findon, SA 5023

Bedrooms

4

Bathrooms

<u>1</u>

Car Spaces

3

\$780,700

01 Apr 2023



2/62 Balcombe Avenue, Findon, SA 5023

Bedrooms

3

<u>Bathrooms</u>

2

Car Spaces

<u>1</u>

\$657,500

01 Apr 2023



36D Matheson Avenue, Findon, SA 5023

Bedrooms

3

Bathrooms

<u>2</u>

Car Spaces

2

<u>\$785,000</u>

30 Mar 2023



32 Kenneth Street, Findon, SA 5023

<u>Bedrooms</u>

4

Bathrooms

2

Car Spaces

4

\$770,000

25 Mar 2023



2/21 Balcombe Avenue, Findon, SA 5023

Bedrooms

<u>3</u>

Bathrooms

<u>1</u>

Car Spaces

2

\$590,000

24 Mar 2023



1 Thornton Street, Findon, SA 5023

Bedrooms

3

Bathrooms

2

Car Spaces

2

\$816,000

22 Mar 2023



17 Cooke Street, Findon, SA 5023

Bedrooms

3

Bathrooms

1

Car Spaces

<u>6</u>

\$800,000

21 Mar 2023



212/23 Warner Avenue, Findon, SA 5023

Bedrooms

2

Bathrooms

1

Car Spaces

1

\$475,000

15 Mar 2023



82 Reserve Parade, Findon, SA 5023

Bedrooms

4

Bathrooms

Car Spaces

<u>3</u>

\$866,000

11 Mar 2023



2 Strathbogie Avenue, Findon, SA 5023

Bedrooms

3

Bathrooms

1

Car Spaces

3

\$865,000

06 Mar 2023

Show more Show less

Research homes neighbouring 189-197 Grange Road





See all the homes on Grange Road, Findon, SA 5023.

Explore this street

Market Trends

Discover market trends for ALL bedroom houses in Findon

- Median sale price
- Median rent
- Properties sold

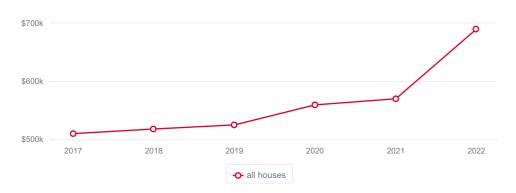
\$703k

median sale price

CURRENT

Findon median sale price trends (last 10 years)





How was this calculated?

Median sale price: The price of a property that falls in the middle of the total number of properties sold over the preceding 12 month period for '1 year' trends & calendar year for '10 years' trends. Data current as of 09 Apr 2023. Data supplied by PropTrack.

Median rent: The advertised weekly rent of a property that falls in the middle of the total number of properties listed over the preceding 12 month period for '1 year' trends & calendar year for '10 years' trends. Data current as of 09 Apr 2023. Data supplied by realestate.com.au.

Properties sold: The total number of properties sold over the preceding 12 month period for '1 year' trends & calendar year for '10 years' trends. Data current as of 09 Apr 2023. Data supplied by PropTrack.

Get an appraisal from local sales agents in Findon

You don't have to be ready to sell to get an appraisal. Speak to an expert to find your potential sale price and better understand the local market and selling process.



<u>Heath Lapthorne</u>Taplin Real Estate - RLA 1836, 994, 2061, 1660, 2197, 2226 - GLENELG17 Recent Sales <u>Request appraisal</u>



<u>Rhys Digance</u>Belle Property - GLENELG3 Recent Sales <u>Request appraisal</u>



<u>Alex Diamond</u>Ray White - Grange6 Recent Sales <u>Request appraisal</u>



<u>Peter Kiritsis</u>Ray White - Woodville RLA1685103 Recent Sales <u>Request appraisal</u> <u>See more agents</u>

Based on suburb sales and performance for recent house sales in Findon

Schools closest to 189-197 Grange Road

School name	Address	Туре	Sector	Distance
Our Lady of La Vang School <u>View Website</u>	11 malcolm street, flinders park 5025	Combined	Catholic	0.68 km
St Michael's College Primary <u>View Website</u>	78 east ave, beverley 5009	Primary	Catholic	0.73 km
Flinders Park Primary School <u>View Website</u>	holbrooks road, flinders park 5025	Primary	Government	0.76 km
Nazareth Catholic College - Flinders Park Campus <u>View Website</u>	s 1 hartley road, flinders park 5025	Secondary	Catholic	0.82 km
Allenby Gardens Primary School <u>View Website</u>	barham street, allenby gardens 5009	Primary	Government	0.96 km
Show more Show less				

We receive schools data from government agencies, schools, real estate agents and the general public. We update our schools data from regular updates and feedback received. "Distance" refers to the straight line between the property and the school address on our database. We recommend contacting schools directly regarding zoning and admission.

Find local agents to help you sell



What is an 'estimated value'?

An 'estimated value' is a computer generated price calculated and supplied monthly by PropTrack using automated statistical models based on available local property data, including the type of property, recent sales and local price trends. It is not a price prediction and is only used as an indication of the potential value of a property. The 'estimated value' is current at the time of publication and should not be relied upon as an accurate representation of the market value of a property. realestate.com.au Pty Ltd makes no warranty as to the accuracy or reliability of the information contained in the 'estimated value' and realestate.com.au and its related entities, directors, officers and agents disclaim all liability and responsibility for any direct or indirect loss or damage which may be suffered by the recipient through relying on anything contained in or omitted from an 'estimated value'.

We encourage homeowners and property seekers to supplement this information with an appraisal from a local real estate agent.

Speak to a real estate agent in Findon for an agent appraisal of your property.

Visit FAQ OK, got it

Copyright in this information belongs to the South Australian Government and the South Australian Government does not accept any responsibility for the accuracy or completeness of the information or its suitability for any purpose.

Updated by property owner

This property has been updated by the property owner. They have tracked the property as the owner and successfully submitted an update to the property.

Visit FAQ OK, got it

What is tracking?

Track your property to monitor recent sales for similar properties and receive monthly updates on its estimated value.

By telling us your relationship with the property you are tracking, we will tailor your realestate.com.au experience and the property insights we send you.

You can also track multiple properties including your primary residence and any investment properties.

We're continually improving the My Property experience to help you make better decisions, whether you're looking to buy, sell, renovate or lease out

About our sold prices

This sold transactions information is based on historical and current data supplied to our affiliate companies by State government agencies. This information constitutes "Third Party Content" for the purposes of our website terms of use. realestate.com.au Pty Ltd does not make any warranty as to the accuracy, completeness or reliability of the information or accept any liability arising in any way from any omissions or errors. The information should not be regarded as advice or relied upon by you or any other person and we recommend that you seek professional advice before making any property decisions.

Victorian Data

[&]quot;Distance" is a straight line calculation. See more about our schools data

The State of Victoria owns the copyright in the Property Sales Data and reproduction of that data in any way without the consent of the State of Victoria will constitute a breach of the Copyright Act 1968 (Cth). The State of Victoria does not warrant the accuracy or completeness of the Property Data and any person using or relying upon such information does so on the basis that the State of Victoria accepts no responsibility or liability whatsoever for any errors, faults, defects or omissions in the information supplied.

Western Australian Data

Based on information provided by and with the permission of the Western Australian Land Information Authority (2018) trading as Landgate.

New South Wales Data

Property sales information provided by Property NSW from globe.six.nsw.gov.au under a Creative Commons Attribution 4.0 licence.

Queensland Data

Based on or contains data provided by the State of Queensland (Department of Natural Resources and Mines) 2018. In consideration of the State permitting use of this data you acknowledge and agree that the State gives no warranty in relation to the data (including accuracy, reliability, completeness, currency or suitability) and accepts no liability (including without limitation, liability in negligence) for any loss, damage or costs (including consequential damage) relating to any use of the data. Data must not be used for direct marketing or be used in breach of the privacy laws

Tasmania Data

This product incorporates data the copyright ownership of which is vested in the Crown in Right of Tasmania. The data has been used in the product with the permission of the Crown in Right of Tasmania.

The Crown in Right of Tasmania and its employees and agents:

(a) give no warranty regarding the data's accuracy, completeness, currency or suitability for any particular purpose; and

(b) do not accept liability howsoever arising, including but not limited to negligence, for any loss resulting from the use of or reliance upon the data.

Base data with the LIST © Crown in Right of Tasmania www.thelist.tas.gov.au

Australian Capital Territory Data

The Territory Data is the property of the Australian Capital Territory. No part of it may in any form or by any means (electronic, mechanical, microcopying, photocopying, recording or otherwise) be reproduced, stored in a retrieval system or transmitted without prior written permission. Enguiries should be directed to: Director, Customer Services, ACT Planning and Land Authority, GPO Box 1908, Canberra ACT 2601.

South Australia Data

Copyright in this information belongs to the South Australian Government and the South Australian Government does not accept any responsibility for the accuracy or completeness of the information or its suitability for any purpose.

Northern Territory Data

Based on information provided under licence by the Department of Lands and Planning, Northern Territory of Australia.

Personal information collection statement

We will collect and use your personal information to give you a personalised user experience (eg. receive information about the property you are claiming by email) and to promote our services and those of select third parties. Our Privacy Policy further explains how we collect, use and disclose personal information and how to access, correct or complain about the handling of personal information.

Close

Legal information about Property Value and Property Pages

Property Value and Property Pages exist to help people researching Australian property make informed decisions when buying and selling. Whilst we understand some property owners may prefer this information be kept confidential, we are licensed to display this information from various third parties. We do not display any personal information here and as such, these pages do not fall within the scope of the Privacy Act 1988 (Cth). Please note that Property pages and sold price information will not be removed on request.

This sold transactions information is based on historical and current data supplied to PropTrack's affiliate companies by real estate professionals. PropTrack does not have a practice of monitoring or making inquiries about this information. You rely on this information completely at your own risk. PropTrack does not make any warranty as to the accuracy, completeness or reliability of the information on this page or accept any liability arising in any way from any omissions or errors. The information should not be regarded as advice or relied upon by you or any other person and we recommend that you seek professional advice before making any property decisions.

South Australian Data

Copyright in this information belongs to the South Australian Government and the South Australian Government does not accept any responsibility for the accuracy or completeness of the information or its suitability for any purpose.

- Facebook
- <u>Twitter</u>
- Pinterest
- <u>LinkedIn</u>
- YouTube
- Advertise with us
- Help centre
- Agent admin
- Media sales
- <u>Legal</u>
- Opt out
- <u>Privacy</u>
- Site map
- Careers

Personalised advertising: We show you more relevant advertising based on your activity. Prefer us not to? Opt Out of personalisation

- REA Group corporate website
- Real estate to buy and rent
- Search for commercial real estate
- Australia's biggest share accommodation site

International sites Partner sites

International sites: China India Indonesia Malaysia Singapore Thailand United States Vietnam International properties

Partner sites: news.com.au foxsports.com.au homeguru.com.au realestate.co.nz mansionglobal.com askizzy.org.au hipages.com.au makaan.com proptiger.com thinkofliving.com

realestate.com.au is owned and operated by ASX-listed REA Group Ltd (REA:ASX) © REA Group Ltd.

77600 - Shares in Listed Companies (Australian)

2022 Financial Year

Preparer Kelly Fu Reviewer Kelly Fu	Status Completed
-------------------------------------	------------------

Description	CY Units	CY Balance	LY Units	LY Balance	Change
A2B Australia Limited	1000.000000	\$1,100.00	1000.000000	\$1,260.00	(12.7)%
Cimic Group Limited	0.000000		235.000000	\$4,648.30	100%
Qantas Airways Limited	2254.000000	\$10,075.38	2254.000000	\$10,503.64	(4.08)%
Tabcorp Holdings Limited	1280.000000	\$1,363.20	1280.000000	\$6,630.40	(79.44)%
The Lottery Corporation Limited	1280.000000	\$5,785.60			100%
	A2B Australia Limited Cimic Group Limited Qantas Airways Limited Tabcorp Holdings Limited The Lottery	A2B Australia 1000.000000 Limited 0.000000 Cimic Group Limited 0.000000 Qantas Airways 2254.000000 Limited 1280.000000 The Lottery 1280.000000	Description CY Units Balance A2B Australia Limited 1000.000000 \$1,100.00 Cimic Group Limited 0.000000 \$10,075.38 Qantas Airways Limited 2254.000000 \$10,075.38 Tabcorp Holdings Limited 1280.000000 \$1,363.20 The Lottery 1280.000000 \$5,785.60	Description CY Units Balance LY Units A2B Australia Limited 1000.000000 \$1,100.00 1000.000000 Cimic Group Limited 0.000000 235.000000 Qantas Airways Limited 2254.000000 \$10,075.38 2254.000000 Tabcorp Holdings Limited 1280.000000 \$1,363.20 1280.000000 The Lottery 1280.000000 \$5,785.60	Description CY Units Balance LY Units Balance A2B Australia Limited 1000.000000 \$1,100.00 1000.000000 \$1,260.00 Cimic Group Limited 0.000000 235.000000 \$4,648.30 Qantas Airways Limited 2254.000000 \$10,075.38 2254.000000 \$10,503.64 Tabcorp Holdings Limited 1280.000000 \$1,363.20 1280.000000 \$6,630.40 The Lottery 1280.000000 \$5,785.60

TOTAL	CY Units	CY Balance	LY Units	LY Balance	
	5814.000000	\$18,324.18	4769.000000	\$23,042.34	

Supporting Documents

- O Balance Review Report (Report)
- Investment Movement Report Report

Standard Checklist

Attach Balance Review Report
☐ Attach copies of HIN/SRN or Chess Statements, Broker Statements, Contract Notes Corporate Action documentation and
any other relevant Source Documentation
☐ Attach Investment Movement Report
☐ Ensure all Investments are valued correctly at June 30
☐ Ensure the investment is in accordance with the Fund's investment strategy

Balance Review Report

Investment Code	Investment Name	Holding Reference		Third Party Data		BGL Ledger Registered Name
			Data Feed Provider	Balance Date	Balance Amount	Balance
60400	Bank Accounts					
CBA00901291	CBA - Premium Business Account ***1291					52,550.08
60800	Term Deposits					
BSATD3860	Bank SA Term Deposit ***3860					145,625.36
77250	Real Estate Properties (Australian - Non Residen	tial)				
GRANGERD	197 Grange Road Findon SA 5023					1.0000
GRANGERDIMP2	Property Improvement (2020) Retaining Wall					1,716.5900
GRANGERDIMP	Property Improvements (2013)					2,368.6300
77600	Shares in Listed Companies (Australian)					
A2B.AX	A2B Australia Limited				Setup	1,000.0000
QAN.AX	Qantas Airways Limited				Setup	2,254.0000
TAH.AX	Tabcorp Holdings Limited				Setup	1,280.0000
TLC.AX	The Lottery Corporation Limited				Setup	1,280.0000

Investment Movement Report

Investment	Opening Ba	lance	ance Additions			Disposals		C		
	Units	Cost	Units	Cost	Units	Cost	Accounting Profit/(Loss)	Units	Cost	Market Value
Bank Accounts										
CBA - Premiu	um Business Acco	ount ***1291								
		30,560.44		86,212.50		(64,222.86)			52,550.08	52,550.08
	_	30,560.44		86,212.50		(64,222.86)			52,550.08	52,550.08
Term Deposits										
Bank SA Teri	m Deposit ***3860)								
		145,218.32		407.04					145,625.36	145,625.36
	_	145,218.32		407.04					145,625.36	145,625.36
Real Estate Pro	perties (Australia	an - Non Residential)							
GRANGERD	1 - 197 Grange Ro	oad Findon SA 5023								
	1.00	540,793.87						1.00	540,793.87	1,290,000.00
GRANGERD	IMP2 - Property Ir	mprovement (2020) R 1,716.59	Retaining Wall						1,716.59	1,716.59
GRANGERD	IMP - Property Im	provements (2013)								
		2,368.63							2,368.63	2,368.63
	_	544,879.09							544,879.09	1,294,085.22
Shares in Listed	l Companies (Au	stralian)								
A2B.AX - A2I	B Australia Limited	d								
	1,000.00	10,444.96						1,000.00	10,444.96	1,100.00
CIM.AX - Cim	nic Group Limited									
	235.00	8,714.95			(235.00)	(8,714.95)	(3,544.95)		0.00	
QAN.AX - Qa	antas Airways Limi	ited								
	2,254.00	12,221.95						2,254.00	12,221.95	10,075.38

Investment Movement Report

Investment Opening Units	Opening B	alance	ance Additions Disposals		Disposals		Closing Balance			
	Units	Cost	Units	Cost	Units	Cost	Accounting Profit/(Loss)	Units	Cost	Market Value
TAH.AX -	Tabcorp Holdings L	imited								
	1,280.00	7,451.95				(6,128.48)	0.00	1,280.00	1,323.47	1,363.20
TLC.AX -	The Lottery Corpora	ation Limited								
			1,280.00	6,128.48				1,280.00	6,128.48	5,785.60
		38,833.81		6,128.48		(14,843.43)	(3,544.95)		30,118.86	18,324.18
		759,491.66		92,748.02		(79,066.29)	(3,544.95)		773,173.39	1,510,584.84

84000 - GST Payable/Refundable

GST Payable/Refundable

2022 Financial Year

Preparer Kelly Fu

84000

Account Code	Description	CY Balance	LY Balance	Change

Status Completed

(\$1,908.34)

0%

(\$1,908.34)

Reviewer Kelly Fu

TOTAL	CY LY Balance Balance	
	(\$1,908.34)	(\$1,908.34)

Supporting Documents

- O Activity Preparation Report Detailed Report
- O General Ledger Report

Standard Checklist

- ☑ Attach copy of Activity Preparation Report
- ☑ Attach copy of Activity Preparation Report Detailed
- ▼ Confirm Transactions in ATO Portal

Notes

Kelly Fu

Note 11/04/2023 17:34

GST payable \$1950 - C/F from last yr \$41.66 = \$1908.34

Detailed Activity Statement Preparation

For The Period 01 July 2021 - 30 June 2022

Description		Reference	Gross(Inc GST)	GST Rate	GS
ncome					
Sales					
Property Income					
197 Grange Road	Findon SA 5023				
05/07/2021	Chq Dep Branch MOUNT BARKER		1,650.00	100%	150.0
19/07/2021	Chq Dep Branch MOUNT BARKER		3,300.00	100%	300.
02/08/2021	Chq Dep Branch MOUNT BARKER		3,300.00	100%	300.
07/08/2021 060821 r	Transfer From GEORGE BELL rent 197 grg rd		1,650.00	100%	150.
13/08/2021 RD 130821 R	Transfer From GEORGE BELL RENT 197 GRG		1,650.00	100%	150.
20/08/2021 GRANGE RD	Transfer From GEORGE BELL RENT 197		1,650.00	100%	150.
27/08/2021	Transfer From GEORGE BELL rent 197 grg rd		1,650.00	100%	150.
03/09/2021	Transfer From GEORGE BELL rent 197 grg rd		1,650.00	100%	150.
10/09/2021 RD	Transfer From GEORGE BELL RENT 197 GRG		1,650.00	100%	150.
17/09/2021	Transfer From GEORGE BELL rent 197 grg rd		1,650.00	100%	150
24/09/2021	Transfer From GEORGE BELL rent 197 grg rd		1,650.00	100%	150
01/10/2021 RD	Transfer From GEORGE BELL RENT 197 GRG		1,650.00	100%	150
08/10/2021	Transfer From GEORGE BELL rent 197 grg rd		1,650.00	100%	150
15/10/2021 RD	Transfer From GEORGE BELL RENT 197 GRG		1,650.00	100%	150.
22/10/2021	Transfer From GEORGE BELL rent 197 grg rd		1,650.00	100%	150.
29/10/2021	Transfer From GEORGE BELL rent 197 grg rd		1,650.00	100%	150.
05/11/2021	Transfer From GEORGE BELL rent 197 grg rd		1,650.00	100%	150.
12/11/2021	Transfer From GEORGE BELL rent 197 grg rd		1,650.00	100%	150.
19/11/2021	Transfer From GEORGE BELL rent 197 grg rd		1,650.00	100%	150.
26/11/2021	Transfer From GEORGE BELL rent 197 grg rd		1,650.00	100%	150.
03/12/2021	Transfer From GEORGE BELL RENT 197 GRG		1,650.00	100%	150.
RD 10/12/2021	Transfer From GEORGE BELL rent 197 grg rd		1,650.00	100%	150.
17/12/2021	Transfer From GEORGE BELL rent 197 grg rd		1,650.00	100%	150.
24/12/2021	Transfer From GEORGE BELL rent 197 grg rd		1,650.00	100%	150.
31/12/2021	Transfer From GEORGE BELL RENT 197 GRG		1,650.00	100%	150
RD 07/01/2022	Transfer From GEORGE BELL rent 197 grg rd		1,650.00	100%	150
14/01/2022	Transfer From GEORGE BELL rent 197 grg rd		1,650.00	100%	150
21/01/2022	Transfer From GEORGE BELL rent 197 grg rd		1,000.00	10070	150.

Detailed Activity Statement Preparation

For The Period 01 July 2021 - 30 June 2022

Description		Reference	Gross(Inc GST)	GST Rate	GST
28/01/2022 RD	Transfer From GEORGE BELL RENT 197 GRG		1,650.00	100%	150.00
04/02/2022 RD	Transfer From GEORGE BELL RENT 197 GRG		1,650.00	100%	150.00
11/02/2022 RD	Transfer From GEORGE BELL RENT 197 GRG		1,650.00	100%	150.00
18/02/2022	Transfer From GEORGE BELL rent 197 grg rd		1,650.00	100%	150.00
25/02/2022 RD	Transfer From GEORGE BELL RENT 197 GRG		1,650.00	100%	150.00
04/03/2022 RD	Transfer From GEORGE BELL RENT 197 GRG		1,650.00	100%	150.00
11/03/2022	Transfer From GEORGE BELL rent 197 grg rd		1,650.00	100%	150.00
18/03/2022 RD	Transfer From GEORGE BELL RENT 197 GRG		1,650.00	100%	150.00
25/03/2022	Transfer From GEORGE BELL rent 197 grg rd		1,650.00	100%	150.00
01/04/2022 RD	Transfer From GEORGE BELL RENT 197 GRG		1,650.00	100%	150.00
08/04/2022 RD	Transfer From GEORGE BELL RENT 197 GRG		1,650.00	100%	150.00
14/04/2022	Transfer From GEORGE BELL rent 197 grg rd		1,650.00	100%	150.00
22/04/2022 rd	Transfer From GEORGE BELL Rent 197 grange		1,650.00	100%	150.00
29/04/2022 RD	Transfer From GEORGE BELL RENT 197 GRG		1,650.00	100%	150.00
06/05/2022 RD	Transfer From GEORGE BELL RENT 197 GRG		1,650.00	100%	150.00
13/05/2022	Transfer From GEORGE BELL RENT 197 GRG		1,650.00	100%	150.00
RD 20/05/2022	Transfer From GEORGE BELL rent 197 grg rd		1,650.00	100%	150.00
27/05/2022	Transfer From GEORGE BELL rent 197 grg rd		1,650.00	100%	150.00
03/06/2022	Transfer From GEORGE BELL rent 197 grg rd		1,650.00	100%	150.00
10/06/2022	Transfer From GEORGE BELL rent 197 grg rd		1,650.00	100%	150.00
17/06/2022	Transfer From GEORGE BELL RENT 197 GRG		1,650.00	100%	150.00
RD 24/06/2022 RD	Transfer From GEORGE BELL RENT 197 GRG		1,650.00	100%	150.00
ND		-	85,800.00		7,800.00
		-	85,800.00	_	7,800.00
Total Sales		G1	85,800.00		
Total GST collected on Sales		1A			7,800.00
Expenses					
Capital Purchase	s				
Total Capital Purchases		G10	0.00		
Non Capital Purc	hases	-			
Total Non Capital Purchases		G11	0.00		
Total GST Paid on Purchases		- 1B			0.00

BAS Summary

Total Sales	G1	85,800.00	Total GST Collected on Sales	1A	7,800.00
Total Capital Purchases	G10	0.00	Total GST Paid on Purchases	1B	0.00
Total Non Capital Purchases	G11	0.00	GST Payable / (Refundable)		7,800.00

General Ledger

Transaction Date	Description	Units	Debit	Credit	Balance \$
GST Payable/Re	efundable (84000)				
GST Payable/	Refundable (84000)				
01/07/2021	Opening Balance				1,908.34 CR
05/07/2021	Chq Dep Branch MOUNT BARKER			150.00	2,058.34 CR
19/07/2021	Chq Dep Branch MOUNT BARKER			300.00	2,358.34 CR
20/07/2021			1,950.00		408.34 CR
02/08/2021	Chq Dep Branch MOUNT BARKER			300.00	708.34 CR
07/08/2021 13/08/2021	Transfer From GEORGE BELL rent 197 grg rd 060821 rent Transfer From GEORGE BELL RENT 197			150.00 150.00	858.34 CR 1,008.34 CR
	GRG RD 130821 RENT				·
20/08/2021	Transfer From GEORGE BELL RENT 197 GRANGE RD			150.00	1,158.34 CR
27/08/2021	Transfer From GEORGE BELL rent 197 grg rd			150.00	1,308.34 CR
03/09/2021	Transfer From GEORGE BELL rent 197 grg rd			150.00	1,458.34 CR
10/09/2021	Transfer From GEORGE BELL RENT 197 GRG RD			150.00	1,608.34 CR
17/09/2021	Transfer From GEORGE BELL rent 197 grg rd			150.00	1,758.34 CR
24/09/2021	Transfer From GEORGE BELL rent 197 grg rd			150.00	1,908.34 CR
01/10/2021	Transfer From GEORGE BELL RENT 197 GRG RD			150.00	2,058.34 CR
08/10/2021	Transfer From GEORGE BELL rent 197 grg rd			150.00	2,208.34 CR
14/10/2021			1,950.00		258.34 CR
15/10/2021	Transfer From GEORGE BELL RENT 197 GRG RD			150.00	408.34 CR
22/10/2021	Transfer From GEORGE BELL rent 197 grg rd			150.00	558.34 CR
29/10/2021	Transfer From GEORGE BELL rent 197 grg rd			150.00	708.34 CR
05/11/2021	Transfer From GEORGE BELL rent 197 grg rd			150.00	858.34 CR
12/11/2021	Transfer From GEORGE BELL rent 197 grg rd			150.00	1,008.34 CR
19/11/2021	Transfer From GEORGE BELL rent 197 grg rd			150.00	1,158.34 CR
26/11/2021	Transfer From GEORGE BELL rent 197 grg rd			150.00	1,308.34 CR
03/12/2021	Transfer From GEORGE BELL RENT 197 GRG RD			150.00	1,458.34 CR
10/12/2021	Transfer From GEORGE BELL rent 197 grg rd			150.00	1,608.34 CR
17/12/2021	Transfer From GEORGE BELL rent 197 grg rd			150.00	1,758.34 CR
24/12/2021	Transfer From GEORGE BELL rent 197 grg rd			150.00	1,908.34 CR
31/12/2021	Transfer From GEORGE BELL RENT 197			150.00	2,058.34 CR
07/01/2022	GRG RD Transfer From GEORGE BELL rent 197 grg rd			150.00	2,208.34 CR
14/01/2022	Transfer From GEORGE BELL rent 197 grg rd			150.00	2,358.34 CR
21/01/2022	Transfer From GEORGE BELL rent 197 grg rd			150.00	2,508.34 CR
28/01/2022	Transfer From GEORGE BELL RENT 197			150.00	2,658.34 CR
04/02/2022	GRG RD Transfer From GEORGE BELL RENT 197 GRG RD			150.00	2,808.34 CR
11/02/2022	Transfer From GEORGE BELL RENT 197 GRG RD			150.00	2,958.34 CR
18/02/2022	Transfer From GEORGE BELL rent 197			150.00	3,108.34 CR

General Ledger

As at 30 June 2022

Transaction Date	Description	Units	Debit	Credit	Balance \$
	grg rd				
23/02/2022			1,950.00		1,158.34 CR
25/02/2022	Transfer From GEORGE BELL RENT 197 GRG RD			150.00	1,308.34 CR
04/03/2022	Transfer From GEORGE BELL RENT 197 GRG RD			150.00	1,458.34 CR
11/03/2022	Transfer From GEORGE BELL rent 197 grg rd			150.00	1,608.34 CR
18/03/2022	Transfer From GEORGE BELL RENT 197 GRG RD			150.00	1,758.34 CR
25/03/2022	Transfer From GEORGE BELL rent 197 grg rd			150.00	1,908.34 CR
01/04/2022	Transfer From GEORGE BELL RENT 197 GRG RD			150.00	2,058.34 CR
08/04/2022	Transfer From GEORGE BELL RENT 197 GRG RD			150.00	2,208.34 CR
13/04/2022			1,950.00		258.34 CR
14/04/2022	Transfer From GEORGE BELL rent 197 grg rd			150.00	408.34 CR
22/04/2022	Transfer From GEORGE BELL Rent 197 grange rd			150.00	558.34 CR
29/04/2022	Transfer From GEORGE BELL RENT 197 GRG RD			150.00	708.34 CR
06/05/2022	Transfer From GEORGE BELL RENT 197 GRG RD			150.00	858.34 CR
13/05/2022	Transfer From GEORGE BELL RENT 197 GRG RD			150.00	1,008.34 CR
20/05/2022	Transfer From GEORGE BELL rent 197 grg rd			150.00	1,158.34 CR
27/05/2022	Transfer From GEORGE BELL rent 197 grg rd			150.00	1,308.34 CR
03/06/2022	Transfer From GEORGE BELL rent 197 grg rd			150.00	1,458.34 CR
10/06/2022	Transfer From GEORGE BELL rent 197 grg rd			150.00	1,608.34 CR
17/06/2022	Transfer From GEORGE BELL RENT 197 GRG RD			150.00	1,758.34 CR
24/06/2022	Transfer From GEORGE BELL RENT 197 GRG RD			150.00	1,908.34 CR
			7,800.00	7,800.00	1,908.34 CR

Total Debits: 7,800.00
Total Credits: 7,800.00

85000 - Income Tax Payable/Refundable

2022 Financial Year

Preparer Kelly Fu	Reviewer Kelly Fu	Status	Status Completed			
Account Code	Description	CY Balance	LY Balance	Change		
85000	Income Tax Payable/Refundable	\$94.61	\$41.14	129.97%		
	TOTAL	CY Balance	LY Balance			
		\$94.61	\$41.14			

Supporting Documents

- O Statement of Taxable Income Report
- Exempt Pension Reconciliation Report
- O Non Deductible Expense Reconciliation Report
- Tax Reconciliation Report Report
- o 85000 ATO ITA 2022.pdf

Standard Checklist

- ☐ Attach Actuarial Certificate (if applicable)
- ☐ Attach any other Tax reconciliations
- ☑ Attach copy of Exempt Pension Reconciliation (if applicable)
- ✓ Attach copy of Non Deductible Expense Reconciliation (if applicable)
- ☑ Attach copy of Statement of Taxable Income
- ☑ Attach copy of Tax Reconciliation Report
- ☑ Confirm Transactions in ATO Portal

Statement of Taxable Income

For the year ended 30 June 2022

	2022
	\$
Benefits accrued as a result of operations	22,807.38
Less	
Increase in MV of investments	3,996.79
Exempt current pension income	78,912.00
Realised Accounting Capital Gains	(3,544.95)
	79,363.84
Add	
SMSF non deductible expenses	2,974.00
Pension Payments	53,490.00
Franking Credits	94.61
	56,558.61
SMSF Annual Return Rounding	(2.15)
Taxable Income or Loss	0.00
Income Tax on Taxable Income or Loss	0.00
Less	
Franking Credits	94.61
CURRENT TAX OR REFUND	(94.61)
Supervisory Levy	259.00
AMOUNT DUE OR REFUNDABLE	164.39

Tax Reconciliation Report

For the year ended 30 June 2022

19/05/2022 19/05/2022 administration expens 23/05/2022 01/07/2021	30700 ses non deductible 30400	Auditor's Remuneration	825.0 825. 0 0.0 825. 0
administration expens 23/05/2022 01/07/2021	ses non deductible	Auditor's Remuneration	825.0 0.0
23/05/2022 01/07/2021			0.0
23/05/2022 01/07/2021			
23/05/2022 01/07/2021			825.0
23/05/2022 01/07/2021			
23/05/2022 01/07/2021			
		ATO Supervisory Levy	259.0
	31500	Bank Charges	2.5
01/09/2021	31500	Bank Charges	2.5
01/10/2021	31500	Bank Charges	2.5
01/12/2021	31500	Bank Charges	2.5
01/01/2022	31500	Bank Charges	2.5
01/03/2022	31500	Bank Charges	2.5
01/04/2022	31500	Bank Charges	2.5
19/05/2022	30100	Accountancy Fees	1,870.0
01/06/2022	31500	Bank Charges	2.5
			2,149.0
			0.0
			2,149.0
ENSES			
			2,974.0
			2,974.0
			0.0
			2,974.0
			2,974.0
			2,974.0
			0.0
			2,974.0
edits tax offset			
05/07/2021	23900/CIM.AX	Cimic Group Limited	12.0
17/09/2021	23900/TAH.AX		38.4
07/10/2021	23900/CIM.AX	·	8.4
17/03/2022	23900/TAH.AX	Tabcorp Holdings Limited	35.6
		· -	94.6
			0.0
			94.6
			34.0
	01/01/2022 01/03/2022 01/04/2022 19/05/2022 01/06/2022 ENSES	01/01/2022 31500 01/04/2022 31500 19/05/2022 30100 01/06/2022 31500 ENSES #dits tax offset 05/07/2021 23900/CIM.AX 17/09/2021 23900/CIM.AX 07/10/2021 23900/CIM.AX	01/01/2022 31500 Bank Charges 01/03/2022 31500 Bank Charges 19/05/2022 30100 Accountancy Fees 01/06/2022 31500 Bank Charges 01/06/2022 31500 Bank Charges ENSES dits tax offset 05/07/2021 23900/CIM.AX Cimic Group Limited 17/09/2021 23900/CIM.AX Tabcorp Holdings Limited 07/10/2021 23900/CIM.AX Cimic Group Limited

Tax Reconciliation Report

For the year ended 30 June 2022

Tax Return Label	Date	Account Code	Account Name	Amount \$
E - Refundable tax offsets				·
Sub-Total				94.61
Ignore Cents				0.00
Total				94.61
I - Remainder of refundable tax offs	ets			
				94.61
Sub-Total				94.61
Ignore Cents				0.00
Total				94.61
L - Supervisory levy				
				259.00
Sub-Total				259.00
Ignore Cents				0.00
Total				259.00
S - AMOUNT DUE OR REFUNDABLE	•			
				164.39
Sub-Total				164.39
Ignore Cents				0.00
Total				164.39

Pension Non Deductible Expense Report

	Date	Account Code	Account Description	Amount	Expense %	Deductible	Non Deductible
Segment - 01 July 2021 to 30) June 2022						
<u> abel H</u>							
Deemed Segregat	ed						
	19/05/2022	30700	Auditor's Remuneration	825.00			
			Total	825.00	100.000 %	0.00	825.00
_abel J							
Deemed Segregat	red						
	01/03/2022	31500	Bank Charges	2.50			
	01/01/2022	31500	Bank Charges	2.50			
	19/05/2022	30100	Accountancy Fees	1,870.00			
	01/06/2022	31500	Bank Charges	2.50			
	01/10/2021	31500	Bank Charges	2.50			
	01/04/2022	31500	Bank Charges	2.50			
	01/12/2021	31500	Bank Charges	2.50			
	01/09/2021	31500	Bank Charges	2.50			
	01/07/2021	31500	Bank Charges	2.50			
			Total	1,890.00	100.000 %	0.00	1,890.00
Deemed Segregat	ed						
	23/05/2022	30400	ATO Supervisory Levy	259.00			
			Total	259.00	0.000 %	0.00	259.00
					Label Total	0.00	2,149.00

Pension Non Deductible Expense Report

Date	Account Code	Account Description	Amount	Expense %	Deductible	Non Deductible
			Total Seg	ment Expenses	0.00	2,974.00
				Total Expenses *	0.00	2,974.00

^{*} General expense percentage - 100.000 %

 $_{\star}$ Investment expense percentage - 100.000 %

Exempt Current Pension Income Reconciliation

	Date	Account Code	Account Description	Taxable Amount	Actuary/Pool %	Exempt Amount
Segment - 01 July 2021 to 30 June 202	22					
Label B						
	05/07/2021	28000/GRANGERD1	197 Grange Road Findon SA 5023	1,500.00		
	19/07/2021	28000/GRANGERD1	197 Grange Road Findon SA 5023	3,000.00		
	02/08/2021	28000/GRANGERD1	197 Grange Road Findon SA 5023	3,000.00		
	07/08/2021	28000/GRANGERD1	197 Grange Road Findon SA 5023	1,500.00		
	13/08/2021	28000/GRANGERD1	197 Grange Road Findon SA 5023	1,500.00		
	20/08/2021	28000/GRANGERD1	197 Grange Road Findon SA 5023	1,500.00		
	27/08/2021	28000/GRANGERD1	197 Grange Road Findon SA 5023	1,500.00		
	03/09/2021	28000/GRANGERD1	197 Grange Road Findon SA 5023	1,500.00		
	10/09/2021	28000/GRANGERD1	197 Grange Road Findon SA 5023	1,500.00		
	17/09/2021	28000/GRANGERD1	197 Grange Road Findon SA 5023	1,500.00		
	24/09/2021	28000/GRANGERD1	197 Grange Road Findon SA 5023	1,500.00		
	01/10/2021	28000/GRANGERD1	197 Grange Road Findon SA 5023	1,500.00		
	08/10/2021	28000/GRANGERD1	197 Grange Road Findon SA 5023	1,500.00		
	15/10/2021	28000/GRANGERD1	197 Grange Road Findon SA 5023	1,500.00		
	22/10/2021	28000/GRANGERD1	197 Grange Road Findon SA 5023	1,500.00		
	29/10/2021	28000/GRANGERD1	197 Grange Road Findon SA 5023	1,500.00		
	05/11/2021	28000/GRANGERD1	197 Grange Road Findon SA 5023	1,500.00		
	12/11/2021	28000/GRANGERD1	197 Grange Road Findon SA 5023	1,500.00		
	19/11/2021	28000/GRANGERD1	197 Grange Road Findon SA 5023	1,500.00		
	26/11/2021	28000/GRANGERD1	197 Grange Road Findon SA 5023	1,500.00		
	03/12/2021	28000/GRANGERD1	197 Grange Road Findon SA 5023	1,500.00		

Exempt Current Pension Income Reconciliation

	Date	Account Code	Account Description	Taxable Amount	Actuary/Pool %	Exempt Amoun
Label B						
	10/12/2021	28000/GRANGERD1	197 Grange Road Findon SA 5023	1,500.00		
	17/12/2021	28000/GRANGERD1	197 Grange Road Findon SA 5023	1,500.00		
	24/12/2021	28000/GRANGERD1	197 Grange Road Findon SA 5023	1,500.00		
	31/12/2021	28000/GRANGERD1	197 Grange Road Findon SA 5023	1,500.00		
	07/01/2022	28000/GRANGERD1	197 Grange Road Findon SA 5023	1,500.00		
	14/01/2022	28000/GRANGERD1	197 Grange Road Findon SA 5023	1,500.00		
	21/01/2022	28000/GRANGERD1	197 Grange Road Findon SA 5023	1,500.00		
	28/01/2022	28000/GRANGERD1	197 Grange Road Findon SA 5023	1,500.00		
	04/02/2022	28000/GRANGERD1	197 Grange Road Findon SA 5023	1,500.00		
	11/02/2022	28000/GRANGERD1	197 Grange Road Findon SA 5023	1,500.00		
	18/02/2022	28000/GRANGERD1	197 Grange Road Findon SA 5023	1,500.00		
	25/02/2022	28000/GRANGERD1	197 Grange Road Findon SA 5023	1,500.00		
	04/03/2022	28000/GRANGERD1	197 Grange Road Findon SA 5023	1,500.00		
	11/03/2022	28000/GRANGERD1	197 Grange Road Findon SA 5023	1,500.00		
	18/03/2022	28000/GRANGERD1	197 Grange Road Findon SA 5023	1,500.00		
	25/03/2022	28000/GRANGERD1	197 Grange Road Findon SA 5023	1,500.00		
	01/04/2022	28000/GRANGERD1	197 Grange Road Findon SA 5023	1,500.00		
	08/04/2022	28000/GRANGERD1	197 Grange Road Findon SA 5023	1,500.00		
	14/04/2022	28000/GRANGERD1	197 Grange Road Findon SA 5023	1,500.00		
	22/04/2022	28000/GRANGERD1	197 Grange Road Findon SA 5023	1,500.00		
	29/04/2022	28000/GRANGERD1	197 Grange Road Findon SA 5023	1,500.00		
	06/05/2022	28000/GRANGERD1	197 Grange Road Findon SA 5023	1,500.00		
	13/05/2022	28000/GRANGERD1	197 Grange Road Findon SA 5023	1,500.00		

Exempt Current Pension Income Reconciliation

	Date	Account Code	Account Description		Taxable Amount	Actuary/Pool %	Exempt Amount
Label B							
	20/05/2022	28000/GRANGERD1	197 Grange Road Findon SA 5023		1,500.00		
	27/05/2022	28000/GRANGERD1	197 Grange Road Findon SA 5023		1,500.00		
	03/06/2022	28000/GRANGERD1	197 Grange Road Findon SA 5023		1,500.00		
	10/06/2022	28000/GRANGERD1	197 Grange Road Findon SA 5023		1,500.00		
	17/06/2022	28000/GRANGERD1	197 Grange Road Findon SA 5023		1,500.00		
	24/06/2022	28000/GRANGERD1	197 Grange Road Findon SA 5023		1,500.00		
				Total	78,000.00	100.000 %	78,000.00
Label C							
	22/11/2021	25000/BSATD3860	Bank SA Term Deposit ***3860		153.73		
	22/06/2022	25000/BSATD3860	Bank SA Term Deposit ***3860		253.31		
				Total	407.04	100.000 %	407.04
Label J							
	05/07/2021	23900/CIM.AX	Cimic Group Limited		112.80		
	07/10/2021	23900/CIM.AX	Cimic Group Limited		78.96		
				Total	191.76	100.000 %	191.76
Label K							
	05/07/2021	23900/CIM.AX	Cimic Group Limited		28.20		
	17/09/2021	23900/TAH.AX	Tabcorp Holdings Limited		89.60		
	07/10/2021	23900/CIM.AX	Cimic Group Limited		19.74		
	17/03/2022	23900/TAH.AX	Tabcorp Holdings Limited		83.20		
				Total	220.74	100.000 %	220.74
Label L							

Exempt Current Pension Income Reconciliation

	Date	Account Code	Account Description		Taxable Amount	Actuary/Pool %	Exempt Amount
Label L							
	05/07/2021	23900/CIM.AX	Cimic Group Limited		12.09		
	17/09/2021	23900/TAH.AX	Tabcorp Holdings Limited		38.40		
	07/10/2021	23900/CIM.AX	Cimic Group Limited		8.46		
	17/03/2022	23900/TAH.AX	Tabcorp Holdings Limited		35.66		
				Total	94.61	100.000 %	94.61
						Total Segment ECPI*	78,914.15
					SMSF An	nual Return Rounding	2.15
						Total ECPI	78,912.00

^{*} Total Segment ECPI does not include ECPI amounts from Label A. The total ECPI from Label A is shown separately at the start of the report.



Agent PDK FINANCIAL SYNERGY PTY

LTE

Client HEYNDYK SUPERANNUATION

FUND

ABN 91 699 330 258 **TFN** 99 295 201

Income tax 551

Date generated11 April 2023Overdue\$0.00Not yet due\$0.00Balance\$0.00

Transactions

2 results found - from 01 July 2021 to 11 April 2023 sorted by processed date ordered newest to oldest

Processed date	Effective date	Description	Debit (DR)	Credit (CR)	Balance
23 May 2022	20 May 2022	Payment received		\$217.86	\$0.00
19 May 2022	14 Jun 2022	Tax return Self Man Superfund - Income Tax for the period from 01 Jul 20 to 30 Jun 21	\$217.86		\$217.86 DR

about:blank 1/1

A - Financial Statements

2022 Financial Year

Preparer Kelly Fu Reviewer Kelly Fu Status N/A - Not Applicable

Supporting Documents

No supporting documents

Standard Checklist

- ☐ Attach copy of Financial Statements
- ☐ Attach copy of SMSF Annual Return

B - Permanent Documents

2022 Financial Year

Preparer Kelly Fu Reviewer Kelly Fu Status N/A - Not Applicable

Supporting Documents

• Fund Summary Report (Report)

Standard Checklist

otaliaara oliootalot
☐ Attach latest copy of ASIC annual company statement (if corporate trustee)
☐ Ensure latest copies of ATO Trustee Declarations and ATO confirmation that the fund is a regulated fund is attached.
☐ Ensure latest copies of trustee consents, member consents and registers are attached
☐ Ensure latest copy of trust deed (including amendments) are attached
☐ Use <u>Australian Business Register</u> to ensure details are correct
☐ Use <u>Super Fund Lookup</u> to check the eligibility to receive rollovers and contributions

Heyndyk Superannuation Fund Fund Summary Report

As at 30 June 2022

Fund Details

Date Formed: 18/01/2001 Period: 01/07/2021 - 30/06/2022

Tax File Number: Provided Fund Type: SMSF
ABN: 91699330258 GST Registered: Yes

Postal Address: Physical Address:

6 Sprigg Road 6 Sprigg Road

Picadilly, South Australia 5151 Picadilly, South Australia 5151

Members

Number of Members: 2

Name	Age	Member Accounts	Pension Accounts	Tax File Number	Beneficiary Details
Heyndyk, Adrianus	79	1	1	Provided	Not Provided
Klomp, Jacqueline	51	1	0	Provided	Not Provided

Fund Relationships

Relationship Type	Contact
Auditor	Boys, Anthony William
Fund Contact	Heyndyk, Adrianus
Tax Agent	PDK Financial Synergy Pty Ltd
Trustee	Heyndyk, Adrianus
Trustee	Uellendahl, Gertraud
Trustee	Klomp, Jacqueline

C - Other Documents

2022 Financial Year

Preparer Kelly Fu	Reviewer Kelly Fu	Status N/A - Not Applicable					
Supporting Documents							
No supporting documents							
Standard Checklist							
☐ Attach copy of any SOAs issued during t	he Financial Year						
☐ Attach copy of Investment Strategy	☐ Attach copy of Investment Strategy						
☐ Attach signed Engagement Letter							
☐ Attach signed Trustee Representation Le	etter						
☐ Attach Trustee Minutes prepared during the year							

D - Pension Documentation

2022 Financial Year

Preparer Kelly FuReviewer Kelly FuStatus N/A - Not Applicable

Supporting Documents

- O Pension Summary Report Report
- O Transfer Balance Account Summary Report

Standard Checklist

Attach Actuarial Certificate
Attach documentation supporting any pensions commenced during the financial year
Attach documentation supporting any pensions commuted during the financial year
☐ Ensure correct Transfer Balance Account Reports have been lodged with the ATO

Pension Summary

As at 30 June 2022

Member Name: Heyndyk, Adrianus

Member Age: 78* (Date of Birth: Provided)

Member Code	Pension Type	Pension Start Date	Tax Free	Min / PF	Minimum	Maximum	Gross Pension Payments	PAYG	Net Pension Payment	Amount to reach Minimum
HEYADR 00004P	Account Based Pension	01/07/2012	6.29%	3.00%	\$47,420.00*	N/A	\$53,490.00	\$0.00	\$53,490.00	NIL

^{*}COVID-19 50% reduction has been applied to the minimum pension amount.

			\$47,420.00	\$0.00	\$53,490.00	\$0.00	\$53,490.00	\$0.00
Total :								
			\$47,420.00	\$0.00	\$53,490.00	\$0.00	\$53,490.00	\$0.00

^{*}Age as at 01/07/2021 or pension start date for new pensions.

Transfer Balance Account Summary

For The Period 01 July 2021 - 30 June 2022

Member	Pension Type	Date	Lodgment Date	Transaction Type	Event Type	Debit	Credit	Balance	Cap Limit	Remaining Cap
Adrianus Heyndyk	Below Cap									
		01/07/2021		Cap Indexation (12.00%) - Highest TBA (1412516.97/ 1600000.00)	N/A				1,612,000.00	199,483.03
		01/07/2021		Opening Balance				1,412,516.97	1,612,000.00	199,483.03

Jacqueline Klomp

E - Estate Planning

2022	Finai	าตเลเ	Year

Preparer Kelly Fu	Reviewer Kelly Fu	Status N/A - Not Applicable
Supporting Documents	;	
No supporting documents		
Standard Checklist		
Attach Death Benefit Nomina	ations (if applicable)	
☐ Attach Life Insurance Policie	s (if applicable)	
☐ Attach Reversionary Pension	n documentation (if applicable)	
☐ Attach SMSF Will (if applical	ole)	
Review current Estate plann	ing to ensure it matches wishes of members	