ARMSTRONG SUPER SUPER FUND

Statement of Financial Position

As At 30 Jun 2023

S		As at 30 Jun 2022 Balance	Quantity	А	s at 30 Jun 2023 Balance	Quantity
Investments						
Managed Investments						
Platinum International Fund	\$	61,964.49	34,401.78000	\$	70,564.37	36,827.0800
Total Managed Investments	\$	61,964.49		\$	70,564.37	
Shares in Listed Companies						
Australia New Zealand Bank	Ś	89,045.26	4,042	\$	95,835.82	4,04
BHP Billiton	Ś	110,797.50	2,686	\$	120,843.14	2,68
Coles Group Limited Ordinary				\$	28.624.68	1,55
Commonwealth Bank Of Austr		124,905.16	1,382	\$	138,573.14	1,38
CSL Limited	\$	77,489.28	288	\$	79,885.44	28
CSR Limited	\$	41,196.82	10,147	\$	52,662.93	10,14
Endeavour Group Limited	\$	12,558.63	1,659	\$	10,468.29	1,65
National Australia Bank	\$	179,294.94	6,546	\$	172,618.02	6,54
Sonic Healthcare Limited	\$	79,224.00	2,400	\$	123,072.20	3,46
Telstra Corp	\$	84,923.30	22,058	\$	155,049.40	36,05
WAM Capital Limited	\$	132,562.12	77,071	\$	115,221.14	77,07
Wam Research Limited	\$	29,766.87	22,986	\$	24,365.16	22,98
Wesfarmers Limited	\$	32,061.15	765	\$	37,745.10	76
Westpac Bank Corp	\$	56,121.00	2,878	\$	61,416.52	2,87
Woodside Energy Group Ltd	\$	15,442.40	485	\$	16,703.40	48
Woolworths	\$	59,060.40	1,659	\$	89,352.77	2,24
Xero Limited	\$	50,793.60	660	\$	104,063.75	87
Total Shares in Listed Companies	\$	1,202,919.17		\$	1,426,500.90	
Units In Listed Unit Trusts						
Record Reality	\$	0.00	1	\$	0.00	
Total Units In Listed Unit Trusts						
Total Investments Other Assets	\$	0.00		\$ \$	0.00	
Other Assets Cash At Bank	\$	1,264,883.66		\$	1,497,065.27	
Other Assets Cash At Bank Westpac DIY Super Working Ac	\$ cco \$ nt	1,264,883.66 : 71,093.72		\$	1,497,065.27 12,048.51	
Other Assets Cash At Bank	\$	1,264,883.66		\$	1,497,065.27	
Other Assets Cash At Bank Westpac DIY Super Working Ac	\$ cco \$ nt	1,264,883.66 : 71,093.72		\$	1,497,065.27 12,048.51	
Other Assets Cash At Bank Westpac DIY Super Working Ad Total Cash At Bank	\$ cco \$ nt	1,264,883.66 : 71,093.72		\$	1,497,065.27 12,048.51	
Other Assets Cash At Bank Westpac DIY Super Working Ad Total Cash At Bank Current Tax Assets Provision for Income Tax	\$ cco\$nt	1,264,883.66 71,093.72 71,093.72		\$ \$ \$	1,497,065.27 12,048.51 12,048.51	
Other Assets Cash At Bank Westpac DIY Super Working Ad Total Cash At Bank Current Tax Assets Provision for Income Tax Franking Credits	\$ cco9nt \$ \$	1,264,883.66 71,093.72 71,093.72		\$ \$ \$	1,497,065.27 12,048.51 12,048.51	
Other Assets Cash At Bank Westpac DIY Super Working Ad Total Cash At Bank Current Tax Assets Provision for Income Tax Franking Credits Managed Investments	\$ cco9nt \$ \$ Fur\$d	1,264,883.66 71,093.72 71,093.72 -2,368.20		\$ \$ \$ \$	1,497,065.27 12,048.51 12,048.51 -2,943.30	
Other Assets Cash At Bank Westpac DIY Super Working Ad Total Cash At Bank Current Tax Assets Provision for Income Tax Franking Credits Managed Investments Platinum International	\$ cco9nt \$ \$ Fur\$d s \$	1,264,883.66 71,093.72 71,093.72 -2,368.20 1.71		\$ \$ \$ \$ \$	1,497,065.27 12,048.51 12,048.51 -2,943.30 0.76	
Other Assets Cash At Bank Westpac DIY Super Working Ad Total Cash At Bank Current Tax Assets Provision for Income Tax Franking Credits Managed Investments Platinum International Total Managed Investments	\$ ccco@nt \$ \$ Fur\$d s \$ s \$	1,264,883.66 71,093.72 71,093.72 -2,368.20 1.71 1.71		\$ \$ \$ \$ \$ \$	1,497,065.27 12,048.51 12,048.51 -2,943.30 0.76	
Other Assets Cash At Bank Westpac DIY Super Working Ad Total Cash At Bank Current Tax Assets Provision for Income Tax Franking Credits Managed Investments Platinum International Total Managed Investment: Shares in Listed Companie	\$ ccco@nt \$ \$ Fur\$d s \$ s \$	1,264,883.66 71,093.72 71,093.72 -2,368.20 1.71		\$ \$ \$ \$ \$ \$ \$ \$ \$	1,497,065.27 12,048.51 12,048.51 -2,943.30 0.76 0.76 2,529.14	
Other Assets Cash At Bank Westpac DIY Super Working Ad Total Cash At Bank Current Tax Assets Provision for Income Tax Franking Credits Managed Investments Platinum International Total Managed Investment: Shares in Listed Companie Australia New Zealand	\$ cco\$nt \$ \$ Fut\$d s \$ Ba\$k \$	1,264,883.66 71,093.72 71,093.72 -2,368.20 1.71 1.71 2,459.85 11,706.52	d Settlement	\$ \$ \$ \$ \$ \$ \$ \$ \$ \$ \$ \$	1,497,065.27 12,048.51 12,048.51 -2,943.30 0.76 0.76 2,529.14 4,507.27	
Other Assets Cash At Bank Westpac DIY Super Working Ad Total Cash At Bank Current Tax Assets Provision for Income Tax Franking Credits Managed Investments Platinum International Total Managed Investment: Shares in Listed Companie Australia New Zealand BHP Billiton	\$ ccco\$nt \$ \$ Fur\$d s \$ Ba\$k \$ Ord\$na	1,264,883.66 71,093.72 71,093.72 -2,368.20 1.71 1.71 2,459.85 11,706.52 ary Fully P&06.Deferre	d Settlement	\$ \$ \$ \$ \$ \$ \$ \$ \$ \$ \$ \$ \$ \$ \$ \$ \$ \$ \$	1,497,065.27 12,048.51 12,048.51 -2,943.30 0.76 0.76 2,529.14	
Other Assets Cash At Bank Westpac DIY Super Working Ad Total Cash At Bank Current Tax Assets Provision for Income Tax Franking Credits Managed Investments Platinum International Total Managed Investment: Shares in Listed Companie Australia New Zealand BHP Billiton Coles Group Limited	\$ ccco\$nt \$ \$ Fur\$d s \$ Ba\$k \$ Ord\$na	1,264,883.66 71,093.72 71,093.72 -2,368.20 1.71 1.71 2,459.85 11,706.52 ary Fully P&06.Deferre	d Settlement	\$ \$ \$ \$ \$ \$ \$ \$ \$ \$ \$ \$	1,497,065.27 12,048.51 12,048.51 -2,943.30 0.76 0.76 2,529.14 4,507.27 439.56	
Other Assets Cash At Bank Westpac DIY Super Working Ad Total Cash At Bank Current Tax Assets Provision for Income Tax Franking Credits Managed Investments Platinum International Total Managed Investment: Shares in Listed Companie Australia New Zealand BHP Billiton Coles Group Limited Commonwealth Bank d	\$ ccco\$nt \$ \$ Fur\$d s \$ Ba\$k \$ Ord\$na \$ Ord\$na \$	1,264,883.66 1,264,883.66 71,093.72 71,093.72 -2,368.20 1.71 1.71 2,459.85 11,706.52 ary Fully P&06.Deferre- tralia. 2,221.07	d Settlement	\$ \$ \$ \$ \$ \$ \$ \$ \$ \$ \$ \$ \$ \$ \$ \$ \$ \$ \$	1,497,065.27 12,048.51 12,048.51 -2,943.30 0.76 0.76 2,529.14 4,507.27 439.56 2,487.60	
Other Assets Cash At Bank Westpac DIY Super Working Ad Total Cash At Bank Current Tax Assets Provision for Income Tax Franking Credits Managed Investments Platinum International Total Managed Investment: Shares in Listed Companie Australia New Zealand BHP Billiton Coles Group Limited Commonwealth Bank of	\$ ccco\$nt \$ \$ Fur\$d s \$ S S S Ord\$na Of A\$us \$ \$	1,264,883.66 1,264,883.66 71,093.72 71,093.72 -2,368.20 1.71 1.71 2,459.85 11,706.52 ary Fully P&06.Deferret tralia. 2,221.07 19.62	d Settlement	\$ \$ \$ \$ \$ \$ \$ \$ \$ \$ \$ \$ \$ \$ \$ \$ \$ \$ \$	1,497,065.27 12,048.51 12,048.51 -2,943.30 0.76 0.76 2,529.14 4,507.27 439.56 2,487.60 21.70	
Other Assets Cash At Bank Westpac DIY Super Working Ad Total Cash At Bank Current Tax Assets Provision for Income Tax Franking Credits Managed Investments Platinum International Total Managed Investment: Shares in Listed Companie Australia New Zealand BHP Billiton Coles Group Limited Commonwealth Bank of CSL Limited	\$ ccco\$nt \$ \$ Fur\$d s \$ S S S S Cord\$na S S S ted \$	1,264,883.66 71,093.72 71,093.72 -2,368.20 1.71 1.71 2,459.85 11,706.52 ary Fully P&06.Deferret tralia. 2,221.07 19.62 1,630.77	d Settlement	\$ \$ \$ \$ \$ \$ \$ \$ \$ \$ \$ \$ \$ \$ \$ \$ \$ \$ \$	1,497,065.27 12,048.51 12,048.51 -2,943.30 0.76 0.76 2,529.14 4,507.27 439.56 2,487.60 21.70 1,500.31	
Other Assets Cash At Bank Westpac DIY Super Working Ad Total Cash At Bank Current Tax Assets Provision for Income Tax Franking Credits Managed Investments Platinum International Total Managed Investment: Shares in Listed Companie Australia New Zealand BHP Billiton Coles Group Limited Commonwealth Bank of CSL Limited Endeavour Group Limit	\$ ccco\$int \$ \$ Fui\$d s \$ s Ba\$k \$ Ord\$na Of A\$us \$ ted \$ k \$	1,264,883.66 71,093.72 71,093.72 -2,368.20 1.71 1.71 2,459.85 11,706.52 ary Fully P&0.26ferre- tralia. 2,221.07 19.62 1,630.77 138.65	d Settlement	\$ \$ \$ \$ \$ \$ \$ \$ \$ \$ \$ \$ \$ \$ \$ \$ \$ \$ \$	1,497,065.27 12,048.51 12,048.51 -2,943.30 0.76 0.76 2,529.14 4,507.27 439.56 2,487.60 21.70 1,500.31 156.42	
Other Assets Cash At Bank Westpac DIY Super Working Ad Total Cash At Bank Current Tax Assets Provision for Income Tax Franking Credits Managed Investments Platinum International Total Managed Investment: Shares in Listed Companie Australia New Zealand BHP Billiton Coles Group Limited Commonwealth Bank of CSL Limited Endeavour Group Limit National Australia Ban	\$ ccco\$int \$ \$ Fui\$d s \$ s Ba\$k \$ Ord\$na Of A\$us \$ ted \$ k \$	1,264,883.66 71,093.72 71,093.72 -2,368.20 1.71 1.71 2,459.85 11,706.52 ary Fully P406.06ferre- tralia. 2,221.07 19.62 1,630.77 138.65 3,562.90	d Settlement	\$ \$ \$ \$ \$ \$ \$ \$ \$ \$ \$ \$ \$ \$ \$ \$ \$ \$ \$	1,497,065.27 12,048.51 12,048.51 -2,943.30 0.76 0.76 2,529.14 4,507.27 439.56 2,487.60 21.70 1,500.31 156.42 4,236.19	
Other Assets Cash At Bank Westpac DIY Super Working Ad Total Cash At Bank Current Tax Assets Provision for Income Tax Franking Credits Managed Investments Platinum International Total Managed Investment: Shares in Listed Companie Australia New Zealand BHP Billiton Coles Group Limited Commonwealth Bank of CSL Limited Endeavour Group Limit National Australia Ban Sonic Healthcare Limit	\$ ccco\$int \$ \$ \$ Fui\$d s \$ s \$ s s l Ba\$k \$ 0f A\$us \$ \$ ctad \$ k \$ \$ ctad \$ \$ \$ \$ \$ \$ \$ \$ \$ \$ \$ \$ \$ \$ \$ \$ \$ \$ \$	1,264,883.66 71,093.72 71,093.72 -2,368.20 1.71 1.71 2,459.85 11,706.52 ary Fully P406.06ferre- tralia. 2,221.07 19.62 1,630.77 138.65 3,562.90 411.43	d Settlement	\$ \$ \$ \$ \$ \$ \$ \$ \$ \$ \$ \$ \$ \$ \$ \$ \$ \$ \$	1,497,065.27 12,048.51 12,048.51 -2,943.30 0.76 0.76 2,529.14 4,507.27 439.56 2,487.60 21.70 1,500.31 156.42 4,236.19 1,139.14	
Other Assets Cash At Bank Westpac DIY Super Working Ad Total Cash At Bank Current Tax Assets Provision for Income Tax Franking Credits Managed Investments Platinum International Total Managed Investments Shares in Listed Companie Australia New Zealand BHP Billiton Coles Group Limited Commonwealth Bank of CSL Limited CSR Limited Endeavour Group Limit National Australia Ban Sonic Healthcare Limit Telstra Corp	\$ ccco\$int \$ \$ Fur\$d s \$ Ba\$k \$ Ord\$nas \$ \$ cd\$nas \$ \$ ted\$ \$ \$ \$	1,264,883.66 71,093.72 71,093.72 -2,368.20 1.71 1.71 2,459.85 11,706.52 ary Fully P406.06ferre- tralia. 2,221.07 19.62 1,630.77 138.65 3,562.90 411.43 1,512.54	d Settlement	\$ \$ \$ \$ \$ \$ \$ \$ \$ \$ \$ \$ \$ \$ \$ \$ \$ \$ \$	1,497,065.27 12,048.51 12,048.51 -2,943.30 0.76 0.76 2,529.14 4,507.27 439.56 2,487.60 21.70 1,500.31 156.42 4,236.19 1,139.14 2,117.08	
Other Assets Cash At Bank Westpac DIY Super Working Ad Total Cash At Bank Current Tax Assets Provision for Income Tax Franking Credits Managed Investments Platinum International Total Managed Investments Shares in Listed Companie Australia New Zealand BHP Billiton Coles Group Limited Commonwealth Bank O CSL Limited CSR Limited Endeavour Group Limit National Australia Ban Sonic Healthcare Limit Telstra Corp WAM Capital Limited	\$ ccco\$int \$ \$ Fur\$d s \$ Ba\$k \$ Ord\$nas \$ \$ Crd\$nas \$ \$ ted\$ k \$ \$ \$	1,264,883.66 71,093.72 71,093.72 -2,368.20 1.71 1.71 2,459.85 11,706.52 ary Fully P306.06 ferre- tralia. 2,221.07 19.62 1,630.77 138.65 3,562.90 411.43 1,512.54 5,119.72	d Settlement	\$ \$ \$ \$ \$ \$ \$ \$ \$ \$ \$ \$ \$ \$ \$ \$ \$ \$ \$	1,497,065.27 12,048.51 12,048.51 -2,943.30 0.76 0.76 2,529.14 4,507.27 439.56 2,487.60 21.70 1,500.31 156.42 4,236.19 1,139.14 2,117.08 5,119.72	
Other Assets Cash At Bank Westpac DIY Super Working Ad Total Cash At Bank Current Tax Assets Provision for Income Tax Franking Credits Managed Investments Platinum International Total Managed Investments Shares in Listed Companie Australia New Zealand BHP Billiton Coles Group Limited Commonwealth Bank O CSL Limited CSR Limited Endeavour Group Limit National Australia Ban Sonic Healthcare Limit Telstra Corp WAM Capital Limited	\$ ccco\$int \$ \$ Fur\$d s \$ Ba\$kk \$ Ord\$nas \$ \$ Crd\$nas \$ \$ ted\$ k \$ \$ d \$	1,264,883.66 71,093.72 71,093.72 -2,368.20 1.71 1.71 2,459.85 11,706.52 ary Fully P&06.06ferre- tralia. 2,221.07 19.62 1,630.77 138.65 3,562.90 411.43 1,512.54 5,119.72 980.19	d Settlement	\$ \$ \$ \$ \$ \$ \$ \$ \$ \$ \$ \$ \$ \$ \$ \$ \$ \$ \$	1,497,065.27 12,048.51 12,048.51 -2,943.30 0.76 0.76 2,529.14 4,507.27 439.56 2,487.60 21,70 1,500.31 156.42 4,236.19 1,139.14 2,117.08 5,119.72 985.12	
Other Assets Cash At Bank Westpac DIY Super Working Ad Total Cash At Bank Current Tax Assets Provision for Income Tax Franking Credits Managed Investments Platinum International Total Managed Investments Shares in Listed Companie Australia New Zealand BHP Billiton Coles Group Limited Commonwealth Bank of CSL Limited Endeavour Group Limit National Australia Ban Sonic Healthcare Limit Telstra Corp WAM Capital Limited Wam Research Limited	\$ ccco\$nt \$ \$ Fur\$d s \$ s \$ es I Ba\$k \$ S Ord\$nus \$ \$ Cord\$nus \$ \$ crd\$nus \$ \$ crd\$nu\$d \$ s \$ crd\$nt \$ s \$ crd\$nt \$ s \$ s \$ crd\$nt \$ s \$ s \$ crd\$nt \$ s \$ crd\$nt \$ s \$ crd\$nt \$ s \$ crd\$nt \$ crd\$ crd\$nt \$ crd\$ crd\$ crd\$nt \$ crd\$ crd\$nt \$ crd\$nt \$ crd\$nt \$ crd\$nt \$ crd\$nt \$ crd\$ crd\$nt \$ crd\$	1,264,883.66 71,093.72 71,093.72 -2,368.20 1.71 1.71 2,459.85 11,706.52 ary Fully P306.06ferret tralia. 2,221.07 19.62 1,630.77 138.65 3,562.90 411.43 1,512.54 5,119.72 980.19 557.36	d Settlement	\$ \$ \$ \$ \$ \$ \$ \$ \$ \$ \$ \$ \$ \$ \$ \$ \$ \$ \$	1,497,065.27 12,048.51 12,048.51 -2,943.30 0.76 0.76 2,529.14 4,507.27 439.56 2,487.60 21.70 1,500.31 156.42 4,236.19 1,139.14 2,117.08 5,119.72 985.12 616.37	
Other Assets Cash At Bank Westpac DIY Super Working Ad Total Cash At Bank Current Tax Assets Provision for Income Tax Franking Credits Managed Investments Platinum International Total Managed Investments Shares in Listed Companie Australia New Zealand BHP Billiton Coles Group Limited Commonwealth Bank of CSL Limited Endeavour Group Limit National Australia Ban Sonic Healthcare Limit Telstra Corp WAM Capital Limited Was Research Limited Westpac Bank Corp	\$ ccco\$nt \$ \$ Fur\$d s \$ s \$ es I Ba\$k \$ S Ord\$nus \$ \$ Cord\$nus \$ \$ cted \$ \$ \$ d \$ \$ \$ \$ \$ \$ \$ \$ \$ \$ \$ \$ \$ \$ \$	1,264,883.66 71,093.72 71,093.72 -2,368.20 1.71 1.71 2,459.85 11,706.52 ary Fully P306.06ferret tralia. 2,221.07 19.62 1,630.77 138.65 3,562.90 411.43 1,512.54 5,119.72 980.19 557.36 1,492.45	d Settlement	\$ \$ \$ \$ \$ \$ \$ \$ \$ \$ \$ \$ \$ \$ \$ \$ \$ \$ \$	1,497,065.27 12,048.51 12,048.51 -2,943.30 0.76 0.76 2,529.14 4,507.27 439.56 2,487.60 21.70 1,500.31 156.42 4,236.19 1,139.14 2,117.08 5,119.72 985.12 616.37 1,652.79	
Other Assets Cash At Bank Westpac DIY Super Working Ad Total Cash At Bank Current Tax Assets Provision for Income Tax Franking Credits Managed Investments Platinum International Total Managed Investments Shares in Listed Companie Australia New Zealand BHP Billiton Coles Group Limited Commonwealth Bank of CSL Limited CSR Limited Endeavour Group Limit National Australia Ban Sonic Healthcare Limited Wam Research Limited Westpac Bank Corp Woodside Energy Grou	\$ ccco9nt \$ \$ Fur\$d s \$ s s s s s s s s s s s s s s s s s s	1,264,883.66 71,093.72 71,093.72 -2,368.20 1.71 1.71 2,459.85 11,706.52 ary Fully P&00.26ferret tralia. 2,221.07 19.62 1,630.77 138.65 3,562.90 411.43 1,512.54 5,119.72 980.19 557.36 1,492.45 0.00 668.34	d Settlement	\$ \$ \$ \$ \$ \$ \$ \$ \$ \$ \$ \$ \$ \$ \$ \$ \$ \$ \$	1,497,065.27 12,048.51 12,048.51 -2,943.30 0.76 0.76 2,529.14 4,507.27 439.56 2,487.60 21.70 1,500.31 156.42 4,236.19 1,139.14 2,117.08 5,119.72 985.12 616.37 1,652.79 780.28	

Foreign Tax Credits

i oroigit tux orouno					
Managed Investments					
Platinum International	Fur \$ d	150.20	\$	110.71	
Total Managed Investment	s \$	150.20	\$	110.71	
Total Foreign Tax Credits	\$	150.20	\$	110.71	
Excessive Foreign Tax Credit V	Vrit ¢ off	f -120.75	\$	-88.59	
Total Current Tax Assets	\$	30,550.63	\$	26,188.47	
Total Other Assets	\$	101,644.35	\$	38,236.98	
Total Assets	\$	1,366,528.01	\$	1,535,302.25	
Liabilities					
Total Liabilities	\$	0.00	\$	0.00	
Net Assets					
Total Net Assets	\$	1,366,528.01	\$	1,535,302.25	
Member Entitlements	_				
Member Entitlement Accoun	ts				
Mrs Janice Armstrong					
Accumulation	\$	272,341.19	\$	310,190.86	
Janice Pension	\$	510,992.00	\$	572,134.77	
Pension Account 2	\$	583,194.82	\$	652,976.62	
Total Mrs Janice Armstrong	\$	1,366,528.01	\$	1,535,302.25	
Total Member Entitlement Accounts	\$	1,366,528.01	\$	1,535,302.25	
Total Member Entitlements	\$	1,366,528.01	s	1,535,302.25	

ARMSTRONG SUPER SUPER FUND

Operating Statement

From 1 Jul 2022 to 30 Jun 2023

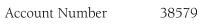
ne		1 Jul 2021 to 30 Jun 2022		1 Jul 202 to 30 Jun 20
Member Receipts				
Contributions				
Downsizer Contribution				
Mrs Janice Armstrong	\$	300,000.00	\$	0.0
Total Downsizer Contribution	\$	300,000.00	\$	0.0
Total Contributions	\$	300,000.00	\$	0.0
Total Member Receipts	\$	300,000.00	\$	0.0
Investment Gains				
Market Gains				
Managed Investments				
Platinum International Fund	\$	-10,803.70	\$	3,945.7
Total Managed Investments	\$	-10,803.70	\$	3,945.7
·		·		
Shares in Listed Companies		_		
ANZR	\$	0.00	\$	1,107.0
Australia New Zealand Bank	\$	-24,737.04	\$	6,790.5
BHP Billiton Cales Crown Limited - Ordinary Fully Daid Defarred Sattlement	\$	-19,661.52	\$	10,045.6
Coles Group Limited Ordinary Fully Paid Deferred Settlement Commonwealth Bank Of Australia.	\$	1,118.88	\$	947.9
Commonwealth Bank Of Australia. CSL Limited	\$ \$	-13,115.18	\$ \$	13,667.9 2,396.1
	\$	-4,645.44	\$	•
CSR Limited	\$	-17,249.90 7,360.73	\$ \$	11,466.1 -2,090.3
Endeavour Group Limited National Australia Bank			\$	
Sonic Healthcare Limited	\$ \$	7,658.82	\$	-6,676.9
	\$	-21,230.37 1,985.22	\$ \$	8,883.2 16,377.0
Telstra Corp			\$	
WAM Capital Limited Wam Research Limited	\$ \$	-42,353.58 -8,045.10	\$ \$	-17,340.9 -5,401.7
Wesfarmers Limited	\$	-11,620.35	\$	5,683.9
Westpac Bank Corp	\$	-18,160.18	\$ \$	5,295.5
Woodside Energy Group Ltd	\$	1,008.80		1,261.0
Woolworths Xero Limited	\$ \$	1,000.63 -47,714.04	\$ \$	10,381.5 38,131.6
Total Shares in Listed Companies	\$	-208,399.62	\$	100,925.4
Total Market Gains	\$	-219,203.32	\$	104,871.1
Total Investment Gains	\$	-219,203.32	\$	104,871.1
Investment Income				
Distributions				
Managed Investments				
Platinum International Fund	\$	7,102.91	\$	4,765.6
Total Managed Investments	\$	7,102.91	\$	4,765.6
Total Distributions	\$	7,102.91	\$	4,765.6
Dividends				
Shares in Listed Companies				
Australia New Zealand Bank	\$	8,199.49	\$	8,430.4
	\$	39,021.72	\$	8,430.4 15,024.2
			\$	1,465.2
BHP Billiton		125/20	ş	8,292.0
BHP Billiton Coles Group Limited Ordinary Fully Paid Deferred Settlement	\$	1,354.20	ć	0,292.0
BHP Billiton Coles Group Limited Ordinary Fully Paid Deferred Settlement Commonwealth Bank Of Australia.	\$ \$	7,403.57	\$	
BHP Billiton Coles Group Limited Ordinary Fully Paid Deferred Settlement Commonwealth Bank Of Australia. CSL Limited	\$ \$ \$	7,403.57 887.24	\$	
BHP Billiton Coles Group Limited Ordinary Fully Paid Deferred Settlement Commonwealth Bank Of Australia. CSL Limited CSR Limited	\$ \$ \$	7,403.57 887.24 5,435.90	\$ \$	5,001.0
BHP Billiton Coles Group Limited Ordinary Fully Paid Deferred Settlement Commonwealth Bank Of Australia. CSL Limited CSR Limited Endeavour Group Limited	\$ \$ \$ \$	7,403.57 887.24 5,435.90 462.16	\$ \$ \$	5,001.0 521.4
BHP Billiton Coles Group Limited Ordinary Fully Paid Deferred Settlement Commonwealth Bank Of Australia. CSL Limited CSR Limited Endeavour Group Limited National Australia Bank	\$ \$ \$ \$ \$ \$	7,403.57 887.24 5,435.90 462.16 11,876.32	\$ \$ \$	5,001.0 521.4 14,120.6
BHP Billiton Coles Group Limited Ordinary Fully Paid Deferred Settlement Commonwealth Bank Of Australia. CSL Limited CSR Limited Endeavour Group Limited National Australia Bank Sonic Healthcare Limited	\$ \$ \$ \$ \$ \$	7,403.57 887.24 5,435.90 462.16 11,876.32 1,371.43	\$ \$ \$ \$	5,001.0 521.4 14,120.6 3,797.1
BHP Billiton Coles Group Limited Ordinary Fully Paid Deferred Settlement Commonwealth Bank Of Australia. CSL Limited CSR Limited Endeavour Group Limited National Australia Bank Sonic Healthcare Limited Telstra Corp	\$ \$ \$ \$ \$ \$ \$ \$ \$	7,403.57 887.24 5,435.90 462.16 11,876.32 1,371.43 5,041.82	\$ \$ \$ \$ \$ \$	5,001.0 521.4 14,120.6 3,797.1 7,056.9
BHP Billiton Coles Group Limited Ordinary Fully Paid Deferred Settlement Commonwealth Bank Of Australia. CSL Limited CSR Limited Endeavour Group Limited National Australia Bank Sonic Healthcare Limited Telstra Corp WAM Capital Limited	\$ \$ \$ \$ \$ \$ \$ \$ \$ \$ \$ \$ \$ \$ \$ \$ \$ \$ \$	7,403.57 887.24 5,435.90 462.16 11,876.32 1,371.43 5,041.82 17,065.72	\$ \$ \$ \$ \$ \$ \$	995.0 5,001.0 521.4 14,120.6 3,797.1 7,056.9 17,065.7 3,283.7
BHP Billiton Coles Group Limited Ordinary Fully Paid Deferred Settlement Commonwealth Bank Of Australia. CSL Limited CSR Limited Endeavour Group Limited National Australia Bank Sonic Healthcare Limited Telstra Corp WAM Capital Limited Wam Research Limited	\$ \$ \$ \$ \$ \$ \$ \$ \$ \$ \$ \$ \$ \$ \$ \$ \$ \$ \$	7,403.57 887.24 5,435.90 462.16 11,876.32 1,371.43 5,041.82 17,065.72 3,267.30	\$ \$ \$ \$ \$ \$ \$ \$ \$ \$ \$ \$	5,001.0 521.2 14,120.6 3,797.1 7,056.5 17,065.7 3,283.7
BHP Billiton Coles Group Limited Ordinary Fully Paid Deferred Settlement Commonwealth Bank Of Australia. CSL Limited CSR Limited Endeavour Group Limited National Australia Bank Sonic Healthcare Limited Telstra Corp WAM Capital Limited	\$ \$ \$ \$ \$ \$ \$ \$ \$ \$ \$ \$ \$ \$ \$ \$ \$ \$ \$	7,403.57 887.24 5,435.90 462.16 11,876.32 1,371.43 5,041.82 17,065.72	\$ \$ \$ \$ \$ \$ \$	5,001.0 521.4 14,120.6 3,797.1 7,056.9

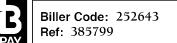
ARMSTS1 - Operating Statement

/2023, 15:40	ARMSTS1 - Operating Statement					
Woolworths	\$	2,227.80	\$	2,734.01		
Total Shares in Listed Companies	\$	110,447.36	\$	97,952.39		
Total Dividends Interest	\$	110,447.36	\$	97,952.39		
Cash At Bank						
Westpac DIY Super Working Account	\$	6.84	\$	501.53		
Total Cash At Bank	\$	6.84	\$	501.53		
Total Interest	\$	6.84	\$	501.53		
Total Investment Income	\$	117,557.11	\$	103,219.54		
Total Income	\$	198,353.79	\$	208,090.73		
Expenses						
Member Payments						
Pensions Paid						
Mrs Janice Armstrong						
Janice Pension	\$	25,097.99	\$	15,329.60		
Pension Account 2	\$	30,246.10	\$	17,496.00		
Total Mrs Janice Armstrong	\$	55,344.09	\$	32,825.60		
Total Pensions Paid	\$	55,344.09	\$	32,825.60		
Total Member Payments	\$	55,344.09	\$	32,825.60		
Other Expenses						
Accountancy Fee	\$	2,200.00	\$	2,204.00		
Auditor Fee	\$	800.00	\$	996.00		
SMSF Supervisory Levy	\$	259.00	\$	259.00		
Total Other Expenses	\$	3,259.00	\$	3,459.00		
Fotal Expenses	\$	58,603.09	\$	36,284.60		
Income Tax Income Tax Expense						
Income Tax Expense	\$	2,368.20	\$	2,943.30		
Excessive Foreign Tax Credit Writeoff Expense	\$	120.75	\$	88.59		
Total Income Tax Expense	\$	2,488.95	\$	3,031.89		
Total Income Tax	\$	2,488.95	\$	3,031.89		
Net Profit (Loss) Total	\$	137,261.75	\$	168,774.24		
. ,						



Janice D & Chad D Armstrong ATF Armstrong Super Super Fund Unit 180 207 Forest Way BELROSE NSW 2069





Holdings Summary This report is not a Periodic Statement for the purposes of the <i>Corporations Act 2001</i> .			As at 30 June 202		
Fund Name	Class	Units Held	Withdrawal Price (\$/unit)	Investment Value (\$)	
Platinum International Fund	С	36,827.08	1.9161	70,564.37	
Total Value of Investment				70,564.37	

Transaction Summary	From 1 July 2022 to 30 June 2023			
	Effective Date	Amount (\$)	Price (\$/unit)	Units
Platinum International Fund - C Class C Opening Balance Distribution Reinvested Closing Balance	U nits 30 Jun 23	4,654.15	1.9190	34,401.78 2,425.30 36,827.08

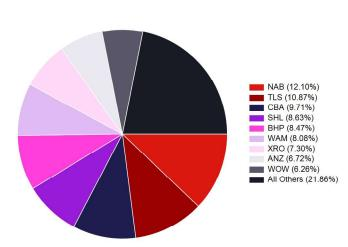


FINANCIAL YEAR SUMMARY

1 JULY 2022 - 30 JUNE 2023

Portfolio Valuation	Account Number	Account Name	Value as at 30 June 2023
Shares	6698824	MR CHAD DARGIN ARMSTRONG + MRS JANICE DAPHNE ARMSTRONG <armstrong SUPER SF A/C></armstrong 	\$1,426,500.91
DIY Super Working Account	453719	ARMSTRONG SUPER SUPER FUND	\$12,048.51
TOTAL PORTFOLIO VALUE			\$1,438,549.42

Allocation as at 30 June 2023

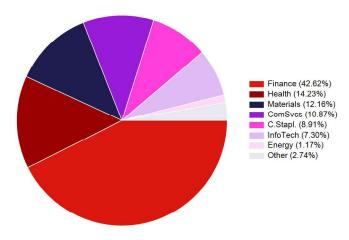


Shares in your portfolio

Estimated Interest & Dividends	2022-2023 Financial Year
Est. Franked Dividends	\$67,920.76
Est. Unfranked Dividends	\$922.74
Est. Franking Credits	\$29,108.89
Est. Interest Received from Interest Rate Securities	\$0.00
DIY Super Working Account Interest	\$501.53
TOTAL INCOME	\$69,345.03

Fees & Charges	2022-2023 Financial Year
Total Brokerage (inc. GST)	\$142.64
Total Subscriptions (inc. GST)	\$0.00
Other Fees (inc. GST)	Nil
TOTAL FEES & CHARGES	\$142.64

Sectors in your portfolio



NOTE:

The Total Fees and Charges amount shown in the Fees and Charges table in this statement does not include linked Cash Investment Account (CIA) or DIY Super Working account fees (as applicable). The Interest amount in the Estimated Interest and Dividends table in this statement shows the interest earned on funds held in your CIA or DIY Super Working account (as applicable). The Interest shown is net of any non-resident or TFN withholding tax (if applicable). Please refer to your CIA or DIY Super Working account bank statements for full details of your account transactions, including fees, interest and amounts deducted for applicable taxes (if any).



PORTFOLIO VALUATION

30 JUNE 2023

SHARES - 6698824 - HIN 96374160

MR CHAD DARGIN ARMSTRONG + MRS JANICE DAPHNE ARMSTRONG < ARMSTRONG SUPER SF A/C>

Portfolio	Units	Unit Price	Portfolio Value	% of Portfolio
ANZ - ANZ GROUP HOLDINGS FPO (ORDINARY FULLY PAID)	4,042	\$23.7100	\$95,835.82	6.66%
BHP - BHP GROUP LIMITED FPO (ORDINARY FULLY PAID)	2,686	\$44.9900	\$120,843.14	8.40%
CBA - COMMONWEALTH BANK. FPO (ORDINARY FULLY PAID)	1,382	\$100.2700	\$138,573.14	9.63%
COL - COLES GROUP FPO (ORDINARY FULLY PAID)	1,554	\$18.4200	\$28,624.68	1.99%
CSL - CSL LIMITED FPO (ORDINARY FULLY PAID)	288	\$277.3800	\$79,885.44	5.55%
CSR - CSR LIMITED FPO (ORDINARY FULLY PAID)	10,147	\$5.1900	\$52,662.93	3.66%
EDV - ENDEAVOUR FPO (ORDINARY FULLY PAID)	1,659	\$6.3100	\$10,468.29	0.73%
NAB - NATIONAL AUST. BANK FPO (ORDINARY FULLY PAID)	6,546	\$26.3700	\$172,618.02	12.00%
SHL - SONIC HEALTHCARE FPO (ORDINARY FULLY PAID)	3,460	\$35.5700	\$123,072.20	8.56%
TLS - TELSTRA GROUP FPO (ORDINARY FULLY PAID)	36,058	\$4.3000	\$155,049.40	10.78%
WAM - WAM CAPITAL LIMITED FPO (ORDINARY FULLY PAID)	77,071	\$1.4950	\$115,221.15	8.01%
WAX - WAM RESEARCH LTD FPO (ORDINARY FULLY PAID)	22,986	\$1.0600	\$24,365.16	1.69%
WBC - WESTPAC BANKING CORP FPO (ORDINARY FULLY PAID)	2,878	\$21.3400	\$61,416.52	4.27%
WDS - WOODSIDE ENERGY FPO (ORDINARY FULLY PAID)	485	\$34.4400	\$16,703.40	1.16%
WES - WESFARMERS LIMITED FPO (ORDINARY FULLY PAID)	765	\$49.3400	\$37,745.10	2.62%
WOW - WOOLWORTHS GROUP LTD FPO (ORDINARY FULLY PAID)	2,249	\$39.7300	\$89,352.77	6.21%
XRO - XERO LTD FPO (ORDINARY FULLY PAID)	875	\$118.9300	\$104,063.75	7.23%
		Sub Total	\$1,426,500.91	99.16%

Cash Account		Portfolio Value	% of Portfolio
WBC DIY SUPER WORKING - 453719		\$12,048.51	0.84%
	TOTAL	\$1,438,549.42	100.00%

NOTE:

The Total Fees and Charges amount shown in the Fees and Charges table in this statement does not include linked Cash Investment Account (CIA) or DIY Super Working account fees (as applicable). The Interest amount in the Interest and Estimated Dividends table in this statement shows the interest earned on funds held in your CIA or DIY Super Working account (as applicable). The Interest shown is net of any non-resident or TFN withholding tax (if applicable).

Please refer to your CIA or DIY Super Working account bank statements for full details of your account transactions, including fees, interest and amounts deducted for applicable taxes (if any).

DISCLAIMER This statement relates to Westpac Share Trading activities which are provided through Westpac Securities Limited ABN 39 087 924 221, AFSL 233723 (Westpac Securities) by Australian Investment Exchange Limited (AUSIEX) ABN 71 076 515 930, AFSL 241400, a Market Participant of ASX Limited and Cboe Australia Pty Ltd, a Clearing Participant of ASX Clear Pty Limited and a Settlement Participant of ASX Settlement Pty Limited. Information contained in this statement is believed to be accurate at the time the statement is generated. Westpac Securities and its related entities do not accept any liability for any errors or omissions

Information contained in this statement is believed to be accurate at the time the statement is generated. Westpac Securities and its related entities do not accept any liability for any errors or omissions contained in this statement, or any responsibility for any action taken in reliance on this statement is a summary document only and it is not intended to replace any document which contains information that may be required for taxation purposes. It does not constitute tax advice. Although we can give you information about your accounts, we are unable to give you tax advice. If you need more information to complete your tax return, please consult your accountant or tax adviser to obtain professional tax advice. You should retain your CHESS statements, dividend statements, confirmation contract notes and bank account statements for income tax purposes. If there are any errors in this statement, please contact us on 13 13 31 (within Australia) or +61 2 8241 0208 (outside Australia), Monday to Friday between 8am and 7pm (AEST).



Statement Period 30 June 2022 - 29 July 2022

Westpac DIY Super Working Account

Account Name MR CHAD DARGIN ARMSTRONG & MRS JANICE D ARMSTRONG ATF ARMSTRONG SUPER SUPER FUND

Customer ID 2956 3197 8270 9941	ARMSTRONG, CHAD DARGIN ARMSTRONG, JANICE D
^{BSB} 032-123	Account Number 453 719
Opening Balance	e + \$71,093.72
Total Credits	+ \$9,519.62
Total Debits	- \$0.00
Closing Balance	+ \$80,613.34

INTEREST RATES (PER ANNUM) ON CREDIT BALANCES

Effective Date	\$0 to \$9999	Over \$9999 to \$49999	Over \$49999 to \$99999	Over \$99999 to \$499999
08 Oct 2020	0.01 %	0.01 %	0.01 %	0.01 %
22 Jul 2022	0.25 %	0.25 %	0.25 %	0.25 %
Effective Date	Over \$499999			
08 Oct 2020	0.02 %			
22 Jul 2022	0.25 %			

TRANSACTIONS

Please check all entries on this statement and promptly inform Westpac of any possible error or unauthorised transaction

DATE	TRANSACTION DESCRIPTION	DEBIT	CREDIT	BALANCE
30/06/22	STATEMENT OPENING BALANCE			71,093.72
01/07/22	Deposit Dividend Csr Ltd Dividend			
	Rca22/00839404		1,826.46	72,920.18
01/07/22	Deposit Dividend Anz Dividend A073/00777544		2,910.24	75,830.42
05/07/22	Deposit Dividend Nab Interim Div			
	Dv231/01214435		4,778.58	80,609.00
29/07/22	Interest Paid		4.34	80,613.34
29/07/22	CLOSING BALANCE			80,613.34



Statement Period 29 July 2022 - 31 August 2022

Westpac DIY Super Working Account

Account Name MR CHAD DARGIN ARMSTRONG & MRS JANICE D ARMSTRONG ATF ARMSTRONG SUPER SUPER FUND

Customer ID 2956 3197 8270 9941	ARMSTRONG, CHAD DARGIN ARMSTRONG, JANICE D
^{вѕв} 032-123	Account Number 453 719
Opening Balance	e + \$80,613.34
Total Credits	+ \$32.57
Total Debits	- \$0.00
Closing Balance	+ \$80,645.91

INTEREST RATES (PER ANNUM) ON CREDIT BALANCES

Effective Date	\$0 to \$9999	Over \$9999 to \$49999	Over \$49999 to \$99999	Over \$99999 to \$499999
22 Jul 2022	0.25 %	0.25 %	0.25 %	0.25 %
18 Aug 2022	0.75 %	0.75 %	0.75 %	0.75 %
Effective Date	Over \$499999			
22 Jul 2022	0.25 %			
18 Aug 2022	0.75 %			

TRANSACTIONS

Please check all entries on this statement and promptly inform Westpac of any possible error or unauthorised transaction

DATE	TRANSACTION DESCRIPTION	DEBIT	CREDIT	BALANCE
29/07/22	STATEMENT OPENING BALANCE			80,613.34
31/08/22	Interest Paid		32.57	80,645.91
31/08/22	CLOSING BALANCE			80,645.91

CONVENIENCE AT YOUR FINGERTIPS



Statement Period 31 August 2022 - 30 September 2022

Westpac DIY Super Working Account

Account Name MR CHAD DARGIN ARMSTRONG & MRS JANICE D ARMSTRONG ATF ARMSTRONG SUPER SUPER FUND

Customer ID 2956 3197 8270 9941	ARMSTRONG, CHAD DARGIN ARMSTRONG, JANICE D
^{BSB} 032-123	Account Number 453 719
Opening Balance	e + \$80,645.91
Total Credits	+ \$15,709.90
Total Debits	- \$0.00
Closing Balance	+ \$96,355.81

INTEREST RATES (PER ANNUM) ON CREDIT BALANCES

Effective Date	\$0 to \$9999	Over \$9999 to \$49999	Over \$49999 to \$99999	Over \$99999 to \$499999
18 Aug 2022	0.75 %	0.75 %	0.75 %	0.75 %
20 Sep 2022	1.00 %	1.00 %	1.00 %	1.00 %
Effective Date	Over \$499999			
18 Aug 2022	0.75 %			
20 Sep 2022	1.00 %			

TRANSACTIONS

Please check all entries on this statement and promptly inform Westpac of any possible error or unauthorised transaction

DATE	TRANSACTION DESCRIPTION	DEBIT	CREDIT	BALANCE
31/08/22	STATEMENT OPENING BALANCE			80,645.91
01/09/22	Deposit Anz Premium Rppa1/01085768		1,107.00	81,752.91
16/09/22	Deposit Dividend Edv Div 001282984732		127.74	81,880.65
21/09/22	Deposit Dividend Sonic Healthcare			
	Fin22/00875590		1,440.00	83,320.65
21/09/22	Deposit Dividend TIs FnI Div 001282074713		1,874.93	85,195.58
23/09/22	Deposit Dividend Bhp Group Div			
	Af386/00565204		6,854.24	92,049.82
27/09/22	Deposit Dividend Wow Fnl Div 001283450911		879.27	92,929.09



TRANSACTIONS

Please check all entries on this statement and promptly inform Westpac of any possible error or unauthorised transaction				insaction
DATE	TRANSACTION DESCRIPTION	DEBIT	CREDIT	BALANCE
28/09/22	Deposit Dividend Coles Group Ltd			
	Fin22/01182419		466.20	93,395.29
29/09/22	Deposit Dividend CBA Fnl Div 001280864364		2,902.20	96,297.49
30/09/22	Interest Paid		58.32	96,355.81
30/09/22	CLOSING BALANCE			96,355.81

CONVENIENCE AT YOUR FINGERTIPS

Use Online, Mobile or Tablet Banking to pay bills, transfer funds, check your account balances and much more

MORE INFORMATION

Further information in relation to your account, including details of product benefits and applicable fees and charges, is available on request. That information is also contained in the Product Disclosure Statement (PDS) or other disclosure document for your account. For a copy of that document, or if you have any other enquiries, you can call Telephone Banking on 132 032 from Australia or +61 2 9155 7700 from overseas.

The above Closing Balance amount may not be the same as the balance payable to you on closure of your account (the 'termination value'). Details of the termination value can be obtained by calling Telephone Banking on the numbers quoted above. Further information on how to close accounts, including calculation of the termination value, is contained in the Product Disclosure Statement (PDS) booklet or other disclosure document for your account.

We have an internal process for handling and resolving any problem you may have with, or complaints relating to, your account or this product. Information about this process can be found in the Product Disclosure Statement (PDS) or other disclosure document for your account, or you can contact us on 1300 130 467.

Remember, if you have a card, always keep your passcode (PIN) secret - don't tell anyone or let them see it. Never write your passcode on your card or on anything that could be lost or stolen. If you do need to record a reminder, you must make every effort to disguise it. You may be liable for losses if you don't protect your passcode. To help you learn how you can protect your card against unauthorised transactions, you can find more information at westpac.com.au/dispute. If you are a business customer, please go to westpac.com.au/businessdispute

Information for customers that have a Westpac Transaction account for personal use, and have a Commonwealth Concession or Health Care card (Concession card).

The Westpac Choice Concession account is a transaction account designed for Concession card holders and offers no monthly service fees, no outward dishonour fees, no account overdrawn fees and there are no informal overdrafts (except where it is impossible or reasonably impractical for us to prevent your account from being overdrawn).

To be eligible for this account, you must have your government payments paid into the account. There is a limit of one Westpac Choice Concession account per customer, this includes joint account holders. All account holders must be eligible.

If you would like more information or would like to apply for the Westpac Choice Concession account please visit www.westpac.com.au/personal-banking/bank-accounts/transaction/choice/basic/, call 132 032 or visit your local branch.

Before making a decision about any of our products, please read all the terms and conditions available at westpac.com.au and consider whether the product is right for you. Please consider that the features of the Concession account may differ to the features and benefits of your existing account. To view our full range of transaction accounts



Statement Period 30 September 2022 - 31 October 2022

Westpac DIY Super Working Account

Account Name MR CHAD DARGIN ARMSTRONG & MRS JANICE D ARMSTRONG ATF ARMSTRONG SUPER SUPER FUND

Customer ID 2956 3197 ARMSTRONG, CHAD DARGIN 8270 9941 ARMSTRONG, JANICE D BSB Account Number 032-123 453 719 **Opening Balance** + \$96,355.81 **Total Credits** + \$39,525.70 **Total Debits** - \$53,749.06 **Closing Balance** + \$82,132.45

INTEREST RATES (PER ANNUM) ON CREDIT BALANCES

Effective Date	\$0 to \$9999	Over \$9999 to \$49999	Over \$49999 to \$99999	Over \$99999 to \$499999
20 Sep 2022	1.00 %	1.00 %	1.00 %	1.00 %
Effective Date	Over \$499999			
20 Sep 2022	1.00 %			

TRANSACTIONS

Please check all entries on this statement and promptly inform Westpac of any possible error or unauthorised transaction

DATE	TRANSACTION DESCRIPTION	DEBIT	CREDIT	BALANCE
30/09/22	STATEMENT OPENING BALANCE			96,355.81
05/10/22	Deposit Dividend Csl Ltd Dividend			
	Auf22/01110935		506.39	96,862.20
06/10/22	Deposit Dividend Wesfarmers Ltd			
	Fin22/01152736		765.00	97,627.20
06/10/22	Deposit Dividend Woodside Int22/01061504		775.77	98,402.97
07/10/22	Payment By Authority To Westpac Securiti B			
	TIs 39411633-00	53,749.06		44,653.91
12/10/22	Deposit Ato Ato001100016813767		30,291.63	74,945.54
17/10/22	Deposit Dividend Wam Research Ltd			
	S00121090228		1,149.30	76,094.84
28/10/22	Deposit Dividend Wam Capital S00121090228		5,973.00	82,067.84

Westpac Banking Corporation ABN 33 007 457 141 AFSL and Australian credit licence 233714



TRANSACTIONS

Plea	ase check all entries on this statement and promptly info	orm Westpac of any possible error	or unauthorised tra	ansaction
DATE	TRANSACTION DESCRIPTION	DEBIT	CREDIT	BALANCE
31/10/22	Interest Paid		64.61	82,132.45
31/10/22	CLOSING BALANCE			82,132.45

CONVENIENCE AT YOUR FINGERTIPS

Use Online, Mobile or Tablet Banking to pay bills, transfer funds, check your account balances and much more

MORE INFORMATION

Further information in relation to your account, including details of product benefits and applicable fees and charges, is available on request. That information is also contained in the Product Disclosure Statement (PDS) or other disclosure document for your account. For a copy of that document, or if you have any other enquiries, you can call Telephone Banking on 132 032 from Australia or +61 2 9155 7700 from overseas.

The above Closing Balance amount may not be the same as the balance payable to you on closure of your account (the 'termination value'). Details of the termination value can be obtained by calling Telephone Banking on the numbers quoted above. Further information on how to close accounts, including calculation of the termination value, is contained in the Product Disclosure Statement (PDS) booklet or other disclosure document for your account.

We have an internal process for handling and resolving any problem you may have with, or complaints relating to, your account or this product. Information about this process can be found in the Product Disclosure Statement (PDS) or other disclosure document for your account, or you can contact us on 1300 130 467.

Remember, if you have a card, always keep your passcode (PIN) secret - don't tell anyone or let them see it. Never write your passcode on your card or on anything that could be lost or stolen. If you do need to record a reminder, you must make every effort to disguise it. You may be liable for losses if you don't protect your passcode. To help you learn how you can protect your card against unauthorised transactions, you can find more information at westpac.com.au/dispute. If you are a business customer, please go to westpac.com.au/businessdispute

Information for customers that have a Westpac Transaction account for personal use, and have a Commonwealth Concession or Health Care card (Concession card).

The Westpac Choice Concession account is a transaction account designed for Concession card holders and offers no monthly service fees, no outward dishonour fees, no account overdrawn fees and there are no informal overdrafts (except where it is impossible or reasonably impractical for us to prevent your account from being overdrawn).

To be eligible for this account, you must have your government payments paid into the account. There is a limit of one Westpac Choice Concession account per customer, this includes joint account holders. All account holders must be eligible.

If you would like more information or would like to apply for the Westpac Choice Concession account please visit www.westpac.com.au/personal-banking/bank-accounts/transaction/choice/basic/, call 132 032 or visit your local branch.

Before making a decision about any of our products, please read all the terms and conditions available at westpac.com.au and consider whether the product is right for you. Please consider that the features of the Concession account may differ to the features and benefits of your existing account. To view our full range of transaction accounts visit www.westpac.com.au/personal-banking/bank-accounts/transaction/

If any loan you hold with us is secured by a real property mortgage; the mortgage terms require the property to be



Statement Period 31 October 2022 - 30 November 2022

Westpac DIY Super Working Account

Account Name MR CHAD DARGIN ARMSTRONG & MRS JANICE D ARMSTRONG ATF ARMSTRONG SUPER SUPER FUND

Customer ID 2956 3197 ARMSTRONG, CHAD DARGIN 8270 9941 ARMSTRONG, JANICE D BSB Account Number 032-123 453 719 **Opening Balance** + \$82,132.45 **Total Credits** + \$65.48 **Total Debits** - \$3,200.00 **Closing Balance** + \$78,997.93

INTEREST RATES (PER ANNUM) ON CREDIT BALANCES

Effective Date	\$0 to \$9999	Over \$9999 to \$49999	Over \$49999 to \$99999	Over \$99999 to \$499999
20 Sep 2022	1.00 %	1.00 %	1.00 %	1.00 %
Effective Date	Over \$499999			
20 Sep 2022	1.00 %			

TRANSACTIONS

Please check all entries on this statement and promptly inform Westpac of any possible error or unauthorised transaction

DATE	TRANSACTION DESCRIPTION	DEBIT	CREDIT	BALANCE
31/10/22	STATEMENT OPENING BALANCE			82,132.45
07/11/22	Withdrawal-Osko Payment 1011622 Pacific			
	Ridge Capital Annual report Inv-9608	3,200.00		78,932.45
30/11/22	Interest Paid		65.48	78,997.93
30/11/22	CLOSING BALANCE			78,997.93

CONVENIENCE AT YOUR FINGERTIPS



Statement Period 30 November 2022 - 30 December 2022

Westpac DIY Super Working Account

Account Name MR CHAD DARGIN ARMSTRONG & MRS JANICE D ARMSTRONG ATF ARMSTRONG SUPER SUPER FUND

Customer ID 2956 3197 ARMSTRONG, CHAD DARGIN 8270 9941 ARMSTRONG, JANICE D BSB Account Number 032-123 453 719 **Opening Balance** + \$78,997.93 **Total Credits** + \$11,683.00 **Total Debits** - \$0.00 **Closing Balance** + \$90,680.93

INTEREST RATES (PER ANNUM) ON CREDIT BALANCES

Effective Date	\$0 to \$9999	Over \$9999 to \$49999	Over \$49999 to \$99999	Over \$99999 to \$499999
20 Sep 2022	1.00 %	1.00 %	1.00 %	1.00 %
Effective Date	Over \$499999			
20 Sep 2022	1.00 %			

TRANSACTIONS

Please check all entries on this statement and promptly inform Westpac of any possible error or unauthorised transaction

DATE	TRANSACTION DESCRIPTION	DEBIT	CREDIT	BALANCE
30/11/22	STATEMENT OPENING BALANCE			78,997.93
09/12/22	Deposit Dividend Csr Ltd Dividend			
	22Rca/00840887		1,674.26	80,672.19
14/12/22	Deposit Dividend Nab Final Div			
	Dv232/00704969		5,105.88	85,778.07
15/12/22	Deposit Dividend Anz Dividend A074/00777081		2,991.08	88,769.15
20/12/22	Deposit Dividend WBC Dividend			
	001286374530		1,841.92	90,611.07
30/12/22	Interest Paid		69.86	90,680.93
30/12/22	CLOSING BALANCE			90,680.93



Statement Period 30 December 2022 - 31 January 2023

Westpac DIY Super Working Account

Account Name MR CHAD DARGIN ARMSTRONG & MRS JANICE D ARMSTRONG ATF ARMSTRONG SUPER SUPER FUND

Customer ID 2956 3197 ARMSTRONG, CHAD DARGIN 8270 9941 ARMSTRONG, JANICE D BSB Account Number 032-123 453 719 **Opening Balance** + \$90,680.93 **Total Credits** + \$42.38 **Total Debits** - \$50,174.20 **Closing Balance** + \$40,549.11

INTEREST RATES (PER ANNUM) ON CREDIT BALANCES

Effective Date	\$0 to \$9999	Over \$9999 to \$49999	Over \$49999 to \$99999	Over \$99999 to \$499999
20 Sep 2022	1.00 %	1.00 %	1.00 %	1.00 %
Effective Date	Over \$499999			
20 Sep 2022	1.00 %			

TRANSACTIONS

Please check all entries on this statement and promptly inform Westpac of any possible error or unauthorised transaction

DATE	TRANSACTION DESCRIPTION	DEBIT	CREDIT	BALANCE
30/12/22	STATEMENT OPENING BALANCE			90,680.93
04/01/23	Payment By Authority To Westpac Securiti B			
	Shl 39892156-00	15,124.95		75,555.98
04/01/23	Payment By Authority To Westpac Securiti B			
	Xro 39892207-00	15,138.47		60,417.51
04/01/23	Payment By Authority To Westpac Securiti B			
	Wow 39892223-00	19,910.78		40,506.73
31/01/23	Interest Paid		42.38	40,549.11
31/01/23	CLOSING BALANCE			40,549.11

CONVENIENCE AT YOUR FINGERTIPS



Statement Period 31 January 2023 - 28 February 2023

Westpac DIY Super Working Account

Account Name MR CHAD DARGIN ARMSTRONG & MRS JANICE D ARMSTRONG ATF ARMSTRONG SUPER SUPER FUND

Customer ID 2956 3197 8270 9941	ARMSTRONG, CHAD DARGIN ARMSTRONG, JANICE D
^{BSB} 032-123	Account Number 453 719
Opening Balance	e + \$40,549.11
Total Credits	+ \$31.10
Total Debits	- \$0.00
Closing Balance	+ \$40,580.21

INTEREST RATES (PER ANNUM) ON CREDIT BALANCES

Effective Date	\$0 to \$9999	Over \$9999 to \$49999	Over \$49999 to \$99999	Over \$99999 to \$499999
20 Sep 2022	1.00 %	1.00 %	1.00 %	1.00 %
Effective Date	Over \$499999			
20 Sep 2022	1.00 %			

TRANSACTIONS

Please check all entries on this statement and promptly inform Westpac of any possible error or unauthorised transaction

31/01/23 STATEMENT OPENING BALANCE 40,54 28/02/23 Interest Paid 31.10 40,58	-
26/02/25 Interest Paid 51.10 40,56	<i>.</i> 0.21

CONVENIENCE AT YOUR FINGERTIPS



Statement Period 28 February 2023 - 31 March 2023

Westpac DIY Super Working Account

Account Name MR CHAD DARGIN ARMSTRONG & MRS JANICE D ARMSTRONG ATF ARMSTRONG SUPER SUPER FUND

Customer ID 2956 3197 ARMSTRONG, CHAD DARGIN 8270 9941 ARMSTRONG, JANICE D BSB Account Number 032-123 453 719 **Opening Balance** + \$40,580.21 **Total Credits** + \$12,352.82 **Total Debits** - \$0.00 **Closing Balance** + \$52,933.03

INTEREST RATES (PER ANNUM) ON CREDIT BALANCES

Effective Date	\$0 to \$9999	Over \$9999 to \$49999	Over \$49999 to \$99999	Over \$99999 to \$499999
20 Sep 2022	1.00 %	1.00 %	1.00 %	1.00 %
Effective Date	Over \$499999			
20 Sep 2022	1.00 %			

TRANSACTIONS

Please check all entries on this statement and promptly inform Westpac of any possible error or unauthorised transaction

DATE	TRANSACTION DESCRIPTION	DEBIT	CREDIT	BALANCE
28/02/23	STATEMENT OPENING BALANCE			40,580.21
20/03/23	Deposit Dividend Edv Div 001290863288		237.24	40,817.45
22/03/23	Deposit Dividend Sonic Healthcare			
	Int23/00874114		1,218.00	42,035.45
28/03/23	Deposit Dividend Wesfarmers Ltd			
	Int23/01146311		673.20	42,708.65
30/03/23	Deposit Dividend Coles Group Ltd			
	Int23/01174304		559.44	43,268.09
30/03/23	Deposit Dividend CBA Div 001291371249		2,902.20	46,170.29
30/03/23	Deposit Dividend Bhp Group Div			
	Ai387/00551170		3,662.73	49,833.02
31/03/23	Interest Paid		35.08	49,868.10



TRANSACTIONS

Please check all entries on this statement and promptly inform Westpac of any possible error or unauthorised transaction								
DATE	TRANSACTION DESCRIPTION	DEBIT	CREDIT	BALANCE				
31/03/23	Deposit Dividend TIs Itm Div 001293045383		3,064.93	52,933.03				
31/03/23	CLOSING BALANCE			52,933.03				

CONVENIENCE AT YOUR FINGERTIPS

Use Online, Mobile or Tablet Banking to pay bills, transfer funds, check your account balances and much more

MORE INFORMATION

Further information in relation to your account, including details of product benefits and applicable fees and charges, is available on request. That information is also contained in the Product Disclosure Statement (PDS) or other disclosure document for your account. For a copy of that document, or if you have any other enquiries, you can call Telephone Banking on 132 032 from Australia or +61 2 9155 7700 from overseas.

The above Closing Balance amount may not be the same as the balance payable to you on closure of your account (the 'termination value'). Details of the termination value can be obtained by calling Telephone Banking on the numbers quoted above. Further information on how to close accounts, including calculation of the termination value, is contained in the Product Disclosure Statement (PDS) booklet or other disclosure document for your account.

We have an internal process for handling and resolving any problem you may have with, or complaints relating to, your account or this product. Information about this process can be found in the Product Disclosure Statement (PDS) or other disclosure document for your account, or you can contact us on 1300 130 467.

Remember, if you have a card, always keep your passcode (PIN) secret - don't tell anyone or let them see it. Never write your passcode on your card or on anything that could be lost or stolen. If you do need to record a reminder, you must make every effort to disguise it. You may be liable for losses if you don't protect your passcode. To help you learn how you can protect your card against unauthorised transactions, you can find more information at westpac.com.au/dispute. If you are a business customer, please go to westpac.com.au/businessdispute

Information for customers that have a Westpac Transaction account for personal use, and have a Commonwealth Concession or Health Care card (Concession card).

The Westpac Choice Concession account is a transaction account designed for Concession card holders and offers no monthly service fees, no outward dishonour fees, no account overdrawn fees and there are no informal overdrafts (except where it is impossible or reasonably impractical for us to prevent your account from being overdrawn).

To be eligible for this account, you must have your government payments paid into the account. There is a limit of one Westpac Choice Concession account per customer, this includes joint account holders. All account holders must be eligible.

If you would like more information or would like to apply for the Westpac Choice Concession account please visit www.westpac.com.au/personal-banking/bank-accounts/transaction/choice/basic/, call 132 032 or visit your local branch.

Before making a decision about any of our products, please read all the terms and conditions available at westpac.com.au and consider whether the product is right for you. Please consider that the features of the Concession account may differ to the features and benefits of your existing account. To view our full range of transaction accounts visit www.westpac.com.au/personal-banking/bank-accounts/transaction/

If any loan you hold with us is secured by a real property mortgage; the mortgage terms require the property to be



Statement Period 31 March 2023 - 28 April 2023

Westpac DIY Super Working Account

Account Name MR CHAD DARGIN ARMSTRONG & MRS JANICE D ARMSTRONG ATF ARMSTRONG SUPER SUPER FUND

Customer ID 2956 3197 ARMSTRONG, CHAD DARGIN 8270 9941 ARMSTRONG, JANICE D BSB Account Number 032-123 453 719 **Opening Balance** + \$52,933.03 **Total Credits** + \$3,737.90 **Total Debits** - \$0.00 **Closing Balance** + \$56,670.93

INTEREST RATES (PER ANNUM) ON CREDIT BALANCES

Effective Date	\$0 to \$9999	Over \$9999 to \$49999	Over \$49999 to \$99999	Over \$99999 to \$499999
20 Sep 2022	1.00 %	1.00 %	1.00 %	1.00 %
Effective Date	Over \$499999			
20 Sep 2022	1.00 %			

TRANSACTIONS

Please check all entries on this statement and promptly inform Westpac of any possible error or unauthorised transaction

DATE	TRANSACTION DESCRIPTION	DEBIT	CREDIT	BALANCE
31/03/23	STATEMENT OPENING BALANCE			52,933.03
05/04/23	Deposit Dividend CsI Ltd Dividend			
	23Aud/01003005		466.98	53,400.01
05/04/23	Deposit Dividend Woodside Fin22/01084259		1,044.88	54,444.89
13/04/23	Deposit Dividend Wow Div 001294301637		1,034.54	55,479.43
21/04/23	Deposit Dividend Wam Research Ltd			
	S00121090228		1,149.30	56,628.73
28/04/23	Interest Paid		42.20	56,670.93
28/04/23	CLOSING BALANCE			56,670.93

CONVENIENCE AT YOUR FINGERTIPS



Statement Period 28 April 2023 - 31 May 2023

Westpac DIY Super Working Account

Account Name MR CHAD DARGIN ARMSTRONG & MRS JANICE D ARMSTRONG ATF ARMSTRONG SUPER SUPER FUND

Customer ID 2956 3197 ARMSTRONG, CHAD DARGIN 8270 9941 ARMSTRONG, JANICE D BSB Account Number 032-123 453 719 **Opening Balance** + \$56,670.93 **Total Credits** + \$6,019.65 **Total Debits** - \$32,825.60 **Closing Balance** + \$29,864.98

INTEREST RATES (PER ANNUM) ON CREDIT BALANCES

Effective Date	\$0 to \$9999	Over \$9999 to \$49999	Over \$49999 to \$99999	Over \$99999 to \$499999
20 Sep 2022	1.00 %	1.00 %	1.00 %	1.00 %
Effective Date	Over \$499999			
20 Sep 2022	1.00 %			

TRANSACTIONS

Please check all entries on this statement and promptly inform Westpac of any possible error or unauthorised transaction

DATE	TRANSACTION DESCRIPTION	DEBIT	CREDIT	BALANCE
28/04/23	STATEMENT OPENING BALANCE			56,670.93
25/05/23	Withdrawal Online 1955301 Tfr Westpac 55+			
	Super Pension	32,825.60		23,845.33
26/05/23	Deposit Dividend Wam Capital S00121090228		5,973.00	29,818.33
31/05/23	Interest Paid		46.65	29,864.98
31/05/23	CLOSING BALANCE			29,864.98

CONVENIENCE AT YOUR FINGERTIPS



Statement Period 31 May 2023 - 30 June 2023

Westpac DIY Super Working Account

Account Name MR CHAD DARGIN ARMSTRONG & MRS JANICE D ARMSTRONG ATF ARMSTRONG SUPER SUPER FUND

Customer ID 2956 3197 ARMSTRONG, CHAD DARGIN 8270 9941 ARMSTRONG, JANICE D BSB Account Number 032-123 453 719 **Opening Balance** + \$29,864.98 **Total Credits** + \$2,023.54 **Total Debits** - \$19,840.01 **Closing Balance** + \$12,048.51

INTEREST RATES (PER ANNUM) ON CREDIT BALANCES

Effective Date	\$0 to \$9999	Over \$9999 to \$49999	Over \$49999 to \$99999	Over \$99999 to \$499999
20 Sep 2022	1.00 %	1.00 %	1.00 %	1.00 %
Effective Date	Over \$499999			
20 Sep 2022	1.00 %			

TRANSACTIONS

Please check all entries on this statement and promptly inform Westpac of any possible error or unauthorised transaction

DATE	TRANSACTION DESCRIPTION	DEBIT	CREDIT	BALANCE
31/05/23	STATEMENT OPENING BALANCE			29,864.98
01/06/23	Payment By Authority To Westpac Securiti B			
	Shl 40677026-00	19,840.01		10,024.97
27/06/23	Deposit Dividend WBC Dividend			
	001296276583		2,014.60	12,039.57
30/06/23	Interest Paid		8.94	12,048.51
30/06/23	CLOSING BALANCE			12,048.51

CONVENIENCE AT YOUR FINGERTIPS



Platinum International Fund - C Class

Janice D & Chad D Armstrong ATF Armstrong Super Super Fund Unit 180 207 Forest Way BELROSE NSW 2069 Account Number38579Units Held Post Distribution36,827.08Distribution Rate\$0.135288Distribution Date30 June 2023

AMMA Statement			As at 30) June 2023
Components	Rate (\$/Unit)	Cash Distribution (\$)	Tax Paid or Offsets (\$)	Attribution Amount (\$)
Australian Source Income Dividends - Franked	0.000000	0.00	0.76	0.00
Foreign Source Income Foreign Source Income	0.026554	913.50	107.06	1,020.56
Capital Gains - NTAP ¹ Discount ²	0.054325	1,868.88	3.65	1,872.53
Net Capital Gains		1,868.88	3.65	1,872.53
Other Capital Gains Distribution NTAP ³ AMIT CGT Gross Up Amount ⁴	0.054409	1,871.77		1,872.53
Total Current Year Capital Gains		3,740.65	3.65	3,745.06
Totals	0.135288	4,654.15	111.47	4,765.62
Less Non-resident Withholding Amount Less TFN Amounts Withheld Less Performance Fee		0.00 0.00 0.00		
Net Distribution		4,654.15		
Distribution amount re-invested into this fu	ınd:			
Reinvestment price as at 30 June 2023		\$1.9190		

Units from Reinvestment	2,425.30
	2,723.30

1 Capital gains distributed to non-residents may include both Australian and foreign capital gains; such gains continue to be exempt from Australian tax as they are not in relation to taxable Australian property. These capital gains are therefore labelled above as non-taxable Australian property (NTAP).

2 (Australians Only) The amount in the 'Attribution (\$)' column needs to be increased by the AMIT CGT Gross Up Amount and offset by any capital losses you may choose to apply before applying your appropriate discount concession (ie 50% for individuals and trusts and 33.3% for complying superannuation entities).

3 This represents the total amount of cash distributed in relation to all capital gains not already reflected in the capital gain amounts above.

4 AMIT CGT Gross Up Amount represents the gross up of the Discount Capital Gains.

The AMIT cost base net amount is nil.

Please retain for your tax records

Level 8, 7 Macquarie Place, Sydney NSW 2000, Australia | GPO Box 2724, Sydney NSW 2001

Telephone 61 2 9255 7500 | Investor Services 1300 726 700 | Facsimile 61 2 9254 5590 | www.platinum.com.au | invest@platinum.com.au



INTEREST & ESTIMATED DIVIDEND SUMMARY

SHARES - 6698824 - HIN 96374160

MR CHAD DARGIN ARMSTRONG + MRS JANICE DAPHNE ARMSTRONG <ARMSTRONG SUPER SF A/C>

Estimated Dividend Summary

ANZ - ANZ GROUP HOLDINGS FPO (ORDINARY FULLY PAID)

Ex-div date	Payment Date	Туре	Dividend per share	Units	Est. Unfranked Amount	Est. Franked Amount	Est. Total Dividend	Est. Franking Credit
07-Nov-2022	15-Dec-2022	Final	\$0.7400	4,042	\$0.00	\$2,991.08	\$2,991.08	\$1,281.89
09-May-2022	01-Jul-2022	Interim	\$0.7200	4,042	\$0.00	\$2,910.24	\$2,910.24	\$1,247.25
			Sub	Total	\$0.00	\$5,901.32	\$5,901.32	\$2,529.14

BHP - BHP GROUP LIMITED FPO (ORDINARY FULLY PAID)

Ex-div date	Payment Date	Туре	Dividend per share	Units	Est. Unfranked Amount	Est. Franked Amount	Est. Total Dividend	Est. Franking Credit
09-Mar-2023	30-Mar-2023	Interim	\$1.3636	2,686	\$0.00	\$3,662.73	\$3,662.73	\$1,569.74
01-Sep-2022	22-Sep-2022	Final	\$2.5518	2,686	\$0.00	\$6,854.24	\$6,854.24	\$2,937.53
			Sub Total		\$0.00	\$10,516.97	\$10,516.97	\$4,507.27

CBA - COMMONWEALTH BANK. FPO (ORDINARY FULLY PAID)

Ex-div date	Payment Date	Туре	Dividend per share	Units	Est. Unfranked Amount	Est. Franked Amount	Est. Total Dividend	Est. Franking Credit
22-Feb-2023	30-Mar-2023	Interim	\$2.1000	1,382	\$0.00	\$2,902.20	\$2,902.20	\$1,243.80
17-Aug-2022	29-Sep-2022	Final	\$2.1000	1,382	\$0.00	\$2,902.20	\$2,902.20	\$1,243.80
			Sub Total		\$0.00	\$5,804.40	\$5,804.40	\$2,487.60

COL - COLES GROUP FPO (ORDINARY FULLY PAID)

Ex-div date	Payment Date	Туре	Dividend per share	Units	Est. Unfranked Amount	Est. Franked Amount	Est. Total Dividend	Est. Franking Credit
02-Mar-2023	30-Mar-2023	Interim	\$0.3600	1,554	\$0.00	\$559.44	\$559.44	\$239.76
02-Sep-2022	28-Sep-2022	Final	\$0.3000	1,554	\$0.00	\$466.20	\$466.20	\$199.80
			Sub Total		\$0.00	\$1,025.64	\$1,025.64	\$439.56

CSL - CSL LIMITED FPO (ORDINARY FULLY PAID)

Ex-div date	Payment Date	Туре	Dividend per share	Units	Est. Unfranked Amount	Est. Franked Amount	Est. Total Dividend	Est. Franking Credit
09-Mar-2023	05-Apr-2023	Interim	\$1.6215	288	\$466.98	\$0.00	\$466.98	\$0.00
06-Sep-2022	05-Oct-2022	Final	\$1.7583	288	\$455.76	\$50.63	\$506.39	\$21.70
			Sub Total		\$922.74	\$50.63	\$973.37	\$21.70

CSR - CSR LIMITED FPO (ORDINARY FULLY PAID)

Ex-div date	Payment Date	Туре	Dividend per share	Units	Est. Unfranked Amount	Est. Franked Amount	Est. Total Dividend	Est. Franking Credit
09-Nov-2022	09-Dec-2022	Interim	\$0.1650	10,147	\$0.00	\$1,674.26	\$1,674.26	\$717.54
27-May-2022	01-Jul-2022	Final	\$0.1800	10,147	\$0.00	\$1,826.46	\$1,826.46	\$782.77
			Sub Total		\$0.00	\$3,500.72	\$3,500.72	\$1,500.31

EDV - ENDEAVOUR FPO (ORDINARY FULLY PAID)

Ex-div date	Payment Date	Туре	Dividend per share	Units	Est. Unfranked Amount	Est. Franked Amount	Est. Total Dividend	Est. Franking Credit
21-Feb-2023	20-Mar-2023	Interim	\$0.1430	1,659	\$0.00	\$237.24	\$237.24	\$101.67
31-Aug-2022	16-Sep-2022	Final	\$0.0770	1,659	\$0.00	\$127.74	\$127.74	\$54.75
			Sub Total		\$0.00	\$364.98	\$364.98	\$156.42

NAB - NATIONAL AUST. BANK FPO (ORDINARY FULLY PAID)

Ex-div date	Payment Date	Туре	Dividend per share	Units	Est. Unfranked Amount	Est. Franked Amount	Est. Total Dividend	Est. Franking Credit
15-Nov-2022	14-Dec-2022	Final	\$0.7800	6,546	\$0.00	\$5,105.88	\$5,105.88	\$2,188.23
11-May-2022	05-Jul-2022	Interim	\$0.7300	6,546	\$0.00	\$4,778.58	\$4,778.58	\$2,047.96
			Sub Total		\$0.00	\$9,884.46	\$9,884.46	\$4,236.19

SHL - SONIC HEALTHCARE FPO (ORDINARY FULLY PAID)

Ex-div date	Payment Date	Туре	Dividend per share	Units	Est. Unfranked Amount	Est. Franked Amount	Est. Total Dividend	Est. Franking Credit
07-Mar-2023	22-Mar-2023	Interim	\$0.4200	2,900	\$0.00	\$1,218.00	\$1,218.00	\$522.00
06-Sep-2022	21-Sep-2022	Final	\$0.6000	2,400	\$0.00	\$1,440.00	\$1,440.00	\$617.14
			Sub Total		\$0.00	\$2,658.00	\$2,658.00	\$1,139.14

TLS - TELSTRA GROUP FPO (ORDINARY FULLY PAID)

Ex-div date	Payment Date	Туре	Dividend per share	Units	Est. Unfranked Amount	Est. Franked Amount	Est. Total Dividend	Est. Franking Credit
01-Mar-2023	31-Mar-2023	Interim	\$0.0850	36,058	\$0.00	\$3,064.93	\$3,064.93	\$1,313.54
24-Aug-2022	21-Sep-2022	Final	\$0.0850	22,058	\$0.00	\$1,874.93	\$1,874.93	\$803.54
			Sul	o Total	\$0.00	\$4,939.86	\$4,939.86	\$2,117.08

WAM - WAM CAPITAL LIMITED FPO (ORDINARY FULLY PAID)

Ex-div date	Payment Date	Туре	Dividend per share	Units	Est. Unfranked Amount	Est. Franked Amount	Est. Total Dividend	Est. Franking Credit
15-May-2023	26-May-2023	Interim	\$0.0775	77,071	\$0.00	\$5,973.00	\$5,973.00	\$2,559.86
17-Oct-2022	28-Oct-2022	Final	\$0.0775	77,071	\$0.00	\$5,973.00	\$5,973.00	\$2,559.86
			Sub Total		\$0.00	\$11,946.00	\$11,946.00	\$5,119.72

WAX - WAM RESEARCH LTD FPO (ORDINARY FULLY PAID)

Ex-div date	Payment Date	Туре	Dividend per share	Units	Est. Unfranked Amount	Est. Franked Amount	Est. Total Dividend	Est. Franking Credit
11-Apr-2023	21-Apr-2023	Interim	\$0.0500	22,986	\$0.00	\$1,149.30	\$1,149.30	\$492.56
04-Oct-2022	17-Oct-2022	Final	\$0.0500	22,986	\$0.00	\$1,149.30	\$1,149.30	\$492.56
			Sub Total		\$0.00	\$2,298.60	\$2,298.60	\$985.12

WBC - WESTPAC BANKING CORP FPO (ORDINARY FULLY PAID)

Ex-div date	Payment Date	Туре	Dividend per share	Units	Est. Unfranked Amount	Est. Franked Amount	Est. Total Dividend	Est. Franking Credit
11-May-2023	27-Jun-2023	Interim	\$0.7000	2,878	\$0.00	\$2,014.60	\$2,014.60	\$863.40
17-Nov-2022	20-Dec-2022	Final	\$0.6400	2,878	\$0.00	\$1,841.92	\$1,841.92	\$789.39
			Sub Total		\$0.00	\$3,856.52	\$3,856.52	\$1,652.79

WDS - WOODSIDE ENERGY FPO (ORDINARY FULLY PAID)

Ex-div date	Payment Date	Туре	Dividend per share	Units	Est. Unfranked Amount	Est. Franked Amount	Est. Total Dividend	Est. Franking Credit
08-Mar-2023	05-Apr-2023	Final	\$2.1544	485	\$0.00	\$1,044.88	\$1,044.88	\$447.81
08-Sep-2022	06-Oct-2022	Interim	\$1.5995	485	\$0.00	\$775.77	\$775.77	\$332.47
			Sub	Total	\$0.00	\$1,820.65	\$1,820.65	\$780.28

WES - WESFARMERS LIMITED FPO (ORDINARY FULLY PAID)

Ex-div date	Payment Date	Туре	Dividend per share	Units	Est. Unfranked Amount	Est. Franked Amount	Est. Total Dividend	Est. Franking Credit
20-Feb-2023	28-Mar-2023	Interim	\$0.8800	765	\$0.00	\$673.20	\$673.20	\$288.51
31-Aug-2022	06-Oct-2022	Final	\$1.0000	765	\$0.00	\$765.00	\$765.00	\$327.86
			Sub Total		\$0.00	\$1,438.20	\$1,438.20	\$616.37

WOW - WOOLWORTHS GROUP LTD FPO (ORDINARY FULLY PAID)

Ex-div date	Payment Date	Туре	Dividend per share	Units	Est. Unfranked Amount	Est. Franked Amount	Est. Total Dividend	Est. Franking Credit
02-Mar-2023	13-Apr-2023	Interim	\$0.4600	2,249	\$0.00	\$1,034.54	\$1,034.54	\$443.37
31-Aug-2022	27-Sep-2022	Final	\$0.5300	1,659	\$0.00	\$879.27	\$879.27	\$376.83
			Sub	Total	\$0.00	\$1,913.81	\$1,913.81	\$820.20
			Т	OTAL	\$922.74	\$67,920.76	\$68,843.50	\$29,108.89

Estimated Interest Received

There are no transactions on this account for the given period.

TOTAL

\$0.00

Interest Income Summary

Account

WBC DIY SUPER WORKING - 453719

ΤΟΤΑΙ

NOTE

The Total Fees and Charges amount shown in the Fees and Charges table in this statement does not include linked Cash Investment Account (CIA) or DIY Super Working account fees (as applicable). The Interest amount in the Interest and Estimated Dividends table in this statement shows the interest earned on funds held in your CIA or DIY Super Working account (as applicable). The Interest shown is net of any non-resident or TFN withholding tax (if applicable).

Please refer to your CIA or DIY Super Working account bank statements for full details of your account transactions, including fees, interest and amounts deducted for applicable taxes (if any).

(1) This is an estimate prepared by AUSIEX based upon units that you hold in accordance with our records. Your actual entitlement will be determined by whether or not a company's share registry shows you as owning shares at the relevant record dates. Amounts that may have been withheld for failing to provide your tax file number to your share registries are not disclosed on this report.

Dividends are estimated by AUSIEX based on the total registered Units held on the Record Date of the dividend. The following fields are estimated in accordance with the calculations outlined below: (a) Units = Total registered units of security held on the Record Date of the dividend (b) Est. Unfranked Amount = Units X Dividend per security X Unfranked % (c) Est. Franked Amount = Units X Dividend per security X Franked % (d) Est. Franking Credit = (Est. Franked Amount X company tax rate)/(100 - company tax rate) (e) Est. Total Dividend = Units x Dividend per security

(2) If you have total franking credit amounts greater than \$5,000, in order to be eligible to claim the benefit of the franking credit, you must have held the security for at least 45 consecutive days, not including date of purchase and date of sale. Where the 45 day holding requirement has not been satisfied, the holding period rule (also known as the 45 day rule) may apply to deny the franking credits attached to the dividend received in respect of the particular security. If that situation applies to you please speak to your tax adviser.

Please refer to your dividend statement provided by the Share Registry for any foreign tax credits you may be entitled to and breakdown of any trust distribution you may have received

For details of the components of your ASX listed trust distributions you will need to refer to the Annual Tax Statement issued by the trust manager.

DISCLAIMER

This statement relates to Westpac Share Trading activities which are provided through Westpac Securities Limited ABN 39 087 924 221, AFSL 233723 (Westpac Securities) by Australian Investment Exchange Limited (AUSIEX) ABN 71 076 515 930, AFSL 241400, a Market Participant of ASX Limited and Cboe Australia Pty Ltd, a Clearing Participant of ASX Clear Pty Limited and a Settlement Participant

Exchange Limited (AUSIEX) ABIN (10/0515 950, AFSL 241400, a Market Faiturbant of ACK Limited and Secondard and Sec

GLOSSARY

Units The number of registered securities that you own. The Portfolio Valuation 'Unit Price' is calculated using a 'Reference' Price provided by the ASX which takes into account an adjustment to determine value at Close of Unit Price Market if the Security does not trade in the Closing Single Price Auction on the Valuation Date. The Unit Price in the Transaction Summary is the average price paid for each unit of stock as detailed in your contract note. Brokerage The fee or charge that is paid by you when transacting a buy or sell. When you are CHESS sponsored with a Broker you will be issued a unique number, called a HIN. Multiple holdings can be registered under the single HIN. A HIN starts with the letter X and usually followed by 10 numbers, e.g. X0001234567. Holder Identification Number (HIN) A dividend is a payment made to shareholders from the company. This payment is a portion of the company's profits. ASX listed companies typically pay dividends twice a year, usually as an 'interim' dividend and a 'final dividend'. From time to time, a company may also pay a 'special' dividend. Dividend The ex-dividend date occurs two business days before the company's Record Date. To be entitled to a dividend a shareholder must have purchased the shares before Ex-dividend date the ex-dividend date. If you purchase shares on or after that date, the previous owner of the shares (and not you) is entitled to the dividence Interim dividend A dividend paid during a year representing a return based on the previous six months' financial performance and the outlook for the future. Final dividend A dividend paid during a year representing a return based on the previous twelve months' financial performance. Special dividend A dividend paid by the company outside typical recurring (interim and final) dividend cycle Record date The record date is the date the share registries use in determining who is entitled to a dividend or entitlement associated with a security. Those who held the security in the company and were on the register on the record date are eligible for the entitlement. Payment date The date on which a declared dividend is scheduled to be paid. Unfranked dividend Dividends which do not carry a franking credit Franked dividend Franked dividends are paid to security holders out of profits on which the company has already paid tax Franking /Imputation Credit A franking credit is your share of tax paid by a company on the profits from which your dividend are paid. They are also known as Imputation Credits. Total subscriptions can include, but are not limited to: Westpac IRESS ViewPoint fees, Morningstar research subscription fees and trading alerts. Total subscriptions Other fees can include, but are not limited to: Off market transfer fees, conditional trading fees (added as brokerage), rejection fees, early and late settlement fees, fail Other fees fees, SRN query, rebooking fees, cheque payment fee or cheque dishonour fees and the printing and posting of contract notes Corporate action (CA) Any action initiated by the company or corporation, for the purpose of giving an entitlement to shareholders

\$501.53

Interest

\$501.53



ARMSTRONG SUPER SUPER FUND 2 Acacia Road SEAFORTH NSW 2092 AUSTRALIA Invoice Date 31 Oct 2022 Invoice Number INV-9608

TAX INVOICE

Description	Quantity	Unit Price	GST	Amount AUD
SF, Preparation and Lodgement of financial Accounts for the Self- Managed Superannuation Fund for the period ended 30th June 2022.	1.00	2,181.82	10%	2,181.82
ASF, Audit of Self-Managed Superannuation Fund and calculation of minimum pension.	1.00	727.27	10%	727.27
			Subtotal	2,909.09
		Тс	otal GST 10%	290.91
		Invoid	ce Total AUD	3,200.00
		Total Net Pa	yments AUD	3,200.00
		Amou	int Due AUD	0.00

ΡΑ	YMENT ADVICE	Customer Invoice Number	ARMSTRONG SUPER SUPER FUND INV-9608
To:	Stewardship Accountants Pty Ltd T/A Pacific Ridge Capital Shop 1 / 366-370 Sydney Rd Balgowlah NSW 2093	Amount Due Due Date	0.00 07 Nov 2022

_ _ _ _ _ _ _ _

_ _

BSB: 032 – 101 Acc No. : 148238



TRANSACTION SUMMARY

1 JULY 2022 - 30 JUNE 2023

SHARES - 6698824 - HIN 96374160	Total Buys and Sells	2022 - 2023 Financial Year
MR CHAD DARGIN ARMSTRONG + MRS JANICE	Total Buys (inc. Brokerage + GST)	\$123,763.27
DAPHNE ARMSTRONG <armstrong super<br="">SF A/C></armstrong>	Total Sells (inc. Brokerage + GST)	\$0.00

SHL - SONIC HEALTHCARE FPO (ORDINARY FULLY PAID)

Date	Туре	Quantity	Unit Price	Trade Value	Brokerage+GST	GST	CNote	Total Value
30-May-2	2023 Buy	560	\$35.3897	\$19,818.21	\$21.80	\$1.98	40677026	\$19,840.01
30-Dec-2	2022 Buy	500	\$30.2100	\$15,105.00	\$19.95	\$1.81	39892156	\$15,124.95
				Sub Total	\$41.75	\$3.79		\$34,964.96

TLS - TELSTRA GROUP FPO (ORDINARY FULLY PAID)

Date	Туре	Quantity	Unit Price	Trade Value	Brokerage+GST	GST	CNote	Total Value
05-Oct-2	2022 Buy	14,000	\$3.8350	\$53,690.00	\$59.06	\$5.37	39411633	\$53,749.06
				Sub Total	\$59.06	\$5.37		\$53,749.06

WOW - WOOLWORTHS GROUP LTD FPO (ORDINARY FULLY PAID)

Date	Туре	Quantity	Unit Price	Trade Value	Brokerage+GST	GST	CNote	Total Value
30-Dec-2	2022 Buy	590	\$33.7100	\$19,888.90	\$21.88	\$1.99	39892223	\$19,910.78
				Sub Total	\$21.88	\$1.99		\$19,910.78

XRO - XERO LTD FPO (ORDINARY FULLY PAID)

Date	Туре	Quantity	Unit Price	Trade Value	Brokerage+GST	GST	CNote	Total Value
30-Dec-2	2022 Buy	215	\$70.3187	\$15,118.52	\$19.95	\$1.81	39892207	\$15,138.47
				Sub Total	\$19.95	\$1.81		\$15,138.47

The transaction summary is only able to display information available to us. Transactions regarding corporate actions or stock transfers are not included and can be found on your statements as issued by the company or the share registry. Transactions for Issuer Sponsored holdings are not included in this summary. Links to some of the key share registries can be found below:

Computershare (http://www.computershare.com/au/Pages/default.aspx)

Link Market Services (https://investorcentre.linkmarketservices.com.au/Login.aspx/Login) Automic Group Registrars (https://www.automicgroup.com.au/)

Advanced Share Registry Services (http://www.advancedshare.com.au/Home.aspx)

DISCLAIMER

DISCLAIMER This statement relates to Westpac Share Trading activities which are provided through Westpac Securities Limited ABN 39 087 924 221, AFSL 233723 (Westpac Securities) by Australian Investment Exchange Limited (AUSIEX) ABN 71 076 515 930, AFSL 241400, a Market Participant of ASX Limited and Cboe Australia Pty Ltd, a Clearing Participant of ASX Clear Pty Limited and a Settlement Participant of ASX Settlement Pty Limited. Information contained in this statement is believed to be accurate at the time the statement is generated. Westpac Securities and its related entities do not accept any liability for any errors or omissions

Information contained in this statement is believed to be accurate at the time in estatement is generated. Westpac Securities and its related entures do not accept any errors or omissions contained in this statement, or any responsibility for any action take in reliance on this statement is a summary document only and it is not intended to replace any document which contains information that may be required for taxation purposes. It does not constitute tax advice. Although we can give you information about your accounts, we are unable to give you tax advice. If you need more information to complete your tax return, please consult your accountant or tax adviser to obtain professional tax advice. You should retain your CHESS statements, dividend statements, confirmation contract notes and bank account statements for income tax purposes. If there are any errors in this statement, please contact us on 13 13 31 (within Australia) or +61 2 8241 0208 (outside Australia), Monday to Friday between 8am and 7pm (AEST).



Print | Australian Taxation Office

Australian Government Australian Taxation Office
 Agent
 MONEYTAX (BROOKVALE)

 Client
 ARMSTRONG SUPER SUPER

 FUND
 34 106 014 883

 TFN
 806 647 978

Income tax 551

Date generated	21 November 2023
Overdue	\$0.00
Not yet due	\$0.00
Balance	\$0.00

Transactions

2 results found - from 21 November 2021 to 21 November 2023 sorted by processed date ordered newest to oldest

Processed date	Effective date	Description	Debit (DR)	Credit (CR)	Balance
7 Oct 2022	12 Oct 2022	EFT refund for Income Tax for the period from 01 Jul 21 to 30 Jun 22	\$30,291.63		\$0.00
6 Oct 2022	6 Oct 2022	Tax return Self Man Superfund - Income Tax for the period from 01 Jul 21 to 30 Jun 22		\$30,291.63	\$30,291.63 CR

ARMSTRONG SUPER SUPER FUND

Trial Balance

	Debit	As at 30 Jun 2022 Credit	Quantity	Debit	As	at 30 Jun 2023 Credit	Quantity
	Debit	Credit	Quantity	Debit		creat	Quantity
e Member Receipts							
Contributions Downsizer Contribution							
Mrs Janice Armstrong	\$	300,000.00			\$	0.00	
Wis Sance Amstrong	ş	300,000.00			ş	0.00	
Total Downsizer Contribution	\$	300,000.00			\$	0.00	
Total Contributions	\$	300,000.00			\$	0.00	
otal Member Receipts	\$	300,000.00			\$	0.00	
Investment Gains							
Market Gains							
Managed Investments							
Platinur \$ Internat io;&03 .	10d				\$	3,945.73	
	0				\$	3,945.73	
Shares in Listed Companies							
ANZR	\$	0.00			\$	1,107.00	
Australi ŝ New Ze24a76782		0.00			\$ \$	6,790.56	
BHP Billston 19,661.5					\$	10,045.64	
Coles Group Limited Or		illy Pai t, Desere d Settle	ement		\$	947.94	
Common wealth Bank10f1					\$	13,667.98	
CSL Lin \$ ted 4,645.4					\$	2,396.16	
CSR Lin \$ ted 17,249.9 Endeavour Group Limited		7,360.73	\$	2,090.34	\$	11,466.11	
National Australia Bank	\$	7,658.82	ŝ				
Sonic H \$ althcare21i j23@e d		.,		-,	\$	8,883.24	
Telstra Corp	\$	1,985.22			\$	16,377.04	
WAM Capital Lim412;653.5			\$				
Wam Ressearch Linajoed5.1			\$	5,401.71		5 400 05	
Wesfarr \$ ers Limite¢520.3					\$	5,683.95 5,295.52	
Westpa \$ Bank Cđ r ஷ160.1 Woodside Energy Group I		1,008.80			\$ \$	5,295.52 1,261.00	
Woolworths	\$	1,000.63			\$	10,381.59	
Xero Lin ŝ ited 47,714.0		,			\$	38,131.68	
Total Shares\$n List@08,399,4	12 es				\$	100,925.46	
Total Market Ga % s 219,203.3	2				\$	104,871.19	
otal Investment Ga\$s 219,203.3	2				\$	104,871.19	
Investment Income							
Distributions							
Managed Investments							
						4,765.62	
Platinum International Fu	nd \$	7,102.91			\$	4,700.02	
Platinum International Fu 	nd \$ \$	7,102.91 7,102.91			\$ \$	4,765.62	
Total Managed Investments	\$	7,102.91			\$	4,765.62	
Total Managed Investments Total Distributions	\$	7,102.91			\$	4,765.62	
Total Managed Investments Total Distributions Dividends Shares in Listed Companies Australia New Zealand Ba	\$	7,102.91 7,102.91 8,199.49			\$ \$ \$	4,765.62 4,765.62 8,430.46	
Total Managed Investments Total Distributions Dividends Shares in Listed Companies Australia New Zealand Ba BHP Billiton	\$ \$ ank \$ \$	7,102.91 7,102.91 8,199.49 39,021.72			\$ \$ \$ \$	4,765.62 4,765.62 8,430.46 15,024.24	
Total Managed Investments Total Distributions Dividends Shares in Listed Companies Australia New Zealand Ba BHP Billiton Coles Group Limited Or	\$ \$ ank \$ \$ dina\$y Fu	7,102.91 7,102.91 8,199.49 39,021.72 illy Pait (,35646) Settle	ement		\$ \$ \$ \$ \$	4,765.62 4,765.62 8,430.46 15,024.24 1,465.20	
Total Managed Investments Total Distributions Dividends Shares in Listed Companies Australia New Zealand Ba BHP Billiton Coles Group Limited Or Commonwealth Bank Of	\$ \$ ank \$ \$ dina\$y Fu Aust&alia	7,102.91 7,102.91 8,199.49 39,021.72 Illy Pait i,Σ54 20ed Settle . 7,403.57	ement		\$ \$ \$ \$ \$ \$	4,765.62 4,765.62 8,430.46 15,024.24 1,465.20 8,292.00	
Total Managed Investments Total Distributions Dividends Shares in Listed Companies Australia New Zealand Ba BHP Billiton Coles Group Limited Or	\$ \$ ank \$ \$ dina\$y Fu	7,102.91 7,102.91 8,199.49 39,021.72 Illy Pait] 356462 0ed Settle . 7,403.57 887.24	ement		\$ \$ \$ \$ \$ \$ \$ \$	4,765.62 4,765.62 8,430.46 15,024.24 1,465.20 8,292.00 995.07	
Total Managed Investments Total Distributions Dividends Shares in Listed Companies Australia New Zealand Ba BHP Billiton Coles Group Limited Or Commonwealth Bank Of CSL Limited	\$ \$ ank \$ \$ dina\$} Fu Aust&alia \$ \$	7,102.91 7,102.91 8,199.49 39,021.72 Illy Pait i,Σ54 20ed Settle . 7,403.57	ement		\$ \$ \$ \$ \$ \$	4,765.62 4,765.62 8,430.46 15,024.24 1,465.20 8,292.00	
Total Managed Investments Total Distributions Dividends Shares in Listed Companies Australia New Zealand Ba BHP Billiton Coles Group Limited Or Commonwealth Bank Of CSL Limited CSR Limited	\$ \$ ank \$ \$ dina\$} Fu Aust&alia \$ \$	7,102.91 7,102.91 8,199.49 39,021.72 illy Pait 3564 20ed Settle . 7,403.57 887.24 5,435.90	ement		\$ \$ \$ \$ \$ \$ \$ \$ \$ \$ \$ \$ \$ \$ \$ \$ \$	4,765.62 4,765.62 8,430.46 15,024.24 1,465.20 8,292.00 995.07 5,001.03	
Total Managed Investments Total Distributions Dividends Shares in Listed Companies Australia New Zealand Ba BHP Billiton Coles Group Limited Or Commonwealth Bank Of CSL Limited Endeavour Group Limited National Australia Bank Sonic Healthcare Limited	\$ \$ dina\$y Fu Aust&lia \$ \$ \$ \$ \$	7,102.91 7,102.91 8,199.49 39,021.72 illy Pai d,3564 20ed Settle . 7,403.57 887.24 5,435.90 462.16 11,876.32 1,371.43	ement		\$ \$ \$ \$ \$ \$ \$ \$ \$ \$ \$ \$ \$ \$ \$ \$ \$	4,765.62 4,765.62 8,430.46 15,024.24 1,465.20 8,292.00 995.07 5,001.03 521.40 14,120.65 3,797.14	
Total Managed Investments Total Distributions Dividends Shares in Listed Companies Australia New Zealand Ba BHP Billiton Coles Group Limited Or Commonwealth Bank Of CSL Limited Endeavour Group Limited National Australia Bank Sonic Healthcare Limited Telstra Corp	\$ \$ dina\$y Fu Aust\$alia \$ \$ \$ \$ \$ \$ \$	7,102.91 7,102.91 8,199.49 39,021.72 illy Pait,356420ed Settle . 7,403.57 887.24 5,435.90 462.16 11,876.32 1,371.43 5,041.82	ement		\$ \$ \$ \$ \$ \$ \$ \$ \$ \$ \$ \$ \$ \$ \$ \$ \$ \$	4,765.62 4,765.62 8,430.46 15,024.24 1,465.20 8,292.00 995.07 5,001.03 521.40 14,120.65 3,797.14 7,056.94	
Total Managed Investments Total Distributions Dividends Shares in Listed Companies Australia New Zealand Ba BHP Billiton Coles Group Limited Or Commonwealth Bank Of CSL Limited CSR Limited Endeavour Group Limited National Australia Bank Sonic Healthcare Limited Telstra Corp WAM Capital Limited	\$ \$ dinat\$ Fu Aust\$alia \$ \$ \$ \$ \$ \$ \$ \$ \$	7,102.91 7,102.91 8,199.49 39,021.72 illy Paitl,356430ed Settle . 7,403.57 887.24 5,435.90 462.16 11,876.32 1,371.43 5,041.82 17,065.72	ement		\$ \$ \$ \$ \$ \$ \$ \$ \$ \$ \$ \$ \$ \$ \$ \$ \$ \$ \$	4,765.62 4,765.62 4,765.62 3,024.24 1,465.20 8,292.00 995.07 5,001.03 5,21.40 14,120.65 3,797.14 7,056.94 17,065.72	
Total Managed Investments Total Distributions Dividends Shares in Listed Companies Australia New Zealand Ba BHP Billiton Coles Group Limited Or Commonwealth Bank Of CSL Limited CSR Limited Endeavour Group Limited National Australia Bank Sonic Healthcare Limited Telstra Corp WAM Capital Limited Wam Research Limited	s ank s dinasy Fu AustSalia s s s s s s s s s s s s s s	7,102.91 7,102.91 8,199.49 39,021.72 illy Paitl,356420ed Settle . 7,403.57 887.24 5,435.90 462.16 11,876.32 1,371.43 5,041.82 17,065.72 3,267.30	ement		\$ \$ \$ \$ \$ \$ \$ \$ \$ \$ \$ \$ \$ \$ \$ \$ \$ \$ \$	4,765.62 4,765.62 4,765.62 3,024.24 1,465.20 8,292.00 995.07 5,001.03 521.40 14,120.65 3,797.14 7,056.94 17,065.72 3,283.72	
Total Managed Investments Total Distributions Dividends Shares in Listed Companies Australia New Zealand Ba BHP Billiton Coles Group Limited Or Commonwealth Bank Of CSL Limited CSR Limited Endeavour Group Limited National Australia Bank Sonic Healthcare Limited Telstra Corp WAM Capital Limited	\$ \$ dinat\$y Fu Aust\$alia \$ \$ \$ \$ \$ \$ \$ \$ \$	7,102.91 7,102.91 8,199.49 39,021.72 illy Paitl,356430ed Settle . 7,403.57 887.24 5,435.90 462.16 11,876.32 1,371.43 5,041.82 17,065.72	ement		\$ \$ \$ \$ \$ \$ \$ \$ \$ \$ \$ \$ \$ \$ \$ \$ \$ \$ \$	4,765.62 4,765.62 4,765.62 3,024.24 1,465.20 8,292.00 995.07 5,001.03 5,21.40 14,120.65 3,797.14 7,056.94 17,065.72	

	isted Companies	\$ 110,447.36				\$ 97,952.39	
Total Dividends		\$ 110,447.36				\$ 97,952.39	
Interest							
Cash At Bank							
Westpac DI	Super Working	A\$count 6.84				\$ 501.53	
Total Cash At Ba	nk	\$ 6.84				\$ 501.53	
		\$ 6.84				\$ 501.53	
Total Interest							
Total Investment Income		\$ 117,557.11				\$ 103,219.54	
otal Income		\$ 198,353.79				\$ 208,090.73	
Expenses							
Member Payments	\$						
Pensions Paid							
Mrs Janice Arms Janice B ens	ion 25,097.99			\$	15,329.60		
	count320,246.10			\$	17,496.00		
Total Mrs Ja \$ ice	Arm 55:344.09			\$	32,825.60		
Total Pensions Raid	55,344.09			\$	32,825.60		
	•				•		
Total Member Paym \$ nts	55,344.09			\$	32,825.60		
Other Expenses							
Accountancy F ee	2,200.00			\$	2,204.00		
Auditor Fee \$	800.00			\$	996.00		
SMSF Supervisor	'y Levy259.00			\$	259.00		
Total Other Expense	3,259.00			\$	3,459.00		
otal Expenses \$, 58,603.09			\$, 36,284.60		
Excessive Fofeig	n Tax Claednits W	/riteoff Expense		\$	00.00		
					89.00		
Total Income Tax Ex \$ ens				\$	2,977.25	 	
	Se 2,488.95 2,488.95						
Total Income Tax Ex \$ ens	2,488.95			\$	2,977.25		
Total Income Tax Ex \$ ens	2,488.95 Account			\$	2,977.25		
Total Income Tax Ex\$ens Total Income Tax \$ Profit & Loss Clearing & Total Profit & Loss Clearing &	2,488.95 Account			\$ \$	2,977.25 2,977.25	 	
Total Income Tax Ex\$ens Total Income Tax \$ Profit & Loss Clearing A	2,488.95 Account			\$ \$	2,977.25 2,977.25		
Total Income Tax Ex\$ens Total Income Tax \$ Profit & Loss Clearing & Total Profit & Loss Clearing & Total Profit & Loss Clearing &	2,488.95 Account ount/37,261.75			\$ \$	2,977.25 2,977.25		
Total Income Tax Ex\$ens Total Income Tax \$ Profit & Loss Clearing A Total Profit & Loss Clearing Acco Assets Investments	2,488.95 Account oun137,261.75		34,401.78000	\$ \$ \$	2,977.25 2,977.25		36,827.08000
Total Income Tax Ex\$ens Total Income Tax \$ Profit & Loss Clearing & Total Profit & Loss Clearing & Total Income Tax S Total Profit & Loss Clearing & Total Profit & Loss Clearing & Total Profit & Loss & Clearing & Total	2,488.95 Account ount 37,261.75 ments ation & T; 964.49		34,401.78000	\$ \$ \$	2,977.25 2,977.25 168,828.88		36,827.08000
Total Income Tax Ex\$ens Total Income Tax \$ Profit & Loss Clearing & Total Profit & Loss Clearing & Cotal Profit & Cotal Profit & Cotal Profi	2,488.95 Account bunt37,261.75 nents ationalTF964.49		34,401.78000	\$ \$ \$	2,977.25 2,977.25 168,828.88 70,564.37		36,827.08000
Total Income Tax Ex\$ens Total Income Tax \$ Profit & Loss Clearing & Total Profit & Loss Clearing & Total Profit & Loss Clearing & Assets Investments Managed Investr Platinum In\$rna Total Managed I\$ves Shares in Listed (Australia N\$v Ze	2,488.95 Account bunt37,261.75 nents ationalT5964.49 ttme6ft;964.49 Companies ealar&9584ft;26		4,042	\$ \$ \$ \$ \$ \$	2,977.25 2,977.25 168,828.88 70,564.37 70,564.37 95,835.82		4,042
Total Income Tax Ex\$ens Total Income Tax \$ Profit & Loss Clearing & Total Profit & Loss Clearing & Total Profit & Loss Clearing & Assets Investments Managed Investr Platinum In\$rna Total Managed I\$ves Shares in Listed (Australia N\$v Ze BHP Billiton\$	2,488.95 Account bun137,261.75 nents ationalT9064.49 thme6ft;964.49 Companies ealar&9(04ft;26 110,797.50		4,042 2,686	\$ \$ \$ \$ \$ \$ \$	2,977.25 2,977.25 168,828.88 70,564.37 70,564.37 95,835.82 120,843.14		4,042 2,686
Total Income Tax Ex\$ens Total Income Tax \$ Profit & Loss Clearing & Total Profit & Loss Clearing & Total Profit & Loss Clearing & Assets Investments Managed Investr Platinum In\$rna Total Managed I\$ves Shares in Listed I Australia N\$v Ze BHP Billiton\$ Coles Group\$Lim	2,488.95 Account bunt37,261.75 nents ational1F964.49 trme615964.49 Companies ealar@98045k26 110,797.50 nited.27058151349 F	ully Paid Deferred Settlem	4,042 2,686 ient 1,554	\$ \$ \$ \$ \$ \$ \$ \$ \$ \$ \$ \$ \$ \$ \$ \$ \$ \$ \$	2,977.25 2,977.25 168,828.88 168,828.88 70,564.37 70,564.37 95,835.82 120,843.14 28,624.68		4,042 2,686 1,554
Total Income Tax Ex\$ens Total Income Tax \$ Profit & Loss Clearing & Total Profit & Loss Clearing & Total Profit & Loss Clearing & Assets Investments Managed Investr Platinum In\$rna Total Managed I\$ves Shares in Listed I Australia N\$v Ze BHP Billiton\$ Coles Group\$Lim	2,488.95 Account bun137,261.75 nents ationalT9064.49 thme6ft;964.49 Companies ealar&9(04ft;26 110,797.50	ully Paid Deferred Settlem	4,042 2,686	\$ \$ \$ \$ \$ \$ \$ \$ \$ \$ \$ \$ \$ \$ \$ \$	2,977.25 2,977.25 168,828.88 70,564.37 70,564.37 95,835.82 120,843.14		4,042 2,686 1,554 1,382
Total Income Tax Ex\$ens Total Income Tax \$ Profit & Loss Clearing A Total Profit & Loss Clearing Acco Assets Investments Managed Investr Platinum In\$rna Total Managed I\$ves Shares in Listed I Australia N&V Ze BHP Billiton\$ Coles Group\$Lim Commonw@lth CSL Limited\$ CSR Limited\$	2,488.95 Account bunt 37,261.75 ments ation & T;964.49 ttme&t964.49 Companies ealar&P0454;26 110,797.50 hited.27;07;50 hited	ully Paid Deferred Settlem	4,042 2,686 eent 1,554 1,382 288 10,147	\$ \$ \$ \$ \$ \$ \$ \$ \$ \$ \$ \$ \$ \$ \$	2,977.25 2,977.25 2,977.25 168,828.88 168,828.88 70,564.37 70,564.37 95,835.82 120,843.14 28,624.68 138,573.14 79,885.44 52,662.93		4,042 2,686 1,554 1,382 288 10,147
Total Income Tax Ex\$ens Total Income Tax \$ Profit & Loss Clearing A Total Profit & Loss Clearing Acco Assets Investments Managed Investr Platinum In\$rna Total Managed I\$ves Shares in Listed I Australia N&V Ze BHP Billiton\$ Coles Group\$Lim Commonw@lth CSL Limited\$ CSR Limited\$ Endeavour \$roup\$	2,488.95 Account bunt 37,261.75 ments ational T;964.49 ttme6t;964.49 Companies ealar@9[845;26 110,797.50 bited.27(\$78b;34;47 Barl/20,98b;3ttcalit 77,489.28 41,196.82 p Limit@;658.63	ully Paid Deferred Settlem	4,042 2,686 eent 1,554 1,382 288 10,147 1,659	\$ \$ \$ \$ \$ \$ \$ \$ \$ \$ \$ \$ \$	2,977.25 2,977.25 168,828.88 168,828.88 70,564.37 70,564.37 95,835.82 120,843.14 28,624.68 138,573.14 79,885.44 52,662.93 10,468.29		4,042 2,686 1,554 1,382 288 10,147 1,659
Total Income Tax Ex\$ens Total Income Tax \$ Profit & Loss Clearing A Total Profit & Loss Clearing Acco Assets Investments Managed Investr Platinum In%rna Total Managed I\$ves Shares in Listed I Australia N&v Ze BHP Billiton\$ Coles Group&Lim Commonwe@Ith CSL Limited\$ Endeavour \$roup National Au\$tral	2,488.95 Account bun137,261.75 ments ationalT;964.49 tme6ts964.49 Companies ealar@9@ats/26 110,797.50 bited 27;078/150 bited 27;08/150 bited 27;08/150 bite	ully Paid Deferred Settlem	4,042 2,686 eent 1,554 1,382 288 10,147 1,659 6,546	\$ \$ \$ \$ \$ \$ \$ \$ \$ \$ \$ \$ \$ \$ \$ \$	2,977.25 2,977.25 168,828.88 168,828.88 70,564.37 70,564.37 70,564.37 95,835.82 120,843.14 28,624.68 138,573.14 79,885.44 52,662.93 10,468.29 172,618.02		4,042 2,686 1,554 1,382 288 10,147 1,659 6,546
Total Income Tax Ex\$ens Total Income Tax \$ Profit & Loss Clearing A Total Profit & Loss Clearing Accor Assets Investments Managed Investr Platinum In\$rna Total Managed I\$ves Shares in Listed A Australia Ne% Ze BHP Billiton\$ Coles Group\$Lim Commonwe@Ith CSL Limited\$ Endeavour \$roup National Au\$tral Sonic Healt\$card	2,488.95 Account bun137,261.75 ments tional15,964.49 tme6ts,964.49 Companies ealar@984ts,26 110,797.50 tited.27,630,534,F Ban12,09,86,5ttfelia 77,489.28 41,196.82 p Limi12,558.63 ia Bb7%,294.94 e Limi78,294.94	ully Paid Deferred Settlem	4,042 2,686 hent 1,554 2,88 10,147 1,659 6,546 2,400	\$ \$ \$ \$ \$ \$ \$ \$ \$ \$ \$ \$ \$ \$ \$ \$ \$	2,977.25 2,977.25 2,977.25 168,828.88 168,828.88 70,564.37 70,564.37 70,564.37 95,835.82 120,843.14 28,624.68 138,573.14 79,885.44 52,662.93 10,468.29 172,618.02 123,072.20		4,042 2,686 1,554 1,382 288 10,147 1,659 6,546 3,460
Total Income Tax Ex\$ens Total Income Tax \$ Profit & Loss Clearing A Total Profit & Loss Clearing Acco Assets Investments Managed Investr Platinum In%rna Total Managed I\$ves Shares in Listed I Australia N&v Ze BHP Billiton\$ Coles Group&Lim Commonwe@Ith CSL Limited\$ Endeavour \$roup National Au\$tral	2,488.95 Account oun137,261.75 ments tional15,964.49 ttme&fts964.49 Companies ealar&9(845,464) 110,797.50 tited.27,678,164,27 Barl(20,98,65,464) inted.27,678,28 41,196.82 p Limit@e858.63 ia Bb7%,294.94 e Limi%@24.00 84,923.30	ully Paid Deferred Settlem	4,042 2,686 eent 1,554 1,382 288 10,147 1,659 6,546	\$ \$ \$ \$ \$ \$ \$ \$ \$ \$ \$ \$ \$ \$ \$ \$ \$ \$ \$	2,977.25 2,977.25 168,828.88 168,828.88 70,564.37 70,564.37 70,564.37 95,835.82 120,843.14 28,624.68 138,573.14 79,885.44 52,662.93 10,468.29 172,618.02		4,042 2,686 1,554 1,554 10,147 1,659 6,546 3,460 36,058
Total Income Tax Ex\$ens Total Income Tax \$ Profit & Loss Clearing A Total Profit & Loss Clearing Accor Assets Investments Managed Investr Platinum In\$rna Total Managed I\$ves Shares in Listed A Australia N&V Z BHP Billiton\$ Coles Group\$Lim Commonw@ith CSL Limited\$ CSR Limited\$ Endeavour \$roup National Au\$tral Sonic Healt\$card Telstra Corp\$	2,488.95 Account bunt37,261.75 ments ntionalT;964.49 ttme6t;964.49 Companies ealar@9[84t;26 110,797.50 bited 2:0;84b;34/F Bartl2:0;98b;34t;77,489.28 41,196.82 p Limite;558.63 ia Bbr%;294.94 e Limite;524.00 84,923.30 nitet32,562.12	ully Paid Deferred Settlem	4,042 2,686 1,554 1,382 288 10,147 1,659 6,546 2,400 22,058	\$ \$ \$ \$ \$ \$ \$ \$ \$ \$ \$ \$ \$ \$ \$ \$ \$ \$ \$	2,977.25 2,977.25 2,977.25 168,828.88 168,828.88 70,564.37 70,564.37 70,564.37 70,564.37 95,835.82 120,843.14 28,624.68 138,573.14 79,885.44 52,662.93 10,468.29 172,618.02 123,072.20 155,049.40		4,042 2,686 1,554 1,554 1,655 6,546 3,460 36,058 77,071
Total Income Tax Ex\$ens Total Income Tax \$ Profit & Loss Clearing A Total Profit & Loss Clearing Accor Assets Investments Managed Investr Platinum Interna Total Managed Isves Shares in Listed A Australia N&VZ BHP Billiton\$ Coles GrougLim Commonw@alth CSL Limited\$ CSR	2,488.95 Account bun137,261.75 ments ationalT964.49 trme6ft;964.49 Companies ealar&9[84fk:26 110,797.50 nited:2,26dbia#4/F Banl@@,066stfcilia 77,489.28 41,196.82 p Limit@,568.63 ia Bb7%,294.94 e Limit@,24.00 84,923.30 nited:32,562.12 Limit@,766.87	ully Paid Deferred Settlem	4,042 2,686 1,554 1,382 288 10,147 1,659 6,546 2,400 22,058 77,071	\$ \$ \$ \$ \$ \$ \$ \$ \$ \$ \$ \$ \$ \$ \$ \$ \$ \$ \$	2,977.25 2,977.25 2,977.25 168,828.88 168,828.88 70,564.37 70,564.37 70,564.37 95,835.82 120,843.14 28,624.68 138,573.14 79,885.44 52,662.93 10,468.29 172,618.02 123,072.20 155,049.40 115,221.14		4,042 2,686 1,554 1,382 288 10,147 1,659 6,546 3,460 36,058 77,071 22,986
Total Income Tax Ex\$ens Total Income Tax \$ Profit & Loss Clearing & Total Profit & Loss Clearing & Total Profit & Loss Clearing & Total Profit & Loss Clearing & Comments Managed Investr Platinum In\$rna Total Managed Investr Platinum In\$rna Total Managed Investr Coles Group£Lim Commonw@lth CSL Limited\$ CSR Limited\$ Endeavour \$roup National Au\$tral Sonic Healt\$card Telstra Corp\$ WAM Capit\$ Lin Wam Resea&ch I Wesfarmer\$Lim Westpac Ba\$k C	2,488.95	ully Paid Deferred Settlem	4,042 2,686 1,554 1,382 288 10,147 1,659 6,546 2,400 22,058 77,071 22,986 765 2,878	\$ \$ \$ \$ \$ \$ \$ \$ \$ \$ \$ \$ \$ \$ \$ \$ \$ \$ \$	2,977.25 2,977.25 2,977.25 168,828.88 168,828.88 70,564.37 70,564.37 70,564.37 95,835.82 120,843.14 28,624.68 138,573.14 79,885.44 52,662.93 10,468.29 172,618.02 123,072.20 155,049.40 115,221.14 24,365.16 37,745.10 61,416.52		4,042 2,686 1,554 1,382 288 10,147 1,659 6,546 3,460 36,058 77,071 22,986 765 2,878
Total Income Tax Ex\$ens Total Income Tax \$ Profit & Loss Clearing & Total Profit & Loss Clearing & Total Profit & Loss Clearing & Total Profit & Loss Clearing & Total Managed Investr Platinum In\$rna Total Managed Investr Platinum In\$rna Total Managed Investr Coles Group\$Lim Commonw@lth CSL Limited\$ CSR Limited\$ Endeavour \$roup National Au\$tral Sonic Healt\$card Telstra Corp\$ WAM Capit\$Lim Wam Resea\$ch I Wesfarmer\$Lim Westpac Ba\$k C Woodside E\$erg	2,488.95 Account bun137,261.75 nents ational17,964.49 tme6t;964.49 Companies ealar&98,044,49	ully Paid Deferred Settlem	4,042 2,686 1,554 1,382 288 10,147 1,659 6,546 2,400 22,058 77,071 22,986 765 2,878 485	\$ \$ \$ \$ \$ \$ \$ \$ \$ \$ \$ \$ \$ \$ \$ \$ \$ \$ \$	2,977.25 2,977.25 2,977.25 168,828.88 168,828.88 70,564.37 70,564.37 70,564.37 95,835.82 120,843.14 28,624.68 138,573.14 79,885.44 52,662.93 10,468.29 172,618.02 123,072.20 155,049.40 115,221.14 24,365.16 37,745.10 61,416.52 16,703.40		4,042 2,686 1,554 1,382 288 10,147 1,659 6,546 3,460 36,058 77,071 22,986 765 2,878 485
Total Income Tax Ex\$ens Total Income Tax \$ Profit & Loss Clearing & Total Profit & Loss Clearing & Total Profit & Loss Clearing & Total Profit & Loss Clearing & Comments Managed Investr Platinum In\$rna Total Managed Investr Platinum In\$rna Total Managed Investr Coles Group£Lim Commonw@lth CSL Limited\$ CSR Limited\$ Endeavour \$roup National Au\$tral Sonic Healt\$card Telstra Corp\$ WAM Capit\$ Lin Wam Resea&ch I Wesfarmer\$Lim Westpac Ba\$k C	2,488.95	ully Paid Deferred Settlem	4,042 2,686 1,554 1,382 288 10,147 1,659 6,546 2,400 22,058 77,071 22,986 765 2,878	\$ \$ \$ \$ \$ \$ \$ \$ \$ \$ \$ \$ \$ \$ \$ \$ \$ \$ \$	2,977.25 2,977.25 2,977.25 168,828.88 168,828.88 70,564.37 70,564.37 70,564.37 95,835.82 120,843.14 28,624.68 138,573.14 79,885.44 52,662.93 10,468.29 172,618.02 123,072.20 155,049.40 115,221.14 24,365.16 37,745.10 61,416.52		4,042 2,686 1,554 1,382 288 10,147 1,659 6,546 3,460 36,058 77,071 22,986 765 2,878

Units In Listed Unit Trusts Record Reality \$ 0.00	1		\$	0.00	1
Total Units In Listed Unit Trusts \$ 0.00			\$	0.00	
Total Investments \$ 1,264,883.66	\$	1,497,065.27	Ŷ	0.00	
	Ŷ	1,497,003.27			
Other Assets					
Cash At Bank					
Westpac DI\$ Super Wodr,ඔንስ ፖራcount	\$	12,048.51			
Total Cash At Bashk 71,093.72	\$	12,048.51			
Current Tax Assets					
Provision for Income Tax \$ 2,368.20			\$	2,888.25	
Franking Credits			Ŷ	2,000.20	
Managed Investments					
Platshum International Fund	\$	0.76			
Total Managed Investments	\$	0.76			
-					
Shares in Listed Companies					
Aus \$ ralia New 2(45)8:66 Bank	\$	2,529.14			
BHR\$Billiton 11,706.52 Cole\$ Group Lim106/26Ordinary Fully Paid Deferred Settle	\$ ment \$	4,507.27 439.56			
Col ର୍ଶ୍ୱ ର Group Lin 40£d 26Ordinary Fully Paid Deferred Settle Con \$ monweal ପ୍ର28 an ର 7Of Australia.	ment \$ \$	439.56 2,487.60			
Constitutive and zazarite of Australia. CSLSLimited 19.62	\$	2,467.60			
CSRSLimited 1,630.77	\$	1,500.31			
End \$ avour Grou \$38r6 Eed	\$	156.42			
Natissnal Austral 566 B.200k	\$	4,236.19			
Son \$: Healthcar 41.1r4B ed	\$	1,139.14			
Tels \$ ra Corp 1,512.54	\$	2,117.08			
WANG Capital L5mint@d72	\$	5,119.72			
War 3 Research Biologic Head	\$	985.12			
Westarmers Lintited Westarmers Developed 45	\$	616.37			
Westpac Bank1049/p.45	\$	1,652.79			
Woodside Energy Group L \$ d 0.00 Wo d\$ worths 668.34	\$ \$	780.28 820.20			
Total Sh \$ res in Li 32;8837:67 panies	\$	29,108.89			
Total Frankirt Credit 2,889.38	\$	29,109.65			
Foreign Tax Credits					
Managed Investments					
Plat 8 num Internaແັນໝາຍ0Fund	\$	110.71			
Total Mathaged Investitioal	\$	110.71			
Total Foreigt Tax Credit 50.20	\$	110.71			
Excessive Foreign Tax Credit Writ ¢ off 120.75			\$	89.00	
Total Current Tas Assets 30,550.63	\$	26,243.11	Ŷ	05.00	
	\$				
Total Other Assets \$ 101,644.35		38,291.62			
Assets \$ 1,366,528.01	\$	1,535,356.89			
bilities					
l Liabilities \$ 0.00			\$	0.00	
mber Entitlements Member Entitlement Accounts					
Mrs Janice Armstrong					
Accumulation \$ 272,341.19			\$	310,245.50	
Janice Pension \$ 510,992.00			\$	572,134.77	
Pension Account 2 \$ 583,194.82			\$	652,976.62	
Total Mrs Janice Armstrong \$ 1,366,528.01			\$	1,535,356.89	
			\$	1,535,356.89	
Total Member Entitlement Accounts \$ 1,366,528.01				-	
			Ś	1.535.356.89	
	s	1,743,447.62	\$	1,535,356.89 1,743,447.62	