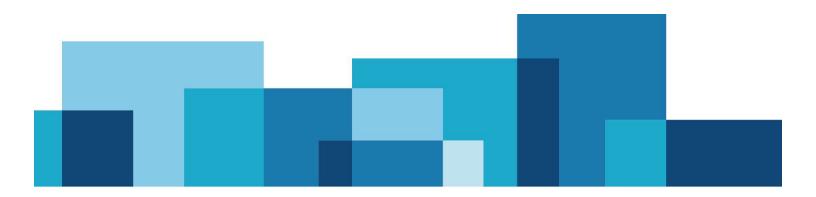
# A Salter & Co Superannuation Fund



# Financial Statements

For the year ended 30 June 2023

We have compiled the accompanying special purpose financial statements of A Salter & Co Superannuation Fund, which comprise the statement of financial position as at 30 June 2023, the operating statement for the year then ended, a summary of significant accounting policies and other explanatory notes. The specific purpose for which the special purpose financial statements have been prepared is set out in Note 1 to the financial statements.

# The Responsibility of the Trustees

The Trustees of A Salter & Co Superannuation Fund are solely responsible for the information contained in the special purpose financial statements, the reliability, accuracy and completeness of the information and for the determination that the financial reporting framework used is appropriate to meet their needs and for the purpose that the financial statements were prepared.

# **Our Responsibility**

On the basis of information provided by the Trustees, we have compiled the accompanying special purpose financial statements in accordance with the financial reporting framework described in Note 1 to the financial statements and APES 315: *Compilation of Financial Information*.

We have applied our expertise in accounting and financial reporting to compile these financial statements in accordance with the financial reporting framework described in Note 1 to the financial statements. We have complied with the relevant ethical requirements of APES 110: *Code of Ethics for Professional Accountants*.

# **Assurance Disclaimer**

Since a compilation engagement is not an assurance engagement, we are not required to verify the reliability, accuracy or completeness of the information provided to us by management to compile these financial statements. Accordingly, we do not express an audit opinion or a review conclusion on these financial statements.

The special purpose financial statements were compiled exclusively for the benefit of the Trustees who are responsible for the reliability, accuracy and completeness of the information used to compile them. We do not accept responsibility for the contents of the special purpose financial statements.

Firm: Walker Partners (Aust) Pty Ltd Address: Suite 109 40 Burgundy Street HEIDELBERG VIC 3084

Signature: \_\_\_\_\_

Date:

# Statement of Financial Position

As at 30 June 2023

	Note	2023 \$	2022 \$
INVESTMENTS			
Property - Residential	10	1,205,000	1,070,000
Business Assets Not Leased	11	1,883	1,883
		1,206,883	1,071,883
OTHER ASSETS			
Term Deposits	9	100,000	-
Cash at Bank	12	75,003	157,141
		175,003	157,141
TOTAL ASSETS		1,381,886	1,229,024
LIABILITIES			
Provisions for Tax - Fund	13	2,864	1,579
		2,864	1,579
TOTAL LIABILITIES	_	2,864	1,579
NET ASSETS AVAILABLE TO PAY BENEFITS		1,379,022	1,227,445
REPRESENTED BY: LIABILITY FOR MEMBERS' BENEFITS	=		
Allocated to Members' Accounts	14	1,379,022	1,227,445
		1,379,022	1,227,445

This Statement is to be read in conjunction with the notes to the Financial Statements

For the year ended 30 June 2023

#### **Note 1:** Summary of Significant Accounting Policies

The financial statements are special purpose financial statements that have been prepared in order to meet the requirements of the Superannuation Industry (Supervision) Act 1993 and accompanying Regulations, the trust deed of the fund and the needs of members.

The financial statements have also been prepared on a cash basis unless otherwise stated and are based on historical costs, except for investments, which have been measured at market values.

The following significant accounting policies, which are consistent with the policies applied in the previous period unless otherwise stated, have been adopted in the preparation of the financial statements.

a. Measurement of Investments

The fund initially recognises:

i. an investment when it controls the future economic benefits expected to flow from the asset. For financial assets, the trade date is considered the date on which control of the future economic benefits attributable to the asset passes to the fund; and

ii. a financial liability on the date it becomes a party to the contractual provisions of the instrument.

Investments of the fund have been measured at their market values, which is the amount that a willing buyer of the asset could reasonably be expected to pay to acquire the asset from a willing seller if the following assumptions were made:

- that the buyer and seller deal with each other at arm's length in relation to the sale;

- that the sale occurred after proper marketing of the asset; and

- that the buyer and the seller acted knowledgeably and prudentially in relation to the sale.

Market values have been determined as follows:

i. shares and other securities listed on the Australian Securities Exchange by reference to the relevant market quotations at the end of the reporting period;

ii. units in managed funds by reference to the unit redemption price at the end of the reporting period;

iii. fixed interest securities by reference to the redemption price at the end of the reporting period; and

iv. investment properties at trustees' assessment of their realisable value.

Financial liabilities, such as trade creditors and other payables, are measured at the gross value of the outstanding balance at the reporting date. The trustees have determined that the gross values of the fund's financial liabilities are equivalent to their market values. Any remeasurement changes in the gross values of non-current financial liabilities (including liabilities for members accrued benefits) are recognised in the operating statement in the periods in which they occur.

#### b. Cash and Cash Equivalents

Cash and cash equivalents include cash on hand and at call, deposits with banks and short-term, highly liquid investments that are readily convertible to cash and are subject to an insignificant risk of change in value.

#### c. Revenue

Revenue is recognised at the market value of the consideration received or receivable.

#### Interest revenue

For the year ended 30 June 2023

Interest revenue is recognised in respect of fixed-interest securities, and cash and cash equivalent balances. Interest revenue is recognised upon receipt.

#### Dividend revenue

Dividend revenue is recognised when the dividend has been paid or, in the case of dividend reinvestment schemes, when the dividend is credited to the benefit of the fund.

#### Rental revenue

Rental revenue arising from operating leases on investment properties is recognised upon receipt.

#### Distribution revenue

Distributions from trusts are recognised as at the date the unit value is quoted ex-distributions and if not received at the end of the reporting period, are reflected in the statement of financial position as a receivable.

#### Contributions and Transfers

Contributions received and transfers in are recognised when the control and the benefits from the revenue is transferred to the fund. Contributions and transfers in are recognised gross of any taxes.

#### Remeasurement changes in market values

Remeasurement changes in the market values of assets are recognised as income and are determined as the difference between the market value at year-end or consideration received (if sold during the year) and the market value as at the prior year-end or cost (if the investment was acquired during the period).

#### d. Expenses

Expense are recognised and reflected in the operating statement when they are incurred.

#### e. Benefits Paid

Benefits are recognised when a valid withdrawal notice is received and approved by the trustee(s) in accordance with the fund's Trust Deed.

#### f. Liability for Accrued Benefits

The liability for accrued benefits represents the fund's present obligation to pay benefits to members and beneficiaries and has been calculated as the difference between the carrying amount of the assets and the carrying amount of the other payables and income tax liabilities as at the end of the reporting period.

#### g. Income Tax

The income tax expense (revenue) for the year comprises current income tax expense (revenue) and deferred income tax expense (revenue).

Current income tax expense charged to the profit or loss is the tax payable (refundable) on taxable income. Current tax liabilities (assets) are therefore measured at the amounts expected to be paid to (refunded from) the relevant taxation authority.

Deferred income tax expense reflects movements in deferred tax liability balances during the year as well as unused tax losses.

Except for business combinations, no deferred income tax is recognised from the initial recognition of an asset or liability where there is no effect on accounting or taxable profit or loss.

# For the year ended 30 June 2023

Deferred tax assets and liabilities are calculated at the tax rates that are expected to apply to the period when the asset is realised or the liability is settled and their measurement also reflects the manner in which the trustees expect to recover or settle the carrying amount of the related asset or liability.

Deferred tax assets relating to temporary differences and unused tax losses are recognised only to the extent that it is probable that future taxable profit will be available against which the benefits of the deferred tax asset can be utilised.

Current tax assets and liabilities are offset where a legally enforceable right of set-off exists and it is intended that net settlement or simultaneous realisation and settlement of the respective asset and liability will occur. Deferred tax assets and liabilities are offset where:

#### (a) a legally enforceable right of set-off exists; and

(b) the deferred tax assets and liabilities relate to income taxes levied by the same taxation authority on either the same taxable entity or different taxable entities, where it is intended that net settlement or simultaneous realisation and settlement of the respective asset and liability will occur in future periods in which significant amounts of deferred tax assets or liabilities are expected to be recovered or settled.

The rate of tax used to determine income tax expense (revenue) and current tax liabilities (assets) is 15%, the applicable rate for a complying superannuation fund. This rate is applied to taxable income, after any claim for exempt current pension income, where applicable. The top personal marginal tax rate is applied to a non-complying superannuation fund and to non-arm's length income (NALI).

#### h. Goods and Services Tax (GST)

Revenues, expenses and assets are recognised net of the amount of GST, except where the amount of GST incurred is not recoverable from the Australian Taxation Office (ATO).

The net amount of GST recoverable from, or payable to, the ATO is included with other receivables or other payables in the statement of financial position.

#### i. Critical Accounting Estimates and Judgments

The preparation of financial statements requires the trustees to make judgments, estimates and assumptions that affect the application of accounting policies and the reported amounts of assets and liabilities, income and expenses. Actual results may differ from these estimates.

Estimates and underlying assumptions are reviewed on an ongoing basis. Revisions to accounting estimates are recognised in the period in which the estimate is revised and in any future period affected.

#### j. Events Subsequent to Balance Date

The superannuation fund is an Accumulation fund and consequently any reduction or increment in market value of the fund is a reduction in member benefits. Any significant movement in the market value of investments after balance date has not been brought to account. Investments are in principle held for the long term and it is not appropriate to bring any subsequent reduction or increment in market values to account as at year end. Net movement in market values subsequent to balance date will be recognised in the next financial year.

	2023 \$	2022 \$
Note 2: Property - Residential	<b>-</b>	
Asset Income Land and Building- 9/123 Rose St Fitzroy		4,782
Land & Building -13B Dane St East Bendigo	16,470	15,871
Land and Building- 7/262 Barkly St. North	22,287	14,324
	38,757	34,977
Note 3: Cash at Bank		
Bank Interest - 5	-	194
Cash at Bank - Bank Interest	1,060	-
	1,060	194
Note 4: Market Movement Non-Realised		
Market Movement Non-Realised Real Property	135,000	-
	135,000	
Note 5: Market Movement Realised		
Market Movement Realised Real Property	-	151,778
		151,778
Note 6: Fund Administration Expenses		
Bank Charges	-	4
Insurance (Admin)	340	320
Professional Fees	3,097	2,950
Subscriptions and Registrations (Admin)	259	259
	3,696	3,533
Note 7: Property / Real Estate Expenses		
Insurance	930	950
Real Property - Body Corporate Fees	2,767	2,895
Real Property - Council Rates	3,044	3,208
Real Property - Land Tax	37	3,103
Repairs and Maintenance	-	15,832
Sundry Rental Expenses	100	-
Water Charges	2,144	2,014
	9,022	28,002
Note 8: Fund Tax Expenses		
Income Tax Expense	6,966	5,365
	6,966	5,365
Note 9: Term Deposits		
Term Deposits - \$100K	100,000	-
	100,000	

	2023	2022
	\$	\$
Note 10: Property - Residential		
Land & Building -13B Dane St East Bendigo	545,000	405,000
Land and Building- 7/262 Barkly St North	660,000	665,000
	1,205,000	1,070,000
Note 11: Business Assets Not Leased		
Plant and Equipment	1,883	1,883
	1,883	1,883
Note 12: Cash at Bank		
Cash at Bank - Bendigo Bank A/c 135006112	75,003	157,141
	75,003	157,141
Note 13: Provisions for Tax - Fund		
Provision for Income Tax	2,864	1,579
	2,864	1,579
Note 14A: Movements in Members' Benefits		
Liability for Members' Benefits Beginning:	1,227,445	2,384,841
Add: Increase (Decrease) in Members' Benefits	213,442	205,050
Less: Benefit Paid	61,865	1,362,447
Liability for Members' Benefits End	1,379,022	1,227,445
Note 14B: Members' Other Details		
Total Unallocated Benefits	-	-
Total Forfeited Benefits	-	-
Total Preserved Benefits	-	-
Total Vested Benefits	1,379,022	1,227,445

# **Operating Statement**

For the year ended 30 June 2023

	Note	2023 \$	2022 \$
REVENUE			
Investment Revenue			
Property - Residential	2	38,757	34,977
		38,757	34,977
Contribution Revenue			
Member Non-Concessional Contributions		4,309	-
Self-Employed Concessional Contributions		54,000	55,000
		58,309	55,000
Other Revenue			
Cash at Bank	3	1,060	194
Market Movement Non-Realised	4	135,000	-
Market Movement Realised	5	-	151,778
		136,060	151,972
Total Revenue		233,126	241,949
EXPENSES			
General Expense			
Fund Administration Expenses	6	3,696	3,533
Property / Real Estate Expenses	7	9,022	28,002
		12,718	31,535
BENEFITS ACCRUED AS A RESULT OF OPERATIONS BEFORE INCOME TAX		220,408	210,414
OPERATIONS BEFORE INCOME TAX		220,408	210,414
Tax Expense	_		
Fund Tax Expenses	8	6,966	5,365
		6,966	5,365
BENEFITS ACCRUED AS A RESULT			
OF OPERATIONS		213,442	205,049

This Statement is to be read in conjunction with the notes to the Financial Statements

# Tax Reconciliation

INCOME			
Gross Interest Income		1,059.00	
Gross Dividend Income			
Imputation Credits	-		
Franked Amounts Unfranked Amounts	-		
Unifanked Amounts		-	
Gross Rental Income		38,757.00	
Gross Foreign Income		-	
Gross Trust Distributions		-	
Gross Assessable Contributions			
Employer Contributions/Untaxed Transfers	-		
Member Contributions	54,000.00	54,000.00	
Gross Capital Gain			
Net Capital Gain	-		
Pension Capital Gain Revenue		-	
Non-arm's length income		-	
Net Other Income		-	
Gross Income			93,816.00
Less Exempt Current Pension Income		39,816.00	
ECPI Calculation Method = Deemed Segregation			
Total Income			54,000.00
LESS DEDUCTIONS			
Other Deduction		7,558.00	
Total Deductions			7,558.00
TAXABLE INCOME			46,442.00
Gross Income Tax Expense (15% of Standard Component) (45% of Non-arm's length income)		6,966.30 -	
Less Foreign Tax Offset	-		
Less Other Tax Credit		-	
Tax Assessed			6,966.30
Less Imputed Tax Credit		-	
Less Amount Already paid (for the year)		-	-
TAX DUE OR REFUNDABLE			6,966.30
Supervisory Levy			259.00
AMOUNT DUE OR REFUNDABLE			7,225.30

# A Salter & Co Superannuation Fund

# Investment Summary

As at 30 June 2023

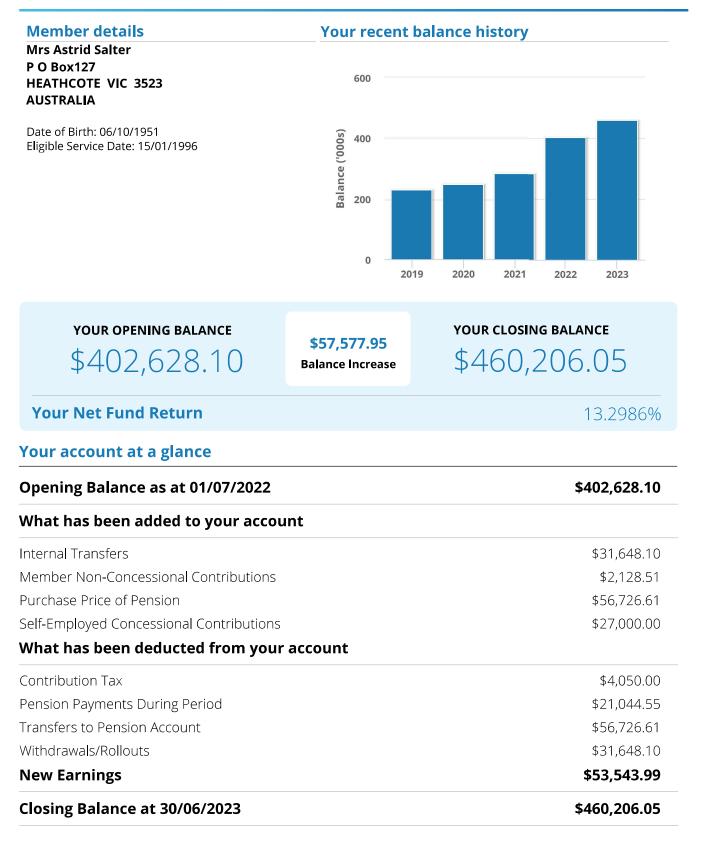
Investment	Units	Average Unit N Cost \$	/arket Price \$ A	djusted Cost \$	Average Unit Market Price \$ Adjusted Cost \$ Market Value \$ Cost \$	Gain / Loss \$	Gain / Loss \$   Gain / Loss %	Portfolio Weight %
Cash								
Cash at Bank - Bendigo Bank A/c 135006 -	1		•	75,002.52	75,002.52		1	5.43
				75,002.52	75,002.52	I		5.43
Fixed Interest Securities								
Term Deposits - \$100K	1		•	1 00,000.00	100,000.00			7.24
				100,000.00	100,000.00	I		7.24
Property								
Land & Building -13B Dane St East Bendi	1		•	339,662.59	545,000.00	205,337.41	60.45	39.44
Land and Building- 7/262 Barkly St Nort -	I	ı	,	296,414.55	660,000.00	363,585.45	122.66	47.76
Plant and Equipment	1	ı		1,882.90	1,882.90	I	ı	0.14
				637,960.04	1,206,882.90	568,922.86	89.18	87.34
Total Investments				812,962.56	1,381,885.42	568,922.86	69.98	100.00

Gain / Loss \$ is equal to Market Value \$ less Adjusted Cost \$ Gain / Loss % is equal to Gain Loss \$ divided by Adjusted Cost \$, expressed as a percentage.

nnd
Ē
tior
uat
Ē
Гa
lpe
SU
ပိ
8
lter
Sal
۷

# Member Account Balances

Member Accounts	Opening Balance	Transfers & Tax Free Contributions	Taxable Contributions	Transfers to Pension Membership	Less: Member Tax	Less: Member Expenses	Less: Withdrawals	Distributions	Closing Balance
Salter, Astrid (71)									
Accumulation									
Accum (00001)	I	33,776.61	27,000.00	(56,726.61)	4,050.00	,	ı		I
Pension									
ABP (00013) - 89.82%	372,304.72	I	ı	I	·	ı	19,870.60	51,045.32	403,479.44
ABP (00037) - 12.61%	30,323.38			ı	,	,	32,822.05	2,498.67	I
ABP (00039) - 10.79%	I	I	T	56,726.61	I	ı	ı	Γ	56,726.61
	402,628.10	•	•	56,726.61	·	1	52,692.65	53,543.99	460,206.05
	402,628.10	33,776.61	27,000.00		4,050.00		52,692.65	53,543.99	460,206.05
Salter, David (73)									
Accumulation									
Accum (00002)	·	26,752.89	27,000.00	(49,702.89)	4,050.00	,			
Pension									
ABP (00014) - 100.00%	801,206.69			·		ı	39,837.55	107,743.75	869,112.89
ABP (00038) - 0.06%	23,609.83	Ι	T	Ι	I	ı	25,555.30	1,945.47	Ι
ABP (00040) - 4.42%	I	I	ı	49,702.89	I	ı	I	ı	49,702.89
	824,816.52			49,702.89	I	I	65,392.85	109,689.22	918,815.78
	824,816.52	26,752.89	27,000.00		4,050.00		65,392.85	109,689.22	918,815.78
Reserve	ı	1		I			1		ı
TOTALS	1,227,444.62	60,529.50	54,000.00		8,100.00	•	118,085.50	163,233.21	1,379,021.83
	CAL	CALCULATED FUND EARNING RATE:	EARNING RATE:	APPLIED FUN	APPLIED FUND EARNING RATE:				
		13.2	13.2986 %		13.2986 %				



For the year ended 30 June 2023

# **Consolidated - Mrs Astrid Salter**

ACCESS TO YOUR BENEFITS	
Unrestricted non-preserved (Generally available to be withdrawn)	\$460,206.05
Restricted non-preserved (Generally available when you leave your employer)	\$0.00
Preserved (Generally available once you retire, after reaching your preservation age)	\$0.00
YOUR TAX COMPONENTS	
Tax Free Component	\$368,527.38
Taxable Component	\$91,678.67
YOUR INSURANCE COVER	
Death Benefit	\$0.00
Disability Benefit	\$0.00
Salary Continuance (Annual Insured Benefit)	\$0.00
YOUR TOTAL SUPERANNUATION BALANCE	
Your total superannuation balance	\$460,206.05
NOTE: This amount does not include any entitlements from external super funds	
INVESTMENT RETURN	
The return on your investment for the year	13.30 %

For the year ended 30 June 2023

# Accumulation Account - Mrs Astrid Salter

Opening Balance as at 01/07/2022	\$0.00
What has been added to your account	
Internal Transfers	\$31,648.10
Member Non-Concessional Contributions	\$2,128.51
Self-Employed Concessional Contributions	\$27,000.00
What has been deducted from your account	
Contribution Tax	\$4,050.00
Transfers to Pension Account	\$56,726.61
New Earnings	\$0.00
Closing Balance at 30/06/2023	\$0.00
ACCESS TO YOUR BENEFITS	
Unrestricted non-preserved (Generally available to be withdrawn)	\$0.00
Restricted non-preserved (Generally available when you leave your employer)	\$0.00
Preserved (Generally available once you retire, after reaching your preservation age)	\$0.0C
YOUR TAX COMPONENTS	
Tax Free Component	\$0.00
Taxable Component	\$0.00

For the year ended 30 June 2023

# **Account Based Pension - Mrs Astrid Salter**

PENSION ACCOUNT DETAILS	
Member ID	00013
Pension Type	ACCOUNT
Pension Commencement Date	16/01/2014
Reversionary Pension	Nc
ACCOUNT SUMMARY	
Opening Balance as at 01/07/2022	\$372,304.72
What has been deducted from your account	
Pension Payments During Period	\$19,870.60
New Earnings	\$51,045.32
Closing Balance at 30/06/2023	\$403,479.44
ACCESS TO YOUR BENEFITS	
Unrestricted non-preserved (Generally available to be withdrawn)	\$403,479.44
Restricted non-preserved (Generally available when you leave your employer)	\$0.0C
Preserved (Generally available once you retire, after reaching your preservation age)	\$0.0C
YOUR TAX COMPONENTS	
Tax Free Component	\$362,406.68
Tax Free Proportion %	89.82%
Taxable Component	\$41,072.76

For the year ended 30 June 2023

# **Account Based Pension - Mrs Astrid Salter**

PENSION ACCOUNT DETAILS	
Member ID	00037
Pension Type	ACCOUNT
Pension Commencement Date	30/06/2022
Reversionary Pension	No
ACCOUNT SUMMARY	
Opening Balance as at 01/07/2022	\$30,323.38
What has been deducted from your account	
Pension Payments During Period	\$1,173.95
Withdrawals/Rollouts	\$31,648.10
New Earnings	\$2,498.67
Closing Balance at 30/06/2023	\$0.00
ACCESS TO YOUR BENEFITS	
Unrestricted non-preserved (Generally available to be withdrawn)	\$0.00
Restricted non-preserved (Generally available when you leave your employer)	\$0.00
Preserved (Generally available once you retire, after reaching your preservation age)	\$0.00
YOUR TAX COMPONENTS	
Tax Free Component	\$0.00
Tax Free Proportion %	0.00%
Taxable Component	\$0.00

For the year ended 30 June 2023

# **Account Based Pension - Mrs Astrid Salter**

PENSION ACCOUNT DETAILS	
Member ID	00039
Pension Type	ACCOUNT
Pension Commencement Date	30/06/2023
Reversionary Pension	No
ACCOUNT SUMMARY	
Opening Balance as at 01/07/2022	\$0.00
What has been added to your account	
Purchase Price of Pension	\$56,726.61
New Earnings	\$0.00
Closing Balance at 30/06/2023	\$56,726.61
ACCESS TO YOUR BENEFITS	
Unrestricted non-preserved (Generally available to be withdrawn)	\$56,726.61
Restricted non-preserved (Generally available when you leave your employer)	\$0.00
Preserved (Generally available once you retire, after reaching your preservation age)	\$0.00
YOUR TAX COMPONENTS	
Tax Free Component	\$6,120.70
Tax Free Proportion %	10.79%
Taxable Component	\$50,605.91

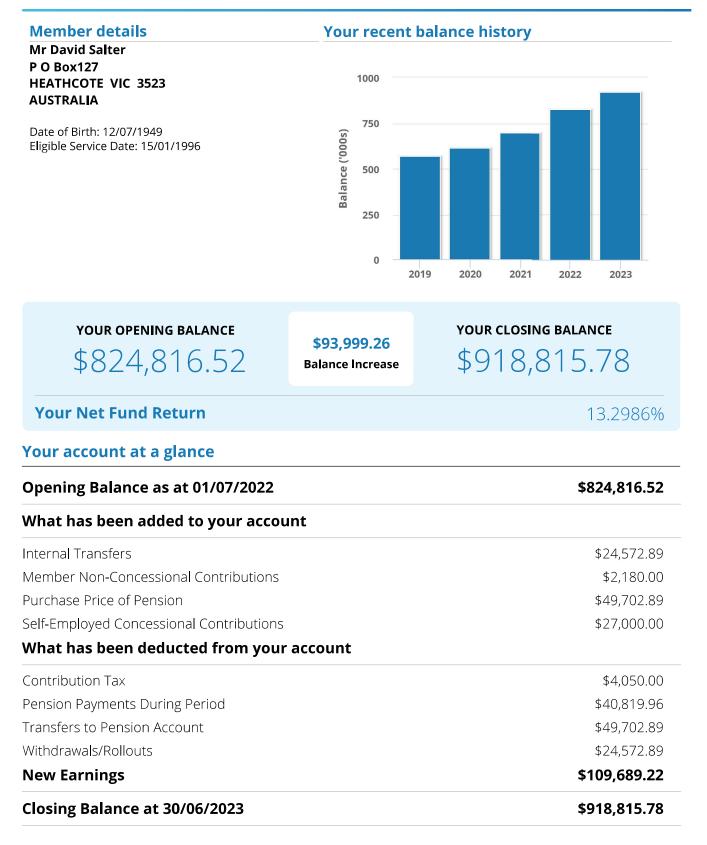
For the year ended 30 June 2023

## YOUR BENEFICIARY(s) - Mrs Astrid Salter

No beneficiaries have been recorded.

### FUND CONTACT DETAILS

Pablo Loriente (03) 9480 5500 Suite 109 40 Burgundy Street HEIDELBERG VIC 3084



For the year ended 30 June 2023

# **Consolidated - Mr David Salter**

ACCESS TO YOUR BENEFITS	
Unrestricted non-preserved (Generally available to be withdrawn)	\$918,815.78
Restricted non-preserved (Generally available when you leave your employer)	\$0.00
Preserved (Generally available once you retire, after reaching your preservation age)	\$0.00
YOUR TAX COMPONENTS	
Tax Free Component	\$871,307.43
Taxable Component	\$47,508.35
YOUR INSURANCE COVER	
Death Benefit	\$0.00
Disability Benefit	\$0.00
Salary Continuance (Annual Insured Benefit)	\$0.00
YOUR TOTAL SUPERANNUATION BALANCE	
Your total superannuation balance	\$918,815.78
NOTE: This amount does not include any entitlements from external super funds	
INVESTMENT RETURN	
The return on your investment for the year	13.30 %

For the year ended 30 June 2023

# Accumulation Account - Mr David Salter

Opening Balance as at 01/07/2022	\$0.00
What has been added to your account	
Internal Transfers	\$24,572.89
Member Non-Concessional Contributions	\$2,180.00
Self-Employed Concessional Contributions	\$27,000.00
What has been deducted from your account	
Contribution Tax	\$4,050.00
Transfers to Pension Account	\$49,702.89
New Earnings	\$0.00
Closing Balance at 30/06/2023	\$0.00
ACCESS TO YOUR BENEFITS	
Unrestricted non-preserved (Generally available to be withdrawn)	\$0.00
Restricted non-preserved (Generally available when you leave your employer)	\$0.00
Preserved (Generally available once you retire, after reaching your preservation age)	\$0.00
YOUR TAX COMPONENTS	
Tax Free Component	\$0.00
Taxable Component	\$0.00

For the year ended 30 June 2023

# **Account Based Pension - Mr David Salter**

Member ID	00014
Pension Type	ACCOUNT
Pension Commencement Date	16/01/2014
Reversionary Pension	No
ACCOUNT SUMMARY	
Opening Balance as at 01/07/2022	\$801,206.69
What has been deducted from your account	
Pension Payments During Period	\$39,837.55
New Earnings	\$107,743.75
Closing Balance at 30/06/2023	\$869,112.89
ACCESS TO YOUR BENEFITS	
Unrestricted non-preserved (Generally available to be withdrawn)	\$869,112.89
Restricted non-preserved (Generally available when you leave your employer)	\$0.00
Preserved (Generally available once you retire, after reaching your preservation age)	\$0.00
YOUR TAX COMPONENTS	
Tax Free Component	\$869,112.89
Tax Free Proportion %	100.00%
Taxable Component	\$0.00

For the year ended 30 June 2023

# **Account Based Pension - Mr David Salter**

Member ID	00038
Pension Type	ACCOUNT
Pension Commencement Date	30/06/2022
Reversionary Pension	No
ACCOUNT SUMMARY	
Opening Balance as at 01/07/2022	\$23,609.83
What has been deducted from your account	
Pension Payments During Period	\$982.41
Withdrawals/Rollouts	\$24,572.89
New Earnings	\$1,945.47
Closing Balance at 30/06/2023	\$0.00
ACCESS TO YOUR BENEFITS	
Unrestricted non-preserved (Generally available to be withdrawn)	\$0.00
Restricted non-preserved (Generally available when you leave your employer)	\$0.00
Preserved (Generally available once you retire, after reaching your preservation age)	\$0.00
YOUR TAX COMPONENTS	
Tax Free Component	\$0.00
Tax Free Proportion %	0.00%
Taxable Component	\$0.00

For the year ended 30 June 2023

# **Account Based Pension - Mr David Salter**

PENSION ACCOUNT DETAILS	
Member ID	00040
Pension Type	ACCOUNT
Pension Commencement Date	30/06/2023
Reversionary Pension	No
ACCOUNT SUMMARY	
Opening Balance as at 01/07/2022	\$0.00
What has been added to your account	
Purchase Price of Pension	\$49,702.89
New Earnings	\$0.00
Closing Balance at 30/06/2023	\$49,702.89
ACCESS TO YOUR BENEFITS	
Unrestricted non-preserved (Generally available to be withdrawn)	\$49,702.89
Restricted non-preserved (Generally available when you leave your employer)	\$0.00
Preserved (Generally available once you retire, after reaching your preservation age)	\$0.00
YOUR TAX COMPONENTS	
Tax Free Component	\$2,194.54
Tax Free Proportion %	4.42%
Taxable Component	\$47,508.35

For the year ended 30 June 2023

#### YOUR BENEFICIARY(s) - Mr David Salter

No beneficiaries have been recorded.

### FUND CONTACT DETAILS

Pablo Loriente (03) 9480 5500 Suite 109 40 Burgundy Street HEIDELBERG VIC 3084