Create Entries Report

For the period 01 July 2022 to 30 June 2023

ate Entries Financial Year Summary 01 July 2022 - 30 June 2023	
Total Profit	Amoun
Income	168,784.47
Less Expense	84,051.85
Total Profit	84,732.62
Tax Summary	Amoun
Fund Tax Rate	15.00 %
Total Profit	84,732.62
Less Permanent Differences	121,281.60
Less Timing Differences	0.00
Less Exempt Pension Income	50,172.00
Less Other Non Taxable Income	(80,000.00)
Less LIC Deductions	0.00
Add SMSF Non Deductible Expenses	3,283.00
Add Other Non Deductible Expenses	0.00
Add Total Franking/Foreign/TFN/FRW Credits	17,150.30
Less Realised Accounting Capital Gains	0.00
Less Accounting Trust Distributions	8,807.57
Add Taxable Trust Distributions	4,895.21
Add Distributed Foreign income	116.23
Less Tax Losses Deducted	0.00
Add SMSF Annual Return Rounding	(1.19)
Taxable Income	9,915.00
Income Tax on Taxable Income or Loss	1,487.25
Profit/(Loss) Available for Allocation	Amount
Total Available Profit	161,841.31
Franking Credits	17,144.13
TFN Credits	0.00
Foreign Credits	0.83
FRW Credits	0.00
Total	178,985.44
Income Tax Expense Available for Allocation	Amoun
Income Tax on Taxable Income or Loss	1,487.25
Member Specific Income Tax	(433.70)
Total Income Tax Expense Allocation	1,053.55

Final Segment 1 from 01 July 2022 to 30 June 2023

Total Profit	Amount
Income	168,784.47
Less Expense	84,051.85
Total Profit	84,732.62
Create Entries Summary	Amount
Fund Tax Rate	15.00 %
Total Profit	84,732.62
Less Permanent Differences	121,281.60
Less Timing Differences	0.00
Less Exempt Pension Income	50,175.14
Less Other Non Taxable Income	(80,000.00)
Add SMSF Non Deductible Expenses	3,283.09
Add Other Non Deductible Expenses	0.00
Add Total Franking/Foreign/TFN/FRW Credits	17,150.30
Less Realised Accounting Capital Gains	0.00
Less Accounting Trust Distributions	8,807.57
Add Taxable Trust Distributions	4,895.21
Add Distributed Foreign income	116.23
Less Tax Losses Deducted	0.00
Add Taxable Income Adjustment	1.86
Taxable Income	9,915.00
Income Tax on Taxable Income or Loss	1,487.25
Member Weighted Balance Summary Weighting%	Amount
Member Weighted Balance Summary Weighting% Clive Thomas Metcalf(METCLI00001P) 23.19	Amount 256,409.81
Clive Thomas Metcalf(METCLI00001P) 23.19	256,409.81
Clive Thomas Metcalf(METCLI00001P)23.19Clive Thomas Metcalf(METCLI00002A)6.56	256,409.81 72,542.65
Clive Thomas Metcalf(METCLI00001P) 23.19 Clive Thomas Metcalf(METCLI00002A) 6.56 Patricia Ann Metcalf(METPAT00001P) 63.35 Patricia Ann Metcalf(METPAT00002A) 6.90 Profit/(Loss) Available for Allocation 6.90	256,409.81 72,542.65 700,601.80
Clive Thomas Metcalf(METCLI00001P) 23.19 Clive Thomas Metcalf(METCLI00002A) 6.56 Patricia Ann Metcalf(METPAT00001P) 63.35 Patricia Ann Metcalf(METPAT00002A) 6.90 Profit/(Loss) Available for Allocation Total Available Profit Clive Thomas Metcalf(METPAT00002A)	256,409.81 72,542.65 700,601.80 76,293.19 161,841.31
Clive Thomas Metcalf(METCLI00001P)23.19Clive Thomas Metcalf(METCLI00002A)6.56Patricia Ann Metcalf(METPAT00001P)63.35Patricia Ann Metcalf(METPAT00002A)6.90Profit/(Loss) Available for AllocationTotal Available ProfitFranking Credits	256,409.81 72,542.65 700,601.80 76,293.19 161,841.31 17,144.13
Clive Thomas Metcalf(METCLI00001P) 23.19 Clive Thomas Metcalf(METCLI00002A) 6.56 Patricia Ann Metcalf(METPAT00001P) 63.35 Patricia Ann Metcalf(METPAT00002A) 6.90 Profit/(Loss) Available for Allocation Total Available Profit Franking Credits TFN Credits	256,409.81 72,542.65 700,601.80 76,293.19 161,841.31 17,144.13 0.00
Clive Thomas Metcalf(METCLI00001P)23.19Clive Thomas Metcalf(METCLI00002A)6.56Patricia Ann Metcalf(METPAT00001P)63.35Patricia Ann Metcalf(METPAT00002A)6.90Profit/(Loss) Available for AllocationTotal Available ProfitFranking Credits	256,409.81 72,542.65 700,601.80 76,293.19 161,841.31 17,144.13
Clive Thomas Metcalf(METCLI00001P) 23.19 Clive Thomas Metcalf(METCLI00002A) 6.56 Patricia Ann Metcalf(METPAT00001P) 63.35 Patricia Ann Metcalf(METPAT00002A) 6.90 Profit/(Loss) Available for Allocation Total Available Profit Franking Credits TFN Credits	256,409.81 72,542.65 700,601.80 76,293.19 161,841.31 17,144.13 0.00
Clive Thomas Metcalf(METCLI00001P) 23.19 Clive Thomas Metcalf(METCLI00002A) 6.56 Patricia Ann Metcalf(METPAT00001P) 63.35 Patricia Ann Metcalf(METPAT00002A) 6.90 Profit/(Loss) Available for Allocation Total Available Profit Franking Credits TFN Credits FRW Credits	256,409.81 72,542.65 700,601.80 76,293.19 161,841.31 17,144.13 0.00 0.00
Clive Thomas Metcalf(METCLI00001P) 23.19 Clive Thomas Metcalf(METCLI00002A) 6.56 Patricia Ann Metcalf(METPAT00001P) 63.35 Patricia Ann Metcalf(METPAT00002A) 6.90 Profit/(Loss) Available for Allocation Total Available Profit Franking Credits TFN Credits FRW Credits Total Allocation to Members Weighting% Clive Thomas Metcalf(METCLI00001P) 23.19	256,409.81 72,542.65 700,601.80 76,293.19 161,841.31 17,144.13 0.00 0.00 178,985.44
Clive Thomas Metcalf(METCLI00001P) 23.19 Clive Thomas Metcalf(METCLI00002A) 6.56 Patricia Ann Metcalf(METPAT00001P) 63.35 Patricia Ann Metcalf(METPAT00002A) 6.90 Profit/(Loss) Available for Allocation Total Available Profit Franking Credits TFN Credits FRW Credits Total Allocation to Members Weighting%	256,409.81 72,542.65 700,601.80 76,293.19 161,841.31 17,144.13 0.00 0.00 178,985.44 Amount
Clive Thomas Metcalf(METCLI00001P) 23.19 Clive Thomas Metcalf(METCLI00002A) 6.56 Patricia Ann Metcalf(METPAT00001P) 63.35 Patricia Ann Metcalf(METPAT00002A) 6.90 Profit/(Loss) Available for Allocation 6.90 Total Available Profit Franking Credits FRW Credits FRW Credits Total Veighting% Clive Thomas Metcalf(METCLI00001P) 23.19	256,409.81 72,542.65 700,601.80 76,293.19 161,841.31 17,144.13 0.00 0.00 178,985.44 Amount 41,506.72
Clive Thomas Metcalf(METCLI00001P)23.19Clive Thomas Metcalf(METCLI00002A)6.56Patricia Ann Metcalf(METPAT00001P)63.35Patricia Ann Metcalf(METPAT00002A)6.90Profit/(Loss) Available for AllocationTotal Available ProfitFranking CreditsFranking CreditsTFN CreditsFRW CreditsFRW CreditsMetcalf(METCLI00001P)23.1923.19Clive Thomas Metcalf(METCLI00001P)23.19Clive Thomas Metcalf(METCLI00002A)6.56	256,409.81 72,542.65 700,601.80 76,293.19 161,841.31 17,144.13 0.00 0.00 178,985.44 Amount 41,506.72 11,741.44
Clive Thomas Metcalf(METCLI00001P)23.19Clive Thomas Metcalf(METCLI00002A)6.56Patricia Ann Metcalf(METPAT00001P)63.35Patricia Ann Metcalf(METPAT00002A)6.90Profit/(Loss) Available for AllocationTotal Available ProfitFranking CreditsFranking CreditsFRW CreditsFRW CreditsClive Thomas Metcalf(METCLI00001P)23.19Clive Thomas Metcalf(METCLI00001P)23.19Clive Thomas Metcalf(METCLI00001P)23.19Clive Thomas Metcalf(METCLI00002A)6.56Patricia Ann Metcalf(METPAT00001P)63.35Patricia Ann Metcalf(METPAT00002A)6.906.90	256,409.81 72,542.65 700,601.80 76,293.19 161,841.31 17,144.13 0.00 0.00 178,985.44 Amount 41,506.72 11,741.44 113,387.28 12,350.00 Amount
Clive Thomas Metcalf(METCLI00001P)23.19Clive Thomas Metcalf(METCLI00002A)6.56Patricia Ann Metcalf(METPAT00001P)63.35Patricia Ann Metcalf(METPAT00002A)6.90Profit/(Loss) Available for AllocationTotal Available ProfitFranking CreditsTFN CreditsFRW CreditsFRW CreditsTotalVeighting%Clive Thomas Metcalf(METCLI0001P)23.19Clive Thomas Metcalf(METCLI00002A)6.56Patricia Ann Metcalf(METPAT00002A)6.56Patricia Ann Metcalf(METPAT00002A)6.90	256,409.81 72,542.65 700,601.80 76,293.19 161,841.31 17,144.13 0.00 0.00 178,985.44 Amount 41,506.72 11,741.44 113,387.28 12,350.00

Accumulation Weighted Balance Summary	Weighting%	Amount
Patricia Ann Metcalf(METPAT00001P)	0.00	700,601.80
Patricia Ann Metcalf(METPAT00002A)	51.26	76,293.19
Income Tax Expense Available for Allocation		Amount
Income Tax on Taxable Income or Loss		1,487.25
Member Specific Income Tax		(433.70)
Total Income Tax Expense Allocation		1,053.55
Total Income Tax Expense Allocation Allocation to Members	Weighting%	1,053.55 Amount
•	Weighting% 0.00	
Allocation to Members		Amount
Allocation to Members Clive Thomas Metcalf(METCLI00001P)	0.00	Amount 0.00

Calculation of daily member weighted balances

Clive Thomas Metcalf (METCLI00001P)

Member Balance

		Total Amount (Weighted)		256,409.81
15/06/2023	54160	Pensions Paid	(2,500.00)	(109.59)
05/05/2023	54160	Pensions Paid	(20,000.00)	(3,123.29)
16/01/2023	54160	Pensions Paid	(15,000.00)	(6,821.92)
12/12/2022	54160	Pensions Paid	(2,500.00)	(1,376.71)
01/07/2022	50010	Opening Balance	267,841.32	267,841.32

Clive Thomas Metcalf (METCLI00002A)

Member Balance					
01/07/2022	50010	Opening Balance	72,542.65	72,542.65	
		Total Amount (Weighted)		72,542.65	

Patricia Ann Metcalf (METPAT00001P)

Member Balance							
01/07/2022	50010	Opening Balance	712,033.31	712,033.31			
12/12/2022	54160	Pensions Paid	(2,500.00)	(1,376.71)			
16/01/2023	54160	Pensions Paid	(15,000.00)	(6,821.92)			
05/05/2023	54160	Pensions Paid	(20,000.00)	(3,123.29)			
15/06/2023	54160	Pensions Paid	(2,500.00)	(109.59)			
		Total Amount (Weighted)		700,601.80			

Patricia Ann Metcalf (METPAT00002A)

01/07/2022	50010	Opening Balance	74,669.67	74,669.67
28/07/2022	52420	Contributions	736.00	681.56
28/07/2022	53800	Contributions Tax	(110.40)	(102.23)
19/10/2022	52420	Contributions	1,439.76	1,005.86
19/10/2022	53800	Contributions Tax	(215.96)	(150.88)
13/01/2023	52420	Contributions	243.60	112.79

Member Balance

Calculation of daily member weighted balances

13/01/2023	53800	Contributions Tax	(36.54)	(16.92)
23/03/2023	52420	Contributions	274.45	75.19
23/03/2023	53800	Contributions Tax	(41.17)	(11.28)
28/04/2023	52420	Contributions	197.50	34.63
28/04/2023	53800	Contributions Tax	(29.63)	(5.20)
		Total Amount (Weighted)		76,293.19

Calculation of Net Capital Gains

Capital gains from Unsegregated Pool	0.00
Capital gains from Unsegregated Pool - Collectables	0.00
Capital Gain Adjustment from prior segments	0.00
Realised Notional gains	0.00
Carried forward losses from prior years	0.00
Current year capital losses from Unsegregated Pool	0.00
Current year capital losses from Unsegregated Pool - Collectables	0.00
Total CGT Discount Applied	0.00
Capital Gain /(Losses carried forward)	0.00
CGT allocated in prior segments	0.00
Allocations of Net Capital Gains to Pools	
Capital Gain Proportion - Unsegregated Pool (0/0)=100.00%	0.00

Foreign Tax Offset Calculations

Segment 01 July 2022 to 30 June 2023	
Claimable FTO - Unsegregated Pool	0.83
Claimable FTO	0.83
Total Claimable Foreign Credits for the Year	0.83
Foreign Tax Offset (Label C1)	0.83
Applied/Claimed FTO	0.83
Allocations of Foreign Tax Offset to Members	
Clive Thomas Metcalf(METCLI00001P) - 0.00 %	0.00
Clive Thomas Metcalf(METCLI00002A) - 48.74 %	0.40
Patricia Ann Metcalf(METPAT00001P) - 0.00 %	0.00
Patricia Ann Metcalf(METPAT00002A) - 51.26 %	0.43
Total Foreign Tax Offset Allocated to Members	0.83

The Metcalf Superannuation Fund **Trial Balance**

Credits	Debits	Units	Account Name	Code	st Year
\$	\$				
			Distributions Received	23800	
8,807.57		s Index Etf	Vanguard Australian Shar	23800/VAS.AX	(5,657.67)
			Dividends Received	23900	
9,240.00			Coles Group	23900/COL.AX	(8,540.00)
26,320.00			Wesfarmers Limited	23900/WES.AX	(23,800.00)
			Contributions	24200	
2,891.31		ricia Ann -	(Contributions) Metcalf, Pa	24200/METPAT00002A	(1,829.59)
121,281.60		of Investments	Changes in Market Values	24700	216,780.20
			Interest Received	25000	
71.72			NAB Term Deposit x5439	25000/METCALF_NABTE	(60.28)
172.27			NAB Term Deposit x3359	RMDEPO1 25000/METCALF_NABTE RMDEPOS	(165.35)
	3,190.00		Accountancy Fees		3,025.00
	449.90		Administration Costs	30200	446.60
	259.00		ATO Supervisory Levy	30400	259.00
	152.95		Bank Charges	31500	152.95
			Pensions Paid	41600	
	40,000.00	ive Thomas -	(Pensions Paid) Metcalf, C Pension (Pension)	41600/METCLI00001P	24,570.00
	40,000.00	tricia Ann -	(Pensions Paid) Metcalf, F Pension (Pension)	41600/METPAT00001P	66,430.00
15,657.71			Income Tax Expense	48500	(12,838.65)
	100,390.33	int	Profit/Loss Allocation Acco	49000	(258,772.21)
			Opening Balance	50010	
267,841.32		Clive Thomas -	(Opening Balance) Metcal Pension (Pension)	50010/METCLI00001P	(328,453.82)
72,542.65		Clive Thomas -	(Opening Balance) Metcal Accumulation	50010/METCLI00002A	(83,330.34)
712,033.31		Patricia Ann -	(Opening Balance) Metcal Pension (Pension)	50010/METPAT00001P	(889,911.85)
74,669.67		Patricia Ann -	(Opening Balance) Metcal Accumulation	50010/METPAT00002A	(84,163.15)
			Contributions	52420	
2,891.31		ricia Ann -	(Contributions) Metcalf, Pa	52420/METPAT00002A	(1,829.59)
			Share of Profit/(Loss)	53100	
41,506.72			(Share of Profit/(Loss)) Me Thomas - Pension (Pensio	53100/METCLI00001P	36,042.50
11,741.84			(Share of Profit/(Loss)) Me	53100/METCLI00002A	10,418.27
113,387.28		calf, Patricia Ann	Thomas - Accumulation (Share of Profit/(Loss)) Me - Pension (Pension)	53100/METPAT00001P	111,448.54
12,350.43		calf, Patricia Ann	(Share of Profit/(Loss)) Me	53100/METPAT00002A	10 671 14

The Metcalf Superannuation Fund Trial Balance

As at 30 June 2023

_ast Year	Code	Account Name	Units	Debits	Credits
				\$	\$
	53330	Income Tax			
369.42	53330/METCLI00002A	(Income Tax) Metcalf, Clive Thomas - Accumulation		513.50	
377.49	53330/METPAT00002A	(Income Tax) Metcalf, Patricia Ann - Accumulation		540.05	
	53800	Contributions Tax			
274.44	53800/METPAT00002A	(Contributions Tax) Metcalf, Patricia Ann - Accumulation		433.70	
	54160	Pensions Paid			
24,570.00	54160/METCLI00001P	(Pensions Paid) Metcalf, Clive Thomas - Pension (Pension)		40,000.00	
66,430.00	54160/METPAT00001P	(Pensions Paid) Metcalf, Patricia Ann - Pension (Pension)		40,000.00	
	60400	Bank Accounts			
88,720.85	60400/NAB455630789	NAB Everyday Account x0789		62,771.78	
	61800	Distributions Receivable			
(767.87)	61800/VAS.AX	Vanguard Australian Shares Index Etf		1,226.88	
	72400	Fixed Interest Securities (Australian)			
28,745.01	72400/METCALF_NABTE RMDEPO1	NAB Term Deposit x5439		28,816.73	
45,895.31	72400/METCALF_NABTE RMDEPOS	NAB Term Deposit x3359		46,067.58	
	77600	Shares in Listed Companies (Australian)			
249,340.00	77600/COL.AX	Coles Group	14,000.0000	257,880.00	
586,740.00	77600/WES.AX	Wesfarmers Limited	14,000.0000	690,760.00	
	78200	Units in Listed Unit Trusts (Australian)			
115,575.00	78200/VAS.AX	Vanguard Australian Shares Index Etf	1,380.0000	124,296.60	
12,838.65	85000	Income Tax Payable/Refundable		15,657.71	
				1,493,406.71	1,493,406.71
				1,400.71	1,400.71

Current Year Profit/(Loss): 84,732.62

Date	Description	Units	Debit	Credit	Balance \$
Distributions R	eceived (23800)				
Vanguard Aus	stralian Shares Index Etf (VAS.AX)				
01/07/2022	Amend VAS Distribution - FY21			767.87	767.87 CR
18/07/2022	Distribution - VAS (FY22)			2,980.15	3,748.02 CR
18/10/2022	Distribution - VAS			2,001.80	5,749.82 CR
18/01/2023	Distribution - VAS			1,034.63	6,784.45 CR
20/04/2023	Distribution - VAS			796.24	7,580.69 CR
30/06/2023	Distribution - VAS			1,226.88	8,807.57 CR
30/06/2023	VAS.AX - Vanguard Australian Shares Index Etf - Generate Tax Data - 30/06/2023				8,807.57 CR
	-		0.00	8,807.57	8,807.57 CR
Dividends Rece	eived (23900)				
Coles Group	(COL.AX)				
28/09/2022	Div - COL			4,200.00	4,200.00 CR
30/03/2023	Div - COL			5,040.00	9,240.00 CR
	-			9,240.00	9,240.00 CR
Wesfarmers L					
06/10/2022	Div - WES			14,000.00	14,000.00 CR
28/02/2023	Div - WES			12,320.00	26,320.00 CR
	-			26,320.00	26,320.00 CR
Contributions (- 24200)				
•		00024)			
	S) Metcalf, Patricia Ann - Accumulation (METPATO) Free Co. DA	<u>0002A)</u>		700.00	700.00 00
28/07/2022	Emp Co - PA			736.00	736.00 CR
40/40/0000				4 400 70	
19/10/2022	Emp Co - PA			1,439.76	,
13/01/2023	Emp Co - PA			243.60	2,419.36 CR
13/01/2023 23/03/2023	Emp Co - PA Emp Co - PA			243.60 274.45	2,175.76 CR 2,419.36 CR 2,693.81 CR
13/01/2023	Emp Co - PA			243.60 274.45 197.50	2,419.36 CR 2,693.81 CR 2,891.31 CR
13/01/2023 23/03/2023 28/04/2023	Emp Co - PA Emp Co - PA Emp Co - PA			243.60 274.45	2,419.36 CR 2,693.81 CR
13/01/2023 23/03/2023 28/04/2023 Changes in Mar	Emp Co - PA Emp Co - PA Emp Co - PA 			243.60 274.45 197.50	2,419.36 CR 2,693.81 CR 2,891.31 CR
13/01/2023 23/03/2023 28/04/2023 Changes in Mar	Emp Co - PA Emp Co - PA Emp Co - PA			243.60 274.45 197.50	2,419.36 CR 2,693.81 CR 2,891.31 CR
13/01/2023 23/03/2023 28/04/2023 Changes in Mar	Emp Co - PA Emp Co - PA Emp Co - PA 		6,440.00	243.60 274.45 197.50	2,419.36 CR 2,693.81 CR 2,891.31 CR
13/01/2023 23/03/2023 28/04/2023 <u>Changes in Mar</u> <u>Changes in M</u>	Emp Co - PA Emp Co - PA Emp Co - PA Emp Co - PA 		6,440.00	243.60 274.45 197.50	2,419.36 CR 2,693.81 CR 2,891.31 CR 2,891.31 CR
13/01/2023 23/03/2023 28/04/2023 Changes in Mar Changes in M 31/01/2023	Emp Co - PA Emp Co - PA Entry Co - PA Emp Co -		6,440.00	243.60 274.45 197.50 2,891.31	2,419.36 CR 2,693.81 CR 2,891.31 CR 2,891.31 CR 6,440.00 DR
13/01/2023 23/03/2023 28/04/2023 Changes in Mar Changes in M 31/01/2023 31/01/2023	Emp Co - PA Emp Co - PA Emp Co - PA Emp Co - PA Emp Co - PA <u>Emp Co - PA</u> <u>Emp Co - PA <u>Emp Co - PA</u> <u>Emp Co - PA</u> <u>Emp Co - PA <u>Emp Co - PA</u> <u>Emp Co - PA</u> <u>Emp Co - PA <u>Emp Co - PA</u></u></u></u></u></u></u></u>		6,440.00	243.60 274.45 197.50 2,891.31 105,840.00	2,419.36 CR 2,693.81 CR 2,891.31 CR 2,891.31 CR 6,440.00 DR 99,400.00 CR
13/01/2023 23/03/2023 28/04/2023 Changes in Mar Changes in M 31/01/2023 31/01/2023 31/01/2023	Emp Co - PA Emp Co - PA Entry Co - PA Entr		6,440.00	243.60 274.45 197.50 2,891.31 105,840.00 12,047.40	2,419.36 CR 2,693.81 CR 2,891.31 CR 2,891.31 CR 6,440.00 DR 99,400.00 CR 111,447.40 CR
13/01/2023 23/03/2023 28/04/2023 Changes in Mar Changes in M 31/01/2023 31/01/2023 31/01/2023 28/02/2023	Emp Co - PA Emp Co - PA Emp Co - PA Emp Co - PA Ket Values of Investments (24700) Iarket Values of Investments (24700) Revaluation - 30/01/2023 @ \$17.350000 (System Price) - 14,000.000000 Units on hand (COL.AX) Revaluation - 30/01/2023 @ \$49.470000 (System Price) - 14,000.000000 Units on hand (WES.AX) Revaluation - 30/01/2023 @ \$92.480000 (System Price) - 1,380.000000 Units on hand (VAS.AX) Revaluation - 27/02/2023 @ \$18.050000 (System Price) - 14,000.000000 Units on hand (COL.AX) Revaluation - 27/02/2023 @ \$48.540000 (System Price) - 14,000.000000 Units on hand (WES.AX) Revaluation - 27/02/2023 @ \$48.540000 (System Price) - 14,000.000000 Units on hand (WES.AX) Revaluation - 27/02/2023 @ \$48.540000 (System Price) - 14,000.000000 Units on hand (WES.AX) Revaluation - 27/02/2023 @ \$48.540000 (System Price) - 14,000.000000 Units on hand (WES.AX) Revaluation - 27/02/2023 @ \$48.540000 (System Price) - 14,000.000000 Units on hand (WES.AX) Revaluation - 27/02/2023 @ \$48.540000 (System Price) - 14,000.000000 Units on hand (WES.AX) Revaluation - 27/02/2023 @ \$48.540000 (System Price) - 14,000.000000 Units on hand (WES.AX) Revaluation - 27/02/2023 @ \$48.540000 (System Price) - 14,000.000000 Units on hand (WES.AX)			243.60 274.45 197.50 2,891.31 105,840.00 12,047.40	2,419.36 CR 2,693.81 CR 2,891.31 CR 2,891.31 CR 6,440.00 DR 99,400.00 CR 111,447.40 CR 121,247.40 CR
13/01/2023 23/03/2023 28/04/2023 Changes in Mar Changes in M 31/01/2023 31/01/2023 31/01/2023 28/02/2023 28/02/2023	Emp Co - PA Emp Co - PA Emp Co - PA Emp Co - PA Emp Co - PA 		13,020.00	243.60 274.45 197.50 2,891.31 105,840.00 12,047.40	2,419.36 CR 2,693.81 CR 2,891.31 CR 2,891.31 CR 6,440.00 DR 99,400.00 CR 111,447.40 CR 121,247.40 CR 108,227.40 CR

Transaction Date	Description	Units	Debit	Credit	Balance \$
	hand (VAS.AX)				
30/04/2023	Revaluation - 28/04/2023 @ \$18.200000 (System Price) - 14,000.000000 Units on hand (COL.AX)			2,100.00	122,674.00 CR
30/04/2023	Revaluation - 28/04/2023 @ \$51.970000 (System Price) - 14,000.000000 Units on hand			30,940.00	153,614.00 CR
30/04/2023	(WES.AX) Revaluation - 28/04/2023 @ \$90.880000 (System Price) - 1,380.000000 Units on hand			2,525.40	156,139.40 CR
31/05/2023	(VAS.AX) Revaluation - 30/05/2023 @ \$18.210000 (System Price) - 14,000.000000 Units on hand			140.00	156,279.40 CR
31/05/2023	(COL.AX) Revaluation - 30/05/2023 @ \$49.300000 (System Price) - 14,000.000000 Units on hand (WES.AX)		37,380.00		118,899.40 CR
31/05/2023	(WE3.AA) Revaluation - 30/05/2023 @ \$89.970000 (System Price) - 1,380.000000 Units on hand (VAS.AX)		1,255.80		117,643.60 CR
30/06/2023	(VOLAX) Revaluation - 29/06/2023 @ \$18.430000 (System Price) - 14,000.000000 Units on hand (COLAX)			3,080.00	120,723.60 CR
30/06/2023	Revaluation - 29/06/2023 @ \$49.090000 (System Price) - 14,000.000000 Units on hand (WES.AX)		2,940.00		117,783.60 CR
30/06/2023	Revaluation - 30/06/2023 @ \$18.420000 (Custom Firm) - 14,000.000000 Units on hand (COL.AX)		140.00		117,643.60 CR
30/06/2023	Revaluation - 30/06/2023 @ \$49.340000 (Custom Firm) - 14,000.000000 Units on hand (WES.AX)			3,500.00	121,143.60 CR
30/06/2023	Revaluation - 30/06/2023 @ \$90.070000 (System) - 1,380.000000 Units on hand (VAS.AX)			138.00	121,281.60 CR
			65,909.20	187,190.80	121,281.60 CR
nterest Receive	ed (25000)				
NAB Term De	posit x5439 (METCALF_NABTERMDEPO1)				
01/07/2022	Amend Term Deposit Closing Balance - FY22			11.44	11.44 CR
30/06/2023	Term Deposit Interest - FY23			60.28	71.72 CR
				71.72	71.72 CR
NAB Term De	posit x3359 (METCALF_NABTERMDEPOS)				
30/06/2023	Term Deposit Interest - FY23			172.27	172.27 CR
				172.27	172.27 CR
Accountancy Fe	ees (30100)				
Accountancy I	Fees (30100)				
13/02/2023	Accounting Fee - FY22		3,190.00		3,190.00 DR
			3,190.00		3,190.00 DR
Administration	<u></u>				
Administration	<u>a Costs (30200)</u>				
13/02/2023	Accounting Fee - FY22		176.00		176.00 DR
27/04/2023	ASIC Renewal Fees		273.90		449.90 DR
			449.90		449.90 DR
ATO Supervisor	ry Levy (30400)				
ATO Supervis	<u>ory Levy (30400)</u>				
28/02/2023	I/Tax - FY22		259.00		259.00 DR

Transaction Date	Description	Units	Debit	Credit	Balance \$
Bank Charges (<u>31500)</u>				
Bank Charges	<u>s (31500)</u>				
29/07/2022	Bank Fees		10.00		10.00 DR
31/08/2022	Bank Fees		10.00		20.00 DR
30/09/2022	Bank Fees		10.00		30.00 DR
31/10/2022	Bank Fees		10.00		40.00 DR
30/11/2022	Bank Fees		10.00		50.00 DR
30/12/2022	Bank Fees		10.00		60.00 DR
31/01/2023	Bank Fees		10.00		70.00 DR
13/02/2023	Accounting Fee - FY22		32.95		102.95 DR
28/02/2023	Bank Fees		10.00		112.95 DR
31/03/2023	Bank Fees		10.00		122.95 DR
28/04/2023	Bank Fees		10.00		132.95 DR
31/05/2023	Bank Fees		10.00		142.95 DR
30/06/2023	Bank Fees		10.00		152.95 DR
00,00,2020			152.95		152.95 DR
			102.00		102.00 Div
Pensions Paid (<u>41600)</u>				
<u>(Pensions Pai</u>	d) Metcalf, Clive Thomas - Pension (Pension) (METCLIC	<u>00001P)</u>			
12/12/2022	Pension - CT & PA		2,500.00		2,500.00 DR
16/01/2023	Pension - CT & PA		15,000.00		17,500.00 DR
05/05/2023	Pension - CT & PA		20,000.00		37,500.00 DR
15/06/2023	Pension - CT & PA		2,500.00		40,000.00 DR
			40,000.00		40,000.00 DR
<u>(Pensions Pai</u>	d) Metcalf, Patricia Ann - Pension (Pension) (METPATO	<u>0001P)</u>			
12/12/2022	Pension - CT & PA		2,500.00		2,500.00 DR
16/01/2023	Pension - CT & PA		15,000.00		17,500.00 DR
05/05/2023	Pension - CT & PA		20,000.00		37,500.00 DR
15/06/2023	Pension - CT & PA		2,500.00		40,000.00 DR
			40,000.00		40,000.00 DR
Income Tax Exp					
•	. ,				
	xpense (48500)				
30/06/2023 30/06/2023	Create Entries - Franking Credits Adjustment - 30/06/2023 Create Entries - Foreign Credits Adjustment -			17,144.13 0.83	17,144.13 CR 17,144.96 CR
30/00/2023	30/06/2023			0.00	17,144.50 01
30/06/2023	Create Entries - Income Tax Expense - 30/06/2023		1,487.25		15,657.71 CR
			1,487.25	17,144.96	15,657.71 CR
Profit/Loss Allo	cation Account (49000)				
Profit/Loss All	ocation Account (49000)				
28/07/2022	System Member Journals		625.60		625.60 DR
19/10/2022	System Member Journals		1,223.80		1,849.40 DR
12/12/2022	System Member Journals			2,500.00	650.60 CR
12/12/2022	System Member Journals			2,500.00	3,150.60 CR
13/01/2023	System Member Journals		207.06		2,943.54 CR
16/01/2023	System Member Journals			15,000.00	17,943.54 CR
10/01/2020					

As at 30 June 2023

Balanc	Credit	Debit	Units	Description	Transaction Date
6,463.64		26,479.90		Profit/Loss Allocation - 31/01/2023	31/01/2023
63,937.69		70,401.33		Profit/Loss Allocation - 31/01/2023	31/01/2023
71,114.90		7,177.21		Profit/Loss Allocation - 31/01/2023	31/01/2023
78,503.86		7,388.96		Profit/Loss Allocation - 31/01/2023	31/01/2023
76,768.24	1,735.62			Profit/Loss Allocation - 28/02/2023	28/02/2023
72,153.80	4,614.44			Profit/Loss Allocation - 28/02/2023	28/02/2023
71,683.37	470.43			Profit/Loss Allocation - 28/02/2023	28/02/2023
71,199.06	484.31			Profit/Loss Allocation - 28/02/2023	28/02/2023
71,432.34		233.28		System Member Journals	23/03/2023
75,336.44		3,904.10		Profit/Loss Allocation - 31/03/2023	31/03/2023
85,716.14		10,379.70		Profit/Loss Allocation - 31/03/2023	31/03/2023
86,774.33		1,058.19		Profit/Loss Allocation - 31/03/2023	31/03/2023
87,863.74		1,089.41		Profit/Loss Allocation - 31/03/2023	31/03/2023
88,031.61		167.87		System Member Journals	28/04/2023
96,481.95		8,450.34		Profit/Loss Allocation - 30/04/2023	30/04/2023
118,948.62		22,466.67		Profit/Loss Allocation - 30/04/2023	30/04/2023
121,239.03		2,290.41		Profit/Loss Allocation - 30/04/2023	30/04/2023
123,597.01		2,357.98		Profit/Loss Allocation - 30/04/2023	30/04/2023
103,597.01	20,000.00			System Member Journals	05/05/2023
83,597.01	20,000.00			System Member Journals	05/05/2023
74,450.41	9,146.60			Profit/Loss Allocation - 31/05/2023	31/05/2023
50,132.61	24,317.80			Profit/Loss Allocation - 31/05/2023	31/05/2023
47,653.48	2,479.13			Profit/Loss Allocation - 31/05/2023	31/05/2023
45,101.21	2,552.27			Profit/Loss Allocation - 31/05/2023	31/05/2023
42,601.21	2,500.00			System Member Journals	15/06/2023
40,101.21	2,500.00			System Member Journals	15/06/2023
40,134.47		33.26		Profit/Loss Allocation - 30/06/2023	30/06/2023
40,222.92		88.45		Profit/Loss Allocation - 30/06/2023	30/06/2023
40,231.93		9.01		Profit/Loss Allocation - 30/06/2023	30/06/2023
40,241.21		9.28		Profit/Loss Allocation - 30/06/2023	30/06/2023
53,762.55		13,521.34		Create Entries - Profit/Loss Allocation - 30/06/2023	30/06/2023
57,919.13		4,156.58		Create Entries - Profit/Loss Allocation - 30/06/2023	30/06/2023
96,902.50		38,983.37		Create Entries - Profit/Loss Allocation - 30/06/2023	30/06/2023
101,443.88		4,541.38		Create Entries - Profit/Loss Allocation - 30/06/2023	30/06/2023
100,930.38	513.50			Create Entries - Income Tax Expense Allocation - 30/06/2023	30/06/2023
100,390.33	540.05			Create Entries - Income Tax Expense Allocation - 30/06/2023	30/06/2023
100,390.33	126,854.15	227,244.48			

Opening Balance (50010)

(Opening Balance) Metcalf, Clive Thomas - Pension (Pension) (METCLI00001P)

01/07/2022	Opening Balance		328,453.82 CR
01/07/2022	Close Period Journal	60,612.50	267,841.32 CR
		60,612.50	267,841.32 CR

(Opening Balance) Metcalf, Clive Thomas - Accumulation (METCLI00002A)

01/07/2022 Opening Balance

Date	Description	Units De	bit Credit	Balance
01/07/2022	Close Period Journal	10,787	69	72,542.65 C
30/06/2023	Create Entries - Member preservation component transfer at age 65			72,542.65 C
		10,787.	69	72,542.65 C
(Opening Bala	ance) Metcalf, Patricia Ann - Pension (Pension) (ME	<u> [PAT00001P]</u>		
01/07/2022	Opening Balance			889,911.85 C
01/07/2022	Close Period Journal	177,878	54	712,033.31 C
		177,878.	54	712,033.31 C
(Opening Bala	nce) Metcalf, Patricia Ann - Accumulation (METPA)	<u>00002A)</u>		
01/07/2022	Opening Balance			84,163.15 C
01/07/2022	Close Period Journal	9,493	48	74,669.67 C
30/06/2023	Create Entries - Member preservation component transfer at age 65			74,669.67 C
		9,493	48	74,669.67 C
ontributions (5 <u>2420)</u>			
(Contributions) Metcalf, Patricia Ann - Accumulation (METPAT000	<u>02A)</u>		
01/07/2022	Opening Balance			1,829.59 C
01/07/2022	Close Period Journal	1,829	59	0.00 D
28/07/2022	System Member Journals		736.00	736.00 C
19/10/2022	System Member Journals		1,439.76	2,175.76 C
13/01/2023	System Member Journals		243.60	2,419.36 C
	System Member Journals		274.45	2,693.81 C
23/03/2023	System Member Journals			,
23/03/2023 28/04/2023	System Member Journals		197.50	
		1,829.		2,891.31 C 2,891.31 C
28/04/2023		1,829.		2,891.31 C
28/04/2023 hare of Profit/	System Member Journals			2,891.31 C
28/04/2023 hare of Profit/	System Member Journals			2,891.31 C 2,891.31 C
28/04/2023 hare of Profit/((Share of Prof	System Member Journals Loss) (53100) it/(Loss)) Metcalf, Clive Thomas - Pension (Pension			2,891.31 C 2,891.31 C 36,042.50 D
28/04/2023 hare of Profit/((Share of Prof 01/07/2022	System Member Journals Loss) (53100) it/(Loss)) Metcalf, Clive Thomas - Pension (Pension Opening Balance		59 2,891.31	2,891.31 C 2,891.31 C 36,042.50 D 0.00 D
28/04/2023 are of Profit/(<u>(Share of Prof</u> 01/07/2022 01/07/2022	System Member Journals Loss) (53100) it/(Loss)) Metcalf, Clive Thomas - Pension (Pension Opening Balance Close Period Journal		59 2,891.31 36,042.50 26,479.90	2,891.31 C 2,891.31 C 36,042.50 D 0.00 D 26,479.90 C
28/04/2023 are of Profit/((Share of Profit/) 01/07/2022 01/07/2022 31/01/2023	System Member Journals Loss) (53100) it/(Loss)) Metcalf, Clive Thomas - Pension (Pension Opening Balance Close Period Journal Profit/Loss Allocation - 31/01/2023	(METCLI00001P)	59 2,891.31 36,042.50 26,479.90	2,891.31 C 2,891.31 C 36,042.50 D 0.00 D 26,479.90 C 24,744.28 C
28/04/2023 are of Profit/((Share of Prof 01/07/2022 01/07/2022 31/01/2023 28/02/2023	System Member Journals Loss) (53100) it/(Loss)) Metcalf, Clive Thomas - Pension (Pension Opening Balance Close Period Journal Profit/Loss Allocation - 31/01/2023 Profit/Loss Allocation - 28/02/2023	(METCLI00001P)	59 2,891.31 36,042.50 26,479.90 62	2,891.31 C 2,891.31 C 36,042.50 D 0.00 D 26,479.90 C 24,744.28 C 28,648.38 C
28/04/2023 are of Profit/((Share of Prof 01/07/2022 01/07/2022 31/01/2023 28/02/2023 31/03/2023	System Member Journals Loss) (53100) it/(Loss)) Metcalf, Clive Thomas - Pension (Pension Opening Balance Close Period Journal Profit/Loss Allocation - 31/01/2023 Profit/Loss Allocation - 28/02/2023 Profit/Loss Allocation - 31/03/2023	(METCLI00001P)	59 2,891.31 36,042.50 26,479.90 62 3,904.10 8,450.34	2,891.31 C 2,891.31 C 36,042.50 D 0.00 D 26,479.90 C 24,744.28 C 28,648.38 C 37,098.72 C
28/04/2023 are of Profit/((Share of Profit) 01/07/2022 01/07/2022 31/01/2023 28/02/2023 31/03/2023 30/04/2023	System Member Journals Loss) (53100) it/(Loss)) Metcalf, Clive Thomas - Pension (Pension Opening Balance Close Period Journal Profit/Loss Allocation - 31/01/2023 Profit/Loss Allocation - 28/02/2023 Profit/Loss Allocation - 31/03/2023 Profit/Loss Allocation - 30/04/2023	(<u>METCLI00001P)</u> 1,735	59 2,891.31 36,042.50 26,479.90 62 3,904.10 8,450.34	2,891.31 C 2,891.31 C 36,042.50 D 0.00 D 26,479.90 C 24,744.28 C 28,648.38 C 37,098.72 C 27,952.12 C
28/04/2023 are of Profit/((Share of Prof 01/07/2022 01/07/2022 31/01/2023 28/02/2023 31/03/2023 30/04/2023 31/05/2023	System Member Journals Loss) (53100) it/(Loss)) Metcalf, Clive Thomas - Pension (Pension Opening Balance Close Period Journal Profit/Loss Allocation - 31/01/2023 Profit/Loss Allocation - 28/02/2023 Profit/Loss Allocation - 31/03/2023 Profit/Loss Allocation - 30/04/2023 Profit/Loss Allocation - 31/05/2023 Profit/Loss Allocation - 30/06/2023 Create Entries - Profit/Loss Allocation -	(<u>METCLI00001P)</u> 1,735	59 2,891.31 36,042.50 26,479.90 62 3,904.10 8,450.34 60	2,891.31 C 2,891.31 C 36,042.50 D 0.00 D 26,479.90 C 24,744.28 C 28,648.38 C 37,098.72 C 27,952.12 C 27,985.38 C
28/04/2023 are of Profit/((Share of Profit/) 01/07/2022 01/07/2022 31/01/2023 28/02/2023 31/03/2023 30/04/2023 31/05/2023 30/06/2023	System Member Journals Loss) (53100) it/(Loss)) Metcalf, Clive Thomas - Pension (Pension Opening Balance Close Period Journal Profit/Loss Allocation - 31/01/2023 Profit/Loss Allocation - 28/02/2023 Profit/Loss Allocation - 31/03/2023 Profit/Loss Allocation - 30/04/2023 Profit/Loss Allocation - 31/05/2023 Profit/Loss Allocation - 30/06/2023	(<u>METCLI00001P)</u> 1,735	59 2,891.31 36,042.50 26,479.90 62 3,904.10 8,450.34 60 33.26 13,521.34	2,891.31 C 2,891.31 C 36,042.50 D 0.00 D 26,479.90 C 24,744.28 C 28,648.38 C 37,098.72 C 27,952.12 C 27,952.12 C 27,985.38 C 41,506.72 C
28/04/2023 hare of Profit/((Share of Profit/) 01/07/2022 01/07/2022 31/01/2023 28/02/2023 30/04/2023 30/04/2023 30/06/2023 30/06/2023	System Member Journals Loss) (53100) it/(Loss)) Metcalf, Clive Thomas - Pension (Pension Opening Balance Close Period Journal Profit/Loss Allocation - 31/01/2023 Profit/Loss Allocation - 28/02/2023 Profit/Loss Allocation - 31/03/2023 Profit/Loss Allocation - 30/04/2023 Profit/Loss Allocation - 31/05/2023 Profit/Loss Allocation - 30/06/2023 Create Entries - Profit/Loss Allocation -	(METCLI00001P) 1,735 9,146 10,882	59 2,891.31 36,042.50 26,479.90 62 3,904.10 8,450.34 60 33.26 13,521.34	2,891.31 C 2,891.31 C 36,042.50 D 0.00 D 26,479.90 C 24,744.28 C 28,648.38 C 37,098.72 C 27,952.12 C 27,952.12 C 27,985.38 C 41,506.72 C
28/04/2023 hare of Profit/((Share of Profit/) 01/07/2022 01/07/2022 31/01/2023 28/02/2023 30/04/2023 30/04/2023 30/06/2023 30/06/2023	System Member Journals	(METCLI00001P) 1,735 9,146 10,882	59 2,891.31 36,042.50 26,479.90 62 3,904.10 8,450.34 60 33.26 13,521.34	2,891.31 C 2,891.31 C 36,042.50 D 0.00 D 26,479.90 C 24,744.28 C 28,648.38 C 37,098.72 C 27,985.38 C 41,506.72 C 41,506.72 C
28/04/2023 are of Profit/((Share of Profit/ 01/07/2022 01/07/2022 31/01/2023 28/02/2023 31/03/2023 30/04/2023 30/06/2023 30/06/2023 (Share of Prof	System Member Journals	(METCLI00001P) 1,735 9,146 10,882	59 2,891.31 36,042.50 26,479.90 62 3,904.10 8,450.34 60 33.26 13,521.34	2,891.31 C 2,891.31 C 36,042.50 D 0.00 D 26,479.90 C 24,744.28 C 28,648.38 C 37,098.72 C 27,985.38 C 41,506.72 C 41,506.72 C 10,418.27 D
28/04/2023 are of Profit/((Share of Prof 01/07/2022 01/07/2022 31/01/2023 28/02/2023 30/04/2023 30/04/2023 30/06/2023 30/06/2023 30/06/2023 (Share of Prof 01/07/2022	System Member Journals	(METCLI00001P) 1,735 9,146 10,882	59 2,891.31 36,042.50 26,479.90 62 3,904.10 8,450.34 60 33.26 13,521.34 22 88,431.44	2,891.31 C 2,891.31 C 36,042.50 D 0.00 D 26,479.90 C 24,744.28 C 28,648.38 C 37,098.72 C 27,952.12 C 27,952.12 C 27,985.38 C 41,506.72 C 41,506.72 C 10,418.27 D 0.00 D
28/04/2023 hare of Profit/((Share of Prof 01/07/2022 01/07/2022 31/01/2023 31/03/2023 30/04/2023 30/06/2023 30/06/2023 30/06/2023 (Share of Prof 01/07/2022 01/07/2022	System Member Journals	(METCLI00001P) 1,735 9,146 10,882	59 2,891.31 36,042.50 26,479.90 62 3,904.10 8,450.34 60 33.26 13,521.34 22 88,431.44 10,418.27 7,177.21	2,891.31 C 2,891.31 C 36,042.50 D 0.00 D 26,479.90 C 24,744.28 C 28,648.38 C 37,098.72 C 27,952.12 C 27,985.38 C 41,506.72 C 10,418.27 D 0.00 D 7,177.21 C
28/04/2023 are of Profit/((Share of Prof 01/07/2022 01/07/2022 31/01/2023 28/02/2023 30/04/2023 30/04/2023 30/06/2023 30/06/2023 30/06/2023 (Share of Prof 01/07/2022 01/07/2022 31/01/2023	System Member Journals	(METCLI00001P) 1,735 9,146 10,882 TCLI00002A)	59 2,891.31 36,042.50 26,479.90 62 3,904.10 8,450.34 60 33.26 13,521.34 22 88,431.44 10,418.27 7,177.21	2,891.31 C 2,891.31 C 2,891.31 C 36,042.50 D 0.00 D 26,479.90 C 24,744.28 C 28,648.38 C 37,098.72 C 27,952.12 C 27,985.38 C 41,506.72 C 10,418.27 D 0.00 D 7,177.21 C 6,706.78 C
28/04/2023 hare of Profit/((Share of Profit/(01/07/2022 01/07/2022 31/01/2023 28/02/2023 30/04/2023 30/06/2023 30/06/2023 30/06/2023 (Share of Prof 01/07/2022 01/07/2022 31/01/2023 28/02/2023	System Member Journals	(METCLI00001P) 1,735 9,146 10,882 TCLI00002A)	59 2,891.31 36,042.50 26,479.90 62 3,904.10 8,450.34 60 33.26 13,521.34 22 88,431.44 10,418.27 7,177.21 43 3	2,891.31 C 2,891.31 C 2,891.31 C 36,042.50 D 0.00 D 26,479.90 C 24,744.28 C 28,648.38 C 37,098.72 C 27,952.12 C 27,952.12 C 27,985.38 C 41,506.72 C 41,506.72 C 10,418.27 D 0.00 D 7,177.21 C 6,706.78 C 7,764.97 C
28/04/2023 hare of Profit/((Share of Profit/((Share of Profit/) 01/07/2022 01/07/2022 31/01/2023 30/04/2023 30/06/2023 30/06/2023 30/06/2023 30/06/2023 30/06/2023 30/06/2023 30/06/2023 31/07/2022 31/01/2022 31/01/2023 28/02/2023 31/03/2023	System Member Journals Loss) (53100) it/(Loss)) Metcalf, Clive Thomas - Pension (Pension Opening Balance Close Period Journal Profit/Loss Allocation - 31/01/2023 Profit/Loss Allocation - 28/02/2023 Profit/Loss Allocation - 30/04/2023 Profit/Loss Allocation - 30/06/2023 Create Entries - Profit/Loss Allocation - 30/06/2023 Lit/(Loss)) Metcalf, Clive Thomas - Accumulation (ME Opening Balance Close Period Journal Profit/Loss Allocation - 31/01/2023 Profit/Loss Allocation - 31/03/2023	(METCLI00001P) 1,735 9,146 10,882 TCLI00002A)	59 2,891.31 36,042.50 26,479.90 62 3,904.10 8,450.34 60 33.26 13,521.34 22 88,431.44 10,418.27 7,177.21 43 1,058.19 2,290.41	2,891.31 C 2,891.31 C 2,891.31 C 36,042.50 D 0.00 D 26,479.90 C 24,744.28 C 28,648.38 C 37,098.72 C 27,985.38 C 41,506.72 C 41,506.72 C 10,418.27 D 0.00 D 7,177.21 C 6,706.78 C 7,764.97 C 10,055.38 C
28/04/2023 are of Profit/((Share of Prof 01/07/2022 01/07/2022 31/01/2023 28/02/2023 30/04/2023 30/06/2023 30/06/2023 30/06/2023 30/06/2023 30/06/2023 30/06/2023 31/01/2022 31/01/2022 31/01/2023 30/04/2023 30/04/2023	System Member Journals Loss) (53100) it/(Loss)) Metcalf, Clive Thomas - Pension (Pension Opening Balance Close Period Journal Profit/Loss Allocation - 31/01/2023 Profit/Loss Allocation - 31/03/2023 Profit/Loss Allocation - 30/04/2023 Profit/Loss Allocation - 30/06/2023 Create Entries - Profit/Loss Allocation - 30/06/2023 Create Entries - Profit/Loss Allocation - 30/06/2023 it/(Loss)) Metcalf, Clive Thomas - Accumulation (ME Opening Balance Close Period Journal Profit/Loss Allocation - 31/01/2023 Profit/Loss Allocation - 31/03/2023 Profit/Loss Allocation - 30/04/2023	(METCLI00001P) 1,735 9,146 10,882 TCLI00002A) 470.	59 2,891.31 36,042.50 26,479.90 62 3,904.10 8,450.34 60 33.26 13,521.34 22 88,431.44 10,418.27 7,177.21 43 1,058.19 2,290.41	2,891.31 C

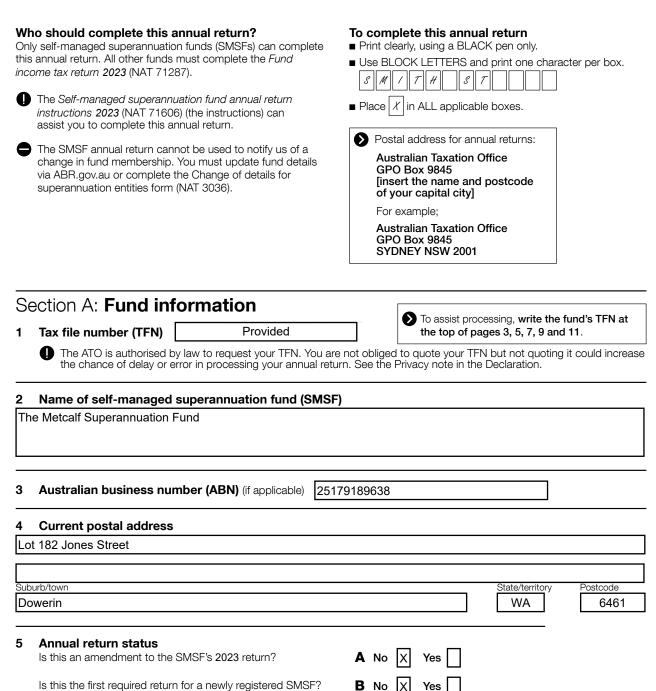
Date	Description	Units	Debit	Credit	Balance
			2,949.56	25,109.67	11,741.84 C
(Share of Prot	it/(Loss)) Metcalf, Patricia Ann - Pension (Pension) (<u>METPAT00001P)</u>			
01/07/2022	Opening Balance				111,448.54 D
01/07/2022	Close Period Journal			111,448.54	0.00 D
31/01/2023	Profit/Loss Allocation - 31/01/2023			70,401.33	70,401.33 C
28/02/2023	Profit/Loss Allocation - 28/02/2023		4,614.44		65,786.89 C
31/03/2023	Profit/Loss Allocation - 31/03/2023			10,379.70	76,166.59 C
30/04/2023	Profit/Loss Allocation - 30/04/2023			22,466.67	98,633.26 C
31/05/2023	Profit/Loss Allocation - 31/05/2023		24,317.80		74,315.46 C
30/06/2023	Profit/Loss Allocation - 30/06/2023			88.45	74,403.91 C
30/06/2023	Create Entries - Profit/Loss Allocation -			38,983.37	113,387.28 C
	30/06/2023		28,932.24	253,768.06	113,387.28 C
(Share of Pro	 it/(Loss)) Metcalf, Patricia Ann - Accumulation (MET	PAT00002A)			
01/07/2022	Opening Balance				10,671.14 D
01/07/2022	Close Period Journal			10,671.14	0.00 D
31/01/2023	Profit/Loss Allocation - 31/01/2023			7,388.96	7,388.96 C
28/02/2023	Profit/Loss Allocation - 28/02/2023		484.31		6,904.65 C
31/03/2023	Profit/Loss Allocation - 31/03/2023			1,089.41	7,994.06 C
30/04/2023	Profit/Loss Allocation - 30/04/2023			2,357.98	10,352.04 C
31/05/2023	Profit/Loss Allocation - 31/05/2023		2,552.27		7,799.77 C
30/06/2023	Profit/Loss Allocation - 30/06/2023			9.28	7,809.05 C
30/06/2023	Create Entries - Profit/Loss Allocation -			4,541.38	12,350.43 C
	30/06/2023		3,036.58	26,058.15	12,350.43 C
ncome Tax (53	<u> </u>				· ·
		1241			
(Income Tax)	Metcalf, Clive Thomas - Accumulation (METCLI0000	JZA)			
	Metcalf, Clive Thomas - Accumulation (METCLI0000 Opening Balance	<u>12K)</u>			369.42 D
01/07/2022	Opening Balance	<u>12R)</u>		369.42	
01/07/2022 01/07/2022	Opening Balance Close Period Journal	<u>128)</u>	513 50	369.42	0.00 D
01/07/2022	Opening Balance	<u>124)</u>	513.50		0.00 D 513.50 D
01/07/2022 01/07/2022 30/06/2023	Opening Balance Close Period Journal Create Entries - Income Tax Expense Allocation - 30/06/2023		513.50 513.50	369.42 369.42	0.00 D 513.50 D
01/07/2022 01/07/2022 30/06/2023 (Income Tax)	Opening Balance Close Period Journal Create Entries - Income Tax Expense Allocation - 30/06/2023 Metcalf, Patricia Ann - Accumulation (METPAT0000				0.00 D 513.50 D 513.50 D
01/07/2022 01/07/2022 30/06/2023 (Income Tax) 01/07/2022	Opening Balance Close Period Journal Create Entries - Income Tax Expense Allocation - 30/06/2023 			369.42	369.42 D 0.00 D 513.50 D 513.50 D 377.49 D
01/07/2022 01/07/2022 30/06/2023 (Income Tax) 01/07/2022 01/07/2022	Opening Balance Close Period Journal Create Entries - Income Tax Expense Allocation - 30/06/2023 <u>— Metcalf, Patricia Ann - Accumulation (METPAT0000</u> Opening Balance Close Period Journal		513.50		0.00 D 513.50 D 513.50 D 377.49 D 0.00 D
01/07/2022 01/07/2022 30/06/2023 (Income Tax) 01/07/2022	Opening Balance Close Period Journal Create Entries - Income Tax Expense Allocation - 30/06/2023 <u>Metcalf, Patricia Ann - Accumulation (METPAT0000</u>) Opening Balance Close Period Journal Create Entries - Income Tax Expense			369.42	0.00 D 513.50 D 513.50 D 377.49 D 0.00 D
01/07/2022 01/07/2022 30/06/2023 (Income Tax) 01/07/2022 01/07/2022	Opening Balance Close Period Journal Create Entries - Income Tax Expense Allocation - 30/06/2023 <u>— Metcalf, Patricia Ann - Accumulation (METPAT0000</u> Opening Balance Close Period Journal		513.50	369.42	0.00 D 513.50 D 513.50 D 377.49 D 0.00 D 540.05 D
01/07/2022 01/07/2022 30/06/2023 (Income Tax) 01/07/2022 01/07/2022	Opening Balance Close Period Journal Create Entries - Income Tax Expense Allocation - 30/06/2023 Metcalf, Patricia Ann - Accumulation (METPAT0000) Opening Balance Close Period Journal Create Entries - Income Tax Expense Allocation - 30/06/2023		513.50 540.05	369.42 377.49	0.00 D 513.50 D 513.50 D
01/07/2022 01/07/2022 30/06/2023 (Income Tax) 01/07/2022 01/07/2022 30/06/2023	Opening Balance Close Period Journal Create Entries - Income Tax Expense Allocation - 30/06/2023 Metcalf, Patricia Ann - Accumulation (METPAT0000) Opening Balance Close Period Journal Create Entries - Income Tax Expense Allocation - 30/06/2023	<u>2A)</u>	513.50 540.05	369.42 377.49	0.00 D 513.50 D 513.50 D 377.49 D 0.00 D 540.05 D
01/07/2022 01/07/2022 30/06/2023 (Income Tax) 01/07/2022 01/07/2022 30/06/2023	Opening Balance Close Period Journal Create Entries - Income Tax Expense Allocation - 30/06/2023 Metcalf, Patricia Ann - Accumulation (METPAT0000) Opening Balance Close Period Journal Create Entries - Income Tax Expense Allocation - 30/06/2023 Tax (53800)	<u>2A)</u>	513.50 540.05	369.42 377.49	0.00 D 513.50 D 377.49 D 0.00 D 540.05 D 540.05 D
01/07/2022 01/07/2022 30/06/2023 (Income Tax) 01/07/2022 01/07/2022 30/06/2023 ontributions T (Contributions	Opening Balance Close Period Journal Create Entries - Income Tax Expense Allocation - 30/06/2023 Metcalf, Patricia Ann - Accumulation (METPAT0000) Opening Balance Close Period Journal Create Entries - Income Tax Expense Allocation - 30/06/2023 fax (53800) Tax) Metcalf, Patricia Ann - Accumulation (METPAT	<u>2A)</u>	513.50 540.05	369.42 377.49	0.00 D 513.50 D 513.50 D 377.49 D 0.00 D 540.05 D 540.05 D
01/07/2022 01/07/2022 30/06/2023 (Income Tax) 01/07/2022 01/07/2022 30/06/2023 ontributions T (Contributions 01/07/2022	Opening Balance Close Period Journal Create Entries - Income Tax Expense Allocation - 30/06/2023 <u>Metcalf, Patricia Ann - Accumulation (METPAT0000</u> Opening Balance Close Period Journal Create Entries - Income Tax Expense Allocation - 30/06/2023 <u>Cax (53800)</u> Tax) Metcalf, Patricia Ann - Accumulation (METPAT Opening Balance	<u>2A)</u>	513.50 540.05	369.42 377.49 377.49	0.00 D 513.50 D 513.50 D 377.49 D 0.00 D 540.05 D
01/07/2022 01/07/2022 30/06/2023 (Income Tax) 01/07/2022 01/07/2022 30/06/2023 ontributions T (Contributions T (Contributions 1 01/07/2022 01/07/2022	Opening Balance Close Period Journal Create Entries - Income Tax Expense Allocation - 30/06/2023 <u>Metcalf, Patricia Ann - Accumulation (METPAT0000</u>) Opening Balance Close Period Journal Create Entries - Income Tax Expense Allocation - 30/06/2023 <u>Stax (53800)</u> Stax (53800) Stax Metcalf, Patricia Ann - Accumulation (METPAT) Opening Balance Close Period Journal	<u>2A)</u>	513.50 540.05 540.05	369.42 377.49 377.49	0.00 D 513.50 D 313.50 D 377.49 D 0.00 D 540.05 D 540.05 D 274.44 D 0.00 D
01/07/2022 01/07/2022 30/06/2023 (Income Tax) 01/07/2022 01/07/2022 30/06/2023 contributions T (Contributions 01/07/2022 01/07/2022 28/07/2022	Opening Balance Close Period Journal Create Entries - Income Tax Expense Allocation - 30/06/2023 <u>Metcalf, Patricia Ann - Accumulation (METPAT0000</u>) Opening Balance Close Period Journal Create Entries - Income Tax Expense Allocation - 30/06/2023 <u>Stax (53800)</u> Tax) Metcalf, Patricia Ann - Accumulation (METPAT Opening Balance Close Period Journal System Member Journals	<u>2A)</u>	513.50 540.05 540.05 110.40	369.42 377.49 377.49	0.00 D 513.50 D 313.50 D 377.49 D 0.00 D 540.05 D 540.05 D 274.44 D 0.00 D 110.40 D 326.36 D
01/07/2022 01/07/2022 30/06/2023 (Income Tax) 01/07/2022 01/07/2022 30/06/2023 contributions T (Contributions T (Contributions 01/07/2022 01/07/2022 28/07/2022 19/10/2022	Opening Balance Close Period Journal Create Entries - Income Tax Expense Allocation - 30/06/2023 <u>Metcalf, Patricia Ann - Accumulation (METPAT0000</u> Opening Balance Close Period Journal Create Entries - Income Tax Expense Allocation - 30/06/2023 <u>Allocation - 30/06/2023</u> <u>Close Period Journal</u> Create Entries - Accumulation (METPAT Opening Balance Close Period Journal System Member Journals System Member Journals	<u>2A)</u>	513.50 540.05 540.05 110.40 215.96	369.42 377.49 377.49	0.00 D 513.50 D 313.50 D 377.49 D 0.00 D 540.05 D 540.05 D 274.44 D 0.00 D 110.40 D 326.36 D 362.90 D
01/07/2022 01/07/2022 30/06/2023 (Income Tax) 01/07/2022 01/07/2022 30/06/2023 ontributions T (Contributions T (Contributions T (Contributions T 01/07/2022 01/07/2022 28/07/2022 19/10/2022 13/01/2023	Opening Balance Close Period Journal Create Entries - Income Tax Expense Allocation - 30/06/2023 Metcalf, Patricia Ann - Accumulation (METPAT0000) Opening Balance Close Period Journal Create Entries - Income Tax Expense Allocation - 30/06/2023 Tax (53800) Tax (53800) Tax) Metcalf, Patricia Ann - Accumulation (METPAT) Opening Balance Close Period Journal System Member Journals System Member Journals System Member Journals	<u>2A)</u>	513.50 540.05 540.05 110.40 215.96 36.54	369.42 377.49 377.49	0.00 D 513.50 D 377.49 D 0.00 D 540.05 D 540.05 D 274.44 D 0.00 D 110.40 D

01/07/2022 Close Period Journal 24,570.00 0.00 1 12/12/2022 System Member Journals 2,500.00 17,500.00 17,500.00 17,500.00 15,000,00 17,500.00 17,500.00 17,500.00 17,500.00 17,500.00 15,000,00 17,500.00 15,000,00 17,500.00 17,500.00 17,500.00 17,500.00 10,000.00 17,500.00 14,000.00 17,500.00 14,000.00 12,500.00 14,000.00 12,500.00 14,000.00 12,500.00 14,000.00 12,500.00	Transaction Date	Description	Units	Debit	Credit	Balance
01107/2022 Opening Balance 24,570,00 0.00 01107/2022 Close Peniod Journal 2,4570,00 0.00 12/12/2022 System Member Journals 2,500,00 17,500,00 0.00 15/01/2023 System Member Journals 2,000,00 24,570,00 40,000,00 24,570,00 40,000,00 15/06/2023 System Member Journals 2,000,00 24,570,00 40,000,00 24,570,00 40,000,00 24,570,00 40,000,00 10,00 0.00 <t< td=""><td>Pensions Paid (</td><td>54160)</td><td></td><td></td><td></td><td></td></t<>	Pensions Paid (54160)				
0107/2022 Close Period Journals 2,4570.00 0,000 12/12/2022 System Member Journals 1,5000.00 2,5000.00 3,7500.00 05/05/2023 System Member Journals 2,0000.00 24,570.00 24,000.00 24,000.00 0 0,000.00 0	(Pensions Pai	d) Metcalf, Clive Thomas - Pension (Pension) (N	<u>/ETCLI00001P)</u>			
12/12/2022 System Member Journals 2,600.00 77,600.00 77,600.00 77,600.00 73,600.00 73,600.00 73,600.00 74,000.00	01/07/2022	Opening Balance				24,570.00 DF
1601/2023 System Member Journals 15,000,00 17,500,00 16/06/2023 System Member Journals 2,000,00 40,000,00 24,570,00 40,000,00 16/06/2023 System Member Journals 2,500,00 40,000,00 24,570,00 40,000,00 (Pensions Paid) Metcall, Patricia Ann - Pension (Pension) (METPAT00001P) 66,430,00 66,430,00 2,500,00 10/07/2022 Cises Period Journal 26,00,00 37,500,00 2,500,00 2,500,00 2,500,00 66,430,00 40,000,00 66,430,00 40,000,00 66,430,00 40,000,00 10,502,223 System Member Journals 2,000,00 37,5500,00 10,502,223 System Member Journals 2,000,00 37,5500,00 10,502,223 System Member Journals 2,000,00 66,430,00 40,000,00 10,502,223 System Member Journals 10,00 2,4570,00 10,00 2,4570,00 10,00 2,4570,00 10,00 10,00 10,00 10,00 10,00 10,00 10,00 10,00 10,00 10,00 10,00 10,00 10,00 10,00 10,00	01/07/2022	Close Period Journal			24,570.00	0.00 DF
0605/2023 System Member Journals 20,000.00 37,500.00 70,000 70,000.00 77,500.00 70,000.00	12/12/2022	System Member Journals		2,500.00		2,500.00 D
System Member Journals 2.500.00 40.000.00 24,570.00 40,000.00 C (Pensions Paid) Metcall, Patricia Ann - Pension (Pension) (METPATID001P) 66,430.00	16/01/2023	System Member Journals		15,000.00		17,500.00 D
40,000.00 24,570.00 40,000.00 C (Pensions Paid) Metall. Paticia Ann - Pension (Pension) (METPAT00001P) 66,430.00 66,430.00 0.00 01/07/2022 Close Period Journal 66,430.00 2,500.00 2,500.00 2,500.00 2,500.00 2,500.00 2,500.00 37,500.00 17,500.00 66,430.00 37,500.00 37,500.00 40,000.00 37,500.00 40,000.00 37,500.00 40,000.00 56,430.00 40,000.00 56,430.00 40,000.00 56,430.00 40,000.00 56,430.00 40,000.00 56,430.00 40,000.00 56,430.00 40,000.00 56,430.00 40,000.00 56,430.00 40,000.00 56,430.00 40,000.00 56,430.00 40,000.00 56,430.00 40,000.00 56,430.00 40,000.00 56,430.00 40,000.00 56,430.00 40,000.00 57,520.50 50,00 40,000.00 56,430.00 40,000.00 56,430.00 40,000.00 56,430.00 40,000.00 56,430.00 40,000.00 50,500.50 50,500.50 50,500.50 50,500.50 50,500.50 50,500.50	05/05/2023	System Member Journals		20,000.00		37,500.00 DI
(Pensions Paid) Metcalf. Patricia Ann - Pension (Pension) (METPAT00001P) 66,430.00 66,430.00 0.00 01/07/2022 Closs Perida Journal 66,430.00 0.00 0.00 12/12/2023 System Member Journals 2,500.00 37,500.00 0.000.00 0	15/06/2023	System Member Journals		2,500.00		40,000.00 D
01/07/2022 Opening Balance 66.430.00 0.00 01/07/2022 Cicse Period Journal 56.430.00 0.000 12/12/2022 System Member Journals 15.000.00 77.500.00 15/06/2023 System Member Journals 2.0000.00 65.430.00 0.000.00 15/06/2023 System Member Journals 2.0000.00 65.430.00 0.0000.00 15/06/2023 System Member Journals 2.0000.00 65.430.00 0.0000.00 Stark Accounts (60400) 40.000.00 65.430.00 10.00 82.427.00 Stark Accounts (6040) 88.720.85 91.701.00 92.427.00 92.437.00 92.437.00 92.437.00 92.427.00 92.437.00 92.427.00 92.437.00 92.427.00 92.427.00 92.437.00 92.427.00 92.437.00 92.427.00 92.437.00 92.427.00 92.437.00 92.437.00 92.437.00 92.437.00 92.437.00 92.437.00 92.437.00 92.437.00 92.447.00 92.447.00 92.447.00 92.447.00 92.447.00 92.447.00				40,000.00	24,570.00	40,000.00 D
01/07/2022 Close Period Journal 66,430,00 0.000 12/12/2022 System Member Journals 2,500,00 7,500,000 7,500,000 16/01/2023 System Member Journals 2,000,000 66,430,00 40,000,00 66,430,00 40,000,00 66,430,00 40,000,00 66,430,00 40,000,00 66,430,00 40,000,00 66,430,00 40,000,00 66,430,00 40,000,00 66,430,00 40,000,00 66,430,00 40,000,00 66,430,00 40,000,00 66,430,00 40,000,00 66,430,00 40,000,00 66,430,00 40,000,00 66,430,00 40,000,00 66,430,00 40,000,00 66,430,00 40,000,00 50,430,00 50,	(Pensions Pai	<u>d) Metcalf, Patricia Ann - Pension (Pension) (MI</u>				
12/12/2022 System Member Journals 2,500.00 17,500.00 0 16/01/2023 System Member Journals 15,000.00 37,500.00 0 15/006/2023 System Member Journals 20,000.00 66,430.00 40,000.00 0 15/006/2023 System Member Journals 20,000.00 66,430.00 40,000.00 0 3ank Accounts (60400) NAE Everyday Account X0789 (NAB455630789) 01/07/2022 Distribution - VAS (FY2) 2,960.15 91,701.00 92,437.00 92,437.00 92,437.00 92,437.00 92,437.00 92,437.00 92,437.00 92,437.00 92,447.00 96,607.00 92,447.00 96,607.00 92,437.00 92,437.00 92,437.00 92,437.00 92,437.00 92,437.00 92,437.00 96,607.00 <	01/07/2022	Opening Balance				66,430.00 D
16/01/2023 System Member Journals 15,000,00 17,500,00 0 15/06/5/2023 System Member Journals 2,000,00 66,430,00 0 15/06/2023 System Member Journals 2,000,00 66,430,00 0 30/07/2023 System Member Journals 2,000,00 66,430,00 0 30/07/2022 Opening Balance 88,720,85 91,701,00 2,980,15 91,701,00 2,980,720,22 28/07/2022 Bank Fees 10,00 92,427,00 2,980,720,22 Bank Fees 10,00 92,427,00 2,980,720,22 2,980,720,22 Bank Fees 10,00 92,427,00 2,980,720,22 2,980,720,22 Bank Fees 10,00 92,427,00 2,980,720,22 2,012,427,00 2,012,427,00 2,012,427,00 2,012,427,00 2,012,427,00 2,012,427,00 2,012,427,00 2,012,427,00 2,012,427,00 2,012,427,00 2,012,427,00 2,012,427,00 2,012,427,00 2,012,427,00 2,012,427,00 2,012,427,00 2,012,447,00 2,012,447,00 2,012,447,00 2,010,00 2,012,447,00 2,010,00 <td< td=""><td>01/07/2022</td><td>Close Period Journal</td><td></td><td></td><td>66,430.00</td><td>0.00 D</td></td<>	01/07/2022	Close Period Journal			66,430.00	0.00 D
16/01/2023 System Member Journals 15/00/00 17/500.00 0 05/05/2023 System Member Journals 2,000.00 37/500.00		System Member Journals		2,500.00		2,500.00 D
05/05/2023 System Member Journals 20,000,00 37,500.00 40,000.00 75,500.00 40,000.00 75,500.00 40,000.00 75,500.00 40,000.00 75,500.00 40,000.00 75,500.00 40,000.00 75,500.00 40,000.00 75,500.00 40,000.00 75,500.00 40,000.00 75,500.00 40,000.00 75,500.00 40,000.00 75,500.00 75,500.00 75,500.00 </td <td>16/01/2023</td> <td></td> <td></td> <td></td> <td></td> <td>17,500.00 D</td>	16/01/2023					17,500.00 D
1506/2023 System Member Journals 2,500.00 40,000.00 66,430.00 40,000.00 96,617.00 00 92,447.00 00 92,447.00 00 96,617.00 00 96,617.00 00 96,617.00 00 96,617.00 00 96,617.00 00 96,617.00 00 96,617.00 00 96,617.00 00 96,617.00 00 96,070.00 114,040.850						37,500.00 D
40,000.00 66,430.00 40,000.00 6 Sank Accounts (60400) NAB Everyday Account x0789 (NAB455630789) 88,720.85 88,720.85 88,720.85 91,701.00 29,080.15 91,701.00 29,080.15 91,701.00 29,2437.00 29,437.00 29,2437.00 29,437.00 20,00 96,617.00 10,00 10,607.00 20,00 28,09,2022 Div - COL 4,200.00 110,00 110,607.00 114,048.56 11,000 114,048.56 11,000 114,048.56 11,000 114,048.56 10,00 114,048.56 11,000 114,028.56 12,12/2022 Bank Fees 10.00 109,028.56 12,12/2022 Bank Fees 10.00 109,028.56 13,01/2023						40,000.00 D
Bank Accounts (60400) NAB Everyday Account x0789 (NAB455630789) 01/07/2022 Opening Balance 88,720.85 18/07/2022 Distribution - VAS (FY22) 2,980.15 91,701.00 28/07/2022 Emp Co - PA 766.00 92,437.00 28/07/2022 Bank Fees 10.00 92,417.00 28/07/2022 Bank Fees 10.00 92,417.00 28/09/2022 Div - COL 4,200.00 96,617.00 28/09/2022 Bank Fees 10.00 92,417.00 28/09/2022 Bank Fees 10.00 92,617.00 28/09/2022 Bank Fees 10.00 96,617.00 28/09/2022 Div - COL 4,200.00 96,617.00 28/09/2022 Bank Fees 10.00 114,067.00 19/10/2022 Distribution - VAS 2,001.80 112,068.80 31/10/2022 Bank Fees 10.00 114,048.56 30/11/2022 Bank Fees 10.00 114,028.56 12/12/2022 Pension - CT & PA 243.60 109,282.61 13/01/202		-,			66,430.00	40,000.00 D
01/07/202 Opening Balance 88,720.85 5 18/07/2022 Distribution - VAS (FY22) 2,980.15 91,701.00 2 28/07/2022 Emp Co - PA 736.00 92,437.00 2 29/07/2022 Bank Fees 10.00 92,437.00 2 28/09/2022 Bank Fees 10.00 92,477.00 2 30/09/2022 Bank Fees 10.00 92,477.00 2 30/09/2022 Bank Fees 10.00 92,477.00 2 30/09/2022 Bank Fees 10.00 96,617.00 3 30/09/2022 Bank Fees 10.00 110,607.00 1 18/10/2022 Div - VES 14,000.00 111,067.00 1 19/10/2022 Bank Fees 10.00 114,048.56 1 30/11/2022 Bank Fees 10.00 114,048.56 1 30/11/2022 Bank Fees 10.00 109,08.56 1 30/11/2023 Bank Fees 10.00 109,08.56 1 31/01/202	Bank Accounts	<u>(60400)</u>				· · · · · · · · · · · · · · · · · · ·
18/07/2022 Distribution - VAS (FY22) 2,990.15 91,701.00 2 28/07/2022 Emp Co - PA 736.00 92,437.00 2 29/07/2022 Bank Fees 10.00 92,437.00 2 31/08/2022 Bank Fees 10.00 92,437.00 2 31/08/2022 Bank Fees 10.00 92,477.00 2 30/09/2022 Bank Fees 10.00 92,477.00 2 00/09/2022 Bank Fees 10.00 92,477.00 2 00/01/2022 Bank Fees 10.00 96,617.00 0 00/10/2022 Div - VES 14,000.00 110,607.00 0 18/10/2022 Emp Co - PA 1,439.76 114,048.56 0 01/11/2022 Bank Fees 10.00 114,048.56 0 01/11/2022 Bank Fees 10.00 114,048.56 0 01/11/2023 Bank Fees 10.00 109,018.56 0 01/11/2023 Bank Fees 10.00 109,028.56 0 0 </td <td>NAB Everyday</td> <td>/ Account x0789 (NAB455630789)</td> <td></td> <td></td> <td></td> <td></td>	NAB Everyday	/ Account x0789 (NAB455630789)				
18/07/2022 Distribution - VAS (FY22) 2,980.15 91,701.00 2 28/07/2022 Emp Co - PA 736.00 92,437.00 2 29/07/2022 Bank Fees 10.00 92,437.00 2 31/08/2022 Bank Fees 10.00 92,437.00 2 31/08/2022 Bank Fees 10.00 92,477.00 2 30/08/2022 Bank Fees 10.00 92,477.00 2 30/08/2022 Bank Fees 10.00 96,617.00 2 06/10/2022 Bank Fees 10.00 96,617.00 1 18/10/2022 Div - WES 14,000.00 110,607.00 1 19/10/2022 Emp Co - PA 1,439.76 114,048.56 1 30/11/2022 Bank Fees 10.00 114,048.56 1 30/11/2022 Bank Fees 10.00 114,048.56 1 30/11/2022 Bank Fees 10.00 19,018.56 1 30/11/2023 Bank Fees 10.00 80,266.79 1 10,00	01/07/2022	Opening Balance				88,720.85 D
28/07/2022 Emp Co - PA 736.00 92.437.00 29.07/2022 29/07/2022 Bank Fees 10.00 92.427.00 20.00 31/08/2022 Bank Fees 10.00 92.427.00 20.00 28/09/2022 Div - COL 4.200.00 96.617.00 20.00 06/10/2022 Div - WES 10.00 96.607.00 110.60 112.608.00 18/10/2022 Div - WES 2.001.80 112.608.00 112.608.00 114.048.56 10.00 114.048.56 10.00 114.048.56 10.00 114.048.56 10.01 114.048.56 10.01 114.048.56 10.00 114.048.56 10.01 114.048.56 10.01 114.028.56 10.01 114.028.56 10.01 114.028.56 10.01 114.028.56 10.01 109.028.56 10.01 109.028.56 10.01 109.028.56 10.01 109.028.56 10.01 109.028.56 10.01 109.028.56 10.01 109.028.56 10.01 109.028.56 10.01 109.028.56 10.01 109.028.56 10.01	18/07/2022			2,980.15		91,701.00 D
29/07/2022 Bank Fees 10.00 92,427.00 31/08/2022 Bank Fees 10.00 92,417.00 28/09/2022 Div - COL 4,200.00 96,617.00 30/09/2022 Bank Fees 10.00 96,617.00 30/09/2022 Bank Fees 10.00 96,607.00 06/10/2022 Div - WES 14,000.00 110,607.00 18/10/2022 Emp Co - PA 1,439.76 114,048.56 31/10/2022 Bank Fees 10.00 114,038.56 30/11/2022 Bank Fees 10.00 114,038.56 30/11/2022 Bank Fees 10.00 114,038.56 30/11/2022 Bank Fees 10.00 109,085.56 30/11/2023 Bank Fees 10.00 109,085.56 30/12/2024 Bank Fees 10.00 109,085.56 30/12/2025 Bank Fees 10.00 80,296.79 13,002,000.00 79,262.16 13/01/2023 Bank Fees 10.00 80,296.79 13,022,023 Bank Fees 10.00 80,296.79 13/02/2023 Bank Fees 10.00 76,877.84 28,02/2	28/07/2022			736.00		92.437.00 D
31/08/2022 Bank Fees 10.00 92,417.00 96,617.00					10.00	-
28/09/2022 Div - COL 4,200.00 96,617.00 0 30/09/2022 Bank Fees 10.00 96,607.00 0 06/10/2022 Div - WES 14,000.00 110,607.00 0 18/10/2022 Distribution - VAS 2,001.80 112,608.80 0 19/10/2022 Emp Co - PA 1,439.76 114,048.56 0 30/11/2022 Bank Fees 10.00 114,028.56 0 30/11/2022 Bank Fees 10.00 114,028.56 0 30/11/2022 Bank Fees 10.00 114,028.56 0 30/11/2022 Bank Fees 10.00 109,028.56 0 30/11/2022 Bank Fees 10.00 109,028.56 0 30/11/2023 Bank Fees 10.00 109,028.56 0 30/11/2023 Bank Fees 30,000.00 79,624.16 0 13/01/2023 Bank Fees 10.00 80,286.79 0 31/01/2023 Bank Fees 10.00 76,877.84 0 <		Bank Fees			10.00	
30/09/2022 Bank Fees 10.00 96,607.00 06 06/10/2022 Div - WES 14,000.00 110,607.00 0 18/10/2022 Distribution - VAS 2,001.80 112,608.80 0 19/10/2022 Emp Co - PA 1,439.76 114,048.56 0 31/10/2022 Bank Fees 10.00 114,038.56 0 30/11/2022 Bank Fees 10.00 114,028.56 0 30/12/2022 Bank Fees 10.00 114,028.56 0 30/12/2022 Bank Fees 10.00 114,028.56 0 30/12/2022 Bank Fees 10.00 109,028.56 0 30/12/2022 Bank Fees 10.00 109,028.56 0 30/12/2023 Bank Fees 10.00 109,028.56 0 13/01/2023 Bank Fees 10.00 109,028.56 0 13/01/2023 Bank Fees 10.00 80,296.79 0 13/01/2023 Bank Fees 10.00 76,877.84 0 28/02/2023 Bank Fees 10.00 76,877.84 0 <t< td=""><td></td><td>Div - COL</td><td></td><td>4.200.00</td><td></td><td></td></t<>		Div - COL		4.200.00		
06/10/2022 Div - WES 11,007.00 11,007.00 11,007.00 18/10/2022 Distribution - VAS 2,001.80 112,608.80 112,608.80 112,608.80 114,048.56 114,048.56 114,048.56 114,048.56 114,048.56 114,048.56 114,048.56 114,048.56 114,028.56 114,014.56 114,028.56 114,014.56 114,014.56 114,014.56 114,014.56 114,014.56 <td></td> <td></td> <td></td> <td>.,</td> <td>10.00</td> <td>-</td>				.,	10.00	-
18/10/2022 Distribution - VAS 2,001.80 112,608.80 112,608.80 19/10/2022 Emp Co - PA 1,439.76 114,048.56 114,048.56 31/10/2022 Bank Fees 10.00 114,038.56 114,048.56 30/11/2022 Bank Fees 10.00 114,028.56 114,028.56 30/11/2022 Bank Fees 10.00 114,028.56 114,028.56 30/12/2022 Bank Fees 10.00 109,028.56 114,028.56 30/12/2022 Bank Fees 10.00 109,028.56 114,028.56 30/12/2022 Bank Fees 10.00 109,028.56 114,028.56				14,000,00		
19/10/2022 Emp Co - PA 14,439.76 114,048.56 1 31/10/2022 Bank Fees 10.00 114,038.56 1 30/11/2022 Bank Fees 10.00 114,038.56 1 30/11/2022 Bank Fees 10.00 114,038.56 1 12/12/2022 Pension - CT & PA 5,000.00 109,028.56 1 30/12/2022 Bank Fees 10.00 109,028.56 1 30/12/2022 Bank Fees 10.00 109,028.56 1 30/12/2023 Bank Fees 10.00 109,028.56 1 13/01/2023 Pension - CT & PA 243.60 109,262.16 1 18/01/2023 Pension - CT & PA 243.60 10.00 80,296.79 1 18/01/2023 Distribution - VAS 1,034.63 80,296.79 1 1 10.00 80,286.79 1 13/02/2023 Accounting Fee - FY22 3,398.95 76,887.84 1 1 1 1 1 28/02/2023 Div - WES 12,279.05 10.00 76,877.84 102,051.94 1 10,00,017,091.						-
31/10/2022 Bank Fees 10.00 114,038.56 10.00 114,028.56 10.00 114,028.56 10.00 114,028.56 10.00 114,028.56 10.00 114,028.56 10.00 109,028.56 10.00 100,028.76 10.00 100,028.76 10.00 100,028.76 10.00 107,687.84 10.00 101,777.49 102,021.94 102,021.94 102,021.94 102,021.94 102,021.94 102,021.94 102,021.94 102,021.94 102,021.94 102,021.94 102,021.94 102,021.94 102,021.94 102,021.94 102,021.94 102,021.94 102,021.94 102,021.94				-		-
30/11/2022 Bank Fees 10.00 114,028.56 10.00 114,028.56 10.00 109,028.56 100 109,028.56 100 109,028.56 100 109,018.56 100 109,018.56 100 109,018.56 100 109,028.56 100 109,018.56 100 109,028.56 100 109,028.56 100 109,028.56 100 109,028.56 100 109,028.56 100 109,028.56 100 109,028.56 100 109,028.56 100 109,028.56 100 109,028.56 100 109,028.56 100 109,028.56 100 109,028.56 100 109,028.56 100 109,028.56 100 109,028.56 100 109,028.56 100 109,028.56 100 100 80,296.79 101 100 108,0286.79 101 100 108,0286.79 101,00 108,0286.79 101,00 108,0286.79 101,00 108,0286.79 101,00 108,0286.79 101,00 108,0286.79 101,00 108,0286.79 102,051.94 102,051.94 102,051.94 102,051.94 102,051.94 102,051.94 102,051.94 102,051.94 102				1,100110	10.00	
12/12/2022 Pension - CT & PA 5,000.00 109,028.56 0 30/12/2022 Bank Fees 10.00 109,018.56 0 13/01/2023 Emp Co - PA 243.60 109,262.16 0 16/01/2023 Pension - CT & PA 30,000.00 79,262.16 0 18/01/2023 Destribution - VAS 1,034.63 80,296.79 0 13/01/2023 Bank Fees 10.00 80,286.79 0 13/02/2023 Accounting Fee - FY22 3,398.95 76,887.84 0 28/02/2023 Bank Fees 10.00 76,877.84 0 28/02/2023 Div - WES 12,320.00 89,197.84 0 28/02/2023 Iv - FY22 12,579.65 101,777.49 0 23/03/2023 Emp Co - PA 274.45 102,051.94 0 30/03/2023 Div - COL 5,040.00 107,091.94 0 31/03/2023 Bank Fees 10.00 107,081.94 0 31/03/2023 Bank Fees 10.00 107,081.94 0 31/03/2023 Div - COL 5,040.00 107						
30/12/2022 Bank Fees 10.00 109,018.56 109,018.56 13/01/2023 Emp Co - PA 243.60 109,262.16 109,262.16 16/01/2023 Pension - CT & PA 30,000.00 79,262.16 100 18/01/2023 Distribution - VAS 1,034.63 80,296.79 1000 31/01/2023 Bank Fees 10.00 80,286.79 1000 13/02/2023 Accounting Fee - FY22 3,398.95 76,887.84 10.00 28/02/2023 Bank Fees 10.00 76,877.84 10.00 28/02/2023 Div - WES 12,320.00 89,197.84 100,777.49 100,777.49 28/02/2023 I/Tax - FY22 12,579.65 101,777.49 100,051.94 1						
13/01/2023 Emp Co - PA 243.60 109,262.16 109,262.16 16/01/2023 Pension - CT & PA 30,000.00 79,262.16 100 18/01/2023 Distribution - VAS 1,034.63 80,296.79 100 31/01/2023 Bank Fees 10.00 80,286.79 100 13/02/2023 Accounting Fee - FY22 3,398.95 76,887.84 1000 28/02/2023 Bank Fees 10.00 76,877.84 1000 76,877.84 1000 28/02/2023 Div - WES 12,320.00 89,197.84 101,777.49 101,777.49 102,051.94					-	
16/01/2023 Pension - CT & PA 30,000.00 79,262.16 18/01/2023 Distribution - VAS 1,034.63 80,296.79 31/01/2023 Bank Fees 10.00 80,286.79 10.00 13/02/2023 Accounting Fee - FY22 3,398.95 76,887.84 10.00 28/02/2023 Bank Fees 10.00 76,877.84 10.00 28/02/2023 Div - WES 12,320.00 89,197.84 101,777.49 28/02/2023 I/Tax - FY22 12,579.65 101,777.49 102,051.94 23/03/2023 Emp Co - PA 274.45 102,051.94 102,051.94 30/03/2023 Div - COL 5,040.00 107,091.94 102,051.94 31/03/2023 Bank Fees 10.00 107,081.94 102,051.94 102,051.94 20/04/2023 Distribution - VAS 796.24 107,878.18 102,051.94 102,051.94				243 60	10.00	
18/01/2023 Distribution - VAS 1,034.63 80,296.79 31/01/2023 Bank Fees 10.00 80,286.79 13/02/2023 Accounting Fee - FY22 3,398.95 76,887.84 28/02/2023 Bank Fees 10.00 76,877.84 28/02/2023 Div - WES 12,320.00 89,197.84 28/02/2023 I/Tax - FY22 12,579.65 101,777.49 23/03/2023 Emp Co - PA 274.45 102,051.94 30/03/2023 Div - COL 5,040.00 107,091.94 31/03/2023 Bank Fees 10.00 107,081.94 20/04/2023 Distribution - VAS 796.24 107,878.18		•		245.00	30,000,00	
31/01/2023 Bank Fees 10.00 80,286.79 13/02/2023 Accounting Fee - FY22 3,398.95 76,887.84 28/02/2023 Bank Fees 10.00 76,877.84 28/02/2023 Div - WES 12,320.00 89,197.84 28/02/2023 I/Tax - FY22 12,579.65 101,777.49 23/03/2023 Emp Co - PA 274.45 102,051.94 30/03/2023 Div - COL 5,040.00 107,091.94 31/03/2023 Bank Fees 10.00 107,081.94 20/04/2023 Distribution - VAS 796.24 107,878.18				1 034 63	30,000.00	
13/02/2023 Accounting Fee - FY22 3,398.95 76,887.84 28/02/2023 Bank Fees 10.00 76,877.84 28/02/2023 Div - WES 12,320.00 89,197.84 28/02/2023 I/Tax - FY22 12,579.65 101,777.49 23/03/2023 Emp Co - PA 274.45 102,051.94 30/03/2023 Div - COL 5,040.00 107,091.94 31/03/2023 Bank Fees 10.00 107,081.94 20/04/2023 Distribution - VAS 796.24 107,878.18				1,034.03	10.00	-
28/02/2023 Bank Fees 10.00 76,877.84 28/02/2023 Div - WES 12,320.00 89,197.84 28/02/2023 I/Tax - FY22 12,579.65 101,777.49 23/03/2023 Emp Co - PA 274.45 102,051.94 30/03/2023 Div - COL 5,040.00 107,091.94 31/03/2023 Bank Fees 10.00 107,081.94 20/04/2023 Distribution - VAS 796.24 107,878.18						
28/02/2023 Div - WES 12,320.00 89,197.84 28/02/2023 I/Tax - FY22 12,579.65 101,777.49 23/03/2023 Emp Co - PA 274.45 102,051.94 30/03/2023 Div - COL 5,040.00 107,091.94 31/03/2023 Bank Fees 10.00 107,081.94 20/04/2023 Distribution - VAS 796.24 107,878.18		ç				
28/02/2023 I/Tax - FY22 12,579.65 101,777.49 102,051.94 23/03/2023 Emp Co - PA 274.45 102,051.94 102,051.94 30/03/2023 Div - COL 5,040.00 107,091.94 102,051.94 31/03/2023 Bank Fees 10.00 107,081.94 102,051.94				12 220 00	10.00	
23/03/2023 Emp Co - PA 274.45 102,051.94 102,051.94 30/03/2023 Div - COL 5,040.00 107,091.94 102,051.94						
30/03/2023 Div - COL 5,040.00 107,091.94 31/03/2023 Bank Fees 10.00 107,081.94 20/04/2023 Distribution - VAS 796.24 107,878.18						
31/03/2023 Bank Fees 10.00 107,081.94 20/04/2023 Distribution - VAS 796.24 107,878.18		•				-
20/04/2023 Distribution - VAS 796.24 107,878.18				5,040.00	40.00	
				700.04	10.00	
27/04/2023 ASIC Renewal Fees 273.90 107,604.28 E				796.24		
	27/04/2023	ADIC KENEWAI FEES			273.90	107,604.28 D

Transaction Date	Description	Units	Debit	Credit	Balance \$
28/04/2023	Bank Fees			10.00	107,594.28 DR
28/04/2023	Emp Co - PA		197.50		107,791.78 DR
05/05/2023	Pension - CT & PA			40,000.00	67,791.78 DR
31/05/2023	Bank Fees			10.00	67,781.78 DR
15/06/2023	Pension - CT & PA			5,000.00	62,781.78 DR
30/06/2023	Bank Fees			10.00	62,771.78 DR
Distributions Re	eceivable (61800)		57,843.78	83,792.85	62,771.78 DR
	stralian Shares Index Etf (VAS.AX)				
01/07/2022	Opening Balance				767.87 CR
01/07/2022	Amend VAS Distribution - FY21		767.87		0.00 DR
30/06/2023	Distribution - VAS		1,226.88		1,226.88 DR
30/00/2023			1,994.75		1,226.88 DR
Fixed Interest S	ecurities (Australian) (72400)				
<u>NAB Term De</u>	posit x5439 (METCALF_NABTERMDEPO1)				
01/07/2022	Opening Balance				28,745.01 DR
01/07/2022	Amend Term Deposit Closing Balance - FY22		11.44		28,756.45 DR
30/06/2023	Term Deposit Interest - FY23		60.28		28,816.73 DR
		0.00	71.72		28,816.73 DR
NAB Term De	posit x3359 (METCALF_NABTERMDEPOS)				
01/07/2022	Opening Balance				45,895.31 DR
30/06/2023	Term Deposit Interest - FY23		172.27		46,067.58 DR
	·	0.00	172.27		46,067.58 DR
Shares in Lister	d Companies (Australian) (77600)				
<u>Coles Group (</u>	(COL.AX)				
01/07/2022	Opening Balance	14,000.00			249,340.00 DR
31/01/2023	Revaluation - 30/01/2023 @ \$17.350000 (System Price) - 14,000.000000 Units on hand			6,440.00	242,900.00 DR
28/02/2023	Revaluation - 27/02/2023 @ \$18.050000 (System Price) - 14,000.000000 Units on hand		9,800.00		252,700.00 DR
30/04/2023	Revaluation - 28/04/2023 @ \$18.200000 (System Price) - 14,000.000000 Units on hand		2,100.00		254,800.00 DR
31/05/2023	Revaluation - 30/05/2023 @ \$18.210000 (System Price) - 14,000.000000 Units on hand		140.00		254,940.00 DR
30/06/2023	Revaluation - 29/06/2023 @ \$18.430000 (System Price) - 14,000.000000 Units on hand		3,080.00		258,020.00 DR
30/06/2023	Revaluation - 30/06/2023 @ \$18.420000 (Custom Firm) - 14,000.000000 Units on hand			140.00	257,880.00 DR
		14,000.00	15,120.00	6,580.00	257,880.00 DR
Wesfarmers L	imited (WES.AX)				
01/07/2022	Opening Balance	14,000.00			586,740.00 DR
31/01/2023	Revaluation - 30/01/2023 @ \$49.470000 (System Price) - 14,000.000000 Units on hand		105,840.00		692,580.00 DR
28/02/2023	Revaluation - 27/02/2023 @ \$48.540000 (System Price) - 14,000.000000 Units on hand			13,020.00	679,560.00 DR

Transaction Date	Description	Units	Debit	Credit	Balance
31/03/2023	Revaluation - 30/03/2023 @ \$49.760000 (System Price) - 14,000.000000 Units on hand		17,080.00		696,640.00 DF
30/04/2023	Revaluation - 28/04/2023 @ \$51.970000 (System Price) - 14,000.000000 Units on hand		30,940.00		727,580.00 DI
31/05/2023	Revaluation - 30/05/2023 @ \$49.300000 (System Price) - 14,000.000000 Units on hand			37,380.00	690,200.00 DI
30/06/2023	Revaluation - 29/06/2023 @ \$49.090000 (System Price) - 14,000.000000 Units on hand			2,940.00	687,260.00 DI
30/06/2023	Revaluation - 30/06/2023 @ \$49.340000 (Custom Firm) - 14,000.000000 Units on hand		3,500.00		690,760.00 DI
		14,000.00	157,360.00	53,340.00	690,760.00 DF
nits in Listed l	Jnit Trusts (Australian) (78200)				
Vanguard Aus	stralian Shares Index Etf (VAS.AX)				
01/07/2022	Opening Balance	1,380.00			115,575.00 DF
31/01/2023	Revaluation - 30/01/2023 @ \$92.480000 (System Price) - 1,380.000000 Units on hand		12,047.40		127,622.40 DF
28/02/2023	Revaluation - 27/02/2023 @ \$89.520000 (System Price) - 1,380.000000 Units on hand			4,084.80	123,537.60 DI
31/03/2023	Revaluation - 30/03/2023 @ \$89.050000 (System Price) - 1,380.000000 Units on hand			648.60	122,889.00 DF
30/04/2023	Revaluation - 28/04/2023 @ \$90.880000 (System Price) - 1,380.000000 Units on hand		2,525.40		125,414.40 DI
31/05/2023	Revaluation - 30/05/2023 @ \$89.970000 (System Price) - 1,380.000000 Units on hand			1,255.80	124,158.60 DI
30/06/2023	Revaluation - 30/06/2023 @ \$90.070000 (System) - 1,380.000000 Units on hand		138.00		124,296.60 DF
		1,380.00	14,710.80	5,989.20	124,296.60 DF
come Tax Pay	able/Refundable (85000)				
Income Tax P	ayable/Refundable (85000)				
01/07/2022	Opening Balance				12,838.65 DF
28/02/2023	I/Tax - FY22			12,838.65	0.00 DF
30/06/2023	Create Entries - Franking Credits Adjustment -		17,144.13		17,144.13 DF
30/06/2023	30/06/2023 Create Entries - Foreign Credits Adjustment - 30/06/2023		0.83		17,144.96 DI
30/06/2023	Create Entries - Income Tax Expense - 30/06/2023			1,487.25	15,657.71 DI
			17,144.96	14,325.90	15,657.71 DF
ember Data Cl	learing Account (94920)				
Member Data	Clearing Account (94920)				
30/06/2023	Create Entries - Member preservation component transfer at age 65				0.00 DF
30/06/2023	Create Entries - Member preservation component transfer at age 65				0.00 DF
			0.00		0.00 DF

Self-managed superannuation 2023 fund annual return



Is this the first required return for a newly registered SMSF?

Tax File Number Provided

SMSF auditor 6

Auditor's name	
Title: Mr X Mrs Miss Ms Other	
Family name	_
Super Audits	
First given name Other given names	_
Anthony William Boys	
SMSF Auditor Number Auditor's phone number	
100014140	
Postal address	
PO Box 3376	
Suburb/town State/territory Postcode	
Suburb/town State/territory Postcode Rundle Mall SA 5000	
Rundle Mall SA 5000	
Rundle Mall SA 5000 Date audit was completed A / /	

7 Electronic funds transfer (EFT)

We need your self-managed super fund's financial institution details to pay any super payments and tax refunds owing to you.

Fund's financial institution account details Α

This account is used for super contributions and rollovers. Do not provide a tax agent account here.

Fund BSB number	086877	Fund account number	455630789		
Fund account name					
The Metcalf Super	The Metcalf Superannuation Fund				

I would like my tax refunds made to this account. \mathbf{X} Go to C.

В Financial institution account details for tax refunds

This account is used for tax refunds. You can provide a tax agent account here.

BSB number Account name Account number

С Electronic service address alias

Provide the electronic service address alias (ESA) issued by your SMSF messaging provider. (For example, SMSFdataESAAlias). See instructions for more information.

BGLSF360

				Тах	File Number P	rovided	
8	Status of SMSF	Australian superannuation fund	A No	Yes X	Fund benefit st	tructure	B A Code
		e fund trust deed allow acceptance of ernment's Super Co-contribution and Low Income Super Amounts?	C No	Yes X			
9	Was the fund wo	und up during the income year	?				
	No X Yes) ^{If}	yes, provide the date on vhich the fund was wound up /	Month	Year	Have all tax lodgn and payn obligations been n	nent No	Yes
10	Exempt current p	pension income					
	Did the fund pay reti	rement phase superannuation income	stream benefi	its to one or	more members in th	ne income	year?
		exemption for current pension income t current pension income at Label A .	you must pa	y at least the	minimum benefit pa	ayment und	der the law.
	No O Go to Sect	ion B: Income.					
	Yes X) Exempt cu	rrent pension income amount A \$	50),172			
	Which met	hod did you use to calculate your exe	npt current pe	ension incom	ne?		
		Segregated assets method B					
		Unsegregated assets method CX	Was an actu	arial certifica	ate obtained? D	Yes X	
	Did the fund have an	y other income that was assessable?					
	E Yes X Go to S	Section B: Income.					
	No Choosi Go to S	ng 'No' means that you do not have a Section C: Deductions and non-deduc	ny assessable tible expenses	e income, inc s. (Do not co	cluding no-TFN quot mplete Section B: I	ted contrib ncome.)	utions.
		ed to claim any tax offsets, you can lis on D: Income tax calculation statemen					

Section B: Inc	ome				
the retirement phase for the	entire year, there was no	other income	e that v	were supporting superannuation incom vas assessable, and you have not reali- ese at Section D: Income tax calculation	sed a deferred
11 Income Did you have a capi (CGT) event durin		Yes 🚺	\$10,000 2017 ar	tal capital loss or total capital gain is gre 0 or you elected to use the transitional C nd the deferred notional gain has been r te and attach a <i>Capital gains tax (CGT)</i> .	CGT relief in ealised,
	u applied an M No X	Yes	Code		
	Net	capital gain	A \$		
Gross re	nt and other leasing and h	iring income	в\$		
	G	ross interest	C \$	243	
	Forestry managed	l investment eme income	X \$		
Gross foreign ind	come				Loss
D1 \$	122 Net for	eign income	D \$	122	
Australian franking	credits from a New Zealar	nd company	E \$		Number
		ansfers from oreign funds	F \$		
	Gross payn	nents where	н \$		
Calculation of assessable	contributions	l not quoted distribution	· .		Loss
Assessable employer c	from p	oartnerships	1\$		
plus Assessable personal c		ed dividend amount	J \$		
R2 \$		ed dividend amount	K \$	35,560	
plus #*No-TFN-quoted con	ntributions *Divide	end franking	L \$	15,240	
R3 \$ (an amount must be include	0 ed even if it is zero)	credit Gross trust*	M \$	6.799	Code
less Transfer of liability to life company or PS		distributions		0,799	
R6 \$		Assessable Intributions	R \$	2,891	
	plu	(R1 plus R2 is R3 less R6)		,	
Calculation of non-arm's I *Net non-arm's length private co	omnany dividends	ther income	s \$		Code
U1 \$		able income	υψ		
plus *Net non-arm's length true	st distributions due to a	changed tax atus of fund	Т\$		
U2 \$ plus *Net other non-arm's le		t non-arm's			
U3 \$	ien	gth income 45% tax rate) s U2 <i>plus</i> U3)	U \$		
#This is a mandatory					Loss
label.		Abels A to U)	W \$	60,855	
*If an amount is entered at this label,	Exempt current pen	sion income	Y \$	50,172	
check the instructions to ensure the correct tax treatment has been applied.	TOTAL ASSESSAE INCOME (W less	^{BLE} V\$[₅Y) V\$[10,683	Loss

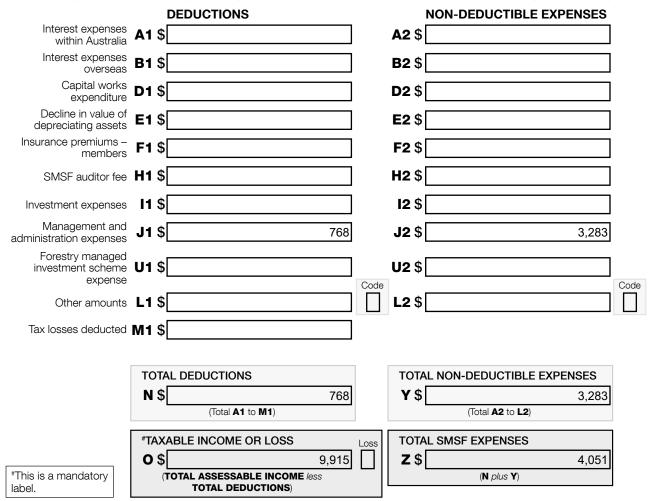
Page 4

OFFICIAL: Sensitive (when completed)

Section C: Deductions and non-deductible expenses

12 Deductions and non-deductible expenses

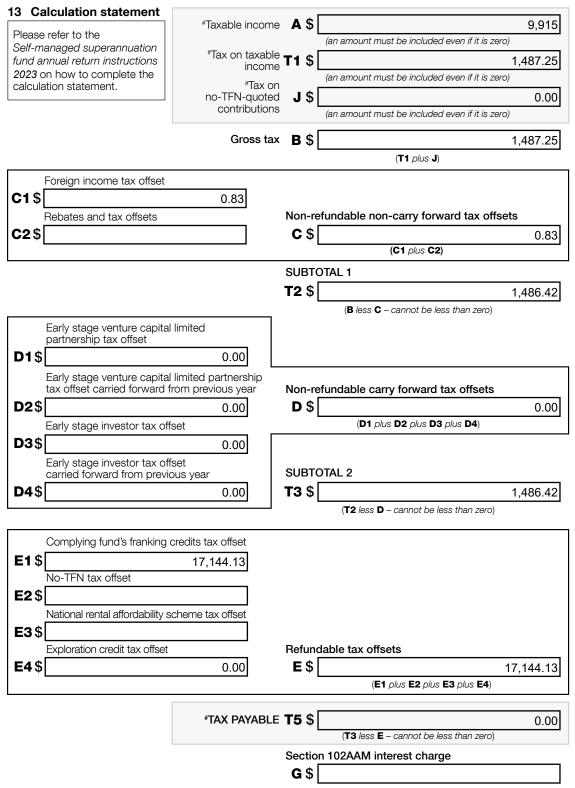
Under 'Deductions' list all expenses and allowances you are entitled to claim a deduction for. Under 'Non-deductible expenses', list all other expenses or normally allowable deductions that you cannot claim as a deduction (for example, all expenses related to exempt current pension income should be recorded in the 'Non-deductible expenses' column).



Section D: Income tax calculation statement

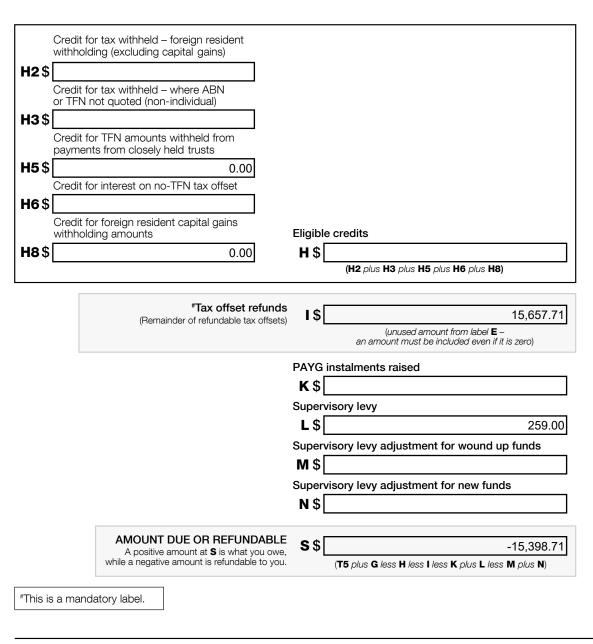
#Important:

Section B label R3, Section C label O and Section D labels A,T1, J, T5 and I are mandatory. If you leave these labels blank, you will have specified a zero amount.



OFFICIAL: Sensitive (when completed)


Tax File Number Provided



Section E: Losses

14 Losses

If total loss is greater than \$100,000, complete and attach a Losses schedule 2023. Tax losses carried forward to later income years Net capital losses carried forward to later income years



Section F: Member inform	ation	
Title: Mr Miss Ms Other Family name		
Metcalf		
First given name	Other given	names
Clive Thomas		Day Month Year
Member's TFN See the Privacy note in the Declaration. Provided		Date of birth Provided
Contributions OPENING ACCOUNT BALA	ANCE \$	340,383.97
Refer to instructions for completing these labels.	. "	Proceeds from primary residence disposal
Employer contributions	- H	Day Month Year
A \$	H	Receipt date / / / / / / / / / / / / / / / / / / /
ABN of principal employer		Assessable foreign superannuation fund amount
A1		
Personal contributions B \$	J	Non-assessable foreign superannuation fund amount
CGT small business retirement exemption	Ū	Transfer from reserve: assessable amount
C \$	κ	
CGT small business 15-year exemption amou		Transfer from reserve: non-assessable amount
D \$ Personal injury election	L	
E \$		Contributions from non-complying funds and previously non-complying funds
Spouse and child contributions	Т	
F \$		Any other contributions (including Super Co-contributions
Other third party contributions G \$	М	and Low Income Super Amounts)
G \$		۵ <u>ــــــــــــــــــــــــــــــــــــ</u>
TOTAL CONTRIBUT	IONS N	\$
		(Sum of labels A to M)
Other transactions	0	Allocated earnings or losses
	0	\$ 52,735.06 Inward rollovers and transfers
Accumulation phase account balance	Р	
S1 \$ 83,770.99		Outward rollovers and transfers
Retirement phase account balance – Non CDBIS	Q	\$
S2 \$ 269,348.04	D 4	Lump Sum payments Code
Retirement phase account balance – CDBIS	R1	
S3 \$ 0.00	R2	Income stream payments Code \$ 40,000.00 M
	nz	\$40,000.00
0 TRIS Count CLOSING ACCOUNT BALA	ANCE S	\$ 353,119.03
		(S1 plus S2 plus S3)
Accumulation phase	value X1	\$
Retirement phase	value X2	\$
Outstanding limited rec	ourse v	·
borrowing arrangement an	nount	¥L

Tax File Number Provided

I

OFFICIAL: Sensitive (when completed)

			Tax File Number	Provided
MEMBER 2			E Contraction of the second seco	
Title: Mr Mrs Miss Ms Other Family name				
Metcalf				
First given name	Other giver	n na	mes	
Patricia Ann				
Member's TFN			Day	Month Year
See the Privacy note in the Declaration. Provided			Date of birth	Provided
Contributions OPENING ACCOUNT BALA	NCE \$		786,702.9	98
			Proceeds from primary residence dispos	sal
Refer to instructions for completing these labels.	Н	\$		
Employer contributions			Day Month	Year
A \$ 2,891.31	н		Receipt date / /	
ABN of principal employer A1		\$	Assessable foreign superannuation fund	amount
Personal contributions				
B \$		\$	Non-assessable foreign superannuation	
CGT small business retirement exemption	Ū		L Transfer from reserve: assessable amou	l Int
C \$	к			
CGT small business 15-year exemption amou	Int		Transfer from reserve: non-assessable a	amount
D \$	L	\$		
Personal injury election			Contributions from non-complying funds	S
E \$	т	\$	and previously non-complying funds	-
Spouse and child contributions F \$	•		L Any other contributions	
Other third party contributions		1	(including Super Co-contributions and Low Income Super Amounts)	
G \$	М			7
		Ŷ		
TOTAL CONTRIBUTI	IONS N	\$	2,891.3	31
			(Sum of labels A to M)	
Other transactions	-		Allocated earnings or losses	Loss
	0		124,763.9	96
Accumulation phase account balance	-		Inward rollovers and transfers	-
S1 \$ 88,937.66	Р	\$		
Retirement phase account balance	Q		Outward rollovers and transfers	-
– Non CDBIS	<u>v</u>			
S2 \$ 785,420.59	R1		Lump Sum payments	
Retirement phase account balance – CDBIS				
S3 \$ 0.00	R2		Income stream payments 40,000.0	
	n2	Ψ	40,000.0	
0 TRIS Count CLOSING ACCOUNT BALA		\$	874,358.2	25
			(S1 plus S2 plus S3)	
Accumulation phase		¢		
Retirement phase	value X2	\$		
Outstanding limited recorborrowing arrangement arr	ourse Y	\$		7
borrowing analigement an	JUIL			

OFFICIAL: Sensitive (when completed)

Tax File Number Provided

A	Section H: Assets and lia ssets	adilities		
5a A	Australian managed investments	Listed trusts	A \$	124,296
		Unlisted trusts	в\$	
		Insurance policy	c \$	
	O	ther managed investments	D \$	
b A	Australian direct investments	Cash and term deposits	E\$	137,656
	Limited recourse borrowing arrangement	Debt securities	F \$	
	Australian residential real property J1 \$	Loans	G \$	
	Australian non-residential real property	Listed shares		948,640
	J2 \$	Unlisted shares	¢	010,010
	Overseas real property 33 \$		ΓΦ	
	Australian shares	Limited recourse borrowing arrangements	J \$	
	J4 \$	Non-residential	К \$	
	Overseas shares	real property Residential	L\$	
	J5 \$ Other	real property Collectables and	•	
	J6\$	personal use assets	М\$	
	Property count	Other assets	O \$	16,884
	J7			
c (Other investments	Crypto-Currency	N \$	
d C	Overseas direct investments	Overseas shares	Р\$	
	Overseas no	on-residential real property	Q \$	
	Overse	as residential real property	R \$	
	Overs	eas managed investments	s \$	
		Other overseas assets	т \$	
		ND OVERSEAS ASSETS	U \$	1,227,476

				Tax File Number	Provided	
15f	Limited recourse borrowing arrangements If the fund had an LRBA were the LRBA borrowings from a licensed financial institution? Did the members or related parties of the fund use personal guarantees or other security for the LRBA?	A No Yes B No Yes				
16	LIABILITIES Borrowings for limited recourse borrowing arrangements V1 \$ Permissible temporary borrowings V2 \$ Other borrowings					
	V3 \$	Borrowings	v \$			
	Total member clos (total of all CLOSING ACCOUNT BALANCEs fro		N\$ X\$		1,227,476	
		Other liabilities	Y \$ Z \$		1,227,476	

Section I: Taxation of financial arrangements 17 Taxation of financial arrangements (TOFA) Total TOFA gains H \$ Total TOFA losses I \$ Section J: Other information Family trust election status

Family trust election status		
If the trust or fund has made, or is making, a family trust election, write the fo specified of the election (for example, for the 2022–23 incor		Α
If revoking or varying a family trust election, print R for revoke or and complete and attach the <i>Family trust election, revocati</i>		в 🗌
Interposed entity election status		
If the trust or fund has an existing election, write the earliest income year or fund is making one or more elections this year, write the earlie specified and complete an <i>Interposed entity election or revocation</i> 20	st income year being	c
If revoking an interposed entity election, p and attach the <i>Interposed entity election</i>		D 🗌

Section K: Declarations



Penalties may be imposed for false or misleading information in addition to penalties relating to any tax shortfalls.

Important

Before making this declaration check to ensure that all income has been disclosed and the annual return, all attached schedules and any additional documents are true and correct in every detail. If you leave labels blank, you will have specified a zero amount or the label was not applicable to you. If you are in doubt about any aspect of the annual return, place all the facts before the ATO.

Privacy

The ATO is authorised by the *Taxation Administration Act 1953* to request the provision of tax file numbers (TFNs). We will use the TFN to identify the entity in our records. It is not an offence not to provide the TFN. However if you do not provide the TFN, the processing of this form may be delayed.

Taxation law authorises the ATO to collect information and disclose it to other government agencies. For information about your privacy go to **ato.gov.au/privacy**

TRUSTEE'S OR DIRECTOR'S DECLARATION:

I declare that, the current trustees and directors have authorised this annual return and it is documented as such in the SMSF's records. I have received a copy of the audit report and are aware of any matters raised therein. The information on this annual return, including any attached schedules and additional documentation is true and correct.

Authorised trustee's,	director's d	or public	officer's signature

Day Month Year	
Preferred trustee or director contact details:	
Title: Mr Miss Ms Other	
amily name	
Metcalf	
First given name Other given names	_
Clive Thomas	
Phone number	
Email address	
patsymetcalf@live.com	
Non-individual trustee name (if applicable)	
Cp Metcalf Super Pty Ltd	
ABN of non-individual trustee	
Time taken to prepare and complete this annual return Hrs	
The Commissioner of Taxation, as Registrar of the Australian Business Register, may use the ABN and business details which you provide on this annual return to maintain the integrity of the register. For further information, refer to the instructions.	
declare that the <i>Self-managed superannuation fund annual return</i> 2023 has been prepared in accordance with information provided by the trustees, that the trustees have given me a declaration stating that the information provided to me is true and	
correct, and that the trustees have authorised me to lodge this annual return.	
ax agent's signature	
Day Month Year	
Date / / /	
Fax agent's contact details	
Title: Mr Miss Ms Other	
amily name	
Carter	
First given name Other given names	
Lindsay Raymond	
Fax agent's practice	
Carter Woodgate Pty Ltd	
Tax agent's phone number Tax agent number	
0892502144 METCALF 64104000	

OFFICIAL: Sensitive (when completed)

The Metcalf Superannuation Fund

Detailed Purchase and Disposal Report

For The Period 01 July 2022 - 30 June 2023

Transaction Date	Description	Units	Unit Price \$	Amount \$
Fixed Interest S	Securities (Australian) (72400)			
NAB Term Dep	posit x5439 (METCALF_NABTERMDEPO1)			
01/07/2022	Amend Term Deposit Closing Balance - FY22			11.44
30/06/2023	Term Deposit Interest - FY23			60.28
		0.00		71.72
NAB Term Dep	posit x3359 (METCALF_NABTERMDEPOS)			
30/06/2023	Term Deposit Interest - FY23			172.27
		0.00		172.27

SMSF Audit - Document Checklist

	Yes	No	N/A
Copy of signed Audit Engagement Letter by the Trustees			
Copy of signed Trustee Representation Letter			
Copy of Financial Statements			
Copy of Tax Return completed			
Proof of Trustees (individual – document signed by Trustees accepting to act as Trustees or Company Trustee confirmation of Directors)			
Copy of signed Pension Documentations			
Copy of signed Bare Trust if there is a LRBA in the Fund			
Actuarial Certificate (if Fund is partially in Accumulation and Pension phase)			
Life Insurance Statements			
Corporate Trustee Annual Statement - ASIC			
ATO Portal Reports			
Investment Summary Report			
Members Statements			
Notes to Financial Statements			
Statement of Taxable Income / Income Tax Provision			
Change of Trustee (signed)			
Members added / resigned (signed)			
Latest version of Trust Deed (signed)			
Amended Investment Strategy (signed)			

	Yes	No	N/A
Change in tax status i.e.: Member moved from accumulation to pension phase			
ATO correspondence received relating to any significant events			
Prior year Audit Management Letter points addressed			
Minutes in place or drafted for actions taken during income year .			
Copy of signed Fund Trust Deed			
Copy of signed Member applications and Trustee consents			
Copy of signed ATO Trustee Declarations (appointments after 1 July 2007)			
Any ATO correspondence received relating to any significant events			
Copy of signed Latest Binding Death Benefit Nominations on files			
General authority (should external verifications required for bank, employer or insurance company)			
Copy of signed Engagement Letter and Audit Representation Letter			
Copy of signed Financial Statements (including notes), Member Statements, Trial Balance, General Ledger for current year			
Is Corporate Trustee a sole purpose SMSF Trustee			
Minutes in place or drafted for actions taken during income year			
Bank statements which show full details such as account name, closing balances as at 30 June			
Bank confirmation recommended for balances > 10% of asset value and/or where originals not received			

Share in Listed and Unlisted Companies / Trusts

Dividend notices and trust distributions/annual tax statements		
SRN/HIN details (including holding name and postcode)		
Acquisition and disposal documentation		
Financials and Tax Return for Unlisted Unit Trust		
Share holding statement / Portfolio statement		

	Yes	No	N/A
Annual Tax Statements and transaction reports			
Annual portfolio / holding statement			

Related Party Investments

Financial statements (property in related entities–also complete the Property section)		
Evidence of ownership		
Market value calculations / Trustee valuation calculations		

Investment Property

Copy of property Title Deeds documents e.g. title search		
Documentation to support value of the property		
Copy of most recent lease agreements, including details on lessee		
Evidence of rental being at market rates		
Insurance policy		
Acquisition and disposal documentation		
Bare Trust Documentations (if SMSF has borrowings)		

Other Assets (e.g.: artwork, jewellery, wine, sundry debtors, loans)

Acquisition documentation to support ownership, and disposal documentation		
Documentation to support value		
Lease / loan agreements, including details on lessee / recipient		
Evidence of rental / interest being at market rates		
Details of asset location and insurance policy		
Confirmation asset not for private use and/or enjoyment by Members or related parties		

Other Liabilities

	Yes	No	N/A
Supporting documentation			
Member benefit calculate			

Income & Expenditure

Contributions - confirmation from employer for concessional contributions, work test confirmation for Member who is over 65 and wants to make contributions.		
Insurance – copy of policy confirming ownership, life insured, cover type and premiums		
Pension / benefit payments – condition of release (under 65), PAYG summary (under 60)		
Other income and expenses documentation		
Pension Minute for Fund with balance over \$1.6m		
CGT relief calculation		

Tax

Annual return completed for the current year		
Tax losses, both Revenue and Capital, carried over from previous year tax return to		
the current year correctly		
Income tax calculation / work papers		
Payment documentation - including PAYG and Supervisory Levy		
Actuarial certificate, if applicable		