

## **The Robinson Family Superannuation Fund**

ABN 65 069 902 944 Trustees: Graeme Robinson & Ann Robinson

> Financial Statement For the year ended 30 June 2023



# The Robinson Family Superannuation Fund Reports

## **Table of Contents**

Report Name	Page No.
Fund Details Report	1
General Ledger Account Movement Report	13
Investment Summary Report	53
Investment Revaluation Report	56
Investment Movement Summary Report	58
Detailed Investment Transactions Report	61
Investment Income Summary Report	67
Distribution Reconciliation	70
Realised Capital Gains Report	72
Unrealised Capital Gains Report	79
Tax Accounting Reconciliation	83
Annual Return - SMSF	85
Annual Return CGT Schedule - SMSF	97
Annual Return Losses Schedule - SMSF	100



Fund Details	
Fund Start Date	12 May 1994
Fund Code	ROBINSONSF
Name	The Robinson Family Superannuation Fund
Previous Name	
Legal Type	SMSF
Is Resident	True
ABN	65 069 902 944
TFN	*****
SFN	
RSE Registration Number	
RSE Effective Date	

#### **Fund Contact Details**

Phone	0732262966
Fax	
Email	grr@flatheadv8s.com
URL	
Use Physical Address for Mailing	True
Physical Address	
Line 1	10 Treehaven Way
Line 2	
Line 3	
Suburb	MALENY
State	QLD
Postcode	4552
Validate Address	False

### Trust Deeds

Deed Date Jurisdiction Trustee Name Deed Source Comments	12 May 1994 QLD Graeme Robinson and Ann Not Supplied	Date Printed Deed Type Robinson	Establishment
Deed Date Jurisdiction Trustee Name Deed Source Comments	3 February 2004 QLD Graeme Robinson and Ann Not Supplied	Date Printed Deed Type Robinson	Amendment
Deed Date Jurisdiction Trustee Name Deed Source Comments	20 July 2005 QLD Graeme Robinson and Ann Not Supplied	<b>Date Printed</b> <b>Deed Type</b> Robinson	Amendment

Financial Year	Rate Of Return
2024	Not Recorded
2023	Not Recorded
2022	Not Recorded
2021	Not Recorded
2020	Not Recorded
2019	Not Recorded
2018	Not Recorded
2017	Not Recorded
2016	Not Recorded
2015	Not Recorded
2014	Not Recorded
2013	Not Recorded
2012	Not Recorded
2011	Not Recorded
2010	Not Recorded
2009	Not Recorded
2008	Not Recorded
2007	Not Recorded
2006	Not Recorded
2005	Not Recorded
2004	Not Recorded
2003	Not Recorded
2002	Not Recorded
2001	Not Recorded
2000	Not Recorded
1999	Not Recorded
1998	Not Recorded
1997	Not Recorded
1996	Not Recorded
1995	Not Recorded
1994	Not Recorded

	Fund Details Repo	1	
Fund Settings			
Annual Return Address Default	Fund		
Fund Policy			
Fund Policy Start Date			
Fund Policy End Date	30 June 2022		
GST			
GST Status	Non-Registered		
GST Status Date	0		
GST Tax Period			
Pensions			
Segregate for Pension Purposes			
Pension Exempt % (Actuarial)			
Pension Exempt % (Expenses)			
Tax Effect Accounting			
Use Tax Effect Accounting	True		
Capital Loss Provision %			
Income Loss Provision %			
Unrealised Gains Provision %			
Fund Dallau			
Fund Policy	1. July 2022		
Fund Policy Start Date	1 July 2022		
Fund Policy End Date			
GST Chature	De sistere d		
GST Status	Registered		
GST Status Date			
GST Tax Period	Annually		
Pensions			
Segregate for Pension Purposes	False		
Pension Exempt % (Actuarial)	100.00%		
Pension Exempt % (Expenses)			
Tax Effect Accounting			
Use Tax Effect Accounting	False		
Capital Loss Provision %	0.00%		
Income Loss Provision %	0.00%		
Unrealised Gains Provision %	0.00%		
Asset Strategies			
Asset Class	Minimum	Maximum	Target
Australian Equities	45.00	85.00	
Cash	0.00	30.00	
Listed Property	0.00	20.00	
Other	0.00	50.00	
Holding References			
Reference	ROB0708RS		
Reference Type	Externalld		
Start Date			
End Date			
Enabled	True		
	IIUe		

ode and Description	MBL962129078 - Macquarie CMA #9078
Account Type	Bank Account
BSB	182-512
Account Number	962129078
Account Name	The Robinson Family Superannuation Fund
Operational Account	True
Holding Reference Type	
Holding Reference	
In-House Asset	False
ode and Description	STG028217404 - St. George Investment Cash #7404
Account Type	Bank Account
BSB	114-879
Account Number	28217404
Account Name	Graeme Robinson & Ann Robinson ATF The Robinson Family Superannuation Fund
Operational Account	True
Holding Reference Type	
Holding Reference	
In-House Asset	False
ode and Description	STG419966584 - St. George DIY Super Saver #6584
Account Type	Bank Account
BSB	114-879
Account Number	419966584
Account Name	Graeme Robinson & Ann Robinson ATF The Robinson Family Superannuation Fund
Operational Account	True
Holding Reference Type	
Holding Reference	
In-House Asset	False

#### **Investment Accounts**

Code and Description	4OzGold - 1oz Ainslie Gold Bullion
Holding Reference Type	ExternalId
Holding Reference	ROB0708RS
Security Issue Code	4 Oz Gold
Market Type Code	UN
Unlisted Security Type Code	UnlistedTrust
In-House Asset	False
Code and Description	9KgSilver - 1kg Ainslie Silver Bullion
Holding Reference Type	Externalld
Holding Reference	ROB0708RS
Security Issue Code	9 Kg Silver
Market Type Code	UN
Unlisted Security Type Code	UnlistedTrust
In-House Asset	False
Code and Description	ALD - Ampol Limited
Holding Reference Type	Externalld
Holding Reference	ROB0708RS
-	ALD
Security Issue Code	
Market Type Code	LM
Unlisted Security Type Code	
In-House Asset	False
Code and Description	AMC - Amcor PLC - Cdi 1:1 Foreign Exempt Nyse
Holding Reference Type	ExternalId
Holding Reference	ROB0708RS
Security Issue Code	AMC
Market Type Code	LM
Unlisted Security Type Code	
In-House Asset	False
Code and Description	ANZ - ANZ Group Holdings Limited
Holding Reference Type	Externalld
Holding Reference	ROB0708RS
Security Issue Code	
•	ANZ
Market Type Code	LM
Unlisted Security Type Code	Falsa
In-House Asset	False
Code and Description	ANZDA - ANZ Group Holdings Limited - Ordinary Fully Paid Deferred Settlement
Holding Reference Type	ExternalId
Holding Reference	ROB0708RS
Security Issue Code	ANZDA
Market Type Code	LM
Unlisted Security Type Code	
Unlisted Security Type Code In-House Asset	False
• • •	False ANZR - Australia And New Zealand Banking Group Limited - Rights- Appsclose 15Aug2022 Us Prohibited

	Fund Details Report
Holding Reference	ROB0708RS
Security Issue Code	ANZR
Market Type Code	LD
Unlisted Security Type Code	
In-House Asset	False
Code and Description	AZJ - Aurizon Holdings Limited
Holding Reference Type	ExternalId
Holding Reference	ROB0708RS
Security Issue Code	AZJ
Market Type Code	LM
Unlisted Security Type Code	
In-House Asset	False
Code and Description	PUD PUD Crown Limited
Holding Reference Type	BHP - BHP Group Limited ExternalId
Holding Reference	ROB0708RS
Security Issue Code	BHP
Market Type Code	LM
Unlisted Security Type Code	LIM
In-House Asset	False
Code and Description	BXB - Brambles Limited
Holding Reference Type	ExternalId
Holding Reference	ROB0708RS
Security Issue Code	BXB
Market Type Code	LM
Unlisted Security Type Code	
In-House Asset	False
Code and Description	CBA - Commonwealth Bank Of Australia.
Holding Reference Type	Externalld
Holding Reference	ROB0708RS
Security Issue Code	CBA
Market Type Code	LM
Unlisted Security Type Code	
In-House Asset	False
Code and Description	CGF - Challenger Limited
Holding Reference Type	Externalld
Holding Reference	ROB0708RS
Security Issue Code	CGF
Market Type Code	LM
Unlisted Security Type Code	Felee
In-House Asset	False
Code and Description	CLW - Charter Hall Long Wale REIT - Fully Paid Units Stapled Securities
Holding Reference Type	ExternalId
Holding Reference	ROB0708RS
Security Issue Code	CLW
Market Type Code	LM
Unlisted Security Type Code	
In-House Asset	False

Code and Description	DXS - Dexus - Fully Paid Units Stapled Securities
Holding Reference Type	ExternalId
Holding Reference	ROB0708RS
Security Issue Code	DXS
Market Type Code	LM
Unlisted Security Type Code	
In-House Asset	False
Code and Description	ETH1 - Ethereum
Holding Reference Type	Externalld
Holding Reference	ROB0708RS
Security Issue Code	ETH1
Market Type Code	UN
Unlisted Security Type Code	UnlistedTrust
In-House Asset	False
Code and Description	HLS - Healius Limited
Holding Reference Type	ExternalId
Holding Reference	ROB0708RS
Security Issue Code	HLS
Market Type Code	LM
Unlisted Security Type Code	
In-House Asset	False
Code and Description	HLS_R - HLS_R
Holding Reference Type	Externalld
Holding Reference	ROB0708RS
Security Issue Code	HLS_R
Market Type Code	UN
Unlisted Security Type Code	UnlistedDerivative
In-House Asset	False
Code and Description	HLSAQ - Healius Limited - Ordinary Fully Paid Deferred
Holding Reference Type	Externalld
Holding Reference	ROB0708RS
Security Issue Code	HLSAQ
Market Type Code	LM
Unlisted Security Type Code In-House Asset	False
Code and Description	HLSNB - Healius Limited - Ordinary Fully Paid New
Holding Reference Type	ExternalId
Holding Reference	ROB0708RS
Security Issue Code	HLSNB
Market Type Code	LM
Unlisted Security Type Code	
In-House Asset	False
Code and Description	LNK - Link Administration Holdings Limited
Holding Reference Type	Externalld
Holding Reference	ROB0708RS
Security Issue Code	LNK
Market Type Code	LM

False
MIN - Mineral Resources Limited
ExternalId
ROB0708RS
MIN
LM
False
NAB - National Australia Bank Limited
ExternalId
ROB0708RS
NAB
LM
False
NCM - Newcrest Mining Limited
Externalld
ROB0708RS
NCM
LM
E de c
False
NEM - Newmont Corporation - Cdi 1:1 Foreign Exempt Nyse
Externalld
ROB0708RS
NEM
LM
False
NSR - National Storage REIT - Fully Paid Ordinary/Units Stapled Securities
ExternalId
ROB0708RS
NSR
LM
False
PXA - Pexa Group Limited
ExternalId
ROB0708RS
PXA
PXA LM
-

Code and Description

QAU - Betashares Gold Bullion ETF - Currency Hedged - Betashares Gold Bullion ETF - Currency Hedged

	Fund Details Report
Holding Poference Type	Externalld
Holding Reference Type	ROB0708RS
Holding Reference	
Security Issue Code	QAU
Market Type Code	LM
Unlisted Security Type Code In-House Asset	Felee
In-House Asset	False
Code and Description	RIO - Rio Tinto Limited
Holding Reference Type	Externalld
Holding Reference	ROB0708RS
Security Issue Code	RIO
Market Type Code	LM
Unlisted Security Type Code	
In-House Asset	False
Code and Description	SUN - Suncorp Group Limited
Holding Reference Type	ExternalId
Holding Reference	ROB0708RS
Security Issue Code	SUN
Market Type Code	LM
Unlisted Security Type Code	
In-House Asset	False
Code and Description	TCL - Transurban Group - Fully Paid Ordinary/Units Stapled Securities
Holding Reference Type	Externalld
Holding Reference	ROB0708RS
Security Issue Code	TCL
Market Type Code	LM
Unlisted Security Type Code	
In-House Asset	False
Code and Description	WBC - Westpac Banking Corporation
Holding Reference Type	Externalld
Holding Reference	ROB0708RS
Security Issue Code	WBC
Market Type Code	LM
Unlisted Security Type Code	
In-House Asset	False
Code and Description	WDS - Woodside Energy Group Ltd
Holding Reference Type	Externalld
Holding Reference	ROB0708RS
Security Issue Code	WDS
Market Type Code	LM
Unlisted Security Type Code	
In-House Asset	False
Code and Description	WES - Wesfarmers Limited
Holding Reference Type	Externalld
Holding Reference	ROB0708RS
Security Issue Code	WES
Market Type Code	LM
Unlisted Security Type Code	

	Fund Details Report	
In-House Asset	False	
Code and Description	WOW - Woolworths Group Limited	
Holding Reference Type	ExternalId	
Holding Reference	ROB0708RS	
Security Issue Code	WOW	
Market Type Code	LM	
Unlisted Security Type Code		
In-House Asset	False	

#### **Member Details**

Member Number	ROBANN00001P
Title	MRS
First Name	Ann
Middle Names	Esme
Family Name	Robinson
Gender	Female
Date of Birth	19 January 1947
Date of Death	
Preferred Salutation	
Preferred Name	
Contact Details	
Preferred Voice Contact	
Preferred Written Contact	
Home Phone	0732262966
Work Phone	
Mobile	
Fax	
Direct	
Email	
Use Physical Address for Mailing	True
Physical Address	
Line 1	10 Treehaven Way
Line 2	
Line 3	
Suburb	Maleny
State	Queensland
Postcode	4552
Validate Address	False
Member Details	
Join Fund Date	20 July 2005
Leave Fund Date	
ESP Start Date	12 May 1994
Australian Resident	True
TFN	*****
Claim Tax Free Threshold	True
Death Sum Insured	\$0.00
TPD Sum Insured	\$0.00
Salary Continuance Sum Insured	\$0.00
Pension Accounts	
Pension Account Name	MLP_AR - 01
Pension Type	TAPS
Start Date	1 July 2005
Crystallisation Date	1 July 2005
Pension Account Name	ABP_AR - 01
Pension Type	AccountBased
Start Date	1 July 2011
Crystallisation Date	1 July 2011

Member Number	ROBGRA00001P
Title	MR
First Name	Graeme

Middle Names	Ronald
Family Name	Robinson
Gender	Male
Date of Birth	17 August 1947
Date of Death	
Preferred Salutation	
Preferred Name	
Contact Details	
Preferred Voice Contact	
Preferred Written Contact	
Home Phone	0732262966
Work Phone	
Mobile	
Fax	
Direct	
Email	grr@flatheadv8s.com
Use Physical Address for Mailing	True
Physical Address	
Line 1	10 Treehaven Way
Line 2	
Line 3	
Suburb	Maleny
State	Queensland
Postcode	4552
Validate Address	False
Member Details	
Join Fund Date	20 July 2005
Leave Fund Date	
ESP Start Date	12 May 1994
Australian Resident	True
TFN	*****
Claim Tax Free Threshold	True
Death Sum Insured	\$0.00
TPD Sum Insured	\$0.00
Salary Continuance Sum Insured	\$0.00
Pension Accounts	<b>+00</b>
Pension Account Name	ABP_GR - 01
Pension Type	AccountBased
Start Date	1 July 2011
Crystallisation Date	1 July 2011
Pension Account Name	MLP_GR - 01
Pension Type	TAPS
Start Date	1 July 2005
Crystallisation Date	1 July 2005
Orystanisation Date	1 July 2000



#### The Robinson Family Superannuation Fund **General Ledger Account Movement** For the period from 1 July 2022 to 30 June 2023

Date	Description	Quantity	Debits	Credits	Balance	e
Incom	•					
	ent Gains					
	ins - Other Assets					
1kg Air	nslie Silver Bullion					
01/07/2022	Opening Balance				\$0.00	
	Market Value Adjustment			\$1,569.69	\$1,569.69	CR
30/06/2023	Market Value Adjustment		\$1,108.59		\$461.10	CR
30/06/2023	Closing Balance				\$461.10	CR
1oz Air	nslie Gold Bullion					
01/07/2022	Opening Balance				\$0.00	
02/03/2023	Market Value Adjustment		\$13,415.00		\$13,415.00	DR
03/04/2023	Market Value Adjustment		\$31,985.00		\$45,400.00	DR
01/06/2023	Market Value Adjustment			\$51,726.64	\$6,326.64	CR
05/06/2023	Sales Receipt			\$1,915.15	\$8,241.79	CR
30/06/2023	Market Value Adjustment		\$5,106.24		\$3,135.55	CR
30/06/2023	Closing Balance				\$3,135.55	CR
Ethere	um					
01/07/2022	Opening Balance				\$0.00	
01/06/2023	Market Value Adjustment			\$8,070.56	\$8,070.56	CR
30/06/2023	Market Value Adjustment			\$567.09	\$8,637.65	CR
30/06/2023	Closing Balance				\$8,637.65	CR
Market Ga	ins - Shares in Listed Companies					
Amcor	PLC - Cdi 1:1 Foreign Exempt Nyse					
01/07/2022	Opening Balance				\$0.00	
02/03/2023	Market Value Adjustment		\$4,228.00		\$4,228.00	DR
03/04/2023	Market Value Adjustment			\$952.00	\$3,276.00	DR
03/05/2023	Market Value Adjustment		\$5,488.00		\$8,764.00	DR
01/06/2023	Market Value Adjustment		\$174.90		\$8,938.90	DR
04/06/2023	Market Value Adjustment		\$913.10		\$9,852.00	DR
30/06/2023	Market Value Adjustment			\$595.50	\$9,256.50	DR
30/06/2023	Closing Balance				\$9,256.50	DR
Ampol	Limited					
01/07/2022	Opening Balance				\$0.00	
11/07/2022	132727 SOLD 680 ALD @ 33.1268			\$4,751.12	\$4,751.12	CR
02/03/2023	Market Value Adjustment		\$6,976.65		\$2,225.53	DR
03/04/2023	Market Value Adjustment		\$2,886.73		\$5,112.26	DR
03/05/2023	Market Value Adjustment		\$1,905.47		\$7,017.73	DR
01/06/2023	Market Value Adjustment			\$3,639.79	\$3,377.94	DR
04/06/2023	Market Value Adjustment		\$110.38		\$3,488.32	DR
30/06/2023	Market Value Adjustment		\$2,731.82		\$6,220.14	DR
30/06/2023	Closing Balance				\$6,220.14	DR
ANZ G	roup Holdings Limited					
01/07/2022	Opening Balance				\$0.00	
02/03/2023	Market Value Adjustment			\$4,501.50	\$4,501.50	CR
03/04/2023	Market Value Adjustment		\$1,176.00		\$3,325.50	CR
03/05/2023	Market Value Adjustment			\$1,944.00	\$5,269.50	CR
01/06/2023	Market Value Adjustment		\$3,120.00		\$2,149.50	CR
04/06/2023	Market Value Adjustment			\$96.00	\$2,245.50	CR
30/06/2023				\$2,256.00	\$4,501.50	CR
	Closing Balance					

#### The Robinson Family Superannuation Fund General Ledger Account Movement For the period from 1 July 2022 to 30 June 2023

	-	eriod from 1 July 2022				
Date	Description	Quantity	Debits	Credits	Balanc	e
Incom	e					
Aurizor	n Holdings Limited					
01/07/2022	Opening Balance				\$0.00	
02/03/2023	Market Value Adjustment		\$6,781.60		\$6,781.60	DR
03/04/2023	Market Value Adjustment			\$1,107.20	\$5,674.40	DR
03/05/2023	Market Value Adjustment			\$553.60	\$5,120.80	DR
01/06/2023	Market Value Adjustment			\$1,799.20	\$3,321.60	
04/06/2023	Market Value Adjustment			\$415.20	\$2,906.40	
30/06/2023	Market Value Adjustment			\$4,567.20	\$1,660.80	
	Closing Balance				\$1,660.80	CR
	roup Limited					
	Opening Balance				\$0.00	
02/03/2023	Market Value Adjustment			\$15,096.00	\$15,096.00	
03/04/2023	Market Value Adjustment		\$2,397.60		\$12,698.40	
03/05/2023	Market Value Adjustment		\$8,214.00		\$4,484.40	
01/06/2023	Market Value Adjustment		\$2,664.00	<b>#0.040.00</b>	\$1,820.40	
04/06/2023	Market Value Adjustment			\$2,619.60	\$4,440.00	
30/06/2023	Market Value Adjustment			\$3,862.80	\$8,302.80	
30/06/2023 Brombl	Closing Balance es Limited				\$8,302.80	UR
					<b>*</b> ****	
	Opening Balance			¢5,000,00	\$0.00	
02/03/2023	Market Value Adjustment			\$5,900.00 \$1,000.00	\$5,900.00 \$6,000.00	
03/04/2023 03/05/2023	Market Value Adjustment Market Value Adjustment			\$1,650.00	\$6,900.00 \$8,550.00	
01/06/2023	Market Value Adjustment		\$1,000.00	\$1,000.00	\$7,550.00	
04/06/2023	Market Value Adjustment		\$875.00		\$6,675.00	
30/06/2023	Market Value Adjustment		<i><b>Q</b>070.00</i>	\$3,410.55	\$10,085.55	
	Closing Balance			φο, ποιοσ	\$10,085.55	
	nger Limited				+ ,	
	Opening Balance				\$0.00	
02/03/2023	Market Value Adjustment			\$2,430.40	\$2,430.40	CR
03/04/2023	Market Value Adjustment		\$4,947.60	ψ2,400.40	\$2,517.20	
	Market Value Adjustment		\$1,128.40		\$3,645.60	
01/06/2023	Market Value Adjustment		•••••	\$868.00	\$2,777.60	
04/06/2023	Market Value Adjustment			\$263.73	\$2,513.87	
30/06/2023	Market Value Adjustment			\$1,313.30	\$1,200.57	
	Closing Balance				\$1,200.57	
	onwealth Bank Of Australia.					
01/07/2022	Opening Balance				\$0.00	
02/03/2023	Market Value Adjustment			\$4,094.28	\$4,094.28	CR
03/04/2023	Market Value Adjustment			\$1,346.40	\$5,440.68	CR
03/05/2023	Market Value Adjustment		\$599.76		\$4,840.92	CR
01/06/2023	Market Value Adjustment		\$911.88		\$3,929.04	CR
04/06/2023	Market Value Adjustment			\$67.32	\$3,996.36	CR
30/06/2023	Market Value Adjustment			\$2,056.32	\$6,052.68	CR
30/06/2023	Closing Balance				\$6,052.68	CR
Healius	s Limited					
01/07/2022	Opening Balance				\$0.00	
02/03/2023	Market Value Adjustment		\$7,049.00		\$7,049.00	DR
03/04/2023	Market Value Adjustment			\$3,657.50	\$3,391.50	DR
03/05/2023	Market Value Adjustment		\$798.00		\$4,189.50	DR
01/06/2023	Market Value Adjustment			\$465.50	\$3,724.00	
04/06/2023	Market Value Adjustment		\$133.00		\$3,857.00	
30/06/2023	Market Value Adjustment			\$598.50	\$3,258.50	DR
	Closing Balance			• • • • • •	\$3,258.50	

Date	Description		Quantity	Debits	Credits	Balanc	e
Incom	e						
Link Ac	ministration Holding	s Limited					
01/07/2022	Opening Balance					\$0.00	
02/03/2023	Market Value Adjustment			\$228.92		\$228.92	DR
03/04/2023	Market Value Adjustment				\$41.60	\$187.32	DR
03/05/2023	Market Value Adjustment			\$208.00		\$395.32	DR
01/06/2023	Market Value Adjustment			\$353.60		\$748.92	DR
04/06/2023	Market Value Adjustment			\$62.40		\$811.32	DR
30/06/2023	Market Value Adjustment			\$1,289.60		\$2,100.92	DR
	Closing Balance					\$2,100.92	DR
	al Australia Bank Limi	ted					
	Opening Balance				¢2 102 02	\$0.00	
02/03/2023 03/04/2023	Market Value Adjustment			\$2,040.56	\$3,193.92	\$3,193.92	
03/04/2023	Market Value Adjustment Market Value Adjustment			\$2,040.50	¢1 410 52	\$1,153.36	
01/06/2023	Market Value Adjustment			\$5,567.18	\$1,419.52	\$2,572.88 \$2,994.30	
04/06/2023	Market Value Adjustment			\$554.50		\$3,548.80	
30/06/2023	Market Value Adjustment			\$334.30	\$1,286.44	\$2,262.36	
	Closing Balance				ψ1,200.44	\$2,262.36	
	est Mining Limited					.,	
	Opening Balance					\$0.00	
02/03/2023	Market Value Adjustment				\$27,993.00	\$27,993.00	CR
03/04/2023	Market Value Adjustment				\$22,971.00	\$50,964.00	
03/05/2023	Market Value Adjustment				\$25,575.00	\$76,539.00	CR
01/06/2023	Market Value Adjustment			\$26,226.00		\$50,313.00	CR
04/06/2023	Market Value Adjustment				\$11,160.00	\$61,473.00	CR
30/06/2023	Market Value Adjustment			\$10,044.00		\$51,429.00	CR
30/06/2023	Closing Balance					\$51,429.00	CR
Pexa G	roup Limited						
01/07/2022	Opening Balance					\$0.00	
02/03/2023	Market Value Adjustment			\$325.60		\$325.60	DR
03/04/2023	Market Value Adjustment				\$1,211.07	\$885.47	CR
03/05/2023	Market Value Adjustment			\$580.65		\$304.82	CR
01/06/2023	Market Value Adjustment				\$265.44	\$570.26	CR
04/06/2023	Market Value Adjustment				\$138.25	\$708.51	CR
30/06/2023	Market Value Adjustment				\$99.54	\$808.05	
	Closing Balance					\$808.05	CR
Rio Tin	to Limited						
01/07/2022	Opening Balance					\$0.00	
02/03/2023	Market Value Adjustment				\$8,043.80	\$8,043.80	
03/04/2023	Market Value Adjustment			\$2,086.80		\$5,957.00	
03/05/2023	Market Value Adjustment			\$3,711.10		\$2,245.90	
01/06/2023	Market Value Adjustment			\$499.50		\$1,746.40	
04/06/2023					\$1,010.10	\$2,756.50	
					\$1,679.80	\$4,436.30	
	Closing Balance					\$4,436.30	CR
						\$0.00	
02/03/2023	Opening Balance Market Value Adjustment				\$7,292.40	\$0.00 \$7,292.40	CP
02/03/2023	Market Value Adjustment			\$2,224.80	ψ1,232.40	\$7,292.40	
03/05/2023	Market Value Adjustment			ΨΖ,ΖΖΫ.ΟΟ	\$782.80	\$5,850.40	
01/06/2023	Market Value Adjustment				\$3,955.20	\$9,805.60	
04/06/2023	Market Value Adjustment			\$247.20	÷0,000.20	\$9,558.40	
30/06/2023	Market Value Adjustment				\$782.80	\$10,341.20	
	Closing Balance					\$10,341.20	
	E.comy Bulance					÷,•	

#### The Robinson Family Superannuation Fund General Ledger Account Movement For the period from 1 July 2022 to 30 June 2023

Date	For the period from 1	uantity	Debits	Credits	Balance	
-		uantity	Debits	Credits	Dalalice	
Incom						
	mers Limited					
	Opening Balance			<b>A</b> 0 404 <b>7</b> 0	\$0.00	~ ~
02/03/2023	Market Value Adjustment			\$3,121.70	\$3,121.70	
03/04/2023	Market Value Adjustment			\$1,791.40	\$4,913.10	
03/05/2023	Market Value Adjustment Market Value Adjustment		\$1,860.30	\$137.80	\$5,050.90 \$3,190.60	
	Market Value Adjustment		\$68.90		\$3,121.70	
	Market Value Adjustment		<i>\</i> 00.00	\$1,065.00	\$4,186.70	
	Closing Balance			¢ 1,000100	\$4,186.70	
	c Banking Corporation				• • •	
-	Opening Balance				\$0.00	
27/01/2023	313308 SOLD 630 WBC @ 23.6264		\$5,465.08		\$5,465.08	DR
02/03/2023	Market Value Adjustment			\$13,401.51	\$7,936.43	CR
03/04/2023	Market Value Adjustment			\$625.00	\$8,561.43	CR
03/05/2023	Market Value Adjustment			\$675.00	\$9,236.43	CR
01/06/2023	Market Value Adjustment		\$4,358.70		\$4,877.73	CR
04/06/2023	Market Value Adjustment		\$204.00		\$4,673.73	CR
30/06/2023	Market Value Adjustment			\$2,720.00	\$7,393.73	CR
	Closing Balance				\$7,393.73	CR
Woods	ide Energy Group Ltd					
	Opening Balance			A 4 000 50	\$0.00	~ -
25/07/2022	145742 SOLD 861 WDS @ 30.9848			\$1,266.59	\$1,266.59	
02/03/2023	Market Value Adjustment		¢4.269.00	\$5,454.47	\$6,721.06	
03/04/2023	Market Value Adjustment		\$4,368.00		\$2,353.06	
03/05/2023	Market Value Adjustment Market Value Adjustment		\$2,080.00	\$1,989.00	\$273.06	
01/06/2023	Market Value Adjustment			\$507.00	\$2,262.06 \$2,769.06	
	Market Value Adjustment		\$143.00	φ307.00	\$2,626.06	
	Closing Balance		<b>\$</b> 110100		\$2,626.06	
	orths Group Limited				. ,	
	Opening Balance				\$0.00	
	Market Value Adjustment			\$596.05	\$596.05	CR
03/04/2023	Market Value Adjustment			\$1,769.81	\$2,365.86	CR
03/05/2023	Market Value Adjustment			\$715.26	\$3,081.12	
09/05/2023	436701 SOLD 217 WOW @ 38.9881			\$3,192.09	\$6,273.21	CR
01/06/2023	Market Value Adjustment		\$3,808.19		\$2,465.02	CR
04/06/2023	Market Value Adjustment		\$378.00		\$2,087.02	CR
30/06/2023	Market Value Adjustment			\$1,526.00	\$3,613.02	CR
30/06/2023	Closing Balance				\$3,613.02	CR
Market Gai	ns - Stapled Securities					
Charter	<sup>r</sup> Hall Long Wale REIT - Fully Paid Units Stapled Sec	urities				
	Opening Balance				\$0.00	
02/03/2023	Market Value Adjustment			\$1,908.00	\$1,908.00	
	Market Value Adjustment		\$2,146.50		\$238.50	
	Market Value Adjustment		\$79.50	<b>4 1 3 3 3</b>	\$318.00	
	Market Value Adjustment			\$472.30	\$154.30	
	Market Value Adjustment		<b>#0.007.00</b>	\$109.60	\$263.90	
	Market Value Adjustment		\$3,397.60		\$3,133.70	
	Closing Balance				\$3,133.70	DR
	- Fully Paid Units Stapled Securities				¢0.00	
02/03/2023	Opening Balance Market Value Adjustment		\$2,932.22		<b>\$0.00</b> \$2,932.22	DR
03/04/2023	Market Value Adjustment		\$2,340.00		\$5,272.22	
03/05/2023	Market Value Adjustment		\$630.00		\$5,902.22	
	Market Value Adjustment		<i>Q</i> 000.00	\$2,655.00	\$3,247.22	
	Market Value Adjustment			\$946.50	\$2,300.72	
	Market Value Adjustment		\$2,659.50	÷ - · - · • •	\$4,960.22	
	, ···		. ,		÷ .,: 30.22	

Date	Description	Quantity	Debits	Credits	Balanc	е
Incom	e					
30/06/2023	Closing Balance				\$4,960.22	DR
Nationa	al Storage REIT - Fully Paid Ordinary/U	nits Stapled Securities				
01/07/2022	Opening Balance				\$0.00	
	Market Value Adjustment			\$4,998.40	\$4,998.40	CR
03/04/2023	Market Value Adjustment			\$1,093.40	\$6,091.80	CR
03/05/2023	Market Value Adjustment		\$1,405.80		\$4,686.00	CR
01/06/2023	Market Value Adjustment			\$1,249.60	\$5,935.60	CR
30/06/2023	Market Value Adjustment		\$2,655.40		\$3,280.20	CR
30/06/2023	Closing Balance				\$3,280.20	CR
Transu	rban Group - Fully Paid Ordinary/Units	Stapled Securities				
	Opening Balance				\$0.00	
	142735 SOLD 707 TCL @ 14.3126			\$2,145.27	\$2,145.27	CR
	Market Value Adjustment		\$3,429.72	<i> </i>	\$1,284.45	
	Market Value Adjustment		, .	\$984.20	\$300.25	
	Market Value Adjustment			\$532.00	\$231.75	
	Market Value Adjustment			\$452.20	\$683.95	
	Market Value Adjustment		\$106.40		\$577.55	CR
30/06/2023	Market Value Adjustment		\$984.20		\$406.65	DR
30/06/2023	Closing Balance				\$406.65	DR
Market Gai	ns - Units In Listed Unit Trusts					
Betash	ares Gold Bullion ETF - Currency Hedg	ed - Betashares Gold B	ullion ETF - Curre	ency Hedg		
01/07/2022	Opening Balance				\$0.00	
02/03/2023	Market Value Adjustment		\$2,459.20		\$2,459.20	DR
	Market Value Adjustment			\$15,216.30	\$12,757.10	CR
03/05/2023	Market Value Adjustment			\$7,685.00	\$20,442.10	CR
01/06/2023	505345 SOLD 15370 QAU @ 16.5570		\$14,258.15		\$6,183.95	CR
01/06/2023	Market Value Adjustment			\$3,745.99	\$9,929.94	CR
30/06/2023	Closing Balance				\$9,929.94	CR
Disposal S	uspense - Other Assets					
1oz Ain	slie Gold Bullion					
01/07/2022	Opening Balance	0.00000			\$0.00	
05/06/2023	Sales Receipt	16.00000		\$47,124.48	\$47,124.48	CR
05/06/2023	Sales Receipt	-16.00000	\$47,124.48		\$0.00	CR
30/06/2023	Closing Balance	0.00000			\$0.00	
Disposal S	uspense - Shares in Listed Companies					
	Limited					
01/07/2022	Opening Balance	0.00000			\$0.00	
11/07/2022	132727 SOLD 680 ALD @ 33.1268	680.00000		\$22,511.35	\$22,511.35	CR
11/07/2022	132727 SOLD 680 ALD @ 33.1268	-680.00000	\$22,511.35		\$0.00	CR
30/06/2023	Closing Balance	0.00000			\$0.00	
ANZ Gr	oup Holdings Limited					
01/07/2022	Opening Balance	0.00000			\$0.00	
	ANZ Takeover/Merger	11.00000		\$207.90	\$207.90	CR
03/01/2023	ANZ Takeover/Merger	14.00000		\$264.60	\$472.50	CR
	ANZ Takeover/Merger	40.00000		\$756.00	\$1,228.50	
	ANZ Takeover/Merger	85.00000		\$1,606.50	\$2,835.00	
03/01/2023	ANZ Takeover/Merger	170.00000		\$4,804.50	\$7,639.50	CR
	ANZ Takeover/Merger	210.00000		\$5,719.26	\$13,358.76	
03/01/2023	ANZ Takeover/Merger	600.00000		\$17,943.50	\$31,302.26	CR
03/01/2023	ANZ Takeover/Merger	1,270.00000		\$35,266.39	\$66,568.65	CR
03/01/2023	ANZ Takeover/Merger	-2,400.00000	\$66,568.65		\$0.00	CR

Date	Description	Quantity	Debits	Credits	Balanc	e
Incom	6					
ANZ Gr	oup Holdings Limited - Ordinary Fully Paid Defe	red Settleme	nt			
01/07/2022	Opening Balance	0.00000			\$0.00	
03/01/2023	ANZDA TO ANZ	11.00000		\$207.90	\$207.90	CR
03/01/2023	ANZDA TO ANZ	14.00000		\$264.60	\$472.50	CR
03/01/2023	ANZDA TO ANZ	40.00000		\$756.00	\$1,228.50	CR
03/01/2023	ANZDA TO ANZ	85.00000		\$1,606.50	\$2,835.00	CR
03/01/2023	ANZDA TO ANZ	170.00000		\$4,804.50	\$7,639.50	CR
03/01/2023	ANZDA TO ANZ	210.00000		\$5,719.26	\$13,358.76	CR
03/01/2023	ANZDA TO ANZ	600.00000		\$17,943.50	\$31,302.26	CR
03/01/2023	ANZDA TO ANZ	1,270.00000		\$35,266.39	\$66,568.65	CR
03/01/2023	ANZDA TO ANZ -	2,400.00000	\$66,568.65		\$0.00	CR
30/06/2023	Closing Balance	0.00000			\$0.00	
Austral	ia And New Zealand Banking Group Limited - Rig	hts-Appsclo	se 15Aug2022 Us	Prohibited		
01/07/2022	Opening Balance	0.00000			\$0.00	
25/08/2022	ANZR to ANZ; 1:15 ACCELERATED - PAITREO OF ORD SH/	14.00000			\$0.00	CR
25/08/2022	ANZR to ANZ; 1:15 ACCELERATED - PAITREO OF ORD SH/	11.00000			\$0.00	CR
25/08/2022	ANZR to ANZ; 1:15 ACCELERATED - PAITREO OF ORD SH/	40.00000			\$0.00	CR
25/08/2022	ANZR to ANZ; 1:15 ACCELERATED - PAITREO OF ORD SH/	85.00000			\$0.00	CR
25/08/2022	ANZR to ANZ; 1:15 ACCELERATED - PAITREO OF ORD SH/	150.00000			\$0.00	CR
30/06/2023	Closing Balance	0.00000			\$0.00	
Westpa	c Banking Corporation					
01/07/2022	Opening Balance	0.00000			\$0.00	
27/01/2023	313308 SOLD 630 WBC @ 23.6264	630.00000		\$14,871.43	\$14,871.43	CR
27/01/2023	313308 SOLD 630 WBC @ 23.6264	-630.00000	\$14,871.43		\$0.00	CR
30/06/2023	Closing Balance	0.00000			\$0.00	
Woods	ide Energy Group Ltd					
01/07/2022	Opening Balance	0.00000			\$0.00	
25/07/2022	145742 SOLD 861 WDS @ 30.9848	861.00000		\$26,660.30	\$26,660.30	CR
25/07/2022	145742 SOLD 861 WDS @ 30.9848	-861.00000	\$26,660.30		\$0.00	CR
	Closing Balance	0.00000			\$0.00	
	orths Group Limited					
	Opening Balance	0.00000			\$0.00	
	436701 SOLD 217 WOW @ 38.9881	217.00000		\$8,447.22	\$8,447.22	
	436701 SOLD 217 WOW @ 38.9881	-217.00000	\$8,447.22	•••,•••==	\$0.00	
	Closing Balance	0.00000	<i>•••</i> , •••==		\$0.00	
	suspense - Stapled Securities				•••••	
•	rban Group - Fully Paid Ordinary/Units Stapled S	ecurities				
	Opening Balance	0.00000			\$0.00	
	142735 SOLD 707 TCL @ 14.3126	707.00000		\$10,105.81	\$10,105.81	
	142735 SOLD 707 TCL @ 14.3126	-707.00000	\$10,105.81	\$10,105.01	\$10,105.81	
	-	0.00000	φ10,105.01		\$0.00 \$0.00	
	Closing Balance	0.00000			φυ.00	
-	Suspense - Units In Listed Unit Trusts			a maria la dar		
	ares Gold Bullion ETF - Currency Hedged - Betas		Sumon EIF - Curr	ency nedg		
	Opening Balance	0.00000			\$0.00	
		5,370.00000		\$254,312.94	\$254,312.94	
01/06/2023	505345 SOLD 15370 QAU @ 16.5570 -1	5,370.00000	\$254,312.94		\$0.00	CR
	Closing Balance	0.00000			\$0.00	

Date	Description	Quantity	Debits	Credits	Balance	e
Incom	6					
Investme	ent Income					
Distributio	ns - Stapled Securities					
Charte	r Hall Long Wale REIT - Fully Paid Units Sta	pled Securities				
01/07/2022	Opening Balance				\$0.00	
29/09/2022	CLW AUD DRP SUSP			\$556.50	\$556.50	CR
29/12/2022	CLW AUD DRP SUSP			\$556.50	\$1,113.00	CR
30/03/2023	CLW AUD DRP SUSP			\$556.50	\$1,669.50	CR
29/06/2023	CLW AUD DRP SUSP			\$767.20	\$2,436.70	CR
30/06/2023	Distribution - Tax Statement				\$2,436.70	CR
30/06/2023	Distribution - Tax Statement				\$2,436.70	CR
30/06/2023	Distribution - Tax Statement				\$2,436.70	CR
30/06/2023	Distribution - Tax Statement				\$2,436.70	CR
30/06/2023	Closing Balance				\$2,436.70	CR
Dexus	<ul> <li>Fully Paid Units Stapled Securities</li> </ul>					
01/07/2022	Opening Balance				\$0.00	
29/12/2022	DXS Distribution - Cash			\$1,260.00	\$1,260.00	CR
29/06/2023	DXS AUD 0.0464872 FRANKED, 30% CTR			\$1,120.02	\$2,380.02	CR
30/06/2023	Distribution - Tax Statement				\$2,380.02	CR
	Distribution - Tax Statement				\$2,380.02	CR
30/06/2023	Closing Balance				\$2,380.02	CR
Nationa	al Storage REIT - Fully Paid Ordinary/Units	Stapled Securities				
01/07/2022	Opening Balance				\$0.00	
29/12/2022	NSR AUD DRP 2% DISC			\$859.10	\$859.10	CR
29/06/2023	NSR AUD DRP 2% DISC			\$859.10	\$1,718.20	CR
30/06/2023	Distribution - Tax Statement				\$1,718.20	CR
30/06/2023	Distribution - Tax Statement				\$1,718.20	CR
30/06/2023	Closing Balance				\$1,718.20	CR
Transu	rban Group - Fully Paid Ordinary/Units Stap	oled Securities				
01/07/2022	Opening Balance				\$0.00	
29/12/2022	TCL AUD DRP NIL DISC			\$704.90	\$704.90	CR
29/06/2023	TCL AUD 0.0111946 FRANKED, 30% CTR, DRP NIL D	ISC		\$811.30	\$1,516.20	CR
30/06/2023	Distribution - Tax Statement				\$1,516.20	CR
30/06/2023	Distribution - Tax Statement				\$1,516.20	CR
30/06/2023	Closing Balance				\$1,516.20	CR
Dividends	- Shares in Listed Companies					
Ampol	Limited					
01/07/2022	Opening Balance				\$0.00	
28/09/2022	ALD AUD 1.2 FRANKED, 30% CTR			\$1,369.20	\$1,369.20	CR
30/03/2023	ALD AUD 0.5 SPEC, 1.55 FRANKED, 30% CTR			\$1,768.55	\$3,137.75	CR
30/06/2023	Closing Balance				\$3,137.75	CR
ANZ G	oup Holdings Limited					
01/07/2022	Opening Balance				\$0.00	
	ANZ AUD 0.72 FRANKED, 30% CTR, DRP NIL DISC, I	BSP		\$1,620.00	\$1,620.00	CR
15/12/2022	ANZ AUD 0.74 FRANKED, 30% CTR, DRP NIL DISC,	BSP		\$1,776.00	\$3,396.00	
	Closing Balance				\$3,396.00	
	n Holdings Limited					
Aurizo						
	-				\$0.00	
01/07/2022	Opening Balance AZJ AUD 0.109 FRANKED, 30% CTR			\$1,508.56	<b>\$0.00</b> \$1,508.56	CR
<b>01/07/2022</b> 21/09/2022	Opening Balance			\$1,508.56 \$968.80		

Date	Description	Quantity	Debits	Credits	Balanc	е
Incom	e					
BHP G	roup Limited					
01/07/2022	Opening Balance				\$0.00	
22/09/2022	BHP USD 1.75, 1.75 FRANKED, 30% CTR, DRP NIL DISC			\$5,665.08	\$5,665.08	CR
30/03/2023	BHP USD 0.9, 0.9 FRANKED, 30% CTR, DRP NIL DISC			\$3,027.27	\$8,692.35	CR
30/06/2023	Closing Balance				\$8,692.35	CR
Bramb	les Limited					
01/07/2022	Opening Balance				\$0.00	
13/10/2022	BXB USD 0.12, 0.042 FRANKED, 30% CTR, 0.078 CFI, DRP			\$431.25	\$431.25	CR
13/04/2023	BXB USD 0.1225, 0.042875 FRANKED, 30% CTR, 0.079625			\$441.75	\$873.00	CR
	Closing Balance				\$873.00	CR
Challer	nger Limited					
01/07/2022	Opening Balance				\$0.00	
21/09/2022	CGF AUD 0.115 FRANKED, 30% CTR, DRP			\$499.10	\$499.10	CR
	CGF AUD 0.12 FRANKED, 30% CTR, DRP NIL DISC			\$520.80	\$1,019.90	
	Closing Balance				\$1,019.90	CR
Commo	onwealth Bank Of Australia.					
01/07/2022	Opening Balance				\$0.00	
	CBA AUD 2.1 FRANKED, 30% CTR, DRP NIL DISC			\$1,285.20	\$1,285.20	
	CBA AUD 2.1 FRANKED, 30% CTR, DRP NIL DISC			\$1,285.20	\$2,570.40	
	Closing Balance				\$2,570.40	CR
Healius	s Limited					
	Opening Balance				\$0.00	
	HLS AUD 0.06 FRANKED, 30% CTR, DRP SUSP			\$399.00	\$399.00	
	Closing Balance				\$399.00	CR
LINK AG	dministration Holdings Limited					
	Opening Balance				\$0.00	
	LNK AUD 0.08 SPEC, 0.08 FRANKED, 30% CTR, DRP SUSF			\$332.80	\$332.80	
	LNK AUD 0.036 FRANKED, 30% CTR, NIL CFI, DRP SUSP			\$187.20	\$520.00 <b>\$520.00</b>	
	Closing Balance al Australia Bank Limited				\$520.00	UK
				¢4 040 44	\$0.00	00
	NAB AUD 0.73 FRANKED, 30% CTR, DRP NIL DISC, BSP NAB AUD 0.78 FRANKED, 30% CTR, DRP NIL DISC, BSP			\$1,619.14 \$1,730.04	\$1,619.14 \$3,349.18	
	Closing Balance			\$1,750.04	\$3,349.18 \$3,349.18	
	est Mining Limited				<i><b>t</b></i> , <b>t t</b>	
	Opening Balance				\$0.00	
	NCM USD 0.2, 0.2 FRANKED, 30% CTR, DRP NIL DISC			\$2,712.16	\$2,712.16	
	NCM USD 0.15, 0.2 SPEC, 0.35 FRANKED, 30% CTR, DRP I			\$4,850.25	\$7,562.41	
	Closing Balance			\$ 1,000.20	\$7,562.41	
	to Limited				. ,	
	Opening Balance				\$0.00	
	RIO AUD 3.837 FRANKED, 30% CTR, DRP NIL DISC			\$1,419.69	\$1,419.69	CR
	RIO AUD 3.2649 FRANKED, 30% CTR, DRP NIL DISC			\$1,208.01	\$2,627.70	
	Closing Balance				\$2,627.70	
	rp Group Limited					
	Opening Balance				\$0.00	
	SUN AUD 0.17 FRANKED, 30% CTR, DRP NIL DISC			\$700.40	\$700.40	CR
31/03/2023	SUN AUD 0.33 FRANKED, 30% CTR, DRP NIL DISC			\$1,359.60	\$2,060.00	CR

Date	Description	Quantity	Debits	Credits	Balance	e
Incom	9					
Wesfar	mers Limited					
01/07/2022	Opening Balance				\$0.00	
06/10/2022	WES AUD 1 FRANKED, 30% CTR, DRP NIL DISC			\$530.00	\$530.00	CR
28/03/2023	WES AUD 0.88 FRANKED, 30% CTR, DRP NIL DISC			\$466.40	\$996.40	CR
30/06/2023	Closing Balance				\$996.40	CR
Westpa	c Banking Corporation					
01/07/2022	Opening Balance				\$0.00	
20/12/2022	WBC AUD 0.64 FRANKED, 30% CTR, DRP NIL DISC			\$2,003.20	\$2,003.20	CR
27/06/2023	WBC AUD 0.7 FRANKED, 30% CTR, DRP NIL DISC			\$1,750.00	\$3,753.20	CR
30/06/2023	Closing Balance				\$3,753.20	CR
	ide Energy Group Ltd					
01/07/2022	Opening Balance				\$0.00	
06/10/2022	WDS USD 1.09, 1.09 FRANKED, 30% CTR, DRP NIL DISC			\$2,079.39	\$2,079.39	CR
05/04/2023	WDS USD 1.44, 1.44 FRANKED, 30% CTR, DRP SUSP			\$2,800.72	\$4,880.11	CR
30/06/2023	Closing Balance				\$4,880.11	CR
Woolwe	orths Group Limited					
01/07/2022	Opening Balance				\$0.00	
27/09/2022	WOW AUD 0.53 FRANKED, 30% CTR, DRP NIL DISC			\$486.01	\$486.01	CR
13/04/2023	WOW AUD 0.46 FRANKED, 30% CTR, DRP NIL DISC			\$421.82	\$907.83	CR
30/06/2023	Closing Balance				\$907.83	CR
Dividends	- Stapled Securities					
Transu	rban Group - Fully Paid Ordinary/Units Stapled \$	Securities				
01/07/2022	Opening Balance				\$0.00	
23/08/2022	TCL AUD 0.02170156 FRANKED, 30% CTR			\$67.34	\$67.34	CR
30/06/2023	Closing Balance				\$67.34	CR
Foreign Ind	come - Foreign Dividend - Shares in Listed Com	panies				
Amcor	PLC - Cdi 1:1 Foreign Exempt Nyse					
01/07/2022	Opening Balance				\$0.00	
28/09/2022	AMC USD 0.12			\$483.28	\$483.28	CR
13/12/2022	AMC USD 0.1225			\$544.32	\$1,027.60	CR
21/03/2023	AMC USD 0.1225			\$484.40	\$1,512.00	CR
20/06/2023	AMC USD 0.1225			\$516.04	\$2,028.04	CR
30/06/2023	Closing Balance				\$2,028.04	CR
Interest - C	ash At Bank					
Macqua	arie CMA #9078					
01/07/2022	Opening Balance				\$0.00	
29/07/2022	MACQUARIE CMA INTEREST PAID			\$49.20	\$49.20	CR
31/08/2022	MACQUARIE CMA INTEREST PAID			\$118.70	\$167.90	CR
30/09/2022	MACQUARIE CMA INTEREST PAID			\$139.64	\$307.54	CR
31/10/2022	MACQUARIE CMA INTEREST PAID			\$179.14	\$486.68	
30/11/2022	MACQUARIE CMA INTEREST PAID			\$172.90	\$659.58	
				\$193.74	\$853.32	
				\$216.94	\$1,070.26	
	MACQUARIE CMA INTEREST PAID			\$200.56	\$1,270.82	
				\$232.86	\$1,503.68	
	MACQUARIE CMA INTEREST PAID			\$234.88 \$280.70	\$1,738.56 \$2,028,35	
	MACQUARIE CMA INTEREST PAID			\$289.79 \$610.48	\$2,028.35 \$2,638,83	
	MACQUARIE CMA INTEREST PAID Closing Balance			φυ Ι υ.40	\$2,638.83 <b>\$2,638.83</b>	
30/00/2023	Crosing Datance				<i>φ</i> 2,030.03	01

Date	Description	Quantity	Debits	Credits	Balance	e
Incom	e					
St. Geo	rge DIY Super Saver #6584					
01/07/2022	Opening Balance				\$0.00	
30/07/2022	Interest			\$2.22	\$2.22	CR
31/08/2022	CREDIT INTEREST			\$5.09	\$7.31	CR
30/09/2022	CREDIT INTEREST			\$8.72	\$16.03	CR
31/10/2022	CREDIT INTEREST			\$17.80	\$33.83	CR
30/11/2022	CREDIT INTEREST			\$23.99	\$57.82	CR
31/12/2022	CREDIT INTEREST			\$24.81	\$82.63	CR
31/01/2023	CREDIT INTEREST			\$24.28	\$106.91	CR
28/02/2023	CREDIT INTEREST			\$18.61	\$125.52	CR
31/03/2023	CREDIT INTEREST			\$36.40	\$161.92	CR
29/04/2023	CREDIT INTEREST			\$27.24	\$189.16	CR
31/05/2023	CREDIT INTEREST			\$28.17	\$217.33	CR
30/06/2023	CREDIT INTEREST			\$27.04	\$244.37	CR
30/06/2023	Closing Balance				\$244.37	CR
	orge Investment Cash #7404					
01/07/2022	Opening Balance				\$0.00	
30/07/2022				\$0.03	\$0.03	CR
	CREDIT INTEREST			\$0.16	\$0.19	
	CREDIT INTEREST			\$0.28	\$0.47	
	CREDIT INTEREST			\$0.36	\$0.83	
	CREDIT INTEREST			\$0.37	\$1.20	
	CREDIT INTEREST			\$0.38	\$1.58	
	CREDIT INTEREST			\$0.38	\$1.96	
	CREDIT INTEREST			\$0.34	\$2.30	
	CREDIT INTEREST			\$0.39	\$2.69	
	CREDIT INTEREST			\$0.38	\$3.07	
	CREDIT INTEREST CREDIT INTEREST			\$0.39 \$0.38	\$3.46 \$3.84	
				φ0.30	\$3.84	
	Closing Balance				<b>\$</b> 5.04	OIX
Expen						
Member	Payments					
Lump Sum	is Paid - Mr Graeme Robinson					
Accum	ulation					
01/07/2022	Opening Balance				\$0.00	
05/06/2023	Lump Sum		\$47,124.48		\$47,124.48	DR
30/06/2023	Closing Balance				\$47,124.48	DR
Lump Sum	is Paid - Mrs Ann Robinson					
Accum	ulation					
01/07/2022	Opening Balance				\$0.00	
	R/P TO STG G & A ROBINSON		\$2,241.50		\$2,241.50	DR
	R/P TO STG G & A ROBINSON		\$6,000.00		\$8,241.50	
	R/P TO STG G & A ROBINSON		\$6,000.00		\$14,241.50	
	R/P TO STG G & A ROBINSON		\$6,000.00		\$20,241.50	
	Closing Balance		<i><b>Q</b></i> <b>QQQQQQQQQQQQQ</b>		\$20,241.50	
	Paid - Mr Graeme Robinson				<i>,,_</i>	2.1
ABP_G						
_					** **	
	Opening Balance		<b>#0.000.00</b>		\$0.00	<b>DD</b>
	Pension Drawdown - Gross		\$6,000.00		\$6,000.00	
	Pension Drawdown - Gross		\$6,000.00		\$12,000.00	
	Pension Drawdown - Gross		\$2,080.00		\$14,080.00	
30/06/2023	Closing Balance				\$14,080.00	DR

Date	Description	Quantity	Debits	Credits	Balance	e
Expen	ses					
MLP_G	R - 01					
01/07/2022	Opening Balance				\$0.00	
04/01/2023	Pension Drawdown - Gross		\$4,852.50		\$4,852.50	DR
28/01/2023	Pension Drawdown - Gross		\$5,000.00		\$9,852.50	DR
03/02/2023	Pension Drawdown - Gross		\$6,000.00		\$15,852.50	DR
03/03/2023	Pension Drawdown - Gross		\$3,758.50		\$19,611.00	DR
30/06/2023	Closing Balance				\$19,611.00	DR
Pensions F	Paid - Mrs Ann Robinson					
ABP_A	R - 01					
01/07/2022	Opening Balance				\$0.00	
04/08/2022	Pension Drawdown - Gross		\$3,920.00		\$3,920.00	DR
02/09/2022	Pension Drawdown - Gross		\$6,000.00		\$9,920.00	DR
04/10/2022	Pension Drawdown - Gross		\$1,620.00		\$11,540.00	DR
30/06/2023	Closing Balance				\$11,540.00	DR
MLP_A	R - 01					
01/07/2022	Opening Balance				\$0.00	
04/10/2022	Pension Drawdown - Gross		\$4,380.00		\$4,380.00	DR
04/11/2022	Pension Drawdown - Gross		\$6,000.00		\$10,380.00	DR
02/12/2022	Pension Drawdown - Gross		\$6,000.00		\$16,380.00	DR
04/01/2023	Pension Drawdown - Gross		\$1,147.50		\$17,527.50	DR
30/06/2023	Closing Balance				\$17,527.50	DR
Other Ex	penses					
Accountan	icy Fee					
	Opening Balance				\$0.00	
28/02/2023	Accountancy Fee		\$2,317.00		\$2,317.00	DR
30/06/2023	Closing Balance				\$2,317.00	DR
Auditor Fe						
01/07/2022	Opening Balance				\$0.00	
28/02/2023	Auditor Fee		\$385.00		\$385.00	DR
30/06/2023	Closing Balance				\$385.00	DR
Investment	t Management Fee					
01/07/2022	Opening Balance				\$0.00	
01/07/2022	2022 Unclaimed GST on IMS Fee			\$1,589.00	\$1,589.00	CR
01/07/2022	WHITEHAVEN FEE		\$891.63		\$697.37	CR
13/07/2022	WESTWOOD GROUP		\$1,537.50		\$840.13	DR
02/08/2022	WHITEHAVEN FEE		\$890.90		\$1,731.03	DR
01/09/2022	WHITEHAVEN FEE		\$892.85		\$2,623.88	DR
04/10/2022	WHITEHAVEN FEE		\$801.74		\$3,425.62	DR
	WESTWOOD GROUP P WWG Quarterly Inv		\$1,537.50		\$4,963.12	
	WHITEHAVEN FEE		\$886.54		\$5,849.66	
			\$903.52		\$6,753.18	
	WHITEHAVEN FEE		\$920.16		\$7,673.34	
	WESTWOOD GROUP P WWG Quarterly Inv		\$1,537.50		\$9,210.84	
	WHITEHAVEN FEE		\$956.01	\$0.005.00	\$10,166.85	
	Split Accounting & Audit fee from advisor fee WHITEHAVEN FEE		\$848.72	\$2,665.00	\$7,501.85 \$8,350.57	
	WHITEHAVEN FEE		\$040.72 \$954.81		\$8,350.57 \$9,305.38	
	WESTWOOD GROUP P WWG Quarterly Inv		\$954.81 \$1,537.50		\$9,305.38	
	WHITEHAVEN FEE		\$944.86		\$10,042.00	
			\$993.88		\$12,781.62	
01/06/2023						
01/06/2023 03/06/2023	INTERNET WITHDRAWAL allocated storage fee		\$293.86		\$13,075.48	

Date	Description	Quantity	Debits	Credits	Balance	е
Expen	ses					
SMSF Sup	ervisory Levy					
01/07/2022	Opening Balance				\$0.00	
02/03/2023	ATO ATO003000017783752		\$259.00		\$259.00	DR
30/06/2023	Closing Balance				\$259.00	DR
Incom	e Tax					
Income 1	ax Expense					
Imputation	Credits - Shares in Listed Companies					
Ampol	Limited					
01/07/2022	Opening Balance				\$0.00	
28/09/2022	ALD AUD 1.2 FRANKED, 30% CTR			\$586.80	\$586.80	CR
30/03/2023	ALD AUD 0.5 SPEC, 1.55 FRANKED, 30% CTR			\$757.95	\$1,344.75	CR
30/06/2023	Closing Balance				\$1,344.75	CR
ANZ Gr	oup Holdings Limited					
01/07/2022	Opening Balance				\$0.00	
01/07/2022	ANZ AUD 0.72 FRANKED, 30% CTR, DRP NIL DISC, BSP			\$694.29	\$694.29	CR
15/12/2022	ANZ AUD 0.74 FRANKED, 30% CTR, DRP NIL DISC, BSP			\$761.14	\$1,455.43	CR
30/06/2023	Closing Balance				\$1,455.43	CR
Aurizor	n Holdings Limited					
01/07/2022	Opening Balance				\$0.00	
21/09/2022	AZJ AUD 0.109 FRANKED, 30% CTR			\$646.53	\$646.53	CR
29/03/2023	AZJ AUD 0.07 FRANKED, 30% CTR			\$415.20	\$1,061.73	CR
30/06/2023	Closing Balance				\$1,061.73	CR
BHP G	roup Limited					
01/07/2022	Opening Balance				\$0.00	
22/09/2022	BHP USD 1.75, 1.75 FRANKED, 30% CTR, DRP NIL DISC			\$2,427.89	\$2,427.89	CR
30/03/2023	BHP USD 0.9, 0.9 FRANKED, 30% CTR, DRP NIL DISC			\$1,297.40	\$3,725.29	CR
30/06/2023	Closing Balance				\$3,725.29	CR
Brambl	es Limited					
01/07/2022	Opening Balance				\$0.00	
13/10/2022	BXB USD 0.12, 0.042 FRANKED, 30% CTR, 0.078 CFI, DRP			\$64.71	\$64.71	CR
13/04/2023	BXB USD 0.1225, 0.042875 FRANKED, 30% CTR, 0.079625			\$66.26	\$130.97	CR
30/06/2023	Closing Balance				\$130.97	CR
Challer	nger Limited					
01/07/2022	Opening Balance				\$0.00	
21/09/2022	CGF AUD 0.115 FRANKED, 30% CTR, DRP			\$213.90	\$213.90	CR
21/03/2023	CGF AUD 0.12 FRANKED, 30% CTR, DRP NIL DISC			\$223.20	\$437.10	CR
30/06/2023	Closing Balance				\$437.10	CR
Commo	onwealth Bank Of Australia.					
01/07/2022	Opening Balance				\$0.00	
29/09/2022	CBA AUD 2.1 FRANKED, 30% CTR, DRP NIL DISC			\$550.80	\$550.80	CR
30/03/2023	CBA AUD 2.1 FRANKED, 30% CTR, DRP NIL DISC			\$550.80	\$1,101.60	CR
30/06/2023	Closing Balance				\$1,101.60	CR
Healius	Limited					
01/07/2022	Opening Balance				\$0.00	
21/09/2022	HLS AUD 0.06 FRANKED, 30% CTR, DRP SUSP			\$171.00	\$171.00	CR
30/06/2023	Closing Balance				\$171.00	CR

	For the period from 1	-	0 30 June 202			
Date	Description	Quantity	Debits	Credits	Balance	e
ncom	e Tax					
Link Ac	dministration Holdings Limited					
01/07/2022	Opening Balance				\$0.00	
14/10/2022	LNK AUD 0.08 SPEC, 0.08 FRANKED, 30% CTR, DRP SUSF			\$142.63	\$142.63	CR
11/04/2023	LNK AUD 0.036 FRANKED, 30% CTR, NIL CFI, DRP SUSP			\$64.18	\$206.81	CR
30/06/2023	Closing Balance				\$206.81	CR
Nationa	al Australia Bank Limited					
01/07/2022	Opening Balance				\$0.00	
05/07/2022	NAB AUD 0.73 FRANKED, 30% CTR, DRP NIL DISC, BSP			\$693.92	\$693.92	CR
14/12/2022	NAB AUD 0.78 FRANKED, 30% CTR, DRP NIL DISC, BSP			\$741.45	\$1,435.37	
30/06/2023	Closing Balance				\$1,435.37	CR
Newcre	est Mining Limited					
01/07/2022	Opening Balance				\$0.00	
29/09/2022	NCM USD 0.2, 0.2 FRANKED, 30% CTR, DRP NIL DISC			\$1,162.35	\$1,162.35	CR
30/03/2023	NCM USD 0.15, 0.2 SPEC, 0.35 FRANKED, 30% CTR, DRP I			\$2,078.68	\$3,241.03	CR
30/06/2023	Closing Balance				\$3,241.03	CR
Rio Tin	to Limited					
01/07/2022	Opening Balance				\$0.00	
22/09/2022	RIO AUD 3.837 FRANKED, 30% CTR, DRP NIL DISC			\$608.44	\$608.44	CR
20/04/2023	RIO AUD 3.2649 FRANKED, 30% CTR, DRP NIL DISC			\$517.72	\$1,126.16	CR
30/06/2023	Closing Balance				\$1,126.16	CR
Sunco	p Group Limited					
01/07/2022	Opening Balance				\$0.00	
21/09/2022	SUN AUD 0.17 FRANKED, 30% CTR, DRP NIL DISC			\$300.17	\$300.17	CR
31/03/2023	SUN AUD 0.33 FRANKED, 30% CTR, DRP NIL DISC			\$582.69	\$882.86	CR
30/06/2023	Closing Balance				\$882.86	CR
Wesfar	mers Limited					
01/07/2022	Opening Balance				\$0.00	
06/10/2022	WES AUD 1 FRANKED, 30% CTR, DRP NIL DISC			\$227.14	\$227.14	CR
28/03/2023	WES AUD 0.88 FRANKED, 30% CTR, DRP NIL DISC			\$199.89	\$427.03	CR
30/06/2023	Closing Balance				\$427.03	CR
Westpa	ac Banking Corporation					
01/07/2022	Opening Balance				\$0.00	
20/12/2022	WBC AUD 0.64 FRANKED, 30% CTR, DRP NIL DISC			\$858.51	\$858.51	CR
27/06/2023	WBC AUD 0.7 FRANKED, 30% CTR, DRP NIL DISC			\$750.00	\$1,608.51	CR
30/06/2023	Closing Balance				\$1,608.51	CR
Woods	ide Energy Group Ltd					
01/07/2022	Opening Balance				\$0.00	
06/10/2022	WDS USD 1.09, 1.09 FRANKED, 30% CTR, DRP NIL DISC			\$891.17	\$891.17	CR
05/04/2023	WDS USD 1.44, 1.44 FRANKED, 30% CTR, DRP SUSP			\$1,200.31	\$2,091.48	CR
30/06/2023	Closing Balance				\$2,091.48	CR
Woolw	orths Group Limited					
01/07/2022	Opening Balance				\$0.00	
27/09/2022	WOW AUD 0.53 FRANKED, 30% CTR, DRP NIL DISC			\$208.29	\$208.29	CR
13/04/2023	WOW AUD 0.46 FRANKED, 30% CTR, DRP NIL DISC			\$180.78	\$389.07	CR
30/06/2023	Closing Balance				\$389.07	CR
Imputatior	Credits - Stapled Securities					
Transu	rban Group - Fully Paid Ordinary/Units Stapled Se	ecurities				
01/07/2022	Opening Balance				\$0.00	
	TCL AUD 0.02170156 FRANKED, 30% CTR			\$28.86	\$28.86	CR
	Distribution - Tax Statement			\$0.63	\$29.49	
30/06/2023	Distribution - Tax Statement			\$0.73	\$30.22	CR
	Closing Balance				\$30.22	~ -

#### The Robinson Family Superannuation Fund General Ledger Account Movement For the period from 1 July 2022 to 30 June 2023

	For the period from			23	
Date	Description	Quantity	Debits	Credits	Balance
Assets	5				
nvestme	ents - 1kg Ainslie Silver Bullion				
01/07/2022	Opening Balance	9.00000			\$9,405.00 DR
01/06/2023	Market Value Adjustment		\$1,569.69		\$10,974.69 DF
30/06/2023	Market Value Adjustment			\$1,108.59	\$9,866.10 DF
30/06/2023	Closing Balance	9.00000			\$9,866.10 DR
nvestme	ents - 1oz Ainslie Gold Bullion				
01/07/2022	Opening Balance	8.00000			\$21,608.00 DF
	INTERNET WITHDRAWAL Purchase of gold bullion	5.00000	\$13,415.00		\$35,023.00 DF
02/03/2023	Market Value Adjustment			\$13,415.00	\$21,608.00 DF
13/03/2023	INTERNET WITHDRAWAL Gold purchase	11.00000	\$31,985.00		\$53,593.00 DF
03/04/2023	Market Value Adjustment			\$31,985.00	\$21,608.00 DF
01/06/2023	Market Value Adjustment		\$51,726.64		\$73,334.64 DF
05/06/2023	Sales Receipt	-16.00000		\$45,209.33	\$28,125.31 DF
30/06/2023	Market Value Adjustment			\$5,106.24	\$23,019.07 DF
30/06/2023	Closing Balance	8.00000			\$23,019.07 DF
nvestme	ents - Ethereum				
01/07/2022	Opening Balance	6.26950			\$9,152.82 DF
01/06/2023	Market Value Adjustment		\$8,070.56		\$17,223.38 DF
30/06/2023	Market Value Adjustment		\$567.09		\$17,790.47 DF
30/06/2023	Closing Balance	6.26950			\$17,790.47 DF
nvestme	ents - Amcor PLC - Cdi 1:1 Foreign Exe	empt Nyse			
01/07/2022	Opening Balance	2,800.00000			\$50,512.00 DF
02/03/2023	Market Value Adjustment			\$4,228.00	\$46,284.00 DF
03/04/2023	Market Value Adjustment		\$952.00		\$47,236.00 DF
03/05/2023	Market Value Adjustment			\$5,488.00	\$41,748.00 DF
01/06/2023	506676 BGHT 1170 AMC @ 15.1500	1,170.00000	\$17,738.70		\$59,486.70 DF
01/06/2023	Market Value Adjustment			\$174.90	\$59,311.80 DF
04/06/2023	Market Value Adjustment			\$913.10	\$58,398.70 DF
30/06/2023	Market Value Adjustment		\$595.50		\$58,994.20 DF
30/06/2023	Closing Balance	3,970.00000			\$58,994.20 DF
nvestme	ents - Ampol Limited				
01/07/2022	Opening Balance	1,821.00000			\$62,332.83 DF
11/07/2022	132727 SOLD 680 ALD @ 33.1268	-680.00000		\$17,760.23	\$44,572.60 DF
02/03/2023	Market Value Adjustment			\$6,976.65	\$37,595.95 DF
03/04/2023	Market Value Adjustment			\$2,886.73	\$34,709.22 DF
03/05/2023	Market Value Adjustment			\$1,905.47	\$32,803.75 DF
01/06/2023	Market Value Adjustment		\$3,639.79		\$36,443.54 DF
02/06/2023	511009 BGHT 360 ALD @ 31.4594	360.00000	\$11,338.60		\$47,782.14 DF
04/06/2023	Market Value Adjustment			\$110.38	\$47,671.76 DF
30/06/2023	Market Value Adjustment			\$2,731.82	\$44,939.94 DF
30/06/2023	Closing Balance	1,501.00000			\$44,939.94 DF
nvestme	ents - ANZ Group Holdings Limited	_			
01/07/2022	Opening Balance	2,250.00000			\$49,567.50 DF
25/08/2022	ANZR to ANZ; 1:15 ACCELERATED - PAITREO OF ORD	SH/ 14.00000			\$49,567.50 DF
	ANZR to ANZ; 1:15 ACCELERATED - PAITREO OF ORD				\$49,567.50 DF
25/08/2022	ANZR to ANZ; 1:15 ACCELERATED - PAITREO OF ORD	SH/ 40.00000			\$49,567.50 DF
	ANZR to ANZ; 1:15 ACCELERATED - PAITREO OF ORD				\$49,567.50 DF
		SH1	\$2,835.00		\$52,402.50 DF
25/08/2022	ANZR to ANZ; 1:15 ACCELERATED - PAITREO OF ORD				
25/08/2022 03/01/2023	ANZ Takeover/Merger	-2,400.00000		\$66,568.65	
25/08/2022 03/01/2023 03/01/2023	ANZ Takeover/Merger ANZDA TO ANZ	-2,400.00000 11.00000	\$207.90	\$66,568.65	\$13,958.25 CF
25/08/2022 03/01/2023 03/01/2023 03/01/2023	ANZ Takeover/Merger ANZDA TO ANZ ANZDA TO ANZ	-2,400.00000 11.00000 14.00000	\$264.60	\$66,568.65	\$13,958.25 CF \$13,693.65 CF
25/08/2022 03/01/2023 03/01/2023 03/01/2023 03/01/2023	ANZ Takeover/Merger ANZDA TO ANZ	-2,400.00000 11.00000		\$66,568.65	\$14,166.15 CF \$13,958.25 CF \$13,693.65 CF \$12,937.65 CF \$11,331.15 CF

#### The Robinson Family Superannuation Fund General Ledger Account Movement For the period from 1 July 2022 to 30 June 2023

	For the period from 1	1 July 2024	2 to 30 June 20	23		
Date	Description	Quantity	Debits	Credits	Balance	e
Assets	\$					
nvestme	ents - ANZ Group Holdings Limited					
03/01/2023	ANZDA TO ANZ	170.00000	\$4,804.50		\$6,526.65	CF
03/01/2023	ANZDA TO ANZ	210.00000	\$5,719.26		\$807.39	CF
03/01/2023	ANZDA TO ANZ	600.00000	\$17,943.50		\$17,136.11	DF
03/01/2023	ANZDA TO ANZ	1,270.00000	\$35,266.39		\$52,402.50	DF
02/03/2023	Market Value Adjustment		\$4,501.50		\$56,904.00	DF
03/04/2023	Market Value Adjustment			\$1,176.00	\$55,728.00	DI
03/05/2023	Market Value Adjustment		\$1,944.00		\$57,672.00	DI
01/06/2023	Market Value Adjustment			\$3,120.00	\$54,552.00	DI
04/06/2023	Market Value Adjustment		\$96.00		\$54,648.00	DI
30/06/2023	Market Value Adjustment		\$2,256.00		\$56,904.00	DI
30/06/2023	Closing Balance	2,400.00000			\$56,904.00	DI
	ents - ANZ Group Holdings Limited - Ordi	nary Fully	Paid Deferred S	Settlement		
	Opening Balance	0.00000			\$0.00	
	ANZ Takeover/Merger	11.00000	\$207.90		\$207.90	D
	ANZ Takeover/Merger	14.00000	\$264.60		\$472.50	
	ANZ Takeover/Merger	40.00000	\$756.00		\$1,228.50	
	ANZ Takeover/Merger	85.00000	\$1,606.50		\$2,835.00	
	ANZ Takeover/Merger	170.00000	\$4,804.50		\$7,639.50	
	ANZ Takeover/Merger	210.00000	\$5,719.26		\$13,358.76	
	ANZ Takeover/Merger	600.00000	\$17,943.50		\$31,302.26	
	C C	1,270.00000	\$35,266.39		\$66,568.65	
	-	-2,400.00000	ψ <b>3</b> 3,200.03	\$66,568.65	\$0.00	
	Closing Balance	0.00000		400,000.00	\$0.00	0
	ents - Aurizon Holdings Limited					
01/07/2022	Opening Balance	13,840.00000			\$52,592.00	DF
02/03/2023	Market Value Adjustment			\$6,781.60	\$45,810.40	DI
03/04/2023	Market Value Adjustment		\$1,107.20		\$46,917.60	DI
03/05/2023	Market Value Adjustment		\$553.60		\$47,471.20	DI
01/06/2023	Market Value Adjustment		\$1,799.20		\$49,270.40	DI
04/06/2023	Market Value Adjustment		\$415.20		\$49,685.60	DI
	Market Value Adjustment		\$4,567.20		\$54,252.80	DI
		13,840.00000	,,,,,,,,,,,,,,,,,,,,,,,,,,,,,,,,,,,,,,,		\$54,252.80	
	ents - Australia And New Zealand Banking	g Group Liı	mited - Rights-/	Appsclose '		
					¢0.00	
01/07/2022	Opening Balance	0.00000			\$0.00	
	Opening Balance ANZR to ANZ; 1:15 ACCELERATED - PAITREO OF ORD SH/	<b>0.00000</b> 85.00000			<b>\$0.00</b> \$0.00	CF
28/07/2022	ANZR to ANZ; 1:15 ACCELERATED - PAITREO OF ORD SH/				\$0.00	
28/07/2022 28/07/2022	ANZR to ANZ; 1:15 ACCELERATED - PAITREO OF ORD SH/ ANZR to ANZ; 1:15 ACCELERATED - PAITREO OF ORD SH/	85.00000 40.00000			\$0.00 \$0.00	CI
28/07/2022 28/07/2022 28/07/2022	ANZR to ANZ; 1:15 ACCELERATED - PAITREO OF ORD SH/ ANZR to ANZ; 1:15 ACCELERATED - PAITREO OF ORD SH/ ANZR to ANZ; 1:15 ACCELERATED - PAITREO OF ORD SH/	85.00000 40.00000 11.00000			\$0.00 \$0.00 \$0.00	CI CI
28/07/2022 28/07/2022 28/07/2022 28/07/2022	ANZR to ANZ; 1:15 ACCELERATED - PAITREO OF ORD SH/ ANZR to ANZ; 1:15 ACCELERATED - PAITREO OF ORD SH/ ANZR to ANZ; 1:15 ACCELERATED - PAITREO OF ORD SH/ ANZR to ANZ; 1:15 ACCELERATED - PAITREO OF ORD SH/	85.00000 40.00000 11.00000 14.00000			\$0.00 \$0.00 \$0.00 \$0.00	CI CI CI
28/07/2022 28/07/2022 28/07/2022 28/07/2022 25/08/2022	ANZR to ANZ; 1:15 ACCELERATED - PAITREO OF ORD SH/ ANZR to ANZ; 1:15 ACCELERATED - PAITREO OF ORD SH/ ANZR to ANZ; 1:15 ACCELERATED - PAITREO OF ORD SH/ ANZR to ANZ; 1:15 ACCELERATED - PAITREO OF ORD SH/ ANZR to ANZ; 1:15 ACCELERATED - PAITREO OF ORD SH/	85.00000 40.00000 11.00000 14.00000			\$0.00 \$0.00 \$0.00	CF CF
28/07/2022 28/07/2022 28/07/2022 28/07/2022 25/08/2022 30/06/2023	ANZR to ANZ; 1:15 ACCELERATED - PAITREO OF ORD SH/ ANZR to ANZ; 1:15 ACCELERATED - PAITREO OF ORD SH/ ANZR to ANZ; 1:15 ACCELERATED - PAITREO OF ORD SH/ ANZR to ANZ; 1:15 ACCELERATED - PAITREO OF ORD SH/	85.00000 40.00000 11.00000 14.00000 -150.00000			\$0.00 \$0.00 \$0.00 \$0.00 \$0.00	CF CF
28/07/2022 28/07/2022 28/07/2022 28/07/2022 25/08/2022 30/06/2023	ANZR to ANZ; 1:15 ACCELERATED - PAITREO OF ORD SH/ ANZR to ANZ; 1:15 ACCELERATED - PAITREO OF ORD SH/ ANZR to ANZ; 1:15 ACCELERATED - PAITREO OF ORD SH/ ANZR to ANZ; 1:15 ACCELERATED - PAITREO OF ORD SH/ ANZR to ANZ; 1:15 ACCELERATED - PAITREO OF ORD SH/ <b>Closing Balance</b>	85.00000 40.00000 11.00000 14.00000 -150.00000			\$0.00 \$0.00 \$0.00 \$0.00 \$0.00	CI CI CI
28/07/2022 28/07/2022 28/07/2022 28/07/2022 25/08/2022 30/06/2023 nvestme 01/07/2022	ANZR to ANZ; 1:15 ACCELERATED - PAITREO OF ORD SH/ ANZR to ANZ; 1:15 ACCELERATED - PAITREO OF ORD SH/ ANZR to ANZ; 1:15 ACCELERATED - PAITREO OF ORD SH/ ANZR to ANZ; 1:15 ACCELERATED - PAITREO OF ORD SH/ ANZR to ANZ; 1:15 ACCELERATED - PAITREO OF ORD SH/ ANZR to ANZ; 1:15 ACCELERATED - PAITREO OF ORD SH/ <b>Closing Balance</b> Contemporal Contemporal Contemporation Con	85.00000 40.00000 11.00000 14.00000 -150.00000 <b>0.00000</b>	\$15,096.00		\$0.00 \$0.00 \$0.00 \$0.00 \$0.00 <b>\$0.00</b>	
28/07/2022 28/07/2022 28/07/2022 25/08/2022 30/06/2023 nvestme 01/07/2022 02/03/2023	ANZR to ANZ; 1:15 ACCELERATED - PAITREO OF ORD SH/ ANZR to ANZ; 1:15 ACCELERATED - PAITREO OF ORD SH/ ANZR to ANZ; 1:15 ACCELERATED - PAITREO OF ORD SH/ ANZR to ANZ; 1:15 ACCELERATED - PAITREO OF ORD SH/ ANZR to ANZ; 1:15 ACCELERATED - PAITREO OF ORD SH/ ANZR to ANZ; 1:15 ACCELERATED - PAITREO OF ORD SH/ <b>Closing Balance</b> <b>ents - BHP Group Limited</b> <b>Opening Balance</b> Market Value Adjustment	85.00000 40.00000 11.00000 14.00000 -150.00000 <b>0.00000</b>	\$15,096.00	\$2,397.60	\$0.00 \$0.00 \$0.00 \$0.00 <b>\$0.00</b> <b>\$0.00</b> <b>\$0.00</b>	CI CI CI CI DI DI
28/07/2022 28/07/2022 28/07/2022 25/08/2022 30/06/2023 nvestme 01/07/2022 02/03/2023 03/04/2023	ANZR to ANZ; 1:15 ACCELERATED - PAITREO OF ORD SH/ ANZR to ANZ; 1:15 ACCELERATED - PAITREO OF ORD SH/ ANZR to ANZ; 1:15 ACCELERATED - PAITREO OF ORD SH/ ANZR to ANZ; 1:15 ACCELERATED - PAITREO OF ORD SH/ ANZR to ANZ; 1:15 ACCELERATED - PAITREO OF ORD SH/ ANZR to ANZ; 1:15 ACCELERATED - PAITREO OF ORD SH/ <b>Closing Balance</b> <b>ents - BHP Group Limited</b> <b>Opening Balance</b> Market Value Adjustment	85.00000 40.00000 11.00000 14.00000 -150.00000 <b>0.00000</b>	\$15,096.00	\$2,397.60 \$8,214.00	\$0.00 \$0.00 \$0.00 \$0.00 <b>\$0.00</b> <b>\$0.00</b> <b>\$0.00</b> <b>\$106,671.00</b>	CI CI CI CI DI DI DI
28/07/2022 28/07/2022 28/07/2022 25/08/2022 30/06/2023 nvestme 01/07/2022 02/03/2023 03/04/2023 03/05/2023	ANZR to ANZ; 1:15 ACCELERATED - PAITREO OF ORD SH/ ANZR to ANZ; 1:15 ACCELERATED - PAITREO OF ORD SH/ ANZR to ANZ; 1:15 ACCELERATED - PAITREO OF ORD SH/ ANZR to ANZ; 1:15 ACCELERATED - PAITREO OF ORD SH/ ANZR to ANZ; 1:15 ACCELERATED - PAITREO OF ORD SH/ ANZR to ANZ; 1:15 ACCELERATED - PAITREO OF ORD SH/ <b>Closing Balance</b> <b>ents - BHP Group Limited</b> <b>Opening Balance</b> Market Value Adjustment Market Value Adjustment	85.00000 40.00000 11.00000 14.00000 -150.00000 <b>0.00000</b>	\$15,096.00		\$0.00 \$0.00 \$0.00 \$0.00 <b>\$0.00</b> <b>\$0.00</b> <b>\$0.00</b> \$106,671.00 \$106,671.00	CI CI CI CI DI DI DI DI
28/07/2022 28/07/2022 28/07/2022 25/08/2022 30/06/2023 nvestme 01/07/2022 02/03/2023 03/04/2023 03/05/2023 01/06/2023	ANZR to ANZ; 1:15 ACCELERATED - PAITREO OF ORD SH/ ANZR to ANZ; 1:15 ACCELERATED - PAITREO OF ORD SH/ ANZR to ANZ; 1:15 ACCELERATED - PAITREO OF ORD SH/ ANZR to ANZ; 1:15 ACCELERATED - PAITREO OF ORD SH/ ANZR to ANZ; 1:15 ACCELERATED - PAITREO OF ORD SH/ ANZR to ANZ; 1:15 ACCELERATED - PAITREO OF ORD SH/ <b>Closing Balance</b> <b>ents - BHP Group Limited</b> <b>Opening Balance</b> Market Value Adjustment Market Value Adjustment Market Value Adjustment	85.00000 40.00000 11.00000 14.00000 -150.00000 <b>0.00000</b>	\$15,096.00 \$2,619.60	\$8,214.00	\$0.00 \$0.00 \$0.00 \$0.00 <b>\$0.00</b> <b>\$91,575.00</b> \$106,671.00 \$104,273.40 \$96,059.40	CI CI CI CI DI DI DI DI DI
28/07/2022 28/07/2022 28/07/2022 25/08/2022 30/06/2023 nvestme 01/07/2022 02/03/2023 03/04/2023 03/05/2023 01/06/2023 04/06/2023	ANZR to ANZ; 1:15 ACCELERATED - PAITREO OF ORD SH/ ANZR to ANZ; 1:15 ACCELERATED - PAITREO OF ORD SH/ ANZR to ANZ; 1:15 ACCELERATED - PAITREO OF ORD SH/ ANZR to ANZ; 1:15 ACCELERATED - PAITREO OF ORD SH/ ANZR to ANZ; 1:15 ACCELERATED - PAITREO OF ORD SH/ <b>Closing Balance</b> <b>Ents - BHP Group Limited</b> <b>Opening Balance</b> Market Value Adjustment Market Value Adjustment Market Value Adjustment Market Value Adjustment Market Value Adjustment Market Value Adjustment	85.00000 40.00000 11.00000 14.00000 -150.00000 <b>0.00000</b>		\$8,214.00	\$0.00 \$0.00 \$0.00 \$0.00 <b>\$0.00</b> <b>\$0.00</b> <b>\$106,671.00</b> \$104,273.40 \$96,059.40 \$93,395.40	CF CF CF DF DF DF DF DF

Date	Description	Quantity	Debits	Credits	Balanc	e
Assets	5					
nvestme	nts - Brambles Limited					
01/07/2022	Opening Balance	2,500.00000			\$26,775.00	DF
02/03/2023	Market Value Adjustment		\$5,900.00		\$32,675.00	DF
03/04/2023	Market Value Adjustment		\$1,000.00		\$33,675.00	DF
03/05/2023	Market Value Adjustment		\$1,650.00		\$35,325.00	DF
01/06/2023	Market Value Adjustment			\$1,000.00	\$34,325.00	D
04/06/2023	Market Value Adjustment			\$875.00	\$33,450.00	DI
09/06/2023	531024 BGHT 970 BXB @ 13.5350	970.00000	\$13,142.15		\$46,592.15	D
30/06/2023	Market Value Adjustment		\$3,410.55		\$50,002.70	D
30/06/2023	Closing Balance	3,470.00000			\$50,002.70	DI
nvestme	nts - Challenger Limited					
01/07/2022	Opening Balance	4,340.00000			\$29,685.60	DI
02/03/2023	Market Value Adjustment		\$2,430.40		\$32,116.00	DI
03/04/2023	Market Value Adjustment			\$4,947.60	\$27,168.40	D
03/05/2023	Market Value Adjustment			\$1,128.40	\$26,040.00	D
	Market Value Adjustment		\$868.00		\$26,908.00	D
02/06/2023	511020 BGHT 1370 CGF @ 6.2063	1,370.00000	\$8,515.77		\$35,423.77	D
04/06/2023	Market Value Adjustment		\$263.73		\$35,687.50	D
30/06/2023	Market Value Adjustment		\$1,313.30		\$37,000.80	D
30/06/2023	Closing Balance	5,710.00000			\$37,000.80	D
nvestme	ents - Commonwealth Bank Of Australia.					
01/07/2022	Opening Balance	612.00000			\$55,312.56	DI
	Market Value Adjustment		\$4,094.28		\$59,406.84	
	Market Value Adjustment		\$1,346.40		\$60,753.24	
03/05/2023	Market Value Adjustment			\$599.76	\$60,153.48	D
	Market Value Adjustment			\$911.88	\$59,241.60	D
	Market Value Adjustment		\$67.32		\$59,308.92	DI
	Market Value Adjustment		\$2,056.32		\$61,365.24	
	Closing Balance	612.00000			\$61,365.24	DI
	ents - Healius Limited					
01/07/2022	Opening Balance	6,650.00000			\$24,405.50	DI
02/03/2023	Market Value Adjustment			\$7,049.00	\$17,356.50	DI
03/04/2023	Market Value Adjustment		\$3,657.50		\$21,014.00	DI
03/05/2023	Market Value Adjustment			\$798.00	\$20,216.00	DI
01/06/2023	Market Value Adjustment		\$465.50		\$20,681.50	DI
	Market Value Adjustment			\$133.00	\$20,548.50	
30/06/2023	Market Value Adjustment		\$598.50		\$21,147.00	DI
30/06/2023	Closing Balance	6,650.00000			\$21,147.00	D
	nts - Link Administration Holdings Limit	ted				
01/07/2022	Opening Balance	4,160.00000			\$15,766.40	DI
10/01/2023	1:7.52 DIST OF ORD SHS IN PEXA GROUP LIMITED (PXA)			\$6,718.28	\$9,048.12	DI
02/03/2023	Market Value Adjustment			\$228.92	\$8,819.20	DI
03/04/2023	Market Value Adjustment		\$41.60		\$8,860.80	DI
03/05/2023	Market Value Adjustment			\$208.00	\$8,652.80	D
01/06/2023	Market Value Adjustment			\$353.60	\$8,299.20	DI
04/06/2023	Market Value Adjustment			\$62.40	\$8,236.80	D
30/06/2023	Market Value Adjustment			\$1,289.60	\$6,947.20	Dŀ

#### The Robinson Family Superannuation Fund General Ledger Account Movement For the period from 1, July 2022 to 30 June 2023

Date	Description	Quantity	Debits	Credits	Balanc	е
Assets	 S					
	ents - National Australia Bank Limited					
	P Opening Balance	2,218.00000	<b>A</b> 0 400 00		\$60,751.02	
	Market Value Adjustment		\$3,193.92	¢0.040.50	\$63,944.94	
03/04/2023			¢4 440 F0	\$2,040.56	\$61,904.38	
03/05/2023			\$1,419.52	¢E EC7 10	\$63,323.90 \$57,756,72	
01/06/2023				\$5,567.18 \$554.50	\$57,756.72	
04/06/2023			¢1 296 11	<b>\$</b> 554.50	\$57,202.22	
	Market Value Adjustment	2,218.00000	\$1,286.44		\$58,488.66 <b>\$58,488.66</b>	
	Closing Balance ents - Newcrest Mining Limited	2,210.00000			<b>4</b> 50,400.00	
IVESLIN						
01/07/2022	2 Opening Balance	9,300.00000			\$194,277.00	C
02/03/2023	Market Value Adjustment		\$27,993.00		\$222,270.00	C
03/04/2023	Market Value Adjustment		\$22,971.00		\$245,241.00	C
03/05/2023	Market Value Adjustment		\$25,575.00		\$270,816.00	[
01/06/2023	Market Value Adjustment			\$26,226.00	\$244,590.00	[
04/06/2023	Market Value Adjustment		\$11,160.00		\$255,750.00	[
30/06/2023	Market Value Adjustment			\$10,044.00	\$245,706.00	[
	Closing Balance	9,300.00000			\$245,706.00	[
nvestme	ents - Pexa Group Limited					
01/07/2022	2 Opening Balance	0.00000			\$0.00	
10/01/2023	1:7.52 DIST OF ORD SHS IN PEXA GROUP LIMITED (PXA)	553.00000	\$6,718.28		\$6,718.28	[
02/03/2023	Market Value Adjustment			\$325.60	\$6,392.68	[
03/04/2023	Market Value Adjustment		\$1,211.07		\$7,603.75	[
03/05/2023	Market Value Adjustment			\$580.65	\$7,023.10	I
01/06/2023	Market Value Adjustment		\$265.44		\$7,288.54	I
04/06/2023	Market Value Adjustment		\$138.25		\$7,426.79	[
30/06/2023	Market Value Adjustment		\$99.54		\$7,526.33	[
30/06/2023	Closing Balance	553.00000			\$7,526.33	[
nvestme	ents - Rio Tinto Limited					
01/07/2022	Opening Balance	370.00000			\$37,999.00	[
02/03/2023	Market Value Adjustment		\$8,043.80		\$46,042.80	[
03/04/2023	Market Value Adjustment			\$2,086.80	\$43,956.00	[
03/05/2023	Market Value Adjustment			\$3,711.10	\$40,244.90	[
01/06/2023	Market Value Adjustment			\$499.50	\$39,745.40	[
04/06/2023	Market Value Adjustment		\$1,010.10		\$40,755.50	[
30/06/2023	Market Value Adjustment		\$1,679.80		\$42,435.30	[
30/06/2023	Closing Balance	370.00000			\$42,435.30	[
nvestme	ents - Suncorp Group Limited					
01/07/2022	2 Opening Balance	4,120.00000			\$45,237.60	[
02/03/2023	Market Value Adjustment		\$7,292.40		\$52,530.00	[
03/04/2023	Market Value Adjustment			\$2,224.80	\$50,305.20	[
03/05/2023	Market Value Adjustment		\$782.80		\$51,088.00	[
01/06/2022	Market Value Adjustment		\$3,955.20		\$55,043.20	[
01/06/2023	Market Value Adjustment			\$247.20	\$54,796.00	[
	Martor Value / Aguetinone		\$782.80		\$55,578.80	[
	-					[
04/06/2023 30/06/2023	-	4,120.00000			\$55,578.80	
04/06/2023 30/06/2023 <b>30/06/2023</b>	Market Value Adjustment	4,120.00000			\$55,578.80	
04/06/2023 30/06/2023 <b>30/06/2023</b> nvestme	Market Value Adjustment	4,120.00000 530.00000			\$55,578.80 \$22,212.30	
04/06/2023 30/06/2023 <b>30/06/2023</b> <b>nvestme</b> 01/07/2022	Market Value Adjustment Closing Balance ents - Wesfarmers Limited		\$3,121.70			[
04/06/2023 30/06/2023 30/06/2023 nvestme 01/07/2022 02/03/2023	Market Value Adjustment     Closing Balance     ents - Wesfarmers Limited     Opening Balance		\$3,121.70 \$1,791.40		\$22,212.30	[
04/06/2023 30/06/2023 30/06/2023 nvestme 01/07/2022 02/03/2023 03/04/2023	Market Value Adjustment     Closing Balance     ents - Wesfarmers Limited     Opening Balance     Market Value Adjustment				<b>\$22,212.30</b> \$25,334.00	[
04/06/2023 30/06/2023 30/06/2023 nvestme 01/07/2022 02/03/2023 03/04/2023	<ul> <li>Market Value Adjustment</li> <li>Closing Balance</li> <li>Copening Balance</li> <li>Market Value Adjustment</li> <li>Market Value Adjustment</li> <li>Market Value Adjustment</li> </ul>		\$1,791.40	\$1,860.30	<b>\$22,212.30</b> \$25,334.00 \$27,125.40	

Date	Description	od from 1 July 2022 Quantity	Debits	Credits	Balance	e
Assets	•					-
nvestme	ents - Wesfarmers Limited					
09/06/2023	531022 BGHT 200 WES @ 48.0300	200.00000	\$9,619.20		\$34,953.20	DF
30/06/2023	Market Value Adjustment		\$1,065.00		\$36,018.20	DF
30/06/2023	Closing Balance	730.00000			\$36,018.20	DF
nvestme	ents - Westpac Banking Corpora	tion				
01/07/2022	Opening Balance	3,130.00000			\$61,035.00	DF
27/01/2023	313308 SOLD 630 WBC @ 23.6264	-630.00000		\$20,336.51	\$40,698.49	DF
02/03/2023	Market Value Adjustment		\$13,401.51		\$54,100.00	DF
03/04/2023	Market Value Adjustment		\$625.00		\$54,725.00	DF
03/05/2023	Market Value Adjustment		\$675.00		\$55,400.00	DF
01/06/2023	506678 BGHT 900 WBC @ 21.0950	900.00000	\$18,998.70		\$74,398.70	DF
01/06/2023	Market Value Adjustment			\$4,358.70	\$70,040.00	DF
04/06/2023	Market Value Adjustment			\$204.00	\$69,836.00	DF
30/06/2023	Market Value Adjustment		\$2,720.00		\$72,556.00	DF
30/06/2023	Closing Balance	3,400.00000			\$72,556.00	DF
nvestme	ents - Woodside Energy Group L	td				
01/07/2022	Opening Balance	2,161.00000			\$68,806.24	DF
25/07/2022	145742 SOLD 861 WDS @ 30.9848	-861.00000		\$25,393.71	\$43,412.53	DF
02/03/2023	Market Value Adjustment		\$5,454.47		\$48,867.00	DF
03/04/2023	Market Value Adjustment			\$4,368.00	\$44,499.00	DF
03/05/2023	Market Value Adjustment			\$2,080.00	\$42,419.00	DF
01/06/2023	Market Value Adjustment		\$1,989.00		\$44,408.00	DF
04/06/2023	Market Value Adjustment		\$507.00		\$44,915.00	DF
30/06/2023	Market Value Adjustment			\$143.00	\$44,772.00	DF
30/06/2023	Closing Balance	1,300.00000			\$44,772.00	DF
nvestme	ents - Woolworths Group Limited	l				
01/07/2022	Opening Balance	917.00000			\$32,645.20	DF
02/03/2023	Market Value Adjustment		\$596.05		\$33,241.25	DF
03/04/2023	Market Value Adjustment		\$1,769.81		\$35,011.06	DF
03/05/2023	Market Value Adjustment		\$715.26		\$35,726.32	DF
09/05/2023	436701 SOLD 217 WOW @ 38.9881	-217.00000		\$5,255.13	\$30,471.19	DF
01/06/2023	Market Value Adjustment			\$3,808.19	\$26,663.00	DF
04/06/2023	Market Value Adjustment			\$378.00	\$26,285.00	DF
30/06/2023	Market Value Adjustment		\$1,526.00		\$27,811.00	DF
30/06/2023	Closing Balance	700.00000			\$27,811.00	DF
nvestme	ents - Charter Hall Long Wale RE	IT - Fully Paid Units	Stapled Secur	rities		
01/07/2022	Opening Balance	7,950.00000			\$33,946.50	DF
02/03/2023	Market Value Adjustment		\$1,908.00		\$35,854.50	DF
03/04/2023	Market Value Adjustment			\$2,146.50	\$33,708.00	DF
03/05/2023	Market Value Adjustment			\$79.50	\$33,628.50	DF
01/06/2023	506674 BGHT 3010 CLW @ 4.3600	3,010.00000	\$13,136.80		\$46,765.30	DF
01/06/2023	Market Value Adjustment		\$472.30		\$47,237.60	DF
04/06/2023	Market Value Adjustment		\$109.60		\$47,347.20	DF
30/06/2023	Market Value Adjustment			\$3,397.60	\$43,949.60	DF
	Closing Balance	10,960.00000			\$43,949.60	DF
nvestme	ents - Dexus - Fully Paid Units St	apled Securities				
01/07/2022	Opening Balance	1,890.00000			\$16,783.20	DF
	164502 BGHT 2610 DXS @ 8.7563	2,610.00000	\$22,869.02		\$39,652.22	DF
25/08/2022	Market Value Adjustment			\$2,932.22	\$36,720.00	DF
	Market value Aujustment					
02/03/2023	Market Value Adjustment			\$2,340.00	\$34,380.00	DF
02/03/2023 03/04/2023	-			\$2,340.00 \$630.00	\$34,380.00 \$33,750.00	
02/03/2023 03/04/2023 03/05/2023	Market Value Adjustment		\$2,655.00			DF

Date	Description	Quantity	Debits	Credits	Balance	e
Assets	5					
Investme	ents - Dexus - Fully Paid Units S	Stapled Securities				
04/06/2023	Market Value Adjustment		\$946.50		\$48,757.50	DR
	Market Value Adjustment			\$2,659.50	\$46,098.00	
30/06/2023	Closing Balance	5,910.00000			\$46,098.00	DR
Investme	ents - National Storage REIT - F	ully Paid Ordinary/Un	its Stapled Se	ecurities		
01/07/2022	Opening Balance	15,620.00000			\$33,426.80	DR
02/03/2023	Market Value Adjustment		\$4,998.40		\$38,425.20	DR
	Market Value Adjustment		\$1,093.40		\$39,518.60	DR
	Market Value Adjustment			\$1,405.80	\$38,112.80	DR
	Market Value Adjustment		\$1,249.60		\$39,362.40	
30/06/2023	Market Value Adjustment			\$2,655.40	\$36,707.00	DR
	Closing Balance	15,620.00000			\$36,707.00	DR
nvestme	ents - Transurban Group - Fully	Paid Ordinary/Units S	Stapled Secur	ities		
01/07/2022	Opening Balance	3,367.00000			\$48,417.46	DR
20/07/2022	142735 SOLD 707 TCL @ 14.3126	-707.00000		\$7,960.54	\$40,456.92	DR
02/03/2023	Market Value Adjustment			\$3,429.72	\$37,027.20	DR
03/04/2023	Market Value Adjustment		\$984.20		\$38,011.40	DR
03/05/2023	Market Value Adjustment		\$532.00		\$38,543.40	DR
01/06/2023	Market Value Adjustment		\$452.20		\$38,995.60	DR
04/06/2023	Market Value Adjustment			\$106.40	\$38,889.20	DR
30/06/2023	Market Value Adjustment			\$984.20	\$37,905.00	DR
30/06/2023	Closing Balance	2,660.00000			\$37,905.00	DR
Investme	ents - Betashares Gold Bullion	ETF - Currency Hedge	ed - Betashare	es Gold Bull		
01/07/2022	Opening Balance	15,370.00000			\$244,383.00	DR
	Market Value Adjustment			\$2,459.20	¢044 000 00	DR
02/03/2023	Market value Aujustinent			ψ2,409.20	\$241,923.80	
	Market Value Adjustment		\$15,216.30	ψ <b>2,</b> <del>1</del> 03.20	\$241,923.80 \$257,140.10	DR
03/04/2023			\$15,216.30 \$7,685.00	ΨΖ,+03.20		
03/04/2023 03/05/2023 01/06/2023	Market Value Adjustment Market Value Adjustment 505345 SOLD 15370 QAU @ 16.5570	-15,370.00000		\$268,571.09	\$257,140.10 \$264,825.10 \$3,745.99	DR CR
03/04/2023 03/05/2023 01/06/2023 01/06/2023	Market Value Adjustment Market Value Adjustment 505345 SOLD 15370 QAU @ 16.5570 Market Value Adjustment	-15,370.00000			\$257,140.10 \$264,825.10 \$3,745.99 \$0.00	DR CR
03/04/2023 03/05/2023 01/06/2023 01/06/2023 <b>30/06/2023</b>	Market Value Adjustment Market Value Adjustment 505345 SOLD 15370 QAU @ 16.5570 Market Value Adjustment <b>Closing Balance</b>	-15,370.00000	\$7,685.00		\$257,140.10 \$264,825.10 \$3,745.99	DR CR
03/04/2023 03/05/2023 01/06/2023 01/06/2023 <b>30/06/2023</b>	Market Value Adjustment Market Value Adjustment 505345 SOLD 15370 QAU @ 16.5570 Market Value Adjustment	-15,370.00000	\$7,685.00		\$257,140.10 \$264,825.10 \$3,745.99 \$0.00	DR CR
03/04/2023 03/05/2023 01/06/2023 01/06/2023 30/06/2023 Cash At I	Market Value Adjustment Market Value Adjustment 505345 SOLD 15370 QAU @ 16.5570 Market Value Adjustment <b>Closing Balance</b>	-15,370.00000	\$7,685.00		\$257,140.10 \$264,825.10 \$3,745.99 \$0.00	DR CR CR
03/04/2023 03/05/2023 01/06/2023 01/06/2023 30/06/2023 Cash At I 01/07/2022	Market Value Adjustment Market Value Adjustment 505345 SOLD 15370 QAU @ 16.5570 Market Value Adjustment Closing Balance Bank - Macquarie CMA #9078	-15,370.00000	\$7,685.00		\$257,140.10 \$264,825.10 \$3,745.99 \$0.00 <b>\$0.00</b>	DR CR CR DR
03/04/2023 03/05/2023 01/06/2023 01/06/2023 30/06/2023 Cash At I 01/07/2022 01/07/2022	Market Value Adjustment Market Value Adjustment 505345 SOLD 15370 QAU @ 16.5570 Market Value Adjustment Closing Balance Bank - Macquarie CMA #9078 Opening Balance	-15,370.00000	\$7,685.00 \$3,745.99		\$257,140.10 \$264,825.10 \$3,745.99 \$0.00 <b>\$0.00</b> <b>\$136,511.39</b>	DR CR CR DR
03/04/2023 03/05/2023 01/06/2023 01/06/2023 <b>30/06/2023</b> <b>Cash At I</b> 01/07/2022 01/07/2022 01/07/2022	Market Value Adjustment Market Value Adjustment 505345 SOLD 15370 QAU @ 16.5570 Market Value Adjustment Closing Balance Bank - Macquarie CMA #9078 Opening Balance ANZ DIVIDEND A073/00633575	-15,370.00000	\$7,685.00 \$3,745.99	\$268,571.09	\$257,140.10 \$264,825.10 \$3,745.99 \$0.00 <b>\$0.00</b> <b>\$0.00</b> <b>\$136,511.39</b> \$138,131.39	DR CR CR DR DR
03/04/2023 03/05/2023 01/06/2023 01/06/2023 <b>30/06/2023</b> <b>Cash At I</b> 01/07/2022 01/07/2022 01/07/2022 04/07/2022	Market Value Adjustment Market Value Adjustment 505345 SOLD 15370 QAU @ 16.5570 Market Value Adjustment Closing Balance Bank - Macquarie CMA #9078 Opening Balance ANZ DIVIDEND A073/00633575 WHITEHAVEN FEE	-15,370.00000	\$7,685.00 \$3,745.99	\$268,571.09 \$956.87	\$257,140.10 \$264,825.10 \$3,745.99 \$0.00 <b>\$0.00</b> <b>\$136,511.39</b> \$138,131.39 \$137,174.52	DR CR DR DR DR DR
03/04/2023 03/05/2023 01/06/2023 <b>30/06/2023</b> <b>30/06/2023</b> <b>Cash At I</b> 01/07/2022 01/07/2022 04/07/2022 05/07/2022	Market Value Adjustment Market Value Adjustment 505345 SOLD 15370 QAU @ 16.5570 Market Value Adjustment Closing Balance Bank - Macquarie CMA #9078 Opening Balance ANZ DIVIDEND A073/00633575 WHITEHAVEN FEE R/P TO STG G & A ROBINSON	-15,370.00000	\$7,685.00 \$3,745.99 \$1,620.00	\$268,571.09 \$956.87	\$257,140.10 \$264,825.10 \$3,745.99 \$0.00 <b>\$0.00</b> <b>\$136,511.39</b> \$138,131.39 \$137,174.52 \$131,174.52	DR CR DR DR DR DR DR DR
03/04/2023 03/05/2023 01/06/2023 <b>30/06/2023</b> <b>30/06/2023</b> <b>Cash At I</b> 01/07/2022 01/07/2022 01/07/2022 04/07/2022 05/07/2022 11/07/2022	Market Value Adjustment Market Value Adjustment 505345 SOLD 15370 QAU @ 16.5570 Market Value Adjustment Closing Balance Bank - Macquarie CMA #9078 Opening Balance ANZ DIVIDEND A073/00633575 WHITEHAVEN FEE R/P TO STG G & A ROBINSON NAB INTERIM DIV DV231/01054424	-15,370.00000	\$7,685.00 \$3,745.99 \$1,620.00 \$1,619.14	\$268,571.09 \$956.87	\$257,140.10 \$264,825.10 \$3,745.99 \$0.00 <b>\$0.00</b> <b>\$136,511.39</b> \$138,131.39 \$137,174.52 \$131,174.52 \$132,793.66	DR CR CR DR DR DR DR DR DR DR
03/04/2023 03/05/2023 01/06/2023 <b>30/06/2023</b> <b>Cash At I</b> 01/07/2022 01/07/2022 01/07/2022 04/07/2022 11/07/2022 11/07/2022	Market Value Adjustment Market Value Adjustment 505345 SOLD 15370 QAU @ 16.5570 Market Value Adjustment Closing Balance Bank - Macquarie CMA #9078 Opening Balance ANZ DIVIDEND A073/00633575 WHITEHAVEN FEE R/P TO STG G & A ROBINSON NAB INTERIM DIV DV231/01054424 132727 SOLD 680 ALD @ 33.1268	-15,370.00000	\$7,685.00 \$3,745.99 \$1,620.00 \$1,619.14	\$268,571.09 \$956.87 \$6,000.00	\$257,140.10 \$264,825.10 \$3,745.99 \$0.00 <b>\$0.00</b> <b>\$136,511.39</b> \$138,131.39 \$137,174.52 \$131,174.52 \$132,793.66 \$155,305.01	DR CR CR DR DR DR DR DR DR DR DR
03/04/2023 03/05/2023 01/06/2023 01/06/2023 <b>30/06/2023</b> <b>Cash At I</b> 01/07/2022 01/07/2022 01/07/2022 04/07/2022 05/07/2022 11/07/2022 13/07/2022	Market Value Adjustment Market Value Adjustment 505345 SOLD 15370 QAU @ 16.5570 Market Value Adjustment Closing Balance Bank - Macquarie CMA #9078 Opening Balance ANZ DIVIDEND A073/00633575 WHITEHAVEN FEE R/P TO STG G & A ROBINSON NAB INTERIM DIV DV231/01054424 132727 SOLD 680 ALD @ 33.1268 WESTWOOD GROUP	-15,370.00000	\$7,685.00 \$3,745.99 \$1,620.00 \$1,619.14 \$22,511.35	\$268,571.09 \$956.87 \$6,000.00	\$257,140.10 \$264,825.10 \$3,745.99 \$0.00 <b>\$0.00</b> <b>\$136,511.39</b> \$138,131.39 \$137,174.52 \$131,174.52 \$132,793.66 \$155,305.01 \$153,655.01	DR CR CR DR DR DR DR DR DR DR DR DR
03/04/2023 03/05/2023 01/06/2023 <b>30/06/2023</b> <b>30/06/2023</b> <b>Cash At I</b> 01/07/2022 01/07/2022 01/07/2022 04/07/2022 11/07/2022 13/07/2022 20/07/2022 25/07/2022	Market Value Adjustment Market Value Adjustment 505345 SOLD 15370 QAU @ 16.5570 Market Value Adjustment Closing Balance Bank - Macquarie CMA #9078 Opening Balance ANZ DIVIDEND A073/00633575 WHITEHAVEN FEE R/P TO STG G & A ROBINSON NAB INTERIM DIV DV231/01054424 132727 SOLD 680 ALD @ 33.1268 WESTWOOD GROUP 142735 SOLD 707 TCL @ 14.3126	-15,370.00000	\$7,685.00 \$3,745.99 \$1,620.00 \$1,619.14 \$22,511.35 \$10,105.81	\$268,571.09 \$956.87 \$6,000.00	\$257,140.10 \$264,825.10 \$3,745.99 \$0.00 <b>\$0.00</b> <b>\$136,511.39</b> \$138,131.39 \$137,174.52 \$131,174.52 \$132,793.66 \$155,305.01 \$153,655.01 \$163,760.82	DR CR CR DR DR DR DR DR DR DR DR DR DR
03/04/2023 03/05/2023 01/06/2023 01/06/2023 <b>30/06/2023</b> <b>Cash At I</b> 01/07/2022 01/07/2022 01/07/2022 04/07/2022 05/07/2022 13/07/2022 20/07/2022 25/07/2022 29/07/2022	Market Value Adjustment Market Value Adjustment 505345 SOLD 15370 QAU @ 16.5570 Market Value Adjustment Closing Balance Bank - Macquarie CMA #9078 Opening Balance ANZ DIVIDEND A073/00633575 WHITEHAVEN FEE R/P TO STG G & A ROBINSON NAB INTERIM DIV DV231/01054424 132727 SOLD 680 ALD @ 33.1268 WESTWOOD GROUP 142735 SOLD 707 TCL @ 14.3126 145742 SOLD 861 WDS @ 30.9848	-15,370.00000	\$7,685.00 \$3,745.99 \$1,620.00 \$1,619.14 \$22,511.35 \$10,105.81 \$26,660.30	\$268,571.09 \$956.87 \$6,000.00	\$257,140.10 \$264,825.10 \$3,745.99 \$0.00 <b>\$0.00</b> <b>\$136,511.39</b> \$138,131.39 \$137,174.52 \$131,174.52 \$132,793.66 \$155,305.01 \$153,655.01 \$163,760.82 \$190,421.12	DR CR CR DR DR DR DR DR DR DR DR DR DR DR
03/04/2023 03/05/2023 01/06/2023 <b>30/06/2023</b> <b>Cash At I</b> 01/07/2022 01/07/2022 01/07/2022 05/07/2022 11/07/2022 13/07/2022 25/07/2022 25/07/2022 25/07/2022 25/07/2022	Market Value Adjustment Market Value Adjustment 505345 SOLD 15370 QAU @ 16.5570 Market Value Adjustment Closing Balance Bank - Macquarie CMA #9078 Bank - Macquarie CMA #9078 Opening Balance ANZ DIVIDEND A073/00633575 WHITEHAVEN FEE R/P TO STG G & A ROBINSON NAB INTERIM DIV DV231/01054424 132727 SOLD 680 ALD @ 33.1268 WESTWOOD GROUP 142735 SOLD 707 TCL @ 14.3126 145742 SOLD 861 WDS @ 30.9848 MACQUARIE CMA INTEREST PAID	-15,370.00000	\$7,685.00 \$3,745.99 \$1,620.00 \$1,619.14 \$22,511.35 \$10,105.81 \$26,660.30	\$268,571.09 \$956.87 \$6,000.00 \$1,650.00	\$257,140.10 \$264,825.10 \$3,745.99 \$0.00 <b>\$0.00</b> <b>\$136,511.39</b> \$138,131.39 \$137,174.52 \$131,174.52 \$132,793.66 \$155,305.01 \$153,655.01 \$163,760.82 \$190,421.12 \$190,470.32	DR CR CR DR DR DR DR DR DR DR DR DR DR DR DR
03/04/2023 03/05/2023 01/06/2023 <b>30/06/2023</b> <b>Cash At I</b> 01/07/2022 01/07/2022 01/07/2022 04/07/2022 11/07/2022 13/07/2022 25/07/2022 25/07/2022 29/07/2022 02/08/2022 04/08/2022	Market Value Adjustment Market Value Adjustment 505345 SOLD 15370 QAU @ 16.5570 Market Value Adjustment Closing Balance Bank - Macquarie CMA #9078 Bank - Macquarie CMA #9078 Opening Balance ANZ DIVIDEND A073/00633575 WHITEHAVEN FEE R/P TO STG G & A ROBINSON NAB INTERIM DIV DV231/01054424 132727 SOLD 680 ALD @ 33.1268 WESTWOOD GROUP 142735 SOLD 707 TCL @ 14.3126 145742 SOLD 861 WDS @ 30.9848 MACQUARIE CMA INTEREST PAID WHITEHAVEN FEE	-15,370.00000	\$7,685.00 \$3,745.99 \$1,620.00 \$1,619.14 \$22,511.35 \$10,105.81 \$26,660.30	\$268,571.09 \$956.87 \$6,000.00 \$1,650.00 \$956.09	\$257,140.10 \$264,825.10 \$3,745.99 \$0.00 <b>\$0.00</b> <b>\$136,511.39</b> \$138,131.39 \$137,174.52 \$132,793.66 \$155,305.01 \$153,655.01 \$163,760.82 \$190,421.12 \$190,470.32 \$189,514.23	DR CR CR DR DR DR DR DR DR DR DR DR DR DR DR DR
03/04/2023 03/05/2023 01/06/2023 <b>30/06/2023</b> <b>Cash At I</b> 01/07/2022 01/07/2022 01/07/2022 01/07/2022 05/07/2022 13/07/2022 25/07/2022 25/07/2022 29/07/2022 02/08/2022 04/08/2022 09/08/2022	Market Value Adjustment Market Value Adjustment 505345 SOLD 15370 QAU @ 16.5570 Market Value Adjustment Closing Balance Bank - Macquarie CMA #9078 Bank - Macquarie CMA #9078 Opening Balance ANZ DIVIDEND A073/00633575 WHITEHAVEN FEE R/P TO STG G & A ROBINSON NAB INTERIM DIV DV231/01054424 132727 SOLD 680 ALD @ 33.1268 WESTWOOD GROUP 142735 SOLD 707 TCL @ 14.3126 145742 SOLD 861 WDS @ 30.9848 MACQUARIE CMA INTEREST PAID WHITEHAVEN FEE R/P TO STG G & A ROBINSON	-15,370.00000	\$7,685.00 \$3,745.99 \$1,620.00 \$1,619.14 \$22,511.35 \$10,105.81 \$26,660.30	\$268,571.09 \$956.87 \$6,000.00 \$1,650.00 \$956.09 \$6,000.00	\$257,140.10 \$264,825.10 \$3,745.99 \$0.00 <b>\$0.00</b> <b>\$136,511.39</b> \$138,131.39 \$137,174.52 \$132,793.66 \$155,305.01 \$153,655.01 \$163,760.82 \$190,421.12 \$190,470.32 \$189,514.23 \$183,514.23	DR CR DR DR DR DR DR DR DR DR DR DR DR DR DR
03/04/2023 03/05/2023 01/06/2023 <b>30/06/2023</b> <b>Cash At I</b> 01/07/2022 01/07/2022 01/07/2022 04/07/2022 13/07/2022 13/07/2022 25/07/2022 25/07/2022 29/07/2022 29/07/2022 02/08/2022 04/08/2022 12/08/2022 23/08/2022	Market Value Adjustment Market Value Adjustment 505345 SOLD 15370 QAU @ 16.5570 Market Value Adjustment Closing Balance Bank - Macquarie CMA #9078 Opening Balance ANZ DIVIDEND A073/00633575 WHITEHAVEN FEE R/P TO STG G & A ROBINSON NAB INTERIM DIV DV231/01054424 132727 SOLD 680 ALD @ 33.1268 WESTWOOD GROUP 142735 SOLD 707 TCL @ 14.3126 145742 SOLD 861 WDS @ 30.9848 MACQUARIE CMA INTEREST PAID WHITEHAVEN FEE R/P TO STG G & A ROBINSON AAZ ENTITLEMENT CLW DST 001279968591 TCL DIV/DIST AUF22/00847593	-15,370.00000	\$7,685.00 \$3,745.99 \$1,620.00 \$1,619.14 \$22,511.35 \$10,105.81 \$26,660.30 \$49.20	\$268,571.09 \$956.87 \$6,000.00 \$1,650.00 \$956.09 \$6,000.00 \$2,835.00	\$257,140.10 \$264,825.10 \$3,745.99 \$0.00 <b>\$0.00</b> <b>\$136,511.39</b> \$138,131.39 \$137,174.52 \$131,174.52 \$132,793.66 \$155,305.01 \$153,655.01 \$163,760.82 \$190,421.12 \$190,470.32 \$189,514.23 \$180,679.23 \$181,285.81 \$182,161.23	DR CR DR DR DR DR DR DR DR DR DR DR DR DR DR
03/04/2023 03/05/2023 01/06/2023 <b>30/06/2023</b> <b>Cash At I</b> 01/07/2022 01/07/2022 01/07/2022 04/07/2022 13/07/2022 20/07/2022 29/07/2022 29/07/2022 29/07/2022 29/07/2022 29/07/2022 29/07/2022 29/07/2022 29/07/2022 29/07/2022 29/08/2022 23/08/2022 23/08/2022 25/08/2022	Market Value Adjustment Market Value Adjustment 505345 SOLD 15370 QAU @ 16.5570 Market Value Adjustment Closing Balance Bank - Macquarie CMA #9078 Opening Balance ANZ DIVIDEND A073/00633575 WHITEHAVEN FEE R/P TO STG G & A ROBINSON NAB INTERIM DIV DV231/01054424 132727 SOLD 680 ALD @ 33.1268 WESTWOOD GROUP 142735 SOLD 707 TCL @ 14.3126 145742 SOLD 861 WDS @ 30.9848 MACQUARIE CMA INTEREST PAID WHITEHAVEN FEE R/P TO STG G & A ROBINSON AAZ ENTITLEMENT CLW DST 001279968591 TCL DIV/DIST AUF22/00847593 164502 BGHT 2610 DXS @ 8.7563	-15,370.00000	\$7,685.00 \$3,745.99 \$1,620.00 \$1,619.14 \$22,511.35 \$10,105.81 \$26,660.30 \$49.20 \$606.58 \$875.42	\$268,571.09 \$956.87 \$6,000.00 \$1,650.00 \$956.09 \$6,000.00	\$257,140.10 \$264,825.10 \$3,745.99 \$0.00 <b>\$0.00</b> <b>\$136,511.39</b> \$138,131.39 \$137,174.52 \$132,793.66 \$155,305.01 \$153,655.01 \$163,760.82 \$190,421.12 \$190,470.32 \$189,514.23 \$183,514.23 \$181,285.81 \$182,161.23 \$159,292.21	DR CR DR DR DR DR DR DR DR DR DR DR DR DR DR
03/04/2023 03/05/2023 01/06/2023 <b>30/06/2023</b> <b>Cash At I</b> 01/07/2022 01/07/2022 01/07/2022 04/07/2022 05/07/2022 13/07/2022 25/07/2022 29/07/2022 29/07/2022 29/07/2022 29/07/2022 29/07/2022 22/08/2022 23/08/2022 23/08/2022 25/08/2022 25/08/2022 30/08/2022	Market Value Adjustment         Market Value Adjustment         505345 SOLD 15370 QAU @ 16.5570         Market Value Adjustment         Closing Balance         Bank - Macquarie CMA #9078         Opening Balance         ANZ DIVIDEND A073/00633575         WHITEHAVEN FEE         R/P TO STG G & A ROBINSON         NAB INTERIM DIV DV231/01054424         132727 SOLD 680 ALD @ 33.1268         WESTWOOD GROUP         142735 SOLD 707 TCL @ 14.3126         145742 SOLD 861 WDS @ 30.9848         MACQUARIE CMA INTEREST PAID         WHITEHAVEN FEE         R/P TO STG G & A ROBINSON         ANZ ENTITLEMENT         CLW DST 001279968591         TCL DIV/DIST AUF22/00847593         164502 BGHT 2610 DXS @ 8.7563         DXS DST 001280241155	-15,370.00000	\$7,685.00 \$3,745.99 \$1,620.00 \$1,619.14 \$22,511.35 \$10,105.81 \$26,660.30 \$49.20 \$606.58	\$268,571.09 \$956.87 \$6,000.00 \$1,650.00 \$956.09 \$6,000.00 \$2,835.00	\$257,140.10 \$264,825.10 \$3,745.99 \$0.00 <b>\$0.00</b> <b>\$136,511.39</b> \$138,131.39 \$137,174.52 \$131,174.52 \$132,793.66 \$155,305.01 \$153,655.01 \$163,760.82 \$190,421.12 \$190,470.32 \$189,514.23 \$180,679.23 \$181,285.81 \$182,161.23	DR CR DR DR DR DR DR DR DR DR DR DR DR DR DR
03/04/2023 03/05/2023 01/06/2023 <b>30/06/2023</b> <b>Cash At I</b> 01/07/2022 01/07/2022 01/07/2022 04/07/2022 05/07/2022 25/07/2022 25/07/2022 25/07/2022 25/07/2022 25/07/2022 25/07/2022 25/07/2022 25/07/2022 25/08/2022 23/08/2022 23/08/2022 25/08/2022 30/08/2022 31/08/2022	Market Value Adjustment Market Value Adjustment 505345 SOLD 15370 QAU @ 16.5570 Market Value Adjustment Closing Balance Bank - Macquarie CMA #9078 Bank - Macquarie CMA #9078 Opening Balance ANZ DIVIDEND A073/00633575 WHITEHAVEN FEE R/P TO STG G & A ROBINSON NAB INTERIM DIV DV231/01054424 132727 SOLD 680 ALD @ 33.1268 WESTWOOD GROUP 142735 SOLD 707 TCL @ 14.3126 145742 SOLD 861 WDS @ 30.9848 MACQUARIE CMA INTEREST PAID WHITEHAVEN FEE R/P TO STG G & A ROBINSON ANZ ENTITLEMENT CLW DST 001279968591 TCL DIV/DIST AUF22/00847593 164502 BGHT 2610 DXS @ 8.7563 DXS DST 001280241155 MACQUARIE CMA INTEREST PAID	-15,370.00000	\$7,685.00 \$3,745.99 \$1,620.00 \$1,619.14 \$22,511.35 \$10,105.81 \$26,660.30 \$49.20 \$606.58 \$875.42	\$268,571.09 \$956.87 \$6,000.00 \$1,650.00 \$956.09 \$6,000.00 \$2,835.00	\$257,140.10 \$264,825.10 \$3,745.99 \$0.00 <b>\$0.00</b> <b>\$136,511.39</b> \$138,131.39 \$137,174.52 \$132,793.66 \$155,305.01 \$153,655.01 \$163,760.82 \$190,421.12 \$190,470.32 \$189,514.23 \$183,514.23 \$181,285.81 \$182,161.23 \$159,292.21	DR DR DR DR DR DR DR DR DR DR DR DR DR D
03/04/2023 03/05/2023 01/06/2023 <b>30/06/2023</b> <b>Cash At I</b> 01/07/2022 01/07/2022 01/07/2022 04/07/2022 05/07/2022 25/07/2022 25/07/2022 25/07/2022 25/07/2022 25/07/2022 25/07/2022 25/07/2022 25/07/2022 25/08/2022 23/08/2022 23/08/2022 25/08/2022 30/08/2022 31/08/2022	Market Value Adjustment         Market Value Adjustment         505345 SOLD 15370 QAU @ 16.5570         Market Value Adjustment         Closing Balance         Bank - Macquarie CMA #9078         Opening Balance         ANZ DIVIDEND A073/00633575         WHITEHAVEN FEE         R/P TO STG G & A ROBINSON         NAB INTERIM DIV DV231/01054424         132727 SOLD 680 ALD @ 33.1268         WESTWOOD GROUP         142735 SOLD 707 TCL @ 14.3126         145742 SOLD 861 WDS @ 30.9848         MACQUARIE CMA INTEREST PAID         WHITEHAVEN FEE         R/P TO STG G & A ROBINSON         ANZ ENTITLEMENT         CLW DST 001279968591         TCL DIV/DIST AUF22/00847593         164502 BGHT 2610 DXS @ 8.7563         DXS DST 001280241155	-15,370.00000	\$7,685.00 \$3,745.99 \$1,620.00 \$1,619.14 \$22,511.35 \$10,105.81 \$26,660.30 \$49.20 \$606.58 \$875.42 \$476.28	\$268,571.09 \$956.87 \$6,000.00 \$1,650.00 \$956.09 \$6,000.00 \$2,835.00	\$257,140.10 \$264,825.10 \$3,745.99 \$0.00 <b>\$0.00</b> <b>\$136,511.39</b> \$138,131.39 \$137,174.52 \$132,793.66 \$155,305.01 \$153,655.01 \$163,760.82 \$190,421.12 \$190,470.32 \$189,514.23 \$183,514.23 \$183,514.23 \$183,514.23 \$181,285.81 \$182,161.23 \$159,292.21 \$159,768.49	DR DR DR DR DR DR DR DR DR DR DR DR DR D
03/04/2023 03/05/2023 01/06/2023 <b>30/06/2023</b> <b>Cash At I</b> 01/07/2022 01/07/2022 01/07/2022 05/07/2022 11/07/2022 25/07/2022 29/07/2022 29/07/2022 29/07/2022 29/07/2022 29/07/2022 29/07/2022 29/07/2022 29/08/2022 23/08/2022 23/08/2022 31/08/2022 31/08/2022 23/08/2022	Market Value Adjustment Market Value Adjustment 505345 SOLD 15370 QAU @ 16.5570 Market Value Adjustment Closing Balance Bank - Macquarie CMA #9078 Bank - Macquarie CMA #9078 Depening Balance ANZ DIVIDEND A073/00633575 WHITEHAVEN FEE R/P TO STG G & A ROBINSON NAB INTERIM DIV DV231/01054424 132727 SOLD 680 ALD @ 33.1268 WESTWOOD GROUP 142735 SOLD 707 TCL @ 14.3126 145742 SOLD 861 WDS @ 30.9848 MACQUARIE CMA INTEREST PAID WHITEHAVEN FEE R/P TO STG G & A ROBINSON ANZ ENTITLEMENT CLW DST 001279968591 TCL DIV/DIST AUF22/00847593 164502 BGHT 2610 DXS @ 8.7563 DXS DST 001280241155 MACQUARIE CMA INTEREST PAID WHITEHAVEN FEE MACQUARIE CMA INTEREST PAID		\$7,685.00 \$3,745.99 \$1,620.00 \$1,619.14 \$22,511.35 \$10,105.81 \$26,660.30 \$49.20 \$606.58 \$875.42 \$476.28	\$268,571.09 \$956.87 \$6,000.00 \$1,650.00 \$956.09 \$6,000.00 \$2,835.00 \$22,869.02	\$257,140.10 \$264,825.10 \$3,745.99 \$0.00 <b>\$0.00</b> <b>\$136,511.39</b> \$138,131.39 \$137,174.52 \$132,793.66 \$155,305.01 \$153,655.01 \$163,760.82 \$190,421.12 \$190,470.32 \$189,514.23 \$183,514.23 \$183,514.23 \$180,679.23 \$181,285.81 \$182,161.23 \$159,292.21 \$159,768.49 \$159,887.19	DR CR DR DR DR DR DR DR DR DR DR DR DR DR DR
03/04/2023 03/05/2023 01/06/2023 <b>30/06/2023</b> <b>Cash At I</b> 01/07/2022 01/07/2022 01/07/2022 04/07/2022 05/07/2022 25/07/2022 25/07/2022 29/07/2022 29/07/2022 29/07/2022 29/07/2022 29/07/2022 29/07/2022 29/08/2022 02/08/2022 31/08/2022 31/08/2022 31/08/2022 02/09/2022 02/09/2022	Market Value Adjustment Market Value Adjustment 505345 SOLD 15370 QAU @ 16.5570 Market Value Adjustment Closing Balance Bank - Macquarie CMA #9078 Bank - Macquarie CMA #9078 Depening Balance ANZ DIVIDEND A073/00633575 WHITEHAVEN FEE R/P TO STG G & A ROBINSON NAB INTERIM DIV DV231/01054424 132727 SOLD 680 ALD @ 33.1268 WESTWOOD GROUP 142735 SOLD 707 TCL @ 14.3126 145742 SOLD 861 WDS @ 30.9848 MACQUARIE CMA INTEREST PAID WHITEHAVEN FEE R/P TO STG G & A ROBINSON ANZ ENTITLEMENT CLW DST 001279968591 TCL DIV/DIST AUF22/00847593 164502 BGHT 2610 DXS @ 8.7563 DXS DST 001280241155 MACQUARIE CMA INTEREST PAID WHITEHAVEN FEE NATIONAL STORAGE SEP22/00802670 R/P TO STG G & A ROBINSON		\$7,685.00 \$3,745.99 \$1,620.00 \$1,619.14 \$22,511.35 \$10,105.81 \$26,660.30 \$49.20 \$606.58 \$875.42 \$476.28 \$118.70 \$843.48	\$268,571.09 \$956.87 \$6,000.00 \$1,650.00 \$956.09 \$6,000.00 \$2,835.00 \$22,869.02	\$257,140.10 \$264,825.10 \$3,745.99 \$0.00 <b>\$0.00</b> <b>\$136,511.39</b> \$138,131.39 \$137,174.52 \$132,793.66 \$155,305.01 \$153,655.01 \$163,760.82 \$190,421.12 \$190,470.32 \$189,514.23 \$183,514.23 \$193,514.23 \$193,514.23 \$193	DR CR DR DR DR DR DR DR DR DR DR DR DR DR DR
03/04/2023 03/05/2023 01/06/2023 30/06/2023 <b>Cash At I</b> 01/07/2022 01/07/2022 01/07/2022 04/07/2022 05/07/2022 11/07/2022 13/07/2022 25/07/2022 25/07/2022 25/07/2022 29/07/2022 02/08/2022 02/08/2022 12/08/2022 23/08/2022 30/08/2022 31/08/2022 31/08/2022 02/09/2022 02/09/2022 22/09/2022 22/09/2022	Market Value Adjustment Market Value Adjustment 505345 SOLD 15370 QAU @ 16.5570 Market Value Adjustment Closing Balance Bank - Macquarie CMA #9078 Bank - Macquarie CMA #9078 Depening Balance ANZ DIVIDEND A073/00633575 WHITEHAVEN FEE R/P TO STG G & A ROBINSON NAB INTERIM DIV DV231/01054424 132727 SOLD 680 ALD @ 33.1268 WESTWOOD GROUP 142735 SOLD 707 TCL @ 14.3126 145742 SOLD 861 WDS @ 30.9848 MACQUARIE CMA INTEREST PAID WHITEHAVEN FEE R/P TO STG G & A ROBINSON ANZ ENTITLEMENT CLW DST 001279968591 TCL DIV/DIST AUF22/00847593 164502 BGHT 2610 DXS @ 8.7563 DXS DST 001280241155 MACQUARIE CMA INTEREST PAID WHITEHAVEN FEE MACQUARIE CMA INTEREST PAID		\$7,685.00 \$3,745.99 \$1,620.00 \$1,619.14 \$22,511.35 \$10,105.81 \$26,660.30 \$49.20 \$606.58 \$875.42 \$476.28 \$118.70	\$268,571.09 \$956.87 \$6,000.00 \$1,650.00 \$956.09 \$6,000.00 \$2,835.00 \$22,869.02 \$958.18	\$257,140.10 \$264,825.10 \$3,745.99 \$0.00 <b>\$0.00</b> <b>\$136,511.39</b> \$138,131.39 \$137,174.52 \$132,793.66 \$155,305.01 \$153,655.01 \$163,760.82 \$190,421.12 \$190,470.32 \$189,514.23 \$189,514.23 \$183,514.23 \$180,679.23 \$181,285.81 \$182,161.23 \$181,285.81 \$182,161.23 \$159,768.49 \$159,887.19 \$159,887.19 \$159,772.49	DR CR DR DR DR DR DR DR DR DR DR DR DR DR DR

#### The Robinson Family Superannuation Fund General Ledger Account Movement For the period from 1 July 2022 to 30 June 2023

Date	Description	Quantity	Debits	Credits	Balance	
Assets	•					
	Bank - Macquarie CMA #9078		00.00		¢156 170 15	
	HEALIUS DIV SEP22/00806835 RIO TINTO LTD AUI22/00160457		\$399.00 \$1,419.69		\$156,179.15 \$157,598.84	
	SUN FINAL DIV 001280425085		\$700.40		\$157,598.84	
	BHP GROUP DIV AF386/00394219		\$5,665.08		\$163,964.32	
	WOW FNL DIV 001283345164		\$486.01		\$164,450.33	
	AMCOR PLC DIV SEP22/00853198		\$483.28		\$164,933.61	
	AMPOL LTD S00036193298		\$1,369.20		\$166,302.81	
29/09/2022			\$1,285.20		\$167,588.01	
	NCM DIV 001282516112		\$2,712.16		\$170,300.17	
30/09/2022			\$139.64		\$170,439.81	
	R/P TO STG G & A ROBINSON		φ15 <del>5</del> .04	\$6,000.00		
04/10/2022				\$860.40		
04/10/2022			\$530.00	\$000.40		
	WOODSIDE INT22/00861146		\$2,079.39		\$166,188.80	
	WESTWOOD GROUP P WWG Quarterly Inv		φ2,079.39	\$1,650.00	\$164,538.80	
	Brambles Limited S00036193298		\$431.25	ψ1,000.00	\$164,970.05	
	LNK SPC DIV 001285052865		\$431.25		\$165,302.85	
	ROBINSON FAMILY SF		φ <b>3</b> 52.00	\$30,000.00	\$135,302.85	
31/10/2022			\$179.14	\$30,000.00	\$135,481.99	
	WHITEHAVEN FEE		φ179.14	\$951.41	\$135,461.99	
	R/P TO STG G & A ROBINSON					
	CLW DST 001285390226		\$556.50	\$6,000.00	\$128,530.58 \$129,087.08	
30/11/2022			\$172.90			
	R/P TO STG G & A ROBINSON		\$172.90	¢6,000,00	\$129,259.98 \$122,250.08	
				\$6,000.00 \$969.63	\$123,259.98	
			¢544.22	\$909.03	\$122,290.35 \$122,824,67	
			\$544.32 \$1,720.04		\$122,834.67 \$124,564,71	
	NAB FINAL DIV DV232/00550671		\$1,730.04		. ,	
	ANZ DIVIDEND A074/00632312 WBC DIVIDEND 001286177841		\$1,776.00		\$126,340.71	
30/12/2022			\$2,003.20		\$128,343.91 \$128,527,65	
			\$193.74	¢C 000 00	\$128,537.65	
04/01/2023				\$6,000.00	\$122,537.65	
				\$987.49	\$121,550.16	
	WESTWOOD GROUP P WWG Quarterly Inv		¢44.074.40	\$1,650.00	\$119,900.16	
	313308 SOLD 630 WBC @ 23.6264		\$14,871.43		\$134,771.59	
			\$216.94	¢4.005.00	\$134,988.53	
				\$1,025.96	\$133,962.57	
			¢704.00	\$6,000.00	\$127,962.57	
	TCL DISTRIBUTION AUI23/00846650		\$704.90		\$128,667.47	
	CLW DST 001289339678		\$556.50		\$129,223.97	
			\$1,260.00		\$130,483.97	
			\$200.56		\$130,684.53	
	NATIONAL STORAGE MAR23/00802540		\$859.10		\$131,543.63	
	ATO ATO003000017783752		\$40,822.41	<b>*</b> 040.00	\$172,366.04	
02/03/2023				\$910.82	\$171,455.22	
	R/P TO STG G & A ROBINSON			\$6,000.00	\$165,455.22	
			¢404 40	\$40,822.41	\$124,632.81	
	AMCOR PLC DIV MAR23/00851977		\$484.40		\$125,117.21	
	CHALLENGER LTD MAR23/00815672		\$520.80		\$125,638.01	
	WESFARMERS LTD INT23/01039918		\$466.40		\$126,104.41	
	AZJ LIMITED MAR23/00841887		\$968.80		\$127,073.21	
	ALD DIV 001294446424		\$1,768.55		\$128,841.76	
	BHP GROUP DIV AI387/00386855		\$3,027.27		\$131,869.03	
	CBA DIV 001291153313		\$1,285.20		\$133,154.23	
	NCM DIV 001291917899		\$4,850.25		\$138,004.48	
			\$232.86		\$138,237.34	
	SUN INTERIM DIV 001289827233		\$1,359.60		\$139,596.94	
02/04/2022	WHITEHAVEN FEE			\$1,024.67	\$138,572.27	D

Date	Description	Quantity Debits	Credits	Balance
Assets	6			
Cash At	Bank - Macquarie CMA #9078			
04/04/2023	R/P TO STG G & A ROBINSON		\$6,000.00	\$132,572.27 DF
05/04/2023	WOODSIDE FIN22/00878890	\$2,800.72		\$135,372.99 DF
11/04/2023	LNK DIV 001294912129	\$187.20		\$135,560.19 DF
13/04/2023	Brambles Limited S00036193298	\$441.75		\$136,001.94 DF
13/04/2023	WOW DIV 001294197666	\$421.82		\$136,423.76 DF
19/04/2023	WESTWOOD GROUP P WWG Quarterly Inv		\$1,650.00	\$134,773.76 DF
20/04/2023	RIO TINTO LTD AUF22/00156914	\$1,208.01		\$135,981.77 DF
28/04/2023	MACQUARIE CMA INTEREST PAID	\$234.88		\$136,216.65 DF
02/05/2023	WHITEHAVEN FEE		\$1,014.00	\$135,202.65 DF
04/05/2023	R/P TO STG G & A ROBINSON		\$6,000.00	\$129,202.65 DF
09/05/2023	436701 SOLD 217 WOW @ 38.9881	\$8,447.22		\$137,649.87 DF
15/05/2023	CLW DST 001295691858	\$556.50		\$138,206.37 DF
31/05/2023	MACQUARIE CMA INTEREST PAID	\$289.79		\$138,496.16 DF
01/06/2023	505345 SOLD 15370 QAU @ 16.5570	\$254,312.94		\$392,809.10 DF
01/06/2023	506674 BGHT 3010 CLW @ 4.3600		\$13,136.80	\$379,672.30 DF
01/06/2023	506676 BGHT 1170 AMC @ 15.1500		\$17,738.70	\$361,933.60 DF
01/06/2023	506678 BGHT 900 WBC @ 21.0950		\$18,998.70	\$342,934.90 DF
01/06/2023	WHITEHAVEN FEE		\$1,066.10	\$341,868.80 DF
02/06/2023	511009 BGHT 360 ALD @ 31.4594		\$11,338.60	\$330,530.20 DF
02/06/2023	511012 BGHT 1410 DXS @ 8.0800		\$11,406.00	\$319,124.20 DF
02/06/2023	511020 BGHT 1370 CGF @ 6.2063		\$8,515.77	\$310,608.43 DF
02/06/2023	R/P TO STG G & A ROBINSON		\$6,000.00	\$304,608.43 DF
09/06/2023	531022 BGHT 200 WES @ 48.0300		\$9,619.20	\$294,989.23 DF
09/06/2023	531024 BGHT 970 BXB @ 13.5350		\$13,142.15	\$281,847.08 DF
20/06/2023	AMCOR PLC DIV JUN23/00851515	\$516.04		\$282,363.12 DF
27/06/2023	WBC DIVIDEND 001296083544	\$1,750.00		\$284,113.12 DF
30/06/2023	MACQUARIE CMA INTEREST PAID	\$610.48		\$284,723.60 DF
30/06/2023	Closing Balance			\$284,723.60 DF
Cash At	Bank - St. George DIY Super Saver #6584	1		
01/07/2022	Opening Balance			\$18,610.37 DF
29/07/2022	Paid to GR&AE Robinson		\$6,000.00	\$12,610.37 DF
30/07/2022	Interest	\$2.22		\$12,612.59 DF
31/08/2022	CREDIT INTEREST	\$5.09		\$12,617.68 DF
30/09/2022	CREDIT INTEREST	\$8.72		\$12,626.40 DF
18/10/2022	ROBINSON FAMILY SF TD [ROBINSON FAMILY ROBINS	\$30,000.00		\$42,626.40 DF
20/10/2022	INTERNET WITHDRAWAL Transfer from Super acc [INTER		\$13,450.00	\$29,176.40 DF
31/10/2022	CREDIT INTEREST	\$17.80		\$29,194.20 DF
30/11/2022	CREDIT INTEREST	\$23.99		\$29,218.19 DF
31/12/2022	CREDIT INTEREST	\$24.81		\$29,243.00 DF
28/01/2023	INTERNET WITHDRAWAL Part annual distrbutioni		\$5,000.00	\$24,243.00 DF
31/01/2023	CREDIT INTEREST	\$24.28		\$24,267.28 DF
28/02/2023	CREDIT INTEREST	\$18.61		\$24,285.89 DF
03/03/2023	THE ROBINSON FAMILY SF TD [ROBINSON FAMILY AT	\$40,822.41		\$65,108.30 DF
13/03/2023	INTERNET DEPOSIT Gold purchase [INTERNET WITHD		\$32,000.00	\$33,108.30 DF
31/03/2023	CREDIT INTEREST	\$36.40		\$33,144.70 DF
00/04/0000	CREDIT INTEREST	\$27.24		\$33,171.94 DF
29/04/2023		¢00.47		\$33,200.11 DF
	CREDIT INTEREST	\$28.17		ψ00,200.11 DI
31/05/2023	CREDIT INTEREST INTERNET WITHDRAWAL allocated storage fee	\$20.1 <i>1</i>	\$315.86	\$32,884.25 DF
31/05/2023 03/06/2023		\$20.17	\$315.86	

Date	Description	Quantity	Debits	Credits	Balance	e
Assets	5					_
Cash At	Bank - St. George Investment Cash #7404	1				
01/07/2022	Opening Balance				\$416.89	DR
30/07/2022	Interest		\$0.03		\$416.92	DR
31/08/2022	CREDIT INTEREST		\$0.16		\$417.08	DR
30/09/2022	CREDIT INTEREST		\$0.28		\$417.36	DR
20/10/2022	INTERNET WITHDRAWAL Purchase of gold bullion			\$13,415.00	\$12,997.64	CF
20/10/2022	INTERNET WITHDRAWAL Transfer from Super acc [INTER		\$13,450.00		\$452.36	DR
	CREDIT INTEREST		\$0.36		\$452.72	DF
	CREDIT INTEREST		\$0.37		\$453.09	
	CREDIT INTEREST		\$0.38		\$453.47	
	CREDIT INTEREST		\$0.38		\$453.85	
28/02/2023	CREDIT INTEREST		\$0.34		\$454.19	
13/03/2023	INTERNET DEPOSIT Gold purchase [INTERNET WITHD]		\$32,000.00		\$32,454.19	
13/03/2023	INTERNET WITHDRAWAL Gold purchase			\$31,985.00	\$469.19	
31/03/2023	CREDIT INTEREST		\$0.39		\$469.58	
	CREDIT INTEREST		\$0.38		\$469.96	
	CREDIT INTEREST		\$0.39		\$470.35	
	CREDIT INTEREST		\$0.38		\$470.73	
30/06/2023	Closing Balance				\$470.73	DR
Other As	sets - Unsettled Trades					
•	ns - Other Assets					
	slie Gold Bullion					
	Opening Balance				\$0.00	
	INTERNET WITHDRAWAL Purchase of gold bullion			\$13,415.00	\$13,415.00	
	INTERNET WITHDRAWAL Purchase of gold bullion		\$13,415.00		\$0.00	
13/03/2023	INTERNET WITHDRAWAL Gold purchase			\$31,985.00	\$31,985.00	
13/03/2023 30/06/2023	INTERNET WITHDRAWAL Gold purchase Closing Balance		\$31,985.00		\$0.00 <b>\$0.00</b>	CH
	ns - Shares in Listed Companies				<i><b>40.00</b></i>	
-	PLC - Cdi 1:1 Foreign Exempt Nyse					
	Opening Balance				\$0.00	
	506676 BGHT 1170 AMC @ 15.1500			\$17,738.70	\$17,738.70	CR
	506676 BGHT 1170 AMC @ 15.1500		\$17,738.70	<i>•••••••••••••••••••••••••••••••••••••</i>	\$0.00	
	Closing Balance		• ,		\$0.00	
	Limited					
01/07/2022	Opening Balance				\$0.00	
02/06/2023	511009 BGHT 360 ALD @ 31.4594			\$11,338.60	\$11,338.60	CF
02/06/2023	511009 BGHT 360 ALD @ 31.4594		\$11,338.60		\$0.00	CR
30/06/2023	Closing Balance				\$0.00	
ANZ Gr	roup Holdings Limited					
01/07/2022	Opening Balance				\$0.00	
09/08/2022	ANZR to ANZ; 1:15 ACCELERATED - PAITREO OF ORD SH/		\$2,835.00		\$2,835.00	DR
25/08/2022	ANZR to ANZ; 1:15 ACCELERATED - PAITREO OF ORD SH/			\$2,835.00	\$0.00	CF
30/06/2023	Closing Balance				\$0.00	
Brambl	les Limited					
01/07/2022	Opening Balance				\$0.00	
09/06/2023	531024 BGHT 970 BXB @ 13.5350			\$13,142.15	\$13,142.15	CR
00/06/2023	531024 BGHT 970 BXB @ 13.5350		\$13,142.15		\$0.00	CR
09/00/2023	8					

	For the period i	from 1 July 2022		25		
Date	Description	Quantity	Debits	Credits	Balance	e
Assets	6					
Challer	nger Limited					
01/07/2022	Opening Balance				\$0.00	
02/06/2023	511020 BGHT 1370 CGF @ 6.2063			\$8,515.77	\$8,515.77	CR
02/06/2023	511020 BGHT 1370 CGF @ 6.2063		\$8,515.77		\$0.00	CR
30/06/2023	Closing Balance				\$0.00	
Wesfar	mers Limited					
01/07/2022	Opening Balance				\$0.00	
09/06/2023	531022 BGHT 200 WES @ 48.0300			\$9,619.20	\$9,619.20	CR
09/06/2023	531022 BGHT 200 WES @ 48.0300		\$9,619.20		\$0.00	CR
30/06/2023	Closing Balance				\$0.00	
Westpa	ac Banking Corporation					
01/07/2022	Opening Balance				\$0.00	
01/06/2023	506678 BGHT 900 WBC @ 21.0950			\$18,998.70	\$18,998.70	CR
01/06/2023	506678 BGHT 900 WBC @ 21.0950		\$18,998.70		\$0.00	CR
30/06/2023	Closing Balance				\$0.00	
Acquisitio	ns - Stapled Securities					
Charte	r Hall Long Wale REIT - Fully Paid Units Sta	apled Securities				
01/07/2022	Opening Balance				\$0.00	
01/06/2023	506674 BGHT 3010 CLW @ 4.3600			\$13,136.80	\$13,136.80	CR
01/06/2023	506674 BGHT 3010 CLW @ 4.3600		\$13,136.80		\$0.00	CR
30/06/2023	Closing Balance				\$0.00	
Dexus	- Fully Paid Units Stapled Securities					
01/07/2022	Opening Balance				\$0.00	
	164502 BGHT 2610 DXS @ 8.7563			\$22,869.02	\$22,869.02	CR
	164502 BGHT 2610 DXS @ 8.7563		\$22,869.02		\$0.00	CR
02/06/2023	511012 BGHT 1410 DXS @ 8.0800			\$11,406.00	\$11,406.00	CR
02/06/2023	511012 BGHT 1410 DXS @ 8.0800		\$11,406.00		\$0.00	CR
30/06/2023	Closing Balance				\$0.00	
Disposals	- Other Assets					
1oz Air	slie Gold Bullion					
01/07/2022	Opening Balance				\$0.00	
	Sales Receipt			\$47,124.48	\$47,124.48	CR
	Sales Receipt		\$47,124.48		\$0.00	
30/06/2023	Closing Balance				\$0.00	
Disposals	- Shares in Listed Companies					
-	Limited					
01/07/2022	Opening Balance				\$0.00	
	132727 SOLD 680 ALD @ 33.1268			\$22,511.35	\$22,511.35	CR
	132727 SOLD 680 ALD @ 33.1268		\$22,511.35		\$0.00	
30/06/2023	Closing Balance				\$0.00	
	ac Banking Corporation					
-	Opening Balance				\$0.00	
	313308 SOLD 630 WBC @ 23.6264			\$14,871.43	\$14,871.43	CR
	313308 SOLD 630 WBC @ 23.6264		\$14,871.43		\$0.00	
30/06/2023	Closing Balance				\$0.00	
	ide Energy Group Ltd					
	Opening Balance				\$0.00	
01/07/2022					+	
	145742 SOLD 861 WDS @ 30.9848			\$26,660.30	\$26,660.30	CR
25/07/2022	145742 SOLD 861 WDS @ 30.9848 145742 SOLD 861 WDS @ 30.9848		\$26,660.30	\$26,660.30	\$26,660.30 \$0.00	

	Description Q	uantity	Debits	Credits	Balanc	e
Assets	i la					
Woolwo	orths Group Limited					
01/07/2022	Opening Balance				\$0.00	
09/05/2023	436701 SOLD 217 WOW @ 38.9881			\$8,447.22	\$8,447.22	CR
09/05/2023	436701 SOLD 217 WOW @ 38.9881		\$8,447.22		\$0.00	CR
30/06/2023	Closing Balance				\$0.00	
Disposals	- Stapled Securities					
Transu	ban Group - Fully Paid Ordinary/Units Stapled Secu	irities				
01/07/2022	Opening Balance				\$0.00	
20/07/2022	142735 SOLD 707 TCL @ 14.3126			\$10,105.81	\$10,105.81	CF
20/07/2022	142735 SOLD 707 TCL @ 14.3126		\$10,105.81		\$0.00	CR
30/06/2023	Closing Balance				\$0.00	
	- Units In Listed Unit Trusts					
•	ares Gold Bullion ETF - Currency Hedged - Betasha	res Gold Bi	ullion ETF - Curr	ency Hedg		
	Opening Balance				\$0.00	
	505345 SOLD 15370 QAU @ 16.5570			\$254,312.94	\$254,312.94	CF
	505345 SOLD 15370 QAU @ 16.5570		\$254,312.94		\$0.00	CF
30/06/2023	Closing Balance				\$0.00	
Other As	sets - Receivables					
avostmon	t Income Receivable - Distributions - Stapled Securi	tioe				
	Hall Long Wale REIT - Fully Paid Units Stapled Sector					
		unitos			\$0.00	
	Opening Balance CLW AUD DRP SUSP		\$556.50		\$556.50	
	CLW AUD DRP SUSP		\$550.50	\$556.50	\$0.00	
	CLW AUD DRP SUSP		\$556.50	\$550.50	\$556.50	
	CLW AUD DRP SUSP		φ330.30	\$556.50	\$0.00	
	CLW AUD DRP SUSP		\$556.50	φ000.00	\$556.50	
	CLW AUD DRP SUSP		φ000.00	\$556.50	\$0.00	
	CLW AUD DRP SUSP		\$767.20	φ000.00	\$767.20	
	Closing Balance		¢707.20		\$767.20	
	Fully Paid Units Stapled Securities				¢101120	DI
	Opening Balance				\$0.00	
	DXS Distribution - Cash		\$1,260.00		\$0.00	
29/12/2022	DAS Distribution - Cash		\$1,200.00	\$1,260.00	\$0.00	
28/02/2023	DYS Distribution Cash				φ0.00	
	DXS Distribution - Cash		\$1 120 02	+ .,	\$1 120 02	
29/06/2023	DXS AUD 0.0464872 FRANKED, 30% CTR		\$1,120.02	• ,	\$1,120.02 <b>\$1,120.02</b>	DF
29/06/2023 <b>30/06/2023</b>	DXS AUD 0.0464872 FRANKED, 30% CTR Closing Balance	Securities	\$1,120.02		\$1,120.02 <b>\$1,120.02</b>	DR
29/06/2023 30/06/2023 Nationa	DXS AUD 0.0464872 FRANKED, 30% CTR Closing Balance Il Storage REIT - Fully Paid Ordinary/Units Stapled S	Securities	\$1,120.02	•	\$1,120.02	DF
29/06/2023 30/06/2023 Nationa 01/07/2022	DXS AUD 0.0464872 FRANKED, 30% CTR Closing Balance Il Storage REIT - Fully Paid Ordinary/Units Stapled S Opening Balance	Securities			\$1,120.02 \$0.00	DF DF
29/06/2023 30/06/2023 Nationa 01/07/2022 29/12/2022	DXS AUD 0.0464872 FRANKED, 30% CTR Closing Balance Il Storage REIT - Fully Paid Ordinary/Units Stapled S Opening Balance NSR AUD DRP 2% DISC	Securities	\$1,120.02 \$859.10		<b>\$1,120.02</b> <b>\$0.00</b> \$859.10	DR DR DR
29/06/2023 30/06/2023 Nationa 01/07/2022 29/12/2022 01/03/2023	DXS AUD 0.0464872 FRANKED, 30% CTR <b>Closing Balance</b> Il Storage REIT - Fully Paid Ordinary/Units Stapled S Opening Balance NSR AUD DRP 2% DISC NSR AUD DRP 2% DISC	Securities	\$859.10	\$859.10	<b>\$1,120.02</b> <b>\$0.00</b> \$859.10 \$0.00	DF DF DF CF
29/06/2023 30/06/2023 Nationa 01/07/2022 29/12/2022 01/03/2023 29/06/2023	DXS AUD 0.0464872 FRANKED, 30% CTR <b>Closing Balance</b> <b>Il Storage REIT - Fully Paid Ordinary/Units Stapled S</b> <b>Opening Balance</b> NSR AUD DRP 2% DISC NSR AUD DRP 2% DISC NSR AUD DRP 2% DISC	Securities			<b>\$1,120.02</b> <b>\$0.00</b> \$859.10 \$0.00 \$859.10	DF DF DF CF DF
29/06/2023 30/06/2023 Nationa 01/07/2022 29/12/2022 01/03/2023 29/06/2023 30/06/2023	DXS AUD 0.0464872 FRANKED, 30% CTR Closing Balance Il Storage REIT - Fully Paid Ordinary/Units Stapled S Opening Balance NSR AUD DRP 2% DISC NSR AUD DRP 2% DISC NSR AUD DRP 2% DISC Closing Balance		\$859.10		<b>\$1,120.02</b> <b>\$0.00</b> \$859.10 \$0.00	DF DF DF CF DF
29/06/2023 30/06/2023 Nationa 01/07/2022 29/12/2022 01/03/2023 29/06/2023 30/06/2023 Transut	DXS AUD 0.0464872 FRANKED, 30% CTR Closing Balance Il Storage REIT - Fully Paid Ordinary/Units Stapled S Opening Balance NSR AUD DRP 2% DISC NSR AUD DRP 2% DISC NSR AUD DRP 2% DISC Closing Balance rban Group - Fully Paid Ordinary/Units Stapled Secu		\$859.10		\$1,120.02 \$0.00 \$859.10 \$0.00 \$859.10 \$859.10	
29/06/2023 30/06/2023 Nationa 01/07/2022 29/12/2022 01/03/2023 29/06/2023 30/06/2023 Transut 01/07/2022	DXS AUD 0.0464872 FRANKED, 30% CTR Closing Balance Il Storage REIT - Fully Paid Ordinary/Units Stapled S Opening Balance NSR AUD DRP 2% DISC NSR AUD DRP 2% DISC NSR AUD DRP 2% DISC Closing Balance rban Group - Fully Paid Ordinary/Units Stapled Secu Opening Balance		\$859.10 \$859.10		\$1,120.02 \$0.00 \$859.10 \$859.10 \$859.10 \$859.10 \$859.10	DR DR CR DR DR
29/06/2023 30/06/2023 Nationa 01/07/2022 29/12/2022 01/03/2023 29/06/2023 30/06/2023 Transui 01/07/2022 29/12/2022	DXS AUD 0.0464872 FRANKED, 30% CTR Closing Balance Il Storage REIT - Fully Paid Ordinary/Units Stapled S Opening Balance NSR AUD DRP 2% DISC NSR AUD DRP 2% DISC NSR AUD DRP 2% DISC Closing Balance rban Group - Fully Paid Ordinary/Units Stapled Secu Opening Balance TCL AUD DRP NIL DISC		\$859.10	\$859.10	\$1,120.02 \$0.00 \$859.10 \$859.10 \$859.10 \$859.10 \$859.10 \$859.10	DF DF CF DF DF
29/06/2023 30/06/2023 Nationa 01/07/2022 29/12/2022 01/03/2023 30/06/2023 30/06/2023 Transut 01/07/2022 29/12/2022 13/02/2023	DXS AUD 0.0464872 FRANKED, 30% CTR Closing Balance Il Storage REIT - Fully Paid Ordinary/Units Stapled S Opening Balance NSR AUD DRP 2% DISC NSR AUD DRP 2% DISC NSR AUD DRP 2% DISC Closing Balance rban Group - Fully Paid Ordinary/Units Stapled Secu Opening Balance		\$859.10 \$859.10		\$1,120.02 \$0.00 \$859.10 \$859.10 \$859.10 \$859.10 \$859.10	DR DR CR DR DR DR CR

Date	Description	Quantity	Debits	Credits	Balanc	e
Assets	5					
Investmen	t Income Receivable - Dividends - Shares in Liste	ed Companies				
Ampol	Limited					
01/07/2022	Opening Balance				\$0.00	
28/09/2022	ALD AUD 1.2 FRANKED, 30% CTR			\$1,369.20	\$1,369.20	CR
28/09/2022	ALD AUD 1.2 FRANKED, 30% CTR		\$1,369.20		\$0.00	CR
30/03/2023	ALD AUD 0.5 SPEC, 1.55 FRANKED, 30% CTR			\$1,768.55	\$1,768.55	CR
30/03/2023	ALD AUD 0.5 SPEC, 1.55 FRANKED, 30% CTR		\$1,768.55		\$0.00	CR
30/06/2023	Closing Balance				\$0.00	
ANZ G	roup Holdings Limited					
01/07/2022	Opening Balance				\$0.00	
01/07/2022	ANZ AUD 0.72 FRANKED, 30% CTR, DRP NIL DISC, BSP			\$1,620.00	\$1,620.00	CR
01/07/2022	ANZ AUD 0.72 FRANKED, 30% CTR, DRP NIL DISC, BSP		\$1,620.00		\$0.00	CR
15/12/2022	ANZ AUD 0.74 FRANKED, 30% CTR, DRP NIL DISC, BSP			\$1,776.00	\$1,776.00	CR
15/12/2022	ANZ AUD 0.74 FRANKED, 30% CTR, DRP NIL DISC, BSP		\$1,776.00		\$0.00	CR
30/06/2023	Closing Balance				\$0.00	
	n Holdings Limited					
	Opening Balance				\$0.00	
	AZJ AUD 0.109 FRANKED, 30% CTR			\$1,508.56	\$1,508.56	
	AZJ AUD 0.109 FRANKED, 30% CTR		\$1,508.56	¢1,000100	\$0.00	
	AZJ AUD 0.07 FRANKED, 30% CTR		,,	\$968.80	\$968.80	
	AZJ AUD 0.07 FRANKED, 30% CTR		\$968.80		\$0.00	
	Closing Balance				\$0.00	
	roup Limited					
	Opening Balance				\$0.00	
	BHP USD 1.75, 1.75 FRANKED, 30% CTR, DRP NIL DISC		\$5,665.08		\$5,665.08	
	BHP USD 1.75, 1.75 FRANKED, 30% CTR, DRP NIL DISC		\$0,000.00	\$5,665.08	\$0.00	
	BHP USD 0.9, 0.9 FRANKED, 30% CTR, DRP NIL DISC			\$3,027.27	\$3,027.27	
	BHP USD 0.9, 0.9 FRANKED, 30% CTR, DRP NIL DISC		\$3,027.27	φ0,027.27	\$0.00	
	Closing Balance		\$0,027.27		\$0.00	
	les Limited				ţ0.00	
					<b>*</b> ****	
	Opening Balance			<b>A</b> 40 4 05	\$0.00	~ ~
	BXB USD 0.12, 0.042 FRANKED, 30% CTR, 0.078 CFI, DRP		<b>*</b> 10 1 05	\$431.25	\$431.25	
	BXB USD 0.12, 0.042 FRANKED, 30% CTR, 0.078 CFI, DRP		\$431.25	<b>0</b> 4 4 4 7 5	\$0.00	
	BXB USD 0.1225, 0.042875 FRANKED, 30% CTR, 0.079625		<b>A</b> 4 4 4 7 5	\$441.75	\$441.75	
	BXB USD 0.1225, 0.042875 FRANKED, 30% CTR, 0.079625		\$441.75		\$0.00	
	Closing Balance				\$0.00	
	nger Limited					
	Opening Balance				\$0.00	
	CGF AUD 0.115 FRANKED, 30% CTR, DRP			\$499.10	\$499.10	
	CGF AUD 0.115 FRANKED, 30% CTR, DRP		\$499.10		\$0.00	
	CGF AUD 0.12 FRANKED, 30% CTR, DRP NIL DISC			\$520.80	\$520.80	
	CGF AUD 0.12 FRANKED, 30% CTR, DRP NIL DISC		\$520.80		\$0.00	
	Closing Balance				\$0.00	
Comm	onwealth Bank Of Australia.					
01/07/2022	Opening Balance				\$0.00	
29/09/2022	CBA AUD 2.1 FRANKED, 30% CTR, DRP NIL DISC			\$1,285.20	\$1,285.20	CR
29/09/2022	CBA AUD 2.1 FRANKED, 30% CTR, DRP NIL DISC		\$1,285.20		\$0.00	CR
30/03/2023	CBA AUD 2.1 FRANKED, 30% CTR, DRP NIL DISC			\$1,285.20	\$1,285.20	CR
	CBA AUD 2.1 FRANKED, 30% CTR, DRP NIL DISC		\$1,285.20		\$0.00	CR
20/00/0000	Closing Balance				\$0.00	

Date	Description	Quantity	Debits	Credits	Balance	е
Assets	5					
Healius	Limited					
01/07/2022	Opening Balance				\$0.00	
21/09/2022	HLS AUD 0.06 FRANKED, 30% CTR, DRP SUSP			\$399.00	\$399.00	CR
21/09/2022	HLS AUD 0.06 FRANKED, 30% CTR, DRP SUSP		\$399.00		\$0.00	CR
30/06/2023	Closing Balance				\$0.00	
Link Ac	Iministration Holdings Limited					
01/07/2022	Opening Balance				\$0.00	
14/10/2022	LNK AUD 0.08 SPEC, 0.08 FRANKED, 30% CTR, DRP SUSF			\$332.80	\$332.80	CR
14/10/2022	LNK AUD 0.08 SPEC, 0.08 FRANKED, 30% CTR, DRP SUSF		\$332.80		\$0.00	CR
11/04/2023	LNK AUD 0.036 FRANKED, 30% CTR, NIL CFI, DRP SUSP			\$187.20	\$187.20	CR
11/04/2023	LNK AUD 0.036 FRANKED, 30% CTR, NIL CFI, DRP SUSP		\$187.20		\$0.00	CR
30/06/2023	Closing Balance				\$0.00	
Nationa	al Australia Bank Limited					
01/07/2022	Opening Balance				\$0.00	
05/07/2022	NAB AUD 0.73 FRANKED, 30% CTR, DRP NIL DISC, BSP			\$1,619.14	\$1,619.14	CR
05/07/2022	NAB AUD 0.73 FRANKED, 30% CTR, DRP NIL DISC, BSP		\$1,619.14		\$0.00	CR
14/12/2022	NAB AUD 0.78 FRANKED, 30% CTR, DRP NIL DISC, BSP			\$1,730.04	\$1,730.04	CR
14/12/2022	NAB AUD 0.78 FRANKED, 30% CTR, DRP NIL DISC, BSP		\$1,730.04		\$0.00	CR
30/06/2023	Closing Balance				\$0.00	
Newcre	est Mining Limited					
01/07/2022	Opening Balance				\$0.00	
29/09/2022	NCM USD 0.2, 0.2 FRANKED, 30% CTR, DRP NIL DISC			\$2,712.16	\$2,712.16	CR
29/09/2022	NCM USD 0.2, 0.2 FRANKED, 30% CTR, DRP NIL DISC		\$2,712.16		\$0.00	CR
30/03/2023	NCM USD 0.15, 0.2 SPEC, 0.35 FRANKED, 30% CTR, DRP I			\$4,850.25	\$4,850.25	CR
	NCM USD 0.15, 0.2 SPEC, 0.35 FRANKED, 30% CTR, DRP I		\$4,850.25		\$0.00	CR
	Closing Balance				\$0.00	
Rio Tin	to Limited					
	Opening Balance				\$0.00	
	RIO AUD 3.837 FRANKED, 30% CTR, DRP NIL DISC			\$1,419.69	\$1,419.69	
	RIO AUD 3.837 FRANKED, 30% CTR, DRP NIL DISC		\$1,419.69	<b>*</b> 4 000 04	\$0.00	
	RIO AUD 3.2649 FRANKED, 30% CTR, DRP NIL DISC		<b>#1 000 01</b>	\$1,208.01	\$1,208.01	
	RIO AUD 3.2649 FRANKED, 30% CTR, DRP NIL DISC		\$1,208.01		\$0.00	CR
	Closing Balance				\$0.00	
	p Group Limited				¢0.00	
				¢700.40	\$0.00	
	SUN AUD 0.17 FRANKED, 30% CTR, DRP NIL DISC		\$700.40	\$700.40	\$700.40 \$0.00	
	SUN AUD 0.17 FRANKED, 30% CTR, DRP NIL DISC SUN AUD 0.33 FRANKED, 30% CTR, DRP NIL DISC		\$700.40	\$1,359.60	\$0.00 \$1,359.60	
	SUN AUD 0.33 FRANKED, 30% CTR, DRP NIL DISC		\$1,359.60	\$1,559.00	\$1,559.00 \$0.00	
	Closing Balance		ψ1,333.00		\$0.00	OIX
	mers Limited				\$0.00	
	Opening Balance				\$0.00	
	WES AUD 1 FRANKED, 30% CTR, DRP NIL DISC			\$530.00	\$530.00	CR
	WES AUD 1 FRANKED, 30% CTR, DRP NIL DISC		\$530.00	ψ000.00	\$0.00	
	WES AUD 0.88 FRANKED, 30% CTR, DRP NIL DISC		4000.00	\$466.40	\$466.40	
	WES AUD 0.88 FRANKED, 30% CTR, DRP NIL DISC		\$466.40	<i>\</i>	\$0.00	
	Closing Balance				\$0.00	
	c Banking Corporation					
•	Opening Balance				\$0.00	
	WBC AUD 0.64 FRANKED, 30% CTR, DRP NIL DISC			\$2,003.20	\$2,003.20	CR
	WBC AUD 0.64 FRANKED, 30% CTR, DRP NIL DISC		\$2,003.20	,	\$0.00	
	WBC AUD 0.7 FRANKED, 30% CTR, DRP NIL DISC		<i><i><i><i></i></i></i></i>	\$1,750.00	\$1,750.00	
	WBC AUD 0.7 FRANKED, 30% CTR, DRP NIL DISC		\$1,750.00	. ,	\$0.00	

Date	Description	Quantity	Debits	Credits	Balanc	е
Assets	-					
	, ide Energy Group Ltd					
	Opening Balance				\$0.00	
	WDS USD 1.09, 1.09 FRANKED, 30% CTR, DRP NIL DISC			\$2,079.39	\$2,079.39	CR
	WDS USD 1.09, 1.09 FRANKED, 30% CTR, DRP NIL DISC		\$2,079.39	\$2,010.00	\$0.00	
	WDS USD 1.44, 1.44 FRANKED, 30% CTR, DRP SUSP		\$2,010.00	\$2,800.72	\$2,800.72	
	WDS USD 1.44, 1.44 FRANKED, 30% CTR, DRP SUSP		\$2,800.72	<i> </i>	\$0.00	
	Closing Balance		+_,		\$0.00	
	orths Group Limited				• • • • •	
	-				£0.03	
	Opening Balance WOW AUD 0.53 FRANKED, 30% CTR, DRP NIL DISC			\$486.01	<b>\$0.00</b> \$486.01	CD
	WOW AUD 0.53 FRANKED, 30% CTR, DRP NIL DISC		\$486.01	φ <del>4</del> 00.01	\$400.01 \$0.00	
	WOW AUD 0.35 FRANKED, 30% CTR, DRP NIL DISC WOW AUD 0.46 FRANKED, 30% CTR, DRP NIL DISC		\$ <del>4</del> 00.01	\$421.82	\$421.82	
	WOW AUD 0.46 FRANKED, 30% CTR, DRP NIL DISC		\$421.82	φ <del>4</del> 21.02	\$0.00	
	Closing Balance		ψ <del>1</del> 21.02		\$0.00 \$0.00	OIX
					φ0.00	
	t Income Receivable - Dividends - Stapled Securi					
Iransu	rban Group - Fully Paid Ordinary/Units Stapled So	ecurities				
01/07/2022	Opening Balance				\$0.00	
23/08/2022	TCL AUD 0.02170156 FRANKED, 30% CTR			\$67.34	\$67.34	CR
23/08/2022	TCL AUD 0.02170156 FRANKED, 30% CTR		\$67.34		\$0.00	CR
30/06/2023	Closing Balance				\$0.00	
Amcor	PLC - Cdi 1:1 Foreign Exempt Nyse					
01/07/2022	Opening Balance				\$0.00	
28/09/2022	AMC USD 0.12			\$483.28	\$483.28	CR
28/09/2022	AMC USD 0.12		\$483.28		\$0.00	CR
13/12/2022	AMC USD 0.1225			\$544.32	\$544.32	CR
13/12/2022	AMC USD 0.1225		\$544.32		\$0.00	CR
21/03/2023	AMC USD 0.1225			\$484.40	\$484.40	CR
21/03/2023	AMC USD 0.1225		\$484.40		\$0.00	CR
20/06/2023	AMC USD 0.1225			\$516.04	\$516.04	CR
20/06/2023	AMC USD 0.1225		\$516.04		\$0.00	CR
30/06/2023	Closing Balance				\$0.00	
Investmen	t Income Receivable - Interest - Cash At Bank					
Macqua	arie CMA #9078					
01/07/2022	Opening Balance				\$0.00	
29/07/2022	MACQUARIE CMA INTEREST PAID			\$49.20	\$49.20	CR
29/07/2022	MACQUARIE CMA INTEREST PAID		\$49.20		\$0.00	CR
31/08/2022	MACQUARIE CMA INTEREST PAID			\$118.70	\$118.70	CR
31/08/2022	MACQUARIE CMA INTEREST PAID		\$118.70		\$0.00	CR
30/09/2022	MACQUARIE CMA INTEREST PAID			\$139.64	\$139.64	CR
30/09/2022	MACQUARIE CMA INTEREST PAID		\$139.64		\$0.00	CR
31/10/2022	MACQUARIE CMA INTEREST PAID			\$179.14	\$179.14	CR
31/10/2022	MACQUARIE CMA INTEREST PAID		\$179.14		\$0.00	CR
30/11/2022	MACQUARIE CMA INTEREST PAID			\$172.90	\$172.90	CR
30/11/2022	MACQUARIE CMA INTEREST PAID		\$172.90		\$0.00	CR
30/12/2022	MACQUARIE CMA INTEREST PAID			\$193.74	\$193.74	
30/12/2022	MACQUARIE CMA INTEREST PAID		\$193.74		\$0.00	
31/01/2023	MACQUARIE CMA INTEREST PAID			\$216.94	\$216.94	
31/01/2023			\$216.94		\$0.00	
28/02/2023				\$200.56	\$200.56	
28/02/2023			\$200.56	<b>*</b> ***	\$0.00	
31/03/2023			\$000 CT	\$232.86	\$232.86	
31/03/2023			\$232.86	<b>*</b> ***	\$0.00	
28/04/2023			<b>\$004.00</b>	\$234.88	\$234.88	
28/04/2023			\$234.88	¢000 70	\$0.00	
31/05/2023			¢000 70	\$289.79	\$289.79	
31/05/2023			\$289.79	¢640.40	\$0.00 \$610.48	
30/00/2023	MACQUARIE CMA INTEREST PAID			\$610.48	\$610.48	υR

Date	Description	Quantity	Debits	Credits	Balance
Assets	5				
30/06/2023	MACQUARIE CMA INTEREST PAID		\$610.48		\$0.00 CR
30/06/2023	Closing Balance				\$0.00
	orge DIY Super Saver #6584				
	Opening Balance				\$0.00
30/07/2022				\$2.22	\$2.22 CR
30/07/2022			\$2.22	Ψ <u>L</u> . <u>L</u> L	\$0.00 CR
	CREDIT INTEREST		*	\$5.09	\$5.09 CR
	CREDIT INTEREST		\$5.09		\$0.00 CR
	CREDIT INTEREST			\$8.72	\$8.72 CR
	CREDIT INTEREST		\$8.72	<b>**</b> ··· <b>-</b>	\$0.00 CR
	CREDIT INTEREST		• -	\$17.80	\$17.80 CR
	CREDIT INTEREST		\$17.80	••••••	\$0.00 CR
	CREDIT INTEREST		• • • •	\$23.99	\$23.99 CR
	CREDIT INTEREST		\$23.99		\$0.00 CR
	CREDIT INTEREST		• • • • •	\$24.81	\$24.81 CR
	CREDIT INTEREST		\$24.81	·	\$0.00 CR
	CREDIT INTEREST			\$24.28	\$24.28 CR
	CREDIT INTEREST		\$24.28		\$0.00 CR
28/02/2023	CREDIT INTEREST			\$18.61	\$18.61 CR
28/02/2023	CREDIT INTEREST		\$18.61		\$0.00 CR
31/03/2023	CREDIT INTEREST			\$36.40	\$36.40 CR
31/03/2023	CREDIT INTEREST		\$36.40		\$0.00 CR
29/04/2023	CREDIT INTEREST			\$27.24	\$27.24 CR
29/04/2023	CREDIT INTEREST		\$27.24		\$0.00 CR
31/05/2023	CREDIT INTEREST			\$28.17	\$28.17 CR
31/05/2023	CREDIT INTEREST		\$28.17		\$0.00 CR
30/06/2023	CREDIT INTEREST			\$27.04	\$27.04 CR
30/06/2023	CREDIT INTEREST		\$27.04		\$0.00 CR
30/06/2023	Closing Balance				\$0.00
	orge Investment Cash #7404				
	Opening Balance				\$0.00
30/07/2022				\$0.03	\$0.03 CR
30/07/2022			\$0.03		\$0.00 CR
	CREDIT INTEREST		• • • • •	\$0.16	\$0.16 CR
	CREDIT INTEREST		\$0.16		\$0.00 CR
	CREDIT INTEREST		• • •	\$0.28	\$0.28 CR
30/09/2022	CREDIT INTEREST		\$0.28		\$0.00 CR
	CREDIT INTEREST		• • •	\$0.36	\$0.36 CR
	CREDIT INTEREST		\$0.36		\$0.00 CR
30/11/2022	CREDIT INTEREST			\$0.37	\$0.37 CR
30/11/2022	CREDIT INTEREST		\$0.37		\$0.00 CR
31/12/2022	CREDIT INTEREST			\$0.38	\$0.38 CR
31/12/2022	CREDIT INTEREST		\$0.38		\$0.00 CR
31/01/2023	CREDIT INTEREST			\$0.38	\$0.38 CR
31/01/2023	CREDIT INTEREST		\$0.38		\$0.00 CR
28/02/2023	CREDIT INTEREST			\$0.34	\$0.34 CR
28/02/2023	CREDIT INTEREST		\$0.34		\$0.00 CR
	CREDIT INTEREST		-	\$0.39	\$0.39 CR
	CREDIT INTEREST		\$0.39		\$0.00 CR
	CREDIT INTEREST		-	\$0.38	\$0.38 CR
	CREDIT INTEREST		\$0.38		\$0.00 CR
	CREDIT INTEREST			\$0.39	\$0.39 CR
	CREDIT INTEREST		\$0.39	• • • •	\$0.00 CR
	CREDIT INTEREST		÷ • • • •	\$0.38	\$0.38 CR
	CREDIT INTEREST		\$0.38		\$0.00 CR
	Closing Balance		÷0.00		\$0.00
					ψ0.00

Date	Description	Quantity	Debits	Credits	Balanc	e
Assets	5					_
Sundry De	btors					
Sundry	,					
01/07/2022	Opening Balance				\$2,734.42	DR
12/08/2022	Distributions Receivable			\$606.58	\$2,127.84	DR
23/08/2022	Distributions Receivable			\$808.08	\$1,319.76	DR
30/08/2022	Distributions Receivable			\$476.28	\$843.48	DR
02/09/2022	Distributions Receivable			\$843.48	\$0.00	CR
30/06/2023	Closing Balance				\$0.00	
Other As	sets - Current Tax Assets					
Income Ta	x Payable					
01/07/2022	Opening Balance				\$41,081.41	DR
02/03/2023	ATO ATO003000017783752			\$41,081.41	\$0.00	CR
30/06/2023	Closing Balance				\$0.00	
-	Credits - Shares in Listed Companies					
Ampol	Limited					
01/07/2022	Opening Balance				\$0.00	
28/09/2022	ALD AUD 1.2 FRANKED, 30% CTR		\$586.80		\$586.80	DR
30/03/2023	ALD AUD 0.5 SPEC, 1.55 FRANKED, 30% CTR		\$757.95		\$1,344.75	DR
	Closing Balance				\$1,344.75	DR
ANZ GI	roup Holdings Limited					
01/07/2022	Opening Balance				\$0.00	
01/07/2022	ANZ AUD 0.72 FRANKED, 30% CTR, DRP NIL DISC, BSP		\$694.29		\$694.29	
15/12/2022	ANZ AUD 0.74 FRANKED, 30% CTR, DRP NIL DISC, BSP		\$761.14		\$1,455.43	
	Closing Balance				\$1,455.43	DR
Aurizo	n Holdings Limited					
01/07/2022	Opening Balance				\$0.00	
21/09/2022	AZJ AUD 0.109 FRANKED, 30% CTR		\$646.53		\$646.53	
	AZJ AUD 0.07 FRANKED, 30% CTR		\$415.20		\$1,061.73	
	Closing Balance				\$1,061.73	DR
BHP G	roup Limited					
01/07/2022	Opening Balance				\$0.00	
	BHP USD 1.75, 1.75 FRANKED, 30% CTR, DRP NIL DISC		\$2,427.89		\$2,427.89	
	BHP USD 0.9, 0.9 FRANKED, 30% CTR, DRP NIL DISC		\$1,297.40		\$3,725.29	
	Closing Balance				\$3,725.29	DR
Bramb	les Limited					
	Opening Balance				\$0.00	
	BXB USD 0.12, 0.042 FRANKED, 30% CTR, 0.078 CFI, DRP		\$64.71		\$64.71	
	BXB USD 0.1225, 0.042875 FRANKED, 30% CTR, 0.079625		\$66.26		\$130.97	
	Closing Balance				\$130.97	DR
	nger Limited					
	Opening Balance				\$0.00	
	CGF AUD 0.115 FRANKED, 30% CTR, DRP		\$213.90		\$213.90	
	CGF AUD 0.12 FRANKED, 30% CTR, DRP NIL DISC		\$223.20		\$437.10	
	Closing Balance				\$437.10	DR
	onwealth Bank Of Australia.					
					\$0.00	
	CBA AUD 2.1 FRANKED, 30% CTR, DRP NIL DISC		\$550.80		\$550.80	
	CBA AUD 2.1 FRANKED, 30% CTR, DRP NIL DISC		\$550.80		\$1,101.60	
30/06/2023	Closing Balance				\$1,101.60	υR

Date	Description	Quantity	Debits	Credits	Balanc	е
Assets	6					
Healius	Limited					
01/07/2022	Opening Balance				\$0.00	
21/09/2022	HLS AUD 0.06 FRANKED, 30% CTR, DRP SUSP		\$171.00		\$171.00	DR
30/06/2023	Closing Balance				\$171.00	DR
Link Ac	Iministration Holdings Limited					
01/07/2022	Opening Balance				\$0.00	
14/10/2022	LNK AUD 0.08 SPEC, 0.08 FRANKED, 30% CTR, DRP SUSF		\$142.63		\$142.63	DR
11/04/2023	LNK AUD 0.036 FRANKED, 30% CTR, NIL CFI, DRP SUSP		\$64.18		\$206.81	DR
30/06/2023	Closing Balance				\$206.81	DR
Nationa	al Australia Bank Limited					
01/07/2022	Opening Balance				\$0.00	
05/07/2022	NAB AUD 0.73 FRANKED, 30% CTR, DRP NIL DISC, BSP		\$693.92		\$693.92	DR
14/12/2022	NAB AUD 0.78 FRANKED, 30% CTR, DRP NIL DISC, BSP		\$741.45		\$1,435.37	DR
30/06/2023	Closing Balance				\$1,435.37	DR
Newcre	est Mining Limited					
01/07/2022	Opening Balance				\$0.00	
29/09/2022	NCM USD 0.2, 0.2 FRANKED, 30% CTR, DRP NIL DISC		\$1,162.35		\$1,162.35	DR
	NCM USD 0.15, 0.2 SPEC, 0.35 FRANKED, 30% CTR, DRP I		\$2,078.68		\$3,241.03	
	Closing Balance				\$3,241.03	DR
Rio Tin	to Limited					
01/07/2022	Opening Balance				\$0.00	
	RIO AUD 3.837 FRANKED, 30% CTR, DRP NIL DISC		\$608.44		\$608.44	
	RIO AUD 3.2649 FRANKED, 30% CTR, DRP NIL DISC		\$517.72		\$1,126.16	
	Closing Balance				\$1,126.16	DR
Suncor	p Group Limited					
	Opening Balance				\$0.00	
	SUN AUD 0.17 FRANKED, 30% CTR, DRP NIL DISC		\$300.17		\$300.17	
	SUN AUD 0.33 FRANKED, 30% CTR, DRP NIL DISC		\$582.69		\$882.86	
	Closing Balance				\$882.86	DR
	mers Limited					
	Opening Balance				\$0.00	
	WES AUD 1 FRANKED, 30% CTR, DRP NIL DISC		\$227.14		\$227.14	
	WES AUD 0.88 FRANKED, 30% CTR, DRP NIL DISC Closing Balance		\$199.89		\$427.03 <b>\$427.03</b>	
	closing Balance				ψ <del>-</del> 27.03	DI
•	<b>U</b>				<b>\$</b> 0.00	
			\$858.51		<b>\$0.00</b> \$858.51	סח
	WBC AUD 0.64 FRANKED, 30% CTR, DRP NIL DISC WBC AUD 0.7 FRANKED, 30% CTR, DRP NIL DISC		\$750.00		\$658.51	
	Closing Balance		<i>Q100.00</i>		\$1,608.51	
	ide Energy Group Ltd				• • • • • • • • •	
	Opening Balance				\$0.00	
	WDS USD 1.09, 1.09 FRANKED, 30% CTR, DRP NIL DISC		\$891.17		\$891.17	DR
	WDS USD 1.44, 1.44 FRANKED, 30% CTR, DRP SUSP		\$1,200.31		\$2,091.48	
	Closing Balance				\$2,091.48	
	orths Group Limited				·	
	Opening Balance				\$0.00	
	WOW AUD 0.53 FRANKED, 30% CTR, DRP NIL DISC		\$208.29		\$208.29	DR
	WOW AUD 0.46 FRANKED, 30% CTR, DRP NIL DISC		\$180.78		\$389.07	
	Closing Balance				\$389.07	

Date	Description	Quantity	Debits	Credits	Balance	е
Assets	5					
Franking C	Credits - Stapled Securities					
Transu	rban Group - Fully Paid Ordinary/Units Staple	d Securities				
01/07/2022	Opening Balance				\$0.00	
23/08/2022	TCL AUD 0.02170156 FRANKED, 30% CTR		\$28.86		\$28.86	DR
30/06/2023	Distribution - Tax Statement		\$0.63		\$29.49	DR
30/06/2023	Distribution - Tax Statement		\$0.73		\$30.22	DR
30/06/2023	Closing Balance				\$30.22	DR
Other As	sets - Other Taxes Refundable					
Activity St	atement Payable/Refundable					
01/07/2022	Opening Balance				\$0.00	
01/07/2022	2022 Unclaimed GST on IMS Fee			\$1,589.00	\$1,589.00	CR
01/07/2022	2022 Unclaimed GST on IMS Fee		\$1,589.00		\$0.00	CR
30/06/2023	Closing Balance				\$0.00	
GST Payal	ble/Refundable					
01/07/2022	Opening Balance				\$0.00	
01/07/2022	2022 Unclaimed GST on IMS Fee		\$1,589.00		\$1,589.00	DR
01/07/2022	WHITEHAVEN FEE		\$65.24		\$1,654.24	DR
13/07/2022	WESTWOOD GROUP		\$112.50		\$1,766.74	DR
02/08/2022	WHITEHAVEN FEE		\$65.19		\$1,831.93	DR
01/09/2022	WHITEHAVEN FEE		\$65.33		\$1,897.26	DR
04/10/2022	WHITEHAVEN FEE		\$58.66		\$1,955.92	DR
12/10/2022	WESTWOOD GROUP P WWG Quarterly Inv		\$112.50		\$2,068.42	DR
01/11/2022	WHITEHAVEN FEE		\$64.87		\$2,133.29	DR
05/12/2022	WHITEHAVEN FEE		\$66.11		\$2,199.40	DR
05/01/2023	WHITEHAVEN FEE		\$67.33		\$2,266.73	DR
12/01/2023	WESTWOOD GROUP P WWG Quarterly Inv		\$112.50		\$2,379.23	DR
01/02/2023	WHITEHAVEN FEE		\$69.95		\$2,449.18	DR
28/02/2023	Accountancy Fee		\$158.00		\$2,607.18	DR
28/02/2023	Split Accounting & Audit fee from advisor fee			\$195.00	\$2,412.18	DR
02/03/2023	WHITEHAVEN FEE		\$62.10		\$2,474.28	DR
03/04/2023	WHITEHAVEN FEE		\$69.86		\$2,544.14	DR
19/04/2023	WESTWOOD GROUP P WWG Quarterly Inv		\$112.50		\$2,656.64	DR
02/05/2023	WHITEHAVEN FEE		\$69.14		\$2,725.78	DR
01/06/2023	WHITEHAVEN FEE		\$72.22		\$2,798.00	DR
03/06/2023	INTERNET WITHDRAWAL allocated storage fee		\$22.00		\$2,820.00	DR
30/06/2023	Closing Balance				\$2,820.00	DR
Liabili	ties					
Other Cr	editors and Accruals					
Accountar	ncy Fee					
	Opening Balance				\$0.00	
	Accountancy Fee			\$2,475.00	\$2,475.00	CR
	Accountancy Fee		\$2,475.00		\$0.00	
	Closing Balance				\$0.00	
Auditor Fe	-					
	Opening Balance				\$0.00	
	Auditor Fee			\$385.00	\$385.00	CP
2010212020				ψ000.00		
28/02/2023	Auditor Fee		\$385.00		\$0.00	CP

	For the period fro	m 1 July 2022	to 30 June 20	23		
Date	Description	Quantity	Debits	Credits	Balanc	e
Liabili	ties					
Investmen	t Management Fee					
01/07/2022	Opening Balance				\$0.00	
01/07/2022	2022 Unclaimed GST on IMS Fee			\$1,589.00	\$1,589.00	CR
01/07/2022	2022 Unclaimed GST on IMS Fee		\$1,589.00		\$0.00	
	WHITEHAVEN FEE			\$956.87	\$956.87	
	WHITEHAVEN FEE		\$956.87		\$0.00	
	WESTWOOD GROUP			\$1,650.00	\$1,650.00	
	WESTWOOD GROUP		\$1,650.00	<b>4</b> 050.00	\$0.00	
			<b>*</b> 050.00	\$956.09	\$956.09	
			\$956.09	¢059.49	\$0.00	
	WHITEHAVEN FEE WHITEHAVEN FEE		\$958.18	\$958.18	\$958.18 \$0.00	
	WHITEHAVEN FEE		\$900.10	\$860.40	\$0.00 \$860.40	
	WHITEHAVEN FEE		\$860.40	\$600.40	\$800.40	
	WESTWOOD GROUP P WWG Quarterly Inv		φ000. <del>+</del> 0	\$1,650.00	\$1,650.00	
	WESTWOOD GROUP P WWG Quarterly Inv		\$1,650.00	ψ1,000.00	\$0.00	
	WHITEHAVEN FEE		ψ1,000.00	\$951.41	\$951.41	
	WHITEHAVEN FEE		\$951.41	<b>\$501.41</b>	\$0.00	
	WHITEHAVEN FEE		<i>QOOOOOOOOOOOOO</i>	\$969.63	\$969.63	
	WHITEHAVEN FEE		\$969.63		\$0.00	
	WHITEHAVEN FEE		<i><b>Q</b></i> <b>QQQQ</b>	\$987.49	\$987.49	
	WHITEHAVEN FEE		\$987.49		\$0.00	
	WESTWOOD GROUP P WWG Quarterly Inv			\$1,650.00	\$1,650.00	
	WESTWOOD GROUP P WWG Quarterly Inv		\$1,650.00	. ,	\$0.00	
01/02/2023	WHITEHAVEN FEE			\$1,025.96	\$1,025.96	CR
01/02/2023	WHITEHAVEN FEE		\$1,025.96		\$0.00	CR
28/02/2023	Split Accounting & Audit fee from advisor fee			\$385.00	\$385.00	CR
28/02/2023	Split Accounting & Audit fee from advisor fee			\$2,475.00	\$2,860.00	CR
28/02/2023	Split Accounting & Audit fee from advisor fee		\$2,860.00		\$0.00	CR
02/03/2023	WHITEHAVEN FEE			\$910.82	\$910.82	CR
02/03/2023	WHITEHAVEN FEE		\$910.82		\$0.00	CR
03/04/2023	WHITEHAVEN FEE			\$1,024.67	\$1,024.67	CR
03/04/2023	WHITEHAVEN FEE		\$1,024.67		\$0.00	CR
19/04/2023	WESTWOOD GROUP P WWG Quarterly Inv			\$1,650.00	\$1,650.00	CR
19/04/2023	WESTWOOD GROUP P WWG Quarterly Inv		\$1,650.00		\$0.00	CR
02/05/2023	WHITEHAVEN FEE			\$1,014.00	\$1,014.00	CR
02/05/2023	WHITEHAVEN FEE		\$1,014.00		\$0.00	CR
01/06/2023	WHITEHAVEN FEE			\$1,066.10	\$1,066.10	CR
	WHITEHAVEN FEE		\$1,066.10		\$0.00	CR
	INTERNET WITHDRAWAL allocated storage fee			\$315.86	\$315.86	
	INTERNET WITHDRAWAL allocated storage fee		\$315.86		\$0.00	CR
30/06/2023	Closing Balance				\$0.00	
	Payments					
•	ns Paid - Mr Graeme Robinson					
Accum	ulation					
01/07/2022	Opening Balance				\$0.00	
05/06/2023	Lump Sum			\$47,124.48	\$47,124.48	CR
05/06/2023	Rollover Out - Paid		\$47,124.48		\$0.00	CR
30/06/2023	Closing Balance				\$0.00	
Lump Sun	ns Paid - Mrs Ann Robinson					
Accum	ulation					
01/07/2022	Opening Balance				\$0.00	
03/03/2023	R/P TO STG G & A ROBINSON			\$2,241.50	\$2,241.50	CR
03/03/2023	Rollover Out - Paid		\$2,241.50		\$0.00	CR
04/04/2023	R/P TO STG G & A ROBINSON			\$6,000.00	\$6,000.00	CR
04/04/2023	Rollover Out - Paid		\$6,000.00		\$0.00	CR
04/05/0000				<b>#C 000 00</b>	<b>#C 000 00</b>	00

\$6,000.00 CR

\$6,000.00

04/05/2023 R/P TO STG G & A ROBINSON

Dete	•				Delera	
Date	Description	Quantity	Debits	Credits	Balance	8
Liabilit	lies					
	Rollover Out - Paid		\$6,000.00		\$0.00	
02/06/2023	R/P TO STG G & A ROBINSON			\$6,000.00	\$6,000.00	CR
	Rollover Out - Paid		\$6,000.00		\$0.00	CR
30/06/2023	Closing Balance				\$0.00	
Pensions I	Paid - Mr Graeme Robinson					
ABP_G	R - 01					
01/07/2022	Opening Balance				\$0.00	
04/07/2022	Pension Drawdown - Net			\$6,000.00	\$6,000.00	CR
04/07/2022	Pension Drawdown - Paid		\$6,000.00		\$0.00	CR
29/07/2022	Pension Drawdown - Net			\$6,000.00	\$6,000.00	CR
29/07/2022	Pension Drawdown - Paid		\$6,000.00		\$0.00	CR
04/08/2022	Pension Drawdown - Net			\$2,080.00	\$2,080.00	CR
	Pension Drawdown - Paid		\$2,080.00		\$0.00	CR
	Closing Balance				\$0.00	
MLP_G	R - 01					
01/07/2022	Opening Balance				\$0.00	
04/01/2023	Pension Drawdown - Net			\$4,852.50	\$4,852.50	CR
04/01/2023	Pension Drawdown - Paid		\$4,852.50		\$0.00	CR
28/01/2023	Pension Drawdown - Net			\$5,000.00	\$5,000.00	CR
28/01/2023	Pension Drawdown - Paid		\$5,000.00		\$0.00	
	Pension Drawdown - Net			\$6,000.00	\$6,000.00	
	Pension Drawdown - Paid		\$6,000.00		\$0.00	
	Pension Drawdown - Net			\$3,758.50	\$3,758.50	
	Pension Drawdown - Paid		\$3,758.50		\$0.00	CR
	Closing Balance				\$0.00	
Pensions I ABP_A	Paid - Mrs Ann Robinson R - 01					
_					¢0.00	
	Opening Balance			¢2,020,00	\$0.00	
	Pension Drawdown - Net Pension Drawdown - Paid		¢2 020 00	\$3,920.00	\$3,920.00	
	Pension Drawdown - Paid Pension Drawdown - Net		\$3,920.00	\$6,000.00	\$0.00 \$6,000.00	
	Pension Drawdown - Paid		\$6,000.00	\$0,000.00	\$0,000.00	
	Pension Drawdown - Net		ψ0,000.00	\$1,620.00	\$1,620.00	
	Pension Drawdown - Paid		\$1,620.00	ψ1,020.00	\$0.00	
	Closing Balance		¢ 1,020100		\$0.00	0.1
MLP_A					• • • • •	
	Opening Balance				\$0.00	
	Pension Drawdown - Net			\$4,380.00	\$4,380.00	CR
	Pension Drawdown - Paid		\$4,380.00	+ .,	\$0.00	
04/11/2022	Pension Drawdown - Net		. ,	\$6,000.00	\$6,000.00	CR
04/11/2022	Pension Drawdown - Paid		\$6,000.00	. ,	\$0.00	
02/12/2022	Pension Drawdown - Net			\$6,000.00	\$6,000.00	CR
02/12/2022	Pension Drawdown - Paid		\$6,000.00		\$0.00	CR
04/01/2023	Pension Drawdown - Net			\$1,147.50	\$1,147.50	CR
04/01/2023	Pension Drawdown - Paid		\$1,147.50		\$0.00	CR
30/06/2023	Closing Balance				\$0.00	
Income 1	ax Suspense					
01/07/2022	Opening Balance				\$0.00	
02/03/2023	ATO ATO003000017783752			\$40,822.41	\$40,822.41	CR
02/03/2023	ATO ATO003000017783752		\$40,822.41		\$0.00	CR
30/06/2023	Closing Balance				\$0.00	

Date	Description	Quantity	Debits	Credits	Balance	e
Liabilit	ties					
Fund Sus	spense					
Macquarie	CMA #9078					
01/07/2022	Opening Balance				\$0.00	
01/07/2022	ANZ DIVIDEND A073/00633575			\$1,620.00	\$1,620.00	CR
01/07/2022	ANZ DIVIDEND A073/00633575		\$1,620.00		\$0.00	CR
01/07/2022	WHITEHAVEN FEE			\$956.87	\$956.87	CR
01/07/2022	WHITEHAVEN FEE		\$956.87		\$0.00	CR
04/07/2022	R/P TO STG G & A ROBINSON			\$6,000.00	\$6,000.00	CR
04/07/2022	R/P TO STG G & A ROBINSON		\$6,000.00		\$0.00	
	NAB INTERIM DIV DV231/01054424			\$1,619.14	\$1,619.14	
	NAB INTERIM DIV DV231/01054424		\$1,619.14		\$0.00	
	132727 SOLD 680 ALD @ 33.1268			\$22,511.35	\$22,511.35	
	132727 SOLD 680 ALD @ 33.1268		\$22,511.35	<b>*</b> 4 050 00	\$0.00	
	WESTWOOD GROUP		<b>\$1.050.00</b>	\$1,650.00	\$1,650.00	
	WESTWOOD GROUP		\$1,650.00	¢40,405,04	\$0.00	
	142735 SOLD 707 TCL @ 14.3126		¢40.405.04	\$10,105.81	\$10,105.81	
	142735 SOLD 707 TCL @ 14.3126		\$10,105.81	¢26 660 20	\$0.00	
	145742 SOLD 861 WDS @ 30.9848		¢26 660 20	\$26,660.30	\$26,660.30	
	145742 SOLD 861 WDS @ 30.9848		\$26,660.30	\$49.20	\$0.00 \$49.20	
	MACQUARIE CMA INTEREST PAID MACQUARIE CMA INTEREST PAID		\$49.20	\$ <del>49.20</del>	\$49.20 \$0.00	
	WHITEHAVEN FEE		\$49.20	\$956.09	\$0.00 \$956.09	
	WHITEHAVEN FEE		\$956.09	\$950.09	\$950.09	
	R/P TO STG G & A ROBINSON		φ930.09	\$6,000.00	\$6,000.00	
	R/P TO STG G & A ROBINSON		\$6,000.00	φ0,000.00	\$0,000.00	
	ANZ ENTITLEMENT		\$0,000.00	\$2,835.00	\$2,835.00	
	ANZ ENTITLEMENT		\$2,835.00	φ2,000.00	\$0.00	
	CLW DST 001279968591		¢2,000.00	\$606.58	\$606.58	
	CLW DST 001279968591		\$606.58	<i>Queenee</i>	\$0.00	
	TCL DIV/DIST AUF22/00847593			\$875.42	\$875.42	
23/08/2022	TCL DIV/DIST AUF22/00847593		\$67.34	·	\$808.08	
23/08/2022	TCL DIV/DIST AUF22/00847593		\$808.08		\$0.00	CR
25/08/2022	164502 BGHT 2610 DXS @ 8.7563			\$22,869.02	\$22,869.02	CR
25/08/2022	164502 BGHT 2610 DXS @ 8.7563		\$22,869.02		\$0.00	CR
30/08/2022	DXS DST 001280241155			\$476.28	\$476.28	CR
30/08/2022	DXS DST 001280241155		\$476.28		\$0.00	CR
31/08/2022	MACQUARIE CMA INTEREST PAID			\$118.70	\$118.70	CR
31/08/2022	MACQUARIE CMA INTEREST PAID		\$118.70		\$0.00	CR
01/09/2022	WHITEHAVEN FEE			\$958.18	\$958.18	CR
01/09/2022	WHITEHAVEN FEE		\$958.18		\$0.00	CR
02/09/2022	NATIONAL STORAGE SEP22/00802670			\$843.48	\$843.48	CR
02/09/2022	NATIONAL STORAGE SEP22/00802670		\$843.48		\$0.00	CR
02/09/2022	R/P TO STG G & A ROBINSON			\$6,000.00	\$6,000.00	CR
02/09/2022	R/P TO STG G & A ROBINSON		\$6,000.00		\$0.00	CR
21/09/2022	AZJ LIMITED SEP22/00842378			\$1,508.56	\$1,508.56	CR
21/09/2022	AZJ LIMITED SEP22/00842378		\$1,508.56		\$0.00	CR
21/09/2022	CHALLENGER LTD SEP22/00816579			\$499.10	\$499.10	CR
	CHALLENGER LTD SEP22/00816579		\$499.10		\$0.00	
	HEALIUS DIV SEP22/00806835			\$399.00	\$399.00	
	HEALIUS DIV SEP22/00806835		\$399.00	<b>.</b>	\$0.00	
	RIO TINTO LTD AUI22/00160457		<b></b>	\$1,419.69	\$1,419.69	
	RIO TINTO LTD AUI22/00160457		\$1,419.69		\$0.00	
	SUN FINAL DIV 001280425085		<b>A</b>	\$700.40	\$700.40	
	SUN FINAL DIV 001280425085		\$700.40	<b>A</b> = = = = = = = = =	\$0.00	
	BHP GROUP DIV AF386/00394219		<b>A- - -</b> -	\$5,665.08	\$5,665.08	
	BHP GROUP DIV AF386/00394219		\$5,665.08	<b></b>	\$0.00	
	WOW FNL DIV 001283345164		<b>*</b> * * * * *	\$486.01	\$486.01	
27/09/2022	WOW FNL DIV 001283345164		\$486.01		\$0.00	CR

Date	Description Quar	ntity Debits	Credits	Balanc	е
Liabili	ties				
	AMCOR PLC DIV SEP22/00853198		\$483.28	\$483.28	CR
28/09/2022	AMCOR PLC DIV SEP22/00853198	\$483.28		\$0.00	CR
28/09/2022	AMPOL LTD S00036193298		\$1,369.20	\$1,369.20	CR
28/09/2022	AMPOL LTD S00036193298	\$1,369.20		\$0.00	CR
29/09/2022	CBA FNL DIV 001280639948		\$1,285.20	\$1,285.20	CR
29/09/2022	CBA FNL DIV 001280639948	\$1,285.20		\$0.00	CR
29/09/2022	NCM DIV 001282516112		\$2,712.16	\$2,712.16	CR
29/09/2022	NCM DIV 001282516112	\$2,712.16		\$0.00	CR
30/09/2022	MACQUARIE CMA INTEREST PAID		\$139.64	\$139.64	CR
30/09/2022	MACQUARIE CMA INTEREST PAID	\$139.64		\$0.00	CR
04/10/2022	R/P TO STG G & A ROBINSON		\$6,000.00	\$6,000.00	CR
04/10/2022	R/P TO STG G & A ROBINSON	\$6,000.00		\$0.00	CR
04/10/2022	WHITEHAVEN FEE		\$860.40	\$860.40	CR
04/10/2022	WHITEHAVEN FEE	\$860.40		\$0.00	CR
06/10/2022	WESFARMERS LTD FIN22/01043269		\$530.00	\$530.00	CR
06/10/2022	WESFARMERS LTD FIN22/01043269	\$530.00		\$0.00	CR
06/10/2022	WOODSIDE INT22/00861146		\$2,079.39	\$2,079.39	CR
06/10/2022	WOODSIDE INT22/00861146	\$2,079.39		\$0.00	CR
12/10/2022	WESTWOOD GROUP P WWG Quarterly Inv		\$1,650.00	\$1,650.00	CR
12/10/2022	WESTWOOD GROUP P WWG Quarterly Inv	\$1,650.00		\$0.00	CR
13/10/2022	Brambles Limited S00036193298		\$431.25	\$431.25	CR
13/10/2022	Brambles Limited S00036193298	\$431.25		\$0.00	CR
14/10/2022	LNK SPC DIV 001285052865		\$332.80	\$332.80	CR
14/10/2022	LNK SPC DIV 001285052865	\$332.80		\$0.00	CR
18/10/2022	ROBINSON FAMILY SF		\$30,000.00	\$30,000.00	CR
18/10/2022	ROBINSON FAMILY SF	\$30,000.00		\$0.00	CR
31/10/2022	MACQUARIE CMA INTEREST PAID		\$179.14	\$179.14	CR
31/10/2022	MACQUARIE CMA INTEREST PAID	\$179.14		\$0.00	CR
01/11/2022	WHITEHAVEN FEE		\$951.41	\$951.41	CR
01/11/2022	WHITEHAVEN FEE	\$951.41		\$0.00	CR
04/11/2022	R/P TO STG G & A ROBINSON		\$6,000.00	\$6,000.00	CR
04/11/2022	R/P TO STG G & A ROBINSON	\$6,000.00		\$0.00	CR
11/11/2022	CLW DST 001285390226		\$556.50	\$556.50	CR
11/11/2022	CLW DST 001285390226	\$556.50		\$0.00	CR
	MACQUARIE CMA INTEREST PAID		\$172.90	\$172.90	
	MACQUARIE CMA INTEREST PAID	\$172.90		\$0.00	
	R/P TO STG G & A ROBINSON		\$6,000.00	\$6,000.00	
	R/P TO STG G & A ROBINSON	\$6,000.00		\$0.00	
	WHITEHAVEN FEE		\$969.63	\$969.63	
	WHITEHAVEN FEE	\$969.63		\$0.00	
	AMCOR PLC DIV DEC22/00852610		\$544.32	\$544.32	
	AMCOR PLC DIV DEC22/00852610	\$544.32		\$0.00	
	NAB FINAL DIV DV232/00550671		\$1,730.04	\$1,730.04	
	NAB FINAL DIV DV232/00550671	\$1,730.04		\$0.00	
	ANZ DIVIDEND A074/00632312		\$1,776.00	\$1,776.00	
	ANZ DIVIDEND A074/00632312	\$1,776.00		\$0.00	
	WBC DIVIDEND 001286177841		\$2,003.20	\$2,003.20	
	WBC DIVIDEND 001286177841	\$2,003.20		\$0.00	
	MACQUARIE CMA INTEREST PAID		\$193.74	\$193.74	
	MACQUARIE CMA INTEREST PAID	\$193.74		\$0.00	
	R/P TO STG G & A ROBINSON		\$6,000.00	\$6,000.00	
	R/P TO STG G & A ROBINSON	\$6,000.00		\$0.00	
	WHITEHAVEN FEE		\$987.49	\$987.49	
	WHITEHAVEN FEE	\$987.49		\$0.00	
	WESTWOOD GROUP P WWG Quarterly Inv		\$1,650.00	\$1,650.00	
	WESTWOOD GROUP P WWG Quarterly Inv	\$1,650.00		\$0.00	
	313308 SOLD 630 WBC @ 23.6264		\$14,871.43	\$14,871.43	
27/01/2023	313308 SOLD 630 WBC @ 23.6264	\$14,871.43		\$0.00	CR
	MACQUARIE CMA INTEREST PAID		\$216.94	\$216.94	~ ~

Date	Description	Quantity	Debits	Credits	Balance	e
Liabili	ties					
	MACQUARIE CMA INTEREST PAID		\$216.94		\$0.00	CR
	WHITEHAVEN FEE		• • •	\$1,025.96	\$1,025.96	
01/02/2023	WHITEHAVEN FEE		\$1,025.96	• • • • • • •	\$0.00	
03/02/2023	R/P TO STG G & A ROBINSON			\$6,000.00	\$6,000.00	
03/02/2023	R/P TO STG G & A ROBINSON		\$6,000.00		\$0.00	
13/02/2023	TCL DISTRIBUTION AUI23/00846650			\$704.90	\$704.90	
13/02/2023	TCL DISTRIBUTION AUI23/00846650		\$704.90		\$0.00	
14/02/2023	CLW DST 001289339678		·	\$556.50	\$556.50	
14/02/2023			\$556.50	•	\$0.00	
			• • • • • •	\$1,260.00	\$1,260.00	
	DXS DST 001289489347		\$1,260.00	• • • • • • •	\$0.00	
	MACQUARIE CMA INTEREST PAID		• • • • • • •	\$200.56	\$200.56	
	MACQUARIE CMA INTEREST PAID		\$200.56		\$0.00	
	NATIONAL STORAGE MAR23/00802540		+	\$859.10	\$859.10	
01/03/2023			\$859.10		\$0.00	
02/03/2023				\$40,822.41	\$40,822.41	
02/03/2023			\$40,822.41	¢:0,022	\$0.00	
02/03/2023			\$10,022.11	\$910.82	\$910.82	
	WHITEHAVEN FEE		\$910.82	\$010.0 <u>2</u>	\$0.00	
	R/P TO STG G & A ROBINSON		\$010.0 <u>2</u>	\$2,241.50	\$2,241.50	
	R/P TO STG G & A ROBINSON			\$3,758.50	\$6,000.00	
	R/P TO STG G & A ROBINSON		\$6,000.00	φ0,100.00	\$0.00	
	THE ROBINSON FAMILY SF		<i><b>40,000.00</b></i>	\$40,822.41	\$40,822.41	
03/03/2023	THE ROBINSON FAMILY SF		\$40,822.41	φ+0,022.+1	\$0.00	
			\$10,022.11	\$484.40	\$484.40	
	AMCOR PLC DIV MAR23/00851977		\$484.40	φ+0+.+0	\$0.00	
	CHALLENGER LTD MAR23/00815672		φ101.10	\$520.80	\$520.80	
	CHALLENGER LTD MAR23/00815672		\$520.80	Q020.00	\$0.00	
28/03/2023			<i><b>Q</b></i> <b>020</b> .000	\$466.40	\$466.40	
	WESFARMERS LTD INT23/01039918		\$466.40	¢100.10	\$0.00	
	AZJ LIMITED MAR23/00841887		φ100.10	\$968.80	\$968.80	
	AZJ LIMITED MAR23/00841887		\$968.80	<b>\$500.00</b>	\$0.00	
	ALD DIV 001294446424		<i>\\</i> 000.00	\$1,768.55	\$1,768.55	
	ALD DIV 001294446424		\$1,768.55	ψ1,100.00	\$0.00	
	BHP GROUP DIV AI387/00386855		¢1,100.00	\$3,027.27	\$3,027.27	
	BHP GROUP DIV AI387/00386855		\$3,027.27	ψ0,021.21	\$0.00	
	CBA DIV 001291153313		<i><b>40</b>,021.21</i>	\$1,285.20	\$1,285.20	
	CBA DIV 001291153313		\$1,285.20	ψ1,200.20	\$0.00	
	NCM DIV 001291917899		ψ1,200.20	\$4,850.25	\$4,850.25	
	NCM DIV 001291917899		\$4,850.25	ψ4,000.20	\$0.00	
	MACQUARIE CMA INTEREST PAID		φ <del>1</del> ,000.20	\$232.86	\$232.86	
	MACQUARIE CMA INTEREST PAID		\$232.86	<i>\\</i> 202.00	\$0.00	
	SUN INTERIM DIV 001289827233		ψ232.00	\$1,359.60	\$1,359.60	
	SUN INTERIM DIV 001289827233		\$1,359.60	ψ1,000.00	\$0.00	
	WHITEHAVEN FEE		φ1,559.00	\$1,024.67	\$1,024.67	
	WHITEHAVEN FEE		\$1,024.67	φ1,024.0 <i>1</i>	\$1,024.07	
	R/P TO STG G & A ROBINSON		φ1,024.0 <i>1</i>	\$6,000.00	\$6,000.00	
	R/P TO STG G & A ROBINSON		\$6,000.00	φ0,000.00	\$0,000.00	
	WOODSIDE FIN22/00878890		φ0,000.00	¢2 000 72	\$0.00	
	WOODSIDE FIN22/00878890		¢2 800 72	\$2,800.72		
			\$2,800.72	¢107.00	\$0.00	
	LNK DIV 001294912129		¢107 00	\$187.20	\$187.20 \$0.00	
	LNK DIV 001294912129		\$187.20	¢111 7E	\$0.00 \$441.75	
	Brambles Limited S00036193298		<i><b><b>6</b></b></i>	\$441.75	\$441.75	
	Brambles Limited S00036193298		\$441.75	¢404.00	\$0.00	
	WOW DIV 001294197666		<b>\$404.00</b>	\$421.82	\$421.82	
	WOW DIV 001294197666		\$421.82	¢4.050.00	\$0.00	
	WESTWOOD GROUP P WWG Quarterly Inv		¢4.050.00	\$1,650.00	\$1,650.00	
	WESTWOOD GROUP P WWG Quarterly Inv		\$1,650.00	¢4.000.54	\$0.00	
20/04/2023	RIO TINTO LTD AUF22/00156914			\$1,208.01	\$1,208.01	CR

Date	Description	Quantity	Debits	Credits	Balance	е
Liabilit	ties					
	RIO TINTO LTD AUF22/00156914		\$1,208.01		\$0.00	CR
28/04/2023	MACQUARIE CMA INTEREST PAID			\$234.88	\$234.88	CR
28/04/2023	MACQUARIE CMA INTEREST PAID		\$234.88		\$0.00	CR
02/05/2023	WHITEHAVEN FEE			\$1,014.00	\$1,014.00	CR
02/05/2023	WHITEHAVEN FEE		\$1,014.00		\$0.00	CR
04/05/2023	R/P TO STG G & A ROBINSON			\$6,000.00	\$6,000.00	CR
04/05/2023	R/P TO STG G & A ROBINSON		\$6,000.00		\$0.00	CR
09/05/2023	436701 SOLD 217 WOW @ 38.9881			\$8,447.22	\$8,447.22	CR
09/05/2023	436701 SOLD 217 WOW @ 38.9881		\$8,447.22		\$0.00	CR
15/05/2023	CLW DST 001295691858			\$556.50	\$556.50	
	CLW DST 001295691858		\$556.50		\$0.00	
	MACQUARIE CMA INTEREST PAID			\$289.79	\$289.79	
	MACQUARIE CMA INTEREST PAID		\$289.79		\$0.00	
	505345 SOLD 15370 QAU @ 16.5570			\$254,312.94	\$254,312.94	
	505345 SOLD 15370 QAU @ 16.5570		\$254,312.94		\$0.00	
	506674 BGHT 3010 CLW @ 4.3600			\$13,136.80	\$13,136.80	
	506674 BGHT 3010 CLW @ 4.3600		\$13,136.80		\$0.00	
	506676 BGHT 1170 AMC @ 15.1500		<b>\$17 700 70</b>	\$17,738.70	\$17,738.70	
	506676 BGHT 1170 AMC @ 15.1500		\$17,738.70	¢40,000,70	\$0.00	
	506678 BGHT 900 WBC @ 21.0950		¢40.000.70	\$18,998.70	\$18,998.70	
	506678 BGHT 900 WBC @ 21.0950		\$18,998.70	¢1 066 10	\$0.00	
			¢1 066 10	\$1,066.10	\$1,066.10	
			\$1,066.10	\$11,338.60	\$0.00 \$11,338.60	
	511009 BGHT 360 ALD @ 31.4594 511009 BGHT 360 ALD @ 31.4594		\$11,338.60	φ11,330.00	\$11,338.00	
	511012 BGHT 1410 DXS @ 8.0800		φ11,330.00	\$11,406.00	\$0.00 \$11,406.00	
	511012 BGHT 1410 DXS @ 8.0800		\$11,406.00	ψ11,400.00	\$0.00	
	511020 BGHT 1370 CGF @ 6.2063		ψ11,400.00	\$8,515.77	\$8,515.77	
	511020 BGHT 1370 CGF @ 6.2063		\$8,515.77	\$6,616.11	\$0.00	
	R/P TO STG G & A ROBINSON		\$0,010111	\$6,000.00	\$6,000.00	
	R/P TO STG G & A ROBINSON		\$6,000.00	+-,	\$0.00	
	531022 BGHT 200 WES @ 48.0300			\$9,619.20	\$9,619.20	
	531022 BGHT 200 WES @ 48.0300		\$9,619.20		\$0.00	
	531024 BGHT 970 BXB @ 13.5350			\$13,142.15	\$13,142.15	
09/06/2023	531024 BGHT 970 BXB @ 13.5350		\$13,142.15		\$0.00	CR
20/06/2023	AMCOR PLC DIV JUN23/00851515			\$516.04	\$516.04	CR
20/06/2023	AMCOR PLC DIV JUN23/00851515		\$516.04		\$0.00	CR
27/06/2023	WBC DIVIDEND 001296083544			\$1,750.00	\$1,750.00	CR
27/06/2023	WBC DIVIDEND 001296083544		\$1,750.00		\$0.00	CR
30/06/2023	MACQUARIE CMA INTEREST PAID			\$610.48	\$610.48	CR
30/06/2023	MACQUARIE CMA INTEREST PAID		\$610.48		\$0.00	CR
30/06/2023	Closing Balance				\$0.00	
St. George	DIY Super Saver #6584					
01/07/2022	Opening Balance				\$0.00	
29/07/2022	Paid to GR&AE Robinson			\$6,000.00	\$6,000.00	CR
29/07/2022	Paid to GR&AE Robinson		\$6,000.00		\$0.00	CR
30/07/2022	Interest			\$2.22	\$2.22	CR
30/07/2022	Interest		\$2.22		\$0.00	CR
31/08/2022	CREDIT INTEREST			\$5.09	\$5.09	CR
31/08/2022	CREDIT INTEREST		\$5.09		\$0.00	CR
	CREDIT INTEREST			\$8.72	\$8.72	
30/09/2022	CREDIT INTEREST		\$8.72		\$0.00	
	ROBINSON FAMILY SF TD [ROBINSON FAMILY ROBIN:			\$30,000.00	\$30,000.00	
	ROBINSON FAMILY SF TD [ROBINSON FAMILY ROBIN:		\$30,000.00		\$0.00	
	INTERNET WITHDRAWAL Transfer from Super acc [INTER			\$13,450.00	\$13,450.00	
	INTERNET WITHDRAWAL Transfer from Super acc [INTER		\$13,450.00		\$0.00	
			•	\$17.80	\$17.80	
			\$17.80		\$0.00	
30/11/2022	CREDIT INTEREST			\$23.99	\$23.99	CR

Date	Description	Quantity	Debits	Credits	Balanc	e
Liabilit	ties					
30/11/2022	CREDIT INTEREST		\$23.99		\$0.00	CR
31/12/2022	CREDIT INTEREST			\$24.81	\$24.81	CR
31/12/2022	CREDIT INTEREST		\$24.81		\$0.00	CR
	INTERNET WITHDRAWAL Part annual distrbutioni			\$5,000.00	\$5,000.00	
			\$5,000.00		\$0.00	
			¢04.00	\$24.28	\$24.28	
	CREDIT INTEREST CREDIT INTEREST		\$24.28	¢10.61	\$0.00	
	CREDIT INTEREST		\$18.61	\$18.61	\$18.61 \$0.00	
	THE ROBINSON FAMILY SF TD [ROBINSON FAMILY AT		φ10.01	\$40,822.41	\$40,822.41	
	THE ROBINSON FAMILY SF TD [ROBINSON FAMILY AT		\$40,822.41	φ+0,022.+1	\$0.00	
13/03/2023	INTERNET DEPOSIT Gold purchase [INTERNET WITHD]		¢10,022.11	\$32,000.00	\$32,000.00	
13/03/2023	INTERNET DEPOSIT Gold purchase [INTERNET WITHD]		\$32,000.00	<i>+</i> ,	\$0.00	
31/03/2023	CREDIT INTEREST			\$36.40	\$36.40	
31/03/2023	CREDIT INTEREST		\$36.40		\$0.00	CR
29/04/2023	CREDIT INTEREST			\$27.24	\$27.24	CR
29/04/2023	CREDIT INTEREST		\$27.24		\$0.00	CR
31/05/2023	CREDIT INTEREST			\$28.17	\$28.17	CR
31/05/2023	CREDIT INTEREST		\$28.17		\$0.00	CR
03/06/2023	INTERNET WITHDRAWAL allocated storage fee			\$315.86	\$315.86	CR
03/06/2023	INTERNET WITHDRAWAL allocated storage fee		\$315.86		\$0.00	CR
30/06/2023	CREDIT INTEREST			\$27.04	\$27.04	CR
	CREDIT INTEREST		\$27.04		\$0.00	CR
	Closing Balance				\$0.00	
-	Investment Cash #7404					
	Opening Balance				\$0.00	
30/07/2022			<b>AA AA</b>	\$0.03	\$0.03	
30/07/2022			\$0.03	<b>\$2 42</b>	\$0.00	
			<b>\$0.40</b>	\$0.16	\$0.16	
			\$0.16	¢0.09	\$0.00	
	CREDIT INTEREST CREDIT INTEREST		\$0.28	\$0.28	\$0.28 \$0.00	
	INTERNET WITHDRAWAL Purchase of gold bullion		φ0.20	\$13,415.00	\$13,415.00	
	INTERNET WITHDRAWAL Purchase of gold bullion		\$13,415.00	ψ10, <del>1</del> 10.00	\$0.00	
	INTERNET WITHDRAWAL Transfer from Super acc [INTER		φ10,410.00	\$13,450.00	\$13,450.00	
	INTERNET WITHDRAWAL Transfer from Super acc [INTER		\$13,450.00	<i>Q</i> . 0, 100100	\$0.00	
	CREDIT INTEREST		<i>Q</i> 10, 100100	\$0.36	\$0.36	
31/10/2022	CREDIT INTEREST		\$0.36		\$0.00	CR
30/11/2022	CREDIT INTEREST			\$0.37	\$0.37	
30/11/2022	CREDIT INTEREST		\$0.37		\$0.00	CR
31/12/2022	CREDIT INTEREST			\$0.38	\$0.38	CR
31/12/2022	CREDIT INTEREST		\$0.38		\$0.00	CR
31/01/2023	CREDIT INTEREST			\$0.38	\$0.38	CR
31/01/2023	CREDIT INTEREST		\$0.38		\$0.00	CR
28/02/2023	CREDIT INTEREST			\$0.34	\$0.34	CR
28/02/2023	CREDIT INTEREST		\$0.34		\$0.00	CR
13/03/2023	INTERNET DEPOSIT Gold purchase [INTERNET WITHDI			\$32,000.00	\$32,000.00	CR
13/03/2023	INTERNET DEPOSIT Gold purchase [INTERNET WITHDF		\$32,000.00		\$0.00	CR
	INTERNET WITHDRAWAL Gold purchase			\$31,985.00	\$31,985.00	
	INTERNET WITHDRAWAL Gold purchase		\$31,985.00		\$0.00	
	CREDIT INTEREST			\$0.39	\$0.39	
			\$0.39	<b>Aa</b>	\$0.00	
			<b>44</b>	\$0.38	\$0.38	
			\$0.38	<b>Aa</b>	\$0.00	
			<b>*</b> ^ ~~	\$0.39	\$0.39	
			\$0.39	<b>*•</b> • • •	\$0.00	
			¢0.00	\$0.38	\$0.38 \$0.00	
			\$0.38		\$0.00	υĸ
30/06/2023	Closing Balance				\$0.00	

Date	Description	Quantity	Debits	Credits	Balance	е
Memb	er Entitlements					
wemper	Entitlement Accounts					
	e Robinson					
ABP_G					¢500.000.04	
	Opening Balance Pension Drawdown - Gross		¢6,000,00		\$563,289.31	
	Pension Drawdown - Gross Pension Drawdown - Gross		\$6,000.00 \$6,000.00		\$557,289.31 \$551,289.31	
	Pension Drawdown - Gross		\$2,080.00		\$549,209.31	
02/03/2023			<i>\\\\\\\\\\\\\</i>	\$4,210.85	\$553,420.16	
02/03/2023				\$30,292.56	\$583,712.72	
03/04/2023	Income Taxes Allocated			\$2,185.01	\$585,897.73	CR
03/04/2023	Investment Profit or Loss			\$3,496.23	\$589,393.96	CR
03/05/2023	Income Taxes Allocated			\$728.83	\$590,122.79	CR
03/05/2023	Investment Profit or Loss			\$6,350.42	\$596,473.21	CR
01/06/2023	Investment Profit or Loss			\$7,439.48	\$603,912.69	CR
04/06/2023	Investment Profit or Loss			\$4,842.77	\$608,755.46	CR
05/06/2023			\$47,124.48		\$561,630.98	CR
30/06/2023				\$257.99	\$561,888.97	
30/06/2023				\$2,281.21	\$564,170.18	
	Closing Balance				\$564,170.18	CR
Accum	ulation					
01/07/2022	Opening Balance				\$0.00	
	Lump Sum		\$47,124.48		\$47,124.48	DR
	Pension Commutation - Net of PAYG			\$47,124.48	\$0.00	CR
	Closing Balance				\$0.00	
MLP_G	GR - 01					
01/07/2022	Opening Balance				\$299,397.47	CR
04/01/2023	Pension Drawdown - Gross		\$4,852.50		\$294,544.97	CR
28/01/2023	Pension Drawdown - Gross		\$5,000.00		\$289,544.97	CR
	Pension Drawdown - Gross		\$6,000.00		\$283,544.97	
02/03/2023				\$2,271.81	\$285,816.78	
	Investment Profit or Loss			\$16,343.18	\$302,159.96	
	Pension Drawdown - Gross		\$3,758.50	¢4 447 04	\$298,401.46	
	Income Taxes Allocated			\$1,117.01 \$1,797.25	\$299,518.47	
03/04/2023 03/05/2023				\$1,787.35 \$372.59	\$301,305.82 \$301,678.41	
03/05/2023				\$3,246.41	\$304,924.82	
	Investment Profit or Loss			\$3,803.12	\$308,727.94	
	Investment Profit or Loss			\$2,475.68	\$311,203.62	
	Income Taxes Allocated			\$142.96	\$311,346.58	
30/06/2023	Investment Profit or Loss			\$1,264.04	\$312,610.62	
30/06/2023	Closing Balance				\$312,610.62	CR
Mrs Ann R						
ABP_A						
_					\$284 724 14	CP
	Opening Balance Pension Drawdown - Gross		\$3,920.00		<b>\$384,734.14</b> \$380,814.14	
	Pension Drawdown - Gross		\$6,000.00		\$374,814.14	
	Pension Drawdown - Gross		\$1,620.00		\$373,194.14	
	Income Taxes Allocated		. ,00	\$2,876.68	\$376,070.82	
	Investment Profit or Loss			\$20,694.48	\$396,765.30	
	Pension Commutation		\$2,241.50		\$394,523.80	
	Income Taxes Allocated			\$1,476.83	\$396,000.63	
03/04/2023	Investment Profit or Loss			\$2,363.05	\$398,363.68	
04/04/2023	Pension Commutation		\$6,000.00		\$392,363.68	CR
	Income Taxas Allegated			¢485.10	\$392,848.87	CR
03/05/2023	Income Taxes Allocated			\$485.19	\$J\$2,040.07	01
03/05/2023 03/05/2023				\$465.19 \$4,227.53	\$397,076.40	

Date	Description	Quantity	Debits	Credits	Balanc	е
Membe	er Entitlements					
01/06/2023	Investment Profit or Loss			\$4,877.66	\$395,954.06	CF
02/06/2023	Pension Commutation		\$6,000.00		\$389,954.06	CF
04/06/2023	Investment Profit or Loss			\$3,127.07	\$393,081.13	CF
30/06/2023	Income Taxes Allocated			\$180.57	\$393,261.70	CF
30/06/2023	Investment Profit or Loss			\$1,596.66	\$394,858.36	CF
30/06/2023	Closing Balance				\$394,858.36	CF
Accum	ulation					
01/07/2022	Opening Balance				\$0.00	
03/03/2023	Pension Commutation - Net of PAYG			\$2,241.50	\$2,241.50	CF
03/03/2023	R/P TO STG G & A ROBINSON		\$2,241.50		\$0.00	CF
04/04/2023	Pension Commutation - Net of PAYG			\$6,000.00	\$6,000.00	CF
04/04/2023	R/P TO STG G & A ROBINSON		\$6,000.00		\$0.00	CF
04/05/2023	Pension Commutation - Net of PAYG			\$6,000.00	\$6,000.00	CF
04/05/2023	R/P TO STG G & A ROBINSON		\$6,000.00		\$0.00	CF
02/06/2023	Pension Commutation - Net of PAYG			\$6,000.00	\$6,000.00	CF
02/06/2023	R/P TO STG G & A ROBINSON		\$6,000.00		\$0.00	CF
30/06/2023	Closing Balance				\$0.00	
MLP_A	R - 01					
01/07/2022	Opening Balance				\$350,544.09	CF
04/10/2022	Pension Drawdown - Gross		\$4,380.00		\$346,164.09	CF
04/11/2022	Pension Drawdown - Gross		\$6,000.00		\$340,164.09	CF
02/12/2022	Pension Drawdown - Gross		\$6,000.00		\$334,164.09	CF
04/01/2023	Pension Drawdown - Gross		\$1,147.50		\$333,016.59	CF
02/03/2023	Income Taxes Allocated			\$2,620.65	\$335,637.24	CF
02/03/2023	Investment Profit or Loss			\$18,852.43	\$354,489.67	CF
03/04/2023	Income Taxes Allocated			\$1,326.96	\$355,816.63	CF
03/04/2023	Investment Profit or Loss			\$2,123.27	\$357,939.90	CF
03/05/2023	Income Taxes Allocated			\$442.64	\$358,382.54	CF
03/05/2023	Investment Profit or Loss			\$3,856.58	\$362,239.12	CF
01/06/2023	Investment Profit or Loss			\$4,518.01	\$366,757.13	CF
04/06/2023	Investment Profit or Loss			\$2,941.04	\$369,698.17	CI
30/06/2023	Income Taxes Allocated			\$169.84	\$369,868.01	CI
	Investment Profit or Loss			\$1,501.69	\$371,369.70	CI
30/06/2023	Closing Balance				\$371,369.70	CI



## Investment Summary as at 30 June 2023

Investment	Units	Average Cost Price	Market Price	Accounting Cost	Market Value	Unrealised Accounting Gain/(Loss)	Accounting Gain/(Loss) (%)	Portfolio Weight (%)
<u>Cash At Bank</u>								
Macquarie CMA #9078		\$0.0000	\$0.0000	\$284,723.60	\$284,723.60	\$0.00	0.00%	17.62%
St. George DIY Super Saver #6584		\$0.0000	\$0.0000	\$32,911.29	\$32,911.29	\$0.00	0.00%	2.04%
St. George Investment Cash #7404		\$0.0000	\$0.0000	\$470.73	\$470.73	\$0.00	0.00%	0.03%
				\$318,105.62	\$318,105.62	\$0.00	0.00%	19.69%
Other Assets								
1oz Ainslie Gold Bullion	8.00000	\$2,659.3275	\$2,877.3837	\$21,274.62	\$23,019.07	\$1,744.45	8.20%	1.42%
1kg Ainslie Silver Bullion	9.00000	\$1,134.2422	\$1,096.2333	\$10,208.18	\$9,866.10	(\$342.08)	(3.35)%	0.61%
Ethereum	6.26950	\$4,965.8984	\$2,837.6218	\$31,133.70	\$17,790.47	(\$13,343.23)	(42.86)%	1.10%
				\$62,616.50	\$50,675.64	(\$11,940.86)	(19.07)%	3.14%

#### Investment Summary as at 30 June 2023

Investment	Units	Average Cost Price	Market Price	Accounting Cost	Market Value	Unrealised Accounting Gain/(Loss)	Accounting Gain/(Loss) (%)	Portfolio Weight (%)
Shares in Listed Companies								
Ampol Limited (ASX:ALD)	1,501.00000	\$30.5558	\$29.9400	\$45,864.23	\$44,939.94	(\$924.29)	(2.02)%	2.78%
Amcor PLC - Cdi 1:1 Foreign Exempt Nyse (ASX:AMC)	3,970.00000	\$14.5211	\$14.8600	\$57,648.78	\$58,994.20	\$1,345.42	2.33%	3.65%
ANZ Group Holdings Limited (ASX:ANZ)	2,400.00000	\$27.7369	\$23.7100	\$66,568.65	\$56,904.00	(\$9,664.65)	(14.52)%	3.52%
Aurizon Holdings Limited (ASX:AZJ)	13,840.00000	\$4.1986	\$3.9200	\$58,109.16	\$54,252.80	(\$3,856.36)	(6.64)%	3.36%
BHP Group Limited (ASX:BHP)	2,220.00000	\$33.6653	\$44.9900	\$74,737.01	\$99,877.80	\$25,140.79	33.64%	6.18%
Brambles Limited (ASX:BXB)	3,470.00000	\$11.5779	\$14.4100	\$40,175.40	\$50,002.70	\$9,827.30	24.46%	3.09%
Commonwealth Bank Of Australia. (ASX:CBA)	612.00000	\$80.3704	\$100.2700	\$49,186.71	\$61,365.24	\$12,178.53	24.76%	3.80%
Challenger Limited (ASX:CGF)	5,710.00000	\$9.6572	\$6.4800	\$55,142.73	\$37,000.80	(\$18,141.93)	(32.90)%	2.29%
Healius Limited (ASX:HLS)	6,650.00000	\$3.5690	\$3.1800	\$23,733.83	\$21,147.00	(\$2,586.83)	(10.90)%	1.31%
Link Administration Holdings Limited (ASX:LNK)	4,160.00000	\$1.9297	\$1.6700	\$8,027.73	\$6,947.20	(\$1,080.53)	(13.46)%	0.43%
National Australia Bank Limited (ASX:NAB)	2,218.00000	\$29.1441	\$26.3700	\$64,641.58	\$58,488.66	(\$6,152.92)	(9.52)%	3.62%
Newcrest Mining Limited (ASX:NCM)	9,300.00000	\$26.8656	\$26.4200	\$249,850.05	\$245,706.00	(\$4,144.05)	(1.66)%	15.21%
Pexa Group Limited (ASX:PXA)	553.00000	\$12.1488	\$13.6100	\$6,718.28	\$7,526.33	\$808.05	12.03%	0.47%
Rio Tinto Limited (ASX:RIO)	370.00000	\$85.8654	\$114.6900	\$31,770.19	\$42,435.30	\$10,665.11	33.57%	2.63%
Suncorp Group Limited (ASX:SUN)	4,120.00000	\$12.8514	\$13.4900	\$52,947.81	\$55,578.80	\$2,630.99	4.97%	3.44%
Westpac Banking Corporation (ASX:WBC)	3,400.00000	\$28.8533	\$21.3400	\$98,101.11	\$72,556.00	(\$25,545.11)	(26.04)%	4.49%
Woodside Energy Group Ltd (ASX:WDS)	1,300.00000	\$32.4509	\$34.4400	\$42,186.12	\$44,772.00	\$2,585.88	6.13%	2.77%
Wesfarmers Limited (ASX:WES)	730.00000	\$39.3653	\$49.3400	\$28,736.70	\$36,018.20	\$7,281.50	25.34%	2.23%
Woolworths Group Limited (ASX:WOW)	700.00000	\$26.8779	\$39.7300	\$18,814.50	\$27,811.00	\$8,996.50	47.82%	1.72%
				\$1,072,960.57	\$1,082,323.97	\$9,363.40	0.87%	66.99%

#### Investment Summary as at 30 June 2023

Investment	Units	Average Cost Price	Market Price	Accounting Cost	Market Value	Unrealised Accounting Gain/(Loss)	Accounting Gain/(Loss) (%)	Portfolio Weight (%)
<u>Stapled Securities</u>								
Charter Hall Long Wale REIT - Fully Paid Units Stapled Securities (ASX:CLW)	10,960.00000	\$4.9414	\$4.0100	\$54,157.83	\$43,949.60	(\$10,208.23)	(18.85)%	2.72%
Dexus - Fully Paid Units Stapled Securities (ASX:DXS)	5,910.00000	\$9.3533	\$7.8000	\$55,278.27	\$46,098.00	(\$9,180.27)	(16.61)%	2.85%
National Storage REIT - Fully Paid Ordinary/Units Stapled Securities (ASX:NSR)	15,620.00000	\$1.6276	\$2.3500	\$25,422.67	\$36,707.00	\$11,284.33	44.39%	2.27%
Transurban Group - Fully Paid Ordinary/Units Stapled Securities (ASX:TCL)	2,660.00000	\$12.9638	\$14.2500	\$34,483.72	\$37,905.00	\$3,421.28	9.92%	2.35%
				\$169,342.49	\$164,659.60	(\$4,682.89)	(2.77)%	10.19%
				\$1,623,025.18	\$1,615,764.83	(\$7,260.35)	(0.45)%	100.00%

The accounting cost is the original cost base adjusted by any subsequent capital call/improvement or capital return transactions. In many cases, it is not the same as the adjusted or reduced cost base, or the reset cost base resulting from the CGT relief. To view the tax cost base and unrealised gain/(loss) for tax purposes refer to the Unrealised Capital Gains Report or change the report parameter to tax cost base.



Investment Revaluation as at 30 June 2023

Investment		Price Date	Market Price	Quantity	Market Value	Change in Market Value
Other As	sets					
4OzGold	1oz Ainslie Gold Bullion	30 Jun 2023	\$2,877.38375	8.00000	\$23,019.07	\$1,220.40
9KgSilver	1kg Ainslie Silver Bullion	30 Jun 2023	\$1,096.23333	9.00000	\$9,866.10	\$461.10
ETH1	Ethereum	30 Jun 2023	\$2,837.62182	6.26950	\$17,790.47	\$8,637.65
Other As	sets Total				\$50,675.64	\$10,319.15
Shares i	n Listed Companies				<i>••••</i> ,••••••	÷
ALD	Ampol Limited (ASX:ALD)	30 Jun 2023	\$29.94000	1,501.00000	\$44,939.94	(\$10,971.26)
AMC	Amcor PLC - Cdi 1:1 Foreign Exempt Nyse (ASX:AMC)	30 Jun 2023	\$14.86000	3,970.00000	\$58,994.20	(\$9,256.50)
ANZ	ANZ Group Holdings Limited (ASX:ANZ)	30 Jun 2023	\$23.71000	2,400.00000	\$56,904.00	\$4,501.50
AZJ	Aurizon Holdings Limited (ASX:AZJ)	30 Jun 2023	\$3.92000	13,840.00000	\$54,252.80	\$1,660.80
BHP	BHP Group Limited (ASX:BHP)	30 Jun 2023	\$44.99000	2,220.00000	\$99,877.80	\$8,302.80
ВХВ	Brambles Limited (ASX:BXB)	30 Jun 2023	\$14.41000	3,470.00000	\$50,002.70	\$10,085.55
СВА	Commonwealth Bank Of Australia. (ASX:CBA)	30 Jun 2023	\$100.27000	612.00000	\$61,365.24	\$6,052.68
CGF	Challenger Limited (ASX:CGF)	30 Jun 2023	\$6.48000	5,710.00000	\$37,000.80	(\$1,200.57)
HLS	Healius Limited (ASX:HLS)	30 Jun 2023	\$3.18000	6,650.00000	\$21,147.00	(\$3,258.50)
LNK	Link Administration Holdings Limited (ASX:LNK)	30 Jun 2023	\$1.67000	4,160.00000	\$6,947.20	(\$2,100.92)
NAB	National Australia Bank Limited (ASX:NAB)	30 Jun 2023	\$26.37000	2,218.00000	\$58,488.66	(\$2,262.36)
NCM	Newcrest Mining Limited (ASX:NCM)	30 Jun 2023	\$26.42000	9,300.00000	\$245,706.00	\$51,429.00
PXA	Pexa Group Limited (ASX:PXA)	30 Jun 2023	\$13.61000	553.00000	\$7,526.33	\$808.05
RIO	Rio Tinto Limited (ASX:RIO)	30 Jun 2023	\$114.69000	370.00000	\$42,435.30	\$4,436.30
SUN	Suncorp Group Limited (ASX:SUN)	30 Jun 2023	\$13.49000	4,120.00000	\$55,578.80	\$10,341.20
WBC	Westpac Banking Corporation (ASX:WBC)	30 Jun 2023	\$21.34000	3,400.00000	\$72,556.00	\$12,858.81
WDS	Woodside Energy Group Ltd (ASX:WDS)	30 Jun 2023	\$34.44000	1,300.00000	\$44,772.00	\$1,359.47
WES	Wesfarmers Limited (ASX:WES)	30 Jun 2023	\$49.34000	730.00000	\$36,018.20	\$4,186.70
WOW	Woolworths Group Limited (ASX:WOW)	30 Jun 2023	\$39.73000	700.00000	\$27,811.00	\$420.93
	n Listed Companies Total Securities			—	\$1,082,323.97	\$87,393.68

# The Robinson Family Superannuation Fund Investment Revaluation as at 30 June 2023

Investmen	t	Price Date	Market Price	Quantity	Market Value	Change in Market Value
Stapled	Securities					
CLW	Charter Hall Long Wale REIT - Fully Paid Units Stapled Securities (ASX:CLW)	30 Jun 2023	\$4.01000	10,960.00000	\$43,949.60	(\$3,133.70)
DXS	Dexus - Fully Paid Units Stapled Securities (ASX:DXS)	30 Jun 2023	\$7.80000	5,910.00000	\$46,098.00	(\$4,960.22)
NSR	National Storage REIT - Fully Paid Ordinary/Units Stapled Securities (ASX:NSR)	30 Jun 2023	\$2.35000	15,620.00000	\$36,707.00	\$3,280.20
TCL	Transurban Group - Fully Paid Ordinary/Units Stapled Securities (ASX:TCL)	30 Jun 2023	\$14.25000	2,660.00000	\$37,905.00	(\$2,551.92)
Stapled	Securities Total				\$164,659.60	(\$7,365.64)
Units In	Listed Unit Trusts					
QAU	Betashares Gold Bullion ETF - Currency Hedged - Betashares Gold Bullion ETF - Currency Hedged (ASX:QAU)	1 Jun 2023	\$16.76000	0.00000	\$0.00	\$24,188.09
Fund To	tal				\$1,297,659.21	\$114,535.28



# The Robinson Family Superannuation Fund Investment Movement Summary For the period 1 July 2022 to 30 June 2023

	Openii	ng Balance	Acqu	isitions		Disposal	5		Closing Bala	ance
Investment	Qty	Cost	Qty	Cost	Qty	Proceeds	Profit/(Loss)	Qty	Cost	Market Value
Cash At Bank										
Macquarie CMA #9078		\$136,511.39		\$438,916.18		\$290,703.9	97 \$0.00		\$284,723.60	\$284,723.60
St. George DIY Super Saver #6584		\$18,610.37		\$71,066.78		\$56,765.8	\$0.00		\$32,911.29	\$32,911.29
St. George Investment Cash #7404		\$416.89		\$45,453.84		\$45,400.0	\$0.00		\$470.73	\$470.73
		\$155,538.65	_	\$555,436.80		\$392,869.8	\$0.00	-	\$318,105.62	\$318,105.62
Other Assets										
1kg Ainslie Silver Bullion	9.00	\$10,208.18	0.00	\$0.00	0.00	\$0.0	00 \$0.00	9.00	\$10,208.18	\$9,866.10
1oz Ainslie Gold Bullion	8.00	\$21,083.95	16.00	\$45,400.00	16.00	\$47,124.4	48 \$1,915.15	8.00	\$21,274.62	\$23,019.07
Ethereum	6.27	\$31,133.70	0.00	\$0.00	0.00	\$0.0	00 \$0.00	6.27	\$31,133.70	\$17,790.47
		\$62,425.83	_	\$45,400.00		\$47,124.4	\$1,915.15	-	\$62,616.50	\$50,675.64
Shares in Listed Companies										
Amcor PLC - Cdi 1:1 Foreign Exempt Nyse (ASX:AMC)	2,800.00	\$39,910.08	1,170.00	\$17,738.70	0.00	\$0.0	00 \$0.00	3,970.00	\$57,648.78	\$58,994.20
Ampol Limited (ASX:ALD)	1,821.00	\$52,285.86	360.00	\$11,338.60	680.00	\$22,511.3	\$4,751.12	1,501.00	\$45,864.23	\$44,939.94
ANZ Group Holdings Limited - Ordinary Fully Paid Deferred Settlement (ASX:ANZDA)	0.00	\$0.00	2,400.00	\$66,568.65	2,400.00	\$66,568.6	65 \$0.00	0.00	\$0.00	\$0.00
ANZ Group Holdings Limited (ASX:ANZ)	2,250.00	\$63,733.65	2,550.00	\$69,403.65	2,400.00	\$66,568.6	\$5 \$0.00	2,400.00	\$66,568.65	\$56,904.00
Aurizon Holdings Limited (ASX:AZJ)	13,840.00	\$58,109.16	0.00	\$0.00	0.00	\$0.0	00 \$0.00	13,840.00	\$58,109.16	\$54,252.80
Australia And New Zealand Banking Group Limited - Rights-Appsclose 15Aug2022 Us Prohibited (ASX:ANZR)	0.00	\$0.00	150.00	\$0.00	150.00	\$0.0	00 \$0.00	0.00	\$0.00	\$0.00
BHP Group Limited (ASX:BHP)	2,220.00	\$74,737.01	0.00	\$0.00	0.00	\$0.0	00 \$0.00	2,220.00	\$74,737.01	\$99,877.80
Brambles Limited (ASX:BXB)	2,500.00	\$27,033.25	970.00	\$13,142.15	0.00	\$0.0	\$0.00	3,470.00	\$40,175.40	\$50,002.70

# The Robinson Family Superannuation Fund Investment Movement Summary For the period 1 July 2022 to 30 June 2023

	Openi	ng Balance	Acqu	isitions		Disposa	s	Closing Balance			
Investment	Qty	Cost	Qty	Cost	Qty	Proceeds	Profit/(Loss)	Qty	Cost	Market Value	
Challenger Limited (ASX:CGF)	4,340.00	\$46,626.96	1,370.00	\$8,515.77	0.00	\$0	.00 \$0.00	5,710.00	\$55,142.73	\$37,000.80	
Commonwealth Bank Of Australia. (ASX:CBA)	612.00	\$49,186.71	0.00	\$0.00	0.00	\$0	.00 \$0.00	612.00	\$49,186.71	\$61,365.24	
Healius Limited (ASX:HLS)	6,650.00	\$23,733.83	0.00	\$0.00	0.00	\$0	.00 \$0.00	6,650.00	\$23,733.83	\$21,147.00	
Link Administration Holdings Limited (ASX:LNK)	4,160.00	\$14,746.01	0.00	\$0.00	0.00	\$6,718	28 \$0.00	4,160.00	\$8,027.73	\$6,947.20	
National Australia Bank Limited (ASX:NAB)	2,218.00	\$64,641.58	0.00	\$0.00	0.00	\$0	.00 \$0.00	2,218.00	\$64,641.58	\$58,488.66	
Newcrest Mining Limited (ASX:NCM)	9,300.00	\$249,850.05	0.00	\$0.00	0.00	\$0	.00 \$0.00	9,300.00	\$249,850.05	\$245,706.00	
Pexa Group Limited (ASX:PXA)	0.00	\$0.00	553.00	\$6,718.28	0.00	\$0	.00 \$0.00	553.00	\$6,718.28	\$7,526.33	
Rio Tinto Limited (ASX:RIO)	370.00	\$31,770.19	0.00	\$0.00	0.00	\$0	.00 \$0.00	370.00	\$31,770.19	\$42,435.30	
Suncorp Group Limited (ASX:SUN)	4,120.00	\$52,947.81	0.00	\$0.00	0.00	\$0	.00 \$0.00	4,120.00	\$52,947.81	\$55,578.80	
Wesfarmers Limited (ASX:WES)	530.00	\$19,117.50	200.00	\$9,619.20	0.00	\$0	.00 \$0.00	730.00	\$28,736.70	\$36,018.20	
Westpac Banking Corporation (ASX:WBC)	3,130.00	\$99,438.92	900.00	\$18,998.70	630.00	\$14,871	43 (\$5,465.08)	3,400.00	\$98,101.11	\$72,556.00	
Woodside Energy Group Ltd (ASX:WDS)	2,161.00	\$67,579.83	0.00	\$0.00	861.00	\$26,660	.30 \$1,266.59	1,300.00	\$42,186.12	\$44,772.00	
Woolworths Group Limited (ASX:WOW)	917.00	\$24,069.63	0.00	\$0.00	217.00	\$8,447	22 \$3,192.09	700.00	\$18,814.50	\$27,811.00	
	_	\$1,059,518.03	-	\$222,043.70		\$212,345	.88 \$3,744.72	-	\$1,072,960.57	\$1,082,323.97	
Stapled Securities											
Charter Hall Long Wale REIT - Fully Paid Units Stapled Securities (ASX:CLW)	7,950.00	\$41,021.03	3,010.00	\$13,136.80	0.00	\$0	.00 \$0.00	10,960.00	\$54,157.83	\$43,949.60	
Dexus - Fully Paid Units Stapled Securities (ASX:DXS)	1,890.00	\$21,003.25	4,020.00	\$34,275.02	0.00	\$0	.00 \$0.00	5,910.00	\$55,278.27	\$46,098.00	
National Storage REIT - Fully Paid Ordinary/Units Stapled Securities (ASX:NSR)	15,620.00	\$25,422.67	0.00	\$0.00	0.00	\$0	.00 \$0.00	15,620.00	\$25,422.67	\$36,707.00	
Transurban Group - Fully Paid Ordinary/Units Stapled Securities (ASX:TCL)	3,367.00	\$42,444.26	0.00	\$0.00	707.00	\$10,105	81 \$2,145.27	2,660.00	\$34,483.72	\$37,905.00	
	_	\$129,891.21	_	\$47,411.82		\$10,105	.81 \$2,145.27	-	\$169,342.49	\$164,659.60	

# Investment Movement Summary

	<b>Opening Balance</b>		Acquisitions		Disposals			Closing Balance			
Investment	Qty	Cost	Qty	Cost	Qty	Proceeds Profit/(Loss)		Qty	Cost	Market Value	
Units In Listed Unit Trusts											
Betashares Gold Bullion ETF - Currency Hedged - Betashares Gold Bullion ETF - Currency Hedged (ASX:QAU)	15,370.00	\$268,571.09	0.00	\$0.00	15,370.00	\$254,312.	94 (\$14,258.15)	0.00	\$0.00	\$0.00	
	_	\$268,571.09		\$0.00		\$254,312.	94 (\$14,258.15)	-	\$0.00	\$0.00	
Fund Total	_	\$1,675,944.81	_	\$870,292.32		\$916,758.	94 (\$6,453.01)	-	\$1,623,025.18	\$1,615,764.83	



#### The Robinson Family Superannuation Fund **Detailed Investment Transactions Report** For the period from 1 July 2022 to 30 June 2023 Quantity **Book Cost** Date Description Consideration Unsettled **1kg Ainslie Silver Bullion Opening Balance** 1 July 2022 9.0000 \$10,208.18 \$10,208.18 30 June 2023 **Closing Balance** 9.0000 **1oz Ainslie Gold Bullion** 1 July 2022 **Opening Balance** 8.0000 \$21.083.95 20 October 2022 INTERNET WITHDRAWAL Purchase of gold bullion 5.0000 \$13.415.00 \$13,415.00 \$31,985.00 \$31,985.00 13 March 2023 INTERNET WITHDRAWAL Gold purchase 11.0000 (\$45,209.33) 5 June 2023 Sales Receipt (16.0000)(\$47, 124.48)30 June 2023 **Closing Balance** \$21,274.62 8.0000 Amcor PLC - Cdi 1:1 Foreign Exempt Nyse (ASX:AMC) 1 July 2022 **Opening Balance** 2.800.0000 \$39.910.08 506676 BGHT 1170 AMC @ 15.1500 1 June 2023 1,170.0000 \$17,738.70 \$17,738.70 \$57,648.78 30 June 2023 3,970.0000 **Closing Balance** Ampol Limited (ASX:ALD) 1 July 2022 **Opening Balance** 1.821.0000 \$52.285.86 132727 SOLD 680 ALD @ 33.1268 (\$22,511.35)11 July 2022 (680.0000)(\$17,760.23)2 June 2023 511009 BGHT 360 ALD @ 31.4594 360.0000 \$11.338.60 \$11,338.60 30 June 2023 **Closing Balance** 1.501.0000 \$45.864.23 ANZ Group Holdings Limited - Ordinary Fully Paid Deferred Settlement (ASX:ANZDA) 1 July 2022 **Opening Balance** 210.0000 3 January 2023 ANZ Takeover/Merger \$5.719.26 \$5.719.26 3 January 2023 ANZ Takeover/Merger 14.0000 \$264.60 \$264.60 3 January 2023 ANZ Takeover/Merger 40.0000 \$756.00 \$756.00 3 January 2023 ANZ Takeover/Merger 600.0000 \$17,943.50 \$17,943.50 3 January 2023 ANZ Takeover/Merger 1.270.0000 \$35.266.39 \$35.266.39 3 January 2023 ANZ Takeover/Merger \$1.606.50 85.0000 \$1.606.50 3 January 2023 ANZDA TO ANZ (14.0000)(\$264.60)(\$264.60)

Date	Description	Quantity	Consideration	Book Cost	Unsettled
3 January 2023	ANZDA TO ANZ	(210.0000)	(\$5,719.26)	(\$5,719.26)	
3 January 2023	ANZDA TO ANZ	(170.0000)	(\$4,804.50)	(\$4,804.50)	
3 January 2023	ANZDA TO ANZ	(40.0000)	(\$756.00)	(\$756.00)	
3 January 2023	ANZDA TO ANZ	(600.0000)	(\$17,943.50)	(\$17,943.50)	
3 January 2023	ANZDA TO ANZ	(85.0000)	(\$1,606.50)	(\$1,606.50)	
3 January 2023	ANZDA TO ANZ	(11.0000)	(\$207.90)	(\$207.90)	
3 January 2023	ANZ Takeover/Merger	170.0000	\$4,804.50	\$4,804.50	
3 January 2023	ANZ Takeover/Merger	11.0000	\$207.90	\$207.90	
3 January 2023	ANZDA TO ANZ	(1,270.0000)	(\$35,266.39)	(\$35,266.39)	
30 June 2023	Closing Balance	<u> </u>			
ANZ Group Holdings	s Limited (ASY-ANZ)				
1 July 2022	Opening Balance	2,250.0000		\$63,733.65	-
25 August 2022	ANZR to ANZ; 1:15 ACCELERATED - PAITREO OF ORD	2,200.0000	\$2,835.00	\$2,835.00	
207 August 2022	SHARES @\$18.9		φ2,000.00	φ2,000.00	
25 August 2022	ANZR to ANZ; 1:15 ACCELERATED - PAITREO OF ORD	85.0000	-	\$0.00	
	SHARES @\$18.9				
25 August 2022	ANZR to ANZ; 1:15 ACCELERATED - PAITREO OF ORD	40.0000	-	\$0.00	
	SHARES @\$18.9				
25 August 2022	ANZR to ANZ; 1:15 ACCELERATED - PAITREO OF ORD	11.0000	-	\$0.00	
	SHARES @\$18.9				
25 August 2022	ANZR to ANZ; 1:15 ACCELERATED - PAITREO OF ORD	14.0000	-	\$0.00	
	SHARES @\$18.9	(11.0000)	(*********	(**********	
3 January 2023	ANZ Takeover/Merger	(14.0000)	(\$264.60)	(\$264.60)	
3 January 2023	ANZ Takeover/Merger	(170.0000)	(\$4,804.50)	(\$4,804.50)	
3 January 2023	ANZ Takeover/Merger	(600.0000)	(\$17,943.50)	(\$17,943.50)	
3 January 2023	ANZ Takeover/Merger	(1,270.0000)	(\$35,266.39)	(\$35,266.39)	
3 January 2023	ANZ Takeover/Merger	(85.0000)	(\$1,606.50)	(\$1,606.50)	
3 January 2023	ANZDA TO ANZ	14.0000	\$264.60	\$264.60	
3 January 2023	ANZDA TO ANZ	210.0000	\$5,719.26	\$5,719.26	
3 January 2023	ANZDA TO ANZ	11.0000	\$207.90 \$756.00	\$207.90 \$756.00	
3 January 2023	ANZDA TO ANZ	40.0000	\$756.00	\$756.00	
3 January 2023	ANZDA TO ANZ	600.0000 85.0000	\$17,943.50	\$17,943.50	
3 January 2023	ANZDA TO ANZ		\$1,606.50 \$25,266,20	\$1,606.50 \$25,266,20	
3 January 2023 3 January 2023	ANZDA TO ANZ ANZDA TO ANZ	1,270.0000 170.0000	\$35,266.39 \$4,804.50	\$35,266.39 \$4,804.50	
3 January 2023 3 January 2023	ANZ Takeover/Merger	(40.0000)	\$4,804.50 (\$756.00)	\$4,804.50 (\$756.00)	
3 January 2023 3 January 2023	ANZ Takeover/Merger	(40.0000)	(\$756.00) (\$207.90)	(\$207.90)	
3 January 2023 3 January 2023	ANZ Takeover/Merger	(210.0000)	(\$207.90) (\$5,719.26)	(\$207.90) (\$5,719.26)	
30 June 2023	•	2,400.0000	(\$5,719.20)	\$66,568.65	
	Closing Balance	2,400.0000		φ00,000.00	

Date	Description	Quantity	Consideration	Book Cost	Unsettled
Aurizon Holdings L	imited (ASX:AZI)				
1 July 2022	Opening Balance	13,840.0000		\$58,109.16	-
30 June 2023	Closing Balance	13,840.0000		\$58,109.16	
	Zealand Banking Group Limited - Rights-Appsclose 15Aug2022 Us	Prohibited (ASX:ANZR)			
1 July 2022	Opening Balance	-		-	-
28 July 2022	ANZR to ANZ; 1:15 ACCELERATED - PAITREO OF ORD SHARES @\$18.9	11.0000	-	\$0.00	
28 July 2022	ANZR to ANZ; 1:15 ACCELERATED - PAITREO OF ORD SHARES @\$18.9	14.0000	-	\$0.00	
28 July 2022	ANZR to ANZ; 1:15 ACCELERATED - PAITREO OF ORD SHARES @\$18.9	40.0000	-	\$0.00	
28 July 2022	ANZR to ANZ; 1:15 ACCELERATED - PAITREO OF ORD SHARES @\$18.9	85.0000	-	\$0.00	
25 August 2022	ANZR to ANZ; 1:15 ACCELERATED - PAITREO OF ORD SHARES @\$18.9	(85.0000)	-	\$0.00	
25 August 2022	ANZR to ANZ; 1:15 ACCELERATED - PAITREO OF ORD SHARES @\$18.9	(40.0000)	-	\$0.00	
25 August 2022	ANZR to ANZ; 1:15 ACCELERATED - PAITREO OF ORD SHARES @\$18.9	(11.0000)	-	\$0.00	
25 August 2022	ANZR to ANZ; 1:15 ACCELERATED - PAITREO OF ORD SHARES @\$18.9	(14.0000)	-	\$0.00	
30 June 2023	Closing Balance				
Betashares Gold B	ullion ETF - Currency Hedged - Betashares Gold Bullion ETF - Curr	ency Hedged (ASX:QAU)			
1 July 2022	Opening Balance	15,370.0000		\$268,571.09	-
1 June 2023	505345 SOLD 15370 QAU @ 16.5570	(15,370.0000)	(\$254,312.94)	(\$268,571.09)	
30 June 2023	Closing Balance	<u> </u>			
BHP Group Limited					
1 July 2022	Opening Balance	2,220.0000		\$74,737.01	
30 June 2023	Closing Balance	2,220.0000		\$74,737.01	
Brambles Limited (		0 500 0000		<b>#07 000 05</b>	
1 July 2022	Opening Balance	2,500.0000	<b>Ф40 440 4</b> Г	\$27,033.25 \$12,142,15	-
9 June 2023	531024 BGHT 970 BXB @ 13.5350	970.0000	\$13,142.15	\$13,142.15	
30 June 2023	Closing Balance	3,470.0000		\$40,175.40	

## For the period from 1 July 2022 to 30 June 2023

Date	Description	Quantity	Consideration	Book Cost	Unsettled
<b>Challenger Limited</b>	(ASX:CGF)				
1 July 2022	Opening Balance	4,340.0000		\$46,626.96	-
2 June 2023	511020 BGHT 1370 CGF @ 6.2063	1,370.0000	\$8,515.77	\$8,515.77	
30 June 2023	Closing Balance	5,710.0000		\$55,142.73	
Charter Hall Long V	Vale REIT - Fully Paid Units Stapled Securities (ASX:CLW)				
1 July 2022	Opening Balance	7,950.0000		\$41,021.03	-
1 June 2023	506674 BGHT 3010 CLW @ 4.3600	3,010.0000	\$13,136.80	\$13,136.80	
30 June 2023	Closing Balance	10,960.0000	<i> </i>	\$54,157.83	
Commonwoalth Ba	nk Of Australia. (ASX:CBA)				
1 July 2022	Opening Balance	612.0000		\$49,186.71	_
30 June 2023	Closing Balance	612.0000		\$49,186.71	
30 Julie 2023	Closing balance	012.0000		\$49,100.71	
	Units Stapled Securities (ASX:DXS)				
1 July 2022	Opening Balance	1,890.0000		\$21,003.25	-
25 August 2022	164502 BGHT 2610 DXS @ 8.7563	2,610.0000	\$22,869.02	\$22,869.02	
2 June 2023	511012 BGHT 1410 DXS @ 8.0800	1,410.0000	\$11,406.00	\$11,406.00	
30 June 2023	Closing Balance	5,910.0000		\$55,278.27	
Ethereum					
1 July 2022	Opening Balance	6.2695		\$31,133.70	-
30 June 2023	Closing Balance	6.2695		\$31,133.70	
Healius Limited (AS	SX:HLS)				
1 July 2022	Opening Balance	6,650.0000		\$23,733.83	-
30 June 2023	Closing Balance	6,650.0000		\$23,733.83	-
	,	,			
	n Holdings Limited (ASX:LNK)	1 400 0000		<b>\$44 740 04</b>	
1 July 2022		4,160.0000		\$14,746.01	-
10 January 2023	1:7.52 DIST OF ORD SHS IN PEXA GROUP LIMITED (PXA)		(\$6,718.28)	(\$6,718.28)	
30 June 2023	Closing Balance	4,160.0000		\$8,027.73	
National Australia	Bank Limited (ASX:NAB)				
1 July 2022	Opening Balance	2,218.0000		\$64,641.58	-
30 June 2023	Closing Balance	2,218.0000		\$64,641.58	
				, <b>,,,,,,,,,</b> ,,,,,,,,,,,,,,,,,,,,,,	

National Storage REIT - Fully Paid Ordinary/Units Stapled Securities (ASX:NSR)

Date	Description	Quantity	Consideration	Book Cost	Unsettled
1 July 2022	Opening Balance	15,620.0000		\$25,422.67	-
30 June 2023	Closing Balance	15,620.0000		\$25,422.67	
Newcrest Mining Li	mited (ASX:NCM)				
1 July 2022	Opening Balance	9,300.0000		\$249,850.05	
30 June 2023	Closing Balance	9,300.0000		\$249,850.05	
Pexa Group Limited	d (ASX:PXA)				
1 July 2022	Opening Balance	-		-	-
10 January 2023	1:7.52 DIST OF ORD SHS IN PEXA GROUP LIMITED (PXA)	553.0000	-	\$6,718.28	
30 June 2023	Closing Balance	553.0000		\$6,718.28	
Rio Tinto Limited (A					
1 July 2022	Opening Balance	370.0000		\$31,770.19	
30 June 2023	Closing Balance	370.0000		\$31,770.19	
Suncorp Group Lim	nited (ASX:SUN)				
1 July 2022	Opening Balance	4,120.0000		\$52,947.81	
30 June 2023	Closing Balance	4,120.0000		\$52,947.81	
Transurban Group	- Fully Paid Ordinary/Units Stapled Securities (ASX:TCL)				
1 July 2022	Opening Balance	3,367.0000		\$42,444.26	-
20 July 2022	142735 SOLD 707 TCL @ 14.3126	(707.0000)	(\$10,105.81)	(\$7,960.54)	
30 June 2023	Closing Balance	2,660.0000		\$34,483.72	
Wesfarmers Limited	d (ASX:WES)				
1 July 2022	Opening Balance	530.0000		\$19,117.50	-
9 June 2023	531022 BGHT 200 WES @ 48.0300	200.0000	\$9,619.20	\$9,619.20	
30 June 2023	Closing Balance	730.0000		\$28,736.70	
Westpac Banking C	Corporation (ASX:WBC)				
1 July 2022	Opening Balance	3,130.0000		\$99,438.92	-
27 January 2023	313308 SOLD 630 WBC @ 23.6264	(630.0000)	(\$14,871.43)	(\$20,336.51)	
1 June 2023	506678 BGHT 900 WBC @ 21.0950	900.0000	\$18,998.70	\$18,998.70	
30 June 2023	Closing Balance	3,400.0000		\$98,101.11	
	Group Ltd (ASX:WDS)				
1 July 2022	Opening Balance	2,161.0000		\$67,579.83	-
25 July 2022	145742 SOLD 861 WDS @ 30.9848	(861.0000)	(\$26,660.30)	(\$25,393.71)	

Date	Description	Quantity	Consideration	Book Cost	Unsettled
30 June 2023	Closing Balance	1,300.0000		\$42,186.12	
Woolworths Group L 1 July 2022 9 May 2023 30 June 2023	imited (ASX:WOW) Opening Balance 436701 SOLD 217 WOW @ 38.9881 Closing Balance	917.0000 (217.0000) 700.0000	(\$8,447.22)	\$24,069.63 (\$5,255.13) \$18,814.50	- 



## The Robinson Family Superannuation Fund Investment Income Summary For the period 1 July 2022 to 30 June 2023

		Add				Less			Taxable Income	Indexed Capital	Discounted Capital	Other Capital	CGT Concession
Total Income	Franking Credits	Foreign Credits	TFN Credits	Tax Free	Tax Exempt	Tax Deferred	Distributed Capital Gains	GST	(excluding Capital Gains)	Gains *	Gains *	Gains *	Amount *
<u>Cash At Bank</u> Macquarie CMA #9078													
\$2,638.83	\$0.00	\$0.00	\$0.00	\$0.00	\$0.00	\$0.00	\$0.00	\$0.00	\$2,638.83	\$0.00	\$0.00	\$0.00	\$0.00
St. George DIY Super Saver #6	584												
\$244.37	\$0.00	\$0.00	\$0.00	\$0.00	\$0.00	\$0.00	\$0.00	\$0.00	\$244.37	\$0.00	\$0.00	\$0.00	\$0.00
St. George Investment Cash #7	7404												
\$3.84	\$0.00	\$0.00	\$0.00	\$0.00	\$0.00	\$0.00	\$0.00	\$0.00	\$3.84	\$0.00	\$0.00	\$0.00	\$0.00
\$2,887.04	\$0.00	\$0.00	\$0.00	\$0.00	\$0.00	\$0.00	\$0.00	\$0.00	\$2,887.04	\$0.00	\$0.00	\$0.00	\$0.00
Amcor PLC - Cdi 1:1 Foreign E \$2,028.04 Ampol Limited (ASX:ALD)	xempt Nyse (AS \$0.00	\$0.00	\$0.00	\$0.00	\$0.00	\$0.00	\$0.00	\$0.00	\$2,028.04	\$0.00	\$0.00	\$0.00	\$0.00
\$3,137.75	\$1,344.75	\$0.00	\$0.00	\$0.00	\$0.00	\$0.00	\$0.00	\$0.00	\$4,482.50	\$0.00	\$0.00	\$0.00	\$0.00
ANZ Group Holdings Limited (A	,	¢0.00	<b>*</b> 0.00	¢0.00	¢0.00	¢0.00	¢0.00	¢0.00	¢4.054.40	¢0.00	¢0.00	¢0.00	¢0.00
\$3,396.00 Aurizon Holdings Limited (ASX	\$1,455.43	\$0.00	\$0.00	\$0.00	\$0.00	\$0.00	\$0.00	\$0.00	\$4,851.43	\$0.00	\$0.00	\$0.00	\$0.00
\$2,477.36	.AZJ) \$1,061.73	\$0.00	\$0.00	\$0.00	\$0.00	\$0.00	\$0.00	\$0.00	\$3,539.09	\$0.00	\$0.00	\$0.00	\$0.00
\$2,477.30 BHP Group Limited (ASX:BHP)	. ,	<b>Φ</b> 0.00	<b>Φ</b> 0.00	\$0.00	<b>Ф</b> 0.00	<b>Ф</b> 0.00	\$0.00	<b>\$0.00</b>	\$3,539.09	\$0.00	φ0.00	<b>Φ</b> 0.00	φ0.00
\$8,692.35	\$3,725.29	\$0.00	\$0.00	\$0.00	\$0.00	\$0.00	\$0.00	\$0.00	\$12,417.64	\$0.00	\$0.00	\$0.00	\$0.00
Brambles Limited (ASX:BXB)	<i>ф</i> 3,723.29	φ0.00	φ0.00	φ0.00	φ0.00	<b>Ф</b> 0.00	φ0.00	φ0.00	φ12,417.04	φ0.00	φ0.00	φ0.00	φ0.00
\$873.00	\$130.97	\$0.00	\$0.00	\$0.00	\$0.00	\$0.00	\$0.00	\$0.00	\$1,003.97	\$0.00	\$0.00	\$0.00	\$0.00
Challenger Limited (ASX:CGF)		ψ0.00	ψ0.00	φ0.00	ψ0.00	ψ0.00	ψ0.00	ψ0.00	¥1,000.07	¥0.00	<b>40.00</b>	ψ0.00	ψ0.00
\$1,019.90	\$437.10	\$0.00	\$0.00	\$0.00	\$0.00	\$0.00	\$0.00	\$0.00	\$1,457.00	\$0.00	\$0.00	\$0.00	\$0.00
Commonwealth Bank Of Austra		ψ0.00	<b>40.00</b>	<b>\$0.00</b>	ψ0.00	ψ0.00	<b>\$0.00</b>	φ0.00	¢1,101.00	<b>\$0.00</b>	<b>\$0.00</b>	<b>\$0.00</b>	÷0.00

## The Robinson Family Superannuation Fund Investment Income Summary For the period 1 July 2022 to 30 June 2023

	Add					Less			Taxable Income	Indexed Capital	Discounted Capital	Other Capital	CGT Concession
Total Income	Franking Credits	Foreign Credits	TFN Credits	Tax Free	Tax Exempt	Tax Deferred	Distributed Capital Gains	GST	(excluding Capital Gains)	Gains *	Gains *	Gains *	Amount *
\$2,570.40	\$1,101.60	\$0.00	\$0.00	\$0.00	\$0.00	\$0.00	\$0.00	\$0.00	\$3,672.00	\$0.00	\$0.00	\$0.00	\$0.00
Healius Limited (ASX:HLS)													
\$399.00	\$171.00	\$0.00	\$0.00	\$0.00	\$0.00	\$0.00	\$0.00	\$0.00	\$570.00	\$0.00	\$0.00	\$0.00	\$0.00
Link Administration Holdings Li	imited (ASX:LNK	()											
\$520.00	\$206.81	\$0.00	\$0.00	\$0.00	\$0.00	\$0.00	\$0.00	\$0.00	\$726.81	\$0.00	\$0.00	\$0.00	\$0.00
National Australia Bank Limited	d (ASX:NAB)												
\$3,349.18	\$1,435.37	\$0.00	\$0.00	\$0.00	\$0.00	\$0.00	\$0.00	\$0.00	\$4,784.55	\$0.00	\$0.00	\$0.00	\$0.00
Newcrest Mining Limited (ASX	:NCM)												
\$7,562.41	\$3,241.03	\$0.00	\$0.00	\$0.00	\$0.00	\$0.00	\$0.00	\$0.00	\$10,803.44	\$0.00	\$0.00	\$0.00	\$0.00
Rio Tinto Limited (ASX:RIO)													
\$2,627.70	\$1,126.16	\$0.00	\$0.00	\$0.00	\$0.00	\$0.00	\$0.00	\$0.00	\$3,753.86	\$0.00	\$0.00	\$0.00	\$0.00
Suncorp Group Limited (ASX:S	SUN)												
\$2,060.00	\$882.86	\$0.00	\$0.00	\$0.00	\$0.00	\$0.00	\$0.00	\$0.00	\$2,942.86	\$0.00	\$0.00	\$0.00	\$0.00
Wesfarmers Limited (ASX:WES	S)												
\$996.40	\$427.03	\$0.00	\$0.00	\$0.00	\$0.00	\$0.00	\$0.00	\$0.00	\$1,423.43	\$0.00	\$0.00	\$0.00	\$0.00
Westpac Banking Corporation	(ASX:WBC)												
\$3,753.20	\$1,608.51	\$0.00	\$0.00	\$0.00	\$0.00	\$0.00	\$0.00	\$0.00	\$5,361.71	\$0.00	\$0.00	\$0.00	\$0.00
Woodside Energy Group Ltd (A	ASX:WDS)												
\$4,880.11	\$2,091.48	\$0.00	\$0.00	\$0.00	\$0.00	\$0.00	\$0.00	\$0.00	\$6,971.59	\$0.00	\$0.00	\$0.00	\$0.00
Woolworths Group Limited (AS	SX:WOW)												
\$907.83	\$389.07	\$0.00	\$0.00	\$0.00	\$0.00	\$0.00	\$0.00	\$0.00	\$1,296.90	\$0.00	\$0.00	\$0.00	\$0.00
\$51,250.63	\$20,836.19	\$0.00	\$0.00	\$0.00	\$0.00	\$0.00	\$0.00	\$0.00	\$72,086.82	\$0.00	\$0.00	\$0.00	\$0.00
<i>tapled Securities</i> Charter Hall Long Wale REIT -	Fully Paid Units	Stapled Secur	ities (ASX:CLW)										
\$2,436.70	\$0.00	\$0.00	\$0.00	\$0.00	\$1,356.90	\$0.00	\$453.54	\$0.00	\$626.26	\$0.00	\$226.77	\$0.00	\$226.77
Dexus - Fully Paid Units Staple	ed Securities (AS	SX:DXS)											
\$2,380.02	\$0.00	\$0.00	\$0.00	\$0.00	(\$1,283.86)	\$0.00	\$2,350.92	\$0.00	\$1,312.96	\$0.00	\$1,175.46	\$0.00	\$1,175.46
National Storage REIT - Fully F	Paid Ordinary/Ur	nits Stapled Se	curities (ASX:NSR	)	·								

## The Robinson Family Superannuation Fund Investment Income Summary For the period 1 July 2022 to 30 June 2023

		Add			Less					Indexed Capital	Discounted Capital	Other Capital	CGT Concession
Total Income	Franking Credits	Foreign Credits	TFN Credits	Tax Free	Tax Exempt	Tax Deferred	Distributed Capital Gains	GST	Income (excluding Capital Gains)	Gains *	Gains *	Gains *	Amount *
\$1,718.20	\$0.00	\$0.00	\$0.00	\$0.00	\$1,179.64	\$0.00	\$0.00	\$0.00	\$538.56	\$0.00	\$0.00	\$0.00	\$0.00
Transurban Group - Fully Pai	d Ordinary/Units S	Stapled Securit	ies (ASX:TCL)										
\$1,583.54	\$30.22	\$0.00	\$0.00	\$0.00	\$815.14	\$0.00	\$4.32	\$0.00	\$794.30	\$0.00	\$2.16	\$0.00	\$2.16
\$8,118.46	\$30.22	\$0.00	\$0.00	\$0.00	\$2,067.82	\$0.00	\$2,808.78	\$0.00	\$3,272.08	\$0.00	\$1,404.39	\$0.00	\$1,404.39
\$62,256.13	\$20,866.41	\$0.00	\$0.00	\$0.00	\$2,067.82	\$0.00	\$2,808.78	\$0.00	\$78,245.94	\$0.00	\$1,404.39	\$0.00	\$1,404.39

\* Distributed capital gains components correspond to the cash amount received. You should refer to Realised Capital Gains or Distribution Reconciliation Reports for tax and capital gain reporting purpose.



## The Robinson Family Superannuation Fund Distribution Reconciliation Report For the period 1 July 2022 to 30 June 2023

	А	ustralian Incor	me	Ot	her Non-Asse	ssable Amoun	its	Foreign	Income		Capital G	Bains		AMIT	AMIT Gross Dist		
Net Distribution	NPP Income	Franking Credits	Witholding Tax	Tax Exempt	Tax Free	Tax Deferred	Capital Returns	Assesable Amounts	Foreign Tax Credits	Discounted Capital Gains	CGT Concession Amount	Indexed Capital Gains	Other Capital Gains	Net Cost Base Increase/ (Decrease)	Accounting	Тах	
Stapled Secu	<u>rities</u>																
Charter Hall I	Long Wale RE	IT - Fully Paid	Units Stapled S	ecurities (ASX:	CLW)												
2,436.70	626.26	0.00	0.00	1,356.90	0.00	0.00	0.00	0.00	0.00	226.77	226.77	0.00	0.00	(1,356.90)	2,436.70	626.26	
Dexus - Fully	/ Paid Units St	apled Securitie	es (ASX:DXS)														
2,380.02	1,312.96	0.00	0.00	(1,283.86)	0.00	0.00	0.00	0.00	0.00	1,175.46	1,175.46	0.00	0.00	1,283.86	2,380.02	1,312.96	
National Stor	rage REIT - Fu	Illy Paid Ordina	ary/Units Stapled	d Securities (AS	SX:NSR)												
1,718.20	519.92	0.00	0.00	1,179.64	0.00	0.00	0.00	18.64	0.00	0.00	0.00	0.00	0.00	(1,179.64)	1,718.20	519.92	
Transurban C	Group - Fully F	aid Ordinary/U	Inits Stapled Se	curities (ASX:T	CL)												
1,516.20	696.74	1.36	0.00	815.14	0.00	0.00	0.00	0.00	0.00	2.16	2.16	0.00	0.00	(815.14)	1,516.20	698.10	
8,051.12	3,155.88	1.36	0.00	2,067.82	0.00	0.00	0.00	18.64	0.00	1,404.39	1,404.39	0.00	0.00	(2,067.82)	8,051.12	3,157.24	
8,051.12	3,155.88	1.36	0.00	2,067.82	0.00	0.00	0.00	18.64	0.00	1,404.39	1,404.39	0.00	0.00	(2,067.82)	8,051.12	3,157.24	

# The Robinson Family Superannuation Fund

**Distribution Reconciliation Report** 

For the period 1 July 2022 to 30 June 2023

	A	Australian Inco	me	Ot	her Non-Ass	essable Amoun	nts	Foreign	Income		Capital	Gains		AMIT	Gross Distr	ribution
Net Distribution	NPP Income	Franking Credits	Witholding Tax	Tax Exempt	Tax Free	Tax Deferred	Capital Returns	Assesable Amounts	Foreign Tax Credits	Discounted Capital Gains	CGT Concession Amount	Indexed Capital Gains	Other Capital Gains	Net Cost Base Increase/ (Decrease)	Accounting	Tax

#### Reconciliation

	A	ustralian Income	01	her Non-Ass	essable Amounts	Foreign	Income		Capital	Gains		Gross Dis	tribution
	NPP Income	Franking Credits	Tax Exempt	Tax Free	Tax Deferred	Assesable Amounts	Foreign Tax Credits	Disc. Capital Gains	CGT Concession Amount	Indexed Capital Gains	Other Capital Gains	Accounting	Тах
Gross Accounting Di	istribution 3,155.88	-	2,067.82	-	-	18.64	-	1,404.39	1,404.39	-	-	8,051.12	-
Gross Tax Distributio	on 3,155.88	1.36	-	-	-	-	-	-	-	-	-		3,157.24
Net Foreign Income	-	-	-	-	-	18.64	-	-	-	-	-	-	18.64
Net Distributed Capit	ital Gain -	-	-	-	-	-	-	2,808.79	N/A	-	-	-	2,808.79



			Accountin	g Treatme	nt			Taxat	ion Treatment			
	Quantity	Proceeds	Excess	Original	Accounting	Cost Base	Calculation		Capital	Gains Calc	ulation	
/[	Description		Tax Value*	Cost	Profit/(Loss)	Adjusted	Reduced	Indexation	Discounted	Other	Deferred	Capital Loss
Other Assets												
1oz Ainslie Gold Bu	Illion											
05/06/2023 Sale	16.00	\$47,124.48		\$45,209.33	\$1,915.15						\$0.00	
12/11/2021 Purchase	. 1.00	\$2,945.28		\$2,619.88	\$325.40						\$0.00	
16/02/2022 Purchase	4.00	\$11,781.12		\$10,604.45	\$1,176.67						\$0.00	
13/03/2023 Purchase	. 11.00	\$32,398.08		\$31,985.00	\$413.08						\$0.00	
	16.00	\$47,124.48		\$45,209.33	\$1,915.15						\$0.00	
Other Assets Total		\$47,124.48		\$45,209.33	\$1,915.15						\$0.00	
Shares in Listed	<u>Companies</u>											
Ampol Limited (AS)	K:ALD)											
11/07/2022 Sale	680.00	\$22,511.35		\$17,760.23	\$4,751.12						\$0.00	
02/11/2018 Purchase	36.00	\$1,191.78		\$1,018.68	\$173.10						\$0.00	
25/07/2019 Purchase	644.00	\$21,319.57		\$16,741.55	\$4,578.02						\$0.00	
	680.00	\$22,511.35		\$17,760.23	\$4,751.12						\$0.00	

				Accountin	g Treatme	nt			Taxat	ion Treatment			
	Q	uantity	Proceeds	Excess	Original	Accounting	Cost Base	Calculation		Capital (	Gains Calc	ulation	
	/De	scription		Tax Value*	Cost	Profit/(Loss)	Adjusted	Reduced	Indexation	Discounted	Other	Deferred	Capital Loss
Shares in	Listed Co	ompanies											
ANZ Group	Holdings	Limited - Ordi	inary Fully Paid	Deferred Set	tlement (AS	SX:ANZDA)							
03/01/2023	Sale	210.00	\$5,719.26		\$5,719.26	\$0.00						\$0.00	
12/09/2019	Purchase	210.00	\$5,719.26		\$5,719.26	\$0.00						\$0.00	
03/01/2023	Sale	600.00	\$17,943.50		\$17,943.50	\$0.00						\$0.00	
05/10/2017	Purchase	600.00	\$17,943.50		\$17,943.50	\$0.00						\$0.00	
03/01/2023	Sale	11.00	\$207.90		\$207.90	\$0.00						\$0.00	
19/02/2018	Purchase	11.00	\$207.90		\$207.90	\$0.00						\$0.00	
03/01/2023	Sale	40.00	\$756.00		\$756.00	\$0.00						\$0.00	
05/10/2017	Purchase	40.00	\$756.00		\$756.00	\$0.00						\$0.00	
03/01/2023	Sale	85.00	\$1,606.50		\$1,606.50	\$0.00						\$0.00	
25/11/2015	Purchase	85.00	\$1,606.50		\$1,606.50	\$0.00						\$0.00	
03/01/2023	Sale	14.00	\$264.60		\$264.60	\$0.00						\$0.00	
12/09/2019	Purchase	14.00	\$264.60		\$264.60	\$0.00						\$0.00	
03/01/2023	Sale	170.00	\$4,804.50		\$4,804.50	\$0.00						\$0.00	
19/02/2018	Purchase	170.00	\$4,804.50		\$4,804.50	\$0.00						\$0.00	
03/01/2023	Sale	1,270.00	\$35,266.39		\$35,266.39	\$0.00						\$0.00	
25/11/2015	Purchase	1,270.00	\$35,266.39		\$35,266.39	\$0.00						\$0.00	
		2,400.00	\$66,568.65		\$66,568.65	\$0.00						\$0.00	

				Accountin	g Treatme	nt			Taxat	ion Treatment			
	Q	uantity	Proceeds	Excess	Original	Accounting	Cost Base (	Calculation		Capital (	Gains Calc	ulation	
	/De	scription		Tax Value*	Cost	Profit/(Loss)	Adjusted	Reduced	Indexation	Discounted	Other	Deferred	Capital Loss
Shares in	Listed Co	ompanies											
ANZ Group	o Holdings	Limited (ASX	:ANZ)										
03/01/2023	Sale	210.00	\$5,719.26		\$5,719.26	\$0.00						\$0.00	
12/09/2019	Purchase	210.00	\$5,719.26		\$5,719.26	\$0.00						\$0.00	
03/01/2023	Sale	85.00	\$1,606.50		\$1,606.50	\$0.00						\$0.00	
25/11/2015	Purchase	85.00	\$1,606.50		\$1,606.50	\$0.00						\$0.00	
03/01/2023	Sale	600.00	\$17,943.50		\$17,943.50	\$0.00						\$0.00	
05/10/2017	Purchase	600.00	\$17,943.50		\$17,943.50	\$0.00						\$0.00	
03/01/2023	Sale	1,270.00	\$35,266.39		\$35,266.39	\$0.00						\$0.00	
25/11/2015	Purchase	1,270.00	\$35,266.39		\$35,266.39	\$0.00						\$0.00	
03/01/2023	Sale	14.00	\$264.60		\$264.60	\$0.00						\$0.00	
12/09/2019	Purchase	14.00	\$264.60		\$264.60	\$0.00						\$0.00	
03/01/2023	Sale	170.00	\$4,804.50		\$4,804.50	\$0.00						\$0.00	
19/02/2018	Purchase	170.00	\$4,804.50		\$4,804.50	\$0.00						\$0.00	
03/01/2023	Sale	11.00	\$207.90		\$207.90	\$0.00						\$0.00	
19/02/2018	Purchase	11.00	\$207.90		\$207.90	\$0.00						\$0.00	
03/01/2023	Sale	40.00	\$756.00		\$756.00	\$0.00						\$0.00	
05/10/2017	Purchase	40.00	\$756.00		\$756.00	\$0.00						\$0.00	
		2,400.00	\$66,568.65		\$66,568.65	\$0.00						\$0.00	

			Accountin	ig Treatme	nt			Taxat	ion Treatment			
	Quantity	Proceeds	Excess	Original	Accounting	Cost Base	Calculation		Capital (	Gains Calc	ulation	
1	Description		Tax Value*	-	Profit/(Loss)	Adjusted	Reduced	Indexation	Discounted	Other	Deferred	Capital Loss
Shares in Listed	Companies											
Australia And New	Zealand Bankin	g Group Limite	ed - Rights-Ap	psclose 15/	Aug2022 Us Prohibit	ed (ASX:ANZR)						
25/08/2022 Sale	11.00	\$0.00		\$0.00							\$0.00	
19/02/2018 Purchas	e 11.00	\$0.00		\$0.00							\$0.00	
25/08/2022 Sale	85.00	\$0.00		\$0.00							\$0.00	
25/11/2015 Purchas	e 85.00	\$0.00		\$0.00							\$0.00	
25/08/2022 Sale	40.00	\$0.00		\$0.00							\$0.00	
05/10/2017 Purchas	e 40.00	\$0.00		\$0.00							\$0.00	
25/08/2022 Sale	14.00	\$0.00		\$0.00							\$0.00	
12/09/2019 Purchas	e 14.00	\$0.00		\$0.00							\$0.00	
	150.00	\$0.00		\$0.00							\$0.00	
Westpac Banking	Corporation (AS	X:WBC)										
27/01/2023 Sale	630.00	\$14,871.43		\$20,336.51	(\$5,465.08)						\$0.00	
11/04/2013 Purchas	e 455.00	\$10,740.48		\$14,328.30	(\$3,587.82)						\$0.00	
11/11/2013 Purchas	e 175.00	\$4,130.95		\$6,008.21	(\$1,877.26)						\$0.00	
	630.00	\$14,871.43		\$20,336.51	(\$5,465.08)						\$0.00	
Woodside Energy	Group Ltd (ASX)	WDS)										
25/07/2022 Sale	861.00	\$26,660.30		\$25,393.71	\$1,266.59						\$0.00	
15/08/2017 Purchas	e 50.00	\$1,548.22		\$1,455.74	\$92.48						\$0.00	
25/08/2017 Purchas	e 290.00	\$8,979.66		\$8,636.18	\$343.48						\$0.00	
03/03/2020 Purchas	e 120.00	\$3,715.72		\$3,368.03	\$347.69						\$0.00	
25/05/2022 Purchas	e 401.00	\$12,416.70		\$11,933.76	\$482.94						\$0.00	
	861.00	\$26,660.30		\$25,393.71	\$1,266.59						\$0.00	
Woolworths Group	Limited (ASX:V	VOW)										
09/05/2023 Sale	217.00	\$8,447.22		\$5,255.13	\$3,192.09						\$0.00	
26/08/2010 Purchas	e 217.00	\$8,447.22		\$5,255.13	\$3,192.09						\$0.00	
	217.00	\$8,447.22		\$5,255.13	\$3,192.09						\$0.00	

			Accountin	ig Treatme	nt	_		Taxat	ion Treatment			
	Quantity	Proceeds	Excess	Original	Accounting	Cost Base (	Calculation		Capital (	Gains Calc	ulation	
	/Description		Tax Value*	Cost	Profit/(Loss)	Adjusted	Reduced	Indexation	Discounted	Other	Deferred	Capital Loss
Shares in Liste Total	ed Companies	\$205,627.60	\$	\$201,882.88	\$3,744.72						\$0.00	
Stapled Secur	<u>rities</u>											
	ng Wale REIT - Fully	Paid Units Sta	pled Securitie	es (ASX:CL	<b>N</b> )							
30/06/2023 Dist		\$0.00		\$0.00							\$0.00	
30/06/2023 Dist	0.00	\$0.00		\$0.00							\$0.00	
30/06/2023 Dist	0.00	\$0.00		\$0.00							\$0.00	
30/06/2023 Dist	0.00	\$0.00		\$0.00							\$0.00	
30/06/2023 Dist	0.00	\$0.00		\$0.00							\$0.00	
30/06/2023 Dist	0.00	\$0.00		\$0.00							\$0.00	
30/06/2023 Dist	0.00	\$0.00		\$0.00							\$0.00	
30/06/2023 Dist	0.00	\$0.00		\$0.00							\$0.00	
	0.00	\$0.00		\$0.00							\$0.00	
Dexus - Fully Pa	aid Units Stapled Se	curities (ASX:I	DXS)									
30/06/2023 Dist	0.00	\$0.00		\$0.00							\$0.00	
30/06/2023 Dist	0.00	\$0.00		\$0.00							\$0.00	
30/06/2023 Dist	0.00	\$0.00		\$0.00							\$0.00	
30/06/2023 Dist	0.00	\$0.00		\$0.00							\$0.00	
	0.00	\$0.00		\$0.00							\$0.00	

			Accountin	ig Treatme	nt			Taxat	ion Treatment			
	Quantity	Proceeds	Excess	Original	Accounting	Cost Base	Calculation		Capital (	Gains Calc	ulation	
	/Description		Tax Value*	Cost	Profit/(Loss)	Adjusted	Reduced	Indexation	Discounted	Other	Deferred	Capital Loss
Stapled Securit	ies											
Transurban Grou	p - Fully Paid O	dinary/Units Sta	pled Securitie	s (ASX:TCL	.)							
20/07/2022 Sale	707.00	\$10,105.81		\$7,960.54	\$2,145.27						\$0.00	
29/09/2016 Purcha	se 565.00	\$8,076.07		\$6,341.74	\$1,734.33						\$0.00	
19/01/2018 Purcha	ise 142.00	\$2,029.74		\$1,618.80	\$410.94						\$0.00	
30/06/2023 Dist	0.00	\$0.00		\$0.00							\$0.00	
30/06/2023 Dist	0.00	\$0.00		\$0.00							\$0.00	
30/06/2023 Dist	0.00	\$0.00		\$0.00							\$0.00	
30/06/2023 Dist	0.00	\$0.00		\$0.00							\$0.00	
	707.00	\$10,105.81		\$7,960.54	\$2,145.27						\$0.00	
Stapled Securiti	es Total	\$10,105.81		\$7,960.54	\$2,145.27						\$0.00	
Units In Listed	<u>Unit Trusts</u>											
Betashares Gold	Bullion ETF - C	urrency Hedged	- Betashares (	Gold Bullion	ETF - Currency Hee	lged (ASX:QAU)						
01/06/2023 Sale	15,370.00	\$254,312.94	:	\$268,571.09	(\$14,258.15)						\$0.00	
16/12/2020 Purcha	lse 14,200.00	\$234,954.05		\$248,583.39	(\$13,629.34)						\$0.00	
09/02/2021 Purcha	lse 1,170.00	\$19,358.89		\$19,987.70	(\$628.81)						\$0.00	
	15,370.00	\$254,312.94	9	268,571.09	(\$14,258.15)						\$0.00	
Units In Listed U	nit Trusts Total	\$254,312.94	\$	\$268,571.09	(\$14,258.15)						\$0.00	
Grand Total		\$517,170.83		\$523,623.84	(\$6,453.01)						\$0.00	

\* Where there is an Excess Tax Value Amount, the Accounting Profit/(Loss) figure takes account of this. Accounting Profit/(Loss) equals Proceeds less Excess Tax Value less Original Cost.

## **Capital Gains Tax Return Summary**

Current Year Capital Gains	Indexation	Discount	Other	Deferred	Total Capital Gains	Capital Losses
Shares & Units - Listed Shares	\$0.00	\$0.00	\$0.00	\$0.00	\$0.00	\$0.00
Shares & Units - Other Shares	\$0.00	\$0.00	\$0.00	\$0.00	\$0.00	\$0.00
Shares & Units - Listed Trusts	\$0.00	\$0.00	\$0.00	\$0.00	\$0.00	\$0.00
Shares & Units - Other Units	\$0.00	\$0.00	\$0.00	\$0.00	\$0.00	\$0.00
Australian Real Estate	\$0.00	\$0.00	\$0.00	\$0.00	\$0.00	\$0.00
Other Real Estate	\$0.00	\$0.00	\$0.00	\$0.00	\$0.00	\$0.00
Collectables	\$0.00	\$0.00	\$0.00	\$0.00	\$0.00	\$0.00
Other CGT Assets & Other CGT Events	\$0.00	\$0.00	\$0.00	\$0.00	\$0.00	\$0.00
Distributed Capital Gains from Trusts	\$0.00	\$0.00	\$0.00	\$0.00	\$0.00	\$0.00
	\$0.00	\$0.00	\$0.00	\$0.00	\$0.00	\$0.00
Capital Losses Applied						
Current Year	\$0.00	\$0.00	\$0.00	\$0.00	\$0.00	
Prior Years	\$0.00	\$0.00	\$0.00	\$0.00	\$0.00	
—	\$0.00	\$0.00	\$0.00	\$0.00	\$0.00	
Net Capital Gains						
Net Gain after applying losses	\$0.00	\$0.00	\$0.00	\$0.00	\$0.00	
Discount applicable		\$0.00				
Net Gain after applying discount	\$0.00	\$0.00	\$0.00	\$0.00	\$0.00	



## The Robinson Family Superannuation Fund

## Unrealised Capital Gains Summary as at 30 June 2023

		Acco	ounting Treatmo	ent				Та	xation Treatme	ent			
	Quantity	Market Value	Original	Accounting		Cost Base Calcu	lation			Capital (	Gains Calcul	ation	
	Quantity		Cost	Gain/(Loss)	Tax Free	Tax Deferred	AMIT	Amount	Indexation	Discountable	Other	Deferred	Capital Loss
<u>Bank</u> Macquarie CMA #9078													
	284,723.60	\$284,723.60	\$284,723.60	\$0.00	\$0.00	\$0.00	\$0.00	\$284,723.60			\$0.00		
St. George DIY Super Sav	ver #6584												
	32,911.29	\$32,911.29	\$32,911.29	\$0.00	\$0.00	\$0.00	\$0.00	\$32,911.29			\$0.00		
St. George Investment Ca	ish #7404												
	470.73	\$470.73	\$470.73	\$0.00	\$0.00	\$0.00	\$0.00	\$470.73			\$0.00		
BankTotal		\$318,105.62	\$318,105.62	\$0.00	\$0.00	\$0.00	\$0.00	\$318,105.62			\$0.00		
Listed Securities Ma	<u>arket</u>												
Amcor PLC - Cdi 1:1 Fore	ign Exempt Nyse (A	SX:AMC)											
	3,970.00	\$58,994.20	\$57,648.78	\$1,345.42	\$0.00	\$0.00	\$0.00	\$57,648.78			\$0.00		
Ampol Limited (ASX:ALD)	)												
	1,501.00	\$44,939.94	\$45,864.23	(\$924.29)	\$0.00	\$0.00	\$0.00	\$45,864.23			\$0.00		
ANZ Group Holdings Limi	. ,												
Ausinen Haldinge Limited	2,400.00	\$56,904.00	\$66,568.65	(\$9,664.65)	\$0.00	\$0.00	\$0.00	\$66,568.65			\$0.00		
Aurizon Holdings Limited					<b>*</b> 2 •2	<b>*</b> 2.22	<b>*</b> 0.00				<b>*</b> *		
BHP Group Limited (ASX:	13,840.00	\$54,252.80	\$58,109.16	(\$3,856.36)	\$0.00	\$0.00	\$0.00	\$58,109.16			\$0.00		
	2,220.00	\$99,877.80	\$74,737.01	\$25,140.79	\$0.00	\$0.00	\$0.00	\$74,737.01			\$0.00		
Brambles Limited (ASX:B		\$99,077.00	\$74,737.01	φ23, 140.79	φ0.00	\$0.00	<b>Φ</b> 0.00	\$74,737.01			φ <b>0.</b> 00		
	, 3,470.00	\$50,002.70	\$40,175.40	\$9,827.30	\$0.00	\$0.00	\$0.00	\$40,175.40			\$0.00		
Challenger Limited (ASX:													
	5,710.00	\$37,000.80	\$55,142.73	(\$18,141.93)	\$0.00	\$0.00	\$0.00	\$55,142.73			\$0.00		
Charter Hall Long Wale R	EIT - Fully Paid Unit	s Stapled Securities (A	ASX:CLW)										
	10,960.00	\$43,949.60	\$54,157.83	(\$10,208.23)	\$0.00	\$769.12	(\$1,356.90)	\$54,157.83			\$0.00		
Commonwealth Bank Of A	Australia. (ASX:CBA	A)											
	612.00	\$61,365.24	\$49,186.71	\$12,178.53	\$0.00	\$0.00	\$0.00	\$49,186.71			\$0.00		

## The Robinson Family Superannuation Fund Unrealised Capital Gains Summary as at 30 June 2023

		Acc	ounting Treatme	ent				Та	xation Treatme	ent			
	Quantity	Market Value	Original	Accounting		Cost Base Calc	ulation			Capital C	Gains Calcul	ation	
	zuannty		Cost	Gain/(Loss)	Tax Free	Tax Deferred	AMIT	Amount	Indexation	Discountable	Other	Deferred	Capital Los
Listed Securities Market Dexus - Fully Paid Units Stapl		ASX:DXS)											
Healius Limited (ASX:HLS)	5,910.00	\$46,098.00	\$55,278.27	(\$9,180.27)	\$0.00	\$0.00	\$1,749.65	\$55,278.27			\$0.00		
	6,650.00	\$21,147.00	\$23,733.83	(\$2,586.83)	\$0.00	\$0.00	\$0.00	\$23,733.83			\$0.00		
Link Administration Holdings	Limited (ASX:L	NK)											
	4,160.00	\$6,947.20	\$8,027.73	(\$1,080.53)	\$0.00	\$0.00	\$0.00	\$8,027.73			\$0.00		
National Australia Bank Limite	ed (ASX:NAB)												
	2,218.00	\$58,488.66	\$64,641.58	(\$6,152.92)	\$0.00	\$0.00	\$0.00	\$64,641.58			\$0.00		
National Storage REIT - Fully	Paid Ordinary/L	Jnits Stapled Securitie	es (ASX:NSR)										
	15,620.00	\$36,707.00	\$25,422.67	\$11,284.33	\$0.00	\$3,507.85	(\$1,179.64)	\$25,422.67			\$0.00		
Newcrest Mining Limited (AS)	X:NCM)												
	9,300.00	\$245,706.00	\$249,850.05	(\$4,144.05)	\$0.00	\$0.00	\$0.00	\$249,850.05			\$0.00		
Pexa Group Limited (ASX:PXA													
Die Tinte Linsite d (AOX-DIO)	553.00	\$7,526.33	\$6,718.28	\$808.05	\$0.00	\$0.00	\$0.00	\$6,718.28			\$0.00		
Rio Tinto Limited (ASX:RIO)													
Suncorp Group Limited (ASX:	370.00	\$42,435.30	\$31,770.19	\$10,665.11	\$0.00	\$0.00	\$0.00	\$31,770.19			\$0.00		
Cancorp Group Emiliea (AGA.	4,120.00	\$55,578.80	\$52,947.81	\$2,630.99	\$0.00	\$0.00	\$0.00	\$52,947.81			\$0.00		
Transurban Group - Fully Paid				\$2,030.99	\$0.00	\$0.00	<b>Φ</b> 0.00	\$52,947.6T			\$0.00		
·····	2,660.00	\$37,905.00	\$34,483.72	\$3,421.28	\$0.00	\$1,805.95	(\$815.14)	\$34,483.72			\$0.00		
Wesfarmers Limited (ASX:WE		ψ07,500.00	ψ0 <del>1,1</del> 00.72	ψ0, <del>1</del> 21.20	ψ0.00	φ1,000.00	(\$010.14)	ψ0 <del>1,1</del> 00.72			φ0.00		
	730.00	\$36,018.20	\$28,736.70	\$7,281.50	\$0.00	\$0.00	\$0.00	\$28,736.70			\$0.00		
Westpac Banking Corporation				Ţ, , _ Ţ, Ţ				+,					
	3,400.00	\$72,556.00	\$98,101.11	(\$25,545.11)	\$0.00	\$0.00	\$0.00	\$98,101.11			\$0.00		
Woodside Energy Group Ltd (	(ASX:WDS)			-									
	1,300.00	\$44,772.00	\$42,186.12	\$2,585.88	\$0.00	\$0.00	\$0.00	\$42,186.12			\$0.00		
Woolworths Group Limited (A	SX:WOW)												
	700.00	\$27,811.00	\$18,814.50	\$8,996.50	\$0.00	\$0.00	\$0.00	\$18,814.50			\$0.00		
Listed Securities Mark	etTotal	\$1,246,983.57	\$1,242,303.06	\$4,680.51	\$0.00	\$6,082.92	(\$1,602.03)	\$1,242,303.06			\$0.00		
Unlisted Market													

Page 80

# The Robinson Family Superannuation Fund Unrealised Capital Gains Summary as at 30 June 2023

		Acco	unting Treatmo	ent				Та	xation Treatme	nt			
	Quantity	Market Value	Original	Accounting		Cost Base Calcul	ation			Capital C	Gains Calcul	ation	
	Quantity		Cost	Gain/(Loss)	Tax Free	Tax Deferred	AMIT	Amount	Indexation	Discountable	Other	Deferred	Capital Loss
<u>Unlisted Market</u> 1kg Ainslie Silver Bullion													
	9.00	\$9,866.10	\$10,208.18	(\$342.08)	\$0.00	\$0.00	\$0.00	\$10,208.18			\$0.00		
1oz Ainslie Gold Bullion Ethereum	8.00	\$23,019.07	\$21,274.62	\$1,744.45	\$0.00	\$0.00	\$0.00	\$21,274.62			\$0.00		
	6.27	\$17,790.47	\$31,133.70	(\$13,343.23)	\$0.00	\$0.00	\$0.00	\$31,133.70			\$0.00		
Unlisted MarketTota	d.	\$50,675.64	\$62,616.50	(\$11,940.86)	\$0.00	\$0.00	\$0.00	\$62,616.50			\$0.00		

## **Capital Gains Tax Return Summary**

					Total	
Current Year Capital Gains	Indexation	Discount	Other	Deferred	Capital Gains	Capital Losses
Shares & Units - Listed Shares	\$0.00	\$0.00	\$0.00	\$0.00	\$0.00	\$0.00
Shares & Units - Other Shares	\$0.00	\$0.00	\$0.00	\$0.00	\$0.00	\$0.00
Shares & Units - Listed Trusts	\$0.00	\$0.00	\$0.00	\$0.00	\$0.00	\$0.00
Shares & Units - Other Units	\$0.00	\$0.00	\$0.00	\$0.00	\$0.00	\$0.00
Australian Real Estate	\$0.00	\$0.00	\$0.00	\$0.00	\$0.00	\$0.00
Other Real Estate	\$0.00	\$0.00	\$0.00	\$0.00	\$0.00	\$0.00
Collectables	\$0.00	\$0.00	\$0.00	\$0.00	\$0.00	\$0.00
Other CGT Assets & Other CGT Events	\$0.00	\$0.00	\$0.00	\$0.00	\$0.00	\$0.00
istributed Capital Gains from Trusts	\$0.00	\$0.00	\$0.00	\$0.00	\$0.00	\$0.00
	\$0.00	\$0.00	\$0.00	\$0.00	\$0.00	\$0.00
apital Losses Applied						
urrent Year	\$0.00	\$0.00	\$0.00	\$0.00	\$0.00	
ior Years	\$0.00	\$0.00	\$0.00	\$0.00	\$0.00	
	\$0.00	\$0.00	\$0.00	\$0.00	\$0.00	
t Capital Gains		•	•			
et Gain after applying losses	\$0.00	\$0.00	\$0.00	\$0.00	\$0.00	
scount applicable		\$0.00				
et Gain after applying discount	\$0.00	\$0.00	\$0.00	\$0.00	\$0.00	
Sainall again an Custam Halding Assau						
Gains/Losses on Custom Holding Accour Account Name	<u>115</u>	Book Cost	Value	Gain/(Loss)	Tax Rate % Tax B	Effect

**Custom Holding Accounts Totals** 



# The Robinson Family Superannuation Fund

## **Tax Accounting Reconciliation**

#### For the period 1 July 2022 to 30 June 2023

Operating Statement Profit vs. Provision for Inc	2023	
Benefits Accrued as a Result of Operations before Income T	ax	\$24,177.44
ADD:		
Franking Credits		\$20,866.41
Lump Sums Paid		\$67,365.98
Pension Non-deductible Expenses		\$16,036.48
Pensions Paid		\$62,758.50
<u>LESS:</u>		
Market Gains		\$108,082.27
Pension Exempt Income		\$78,244.00
Distributed Capital Gains		\$2,808.78
Non-Taxable Income		\$2,067.82
Rounding		\$1.94
Taxable Income or Loss	-	\$0.00
	Income Amount	Tax Amount
Gross Tax @ 15% for Concessional Income	\$0.00	\$0.00
Gross Tax @ 45% for Net Non-Arm's Length Income	\$0.00	\$0.00
No-TFN Quoted Contributions @ 32%	\$0.00	\$0.00
Change in Carried Forward Losses	\$0.00	\$0.00
Provision for Income Tax	-	\$0.00

\$0.00
\$20,866.41
(\$20,866.41)

Provision for Income	Tax vs. Income Tax Payable	

Provision for Income Tax	\$0.00
<u>LESS:</u> Franking Credits	\$20,866.41
Income Tax Payable (Receivable)	(\$20,866.41)

**Tax Accounting Reconciliation** 

For the period 1 July 2022 to 30 June 2023

## **Exempt Current Pension Income Settings**

Pension Exempt % (Actuarial) Pension Exempt % (Expenses) Assets Segregated For Pensions 100.0000% 100.0000% No

# Self-managed superannuation fund annual return

#### Who should complete this annual return?

Only self-managed superannuation funds (SMSFs) can complete this annual return. All other funds must complete the Fund income tax return 2023 (NAT 71287).

1

The Self-managed superannuation fund annual return instructions 2023 (NAT 71606) (the instructions) can assist you to complete this annual return.

The SMSF annual return cannot be used to notify us of a
change in fund membership. You must update fund details
via ABR.gov.au or complete the Change of details for
superannuation entities form (NAT 3036).

#### To complete this annual return

- Print clearly, using a BLACK pen only.
- Use BLOCK LETTERS and print one character per box.



Place |X| in ALL applicable boxes.

Postal address for annual returns: Australian Taxation Office GPO Box 9845 [insert the name and postcode of your capital city]

> For example; Australian Taxation Office **GPO Box 9845** SYDNEY NSW 2001

# Section A: Fund information

#### \*\*\*\*\*\*\* Tax file number (TFN)

To assist processing, write the fund's TFN at the top of pages 3, 5, 7 and 9.

The ATO is authorised by law to request your TFN. You are not obliged to quote your TFN but not quoting it could increase the chance of delay or error in processing your annual return. See the Privacy note in the Declaration.

#### 2 Name of self-managed superannuation fund (SMSF)

The Robinson Family Superannuation Fund

3 Australian business number (ABN) (if applicable)

65069902944

#### **Current postal address** 4 10 Treehaven Way Suburb/town State/territory Postcode MALENY QLD 4552 5 Annual return status Is this an amendment to the SMSF's 2023 return? No Yes Is this the first required return for a newly registered SMSF? B No Yes

1000%+' \$' MS

Fund's tax file number (TFN) \*\*\*\*\*\*\*\*

#### 6 SMSF auditor

Auditor's name		
Title: MR		
Family name		
Boys		
First given name Other given names		
Anthony		
SMSF Auditor Number Auditor's phone number		
100014140 04 10712708		
Postal address		
PO Box 3376		
Suburb/town	State/territory	Postcode
RUNDLE MALL	SA	5000
Day Month Year		
Date audit was completed A		
Was Part A of the audit report qualified? <b>B</b> No X Yes		
Was Part B of the audit report qualified? C No X Yes		
If Part B of the audit report was qualified, have the reported issues been rectified? <b>D</b> No <b>Yes</b>		

#### 7 Electronic funds transfer (EFT)

We need your self-managed super fund's financial institution details to pay any super payments and tax refunds owing to you.

#### A Fund's financial institution account details

This account is used for super contributions and rollovers. Do not provide a tax agent account here.

Fund BSB number	182512	Fund account n	umber 962129078	
Fund account name				
The Robinson Family	Superannuation Fun	d		

I would like my tax refunds made to this account.  $\square$  Go to C.

#### B Financial institution account details for tax refunds

This account is used for tax refunds. You can provide a tax agent account here.

BSB number	Account number	
Account name		

#### C Electronic service address alias

Provide the electronic service address alias (ESA) issued by your SMSF messaging provider. (For example, SMSFdataESAAlias). See instructions for more information.

#### smsfdataflow

	1000%+' \$' MS
	Fund's tax file number (TFN)
8	Status of SMSF Australian superannuation fund A No Yes X Fund benefit structure B A Code
	Does the fund trust deed allow acceptance of the Government's Super Co-contribution and Low Income Super Amounts?
9	Was the fund wound up during the income year?         No Yes       If yes, provide the date on which the fund was wound up         No       Yes
10	<b>Exempt current pension income</b> Did the fund pay retirement phase superannuation income stream benefits to one or more members in the income year?
	To claim a tax exemption for current pension income, you must pay at least the minimum benefit payment under the law. Record exempt current pension income at Label <b>A</b> .
	No Go to Section B: Income.
	Yes X Exempt current pension income amount A \$ 78244
	Which method did you use to calculate your exempt current pension income?
	Segregated assets method $\mathbf{B}$
	Unsegregated assets method C Was an actuarial certificate obtained? D Yes
	Did the fund have any other income that was assessable?
	E Yes Go to Section B: Income.
	No Choosing 'No' means that you do not have any assessable income, including no-TFN quoted contributions. Go to Section C: Deductions and non-deductible expenses. (Do <b>not</b> complete Section B: Income.)
	If you are entitled to claim any tax offsets, you can list these at Section D: Income tax calculation statement.

Section B: Inc	come
----------------	------

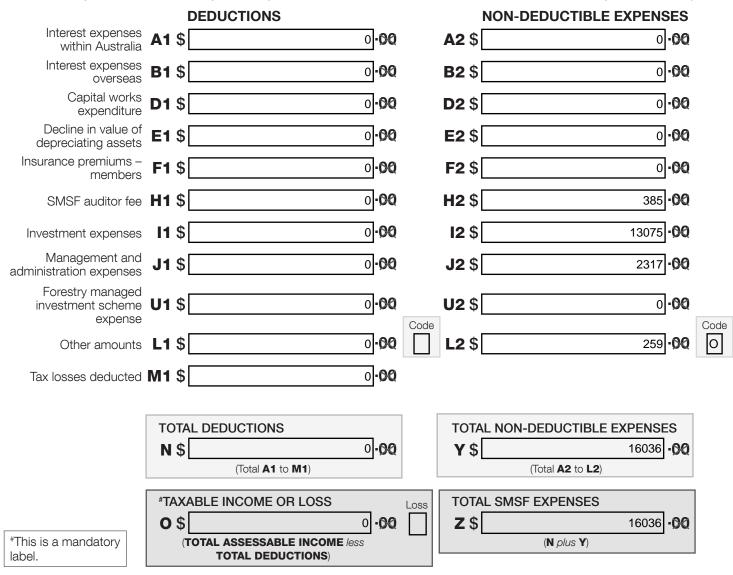
Do not complete this section if all superannuation interests in the SMSF were supporting superannuation income streams in the retirement phase for the entire year, there was no other income that was assessable, and you have not realised a deferred notional gain. If you are entitled to claim any tax offsets, you can record these at Section D: Income tax calculation statement.

Income			If the total capital loss (	or total capital gain is greater than
Did you have a capi (CGT) event durir	tal gains tax <b>G</b> ng the year?	No Yes	\$10,000 or you elected 2017 and the deferred	d to use the transitional CGT relief in notional gain has been realised, <i>Capital gains tax (CGT) schedule 20</i>
		ſ	Code	Capital gains tax (CGT) schedule 20
Have you exemption	u applied an or rollover?	No Yes		
		Net capital gain	<b>A</b> \$	-00
Gross rer	nt and other leas	ing and hiring income	В\$	.00
		Gross interest	C \$	.00
	Forestry	managed investment scheme income	<b>X</b> \$	.00
Gross foreign inc			- +	Loss
91 \$	-00	Net foreign income	D \$	-00
Australian franking	credits from a N	ew Zealand company	E \$	• <b>00</b> Number
		Transfers from foreign funds	F \$	•00
		ross payments where ABN not quoted	Н\$	.00
Calculation of assessable Assessable employer co		Gross distribution from partnerships	I \$	-00
1 \$	-00	*Unfranked dividend amount	J \$	.00
Assessable personal co		*Franked dividend amount	К \$	.00
<i>is</i> #*No-TFN-quoted cor		*Dividend franking credit	1.5	.00
(an amount must be include	0-00 ed even if it is zero)	*Gross trust		
s Transfer of liability to life		distributions		
company or PS	- <b>00</b>	Assessable contributions (R1 plus R2 plus R3 less R6)	R \$	-00
Calculation of non-arm's le et non-arm's length private co	•	*Other income	<b>S</b> \$	Code
1 \$	-00		• •	
s *Net non-arm's length trus		*Assessable income due to changed tax status of fund	Т \$	.00
2 \$	-00			
<pre>//s *Net other non-arm's ler 3 \$</pre>	ngth income	Net non-arm's length income (subject to 45% tax rate) (U1 plus U2 plus U3)	U \$	.00
		· · · · · · · · · · · · · · · · · · ·		
<sup>#</sup> This is a mandatory label.		GROSS INCOME (Sum of labels <b>A</b> to <b>U</b> )	<b>w</b> \$	
*If an amount is entered at this label,	Exempt cu	irrent pension income	Y \$	.00
check the instructions to ensure the correct				Loss
tax treatment has been applied.		ME (W less Y) V J		

# Section C: Deductions and non-deductible expenses

## 12 Deductions and non-deductible expenses

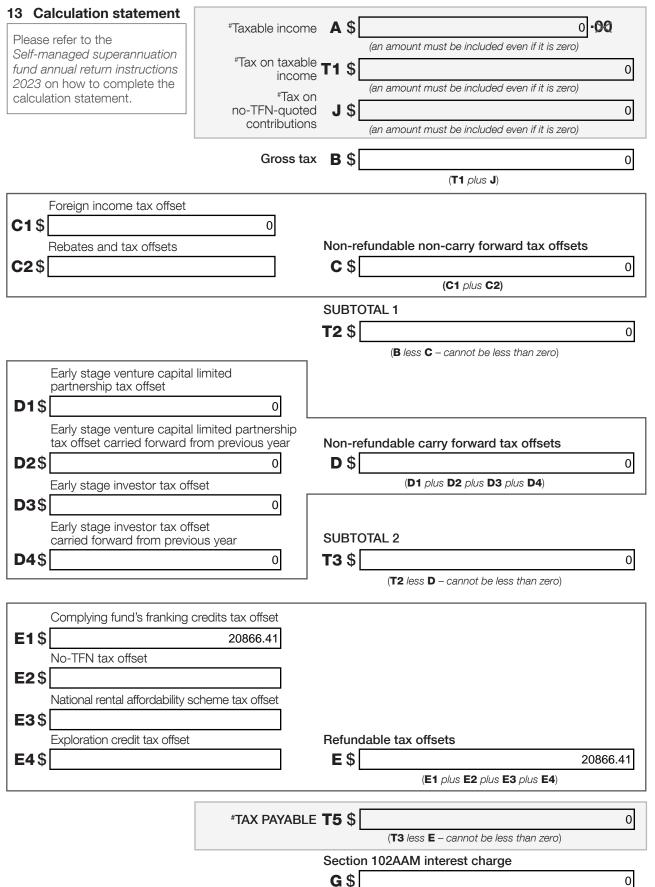
Under 'Deductions' list all expenses and allowances you are entitled to claim a deduction for. Under 'Non-deductible expenses', list all other expenses or normally allowable deductions that you cannot claim as a deduction (for example, all expenses related to exempt current pension income should be recorded in the 'Non-deductible expenses' column).



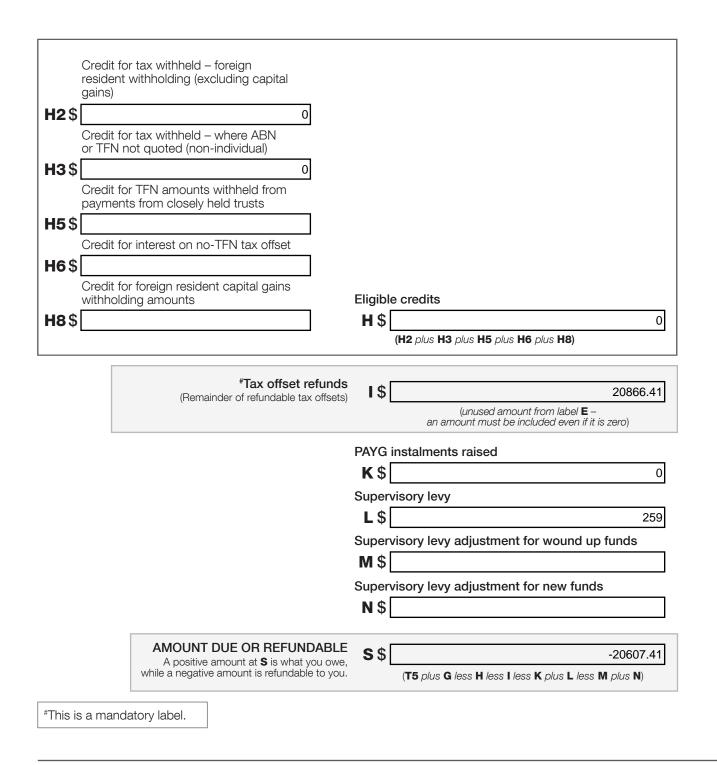
# Section D: Income tax calculation statement

#### #Important:

Section B label R3, Section C label O and Section D labels A,T1, J, T5 and I are mandatory. If you leave these labels blank, you will have specified a zero amount.




1000%+' \$' MS



# Section E: Losses

## 14 Losses

If total loss is greater than \$100,000, complete and attach a *Losses schedule 2023*. Tax losses carried forward to later income years Net capital losses carried forward to later income years



# Section F: Member information

## MEMBER 1

Title: MRS					
Family name					
Robinson					
First given name	Other given n	ames			
Ann	Esme				
Member's TFN			Date of birth	Day Month	Year
See the Privacy note in the Declaration.				19/01/1947	
Contributions       OPENING ACCOL            Refer to instructions for completing these labeled          Employer contributions <b>A</b> \$          ABN of principal employer <b>A1</b> Personal contributions <b>B</b> \$          CGT small business retirement exemption <b>C</b> \$          CGT small business 15-year exemption am		Proceeds f H \$ Receipt da H1 Assessable I \$ Non-asses J \$ Transfer from K \$	foreign superannua	0 th Year ation fund amount 0 annuation fund amount 0 able amount 0 sessable amount	
Personal injury election E \$ Spouse and child contributions F \$ Other third party contributions G \$ TOTAL CONTRIBUTIONS		Contributic and previor <b>T \$</b>	ns from non-comp usly non-complying contributions Super Co-contributi le Super Amounts)	funds 0	
	(Sum of	f labels <b>A</b> to	<b>M</b> )		
Other transactions       Allo         Accumulation phase account balance	cated earnings or losses Inward rollovers and	О \$_ Р \$_		80258.83	
S1 \$ 0 Retirement phase account balance – Non CDBIS	Transfers Outward rollovers and transfers	Q \$		0	Code
S2 \$ 766228.06 Retirement phase account balance	payments	R1 \$		20241.50	A Code
- CDBIS <b>S3 \$</b> 0	Income stream payments	R2 \$		29067.50	Μ
0 TRIS Count CLOSING ACCO	UNT BALANCE	<b>S</b> \$	( <b>S1</b> plus <b>S2</b> plu	766228.06 s <b>s3</b> )	
	on phase value				
Retireme	ent phase value	X2 \$			
Outstanding li borrowing arrang	mited recourse jement amount	<b>Y</b> \$			

1000%+' \$' MS

Fund's tax file number (TFN)

MEN	IBER 2

Title: MR				
			-	
Robinson				
First given name	Other given names			
Graeme	Ronald	Day	y Month	Year
Member's TFN			08/1947	Teal
See the Privacy note in the Declaration.				
			000000 70	
Contributions OPENING ACCOU			862686.78	
	Proceeds fro	m primary residence disposa	al	
Refer to instructions for completing these labe	H \$		0	
Employer contributions	Receipt date	Day Month	Year	
A \$ 0	H1	Day Monun	Tear	
ABN of principal employer		preign superannuation fund a	mount	
A1			0	
Personal contributions		ble foreign superannuation f	und amount	
<b>B</b> \$ 0	J \$	0	0	
CGT small business retirement exemption	Transfer from	reserve: assessable amount	1	
<b>C</b> \$ 0	K \$		0	
CGT small business 15-year exemption amount	Transfer from	reserve: non-assessable am	nount	
<b>D</b> \$0	L \$		0	
Personal injury election	Contributions	from non-complying funds		
E \$0	and previous	ly non-complying funds		
Spouse and child contributions	■ ⊅ Any other co	atributiona	0	
<b>F \$</b> 0	(including Su	per Co-contributions and Super Amounts)		
Other third party contributions	Low Income	Super Amounts)		
<b>G</b> \$0			0	
TOTAL CONTRIBUTIONS N		0		
	(Sum of labels <b>A</b> to <b>M</b> )	0		
	(,			Loss
Other transactions Alloc	cated earnings	3	94909.50	
	or losses	·	0.000100	
Accumulation phase account balance	Inward rollovers and <b>P \$</b>		0	
S1 \$ 0	transfers			
Retirement phase account balance	Outward rollovers and <b>Q</b> \$		0	
– Non CDBIS	transfers		0	Code
<b>S2 \$</b> 876780.80	Lump Sum R1 \$	3	47124.48	A
Retirement phase account balance	payments	·		
- CDBIS	Income			Code
<b>S3</b> \$ 0	stream <b>R2 \$</b> payments		33691	М
				1
0 TRIS Count CLOSING ACCOU	JNT BALANCE <b>S</b> \$	:	876780.80	
		(S1 plus S2 plus S3)		
Accumulatio	on phase value <b>X1 \$</b>			
	nt phase value <b>X2</b> \$			
Outstanding lir borrowing arrang	mited recourse	6		
			J	

164659 .00

0-00

0.00

0.00

-00

318105 -00

15	A33E13				
15a	Australian managed investments		Listed trusts	A	\$
			Unlisted trusts	В	\$
			Insurance policy	С	\$
		Other	managed investments	D	\$
5b	Australian direct investments	С	ash and term deposits	Ε	\$
	Limited recourse borrowing arrang Australian residential real property	ements	Debt securities	F	\$
	J1 \$	0.00	Loans	G	\$
	Australian non-residential real propert	· _	Listed shares	н	\$
	J2 \$	0.00			¢
	Overseas real property		Unlisted shares	I	Þ
		0.00	Limited recourse		5

ACOLTO

	Limited recourse borrowing arrangements Australian residential real property	Debt securities	F	\$	0	00
	J1\$000	Loans	G	\$[	0	00
	Australian non-residential real property	Listed shares	н	\$	1082323	00
	J2 \$O	Unlisted shares	I	\$	0	00
	J3 \$O	Limited recourse borrowing arrangements	J	\$	0	00
	J4 \$0.00	Non-residential real property	K	\$	0	00
	Overseas shares	Residential real property		\$	0	00
	Other  J6 \$ 0.00	Collectables and personal use assets	Μ	\$	0	00
	Property count J7 0	Other assets	0	\$	60131	00
15c	Other investments	Crypto-Currency	N	\$	17790	00
5d	Overseas direct investments	Overseas shares	Ρ	\$[	0	00
	Overseas nor	n-residential real property	Q	\$	0	00
	Oversea	s residential real property	R	\$	0	00
	Oversea	as managed investments	S	\$[	0	00
		Other overseas assets	т	\$	0	00
	TOTAL AUSTRALIAN AN (Sum of labe		U	\$	1643008	00

#### 15e In-house assets

Did the fund have a loan to, lease to A No 🗙 or investment in, related parties (known as in-house assets) at the end of the income year?

Yes

\$

	Fund	d's tax file number (	TF	N) *******	1000%	' \$' MS
15f	Limited recourse borrowing arrangements If the fund had an LRBA were the LRBA borrowings from a licensed financial institution?					
	Did the members or related parties of the fund use personal guarantees or other security for the LRBA?	B No Yes				
16	LIABILITIES					
	Borrowings for limited recourse borrowing arrangements					
	V1 \$00					
	Permissible temporary borrowings					
	V2 \$					
	Other borrowings					_
	V3 \$	Borrowings	V	\$	0 <b>-00</b> -	
(	Total member closi (total of all <b>CLOSING ACCOUNT BALANCE</b> s fro	ng account balances m Sections F and G)	w	\$	1643008 - <b>90</b>	
		Reserve accounts	X	\$	0 <b>0-</b> 00	
		Other liabilities	Y	\$	0 <b>-00</b>	
		TOTAL LIABILITIES	z	\$	1643008 - <b>00</b>	

# Section I: Taxation of financial arrangements

17	Taxation of	f financial	arrangements	(TOFA)	
	ia/alloll 0	a.ioiai	anangomonito	(	

•	•				
		Total TOFA gains	Н\$	; 	-00
		Total TOFA losses	Ι\$		00

# Section J: Other information

#### Family trust election status

If the trust or fund has made, or is making, a family trust election, write the four-digit income year	
specified of the election (for example, for the 2022-23 income year, write 2023).	F

If revoking or varying a family trust election, print **R** for revoke or print **V** for variation, and complete and attach the *Family trust election, revocation or variation 2023.* 

# Interposed entity election status

If the trust or fund has an existing election, write the earliest income year specified. If the trust or fund is making one or more elections this year, write the earliest income year being specified and complete an *Interposed entity election or revocation 2023* for each election.

If revoking an interposed entity election, print **R**, and complete and attach the *Interposed entity election or revocation 2023*.

В		

D

# Section K: Declarations

Penalties may be imposed for false or misleading information in addition to penalties relating to any tax shortfalls.

#### Important

Before making this declaration check to ensure that all income has been disclosed and the annual return, all attached schedules and any additional documents are true and correct in every detail. If you leave labels blank, you will have specified a zero amount or the label was not applicable to you. If you are in doubt about any aspect of the annual return, place all the facts before the ATO.

#### Privacy

The ATO is authorised by the *Taxation Administration Act 1953* to request the provision of tax file numbers (TFNs). We will use the TFN to identify the entity in our records. It is not an offence not to provide the TFN. However if you do not provide the TFN, the processing of this form may be delayed.

Taxation law authorises the ATO to collect information and disclose it to other government agencies. For information about your privacy go to **ato.gov.au/privacy** 

#### TRUSTEE'S OR DIRECTOR'S DECLARATION:

I declare that, the current trustees and directors have authorised this annual return and it is documented as such in the SMSF's records. I have received a copy of the audit report and are aware of any matters raised therein. The information on this annual return, including any attached schedules and additional documentation is true and correct.

Authorised trustee's, director's or public officer's signature


		ت Date	)ay	Month	Year	
Preferred trustee or director contact details:		20110	/		1	
Title: MR						
Family name						
Robinson						
First given name	Other given names					
Graeme	Ronald					
Phone number 07 32262966 Email address						
grr@flatheadv8s.com						
Non-individual trustee name (if applicable)						
ABN of non-individual trustee Time taken to prepare and the taken to prepare and the taken to prepare and the taken to prevale and the taken to provide on this annual return to maintain the integrity of the taken taken to provide on this annual return to maintain the integrity of taken taken to provide on this annual return to maintain the integrity of taken taken to provide on this annual return to maintain the integrity of taken taken to provide on this annual return to maintain the integrity of taken taken taken taken to prepare and taken tak	stralian Business Register, may us		nd busi		ails which yo	 วน
<b>TAX AGENT'S DECLARATION:</b> I declare that the <i>Self-managed superannuation fund annu</i> provided by the trustees, that the trustees have given me correct, and that the trustees have authorised me to lodg	a declaration stating that the inf	red in accord formation pro	lance v vided	with infor to me is	mation true and	
Tax agent's signature						
		Date	)ay	Month /	Year /	
Tax agent's contact details Title: MRS Family name						
Reissis						
	Other given names					
Angela						
Tax agent's practice						
Connectus Accountants						
	erence number BINSONSF		k agen 07194	t numbei 5		٦

100017303BW

# Capital gains tax (CGT) schedule 202

#### When completing this form

- Print clearly, using a black or dark blue pen only.
- Use BLOCK LETTERS and print one character in each box.



- Do not use correction fluid or covering stickers.
- Sign next to any corrections with your full signature (not initials).
- Use in conjunction with company, trust, fund income tax return or the self-managed superannuation fund annual return.
- Refer to the Guide to capital gains tax 2023 available on our website at ato.gov.au for instructions on how to complete this schedule.

Tax file number (TFN) \*\*\*\*\*\*\*\*

We are authorised by law to request your TFN. You do not have to quote your TFN. However, if you don't it could increase the chance of delay or error in processing your form.

Australian business number (ABN) 65069902944

)2944

#### Taxpayer's name

The Robinson Family Superannuation Fund

#### 1 Current year capital gains and capital losses

Shares in companies		Capital gain		(	Capital loss	
listed on an Australian securities exchange	Α	\$	-00	К\$		-00
Other shares	В	\$	-00	L \$		-00
Units in unit trusts listed on an Australian securities exchange	С	\$	.00	M\$		-00
Other units	D	\$	-00	N \$		-00
Real estate situated in Australia	E	\$	.00	<b>O</b> \$		-00
Other real estate	F	\$	-00	Р\$		-00
Amount of capital gains from a trust (including a managed fund)	G	\$	.00			
Collectables	Η	\$	-00	Q \$		-00
Other CGT assets and any other CGT events		\$	-00	R \$		-00
Amount of capital gain previously deferred under transitional CGT relief for superannuation funds	S	\$	-00		t labels <b>K</b> to <b>R</b> and write bel <b>A – Total current yea</b> r	r
Total current year capital gains	J	\$	-00			

	Fund's tax file nu	100017303BW
-		
2	Capital losses	
	Total current year capital losses	A \$00
	Total current year capital losses applied	B \$
	Total prior year net capital losses applied	C \$
	Total capital losses transferred in applied (only for transfers involving a foreign bank branch or permanent establishment of a foreign financial entity)	D \$00
	Total capital losses applied	E \$00
		Add amounts at <b>B</b> , <b>C</b> and <b>D</b> .
3	Unapplied net capital losses carried forward	
	Net capital losses from collectables carried forward to later income years	A \$
	Other net capital losses carried forward to later income years	B \$ .00
		Add amounts at <b>A</b> and <b>B</b> and transfer the total to label <b>V</b> – <b>Net capital losses carried forward to later income years</b> on your tax return.
4	CGT discount	
	Total CGT discount applied	A \$00
5	CGT concessions for small business	
Ŭ	Small business active asset reduction	A \$ 00
	Small business retirement exemption	
	Small business rollover	C \$00
	Total small business concessions applied	D \$ .00
6	Net capital gain	
		A \$
	Net capital gain	Αψ

**1J** less **2E** less **4A** less **5D** (cannot be less than zero). Transfer the amount at **A** to label **A** – **Net capital gain** on your tax return.

	100017303BW
	Fund's tax file number (TFN) ********
7	Earnout arrangements
	Are you a party to an earnout arrangement? A Yes, as a buyer Yes, as a seller No
	If you are a party to more than one earnout arrangement, copy and attach a separate sheet to this schedule providing the details requested here for each additional earnout arrangement.
	How many years does the earnout arrangement run for?
	What year of that arrangement are you in?
	If you are the seller, what is the total estimated capital proceeds from the earnout arrangement? <b>D</b> \$
	Amount of any capital gain or loss you made under your non-qualifying arrangement in the income year.
	Request for amendment If you received or provided a financial benefit under a look-through earnout right created in an earlier income year and you wish to seek an amendment to that earlier income year, complete the following:
	Income year earnout right created F
	Amended net capital gain or capital losses carried forward <b>G</b> \$
8	Other CGT information required (if applicable)
	Small business 15 year exemption – exempt capital gains A \$
	Capital gains disregarded by a foreign resident <b>B</b> \$
	Capital gains disregarded as a result of a scrip for scrip rollover C\$
	Capital gains disregarded as a result of an inter-company asset rollover <b>D</b> \$
	Capital gains disregarded by a demerging entity <b>E</b> \$



# Losses schedule

Companies and trusts that do not join consolidated groups should complete and attach the Superannuation funds should complete and attach this schedule to their 2023 tax return. Print neatly in BLOCK LETTERS with a black or blue ballpoint pen only. Print one letter or correction fluid or tape. Place $\chi$ in all applicable boxes.	
Refer to <i>Losses schedule instructions 2023</i> , available on our website <b>ato.gov.au</b> for instructions on how to complete this schedule.	
Tax file number (TFN)	
Name of entity	
The Robinson Family Superannuation Fund	

Australian business number

65069902944

Part A – Losses carried forward to the 2023 –24 income year – excludes film losses 1 Tax losses carried forward to later income years

income years	Year of loss		
	2022–23	В	.00
	2021–22	С	00
	2020–21	D	00
	2019–20	Е	00
	2018–19	F	00-00
	2017–18 and earlier income years	G	00-00
	Total	U	0 <b>0-00</b>

Transfer the amount at  ${\bm U}$  to the  ${\bm Tax}$  losses carried forward to later income years label on your tax return.

2 Net capital losses carried forward to later income years

		Year of loss
H00	Η	2022-23
I00	I	2021–22
J -00	J	2020–21
K 00	Κ	2019–20
L 00	L	2018–19
N	Μ	2017–18 and earlier income years
V 0-00	V	Total
ward to later income years label on your tax return.	orwa	Transfer the amount at V to the Net capital losses carried f

-00

Year of loss

# Part B – Ownership and business continuity test - company and listed widely held trust only

Complete item **3** of **Part B** if a loss is being carried forward to later income years and the business continuity test has to be satis ied in relation to that loss.

Do not complete items **1** or **2** of **Part B** if, in the 2022 –23 income year, no loss has been claimed as a deduction, applied against a net capital gain or, in the case of companies, losses have not been transferred in or out.

	ownership test passed	2022–23	Α	Yes No	
	<b>Note</b> : If the entity has deducted, applied, transferred in or transferred out (as applicable) in the 2022 –23 income year loss incurred in	2021–22	В	Yes No	
	any of the listed years, print <b>X</b> in the <b>Yes</b> or <b>No</b> box to indicate whether the entity has satis ied the continuity of majority ownership test in	2020–21	С	Yes No	
	respect of that loss.	2019–20	D	Yes No	
		2018–19	Е	Yes No	
		2017–18 and earlier income years	F	Yes No	
2	Amount of losses deducted/applied for business continuity test is satisfied –		orit	ty ownership test is not passed b	out the
		Tax losses	G		-00
		Net capital losses	н		-00
	applied in later years – excludes film losse	Tax losses	I		-00
		Net capital losses	J		-00
4	<b>Do current year loss provisions apply</b> Is the company required to calculate its taxa the year under Subdivision 165-B or its net cap for the year under Subdivision 165-CB of the <i>In</i> 1997 (ITAA 1997)?	ble income or tax loss for bital gain or net capital loss	K	Yes No	
Ρ	art C – Unrealised losses - co	ompany only			
	Note: These questions relate to the operation of				
	Has a changeover time occurred in relation to after 1.00pm by legal time in the Australian Ca 11 November 1999?		L	Yes No	
	If you printed <b>X</b> in the <b>No</b> box at <b>L</b> , do not compl	ete <b>M</b> , <b>N</b> or <b>O</b> .			
	At the changeover time did the company satisfinet asset value test under section 152-15 of IT		Μ	Yes No	
	If you printed <b>X</b> in the <b>No</b> box at <b>M</b> , has the cor it had an unrealised net loss at the changeover		Ν	Yes No	

If you printed X in the Yes box at N, what was the amount of unrealised net loss calculated under section 165-115E of ITAA 1997?

**1** Whether continuity of majority

0

		100017303	BP
Fund's tax file nun	nber (	TFN) ********	
Part D – Life insurance companies			
Complying superannuation class tax losses carried forward to later income years	P 🗌		00
Complying superannuation net capital losses carried forward to later income years	Q		00
Part E – Controlled foreign company losses			
Current year CFC losses	M		00
CFC losses deducted	N		00
CFC losses carried forward	<b>o</b>		00
Part F – Tax losses reconciliation statement			
Balance of tax losses brought forward from the prior income year	A		00
ADD Uplift of tax losses of designated infrastructure project entities	в	 	00
SUBTRACT Net forgiven amount of debt	c		00
ADD Tax loss incurred (if any) during current year	D		00
ADD Tax loss amount from conversion of excess franking offsets	E		00
SUBTRACT Net exempt income	F		00
SUBTRACT Tax losses forgone	G		00
SUBTRACT Tax losses deducted	н		00
<b>SUBTRACT</b> Tax losses transferred out under Subdivision 170-A (only for transfers involving a foreign bank branch or a PE of a foreign financial entity)	I [		00
Total tax losses carried forward to later income years	J 🗌	0-	00
Transfer the amount at <b>J</b> to the <b>Tax losses carried for</b>	rward to	o later income years label on your tax return.	