Financial statements and reports for the year ended 30 June 2020

The Sun Superannuation Fund

Prepared for: Qiyu Sun and Dong Lian

The Sun Superannuation Fund Reports Index

Statement of Taxable Income

Statement of Financial Position

Operating Statement

Notes to the Financial Statements

Compilation Report

Members Statement

Investment Summary

SMSF Annual Return

The Sun Superannuation Fund Statement of Taxable Income

For the year ended 30 June 2020

	2020
	\$
Benefits accrued as a result of operations	(65,804.00)
Less	
Realised Accounting Capital Gains	(32,317.00)
Non Taxable Contributions	119,940.00
	87,623.00
Add	
Decrease in MV of investments	239,084.00
Franking Credits	19,020.00
TFN Credits - Dividends	254.00
	258,358.00
Taxable Income or Loss	104,931.00
Income Tax on Taxable Income or Loss	15,739.65
Less	
Franking Credits	19,020.23
TAX PAYABLE	(3,280.58)
Less	
TFN Credits	254.00
CURRENT TAX OR REFUND	(3,534.58)
Supervisory Levy	259.00
Income Tax Instalments Paid	(1,286.00)
AMOUNT DUE OR REFUNDABLE	(4,561.58)

The Sun Superannuation Fund Statement of Financial Position

As at 30 June 2020

Note	2020	2019
	\$	\$
Assets		
Investments		
Real Estate Properties (Australian - Non Residential) 2	1,250,000	1,343,202
Shares in Listed Companies (Australian)3	1,216,293	1,115,179
Shares in Unlisted Private Companies (Australian) 4	20,217	20,217
Total Investments	2,486,510	2,478,598
Other Assets		
Dividend Reinvestment - Residual Account	23	23
Sundry Debtors	0	60
Dividends Receivable	3,718	2,756
Reinvestment Residual Account	139	139
Cash at Bank	9,069	81,184
E TRADE : 1082132	2,285	4,157
Selling Costs	2,534	2,534
Funds held by Property Agent	892	0
Income Tax Refundable	16,693	12,861
Total Other Assets	35,353	103,714
Total Assets	2,521,863	2,582,312
Less:		
Liabilities		
GST Payable	13,697	12,689
Sundry Creditors	898	83
Deferred Tax Liability	5,846	5,846
Total Liabilities	20,441	18,618
Net assets available to pay benefits	2,501,422	2,563,694
Represented by:		
Liability for accrued benefits allocated to members' accounts 6, 7		
Sun, Qiyu - Accumulation	1,425,270	1,501,388
Lian, Dong - Accumulation	1,076,152	1,062,306
Total Liability for accrued benefits allocated to members' accounts	2,501,422	2,563,694

The Sun Superannuation Fund **Operating Statement**

For the year ended 30 June 2020

	Note	2020	2019
		\$	\$
Income			
Investment Income			
Dividends Received	9	46,312	61,256
Interest Received		65	66
Property Income	10	51,120	5,700
Contribution Income			
Employer Contributions		18,029	13,752
Personal Concessional		0	35,800
Personal Non Concessional		119,940	24,200
Total Income	_	235,466	140,774
Expenses			
Accountancy Fees		0	1,430
ATO Supervisory Levy		259	0
Auditor's Remuneration		0	550
Fees & Charges		23	0
Bank Charges		35	34
Depreciation		15,170	14,657
Legal Fees		0	329
Property Expenses - Agents Management Fees		1,765	0
Property Expenses - Cleaning		0	454
Property Expenses - Rates & Taxes		4,583	1,113
Property Expenses - Heat Light & Power		778	0
Property Expenses - Insurance Premium		1,195	3,415
Property Expenses - Land Tax		545	605
Property Expenses - Legal Fees		650	465
Property Expenses - Repairs Maintenance		3,222	1,773
Property Expenses - Water Rates		828	0
Rental Property Expenses		815	0
		29,868	24,824
Investment Losses		074 404	(4.40.00.1)
Changes in Market Values	11	271,401	(140,961)
Total Expenses	-	301,269	(116,136)
Benefits accrued as a result of operations before income tax	_	(65,804)	256,910
Income Tax Expense	12	(3,534)	(8,424)
Benefits accrued as a result of operations	_	(62,269)	265,334

For the year ended 30 June 2020

Note 1: Summary of Significant Accounting Policies

The trustees have prepared the financial statements on the basis that the Superannuation Fund is a non-reporting entity because there are no users dependent on general purpose financial statements. The financial statements are therefore special purpose financial statements that have been prepared in order to meet the requirements of the Superannuation Industry (Supervision) Act 1993 and associated Regulations, the trust deed of the Fund and the needs of members.

The financial statements have been prepared on an accrual basis and are based on historical costs, except for investments which have been measured at market value.

The following significant accounting policies, which are consistent with the policies applied in the previous period unless otherwise stated, have been adopted in the preparation of the financial statements.

The financial statements were authorised for issue by the Trustee(s).

a. Measurement of Investments

The Fund initially recognises:

- (i) an investment when it controls the future economic benefits expected to flow from the asset. For financial assets, the trade date is considered to be the date on which control of the future economic benefits attributable to the asset passes to the Fund; and
- (ii) a financial liability on the date it becomes a party to the contractual provisions of the instrument.

Investments of the Fund have been measured at market value, which refers to the amount that a willing buyer could reasonably be expected to pay to acquire an asset from a willing seller if the following assumptions were made:

- that the buyer and the seller deal with each other at arm's length in relation to the sale;
- that the sale occurred after proper marketing of the asset; and
- that the buyer and the seller acted knowledgeably and prudentially in relation to the sale.

Market value has been determined as follows:

- (i) shares and other securities listed on the Australian Securities Exchange by reference to the relevant market quotations at the end of the reporting period;
- (ii) units in managed funds by reference to the unit redemption price at the end of the reporting period;
- (iii) fixed-interest securities by reference to the redemption price at the end of the reporting period;
- (iv) unlisted investments are stated at trustees' assessment based on estimated market value at balance date or where necessary, an external valuer's opinion; and
- (v) investment properties at the trustees' assessment of the market value or where necessary a qualified independent valuer's opinion at the end of reporting period.

Financial liabilities, such as trade creditors and other payables, are measured at the gross value of the outstanding balance at the end of the reporting period. The trustees have determined that the gross values of the Fund's financial liabilities is equivalent to their market values. Any remeasurement changes in the gross values of non-current financial liabilities (including liabilities for members' accrued benefits) are recognised in the operating statement in the periods in which they occur.

b. Cash and Cash Equivalents

Cash and cash equivalents include cash on hand and at call, deposits with banks and short-term, highly liquid investments that are readily convertible to cash and subject to an insignificant risk of change in value.

c. Revenue

Revenue is recognised to the extent that it is probable that the economic benefits will flow to the Fund and the revenue can be reliably measured. Revenue is recognised at the fair value of the consideration received or receivable.

For the year ended 30 June 2020

Interest revenue

Interest revenue is recognised in respect of fixed-interest securities, and cash and cash equivalent balances. Interest revenue is recognised upon receipt.

Dividend revenue

Dividend revenue is recognised when the dividend has been paid or, in the case of dividend reinvestment schemes, when the dividend is credited to the benefit of the fund.

Rental revenue

Rental revenue arising from operating leases on investment properties is recognised upon receipt.

Distribution revenue

Distributions from unit trusts and managed funds are recognised as at the date the unit value is quoted ex-distribution and if not received at the end of the reporting period, are reflected in the statement of financial position as a receivable at market value.

Remeasurement changes in market values

Remeasurement changes in the market values of assets are recognised as income and determined as the difference between the market value at year-end or consideration received (if sold during the year) and the market value as at the prior year-end or cost (if acquired during the period).

Contributions

Contributions and transfers in are recognised when the control and the benefits from the revenue have been attained and are recorded by the Fund, gross of any taxes, in the period to which they relate.

d. Liability for Accrued Benefits

The liability for accrued benefits represents the Fund's present obligation to pay benefits to members and beneficiaries, and has been calculated as the difference between the carrying amount of the assets and the carrying amount of the other payables and income tax liabilities as at the end of the reporting period.

e. Goods and Services Tax (GST)

Revenues, expenses and assets are recognised net of the amount of GST, except where the amount of GST incurred is not recoverable from the Australian Taxation Office (ATO).

The net amount of GST recoverable from, or payable to, the ATO is included with other receivables or other payables in the statement of financial position.

f. Critical Accounting Estimates and Judgements

The preparation of financial statements requires the trustees to make judgements, estimates and assumptions that affect the application of accounting policies and the reported amounts of assets and liabilities, income and expenses. Actual results may differ from these estimates.

Estimates and underlying assumptions are reviewed on an ongoing basis. Revisions to accounting estimates are recognised in the period in which the estimate is revised and in any future period affected.

Note 2: Real Estate Properties (Australian - Non Residential)

2020

1.250.000

20 Cameron Road Mount Barker SA 5251

For the year ended 30 June 2020

	1,250,000
Note 3: Shares in Listed Companies (Australian)	
	2020 \$
Australia And New Zealand Banking Group Limited	78,307
Argo Investments Limited	71,900
BHP Group Limited	103,878
Boral Limited.	21,792
Commonwealth Bank Of Australia 6533.	236,792
CSL Limited	35,014
CSR Limited	28,542
Cybg Plc	1,435
Estia Health Limited	15,350
Energy Resources of Australia Limited	589
Healius Limited	0
Harvey Norman Holdings Limited	28,320
lapara Healthcare Limited	9,800
Agellan Financial Group Limited	18,853
National Australia Bank Limited	53,949
Drigin Energy Limited	24,294
Ramsay Health Care Limited	66,853
RIO Tinto Limited	1,469
Santos Limited	26,500
Telstra Corporation Limited 6533	208,611
Westpac Banking Corporation	163,866
Woodside Petroleum Ltd	20,178
	1,216,292
ote 4: Shares in Unlisted Private Companies (Australian)	2020
Paringa Medical Clinic Pty Ltd	\$ 20,217
	20,217

For the year ended 30 June 2020

Note 5: Banks and Term Deposits

	2020 \$
Banks	φ
Cash at Bank	9,069
E TRADE : 1082132	2,285
	11,354
Note 6: Liability for Accrued Benefits	2020 \$
Liability for accrued benefits at beginning of year	2,563,692
Benefits accrued as a result of operations	(62,269)
Current year member movements	0
Liability for accrued benefits at end of year	2,501,422

Note 7: Vested Benefits

Vested benefits are benefits that are not conditional upon continued membership of the fund (or any factor other than resignation from the plan) and include benefits which members were entitled to receive had they terminated their fund membership as at the end of the reporting period.

	2020 \$
Vested Benefits	2,501,422

2020

Note 8: Guaranteed Benefits

No guarantees have been made in respect of any part of the liability for accrued benefits.

Note 9: Dividends

	2020 \$
Australia And New Zealand Banking Group Limited	4,162
Boral Limited.	1,322
CSL Limited	357
CSR Limited	832
Commonwealth Bank Of Australia 6533.	12,977
Cybg Plc	0
Harvey Norman Holdings Limited	2,160
Healius Limited	161

The Sun Superannuation Fund Notes to the Financial Statements For the year ended 30 June 2020

For the year ended 30 June 2020	
National Australia Bank Limited	9,895
Origin Energy Limited	963
Primary Health Care Limited	0
RIO Tinto Limited	0
Ramsay Health Care Limited	1,548
Santos Limited	0
Telstra Corporation Limited 6533	10,664
Westpac Banking Corporation	0
Woodside Petroleum Ltd	1,271
	46,312
Note 10: Rental Income	
	2020 \$
20 Cameron Road Mount Barker SA 5251	44,949
20 Cameron Road Mount Barker SA 5251 - Other Income	6,171
	51,120
Note 11: Changes in Market Values	
Unrealised Movements in Market Value	2020
	\$
Real Estate Properties (Australian - Non Residential) 20 Cameron Road Mount Barker SA 5251	(78,032)
	(78,032)
Shares in Listed Companies (Australian)	
Argo Investments Limited	16,321
Australia And New Zealand Banking Group Limited	(5,933)
BHP Group Limited	15,165
Boral Limited.	(9,237)
CSL Limited	8,784
CSR Limited	(1,578)
Commonwealth Bank Of Australia 6533.	(36,948)
Cybg Plc	(1,530)
Energy Resources of Australia Limited	(152)

Estia Health Limited

2,518

For the year ended 30 June 2020

Harvey Norman Holdings Limited	(4,240)
Healius Limited	694
Japara Healthcare Limited	(222)
Magellan Financial Group Limited	8,431
National Australia Bank Limited	(10,131)
Origin Energy Limited	(5,834)
Primary Health Care Limited	0
RIO Tinto Limited	(87)
Ramsay Health Care Limited	(5,749)
Santos Limited	(8,900)
Telstra Corporation Limited 6533	(47,987)
Westpac Banking Corporation	(64,663)
Woodside Petroleum Ltd	(9,775)
	(161,052)
Shares in Unlisted Private Companies (Australian)	
Paringa Medical Clinic Pty Ltd	0
	0
Total Unrealised Movement	(239,084)
Realised Movements in Market Value	
	2020 \$
Shares in Listed Companies (Australian)	
Australia And New Zealand Banking Group	(12,291)
Healius Limited	16
National Australia Bank Limited	(20,043)
Wellard Limited	0
	(32,318)
Shares in Unlisted Private Companies (Australian)	
Paringa Medical Clinic Pty Ltd	0
	0
Total Realised Movement	(32,318)

For the year ended 30 June 2020

anges in Market Values	(271,402)
te 12: Income Tax Expense	
The components of tax expense comprise	2020 \$
Current Tax	(3,535)
Income Tax Expense	(3,535)
The prima facie tax on benefits accrued before income tax is reconciled to the income tax as follows	5:
Prima facie tax payable on benefits accrued before income tax at 15%	(9,871)
Less: Tax effect of:	
Non Taxable Contributions	17,991
Realised Accounting Capital Gains	(4,848)
Add: Tax effect of:	
Decrease in MV of Investments	35,863
Franking Credits	2,853
TFN Credits	38
Income Tax on Taxable Income or Loss	15,740
Less credits:	
Franking Credits	19,020
TFN Credits	254
Current Tax or Refund	(3,534)

Note 13: Subsequent Event - COVID-19

The Coronavirus (Covid-19) pandemic is expected to cause material decline in the market value of the fund investments. The trustees are aware of the uncertainty surrounding the global markets during this time and the effects it will have on the value of the fund investments after the reporting date.

The Sun Superannuation Fund Compilation Report

We have compiled the accompanying special purpose financial statements of the The Sun Superannuation Fund which comprise the statement of financial position as at 30/06/2020 the operating statement for the year then ended, a summary of significant accounting policies and other explanatory notes. The specific purpose for which the special purpose financial statements have been prepared is set out in Note 1 to the financial statements.

The Responsibility of the Trustee(s)

The Trustee(s) of The Sun Superannuation Fund are solely responsible for the information contained in the special purpose financial statements, the reliability, accuracy and completeness of the information and for the determination that the financial reporting framework used is appropriate to meet their needs and for the purpose that the financial statements were prepared.

Our Responsibility

On the basis of information provided by the Trustee(s), we have compiled the accompanying special purpose financial statements in accordance with the financial reporting framework as described in Note 1 to the financial statements and APES 315: Compilation of Financial Information.

We have applied our expertise in accounting and financial reporting to compile these financial statements in accordance with the financial reporting framework described in Note 1 to the financial statements. We have complied with the relevant ethical requirements of APES 110: Code of Ethics for Professional Accountants.

Assurance Disclaimer

Since a compilation engagement is not an assurance engagement, we are not required to verify the reliability, accuracy or completeness of the information provided to us by management to compile these financial statements. Accordingly, we do not express an audit opinion or a review conclusion on these financial statements.

The special purpose financial statements were compiled exclusively for the benefit of the trustees who are responsible for the reliability, accuracy and completeness of the information used to compile them. We do not accept responsibility for the contents of the special purpose financial statements.

of

Signed:

Dated: / /

The Sun Superannuation Fund **Members Statement**

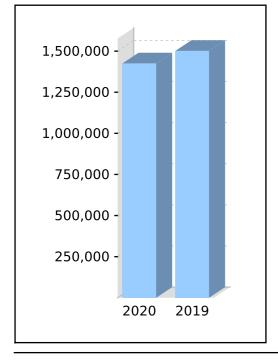
Qiyu Sun

66 Godfrey Tce Erindale, South Australia, 5066, Australia

Your Details

Your Details		Nominated Beneficiaries:	Dong Lian
Date of Birth :	Provided	Nomination Type:	N/A
Age:	56	Vested Benefits:	1,425,270
Tax File Number:	Provided	Total Death Benefit:	1,425,270
Date Joined Fund:	15/03/2002	Current Salary:	0
Service Period Start Date:	01/03/1993	Previous Salary:	0
Date Left Fund:		Disability Benefit:	0
Member Code:	SUNQIY00001A		
Account Start Date:	15/03/2002		
Account Phase:	Accumulation Phase		
Account Description:	Accumulation		

Your Balance		Your Detailed Account Summary		
Total Benefits	1,425,270		This Year	Last Year
Preservation Components		Opening balance at 01/07/2019	1,501,385	1,353,781
Preserved	1,419,010	Increases to Member account during the period		
Unrestricted Non Preserved	6,261	Employer Contributions	16,248	9,146
Restricted Non Preserved		Personal Contributions (Concessional)		15,800
<u>Tax Components</u> Tax Free Taxable	583,592 841,678	Personal Contributions (Non Concessional) Government Co-Contributions Other Contributions Proceeds of Insurance Policies Transfers In	25,000	9,200
		Not Earninga	(107 242)	100 000



Opening balance at 01/07/2019	This Year 1,501,385	Last Year 1,353,781
Increases to Member account during the period		
Employer Contributions	16,248	9,146
Personal Contributions (Concessional)		15,800
Personal Contributions (Non Concessional)	25,000	9,200
Government Co-Contributions		
Other Contributions		
Proceeds of Insurance Policies		
Transfers In		
Net Earnings	(107,342)	123,233
Internal Transfer In		
Decreases to Member account during the period		
Pensions Paid		
Contributions Tax	2,437	3,742
Income Tax	7,584	6,033
No TFN Excess Contributions Tax		
Excess Contributions Tax		
Refund Excess Contributions		
Division 293 Tax		
Insurance Policy Premiums Paid		
Management Fees		
Member Expenses		
Benefits Paid/Transfers Out		
Superannuation Surcharge Tax		
Internal Transfer Out		
Closing balance at 30/06/2020	1,425,270	1,501,385

The Sun Superannuation Fund **Members Statement**

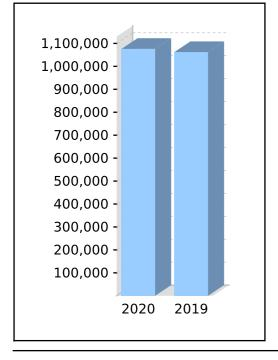
Dong Lian

66 Godfrey Tce Erindale, South Australia, 5066, Australia

Your Details

Your Details		Nominated Beneficiaries:
Date of Birth :	Provided	Nomination Type:
Age:	57	Vested Benefits:
Tax File Number:	Provided	Total Death Benefit:
Date Joined Fund:	01/07/2005	Current Salary:
Service Period Start Date:	01/07/2005	Previous Salary:
Date Left Fund:		Disability Benefit:
Member Code:	LIADON00001A	
Account Start Date:	01/07/2005	
Account Phase:	Accumulation Phase	
Account Description:	Accumulation	

Your Balance		Your Detailed Account Summary		
Total Benefits	1,076,152		This Year	Last Year
Preservation Components		Opening balance at 01/07/2019	1,062,306	944,576
Preserved	1,076,152	Increases to Member account during the period		
Unrestricted Non Preserved		Employer Contributions	1,781	4,606
Restricted Non Preserved		Personal Contributions (Concessional)		20,000
Tax Components		Personal Contributions (Non Concessional)	94,940	15,000
Tax Free	710,960	Government Co-Contributions		
Taxable	365,192	Other Contributions		
	000,102	Proceeds of Insurance Policies		
		Transfers In		
		Net Farnings	(77 157)	86 027



Increases to Member account during the period		
Employer Contributions	1,781	4,606
Personal Contributions (Concessional)		20,000
Personal Contributions (Non Concessional)	94,940	15,000
Government Co-Contributions		
Other Contributions		
Proceeds of Insurance Policies		
Transfers In		
Net Earnings	(77,157)	86,027
Internal Transfer In		
Decreases to Member account during the period		
Pensions Paid		
Contributions Tax	267	3,691
Income Tax	5,451	4,212
No TFN Excess Contributions Tax		
Excess Contributions Tax		
Refund Excess Contributions		
Division 293 Tax		
Insurance Policy Premiums Paid		
Management Fees		
Member Expenses		
Benefits Paid/Transfers Out		
Superannuation Surcharge Tax		
Internal Transfer Out		
Closing balance at 30/06/2020	1,076,152	1,062,306

Qiyu Sun N/A 1,076,152 1,076,152

0 0 0

The Sun Superannuation Fund Investment Summary Report

As at 30 June 2020

Investmer	t	Units	Market Price	Market Value	Average Cost	Accounting Cost	Unrealised Gain/(Loss)	Gain/ (Loss)%	Portfolio Weight%
Cash/Ban	k Accounts								
	Cash at Bank		9,068.900000	9,068.90	9,068.90	9,068.90			0.36 %
	E TRADE : 1082132		2,285.200000	2,285.20	2,285.20	2,285.20			0.09 %
				11,354.10		11,354.10			0.45 %
Real Estat	e Properties (Australian - N	on Residential)							
	A 20 Cameron Road Mount A Barker SA 5251	1.00	1,250,000.000000	1,250,000.00	1,343,202.30	1,343,202.30	(93,202.30)	(6.94) %	50.04 %
				1,250,000.00		1,343,202.30	(93,202.30)	(6.94) %	50.04 %
Shares in	Listed Companies (Australi	an)							
ARG.AX	Argo Investments Limited	10,000.00	7.190000	71,900.00	5.56	55,578.76	16,321.24	29.37 %	2.88 %
ANZ.AX	Australia And New Zealand Banking Group Limited	4,201.00	18.640000	78,306.64	22.12	92,908.14	(14,601.50)	(15.72) %	3.13 %
BHP.AX	BHP Group Limited	2,900.00	35.820000	103,878.00	30.59	88,713.49	15,164.51	17.09 %	4.16 %
BLD.AX	Boral Limited.	5,750.00	3.790000	21,792.50	5.40	31,029.01	(9,236.51)	(29.77) %	0.87 %
CBA.AX	Commonwealth Bank Of Australia 6533.	3,411.00	69.420000	236,791.62	73.12	249,423.15	(12,631.53)	(5.06) %	9.48 %
CSL.AX	CSL Limited	122.00	287.000000	35,014.00	89.54	10,924.31	24,089.69	220.51 %	1.40 %
CSR.AX	CSR Limited	7,756.00	3.680000	28,542.08	3.88	30,119.75	(1,577.67)	(5.24) %	1.14 %
CYB.AX	Cybg Plc	867.00	1.655000	1,434.88	4.01	3,476.67	(2,041.79)	(58.73) %	0.06 %
ERA.AX	Energy Resources of Australia Limited	3,800.00	0.155000	589.00	1.33	5,043.15	(4,454.15)	(88.32) %	0.02 %
EHE.AX	Estia Health Limited	10,000.00	1.535000	15,350.00	1.28	12,832.37	2,517.63	19.62 %	0.61 %
HVN.AX	Harvey Norman Holdings Limited	8,000.00	3.540000	28,320.00	3.68	29,474.58	(1,154.58)	(3.92) %	1.13 %
JHC.AX	Japara Healthcare Limited	20,000.00	0.490000	9,800.00	0.50	10,022.37	(222.37)	(2.22) %	0.39 %
MFG.AX	Magellan Financial Group Limited	325.00	58.010000	18,853.25	32.07	10,422.37	8,430.88	80.89 %	0.75 %
NAB.AX	National Australia Bank Limited	2,961.00	18.220000	53,949.42	26.68	79,002.82	(25,053.40)	(31.71) %	2.16 %
ORG.AX	Origin Energy Limited	4,160.00	5.840000	24,294.40	5.73	23,822.01	472.39	1.98 %	0.97 %
RHC.AX	Ramsay Health Care Limited	1,005.00	66.520000	66,852.60	59.81	60,113.75	6,738.85	11.21 %	2.68 %
RIO.AX	RIO Tinto Limited	15.00	97.960000	1,469.40	59.62	894.27	575.13	64.31 %	0.06 %

The Sun Superannuation Fund Investment Summary Report

As at 30 June 2020

Investmer	nt	Units	Market Price	Market Value	Average Cost	Accounting Cost	Unrealised Gain/(Loss)	Gain/ (Loss)%	Portfolio Weight%
STO.AX	Santos Limited	5,000.00	5.300000	26,500.00	3.00	15,017.60	11,482.40	76.46 %	1.06 %
TLS.AX	Telstra Corporation Limited 6533	66,649.00	3.130000	208,611.37	2.96	197,111.70	11,499.67	5.83 %	8.35 %
WBC.AX	Westpac Banking Corporation	9,129.00	17.950000	163,865.55	24.78	226,238.68	(62,373.13)	(27.57) %	6.56 %
WPL.AX	Woodside Petroleum Ltd	932.00	21.650000	20,177.80	32.14	29,952.53	(9,774.73)	(32.63) %	0.81 %
				1,216,292.51		1,262,121.48	(45,828.97)	(3.63) %	48.69 %
Shares in	Unlisted Private Companies	s (Australian)							
PARINGA	Paringa Medical Clinic Pty Ltd	5,999.00	3.370000	20,216.63	2.13	12,749.27	7,467.36	58.57 %	0.81 %
				20,216.63		12,749.27	7,467.36	58.57 %	0.81 %
				2,497,863.24		2,629,427.15	(131,563.91)	(5.00) %	100.00 %

Self-managed superannuation 2020 fund annual return

Who should complete this annual return?

Only self-managed superannuation funds (SMSFs) can complete this annual return. All other funds must complete the Fund income tax return 2020 (NAT 71287).

The Self-managed superannuation fund annual return instructions 2020 (NAT 71606) (the instructions) can assist you to complete this annual return.



To complete this annual return

■ Print clearly, using a BLACK pen only.



■ Place X in ALL applicable boxes.

Postal address for annual returns:

Australian Taxation Office GPO Box 9845 [insert the name and postcode of your capital city]

For example;

Australian Taxation Office **GPO Box 9845** SYDNEY NSW 2001

To assist processing, write the fund's TFN at

Section A: Fund information

1 Tax file number (TFN)

the top of pages 3, 5, 7 and 9. The ATO is authorised by law to request your TFN. You are not obliged to quote your TFN but not quoting it could increase the chance of delay or error in processing your annual return. See the Privacy note in the Declaration.

2 Name of self-managed superannuation fund (SMSF)

3 Australian business number (ABN) (if applicable)

4 **Current postal address**

Sub	urb/town			State/territory	Postcode
5	Annual return status Is this an amendment to the SMSF's 2020 return?	A No	Yes		
	Is this the first required return for a newly registered SMSF?	B No	Yes		

6 SMSF auditor Auditor's name Title: Mr Mrs Miss Ms Other Family name		
First given name Other given names		
SMSF Auditor Number Auditor's phone number		
Postal address		
Suburb/town	State/territory	Postcode
Date audit was completed A / / /		
Was Part A of the audit report qualified? B No Yes		
Was Part B of the audit report qualified? C No Yes		
If Part B of the audit report was qualified, have the reported issues been rectified? D No Yes		

7 Electronic funds transfer (EFT)

We need your self-managed super fund's financial institution details to pay any super payments and tax refunds owing to you.

A Fund's financial institution account details

This account is used for super contributions and rollovers. Do not provide a tax agent account here. Fund BSB number Fund account number

Fund account name

I would like my tax refunds made to this account. Go to C.

B Financial institution account details for tax refunds

This account is used for tax refunds. You can provide a tax agent account here. BSB number Account number Account name

C Electronic service address alias

Provide the electronic service address alias (ESA) issued by your SMSF messaging provider. (For example, SMSFdataESAAlias). See instructions for more information.

8	Status	s of SMSF	Australian superannuation fu	ind A No	Yes	Fund benefit structure B	Code		
			e fund trust deed allow acceptance vernment's Super Co-contribution a Low Income Super Amoun	ind CNC	Yes				
9	Was t No		bund up during the income year If yes, provide the date on which the fund was wound up	ear? Month	Year	Have all tax lodgment and payment obligations been met? No	Yes		
10		•		mo atroom	honofita to or	e or more members in the income yea			
	-		exemption for current pension incc pt current pension income at Label		ust pay at leas	st the minimum benefit payment under	the law.		
	No	Go to Sec	tion B: Income.						
	Yes	Exempt c	urrent pension income amount	\$					
		Which me	thod did you use to calculate your	exempt cur	rent pension i	ncome?			
			Segregated assets method B						
	Unsegregated assets method C) Was an actuarial certificate obtained? D Yes								
	Did the	fund have a	ny other income that was assessab	le?					
	E Yes	Go to	Section B: Income.						
	No		sing 'No' means that you do not ha Section C: Deductions and non-de			e, including no-TFN quoted contributic ot complete Section B: Income.)	ins.		
	-		tled to claim any tax offsets, you ca ion D: Income tax calculation staten						

Section B: Income

Do not complete this section if all superannuation interests in the SMSF were supporting superannuation income streams in the retirement phase for the entire year, there was no other income that was assessable, and you have not realised a deferred notional gain. If you are entitled to claim any tax offsets, you can record these at Section D: Income tax calculation statement.

notional gain. If you are entitled to cla	im any t	ax offsets	s, you can	record	d these at Section D: Income tax calculation statement.
11 Income Did you have a capital gains t (CGT) event during the yea		No	Yes	\$10 201	e total capital loss or total capital gain is greater than 0,000 or you elected to use the transitional CGT relief in 7 and the deferred notional gain has been realised, nplete and attach a <i>Capital gains tax (CGT) schedule</i> 2020
Have you applied exemption or rollove	an M er? M	No	Yes		
		Net	capital gai	n A	\$
Gross rent and oth	ner leasir	ng and hi	iring incom	е В	\$
		G	ross interes	st C	\$
F	orestry r		l investmer eme incom		\$
Gross foreign income					Loss
D1 \$		Net for	eign incom	e D	\$
Australian franking credits fro	om a Ne	w Zealar	nd compar	y E	\$
			ansfers fror oreign func		\$
			nents wher I not quote		\$
Calculation of assessable contribution Assessable employer contribution			s distributio partnership		\$
R1 \$		*Unfrank	ked dividen amour		\$
plus Assessable personal contribution R2 \$	ns	*Frank	ked dividen amour	d K	\$
<i>plus **</i> No-TFN-quoted contributions R3 \$	6	*Divide	end frankin cred	g I	\$
(an amount must be included even if it less Transfer of liability to life insurance	,		*Gross tru: distributior		
company or PST		cc	Assessabl ontribution (R1 plus R us R3 less R	s R	\$
Calculation of non-arm's length inc *Net non-arm's length private company di U1 \$		*0	ther incom	e S	\$
plus *Net non-arm's length trust distribu	tions	due to d	able incom changed ta atus of fun	×Т	\$
<i>plus</i> *Net other non-arm's length incor U3 \$	me	len (subject to	t non-arm gth incom 45% tax rat s U2 plus U 3	U	\$
#This is a mandatory label.	(SS INCOM abels A to I		Loss
*If an amount is entered at this label,			sion incom		\$
check the instructions to ensure the correct tax treatment has		SESSAB 1E (W less			Loss
been applied.			/		

Sensitive (when completed)

Section C: Deductions and non-deductible expenses

12 Deductions and non-deductible expenses

Under 'Deductions' list all expenses and allowances you are entitled to claim a deduction for. Under 'Non-deductible expenses', list all other expenses or normally allowable deductions that you cannot claim as a deduction (for example, all expenses related to exempt current pension income should be recorded in the 'Non-deductible expenses' column).

	DEDUCTIONS	NON-DEDUCTIBLE EXPENSES
Interest expenses within Australia	A1 \$	A2 \$
Interest expenses overseas	ЫŞ	B2 \$
Capital works expenditure	D1 \$	D2 \$
Decline in value of depreciating assets		E2 \$
Insurance premiums – members	F1 \$	F2 \$
SMSF auditor fee	H1 \$	H2 \$
Investment expenses	l1 \$	12 \$
Management and administration expenses		J2 \$
Forestry managed investment scheme expense	U1 \$	U2 \$
Other amounts	L1 \$	L2 \$
Tax losses deducted	M1 \$	

	TOTAL DEDUCTIONS		TOTAL NON-DEDUCTIBLE EXPENSES
	N \$		Y \$
	(Total A1 to M1)		(Total A2 to L2)
	#TAXABLE INCOME OR LOSS	Loss	TOTAL SMSF EXPENSES
	O \$		Z \$
[#] This is a mandatory label.	(TOTAL ASSESSABLE INCOME less TOTAL DEDUCTIONS)		(N plus Y)

Section D: Income tax calculation statement

#Important:

Section B label **R3**, Section C label **O** and Section D labels **A,T1**, **J**, **T5** and **I** are mandatory. If you leave these labels blank, you will have specified a zero amount.



		(H1 plus H2 plus H3 plus H5 plus H6 plus H8)	
H8 \$	5	H\$	
	Credit for foreign resident capital gains withholding amounts	Eligible credits	
H6 \$			
	Credit for interest on no-TFN tax offset		
H5 \$	5		
	Credit for TFN amounts withheld from payments from closely held trusts		
Н3\$	5		
	Credit for tax withheld – where ABN or TFN not quoted (non-individual)		
H2\$	5		
	Credit for tax withheld – foreign resident withholding (excluding capital gains)		
H1\$	5		
	Credit for interest on early payments – amount of interest		



Section E: Losses

14 Losses

If total loss is greater than \$100,000, complete and attach a Losses schedule 2020. Tax losses carried forward U \$

Net capital losses carried forward to later income years

Section F: Member information

MEMBER 1

Title: Mr Mrs Miss Ms Other

Family name

First given name

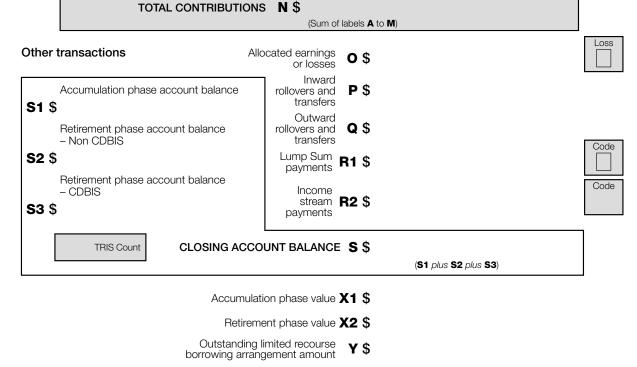
Other given names

Date of birth

Member's TFN

See the Privacy note in the Declaration.

OPENING ACCOUNT BALANCE \$ Contributions Proceeds from primary residence disposal Refer to instructions for completing these labels. н \$ Employer contributions Receipt date Day Month Yea A \$ H1 ABN of principal employer Assessable foreign superannuation fund amount A1 L \$ Personal contributions Non-assessable foreign superannuation fund amount **B** \$ J S CGT small business retirement exemption Transfer from reserve: assessable amount С Κ \$ CGT small business 15-year exemption amount Transfer from reserve: non-assessable amount D \$ Personal injury election Contributions from non-complying funds and previously non-complying funds Е \$ Т Spouse and child contributions Any other contributions (including Super Co-contributions and Low Income Super Amounts) F \$ Other third party contributions G \$ Μ \$



Sensitive (when completed)

MEMBER 2

Title: Mr Other Mrs Miss Ms Family name

First given name

Other given names

Member's TFN See the Privacy note in the Declaration.

Date of birth

Refer to instructions	for completing these labels.	Proceeds from primary residence disposal						
Employer contribut	ions	De e ciet elete						
A \$		Receipt date Day Month Year						
ABN of principal er	nplover	Assessable foreign superannuation fund amount						
A1								
Personal contributi	ons	 Ψ Non-assessable foreign superannuation fund amoun 						
B \$		J						
*	s retirement exemption	Transfer from reserve: assessable amount						
C \$		K \$						
CGT small busines	s 15-year exemption amount	Transfer from reserve: non-assessable amount						
D \$		L S						
Personal injury elec	tion	Contributions from non-complying funds						
Е\$		and previously non-complying funds						
Spouse and child o	contributions	Т\$						
F \$		Any other contributions						
Other third party co	ontributions	(including Super Co-contributions and Low Income Super Amounts)						
G \$		M \$						

	TOTAL CONTRIBUTIONS N						
		(Sum of labels A to M)					
Other t	ransactions A	Allocated earnings or losses O \$	Loss				
S1 \$	Accumulation phase account balance	Inward rollovers and P \$ transfers					
	Retirement phase account balance – Non CDBIS	Outward rollovers and Q \$ transfers	Code				
S2 \$		Lump Sum payments R1 \$	Code				
	Retirement phase account balance – CDBIS	Income stream R2 \$ payments	Code				
	TRIS Count CLOSING ACC	COUNT BALANCE S \$]				
		(S1 <i>plus</i> S2 <i>plus</i> S3)					
Accumulation phase value X1 \$							
Retirement phase value X2 \$							
	Outstanding borrowing arra	g limited recourse angement amount Y \$					

Sensitive (when completed)

5a A	Australian managed investments	Listed trusts	A	\$ ۱
		Unlisted trusts	B	3 \$
		Insurance policy	С	: \$
	Oth	er managed investments		
15b /	Australian direct investments	Cash and term deposits	E	\$
	Limited recourse borrowing arrangements Australian residential real property	Debt securities	F	= \$
	J1 \$	Loans	G	\$
	Australian non-residential real property J2	Listed shares	Η	\$
	Οverseas real property	Unlisted shares	I	I \$
	J3 \$			
	Australian shares	Limited recourse		
	J4 \$	borrowing arrangements	s •	J \$
	Overseas shares	Non-residential		۲ ۴
	J5 \$	real property		ζ\$
	Other	Residential real property	L	- \$
	J6 \$	Collectables and personal use assets	M	1\$
	Property count J7	Other assets		
15c (Other investments	Crypto-Currency	N	I \$
5d 0	Overseas direct investments	Overseas shares	P	> \$
	Overseas non	-residential real property	G	\$
	Overseas	s residential real property	R	R \$
	Overseas managed investment			
		Other overseas assets	T	۲\$
	TOTAL AUSTRALIAN ANI (Sum of label		U	J \$

15e In-house assets

Did the fund have a loan to, lease to or investment in, related parties (known as in-house assets) at the end of the income year?

Yes

\$

15f	Limited recourse borrowing arrangements If the fund had an LRBA were the LRBA borrowings from a licensed financial institution?	A	No	١	/es			
	Did the members or related parties of the fund use personal guarantees or other security for the LRBA?	В	No	١	/es			
16	LIABILITIES							
	Borrowings for limited recourse borrowing arrangements							
	V1 \$							
	Permissible temporary borrowings							
	V2 \$							
	Other borrowings							
	V3 \$			Borrow	wings	V	\$	
	Total member clos (total of all CLOSING ACCOUNT BALANCE s fi					w	\$	
			Rese	rve acco	ounts	X	\$	
			0)ther liab	oilities	Y	\$	
			τοτα	L LIABI	ILITIES	Z	\$	

Section I: Taxation of financial arrangements

17 Taxation of financial arrangements (TOFA)



Total TOFA losses | \$

Section J: Other information

Family trust election status

If the trust or fund has made, or is making, a family trust election, write the four-digit **income year specified** of the election (for example, for the 2019-20 income year, write **2020**). If revoking or varying a family trust election, print **R** for revoke or print **V** for variation, and complete and attach the *Family trust election, revocation or variation 2020*. **B**Interposed entity election status
If the trust or fund has an existing election, write the earliest income year specified. If the trust or fund is making one or more elections this year, write the earliest income year being specified and complete an *Interposed entity election or revocation 2020* for each election.
If revoking an interposed entity election, print **R**, and complete and attach the *Interposed entity election or revocation 2020*.

Section K: Declarations

Penalties may be imposed for false or misleading information in addition to penalties relating to any tax shortfalls.

Important

Before making this declaration check to ensure that all income has been disclosed and the annual return, all attached schedules and any additional documents are true and correct in every detail. If you leave labels blank, you will have specified a zero amount or the label was not applicable to you. If you are in doubt about any aspect of the annual return, place all the facts before the ATO. **Privacy**

The ATO is authorised by the Taxation Administration Act 1953 to request the provision of tax file numbers (TFNs). We will use the TFN to identify the entity in our records. It is not an offence not to provide the TFN. However if you do not provide the TFN, the processing of this form may be delayed.

Taxation law authorises the ATO to collect information and disclose it to other government agencies. For information about your privacy go to **ato.gov.au/privacy**

TRUSTEE'S OR DIRECTOR'S DECLARATION:

I declare that, the current trustees and directors have authorised this annual return and it is documented as such in the SMSF's records. I have received a copy of the audit report and are aware of any matters raised therein. The information on this annual return, including any attached schedules and additional documentation is true and correct.

Authorised trustee's, director's or public officer's signature					
	Date	Day	Month	/	Year
Preferred trustee or director contact details:					
Title: Mr Mrs Miss Ms Other Family name					
First given name Other given names					
Phone number Email address					
Non-individual trustee name (if applicable)					
ABN of non-individual trustee					
Time taken to prepare and complete this annual return	n H	rs			
The Commissioner of Taxation, as Registrar of the Australian Business Register, m provide on this annual return to maintain the integrity of the register. For further info	nay use the ABN prmation, refer to	l and bu the ins	usiness d structions	etails wł ;.	nich you
TAX AGENT'S DECLARATION: I declare that the Self-managed superannuation fund annual return 2020 has been p provided by the trustees, that the trustees have given me a declaration stating that is and correct, and that the trustees have authorised me to lodge this annual return.					ท
Tax agent's signature					
	Date	Day	Month	/	Year
Tax agent's contact details					
Title: Mr Mrs Miss Ms Other Family name					
First given name Other given names					
Tax agent's practice					
Tax agent's phone number Reference number	-	Tax age	ent numb	er	