### Table of Contents

**Contributions Report** SuperStream Contributions Trial Balance **Operating Statement** Statement of Financial Position Notes to the Financials 1 Notes to the Financials 2 Capital Gains Tax Schedule Member Account Balances Market Values Investment Summary **Registry Reconciliation** Investment Income Comparison Accrued Capital Gains Realised Capital Gains Audit Trail General Ledger Tax Reconciliation Notes to the Tax Reconciliation - Trust Distributions - Assessable Amounts Notes to the Tax Reconciliation - Trust Distributions - Non-Assessable Amounts Notes to the Tax Reconciliation - Revenue Summary Notes to the Tax Reconciliation - Exempt Pension Income / Deduction Notes to the Tax Reconciliation - Other Deductions Notes to the Tax Reconciliation - Capital Gains Revenue Notes to the Tax Reconciliation - Foreign Tax Offset Notes to the Tax Reconciliation - Non-Trust Income - Non-Assessable Amounts Notes to the Tax Reconciliation - Foreign Income Notes to the Tax Reconciliation - Non-Trust Income - Assessable Amounts Market Value Movements Self-Managed Superannuation Return Electronic Lodgement Declaration

### **Contributions Report**

As at 30 June 2023

### MEMBER

### Mr Michele Stefano Iacono

### AGE:

58 (at 30/06/2023)

### DATE OF BIRTH:

23 May 1965

STATUS:

Member may be eligible for the bring-forward rule, certain conditions apply.

### **Contribution Summary**

	Note	2023	2022	2021
Concessional Cap	1,6			
- General		27,500.00	27,500.00	25,000.00
- Unused Carried Forward		58,280.37	42,167.59	27,774.34
- Maximum		27,500.00	27,500.00	25,000.00
Concessional Claimed (Member)		27,500.00	11,387.22	10,606.75
Concessional Claimed (Linked)		-	-	-
Concessional Claimed (External)		-	-	-
Allowable to 30/06/2023		-	16,112.78	14,393.25
Non-Concessional Cap	1	330,000.00	330,000.00	300,000.00
Concessional Excess		-	-	-
Non-Concessional Claimed (Member)		219.07	-	-
Non-Concessional Claimed (Linked)		-	-	-
Non-Concessional Claimed (External)		-	-	-
Allowable to 30/06/2023		329,780.93	330,000.00	300,000.00
Non-Concessional Excess		-	-	-
Total Super Balance	8	981,811.03	875,356.55	886,673.89
Previous Year Non-Concessional - Trigger Year Activ	ated	2022		0.00
		2021		0.00

### Notes

1. These figures should not be relied upon without confirming prior year contributions. Your Non-Concessional Contributions and bring forward entitlement may be reduced if you have balances in other Superannuation Funds

6.If the Total Super Balance at 30/06 prior is equal to or greater than the general transfer balance cap your Non-Concessional Cap for this income year is zero

8. If the Total Super Balance at 30/06 prior is less than \$500,000 unused concessional contributions in previous years may be brought forward commencing 1/7/2018. The Total Super Balance does not include any balances in other Superannuation Funds

### **Contributions Report**

As at 30 June 2023

MEMBER		AGE:
Mrs Tina Iacono		54 (at 30/06/2023)
DATE OF BIRTH:	STATUS:	
01 Oct 1968	Member may be eligible for the bring-forward rule	e, certain conditions apply.

### **Contribution Summary**

	Note	2023	2022	2021
Concessional Cap	1,6			
- General		27,500.00	27,500.00	25,000.00
- Unused Carried Forward		27,500.00	75,000.00	50,000.00
- Maximum		55,000.00	102,500.00	75,000.00
Concessional Claimed (Member)		-	75,000.00	-
Concessional Claimed (Linked)		-	-	-
Concessional Claimed (External)		-	-	-
Allowable to 30/06/2023		55,000.00	27,500.00	75,000.00
Non-Concessional Cap	1	330,000.00	330,000.00	300,000.00
Concessional Excess		-	-	-
Non-Concessional Claimed (Member)		-	-	-
Non-Concessional Claimed (Linked)		-	-	-
Non-Concessional Claimed (External)		-	-	-
Allowable to 30/06/2023		330,000.00	330,000.00	300,000.00
Non-Concessional Excess		-	-	-
Total Super Balance	8	237,305.41	216,944.95	156,902.76
Previous Year Non-Concessional - Trigger Yea	r Activated	2022		0.00
		2021		0.00

### Notes

1. These figures should not be relied upon without confirming prior year contributions. Your Non-Concessional Contributions and bring forward entitlement may be reduced if you have balances in other Superannuation Funds

6.If the Total Super Balance at 30/06 prior is equal to or greater than the general transfer balance cap your Non-Concessional Cap for this income year is zero

8. If the Total Super Balance at 30/06 prior is less than \$500,000 unused concessional contributions in previous years may be brought forward commencing 1/7/2018. The Total Super Balance does not include any balances in other Superannuation Funds

### SuperStream Contributions

As at 30 June 2023

### MEMBER Michele Stefano Iacono

<b>Contribution Su</b>	mmary		
Contribution Typ	De	Amount	
SGC Amount		\$ 12,419.31	
TOTAL		\$ 12,419.31	
Contribution Tra	ansactions		
Employer:	INNER WEST COUNCIL		

Clearing House:	SuperChoice Serv	rices Pty Ltd	
Payment Date	SGC	Total	Payment Reference
29/07/2022	1,157.55	1,157.55	PC280722-194756067
09/09/2022	1,173.10	1,173.10	PC080922-177953053
06/10/2022	938.48	938.48	PC041022-135599458
31/10/2022	938.48	938.48	PC281022-118768419
05/12/2022	1,173.10	1,173.10	PC021222-103167497
29/12/2022	938.48	938.48	PC281222-194172425
02/02/2023	938.48	938.48	PC300123-100525563
27/02/2023	938.48	938.48	PC240223-116601043
03/04/2023	1,173.10	1,173.10	PC310323-158062334
04/05/2023	938.48	938.48	PC020523-193704233
29/05/2023	938.48	938.48	PC260523-150762520
30/06/2023	1,173.10	1,173.10	PC290623-131209419
	12,419.31	12,419.31	

Employer
----------

**Total** \$ 12,419.31

As at 30 June 2023

		:	2023	2	2022
Account Number	Account Units Description	Debit \$	Credit \$	Debit \$	Credit \$
125	Accumulation Member Balance				
125 00001 125 00002	lacono, Michele Stefano lacono, Tina		875,356.54 216,944.95		886,673.89 156,902.76
205	Australian Listed Shares				
205 0176	ARGO Investments	-		8,650.40	
205 0576	Morphiceef Ordinary Fully Paid 78,625.0000	79,411.25		78,625.00	
205 0660	Commonwealth Bank.				
205 1462 205 15	500.0000 MSL Solutions Limited Future Generation Global Investment Company Limited	50,135.00 - -		45,190.00 25,505.90 54,673.90	
205 1589	Mineral Resources. 227.0000	16,214.61		_	
205 2	L1 CAPITAL LONG SHORT - RETAIL 18,440.0000	51,816.40		27,714.56	
205 2243 205 2372	Uniti Group Limited Tribeca Global Natural Resources Limited	-		29,465.88 22,666.44	
205 2490	MA Financial Group Limited 5,000.0000	25,400.00			
205 2630	Qualitas Limited 8,149.0000	21,920.81		12,712.44	
205 2667	Bennelong Funds Management Ltd (BAEP) Australian Equities Fund 6,476.6839	15,084.84		15,195.60	
205 2668	Polynovo Ordinary Fully Paid	-		13,826.42	
205 2672	Regal Asian Investments Limited 14,563.0000	30,436.67		_	
205 2711	Nickel Industries Limited 17,679.0000	15,645.91		-	
207	Australian Listed Unit Trust				
207 00000	Bronte Capital Amalthea Fund 49.6430	124,527.29		109,884.51	
207 00001	MA Real Asset Opportunities Fund - Class A				
207 00008	20,200.0000 Digital Asset Fund	15,434.82 -		26,058.00 30,500.00	
207 0116	Kkr Credit Income Fund 39,848.0000	76,508.16		72,523.36	
207 200	Betahybrid Trading Managed Units Fully Paid				
	3,085.0000	30,911.70		30,603.20	

As at 30 June 2023

			2023	2	022
Account Number	Account Units Description	Debit \$	Credit \$	Debit \$	Credit \$
208	Unit Trusts (Unlisted)				
208 00000	LP Brookhaven Village Fund 100,000.0000	104,000.00		108,500.00	
208 10003	Harvest Lane Asset Management Abs Ret 15,645.7796	22,326.53		19,618.24	
208 10004	Bombora Special Investments Growth 13,455.3283	23,371.91		24,210.17	
208 10005	L1 Capital Catalyst Founders 26,652.4500	32,555.97		29,589.55	
208 10006	MA Sustainable Future 50,000.0000	50,500.00		-	
208 8297 208 8309	Moelis Australia Secured Loan Series A 50,000.0000 MA Credit Opportunities Fund	50,000.00		50,000.00 51,165.00	
208 8311	1851 Emerging Companies 33,962.7768	44,606.71		40,456.46	
227	Overseas Listed Shares				
227 00009	Zoetis Cl A 125.0000	32,321.75		31,230.01	
227 0139	Alibaba Group Holding Ltd. Sponsored ADR				
	80.0000	10,012.00		13,201.34	
227 0182	Lastminute.com NV 865.0000	41,065.88		40,269.30	
242	Cryptocurrency				
242 0008	FTX Token 3,202.080000000	-		-	
<b>290</b> 290 0001 290 0007	<b>Cash at Bank</b> Macquarie Bank Bell Potter	38,839.72 449.40		86,746.24 207.30	
290 0008	Macquarie Accellerator	202,215.23		-	
<b>310</b> 310 0002	Accrued Income Accrued Income	9,907.39		9,933.62	
450	Provisions for Tax - Fund				
450 0006 450 0009	Provision for Deferred Tax (Fund) Provision for Income Tax (Fund)		4,767.11 (13,049.59)		734.38 14,924.97
500	Sundry Creditors				
500 0001	Tax Instalment After 30.6		4,786.00		962.00
<b>601</b> 601 0010	<b>Term Deposits</b> MYSTATE Bank		423.84		-

As at 30 June 2023

		2023	2022
Account Number	Account Units Description	Debit Credit \$ \$	Debit Credit \$ \$
605	Australian Listed Shares		
605 0176	ARGO Investments - Dividends	167.11	294.90
605 0576	Morphiceef Ordinary Fully Paid	4,717.52	6,683.14
605 0660	Commonwealth Bank Dividends	2,100.00	1,875.00
605 15	Future Generation Global Investment Company Limited	1,796.80	3,080.22
605 2	L1 CAPITAL LONG SHORT - RETAIL	1,028.47	942.11
605 2243	Uniti Group Limited	628.85	-
605 2372	Tribeca Global Natural Resources Limited	1,388.88	-
605 2490	MA Financial Group Limited	-	182.05
605 2630	Qualitas Limited	488.94	-
605 2667	Bennelong Funds Management Ltd (BAEP) Australian Equities Fund	274.62	661.14
605 2672	Regal Asian Investments Limited	728.15	-
607	Australian Listed Unit Trust		
607 00000	Bronte Capital Amalthea Fund	1,000.14	-
607 00001	MA Real Asset Opportunities Fund - Class A	15,200.50	1,125.14
607 00008	Digital Asset Fund	-	5,568.75
607 0116	Kkr Credit Income Fund	5,230.00	4,623.00
607 200	Betahybrid Trading Managed Units Fully Paid	1,374.39	1,147.55
608	Unit Trusts (Unlisted)		
608 00000	LP Brookhaven Village Fund	4,500.00	424.29
608 10003	Harvest Lane Asset Management Abs Ret	2,008.73	-
608 10005	L1 Capital Catalyst Founders	1,694.45	689.38
608 10006	MA Sustainable Future	4,420.00	-
608 8297	Moelis Australia Secured Loan Series A	4,082.57	3,073.38
608 8309	MA Credit Opportunities Fund	300.32	2,656.60
608 8311	1851 Emerging Companies	774.37	1,193.60
627	Overseas Listed Shares		
627 00009	Zoetis Cl A	242.10	169.25
027 00000		242.10	109.25
690	Cash at Bank	242.10	105.25
		2,124.36	121.68
<b>690</b> 690 0001	Cash at Bank		
<b>690</b> 690 0001 690 0008	<b>Cash at Bank</b> Macquarie Bank	2,124.36	
690 690 0001 690 0008 700	Cash at Bank Macquarie Bank Macquarie Accellerator Member Non-Concessional	2,124.36	
<b>690</b> 690 0001 690 0008 <b>700</b> 700 00001	Cash at Bank Macquarie Bank Macquarie Accellerator Member Non-Concessional Contributions	2,124.36 2,215.23	
<b>690</b> 690 0001 690 0008 <b>700</b> 700 00001 <b>702</b>	Cash at Bank Macquarie Bank Macquarie Accellerator Member Non-Concessional Contributions Iacono, Michele Stefano	2,124.36 2,215.23	
690	Cash at BankMacquarie BankMacquarie AccelleratorMember Non-ConcessionalContributionsIacono, Michele StefanoEmployer Concessional Contributions	2,124.36 2,215.23 219.07	- 121.68
<b>690</b> 690 0001 690 0008 <b>700</b> 700 00001 <b>702</b> 702 00001	Cash at BankMacquarie BankMacquarie AccelleratorMember Non-Concessional ContributionsIacono, Michele StefanoEmployer Concessional ContributionsIacono, Michele StefanoSelf-Employed Concessional	2,124.36 2,215.23 219.07	- 121.68

As at 30 June 2023

			2023		2022
Account Number	Account Units Description	Debit \$	Credit \$	Debit \$	Credit \$
780	Market Movement Non-Realised				
780 0009	Market Movement Non-Realised - Overseas Assets		-		3.75
780 0012	Market Movement Non-Realised - Overseas Shares		(1,301.02)		(27,100.31)
780 0015	Market Movement Non-Realised - Shares - Listed		23,832.80		(59,173.28)
780 0016	Market Movement Non-Realised - Shares - Unlisted		(4,500.00)		8,500.00
780 0017	Market Movement Non-Realised - Trusts - Non-Public & Non-PST		9,486.70		(11,374.11)
780 0018	Market Movement Non-Realised - Trusts - Unit		8,697.93		6,019.18
780 0024	Market Movement Non-Realised - Crypto Currency		(3,202.08)		-
785	Market Movement Realised				
785 0012	Market Movement Realised - Overseas Shares		-		2,298.30
785 0015	Market Movement Realised - Shares - Listed		38,187.23		20,807.74
785 0017	Market Movement Realised - Trusts - Non- Public & Non-PST		240.00		-
785 0018	Market Movement Realised - Trusts - Unit		(5,799.10)		7,264.46
786	ATO Interest		-		0.73
801	Fund Administration Expenses				
801 0001 801 0005	Accountancy Fees Audit Fees	2,890.00 440.00		2,890.00 385.00	
802	Investment Expenses				
802 0008 802 0011	Investment Advisor Fee Investment Management Fees	11,183.76 497.03		11,183.76	
825	Fund Lodgement Expenses				
825 0003 825 0005	ASIC Annual Return Fee ATO Annual Return Fee - Supervisory levy	59.00 259.00		56.00 259.00	
860	Fund Tax Expenses				
860 0004	Income Tax Expense	6,095.41		18,771.97	
860 0008	Tax Accrued During Period (Deferred Tax)	4,032.73		(14,125.70)	
	Assumed Growth	-			0.01
		1,241,076.88	1,241,076.88	1,128,342.87	1,128,342.87

### WARNING: This report didn't balance. The discrepancy has been put into the Assumed Growth A/C

For help click <u>here</u>

### **Operating Statement**

For the year ended 30 June 2023

	Note	2023 \$	2022 \$
REVENUE			
Investment Revenue			
Australian Listed Shares	3	13,319.34	13,718.56
Australian Listed Unit Trust	4	22,805.03	12,464.44
Unit Trusts (Unlisted)	5	17,780.44	8,037.25
Overseas Listed Shares	6	242.10	169.25
		54,146.91	34,389.50
Contribution Revenue			
Member Non-Concessional Contributions		219.07	-
Employer Concessional Contributions		12,419.31	11,387.22
Self-Employed Concessional Contributions		15,080.69	75,000.00
		27,719.07	86,387.22
Other Revenue			
Term Deposits	2	423.84	-
Cash at Bank	7	4,339.59	121.68
Market Movement Non-Realised	8	33,014.33	(83,124.77)
Market Movement Realised	9	32,628.13	30,370.50
ATO Interest		-	0.73
		70,405.89	(52,631.86)
Total Revenue	_	152,271.87	68,144.86
EXPENSES			
General Expense			
Fund Administration Expenses	10	3,330.00	3,275.00
Investment Expenses	11	11,680.79	11,183.76
Fund Lodgement Expenses	12	318.00	315.00
	_	15,328.79	14,773.76
BENEFITS ACCRUED AS A RESULT OF OPERATIONS BEFORE INCOME TAX	_	136,943.08	53,371.10
Tax Expense			
Fund Tax Expenses	13	10,128.14	4,646.27
		10,128.14	4,646.27
BENEFITS ACCRUED AS A RESULT			
OF OPERATIONS	=	126,814.94	48,724.83

This Statement is to be read in conjunction with the notes to the Financial Statements

### Statement of Financial Position

As at 30 June 2023

	Note	2023 \$	2022 \$
		\$	¢
INVESTMENTS			
Australian Listed Shares	14	306,065.49	334,226.54
Australian Listed Unit Trust	15	247,381.97	269,569.07
Unit Trusts (Unlisted)	16	327,361.12	323,539.42
Overseas Listed Shares	17	83,399.63	84,700.65
	-	964,208.21	1,012,035.68
OTHER ASSETS			
Cash at Bank	18	241,504.35	86,953.54
Accrued Income	19	9,907.39	9,933.62
		251,411.74	96,887.16
TOTAL ASSETS		1,215,619.95	1,108,922.84
LIABILITIES	-		
Provisions for Tax - Fund	20	(8,282.48)	15,659.35
Sundry Creditors	21	4,786.00	962.00
	-	(3,496.48)	16,621.35
TOTAL LIABILITIES	-	(3,496.48)	16,621.35
NET ASSETS AVAILABLE TO PAY BENEFITS		1,219,116.43	1,092,301.49
REPRESENTED BY: LIABILITY FOR MEMBERS' BENEFITS	=		
Allocated to Members' Accounts	22	1,219,116.44	1,092,301.50
	-		

This Statement is to be read in conjunction with the notes to the Financial Statements

For the year ended 30 June 2023

### **Note 1:** Summary of Significant Accounting Policies

The trustees have prepared the financial statements on the basis that the superannuation fund is a non-reporting entity because there are no users dependent on general purpose financial statements.

The financial statements are therefore special purpose financial statements that have been prepared in order to meet the requirements of the Trust Deed and the needs of members.

The financial statements have also been prepared on an accruals basis and are based on historical costs, except for investments and financial liabilities, which have been measured at net market values.

The following significant accounting policies, which are consistent with the policies applied in the previous period unless otherwise stated, have been adopted in the preparation of the financial statements.

a. Measurement of Investments

The Fund initially recognises:

i. an investment when it controls the future economic benefits expected to flow from the asset. For financial assets, the trade date is considered the date on which control of the future economic benefits attributable to the asset passes to the Fund; and

ii. a financial liability on the date it becomes a party to the contractual provisions of the instrument.

Investments of the Fund have been measured at their net market values, which is the amount that could be expected to be received from disposal of the investment in an orderly market after deducting costs expected to be incurred in realising the proceeds from disposal.

Net market values have been determined as follows:

i. shares and other securities listed on the Australian Securities Exchange by reference to the relevant market quotations at the end of the reporting period;

ii. units in managed funds by reference to the unit redemption price at the end of the reporting period;

iii. fixed interest securities by reference to the redemption price at the end of the reporting period; and

iv. investment properties at trustees assessment of their realisable value.

Remeasurement changes in the net market values of investments are recognised in the operating statement in the periods in which they occur.

Current assets, such as interest and distributions receivable, which are expected to be recovered within twelve months after the reporting period, are carried at the fair value of amounts due to be received.

Financial liabilities, such as trade creditors and other payables, are measured at the gross value of the outstanding balance at the reporting date. The trustees have determined that the gross values of the Funds financial liabilities are equivalent to their net market values. Any remeasurement changes in the gross values of non-current financial liabilities (including liabilities for members accrued benefits) are recognised in the operating statement in the periods in which they occur.

b. Cash and Cash Equivalents

Cash and cash equivalents include cash on hand and at call, deposits with banks and short-term, highly liquid investments that are readily convertible to cash and are subject to an insignificant risk of change in value.

c. Revenue

### For the year ended 30 June 2023

Revenue is recognised at the fair value of the consideration received or receivable.

### Interest revenue

Interest revenue is recognised as it accrues using the effective interest method, which for floating rate financial assets is the rate inherent in the instrument.

Interest revenue includes the amortisation of any discount or premium, transactions costs and any other differences between the initial carrying amount of the interest-bearing instrument to which it relates and the amount of the interest-bearing instrument at maturity calculated on an effective interest basis.

### Dividend revenue

Revenue from dividends is recognised on the date the shares are quoted ex-dividend and, if not received at the end of the reporting period, is reflected in the statement of financial position as a receivable at net market value.

### Distribution revenue

Distributions from trusts are recognised as at the date the unit value is quoted ex-distributions and if not received at the end of the reporting period, are reflected in the statement of financial position as a receivable at net market value.

### Remeasurement changes in net market values

Remeasurement changes in the net market values of assets are recognised as income and are determined as the difference between the net market value at year-end or consideration received (if sold during the year) and the net market value as at the prior year-end or cost (if the investment was acquired during the period).

### d. Liability for Accrued Benefits

The liability for accrued benefits represents the funds present obligation to pay benefits to members and beneficiaries and has been calculated as the difference between the carrying amount of the assets and the carrying amount of the other payables and income tax liabilities as at the end of the reporting period.

### e. Income Tax

The income tax expense (income) for the year comprises current income tax expense (income) and deferred tax expense (income).

Current income tax expense charged to the profit or loss is the tax payable on taxable income. Current tax liabilities (assets) are therefore measured at the amounts expected to be paid to (recovered from) the relevant taxation authority.

Deferred income tax expense reflects movements in deferred tax liability balances during the year as well as unused tax losses.

Except for business combinations, no deferred income tax is recognised from the initial recognition of an asset or liability where there is no effect on accounting or taxable profit or loss.

Deferred tax assets and liabilities are calculated at the tax rates that are expected to apply to the period when the asset is realised or the liability is settled and their measurement also reflects the manner in which the trustees expect to recover or settle the carrying amount of the related asset or liability.

Deferred tax assets relating to temporary differences and unused tax losses are recognised only to the extent that it is probable that future taxable profit will be available against which the benefits of the deferred tax asset can be utilised.

Current tax assets and liabilities are offset where a legally enforceable right of set-off exists and it is intended that net settlement or simultaneous realisation and settlement of the respective asset and liability will occur. Deferred tax assets and liabilities are offset where:

For the year ended 30 June 2023

### (a) a legally enforceable right of set-off exists; and

(b) the deferred tax assets and liabilities relate to income taxes levied by the same taxation authority on either the same taxable entity or different taxable entities, where it is intended that net settlement or simultaneous realisation and settlement of the respective asset and liability will occur in future periods in which significant amounts of deferred tax assets or liabilities are expected to be recovered or settled.

### f. Critical Accounting Estimates and Judgments

The preparation of financial statements requires the trustees to make judgments, estimates and assumptions that affect the application of accounting policies and the reported amounts of assets and liabilities, income and expenses. Actual results may differ from these estimates.

Estimates and underlying assumptions are reviewed on an ongoing basis. Revisions to accounting estimates are recognised in the period in which the estimate is revised and in any future period affected.

For the year ended 30 June 2023

		2023 \$	2022 \$
Note 2:	Term Deposits		
MYSTATE E	Bank	423.84	-
		423.84	-
Note 3:	Australian Listed Shares		
ARGO Inve	estments - Dividends	167.11	294.90
Bennelong	g Funds Management Ltd (BAEP) Australian Equities Fund	274.62	661.14
Commonw	vealth Bank Dividends	2,100.00	1,875.00
Future Gei	neration Global Investment Company Limited	1,796.80	3,080.22
L1 CAPITA	L LONG SHORT - RETAIL	1,028.47	942.11
MA Financ	ial Group Limited	-	182.05
Morphicee	ef Ordinary Fully Paid	4,717.52	6,683.14
Qualitas Li	imited	488.94	-
Regal Asia	n Investments Limited	728.15	-
Tribeca Gl	obal Natural Resources Limited	1,388.88	-
Uniti Grou	ip Limited	628.85	-
		13,319.34	13,718.56
Note 4:	Australian Listed Unit Trust		
Betahybric	d Trading Managed Units Fully Paid	1,374.39	1,147.55
Bronte Ca	pital Amalthea Fund	1,000.14	-
Digital Ass	et Fund	-	5,568.75
Kkr Credit	Income Fund	5,230.00	4,623.00
MA Real A	sset Opportunities Fund - Class A	15,200.50	1,125.14
		22,805.03	12,464.44
Note 5:	Unit Trusts (Unlisted)		
1851 Eme	rging Companies	774.37	1,193.60
	ane Asset Management Abs Ret	2,008.73	-
L1 Capital	Catalyst Founders	1,694.45	689.38
LP Brookh	aven Village Fund	4,500.00	424.29
MA Credit	Opportunities Fund	300.32	2,656.60
MA Sustair	nable Future	4,420.00	-
Moelis Aus	stralia Secured Loan Series A	4,082.57	3,073.38
		17,780.44	8,037.25
Note 6:	Overseas Listed Shares		
Zoetis Cl A	Λ	242.10	169.25
		242.10	169.25

For the year ended 30 June 2023

	2023 \$	2022 \$
Note 7: Cash at Bank	<b>_</b>	
Macquarie Accellerator	2,215.23	-
Macquarie Bank	2,124.36	121.68
	4,339.59	121.68
Note 8: Market Movement Non-Realised		
Market Movement Non-Realised - Crypto Currency	(3,202.08)	-
Market Movement Non-Realised - Overseas Assets	-	3.75
Market Movement Non-Realised - Overseas Shares	(1,301.02)	(27,100.31)
Market Movement Non-Realised - Shares - Listed	23,832.80	(59,173.28)
Market Movement Non-Realised - Shares - Unlisted	(4,500.00)	8,500.00
Market Movement Non-Realised - Trusts - Non-Public & Non-PST	9,486.70	(11,374.11)
Market Movement Non-Realised - Trusts - Unit	8,697.93	6,019.18
	33,014.33	(83,124.77)
Note 9: Market Movement Realised		
Market Movement Realised - Overseas Shares	-	2,298.30
Market Movement Realised - Shares - Listed	38,187.23	20,807.74
Market Movement Realised - Trusts - Non-Public & Non-PST	240.00	-
Market Movement Realised - Trusts - Unit	(5,799.10)	7,264.46
	32,628.13	30,370.50
Note 10: Fund Administration Expenses		
Accountancy Fees	2,890.00	2,890.00
Audit Fees	440.00	385.00
	3,330.00	3,275.00
Note 11: Investment Expenses		
Investment Advisor Fee	11,183.76	11,183.76
Investment Management Fees	497.03	-
	11,680.79	11,183.76
Note 12: Fund Lodgement Expenses		
ASIC Annual Return Fee	59.00	56.00
ATO Annual Return Fee - Supervisory levy	259.00	259.00
	318.00	315.00
Note 13: Fund Tax Expenses		
Income Tax Expense	6,095.41	18,771.97
Tax Accrued During Period (Deferred Tax)	4,032.73	(14,125.70)
-	10,128.14	4,646.27

For the year ended 30 June 2023

	2023 \$	2022 \$
Note 14: Australian Listed Shares		
ARGO Investments	-	8,650.40
Bennelong Funds Management Ltd (BAEP) Australian Equities Fund	15,084.84	15,195.60
Commonwealth Bank.	50,135.00	45,190.00
Future Generation Global Investment Company Limited	-	54,673.90
L1 CAPITAL LONG SHORT - RETAIL	51,816.40	27,714.56
MA Financial Group Limited	25,400.00	-
Mineral Resources.	16,214.61	-
Morphiceef Ordinary Fully Paid	79,411.25	78,625.00
MSL Solutions Limited	-	25,505.90
Nickel Industries Limited	15,645.91	-
Polynovo Ordinary Fully Paid	-	13,826.42
Qualitas Limited	21,920.81	12,712.44
Regal Asian Investments Limited	30,436.67	-
Tribeca Global Natural Resources Limited	-	22,666.44
Uniti Group Limited	-	29,465.88
	306,065.49	334,226.54
Note 15: Australian Listed Unit Trust		
Betahybrid Trading Managed Units Fully Paid	30,911.70	30,603.20
Bronte Capital Amalthea Fund	124,527.29	109,884.51
Digital Asset Fund	-	30,500.00
Kkr Credit Income Fund	76,508.16	72,523.36
MA Real Asset Opportunities Fund - Class A	15,434.82	26,058.00
	247,381.97	269,569.07
Note 16: Unit Trusts (Unlisted)		
1851 Emerging Companies	44,606.71	40,456.46
Bombora Special Investments Growth	23,371.91	24,210.17
Harvest Lane Asset Management Abs Ret	22,326.53	19,618.24
L1 Capital Catalyst Founders	32,555.97	29,589.55
LP Brookhaven Village Fund	104,000.00	108,500.00
MA Credit Opportunities Fund	-	51,165.00
MA Sustainable Future	50,500.00	-
Moelis Australia Secured Loan Series A	50,000.00	50,000.00
	327,361.12	323,539.42

For the year ended 30 June 2023

	2023 \$	2022 \$
Note 17: Overseas Listed Shares		
Alibaba Group Holding Ltd. Sponsored ADR	10,012.00	13,201.34
Lastminute.com NV	41,065.88	40,269.30
Zoetis Cl A	32,321.75	31,230.01
	83,399.63	84,700.65
Note 18: Cash at Bank		
Bell Potter	449.40	207.30
Macquarie Accellerator	202,215.23	-
Macquarie Bank	38,839.72	86,746.24
	241,504.35	86,953.54
Note 19: Accrued Income		
Accrued Income	9,907.39	9,933.62
	9,907.39	9,933.62
Note 20: Provisions for Tax - Fund		
Provision for Deferred Tax (Fund)	4,767.11	734.38
Provision for Income Tax (Fund)	(13,049.59)	14,924.97
	(8,282.48)	15,659.35
Note 21: Sundry Creditors		
Tax Instalment After 30.6	4,786.00	962.00
	4,786.00	962.00
Note 22A: Movements in Members' Benefits		
Liability for Members' Benefits Beginning:	1,092,301.50	1,043,576.65
Add: Increase (Decrease) in Members' Benefits	126,813.94	48,723.83
Liability for Members' Benefits End	1,219,116.44	1,092,301.50
Note 22B: Members' Other Details		
Total Unallocated Benefits	-	-
Total Forfeited Benefits	-	-
Total Preserved Benefits	1,219,116.44	1,092,301.50
Total Vested Benefits	1,219,116.44	1,092,301.50

Australian Government



### Capital gains tax (CGT) schedule 2023

### When completing this form

Print clearly, using a black or dark blue pen only.





Do not use correction fluid or covering stickers.

Sign next to any corrections with your full signature (not initials).

- Use in conjunction with company, trust, fund income tax return or the self-managed superannuation fund annual return.
- Refer to the Guide to capital gains tax 2023 available on our website at ato.gov.au for instructions on how to complete this schedule.



Tax file number (TFN) On File

We are authorised by law to request your TFN. You do not have to quote your TFN. However, if you don't it could increase the chance of delay or error in processing your form.

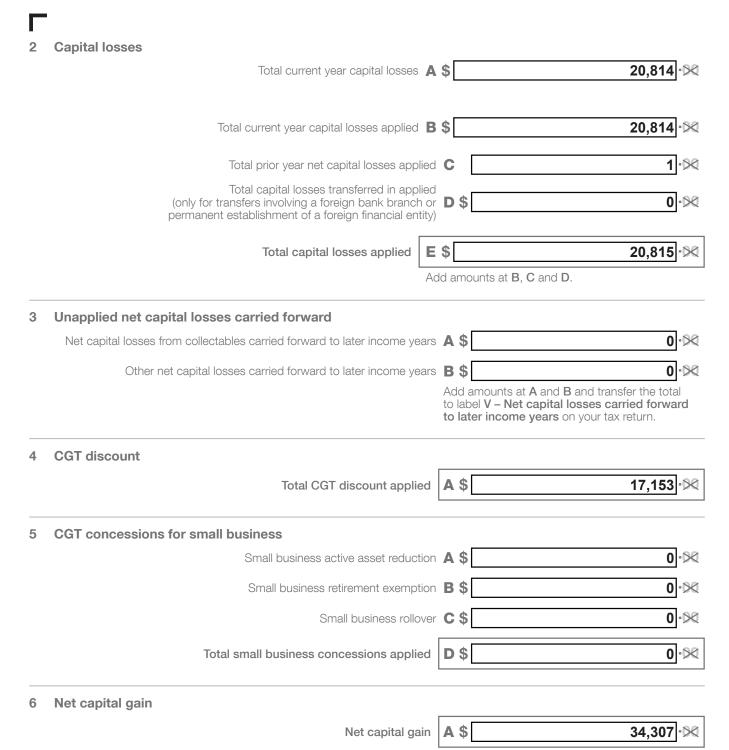
Australian business number (ABN) 45427436967

Taxpayer's name

### IACONO SUPER FUND

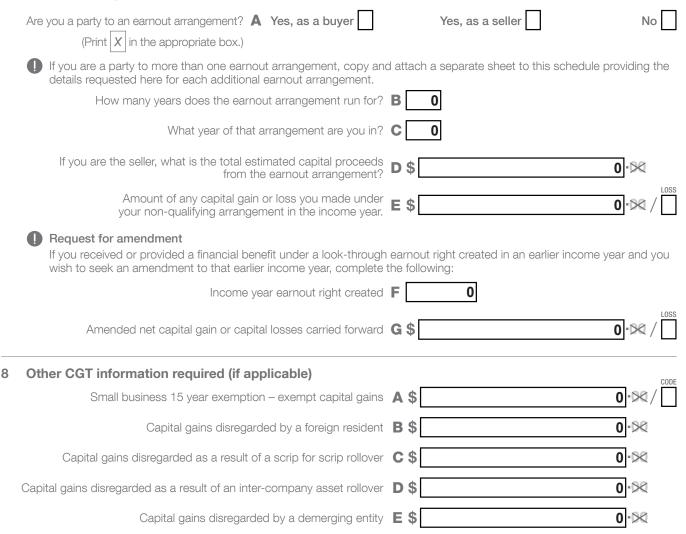
1 Current year capital gains and capital losses

Obeven in expression		Capital gain		Capital loss
Shares in companies listed on an Australian securities exchange		\$ 60,131 <sup>.</sup> ⊠	KS	\$20,504 <sup>-</sup> ≫
Other shares	B	\$ 0.2	L	0.20
Units in unit trusts listed on an Australian securities exchange	С	\$ <b>0</b> ·%	MS	<b>0</b> -90
Other units	D	1,451 ·⊠	Ν	310->>
Real estate situated in Australia		\$ 0.20	0	0.20
Other real estate	F	\$ 0	PS	₿ 0. %
Amount of capital gains from a trust (including a managed fund)	\$	1,624 ·≫		
Collectables	Н	\$ 0.20	Q	0.86
Other CGT assets and any other CGT events	\$	9,069 <sup>-</sup> %	RS	\$
Amount of capital gain previously deferred under transitional CGT relief for superannuation funds	S	\$ 0-%	the	I the amounts at labels <b>K</b> to <b>R</b> and write total in item <b>2</b> label <b>A – Total current year</b> <b>ital losses</b> .
Total current year capital gains	\$	72,275 <sup>-</sup> %		



1J less 2E less 4A less 5D (cannot be less than zero). Transfer the amount at A to label A – Net capital gain on your tax return.

### Zernout arrangements



### Taxpayer's declaration

If the schedule is not lodged with the income tax return you are required to sign and date the schedule.

### Important

Before making this declaration check to ensure that all the information required has been provided on this form and any attachments to this form, and that the information provided is true and correct in every detail. If you are in doubt about any aspect of the tax return, place all the facts before the ATO. The income tax law imposes heavy penalties for false or misleading statements.

### Privacy

Taxation law authorises the ATO to collect information and disclose it to other government agencies. This includes personal information of the person authorised to sign the declaration. For information about your privacy go to **ato.gov.au/privacy** 

I declare that the information on this form is true and correct.

Signature

	Date
	Day Month Year
Contact name	
Michele Iacono	
Daytime contact number (include area code)	
0299871958	

## Member Account Balances

For the year ended 30 June 2023

Member Accounts	Opening Balance	Transfers & Tax Free	Taxable Contributions	Transfers to Pension	Less: Member Tax	Less: Member	Withdra	Less: Distributions wals	Closing Balance
		Contributions		Membership		Expenses			
lacono, Michele (58)									
Accumulation									
Accum (00001)	875,356.55	219.07	27,500.00	ı	4,125.00	I	1	82,860.41	981,811.03
	875,356.55	219.07	27,500.00		4,125.00	•		82,860.41	981,811.03
lacono, Tina (54)									
Accumulation									
Accum (00002)	216,944.95	ı	1	1	1	I		20,360.46	237,305.41
	216,944.95	•	•	•	•	•	•	20,360.46	237,305.41
Reserve	1	I	1	1	1	I	ı	1	T
TOTALS	1,092,301.50	219.07	27,500.00		4,125.00			103,220.87	1,219,116.44
	CA	CALCULATED FUND EARNING RATE:	ARNING RATE:	APPLIED FUN	APPLIED FUND EARNING RATE:				

9.3851 %

9.3851 %

Δ	
Z	
E	
2	
Ē	
Ъ	
ร	
0	
Z	
8	
Ă	

### Market Values For the year ended 30 June 2023

Account Number	Account Description	Code	Market Price Date	Market Price	Unit Balance	Market Value
2050576	Morphiceef Ordinary Fully Paid	MEC	30/06/2023	1.010000000	78,625.0000	79,411.25
2050660	Commonwealth Bank.	CBA	30/06/2023	100.270000000	500.0000	50,135.00 *
2051589	Mineral Resources.	MIN	30/06/2023	71.430000000	227.0000	16,214.61
2052	L1 CAPITAL LONG SHORT - RETAIL	LSF	30/06/2023	2.810000000	18,440.0000	51,816.40 *
2052490	MA Financial Group Limited	MAF	30/06/2023	5.080000000	5,000.0000	25,400.00 *
2052630	Qualitas Limited	QAL	30/06/2023	2.690000000	8,149.0000	21,920.81
2052667	Bennelong Funds Management Ltd (BAEP) Australian Equities Fund	BAE01	30/06/2023	2.3291000000	6,476.6839	15,084.84
2052672	Regal Asian Investments Limited	RG8	30/06/2023	2.090000000	14,563.0000	30,436.67
2052711	Nickel Industries Limited	NIC	30/06/2023	0.885000000	17,679.0000	15,645.92 *
20700000	Bronte Capital Amalthea Fund	BRONTE	30/06/2023	2,508.4562000000	49.6430	124,527.29 *
20700001	MA Real Asset Opportunities Fund - Class A	MOELISCLASSA	30/06/2023	0.7641000000	20,200.0000	15,434.82 *
2070116	Kkr Credit Income Fund	KKC	30/06/2023	1.920000000	39,848.0000	76,508.16
207200	Betahybrid Trading Managed Units Fully Paid	HBRD	30/06/2023	10.020000000	3,085.0000	30,911.70
20800000	LP Brookhaven Village Fund	LPBROOKHAVE	30/06/2023	1.040000000	100,000.0000	104,000.00 *
20810003	Harvest Lane Asset Management Abs Ret	FHT0042AU	30/06/2023	1.4270000000	15,645.7796	22,326.53 *
20810004	Bombora Special Investments Growth	BIM8414AU	30/06/2023	1.737000000	13,455.3283	23,371.91
20810005	L1 Capital Catalyst Founders	ETL0511AU	30/06/2023	1.221500000	26,652.4500	32,555.97 *
20810006	MA Sustainable Future	MAA4594AU	30/06/2023	1.010000000	50,000.0000	50,500.00 *
2088297	Moelis Australia Secured Loan Series A	MAA7333AU	30/06/2023	1.000000000	50,000.0000	50,000.00 *
2088311	1851 Emerging Companies	PIM5565AU	30/06/2023	1.313400000	33,962.7768	44,606.71
22700009	Zoetis CI A	ZTS.NYS	30/06/2023	258.574000000	125.0000	32,321.75 *
2270139	Alibaba Group Holding Ltd. Sponsored ADR	BABA:NYSE	30/06/2023	125.150000000	80.0000	10,012.00 *
2270182	Lastminute.com NV	LMN:SWX	30/06/2023	47.475000000	865.0000	41,065.88 *
2420008	FTX Token	FTT:CRYPTO	30/06/2023	I	3,202.0800	* '
	TOTALS					964,208.21

\* The market value has not been populated via a data feed

Δ
S
Ē
E
P
SO
ž
S
◄

## Investment Summary As at 30 June 2023

Investment	Code	Units A	Average Unit N Cost \$	Market Price \$ Adjusted Cost \$	justed Cost \$	Market Value \$	Gain / Loss \$	Gain / Loss %	Portfolio Weight <u>%</u>
Cash									
Bell Potter	ı		I	I	449.40	449.40	1	1	0.04
Macquarie Accellerator	ı	I	ı	ı	202,215.23	202,215.23	I	I	16.77
Macquarie Bank	ı	ı	I	I	38,839.72	38,839.72	I	I	3.22
					241,504.35	241,504.35	•		20.03
Cryptocurrency									
FTX Token	FTT:CRYPTO	3,202.080000000	1.0000	I	3,202.08	I	(3,202.08)	(100.00)	1
					3,202.08	•	(3,202.08)	(100.00)	•
Domestic Shares									
Commonwealth Bank.	CBA	500.0000	69.6400	100.2700	34,820.00	50,135.00	15,315.00	43.98	4.16
L1 CAPITAL LONG SHORT - RETAIL	LSF	18,440.0000	1.9576	2.8100	36,098.87	51,816.40	15,717.53	43.54	4.30
MA Financial Group Limited	MAF	5,000.0000	4.1245	5.0800	20,622.66	25,400.00	4,777.34	23.17	2.11
Mineral Resources.	MIN	227.0000	70.2881	71.4300	15,955.40	16,214.61	259.21	1.62	1.34
Morphiceef Ordinary Fully Paid	MEC	78,625.0000	0.8987	1.0100	70,662.70	79,411.25	8,748.55	12.38	6.59
Nickel Industries Limited	NIC	17,679.0000	0.9061	0.8850	16,019.49	15,645.92	(373.58)	(2.33)	1.30
Qualitas Limited	QAL	8,149.0000	2.4589	2.6900	20,037.81	21,920.81	1,883.00	9.40	1.82
Regal Asian Investments Limited	RG8	14,563.0000	2.0623	2.0900	30,032.78	30,436.67	403.89	1.34	2.52
					244,249.71	290,980.66	46,730.95	19.13	24.13
Non-Public & Non-PST Trusts									
1851 Emerging Companies	PIM5565AU	33,962.7768	1.4720	1.3134	49,994.31	44,606.71	(5,387.60)	(10.78)	3.70
Bombora Special Investments Growth	BIM8414AU	13,455.3283	2.2296	1.7370	30,000.00	23,371.91	(6,628.09)	(22.09)	1.94
Harvest Lane Asset Management Abs Ret	FHT0042AU	15,645.7796	1.2783	1.4270	20,000.00	22,326.53	2,326.53	11.63	1.85
L1 Capital Catalyst Founders	ETL0511AU	26,652.4500	1.1256	1.2215	30,000.00	32,555.97	2,555.97	8.52	2.70
MA Sustainable Future	MAA4594AU	50,000.0000	1.0000	1.0100	50,000.00	50,500.00	500.00	1.00	4.19
Moelis Australia Secured Loan Series A	MAA7333AU	50,000.0000	1.0000	1.0000	50,000.00	50,000.00	1	1	4.15
					229,994.31	223,361.11	(6,633.20)	(2.88)	18.53
Overseas Shares									
Alibaba Group Holding Ltd. Sponsored ADR	BABA:NYSE	80.0000	307.3223	125.1500	24,585.78	10,012.00	(14,573.78)	(59.28)	0.83
Lastminute.com NV	LMN:SWX	865.0000	65.4832	47.4750	56,643.01	41,065.88	(15,577.14)	(27.50)	3.41
Zoetis CI A	ZTS.NYS	125.0000	199.5726	258.5740	24,946.57	32,321.75	7,375.18	29.56	2.68
					106,175.36	83,399.63	(22,775.74)	(21.45)	6.92
Unit Trusts									
Bennelong Funds Management Ltd (BAEP) Australian Equities Fund	BAE01	6,476.6839	3.0867	2.3291	19,991.49	15,084.84	(4,906.65)	(24.54)	1.25
Betahybrid Trading Managed Units Fully Paid	HBRD	3,085.0000	9.8884	10.0200	30,505.66	30,911.70	406.04	1.33	2.56
Fund: IACO0001									Page 1
									105

docId: 60505:IACO0001:dlf89de6-aaf2-83a3-bd14-b40610f69c4e

é

### Investment Summary

As at 30 June 2023

Investment	Code	Units	Average Unit Cost \$	Market Price \$	Average Unit Market Price \$ Adjusted Cost \$ Market Value \$ Cost \$	Market Value \$	Gain / Loss \$	Gain / Loss %	Portfolio Weight %
Bronte Capital Amalthea Fund	BRONTE	49.6430	2,005.2940	2,508.4562	99,548.81	124,527.29	24,978.48	25.09	10.33
Kkr Credit Income Fund	KKC	39,848.0000	1.9071	1.9200	75,993.08	76,508.16	515.08	0.68	6.35
MA Real Asset Opportunities Fund - Class A	MOELISCLASSA	20,200.0000	0.5632	0.7641	11,376.59	15,434.82	4,058.23	35.67	1.28
				8	237,415.63	262,466.82	25,051.19	10.55	21.77
Unlisted Shares & Equities									
LP Brookhaven Village Fund	LPBROOKHAVE	100,000.0000	0.9550	1.0400	95,500.00	104,000.00	8,500.00	8.90	8.63
				I	95,500.00	104,000.00	8,500.00	8.90	8.63
Total Investments					1,158,041.44	1,205,712.56	47,671.12	4.12	100.00

Gain / Loss \$ is equal to Market Value \$ less Adjusted Cost \$ Gain / Loss % is equal to Gain Loss \$ divided by Adjusted Cost \$, expressed as a percentage.

## Registry Reconciliation As at 30 June 2023

Investment	Code	Investor Reference	Units	<b>Confirmed Balance</b>	Confirmed by	Date confirmed	Difference
Cryptocurrency FTX Token	FTT:CRYPTO	HIN:X0075952261	3,202.08				
Domestic Shares							
LI CADITAL LONG SHOPT DETAIL			00.000	00.000		6202/00/06 6202/90/06	
MA Financial Group Limited	MAF					2000/2022	
Mineral Resources.	NIM	HIN:X0075952261	227.00				
Moelisaus Ordinary Fully Paid	MOE	HIN:X0075952261	I	6,300.00	BOARDROOM	31/05/2021	(6,300.00)
Morphiceef Ordinary Fully Paid	MEC	HIN:X0075952261	78,625.00	78,625.00	COMPUTERSHARE	30/06/2023	I
Nickel Industries Limited	NIC	HIN:X0075952261	17,679.00				
Qualitas Limited	QAL	HIN:X0075952261	8,149.00	8,149.00	LINK	30/06/2023	
Regal Asian Investments Limited	RG8	HIN:X0075952261	14,563.00	14,563.00	BOARDROOM	30/06/2023	
Non-Public & Non-PST Trusts							
1851 Emerging Companies	PIM5565AU	HIN:X0075952261	33,962.78				
Bombora Special Investments Growth	BIM8414AU	HIN:X0075952261	13,455.33				
Harvest Lane Asset Management Abs	FHT0042AU	HIN:X0075952261	15,645.78				
L1 Capital Catalyst Founders	ETL0511AU	HIN:X0075952261	26,652.45				
MA Sustainable Future	MAA4594AU	HIN:X0075952261	50,000.00				
Moelis Australia Secured Loan Series A	MAA7333AU	HIN:X0075952261	50,000.00				
Overseas Shares							
Alibaba Group Holding Ltd. Sponsored	BABA:NYSE	HIN:X0075952261	80.00				
Lastminute.com NV	LMN:SWX	HIN:X0075952261	865.00				
Zoetis CI A	ZTS.NYS	HIN:X0075952261	125.00				
Unit Trusts							
Bennelong Funds Management Ltd	BAE01	HIN:X0075952261	6,476.68				
Betahybrid Trading Managed Units Fully HBRD	ly HBRD	HIN:X0075952261	3,085.00	3,085.00	LINK	30/06/2023	I
Bronte Capital Amalthea Fund	BRONTE	HIN:X0075952261	49.64				
Kkr Credit Income Fund	KKC	HIN:X0075952261	39,848.00	39,848.00	BOARDROOM	30/06/2023	I
MA Real Asset Opportunities Fund -	MOELISCLASSA	HIN:X0075952261	20,200.00				
Unlisted Shares & Equities							

Fund: IACO0001 docId: 60505:IAC00001:d1f89de6-aaf2-83a3-bd14-b40610f69c4e

100,000.00

LPBROOKHAVE HIN:X0075952261

LP Brookhaven Village Fund

# Investment Income Comparison

As at 30 June 2023

Tar Date         Icone         Tar Credits         Ext. Tar Credits         Ext. Tar Credits         Icone         Tar Credits         Icone         Tar Credits           all First         In First         In First         In First         In First         In First         In Cone         Ext. Tar Credits         Icone         Tar Cre	ac ac						<b>Corporate Action Details</b>	ion Details			DITTERENCES	Ces
Incorrected for the selected date mage	a a	Income	Tax Credits	Reconciled	Effective Date	Record Date		Per Unit	Est. Income	Est. Tax Credits	Income	Tax Credits
Recorded or espected for the selected date range effector         Recorded or espected for the selected date range effector         Record         R	Bell Potter No income record Macquarie Accellerato 31/03/2023											
1314       1	No income record Macquarie Accelleratoi 31/03/2023											
ellettor       2,315,4       1	Macquarie Accellerato 31/03/2023	ed or expected f.	or the selected d	ate range								
(103/2023)         33.3.4         (103/2023)         33.3.4         (103/2023)         571.6         (103/2023)         571.6         (103/2023)         571.6         (103/2023)         571.6         (103/2023)         571.6         (103/2023)         571.6         (103/2023)         571.6         (103/2023)	31/03/2023	L										
5 5842         ves         ves<		343.54		Yes				ı			343.54	
3         571.67         ·         Ves         ·<	28/04/2023	548.42	ı	Yes				ı	ı		548.42	
3         651 60         .         Yes         .<	31/05/2023	671.67	I	Yes					I		671.67	-
2,215.23         .	30/06/2023	651.60	I	Yes			ı	·	I		651.60	
2       2694       ·       Ves       · <td></td> <td>2,215.23</td> <td>•</td> <td></td> <td></td> <td></td> <td></td> <td></td> <td>•</td> <td> .</td> <td>2,215.23</td> <td></td>		2,215.23	•						•	.	2,215.23	
2         3694         .         Yes         . <td>Macquarie Bank</td> <td></td>	Macquarie Bank											
$ \begin{array}{cccccccccccccccccccccccccccccccccccc$	29/07/2022	26.94	ı	Yes			'		1		26.94	
2       16109       :       Yes       : </td <td>31/08/2022</td> <td>118.79</td> <td></td> <td>Yes</td> <td></td> <td></td> <td></td> <td>ı</td> <td>ı</td> <td></td> <td>118.79</td> <td></td>	31/08/2022	118.79		Yes				ı	ı		118.79	
2         19290         :         Ves         :         1929         :         1929         :         :         1929         :         :         1929         :	30/09/2022	161.09		Yes				ı	ı		161.09	
2         231.06         -         Ves         -         231.00         -         -         231.00         -         -         231.00         -         -         -         -         -         -         -         -         -         -         -         -         -         -         -<	31/10/2022	192.90		Yes			'		ı		192.90	
2         233.00         -         Yes         -         -         233.70         -         -         233.70         -         -         233.70         -         -         233.70         -         -         233.70         -         -         233.70         -         -         233.70         -         -         233.70         -         -         233.70         -         -         233.70         -         -         233.70         -         -         233.73         -         -         233.73         -         -         233.73         -         -         -         233.73         - </td <td>30/11/2022</td> <td>231.06</td> <td>I</td> <td>Yes</td> <td></td> <td></td> <td>ı</td> <td></td> <td>I</td> <td></td> <td>231.06</td> <td>-</td>	30/11/2022	231.06	I	Yes			ı		I		231.06	-
3         233.70         .         Ves         .         233.71           3         319.11         .         Ves         .         266.34         .         266.33         .         .         266.33         .         .         266.33         .         .         .         266.33         .         .         266.34         .         .         266.34         .         .         266.34         .         .         .         266.33         .<	30/12/2022	233.00	I	Yes			ı		I		233.00	-
3         319.11         .         Yes         .         319.1           3         266.34         .         Yes         .         79.8         .         79.6         .         79.6         .         79.6         .         79.6         .         79.6         .         79.8         .         79.8         .         79.8         .         79.8         .         79.8         .         79.8         .         79.8         .         79.8         .         79.8         .         79.8         .         79.8         .         79.8         .         79.8         .         79.8         .         79.3         .         79.3         .         79.3         .         79.3         .         .         79.4         .         79.8         .         .         79.8         .         .         79.3         .<	31/01/2023	293.70	I	Yes			ı	ı	I		293.70	I
3         26634         -         Yes         -         2663         -         -         2663         -         -         2663         -         -         2663         -         -         2663         -         -         2663         -         -         2663         -         -         2663         -         -         -         2663         -         -         -         2798         -         2663         -         -         -         2663         -         -         -         -         2663         -         -         -         -         -         2663         - <th< td=""><td>28/02/2023</td><td>319.11</td><td>I</td><td>Yes</td><td></td><td></td><td>ı</td><td>ı</td><td>I</td><td></td><td>319.11</td><td>I</td></th<>	28/02/2023	319.11	I	Yes			ı	ı	I		319.11	I
3         79.84         -         Yes         79.84         -         Yes         79.84         -         79.84         -         79.84         -         79.84         -         79.84         -         79.84         -         79.84         -         79.84         -         79.84         -         79.45         -         79.45         -         70.70         -         -         70.70         94.53         -         107.00         -         -         107.01         -         -         107.01         -         -         107.01         - <td>31/03/2023</td> <td>266.34</td> <td>I</td> <td>Yes</td> <td></td> <td></td> <td>ı</td> <td>I</td> <td>I</td> <td>ı</td> <td>266.34</td> <td></td>	31/03/2023	266.34	I	Yes			ı	I	I	ı	266.34	
3         94,53         •         Ves         •         94,5         •         107,0         •         107,0         •         107,0         •         107,0         •         107,0         •         107,0         •         107,0         •         107,0         •         107,0         •         107,0         •         107,0         •         107,0         •         107,0         •         107,0         •         107,0         •         107,0         •         107,0         •         107,0         107,0         107,0         107,0         107,0         107,0         107,0         107,0         107,0         107,0         107,0         107,0	28/04/2023	79.84	I	Yes			ı	I	I		79.84	
107.06         r         Yes         107.06         r         107.06         r         107.06         r         107.01	31/05/2023	94.53	I	Yes				I	I		94.53	
2,124.36         -         -         -         -         -         2,124.36         -         -         2,124.36         -         -         2,124.36         -         -         2,124.36         -         2,124.36         -         2,124.36         -         2,124.33         -         2,124.33         -         2,124.33         -         2,124.33         -         2,124.33         -         2,124.33         -         2,124.33         -         2,124.33         -         -         -         2,124.33         -         2,124.33         -         2,124.33         -         2,124.33         -         2,124.33         -         2,124.33         -         2,124.33         -         2,126.33         2,126.33         2,126.33         2,126.30         4,333.55         -         2,100.00 <td>30/06/2023</td> <td>107.06</td> <td>I</td> <td>Yes</td> <td></td> <td></td> <td>I</td> <td>ı</td> <td>I</td> <td>ı</td> <td>107.06</td> <td></td>	30/06/2023	107.06	I	Yes			I	ı	I	ı	107.06	
4,339.59       4,339.59         CrKPTO)		2,124.36							•		2,124.36	
:CRVPTO)         : CRVPTO)         I crossed or expected for the selected date range         s         I for 11         167.11       71.62         167.11       71.62         167.11       71.62         167.11       71.62         167.11       71.62         167.11       71.62         167.11       71.62         167.11       71.62         167.11       71.62         167.11       71.62         167.11       71.62         167.11       71.62         167.11       71.62         167.12       71.62         167.13       71.62         167.14       71.62         167.00       450.00         1050.00       450.00         21.00.00       2.10       1.050.00         2.100.00       2.10       1.050.00         2.100.00       900.00       2.10         2.100.00       2.10       450.00	Total	4,339.59	•						•		4,339.59	
CRVPTO)         recorded or expected for the selected date range         Ints (ARG)         Ints (Int I)       71.62         Int (Int I)       Int (Int I)	ryptocurrency											
recorded or expected for the selected date range         Ints (ARG)       167.11       71.62       Ves       16/09/2022       26/08/2022       983.0000       0.17       167.11       71.62         Ints (ARG)	FTX Token (FTT:CRYPT(	(C										
Ints (ARG)         Intro (Arg)	No income record.	ed or expected f	for the selected d	late range								
167.11         71.62         Ves         16/09/2022         26/08/2022         983.0000         0.17         167.11         71.62           167.11         71.62         167.11         71.62         167.11         71.62           3A)         1         71.62         1 <td>omestic Shares</td> <td></td>	omestic Shares											
167.11         71.62         Yes         16/09/2022         26/08/2022         983.0000         0.17         167.11         71.62           167.11         71.62         71.62         167.11         71.62         167.11         71.62           167.11         71.62         167.11         71.62         167.11         71.62         167.11         71.62           167.11         71.62         167.11         71.62         167.11         71.62         167.11         71.62           167.11         71.62         167.11         71.62         167.11         71.62         167.11         71.62           167.00         Yes         29/09/2022         17/08/2022         500.0000         2.10         1,050.00         450.00           100.00         900.00         2.10         1,050.00         2450.00         450.00           100.00         900.00         2.10         2.100.00         2.10         1,050.00         450.00	ARGO Investments (Af											
167.11         71.62         167.11         71.62           050.00         450.00         Yes         29/09/2022         17/08/2022         500.0000         2.10         1,050.00         450.00           050.00         450.00         Yes         30/03/2023         22/02/2023         500.0000         2.10         1,050.00         450.00           100.00         900.00         2.10         1,050.00         200.00         2.10         1,050.00	16/09/2022	167.11	71.62	Yes	16/09/2022	26/08/2022	983.0000	0.17	167.11	71.62	1	
050:00         450:00         Yes         29/09/2022         17/08/2022         500:000         2.10         1,050:00         450:00           050:00         450:00         Yes         30/03/2023         22/02/2023         500:0000         2.10         1,050:00         450:00           100.00         900.00         2.10         1,050:00         450:00         450:00		167.11	71.62						167.11	71.62	•	•
1,050.00         450.00         Yes         29/09/2022         17/08/2022         500.0000         2.10         1,050.00         450.00           1,050.00         450.00         Yes         30/03/2023         22/02/2023         500.0000         2.10         1,050.00         450.00           2,100.00         900.00         900.00         2.10         1,050.00         450.00	Commonwealth Bank.	(CBA)										
1,050.00         450.00         Yes         30/03/2023         22/02/2023         500.0000         2.10         1,050.00         450.00           2,100.00         900.00         200.00         2.10         1,000.00         900.00         900.00	29/09/2022	1,050.00	450.00	Yes	29/09/2022	17/08/2022	500.0000	2.10	1,050.00	450.00	I	1
900.00 2,100.00 900.00	30/03/2023	1,050.00	450.00	Yes	30/03/2023	22/02/2023	500.0000	2.10	1,050.00	450.00	I	
		2,100.00	900.00						2,100.00	900.006	•	

Fund: IACO0001 docId: 60505:IAC00001:d1f89de6-aaf2-83a3-bd14-b40610f69c4e

# Investment Income Comparison

As at 30 June 2023

Tran Date Ir											
	Income	Tax Credits	Reconciled	Effective Date Record Date	<b>Record Date</b>	Units	Per Unit	Est. Income	Est. Tax Credits	Income	Tax Credits
Future Generation Global Investment Company Limited (FGG)	vestment Cc	mpany Limited	(FGG)								
25/10/2022	1,796.80	770.06	Yes	25/10/2022	12/10/2022	51,337.0000	0.04	1,796.80	770.06	·	
	1,796.80	770.06						1,796.80	770.06		
L1 CAPITAL LONG SHORT - RETAIL (LSF)	RETAIL (LSF)										
30/09/2022	487.17	208.79	Yes	30/09/2022	12/09/2022	10,826.0000	0.05	487.17	208.79	,	
4/04/2023	541.30	231.99	Yes	4/04/2023	15/03/2023	10,826.0000	0.05	541.30	231.99		
-	1,028.47	440.78						1,028.47	440.78		
MA Financial Group Limited (MAF)	(MAF)										
No income recorded or expected for the selected date range	expected fo	r the selected di	ate range								
Mineral Resources. (MIN)											
No income recorded or expected for the selected date range	expected for	r the selected di	ate range								
Morphiceef Ordinary Fully Paid (MEC)	aid (MEC)		)								
23/09/2022	1,179.38	505.45	Yes	23/09/2022	5/09/2022	78,625.0000	0.02	1,179.38	505.45	ı	
8/12/2022 1	1,179.38	505.45	Yes	8/12/2022	18/11/2022	78,625.0000	0.02	1,179.38	505.45	,	
24/03/2023	1,179.38	505.45	Yes	24/03/2023	6/03/2023	78,625.0000	0.02	1,179.38	505.45	ı	
23/06/2023	1,179.38	505.45	Yes	23/06/2023	5/06/2023	78,625.0000	0.02	1,179.38	505.45		I
4	4,717.52	2,021.80						4,717.52	2,021.80		
MSL Solutions Limited (MSL)	6										
No income recorded or expected for the selected date range	expected fo.	r the selected di	ate range								
Nickel Industries Limited (NIC)	D)										
No income recorded or expected for the selected date range	expected fo	r the selected di	ate range								
Polynovo Ordinary Fully Paid (PNV)	(PNV)										
No income recorded or expected for the selected date range	expected fo.	r the selected di	ate range								
Qualitas Limited (QAL)											
8/09/2022	325.96	139.70	Yes	8/09/2022	23/08/2022	8,149.0000	0.04	325.96	139.70		
4/04/2023	162.98	69.85	Yes	4/04/2023	6/03/2023	8,149.0000	0.02	162.98	69.85	1	
	488.94	209.55						488.94	209.55	•	
Regal Asian Investments Limited (RG8)	nited (RG8)										
29/03/2023	728.15	312.06	Yes	29/03/2023	27/02/2023	14,563.0000	0.05	728.15	312.06	ı	
	728.15	312.06						728.15	312.06	•	
Tribeca Global Natural Resources Limited (TGF)	urces Limite.	d (TGF)									
5/05/2023	1,388.88	595.23	Yes	5/05/2023	19/04/2023	11,111.0000	0.13	1,388.88	595.23	,	
-	1,388.88	595.23						1,388.88	595.23		
Uniti Group Limited (UWL)											
4/08/2022	628.85	269.51	Yes	4/08/2022	22/07/2022	5,989.0000	0.11	628.85	269.51	I	

# Investment Income Comparison As at 30 June 2023

Tran Date         Income         Tx Acretitis         Recinciple         Efficience Date         Recinciple         Ext. Tax Cretitis         Income         Income         Ext. Tax Cretitis         Income		<b>General Ledger Details</b>	er Details				<b>Corporate Action Details</b>	on Details			Differences	Ices		
Immed (AG)         253.51         253.51         253.651         -           Immed (AG)         Sport (A)         Sport (A)         Sport (A)         -	Tran Date	Income	Tax Credits	Reconciled	Effective Date	<b>Record Date</b>		Per Unit	Est. Income	Est. Tax Credits	Income	Tax Credits		
Initial dividing perturbation the selected the range in the selected the selected the range in the selected the rand in the selected the rand in the selected the ran		628.85	269.51						628.85	269.51	•			
Image: colspan="2">Image: colspan="2"         Image: colspan="2"          Image: colspan="2"          Image: colspan="2" <th <="" colspan="2" td=""><td>VGI Partners Asian In</td><td>vestments Limitec</td><td>d (VG8)</td><td></td><td></td><td></td><td></td><td></td><td></td><td></td><td></td><td></td></th>	<td>VGI Partners Asian In</td> <td>vestments Limitec</td> <td>d (VG8)</td> <td></td> <td></td> <td></td> <td></td> <td></td> <td></td> <td></td> <td></td> <td></td>		VGI Partners Asian In	vestments Limitec	d (VG8)									
4/2         590.61         13.04/12         5.90.61         -           334         -         Ve         - <td>No income record</td> <td>ded or expected f</td> <td>or the selected di</td> <td>ate range</td> <td></td> <td></td> <td></td> <td></td> <td></td> <td></td> <td></td> <td></td>	No income record	ded or expected f	or the selected di	ate range										
3284     Ves     4,23.84       334     -     /es     4,23.84       334     -     -     -     4,23.84       334     -     -     -     -     4,23.84       334     -     -     -     -     4,33.84       334     -     -     -     -     4,33.84       334     -     -     -     -     4,33.84       3356.1/10     3006/2023     3006/2023     33.962.7768     0.02     774.37     -     4,33.84       433     48.06     No     3006/2023     3006/2023     33.962.7768     0.02     774.37     -     4,33.84       433     48.06     No     3006/2023     3006/2023     3006/2023     3006/2023     33.962.7768     0.02     774.37     -     4,33.84       435     48.00     0.03     15.645.7796     0.13     2.008.73     -     -     -     4,33.84       44.15.1     No     3006/2023     3006/2023     3006/2023     3006/2023     3006/2023     3006/2023     3006/2023     3006/2023     -     -     -     -     -     -     -     -     -     -     -     -     -     -     -     -     -	Total	13,044.72	5,590.61						13,044.72	5,590.61	•	•		
324         Ve         4.33.4           33.4         -         -         -         -         4.33.4           33.4         -         -         -         -         4.33.4           33.4         -         -         -         -         4.33.4           33.4         -         -         -         -         4.33.4           33.4         -         -         -         -         4.33.4           41.3         480.8         No         3006/2023         306/5023         33.962.7768         0.02         7.43.7         -         4.33.4           60.001         Bine (HTOUALU)         No         3006/2023         306/6/2023         306/6/2023         35.652.4/50         0.05         1.64.45         - </td <td><b>Fixed Interest Securit</b></td> <td>ies</td> <td></td>	<b>Fixed Interest Securit</b>	ies												
334         Ves         4334         4334           334         -         Ves         -	<b>MYSTATE Bank</b>													
3284         .	1/03/2023	423.84	I	Yes			ı		I	1	423.84	I		
334 <td></td> <td>423.84</td> <td> </td> <td></td> <td></td> <td></td> <td></td> <td></td> <td>•</td> <td></td> <td>423.84</td> <td>  '</td>		423.84							•		423.84	'		
(FINESSEAU)         7437         7437         7437         7437         7437         7           1437         488.06         No         3006/2023         33962.7768         0.02         71437         -         -           6000th<(BIN841.4M)	Total	423.84							•		423.84			
T/137         (PIMS565AU)         Condition         339627768         0.02         77337         Condition	Non-Public & Non-PST	Trusts												
77.37         488.06         No         3006/2023         33.962.7768         0.02         77.37         -	1851 Emerging Comp		PIM5565AU)											
1         74.37         1         74.37         1         1           Jundate range (date ra	30/06/2023		488.08	No	30/06/2023	30/06/2023	33,962.7768	0.02	774.37			488.08		
Junction       30/06/2023       30/06/2023       15/645.7796       0.13       2.008.73       -       -       1         AU       30/06/2023       30/06/2023       15/645.7796       0.13       2.008.73       -       -       1         AU       30/06/2023       30/06/2023       15/645.7796       0.13       2.008.73       -       -       1         AU       30/06/2023       30/06/2023       26.552.4500       0.06       1/694.45       -       -       1         B       Ves       31/07/2022       31/07/2022       50.000.000       0.01       300.32       -		774.37	488.08						774.37	'	•	488.08		
Nu         30/06/2023         30/06/2023         15,645,7796         0.13         2,008,73         -	Bombora Special Inve	estments Growth												
MJ         No         3006/2023         3006/2023         15,645,7796         0.13         2,008.73         -	No income record	ded or expected f	or the selected di	ate range										
$ \begin{array}{ c c c c c c c c c c c c c c c c c c c$	Harvest Lane Asset M	lanagement Abs R	ket (FHT0042AU											
1         2008.73         2008.73         -        <	30/06/2023	2,008.73	115.51	No	30/06/2023	30/06/2023	15,645.7796	0.13	2,008.73	,		115.51		
No         30/06/2023         30/06/2023         26,552,4500         0.06         1,694.45         -		2,008.73	115.51						2,008.73			115.51		
No         30/06/2023         30/06/2023         26,652.4500         0.06         1,694.45         -	L1 Capital Catalyst Fo	-	(L0511AU)											
1         1,694.45         1,694.45         -	30/06/2023	1,694.45	66.68	No	30/06/2023	30/06/2023	26,652.4500	0.06	1,694.45			66.68		
Yes       31/07/2022       31/07/2022       50,000.0000       0.01         Yes       30/12/2022       30/12/2022       50,000.0000       0.03       1,         Yes       31/03/2023       30/12/2022       50,000.0000       0.03       1,         Yes       31/03/2023       30/12/2022       50,000.0000       0.03       1,         No       30/06/2023       30/06/2023       50,000.0000       0.03       1,         Yes       31/07/2022       31/07/2022       50,000.0000       0.01       4,         Yes       31/08/2022       31/07/2022       50,000.0000       0.01       4,         Yes       31/07/2022       30/11/2022       50,000.0000       0.01       4,         Yes       31/10/2022       31/10/2022       50,000.0000       0.01       4,         Yes       31/10/2022       31/11/2022       50,000.0000       0.01       4,         Yes       31/11/2022       30/11/2022       50,000.0000       0.01       0.01         Yes       31/11/2022       30/11/2022       50,000.0000       0.01       0.01		1,694.45	66.68						1,694.45		•	66.68		
Yes         31/07/2022         31/07/2022         50,000.0000         0.01           Yes         30/12/2022         30/12/2022         50,000.0000         0.03         1,           Yes         31/03/2023         30/12/2022         50,000.0000         0.03         1,           Yes         31/03/2023         30/12/2022         50,000.0000         0.03         1,           No         30/06/2023         30/06/2023         50,000.0000         0.03         1,           Yes         31/07/2022         31/07/2022         50,000.0000         0.01         4,           Yes         31/08/2022         31/07/2022         50,000.0000         0.01         4,           Yes         31/08/2022         31/07/2022         50,000.0000         0.01         4,           Yes         31/08/2022         31/10/2022         31/10/2022         50,000.0000         0.01           Yes         30/09/2022         30/11/2022         30/11/2022         50,000.0000         0.01           Yes         30/11/2022         30/11/2022         50,000.0000         0.01         0.01	MA Credit Opportunii		MAA8412AU)											
Yes       30/12/2022       30/12/2022       50,000.0000       0.03       1,         Yes       31/03/2023       31/03/2023       50,000.0000       0.03       1,         No       30/06/2023       30/06/2023       50,000.0000       0.03       1,         No       30/06/2023       30/06/2023       50,000.0000       0.03       1,         Ves       31/07/2022       31/07/2022       50,000.0000       0.01       4,         Ves       31/08/2022       31/07/2022       50,000.0000       0.01       4,         Ves       31/08/2022       31/07/2022       50,000.0000       0.01       4,         Ves       31/01/2022       31/10/2022       50,000.0000       0.01       4,         Ves       31/10/2022       31/11/2022       50,000.0000       0.01       4,         Ves       31/11/2022       30/11/2022       50,000.0000       0.01       4,01	31/07/2022	300.32	I	Yes	31/07/2022	31/07/2022	50,000.0000	0.01	300.32	1	I	I		
<ul> <li>Yes 30/12/2022 30/12/2022 50,000:0000 0.03 1, Yes 31/03/2023 31/03/2023 50,000:0000 0.03 1, No 30/06/2023 30/06/2023 50,000:0000 0.03 1, Yes 31/07/2022 50,000:0000 0.01 Yes 31/07/2022 31/07/2022 50,000:0000 0.01 Yes 31/08/2022 31/07/2022 50,000:0000 0.01 Yes 31/10/2022 31/10/2022 50,000:0000 0.01 Yes 31/10/2022 31/11/2022 50,000:0000 0.01 Yes 31/11/2022 30/11/2022 30/11/2022 50,000:0000 0.01 Yes 31/11/2022 30/11/2022 Yes Yes 30/11/2022 Yes Yes Yes Yes Yes Yes Yes Yes Yes Yes</li></ul>		300.32							300.32		•			
<ul> <li>Yes 30/12/2022 30/12/2022 50,000 0.03 1, Yes 31/03/2023 31/03/2023 50,000 0.03 1, No 30/06/2023 30/06/2023 50,000 0.03 1,</li> <li>No 30/06/2023 30/06/2023 50,000 0.01 0.03 1,</li> <li>Yes 31/07/2022 31/07/2022 50,000 0.01 0.01 Yes 31/08/2022 31/09/2022 50,000 0.001 0.01 Yes 31/10/2022 31/10/2022 50,000 0.001 0.01 Yes 31/11/2022 31/11/2022 50,000 0.000 0.01 Yes 31/11/2022 31/11/2022 50,000 0.000 0.01 Yes 31/11/2022 31/11/2022 50,000 0.01 Yes 31/11/2022 31/11/2022 31/11/2022 Yes Yes Yes Yes Yes Yes Yes Yes Yes Yes</li></ul>	MA Sustainable Futur		44594AU)											
<ul> <li>Ves 31/03/2023 31/03/2023 50,000 0.03 1,</li> <li>No 30/06/2023 30/06/2023 50,000 0.03 1,</li> <li>No 30/06/2023 30/06/2023 50,000 0.01</li> <li>Yes 31/07/2022 31/07/2022 50,000 0.01</li> <li>Yes 31/08/2022 31/09/2022 50,000 0.01</li> <li>Yes 31/10/2022 31/10/2022 50,000 0.01</li> <li>Yes 31/10/2022 31/10/2022 50,000 0.01</li> <li>Yes 31/11/2022 31/11/2022 50,000 0.01</li> <li>Yes 30/11/2022 30/11/2022 50,000 0.01</li> </ul>	30/12/2022	1,500.00	I	Yes	30/12/2022	30/12/2022	50,000.0000	0.03	1,500.00			ı		
No 30/06/2023 30/06/2023 50,000 0.03 1, Yes 31/07/2022 31/07/2022 50,000.0000 0.01 Yes 31/08/2022 31/08/2022 50,000.0000 0.01 Yes 30/09/2022 30/09/2022 50,000.0000 0.01 Yes 31/10/2022 31/10/2022 50,000.0000 0.01 Yes 30/11/2022 30/11/2022 50,000.0000 0.01	31/03/2023	1,470.00	ı	Yes	31/03/2023	31/03/2023	50,000.0000	0.03	1,470.00					
4.           -         Yes         31/07/2022         31/07/2022         50,000.0000         0.01           -         Yes         31/08/2022         31/07/2022         50,000.0000         0.01           -         Yes         31/08/2022         31/09/2022         50,000.0000         0.01           -         Yes         30/09/2022         30/09/2022         50,000.0000         0.01           -         Yes         31/10/2022         30/11/2022         50,000.0000         0.01           -         Yes         30/11/2022         30/11/2022         50,000.0000         0.01	30/06/2023	1,450.00	ı	No	30/06/2023	30/06/2023	50,000.0000	0.03	1,450.00					
<ul> <li>Yes 31/07/2022 31/07/2022 50,000:0000 0.01</li> <li>Yes 31/08/2022 31/08/2022 50,000:0000 0.01</li> <li>Yes 30/09/2022 30/09/2022 50,000:0000 0.01</li> <li>Yes 31/10/2022 31/10/2022 50,000:0000 0.01</li> <li>Yes 30/11/2022 30/11/2022 50,000:0000 0.01</li> </ul>		4,420.00							4,420.00	.	.			
281.54       -       Yes       31/07/2022       31/07/2022       50,000.0000       0.01         314.56       -       Yes       31/08/2022       31/08/2022       50,000.0000       0.01         317.42       -       Yes       30/09/2022       30/09/2022       50,000.0000       0.01         334.36       -       Yes       31/10/2022       31/10/2022       50,000.0000       0.01         328.40       -       Yes       30/11/2022       30/11/2022       50,000.0000       0.01	Moelis Australia Secu	red Loan Series A	. (MAA7333AU)											
314.56         -         Yes         31/08/2022         31/08/2022         50,000,0000         0.01           317.42         -         Yes         30/09/2022         30/09/2022         50,000,0000         0.01           334.36         -         Yes         31/10/2022         31/10/2022         50,000,0000         0.01           328.40         -         Yes         30/11/2022         30/11/2022         50,000,0000         0.01	31/07/2022	281.54	I	Yes	31/07/2022	31/07/2022	50,000.0000	0.01	281.54	I	I	I		
317,42         -         Yes         30/09/2022         30/09/2022         50,000.0000         0.01           334.36         -         Yes         31/10/2022         31/10/2022         50,000.0000         0.01           328.40         -         Yes         30/11/2022         30/11/2022         50,000.0000         0.01	31/08/2022	314.56	ı	Yes	31/08/2022	31/08/2022	50,000.0000	0.01	314.56					
334.36 - Yes 31/10/2022 31/10/2022 50,000.0000 0.01 328.40 - Yes 30/11/2022 30/11/2022 50,000.0000 0.01	30/09/2022	317.42	I	Yes	30/09/2022	30/09/2022	50,000.0000	0.01	317.42	I	ı	I		
328.40 - Yes 30/11/2022 30/11/2022 50,000.0000 0.01	31/10/2022	334.36	I	Yes	31/10/2022	31/10/2022	50,000.0000	0.01	334.36	I	ı	I		
	30/11/2022	328.40	I	Yes	30/11/2022	30/11/2022	50,000.0000	0.01	328.40			1		

Fund: IACO0001 docId: 60505:IAC00001:d1f89de6-aaf2-83a3-bd14-b40610f69c4e

# Investment Income Comparison

As at 30 June 2023

	General Ledger Details	er Details				<b>Corporate Action Details</b>	on Details			Differences	ces
Tran Date	Income	Tax Credits	Reconciled	Effective Date	<b>Record Date</b>	Units	Per Unit	Est. Income	Est. Tax Credits	Income	Tax Credits
31/12/2022	346.38	1	Yes	31/12/2022	31/12/2022	50,000.0000	0.01	346.38			
31/01/2023	360.61	1	Yes	31/01/2023	31/01/2023	50,000.0000	0.01	360.61	·		I
28/02/2023	321.24		Yes	28/02/2023	28/02/2023	50,000.0000	0.01	321.24			ı
31/03/2023	365.60		Yes	31/03/2023	31/03/2023	50,000.0000	0.01	365.60			
30/04/2023	358.57		Yes	30/04/2023	30/04/2023	50,000.0000	0.01	358.57			
31/05/2023	377.32		Yes	31/05/2023	31/05/2023	50,000.0000	0.01	377.32			
30/06/2023	376.57	'	No	30/06/2023	30/06/2023	50,000.0000	0.01	376.57			I
	4,082.57							4,082.57	.		.
Total	13,280.44	670.27						13,280.44	•		670.27
<b>Overseas Shares</b>											
Alibaba Group Holding Ltd. Sponsored ADR (BABA:NYSE)	Ig Ltd. Sponsored	ADR (BABA:NYSE)									
No income record	No income recorded or expected for the selected date range	or the selected da	ite range								
Lastminute.com NV (LMN:SWX)	(XWS:WM-		)								
No income record	No income recorded or expected for the selected date range	or the selected da	ite range								
Zoetis CI A (ZTS.NYS)	-		)								
2/09/2022	34.53	60.9	Yes			ı	ı	1	ı	34.53	6.09
2/12/2022	34.53	60.9	Yes			,	,			34.53	6.09
1/03/2023	29.84	5.27	Yes			,	ı			29.84	5.27
1/06/2023	39.84	7.03	Yes			ı	,	I		39.84	7.03
30/06/2023	103.36	18.24	Yes				·	ı		103.36	18.24
	242.10	42.72						•		242.10	42.72
Total	242.10	42.72								242.10	42.72
Unit Trusts											
Bennelong Funds Management Ltd (BAEP) Australian Equities Fund (BAE01)	nagement Ltd (BA	(EP) Australian Eq	uities Fund (BAE	(10)							
30/12/2022	147.72	80.40	Yes	30/12/2022	30/12/2022	6,476.6839	0.02	147.73			ı
30/06/2023	126.90	69.06	No	30/06/2023	30/06/2023	6,476.6839	0.02	126.90		ı	69.06
	274.62	149.46						274.63			69.06
Betahybrid Trading Managed Units Fully Paid (HBRD)	lanaged Units Full	y Paid (HBRD)									
16/08/2022	84.47	0.91	Yes	16/08/2022	1/08/2022	3,085.0000	0.03	84.47	0.91		
16/09/2022	96.65	0.91	Yes	16/09/2022	1/09/2022	3,085.0000	0.03	96.66	0.91	ı	ı
18/10/2022	96.86	40.03	Yes	18/10/2022	3/10/2022	3,085.0000	0.03	96.86	40.03	ı	ı
16/11/2022	112.31	40.03	Yes	16/11/2022	1/11/2022	3,085.0000	0.04	112.31	40.03		ı
16/12/2022	109.58	26.83	Yes	16/12/2022	1/12/2022	3,085.0000	0.04	109.58	26.83		ı
18/01/2023	114.10	42.47	Yes	18/01/2023	3/01/2023	3,085.0000	0.04	114.10	42.47		ı
16/02/2023	124.99	37.33	Yes	16/02/2023	1/02/2023	3,085.0000	0.04	124.99	37.32	I	0.01
Fund: IACO0001	0 - CO 0	109901900197									Page 4

Fund: IACO0001 docId: 60505:IAC00001:d1f89de6-aaf2-83a3-bd14-b40610f69c4e

٢	נ
Ζ	2
=	D
Ц	
٥	4
2	
Ξ	5
Ū	'n
C	2
Ž	2
Ć	5
Ć	j
<	٢

# Investment Income Comparison

As at 30 June 2023

		General Ledger Details	ter Details				<b>Corporate Action Details</b>	on Details			Differences	ces
110.65         20.14         Vice         1602/2023         10/32/2023         30/365/000         0.04         116.55         20.14         1           17.25.3         43.91         Vice         10/04/2023         30/365/000         0.04         118.55         4.33         -	Tran Date	Income		Reconciled	Effective Date	<b>Record Date</b>	Units	Per Unit	Est. Income	Est. Tax Credits	Income	Tax Credits
17.25         3.91         Vis         2004/2023         3.065/000         0.64         17.53         4.31	16/03/2023	110.65	29.14	Yes	16/03/2023	1/03/2023	3,085.0000	0.04	110.65	29.14		
118.85         0         0         0         1         8.55         0.05         1         0.05         1         0.05	20/04/2023	127.53	43.91	Yes	20/04/2023	3/04/2023	3,085.0000	0.04	127.53	43.91		
1420         355         Vec         1906/2023         706/2023         3065/003	16/05/2023	118.85	ı	Yes	16/05/2023	1/05/2023	3,085.0000	0.04	118.85			
15:5.3         4.49         No         3006/2023         3056:000         0.04         156:39         4499         ·           0100141         -         No         1,374.39         367.13         1,006.14         -         1,001.14           0100141         -         No         1,374.39         366.70         3,055.000         0.04         1,001.14         -         1,001.14           0100141         -         No         260/7.2022         39,948.0000         0.01         455.86         1         1,001.14           0101         -         Y         Y         S260/7.2022         39,948.0000         0.01         455.86         1         1,001.14           0101         -         Y         Y         S260/7.2022         39,948.0000         0.01         455.86         1         1,001.14           0101         -         Y         Y         Y         Y         Y         Y         Y         1,001.14           0101         Y	19/06/2023	142.01	39.59	Yes	19/06/2023	1/06/2023	3,085.0000	0.05	142.01	39.59		
346.3         346.13         1,374.39         346.12         1,374.39         346.12         1,000.14           000.14         -         No         -         -         -         1,000.14           000.15         Yes         2807/2022         39948.0000         001         435.86         -         (0.03)           43533         -         Yes         2909/2022         39948.0000         001         435.86         -         (0.03)           43533         -         Yes         2907/2023         39948.0000         001         435.86         -         (0.03)           43533         -         Yes         2702/2023         39948.0000         001         435.86         -         (0.03)           43534         -         Yes         2702/2023         39948.0000         001 <td>30/06/2023</td> <td>136.39</td> <td>44.98</td> <td>No</td> <td>30/06/2023</td> <td>30/06/2023</td> <td>3,085.0000</td> <td>0.04</td> <td>136.38</td> <td>44.98</td> <td></td> <td></td>	30/06/2023	136.39	44.98	No	30/06/2023	30/06/2023	3,085.0000	0.04	136.38	44.98		
C delat Amaltera Fund (FID)(T)         100014         .         100014         .         100014           Asset Fund (FIC)(A)(72)         100014         .		1,374.39	346.13						1,374.39	346.12	•	0.01
(00014)         No         10014         No         10014         10014         10014           2011         2011         1 </td <td>Bronte Capital Amalt</td> <td>hea Fund (BRONT):</td> <td>E)</td> <td></td> <td></td> <td></td> <td></td> <td></td> <td></td> <td></td> <td></td> <td></td>	Bronte Capital Amalt	hea Fund (BRONT):	E)									
000141         1         100014         1         100014         1         100014         1         100014         1         100014         1         100014         1         100014         1         100014         1         100014         1         100014         1         100014         1         100014         1         100014         1         100014         1         100014         1         100014         1         100014         1         100014         1         100014         100014         100014         100014         100014         100014         100014         100014         100014         100014         100014         100014         100014         100014         100014         100014         100014         100014         100114	30/06/2023	1,000.14	I	No			ı	ı	I	I	1,000.14	
721)       2301202       28072022       3948.0000       001       435.86       0       003         45533       1       Ves       28072022       3948.0000       001       435.86       0       003         45533       1       Ves       29072022       39948.0000       001       435.86       0       003         45533       1       Ves       29172022       39702022       39948.0000       001       435.86       0       003         45533       1       Ves       29172022       39702023       39948.0000       001       435.86       0       003         45584       1       Ves       29172023       39948.0000       001       455.86       0       003         45584       1       Ves       291072033       39948.0000       001       455.86       0       003         45584       1       Ves       290472033       39948.0000       001       455.86       0       003         45584       1       Ves       290472033       39057023       39948.0000       001       455.86       0       0         45584       1       Ves       290472033       290672023       39948.0000		1,000.14	.						•	.	1,000.14	
0         0	Digital Asset Fund (D	IIGITAL0721)										
0         1         43.88         0         1         43.86         0         0         43.86         0           455.83         1         1         1         1         1         1         1         1         1         1         1         1         0         0         0         0         0         0         0         0         0         0         0         0         0 </td <td>No income recor</td> <td>rded or expected f</td> <td>or the selected de</td> <td>ate range</td> <td></td> <td></td> <td></td> <td></td> <td></td> <td></td> <td></td> <td></td>	No income recor	rded or expected f	or the selected de	ate range								
435.83         ·         Ves         28/07/2022         39.48,0000         001         435.86         ·         (003)           435.83         ·         Ves         29/042/022         30/08/2022         39.48,0000         001         435.86         ·         (003)           453.83         ·         Ves         29/17/2022         39.48,0000         001         435.86         ·         (003)           453.83         ·         Ves         29/17/2022         39.48,0000         001         435.86         ·         (003)           453.83         ·         Ves         29/17/2022         39.48,0000         001         435.86         ·         (003)           453.84         ·         Ves         29/17/2023         39.48,0000         001         435.86         ·         (003)           455.84         ·         Ves         20/07/2023         39.48,0000         001         435.86         ·         (003)           455.84         ·         Ves         20/07/2023         39.48,0000         001         435.86         ·         (003)           455.84         ·         Ves         20/07/2023         39.48,0000         001         435.86         ·         (00	Kkr Credit Income Fu	ind (KKC)		)								
435.83       · <td>28/07/2022</td> <td>435.83</td> <td>I</td> <td>Yes</td> <td>28/07/2022</td> <td>28/07/2022</td> <td>39,848.0000</td> <td>0.01</td> <td>435.86</td> <td>ı</td> <td>(0.03)</td> <td>·</td>	28/07/2022	435.83	I	Yes	28/07/2022	28/07/2022	39,848.0000	0.01	435.86	ı	(0.03)	·
43583         -         Vec         23/09/2022         29/09/2022         39.48,0000         001         435.86         -         (003)           43583         -         Yes         23/11/2022         29/11/2022         39.48,0000         001         435.86         -         (003)           43583         -         Yes         23/11/2022         29/11/2022         39.48,0000         001         435.86         -         (003)           435.83         -         Yes         23/10/12023         39.48,0000         001         435.86         -         (003)           435.83         -         Yes         23/01/2023         39.48,0000         001         435.86         -         (003)           435.84         -         Yes         20/04/2023         30/03/2023         39.48,0000         001         435.86         -         (003)           435.84         -         Yes         30/04/2023         39.48,0000         001         435.86         -         (003)           435.84         -         Yes         30/04/2023         39/04/2023         39.48,0000         001         435.86         -         (003)           435.84         -         No         No	30/08/2022	435.83	ı	Yes	30/08/2022	30/08/2022	39,848.0000	0.01	435.86		(0.03)	
43583         ·         Yes         28/10/2022         28/10/2022         28/10/2022         28/10/2022         28/10/2022         39,848,0000         001         435.86         ·         (0.03)           43583         ·         Yes         29/11/2022         39,848,0000         001         435.86         ·         (0.03)           43583         ·         Yes         27/02/2023         39,848,0000         001         435.86         ·         (0.03)           43584         ·         Yes         31/01/2023         39,848,0000         001         435.86         ·         (0.03)           435.84         ·         Yes         30/03/2023         39,648,0000         001         435.86         ·         (0.03)           435.84         ·         Yes         30/03/2023         39,648,0000         001         435.86         ·         (0.03)           435.84         ·         Yes         30/03/2023         39,648,0000         001         435.86         ·         (0.03)           435.84         ·         Yes         30/04/2023         39,648,0000         001         435.86         ·         (0.03)           435.84         ·         Yes         Sebud-2023 <td< td=""><td>29/09/2022</td><td>435.83</td><td>I</td><td>Yes</td><td>29/09/2022</td><td>29/09/2022</td><td>39,848.0000</td><td>0.01</td><td>435.86</td><td>ı</td><td>(0.03)</td><td></td></td<>	29/09/2022	435.83	I	Yes	29/09/2022	29/09/2022	39,848.0000	0.01	435.86	ı	(0.03)	
43.5.3         i         ves         23/11/202         39/48,000         0.01         435.86         i         (003)           435.83         i         ves         23/12/023         39/48,000         0.01         435.86         i         (003)           435.83         i         ves         23/12/023         39/48,000         0.01         435.86         i         (003)           435.84         i         ves         37/02/023         39/48,000         0.01         435.86         i         (003)           435.84         i         ves         30/03/2023         39/48,0000         0.01         435.86         i         (003)           435.84         i         ves         30/03/2023         39/48,0000         0.01         435.86         i         i         i           435.84         i         ves         30/03/2023         39/48,0000         0.01         435.86         i	28/10/2022	435.83	I	Yes	28/10/2022	28/10/2022	39,848.0000	0.01	435.86	T	(0.03)	
43583         -         Ves         29/12/022         29/12/022         39,84,0000         001         435.86         -         (003)           43583         -         Ves         31/01/2023         31/01/2023         31/01/2023         33,848,0000         001         435.86         -         (003)           435.84         -         Ves         27/02/2023         2/02/2023         33,948,0000         001         435.86         -         (003)           435.84         -         Ves         28/04/2023         39,948,0000         001         435.86         -         (003)           435.84         -         No         29/06/2023         39,042/023         30,052/023         39,042/023	29/11/2022	435.83	ı	Yes	29/11/2022	29/11/2022	39,848.0000	0.01	435.86	ı	(0.03)	
43583         ·         Yes         31/01/2023         37/01/2023         39.848.0000         001         435.86         ·         (003)           43584         ·         Yes         27/02/2023         39.848.0000         001         435.86         ·         (003)           43584         ·         Yes         30/32/2023         39.848.0000         001         435.86         ·         (003)           43584         ·         Yes         30/32/2023         39.848.0000         001         435.86         ·         ·         (003)           435.84         ·         Yes         30/55/2023         39.848.0000         001         435.86         ·         ·         (003)           435.84         ·         Yes         30/55/2023         39.848.0000         001         435.86         ·         ·         (003)           435.60         ·         Yes         29/06/2023         29/06/2023         39.848.0000         001         435.86         ·	29/12/2022	435.83	ı	Yes	29/12/2022	29/12/2022	39,848.0000	0.01	435.86	ı	(0.03)	
43.583         -         Yes         27/02/2023         39,848,0000         0.01         435.86         -         (0.03)           43.584         -         Yes         30/03/2023         39,848,0000         0.01         435.86         -	31/01/2023	435.83	I	Yes	31/01/2023	31/01/2023	39,848.0000	0.01	435.86	I	(0.03)	
43.54         -         Yes         30/03/2023         30/03/2023         39,043.000         0.01         435.86         -	27/02/2023	435.83	I	Yes	27/02/2023	27/02/2023	39,848.0000	0.01	435.86	I	(0.03)	
43.5.84       -       Yes       28/04/2023       39,848,0000       0.01       435.86       -       -       -       -       -       -       -       435.84       -       -       435.86       - <t< td=""><td>30/03/2023</td><td>435.84</td><td>I</td><td>Yes</td><td>30/03/2023</td><td>30/03/2023</td><td>39,848.0000</td><td>0.01</td><td>435.86</td><td>I</td><td>ı</td><td></td></t<>	30/03/2023	435.84	I	Yes	30/03/2023	30/03/2023	39,848.0000	0.01	435.86	I	ı	
43.5.84       .       Yes       30/05/2023       30/05/2023       39,848.0000       0.01       435.86       . <td< td=""><td>28/04/2023</td><td>435.84</td><td>I</td><td>Yes</td><td>28/04/2023</td><td>28/04/2023</td><td>39,848.0000</td><td>0.01</td><td>435.86</td><td>I</td><td>I</td><td></td></td<>	28/04/2023	435.84	I	Yes	28/04/2023	28/04/2023	39,848.0000	0.01	435.86	I	I	
435.84       .       No       29/06/2023       29/06/2023       39,846.000       0.01       435.86       .<	30/05/2023	435.84	I	Yes	30/05/2023	30/05/2023	39,848.0000	0.01	435.86	I	ı	
,230.00       ,230.32       5,230.32       (0.24)         s Fund - Class A (MOELISCLASSA)       s Fund - Class A (MOELISCLASSA)       5,230.32       14,140.00         252.50       ves       ves       252.50       252.50         1440.00       ves       ves       14,140.00       14,140.00         404.00       ves       ves       14,140.00<	29/06/2023	435.84	I	No	29/06/2023	29/06/2023	39,848.0000	0.01	435.86	I	I	
s Fund - Class A (MOELISCLASSA)       z Fund - Class A (MOELISCLASSA)         252.50       v es       v es       14,140.00         4140.00       v es       v es       14,140.00         404.00       v es       v es       404.00         404.00       v es       v es       404.00         404.00       v es       v es       404.00         404.00       v es       v es       14,140.00         404.00       v es       v es       14,000         404.00       v es       v es       16,879.40         404.00       v es       v es       16,870.40         404.00       v es       v es       16,800.40         404.00       v es       v es       1,500.00		5,230.00	'						5,230.32	.	(0.24)	
252.50       .       Yes       .<	MA Real Asset Oppoi	rtunities Fund - Clá	ass A (MOELISCLA.	SSA)								
1,140.00       -       Yes       -       -       14,140.00         404.00       -       Yes       -       -       404.00         404.00       -       No       -       -       -       404.00         404.00       -       No       -       -       -       404.00         404.00       -       No       -       -       -       404.00         200.50       -       -       -       -       -       404.00         200.50       -       -       -       -       -       404.00         200.50       -       -       -       -       -       -       404.00         200.50       -       -       -       -       -       -       404.00         200.50       -       -       -       -       -       -       -       404.00         200.50       -	4/11/2022	252.50	ı	Yes							252.50	
404.00       .       Yes       404.00         404.00       .       No       404.00         404.00       .       No       .       404.00         200.50       .       .       .       .       404.00         200.50       .       .       .       .       .       404.00         200.50       .       .       .       .       .       .       404.00         200.50       .       .       .       .       .       .       .       404.00         .       .       .       .       .       .       .       .       .       .       .       .       404.00         . <td< td=""><td>7/02/2023</td><td>14,140.00</td><td>ı</td><td>Yes</td><td></td><td></td><td></td><td></td><td></td><td></td><td>14,140.00</td><td></td></td<>	7/02/2023	14,140.00	ı	Yes							14,140.00	
404.00     -     No     -     -     -     404.00       (200.50     -     -     -     -     -     404.00       (200.50     -     495.59     495.59     346.12     15,200.50       (1PBROCHAVE)     -     -     -     -     -       (1CBROCHAVE)     -     -     -     -     15,200.50       (100.00     -     Ves     -     -     -     1,500.00	5/05/2023	404.00	ı	Yes							404.00	
,200.50     -     -     -     15,200.50       ,079.65     495.59     346.12     16,200.40       ,079.65     495.59     346.12     16,200.40       ,070.00     Ves     -     -     1,500.00	30/06/2023	404.00	I	No			I	ı	I	I	404.00	
(,079.65         495.59         6,879.34         346.12         16,200.40           (LPBROOKHAVE)         .         .         .         .         15,200.40           (LDBROOKHAVE)         .         .         .         .         15,200.40		15,200.50	'						•		15,200.50	
(LPBROOKHAVE) 1,500.00 - Yes	Total	23,079.65	495.59						6,879.34	346.12	16,200.40	69.07
- Yes	Julisted Shares & Equ	uities										
1,500.00 - Yes	LP Brookhaven Villag	ge Fund (LPBROOK	(HAVE)									
	3/02/2023	1,500.00	ı	Yes			I	ı		I	1,500.00	•

Fund: ACO0001
docrd: 60505:IAC00001:d1f89de6-aaf2-83a3-bd14-b40610f69c4e

# Investment Income Comparison

As at 30 June 2023

	General Ledger Details	ger Details			<b>Corporate Action Details</b>	tion Details			Differences	ces
Tran Date	Income	Income Tax Credits Reconciled	Reconciled	Effective Date Record Date	Units	Per Unit	Est. Income	Units Per Unit Est. Income Est. Tax Credits	Income	Income Tax Credits
4/05/2023	1,500.00		Yes		1		I	1	1,500.00	
30/06/2023	1,500.00	1	Yes		ı	I	I	ı	1,500.00	I
	4,500.00						•		4,500.00	
Total	4,500.00						•		4,500.00	
TOTALS	58,910.34	58,910.34 6,799.19					33,204.50	5,936.73	25,705.93	782.06

## Accrued Capital Gains For the year ended 30 June 2023

	Date Acquired	Units	Market Value	Cost Base Used	Cost Base Adjustment	Gain Method	Adjusted Cost	Gain/Loss
Capital Gains Tax Assets								
205 0576 Morphiceef Ordinary Fully Paid (MEC)								
	28/03/2019	55,500.0000	56,055.00	50,004.95	ı	Discount	50,004.95	6,050.05
	21/06/2019	22,500.0000	22,725.00	20,047.03	ı	Discount	20,047.03	2,677.97
	3/03/2020	410.0000	414.10	408.40	ı	Discount	408.40	5.70
	6/08/2020	215.0000	217.15	202.32		Discount	202.32	14.83
		78,625.0000	79,411.25	70,662.70	•		70,662.70	8,748.55
205 0660 Commonwealth Bank. (CBA)	9110/11/0		50 135 00	0000878		Discount		15 315 DD
	0107/11/2		50 125 00			DISCOULIE	24 820 00	15 215 M
205 1589 Mineral Resources. (MIN)		0000.000	00.001,00	00.020,46			00.020,46	00.616,61
~	28/06/2023	227.0000	16,214.61	15,955.40	I	Other	15,955.40	259.21
		227.0000	16,214.61	15,955.40	•		15,955.40	259.21
205 2 L1 CAPITAL LONG SHORT - RETAIL (LSF)								
	20/03/2019	10,826.0000	30,421.06	15,823.35	I	Discount	15,823.35	14,597.71
	20/03/2023	7,614.0000	21,395.34	20,275.52		Other	20,275.52	1,119.82
		18,440.0000	51,816.40	36,098.87	•		36,098.87	15,717.53
205 2490 MA Financial Group Limited (MAF)								
	16/03/2023	5,000.0000	25,400.00	20,622.66	'	Other	20,622.66	4,777.34
		5,000.0000	25,400.00	20,622.66	•		20,622.66	4,777.34
205 2630 Qualitas Limited (QAL)								
	21/12/2021	4,000.0000	10,760.00	10,020.00		Discount	10,020.00	740.00
	24/01/2022	4,149.0000	11,160.81	10,017.81	ı	Discount	10,017.81	1,143.00
		8,149.0000	21,920.81	20,037.81	•		20,037.81	1,883.00
205 2667 Bennelong Funds Management Ltd (BAEP) Australian Equities Fund (BAE01)	n Equities Fund (BAE01)							
	20/01/2022	6,476.6839	15,084.84	20,030.00	38.51	Loss	19,991.49	(4,906.65)
		6,476.6839	15,084.84	20,030.00	38.51		19,991.49	(4,906.65)
205 2672 Regal Asian Investments Limited (RG8)								
	22/11/2022	14,563.0000	30,436.67	30,032.78	ı	Other	30,032.78	403.89
		14,563.0000	30,436.67	30,032.78	·		30,032.78	403.89
205 2711 Nickel Industries Limited (NIC)								
	26/06/2023	17,679.0000	15,645.92	16,019.49	ı	Loss	16,019.49	(373.57)
		17,679.0000	15,645.92	16,019.49	•		16,019.49	(373.57)
207 00000 Bronte Capital Amalthea Fund (BRONTE)				0 07 L 0 0			10 07 L 000	07 020 7 0
	0707/G0/17	49.0430	67.17C,421	10.040,22	1	DISCOURT	10.040,66	24,978.48

Fund: IACO0001 docId: 60505:IAc00001:d1f89de6-aaf2-83a3-bd14-b40610f69c4e

Δ	
Z	
E	
2	
Ē	
Ъ	
ร	
0	
Z	
8	
Ă	

## Accrued Capital Gains For the year ended 30 June 2023

	Date Acquired	Units	Market Value	Cost Base Used	Cost Base Adjustment	Gain Method	Adjusted Cost	Gain/Loss
207 00001 MA Real Asset Opportunities Fund - Class A (MOELISCLASSA)	(CLASSA)	49.6430	124,527.29	99,548.81	•		99,548.81	24,978.48
	22/10/2020	20,200.0000	15,434.82	20,000.00	8,623.41	Discount	11,376.59	4,058.23
		20,200.0000	15,434.82	20,000.00	8,623.41		11,376.59	4,058.23
207 0116 Kkr Credit Income Fund (KKC)								
	4/08/2020	21,500.0000	41,280.00	40,641.72	2,850.37	Discount	37,791.35	3,488.65
	1.707/60/7	18,348.0000	35,228.16 76 ED0 16	40,042.64 00 604 36	1,840.91 A 601 30	LOSS	38,201./3 75 002 00	(/C.9/3.)) E1E AO
207 200 Betahybrid Trading Managed Units Fully Paid (HBRD)	20/03/2019	3.085.0000	30.911.70	30.760.40	254.74	Discount	30.505.66	406.04
		3,085.0000	30,911.70	30,760.40	254.74	5	30,505.66	406.04
208 00000 LP Brookhaven Village Fund (LPBROOKHAVE)								
	23/11/2021	100,000.0000	104,000.00	1 00,000.00	4,500.00	Discount	95,500.00	8,500.00
		100,000.0000	104,000.00	100,000.00	4,500.00		95,500.00	8,500.00
208 10003 Harvest Lane Asset Management Abs Ret (FHT0042AU)	2AU)							
	7707/1.0/07	15,645.7796 15,645,7796	22,326.53	20,000.00		Discount	20,000.00	2,326.53
208 10004 Bombora Special Investments Growth (BIM8414AU)	ALI)		00.040.44	00.000.02			00.000.02	00.040.4
	21/01/2022	13,455.3283	23,371.91	30,000.00		Loss	30,000.00	(6,628.09)
		13,455.3283	23,371.91	30,000.00	•		30,000.00	(6,628.09)
208 10005 L1 Capital Catalyst Founders (ETL0511AU)								
	31/08/2021	26,652.4500	32,555.97	30,000.00	I	Discount	30,000.00	2,555.97
		26,652.4500	32,555.97	30,000.00	•		30,000.00	2,555.97
	21/09/2022	50,000.0000	50,500.00	50,000.00		Other	50,000.00	500.00
		50,000.0000	50,500.00	50,000.00	•		50,000.00	500.00
208 8297 Moelis Australia Secured Loan Series A (MAA7333AU)	(							
	16/06/2021	50,000.0000	50,000.00	50,000.00	I	N/A	50,000.00	ı
		50,000.0000	50,000.00	50,000.00	·		50,000.00	·
208 8311 1851 Emerging Companies (PIM5565AU)	23/06/2021	33,962.7768	44,606.71	50,000.00	5.69	Loss	49,994.31	(5,387.60)
		33,962.7768	44,606.71	50,000.00	5.69		49,994.31	(5,387.60)
227 00009 Zoetis CI A (ZTS.NYS)	22/03/2021	125.0000	32,321.75	24,946.57		Discount	24,946.57	7,375.18
		125.0000	32,321.75	24,946.57	•		24,946.57	7,375.18

Fund: IACO0001 docId: 60505:IAC00001:d1f89de6-aaf2-83a3-bd14-b40610f69c4e

## Accrued Capital Gains For the year ended 30 June 2023

	Date Acquired	Units		Market Value Cost Base Used	Cost Base Adjustment	Gain Method	Adjusted Cost	Gain/Loss
227 0139 Alibaba Group Holding Ltd. Sponsored ADR (BABA:NYSE)	3A:NYSE)							
	22/03/2021	80.0000	10,012.00	24,585.78	ı	Loss	24,585.78	(14,573.78)
		80.000	10,012.00	24,585.78	•		24,585.78	(14,573.78)
227 0182 Lastminute.com NV (LMN:SWX)								
	11/02/2022	865.0000	41,065.88	56,643.01		Loss	56,643.01	(15,577.13)
		865.0000	41,065.88	56,643.01	•		56,643.01	(15,577.13)
242 0008 FTX Token (FTT:CRYPTO)								
	1/12/2022	3,202.080000000	ı	3,202.08	I	Loss	3,202.08	(3,202.08)
		3,202.080000000	•	3,202.08	•		3,202.08	(3,202.08)
Less Discounting								(15,890.38)
TOTALS			964,208.22	934,650.72	18,113.63		916,537.09	31,780.75
GRAND TOTAL								31,780.75

Provision for Deferred Income Tax = 31,780.75 x 0.15 = 4,767.11

٢	נ
Ζ	
Ξ	)
~	
ü	1
ī	ร่
C	2
Ž	
C	)
	2
_	۰.

## Realised Capital Gains For the year ended 30 June 2023

Capital Gains Worksheet						
	Date Acquired	Date Date Acquired Disposed	Units	Amount Received	Amount Cost Base Received Used	
205 0176 ARGO Investments (ARG)						
	9/11/2016	9/11/2016 28/09/2022	983.0000	8,777.85	7,057.94	
			983.0000	8,777.85	7,057.94	
205 1462 MSL Solutions Limited (MSL)						
	13/02/2020	3/02/2020 17/02/2023	110,000.0000	32,450.00	8,589.44	
	26/10/2021	26/10/2021 17/02/2023	72,185.0000	21,294.58	15,000.00	
			182,185.0000	53,744.58	23,589.44	
205 15 Future Generation Global Investment Company Limited (FG	pany Limited (FG					

	Date Acquired	Date Disposed	Units	Amount Received	Cost Base Used	Cost Base Gain Adjustment Method	Adjusted Cost	Gain/Loss	Losses Recouped
205 0176 ARGO Investments (ARG)	9/11/2016	9/11/2016 28/09/2022	983.0000	8,777.85	7,057.94	- Discount	7,057.94	1,719.91	1,719.91
			983.0000	8,777.85	7,057.94		7,057.94	1,719.91	1,719.91
205 1462 MSL Solutions Limited (MSL)						i			
	13/02/2020	17/02/2023	110,000.0000	32,450.00	8,589.44	- Discount		23,860.56	10,281.71
	26/10/2021	17/02/2023	72,185.0000	21,294.58	15,000.00	- Discount	15,000.00	6,294.58	
			182, 185.0000	53,744.58	23,589.44		23,589.44	30,155.14	10,281.71
205 15 Future Generation Global Investment Company Limited (FG	mpany Limited (FG								
	2/02/2017	22/11/2022	3,843.0000	4,452.98	4,097.30	- Discount	4,097.30	355.68	I
	10/08/2018	22/11/2022	6,067.0000	7,029.97	8,381.67	- Loss	8,381.67	(1,351.70)	I
	10/08/2018	23/11/2022	15,933.0000	18,461.95	22,011.73	- Loss	22,011.73	(3,549.78)	ı
	30/08/2018	22/11/2022	14,300.0000	16,569.75	19,755.71	- Loss	19,755.71	(3,185.96)	I
	27/09/2018	22/11/2022	11,194.0000	12,970.76	15,000.00	- Loss	15,000.00	(2,029.24)	I
			51,337.0000	59,485.41	69,246.41	•	69,246.41	(9,761.00)	•
205 2243 Uniti Group Limited (UWL)									
	18/09/2020	4/08/2022	5,989.0000	29,316.16	8,513.74	- Discount	8,513.74	20,802.42	I
			5,989.0000	29,316.16	8,513.74	•	8,513.74	20,802.42	•
205 2372 Tribeca Global Natural Resources Limited (TGF)	ed (TGF)								
	27/01/2022 22/06/2023	22/06/2023	11,111.0000	19,533.84	29,921.47	- Loss	29,921.47	(10,387.63)	I
			11,111.0000	19,533.84	29,921.47	•	29,921.47	(10,387.63)	•
205 2668 Polynovo Ordinary Fully Paid (PNV)									
	21/01/2022 11/08/2022	11/08/2022	10,204.0000	22,118.33	15,019.88	- Other	15,019.88	7,098.45	7,098.45
	í		10,204.0000	22,118.33	15,019.88		15,019.88	7,098.45	7,098.45
בטו טטטטט בו טוונב כפטונפו אווופונו ובפ דמוומ (באסואו ב)				CO FOF	07717			10.01	
	0707/60/17	1/0/1/2022	0577.0	497.03	۲.IC4			40.C4	
207 00008 Diaital Accat Erind (DIGITAL 0721)			0.2250	497.03	451.19		451.19	45.84	•
	25/06/2021	2202/21/1	3 241 0100	3,202,08	3.241.01	(1.24) LOSS	3.747.75	(40.17)	I
	75/06/2021	CCUC/C1/CC	21 759 0000	71 /07 58	21 758 QQ		7176731	(769 73)	
	1 202 100 102			00: / CL' 1-7	25 MM M		JE UUD EE		
208 8309 MA Cradit Onnorth nitias Frind	(I I I I I I I I I I I I I I I I I I I		0000.000'rz	00.000/12	00.000,02		00.000,02		
	21/09/2021	21/09/2021 12/08/2022	50,000.0000	51,405.00	50,000.00	- Other	50,000.00	1,405.00	1,405.00
			50,000.0000	51,405.00	50,000.00		50,000.00	1,405.00	1,405.00

Fund: IACO0001 docrd: 60505:IAC00001:d1f89de6-aaf2-83a3-bd14-b40610f69c4e

## Realised Capital Gains For the year ended 30 June 2023

Capital Gains Worksheet	Date Date Accuired Disnoced	Date Disnosed	Units	Amount Bereived	Cost Base Ilsed	Cost Base Gain Adjustment Method	Gain Method	Adjusted Cost Gain/Loss	Gain/Loss	Losses
		norodria			5000					
Current year CG - discount method									10,384.17	1
Current year CG - other method									309.14	309.14
Less discounting									(17,153.85)	ı
TOTALS				269,577.86	269,577.86 228,800.07	(9:56)		228,809.63	228,809.63 34,307.69 20,814.21	20,814.21

As at 30 June 2023

	Account Number	Cash/ Journal	Batch	Details	Debit \$	Credit \$
1/07/2022 2	290 0001	С	2	BPAY TO TAX OFFICE PAYMENTS	-	962.00
1/07/2022 5	500 0001	J	101	End of Year Master Clearing Account Balancin	962.00	-
1/07/2022 (	000	J	101	End of Year Master Clearing Account Balancin	-	962.00
1/07/2022 2	207 00000	С	325	Mgt Fees Sale of Bronte Capital Amalthea Fun	-	497.03
1/07/2022 8	302 0011	С	326	Bronte Mgt Fees	497.03	-
1/07/2022 5	500 0001	С	343	BPAY TO TAX OFFICE PAYMENTS	962.00	-
15/07/2022 2	290 0001	С	3	KKR Credit Incom S00101269442	606.68	-
15/07/2022 2	290 0001	С	4	BENNELONG FUNDS Distribution BFL00	661.14	-
15/07/2022 2	290 0001	С	5	PP TO SAGE ALLIANCE	-	931.98
15/07/2022 8	302 0008	С	50	PP TO SAGE ALLIANCE	931.98	-
15/07/2022 3	310 0002	С	93	KKR Credit Incom S00101269442	-	606.68
15/07/2022 3	310 0002	С	94	BENNELONG FUNDS Distribution BFL00	-	661.14
18/07/2022 2	290 0001	С	6	HBRD DST 001279111926	73.98	-
18/07/2022 3	310 0002	С	70	HBRD AUD EST 0.0229 FRANKED, 30% CTR, D	-	73.98
22/07/2022 2	290 0001	С	7	1851 18510003118924	1,193.60	-
22/07/2022 3	310 0002	С	95	1851 18510003118924	-	1,193.60
25/07/2022 2	290 0001	С	8	L1 Capital Catal Dist L1 Capital Ca	689.38	-
25/07/2022 3	310 0002	С	96	L1 Capital Catal Dist L1 Capital Ca	-	689.38
28/07/2022 2	290 0001	С	9	MA COF 0011045600	331.33	-
28/07/2022 2	290 0001	С	10	Digital Asset Fu DAF072022 47	5,568.75	-
28/07/2022 3	310 0002	С	97	MA COF 0011045600	-	331.33
28/07/2022 3	310 0002	С	98	Digital Asset Fu DAF072022 47	-	5,568.75
28/07/2022 6	507 0116	J	306	KKC AUD DRP SUSP	-	435.83
28/07/2022 3	310 0002	J	306	KKC AUD DRP SUSP	435.83	-
29/07/2022 2	290 0001	С	11	MACQUARIE CMA INTEREST PAID	26.94	-
29/07/2022 2	290 0001	С	12	SuperChoice P/L PC280722-194756067	1,157.55	-
29/07/2022 2	290 0001	С	13	MA SLS ClassA 0011045600	263.27	-
29/07/2022 6	590 0001	С	51	MACQUARIE CMA INTEREST PAID	-	26.94
29/07/2022 7	702 00001	С	52	SuperChoice P/L PC280722-194756067	-	1,157.55
29/07/2022 3	310 0002	С	99	MA SLS ClassA 0011045600	-	263.27
31/07/2022 6	508 8297	J	73	MAA7333AU Distribution for 31/07/2022	-	281.54
31/07/2022 3	310 0002	J	73	MAA7333AU Distribution for 31/07/2022	281.54	-
31/07/2022 6	508 8309	J	253	MAA8412AU Distribution for 31/07/2022	-	300.32
31/07/2022 3	310 0002	J	253	MAA8412AU Distribution for 31/07/2022	300.32	-
1/08/2022 3	310 0002	С	73	MAA7333AU Distribution for 31/07/2022	-	281.54
1/08/2022 3	310 0002	С	253	MAA8412AU Distribution for 31/07/2022	-	300.32
4/08/2022 2	290 0001	С	14	MBC BIDCO SCHEME S00101269442	628.85	-
4/08/2022 2	290 0001	С	15	MBC BIDCO SCHEME S00101269442	29,316.16	-
4/08/2022 6	505 2243	J	71	UWL AUD 0.105 SPEC, 0.105 FRANKED, 30% C	-	628.85
4/08/2022 3	310 0002	J	71	UWL AUD 0.105 SPEC, 0.105 FRANKED, 30% C	628.85	-
4/08/2022 3	310 0002	С	71	UWL AUD 0.105 SPEC, 0.105 FRANKED, 30% C	-	628.85
4/08/2022 2	205 2243	С	250	MBC BIDCO SCHEME S00101269442	-	29,316.16
11/08/2022 2	290 0001	С	16	DB CNT22448362 SELL 10204 PNV	22,118.33	-

As at 30 June 2023

Date	Account Number	Cash/ Journal	Batch	Details	Debit \$	Credit \$
11/08/2022	290 0001	С	17	KKR Credit Incom S00101269442	435.83	-
11/08/2022	205 2668	С	243	DB CNT22448362 SELL 10204 PNV	-	22,118.33
11/08/2022	310 0002	С	306	KKC AUD DRP SUSP	-	435.83
12/08/2022	290 0001	С	18	MA COF 0011045600	300.32	-
12/08/2022	290 0001	С	19	MA COF 0011045600	51,405.00	-
12/08/2022	208 8309	С	235	MA COF 0011045600	-	51,405.00
16/08/2022	290 0001	С	20	HBRD DST 001280020118	84.47	-
16/08/2022	290 0001	С	21	PP TO SAGE ALLIANCE	-	931.98
16/08/2022	802 0008	С	53	PP TO SAGE ALLIANCE	931.98	-
16/08/2022	607 200	J	75	HBRD AUD EST 0.000684529 FRANKED, 30%	-	84.47
16/08/2022	310 0002	J	75	HBRD AUD EST 0.000684529 FRANKED, 30%	84.47	-
16/08/2022	310 0002	С	75	HBRD AUD EST 0.000684529 FRANKED, 30%	-	84.47
23/08/2022	290 0001	С	22	MA SLS ClassA 0011045600	281.54	-
30/08/2022	607 0116	J	307	KKC AUD DRP SUSP	-	435.83
30/08/2022	310 0002	J	307	KKC AUD DRP SUSP	435.83	-
31/08/2022	290 0001	С	23	MACQUARIE CMA INTEREST PAID	118.79	-
31/08/2022	690 0001	С	54	MACQUARIE CMA INTEREST PAID	-	118.79
31/08/2022	608 8297	J	81	MAA7333AU Distribution for 31/08/2022	-	314.56
31/08/2022	310 0002	J	81	MAA7333AU Distribution for 31/08/2022	314.56	-
1/09/2022	310 0002	С	81	MAA7333AU Distribution for 31/08/2022	-	314.56
2/09/2022	290 0007	С	328	ZTS	34.53	-
2/09/2022	627 00009	С	333	ZTS	-	34.53
8/09/2022	605 2630	J	254	QAL AUD 0.04 FRANKED, 30% CTR	-	325.96
8/09/2022	310 0002	J	254	QAL AUD 0.04 FRANKED, 30% CTR	325.96	-
8/09/2022	310 0002	С	254	QAL AUD 0.04 FRANKED, 30% CTR	-	325.96
9/09/2022	290 0001	С	24	SuperChoice P/L PC080922-177953053	1,173.10	-
9/09/2022	702 00001	С	55	SuperChoice P/L PC080922-177953053	-	1,173.10
12/09/2022	290 0001	С	25	MA REAL AST 0011045600	121.20	-
12/09/2022	310 0002	С	320	MA REAL AST 0011045600	-	121.20
14/09/2022	290 0001	С	26	KKR Credit Incom S00101269442	435.83	-
14/09/2022	310 0002	С	307	KKC AUD DRP SUSP	-	435.83
16/09/2022	290 0001	С	27	HBRD DST 001283629440	96.65	-
16/09/2022	290 0001	С	28	Argo Investments S00101269442	167.11	-
16/09/2022	290 0001	С	29	PP TO SAGE ALLIANCE	-	931.98
16/09/2022	802 0008	С	56	PP TO SAGE ALLIANCE	931.98	-
16/09/2022	605 0176	I	78	ARG AUD 0.17 FRANKED, 30% CTR, DRP 2% DI	-	167.11
16/09/2022			78	ARG AUD 0.17 FRANKED, 30% CTR, DRP 2% DI	167.11	-
16/09/2022		C	78	ARG AUD 0.17 FRANKED, 30% CTR, DRP 2% DI	-	167.11
16/09/2022		I	82	HBRD AUD EST 0.0007 FRANKED, 30% CTR, D	-	96.65
16/09/2022		, 	82	HBRD AUD EST 0.0007 FRANKED, 30% CTR, D	96.65	-
16/09/2022		C	82	HBRD AUD EST 0.0007 FRANKED, 30% CTR, D	-	96.65
21/09/2022		C	30	MA SLS ClassA 0011045600	314.56	-
21/09/2022		C	31	BPAY TO MA SUSTAINABLE FUTURE FUND	-	50,000.00

As at 30 June 2023

Credit \$	Debit \$	Details	Batch	Cash/ Journal	Account Number	
-	50,000.00	BPAY TO MA SUSTAINABLE FUTURE FUND	251	С	208 10006	21/09/2022
	1,179.38	MEC DIVIDEND SEP22/00800649	32	С	290 0001	23/09/2022
1,179.38	-	MEC AUD 0.015 FRANKED, 30% CTR, DRP NIL	83	J	605 0576	23/09/2022
	1,179.38	MEC AUD 0.015 FRANKED, 30% CTR, DRP NIL	83	J	310 0002	23/09/2022
1,179.38	-	MEC AUD 0.015 FRANKED, 30% CTR, DRP NIL	83	С	310 0002	23/09/2022
-	8,777.85	DB CNT22629048 SELL 983 ARG	33	С	290 0001	28/09/2022
8,777.85	-	DB CNT22629048 SELL 983 ARG	236	С	205 0176	28/09/2022
	1,050.00	CBA FNL DIV 001280822903	34	С	290 0001	29/09/2022
1,050.00	-	CBA AUD 2.1 FRANKED, 30% CTR, DRP NIL DIS	76	J	605 0660	29/09/2022
-	1,050.00	CBA AUD 2.1 FRANKED, 30% CTR, DRP NIL DIS	76	J	310 0002	29/09/2022
1,050.00	-	CBA AUD 2.1 FRANKED, 30% CTR, DRP NIL DIS	76	С	310 0002	29/09/2022
435.83	-	KKC AUD DRP SUSP	308	J	607 0116	29/09/2022
-	435.83	KKC AUD DRP SUSP	308	J	310 0002	29/09/2022
	161.09	MACQUARIE CMA INTEREST PAID	35	С	290 0001	30/09/2022
-	487.17	LSF FNL DIV 001284765428	36	С	290 0001	30/09/2022
	325.96	QAL PAYMENT 001284898640	37	С	290 0001	30/09/2022
161.09	-	MACQUARIE CMA INTEREST PAID	57	С	690 0001	30/09/2022
487.17	-	LSF AUD 0.045 FRANKED, 30% CTR, DRP NIL D	84	J	605 2	30/09/2022
	487.17	LSF AUD 0.045 FRANKED, 30% CTR, DRP NIL D	84	J	310 0002	30/09/2022
487.17	-	LSF AUD 0.045 FRANKED, 30% CTR, DRP NIL D	84	С	310 0002	30/09/2022
317.42	-	MAA7333AU Distribution for 30/09/2022	86	J	608 8297	30/09/2022
-	317.42	MAA7333AU Distribution for 30/09/2022	86	J	310 0002	30/09/2022
317.42	-	MAA7333AU Distribution for 30/09/2022	86	С	310 0002	3/10/2022
-	938.48	SuperChoice P/L PC041022-135599458	38	С	290 0001	6/10/2022
981.00	-	BPAY TO TAX OFFICE PAYMENTS	39	С	290 0001	6/10/2022
938.48	-	SuperChoice P/L PC041022-135599458	58	С	702 00001	6/10/2022
-	981.00	BPAY TO TAX OFFICE PAYMENTS	59	С	860 0004	6/10/2022
59.00	-	BPAY TO ASIC	40	С	290 0001	7/10/2022
-	59.00	BPAY TO ASIC	60	С	825 0003	7/10/2022
	435.83	KKR Credit Incom S00101269442	41	С	290 0001	13/10/2022
435.83	-	KKC AUD DRP SUSP	308	С	310 0002	13/10/2022
931.98	-	PP TO SAGE ALLIANCE	42	С	290 0001	14/10/2022
	931.98	PP TO SAGE ALLIANCE	61	С	802 0008	14/10/2022
	96.86	HBRD DST 001285159778	43	С	290 0001	18/10/2022
96.86	-	HBRD AUD EST 0.0303 FRANKED, 30% CTR, D	88	J	607 200	18/10/2022
	96.86	HBRD AUD EST 0.0303 FRANKED, 30% CTR, D	88	J	310 0002	18/10/2022
96.86	-	HBRD AUD EST 0.0303 FRANKED, 30% CTR, D	88	C	310 0002	18/10/2022
	317.42	MA SLS ClassA 0011045600	44	С	290 0001	24/10/2022
	1,796.80	FGG - Future Gen S00101269442	45	С		25/10/2022
1,796.80	-	FGG AUD 0.035 FRANKED, 30% CTR, DRP NIL	89	J		25/10/2022
	1,796.80	FGG AUD 0.035 FRANKED, 30% CTR, DRP NIL	89	J		25/10/2022
1,796.80	-	FGG AUD 0.035 FRANKED, 30% CTR, DRP NIL	89	C		25/10/2022
435.83	-	KKC AUD DRP SUSP	309	I		28/10/2022

As at 30 June 2023

	Account Number	Cash/ Journal	Batch	Details	Debit \$	Credit \$
/10/2022	310 0002	J	309	KKC AUD DRP SUSP	435.83	-
/10/2022	290 0001	С	46	MACQUARIE CMA INTEREST PAID	192.90	-
/10/2022	290 0001	С	47	SuperChoice P/L PC281022-118768419	938.48	-
/10/2022	690 0001	С	62	MACQUARIE CMA INTEREST PAID	-	192.90
/10/2022	702 00001	С	63	SuperChoice P/L PC281022-118768419	-	938.48
/10/2022	608 8297	J	258	MAA7333AU Distribution for 31/10/2022	-	334.36
/10/2022	310 0002	J	258	MAA7333AU Distribution for 31/10/2022	334.36	-
11/2022	290 0001	С	48	PERPETUAL LTD Brookhaven Distrib	424.29	-
1/2022	310 0002	С	258	MAA7333AU Distribution for 31/10/2022	-	334.36
1/2022	310 0002	С	319	PERPETUAL LTD Brookhaven Distrib	-	424.29
11/2022	290 0001	С	194	MA REAL AST 0011045600	252.50	-
1/2022	607 00001	С	197	MA REAL AST 0011045600	-	252.50
/11/2022	290 0001	С	193	KKR Credit Incom S00101269442	435.83	-
/11/2022	310 0002	С	309	KKC AUD DRP SUSP	-	435.83
/11/2022	290 0001	С	191	HBRD DST 001285612720	112.31	-
/11/2022	290 0001	С	192	PP TO SAGE ALLIANCE	-	931.98
/11/2022	802 0008	С	198	PP TO SAGE ALLIANCE	931.98	-
/11/2022	607 200	I	259	HBRD AUD EST 0.0303 FRANKED, 30% CTR, D	-	112.31
/11/2022	310 0002	J	259	HBRD AUD EST 0.0303 FRANKED, 30% CTR, D	112.31	-
/11/2022	310 0002	C	259	HBRD AUD EST 0.0303 FRANKED, 30% CTR, D	-	112.31
/11/2022		С	190	MA SLS ClassA 0011045600	334.36	-
/11/2022		С	188	DB CNT22836269 SELL 35404 FGG	41,023.46	-
/11/2022	290 0001	С	189	DB CNT22833516 BUY 14563 VG8	-	30,032.78
/11/2022	205 15	С	237	DB CNT22836269 SELL 35404 FGG	-	41,023.46
/11/2022	205 2712	С	245	DB CNT22833516 BUY 14563 VG8	30,032.78	-
/11/2022	290 0001	С	187	DB CNT22836555 SELL 15933 FGG	18,461.95	-
/11/2022	205 15	С	238	DB CNT22836555 SELL 15933 FGG	-	18,461.95
	205 2712	С	261	VG8 ASX Code Change to RG8	-	30,032.78
/11/2022	205 2672	С	261	VG8 ASX Code Change to RG8	30,032.78	-
/11/2022	607 0116	J	313	KKC AUD DRP SUSP	-	435.83
	310 0002	J	313	KKC AUD DRP SUSP	435.83	-
/11/2022	290 0001	C	185	MACQUARIE CMA INTEREST PAID	231.06	-
/11/2022	290 0001	С	186	MYSTATE - AMM	-	50,000.00
/11/2022	690 0001	С	199	MACQUARIE CMA INTEREST PAID	-	231.06
/11/2022	201 0010	С	246	MYSTATE - AMM	50,000.00	-
/11/2022	608 8297	I	263	MAA7333AU Distribution for 30/11/2022	-	328.40
	310 0002		263	MAA7333AU Distribution for 30/11/2022	328.40	-
	310 0002	C	263	MAA7333AU Distribution for 30/11/2022	-	328.40
	242 0008	C	321	Digital Split	3,202.08	-
	207 00008	C	322	FX Split of Digital Asset Fund	-,	3,202.08
12/2022		C	183	Audit lacono Super	-	440.00
12/2022		C	184	IACO001	-	2,890.00
	801 0005	C	200	Audit Iacono Super	440.00	2,050.00

As at 30 June 2023

Credit \$	Debit \$	Details	Batch	Cash/ Journal	Account Number	Date
-	2,890.00	IACO001	230	С	801 0001	2/12/2022
-	34.53	ZTS	329	С	290 0007	2/12/2022
34.53	-	ZTS	334	С	627 00009	2/12/2022
-	1,173.10	SuperChoice P/L PC021222-103167497	182	С	290 0001	5/12/2022
1,173.10	-	SuperChoice P/L PC021222-103167497	201	С	702 00001	5/12/2022
-	1,179.38	MEC DIVIDEND DEC22/00800647	181	С	290 0001	8/12/2022
1,179.38	-	MEC AUD 0.015 FRANKED, 30% CTR, DRP NIL	260	J	605 0576	8/12/2022
-	1,179.38	MEC AUD 0.015 FRANKED, 30% CTR, DRP NIL	260	J	310 0002	8/12/2022
1,179.38	-	MEC AUD 0.015 FRANKED, 30% CTR, DRP NIL	260	С	310 0002	8/12/2022
-	435.83	KKR Credit Incom S00101269442	180	С	290 0001	13/12/2022
435.83	-	KKC AUD DRP SUSP	313	С	310 0002	13/12/2022
-	109.58	HBRD DST 001287336755	178	С	290 0001	16/12/2022
931.98	-	PP TO SAGE ALLIANCE	179	С	290 0001	16/12/2022
-	931.98	PP TO SAGE ALLIANCE	202	С	802 0008	16/12/2022
109.58	-	HBRD AUD EST 0.0203 FRANKED, 30% CTR, D	264	J	607 200	16/12/2022
-	109.58	HBRD AUD EST 0.0203 FRANKED, 30% CTR, D	264	J	310 0002	16/12/2022
109.58	-	HBRD AUD EST 0.0203 FRANKED, 30% CTR, D	264	С	310 0002	16/12/2022
-	328.40	MA SLS ClassA 0011045600	177	С	290 0001	21/12/2022
-	21,497.58	Digital Asset Fu 258469	176	С	290 0001	22/12/2022
21,497.58	-	Digital Asset Fu 258469	323	С	207 00008	22/12/2022
-	938.48	SuperChoice P/L PC281222-194172425	175	С	290 0001	29/12/2022
938.48	-	SuperChoice P/L PC281222-194172425	203	С	702 00001	29/12/2022
435.83	-	KKC AUD DRP SUSP	310	J	607 0116	29/12/2022
-	435.83	KKC AUD DRP SUSP	310	J	310 0002	29/12/2022
-	233.00	MACQUARIE CMA INTEREST PAID	174	С	290 0001	30/12/2022
233.00	-	MACQUARIE CMA INTEREST PAID	204	С	690 0001	30/12/2022
147.72	-	BAE01 Distribution for 30/12/2022	266	J	605 2667	30/12/2022
-	147.72	BAE01 Distribution for 30/12/2022	266	J	310 0002	30/12/2022
1,500.00	-	MAA4594AU Distribution for 30/12/2022	267	J	608 10006	30/12/2022
-	1,500.00	MAA4594AU Distribution for 30/12/2022	267	J	310 0002	30/12/2022
147.72	-	BAE01 Distribution for 30/12/2022	266	С	310 0002	31/12/2022
346.38	-	MAA7333AU Distribution for 31/12/2022	268	J	608 8297	31/12/2022
-	346.38	MAA7333AU Distribution for 31/12/2022	268	J	310 0002	31/12/2022
1,500.00	-	MAA4594AU Distribution for 30/12/2022	267	C	310 0002	2/01/2023
346.38	-	MAA7333AU Distribution for 31/12/2022	268	С	310 0002	2/01/2023
-	147.72	BENNELONG FUNDS Distribution BFL00	173	С	290 0001	10/01/2023
-	435.83	KKR Credit Incom S00101269442	171	С	290 0001	16/01/2023
931.98	-	PP TO SAGE ALLIANCE	172	С		16/01/2023
-	931.98	PP TO SAGE ALLIANCE	205	С		16/01/2023
435.83	-	KKC AUD DRP SUSP	310	C		16/01/2023
-	114.10	HBRD DST 001288213646	170	C		18/01/2023
114.10	-	HBRD AUD EST 0.0321 FRANKED, 30% CTR, D	269	-		18/01/2023
	114.10	HBRD AUD EST 0.0321 FRANKED, 30% CTR, D	269	ر ا	310 0002	

As at 30 June 2023

25/01/2023       290       0001       C       168       MA SF Dist 0011045600       346.38         25/01/2023       290       0001       C       169       MA SF Dist 0011045600       1.500.00         31/01/2023       290       0001       C       167       MACQUARIE CMA INTEREST PAID       -       29         31/01/2023       68       897       J       270       MAA7333AU Distribution for 31/01/2023       360.61         31/01/2023       607       0116       J       311       KKC AUD DRP SUSP       -       43         31/01/2023       310<0002       C       270       MAA7333AU Distribution for 31/01/2023       -       36         31/01/2023       310<0002       C       131       KKC AUD DRP SUSP       -       43         202/2023       290       0001       C       166       SuperChoice P/L PC300123-100525563       988.48         202/2023       290       0001       C       164       MA REAL AST 0011045600       14,140.00         7/02/2023       290       0001       C       164       MA REAL AST 0011045600       -       14.14         7/02/2023       290       0001       C       164       MA REAL AST 0011045600       -	Date	Account Number	Cash/ Journal	Batch	Details	Debit \$	Credit \$
25/01/2023       290       0001       C       169       MA SFF Dist 0011045600       1,500.00         31/01/2023       290       0001       C       167       MACQUARIE CMA INTEREST PAID       293.70         31/01/2023       608       8297       J       270       MAA73334D Distribution for 31/01/2023       360.61         31/01/2023       507       MAA73334D Distribution for 31/01/2023       360.61       3101/2023         31/01/2023       310       0002       J       311       KKC AUD DRP SUSP       435.83         1/02/2023       310       0002       C       270       MAA73334D Distribution for 31/01/2023       -       366         1/02/2023       310       0002       C       270       MAA73334D Distribution for 31/01/2023       -       362         2/02/2023       702       00001       C       166       SuperChoice P/L PC300123-100525563       98.48       -         2/02/2023       702       00001       C       167       PRPETUAL LTD Brookhaven Distrib       1,500.00       -       14.14       -       302.2022       300.000       C       318       PERPETUAL LTD Brookhaven Distrib       -       1,502.00       -       14.14       14.14       14.2299       -	18/01/2023	310 0002	С	269	HBRD AUD EST 0.0321 FRANKED, 30% CTR, D	-	114.10
31/01/2023       290       0001       C       167       MACQUARIE CMA INTEREST PAID       293.70         31/01/2023       608       290       001       C       206       MACQUARIE CMA INTEREST PAID       -       293         31/01/2023       608       297       J       270       MAA7333AU Distribution for 31/01/2023       360.61         31/01/2023       310       0002       J       211       KKC AUD DRP SUSP       -       433         31/01/2023       310       0002       C       270       MAA7333AU Distribution for 31/01/2023       -       366         2/02/2023       310       0002       C       270       MAA7333AU Distribution for 31/01/2023       -       362         2/02/2023       310       0002       C       166       SuperChoice P/L PC300123-100525563       -       393         3/02/2023       290       0001       C       165       PERPETUAL LTD Brookhaven Distrib       1,500.00         3/02/2023       290       0001       C       164       MA REAL AST 0011045600       14,140.00         1/02/2023       290       C       218       MA REAL AST 0011045600       141,410.00         1/02/2023       290       0001       C	25/01/2023	290 0001	С	168	MA SLS ClassA 0011045600	346.38	-
31/01/2023       690       00011       C       206       MACQUARIE CMA INTEREST PAID       -       29         31/01/2023       608       8297       J       270       MAA7333AU Distribution for 31/01/2023       -       36         31/01/2023       607       0116       J       311       KKC AUD DRP SUSP       -       43         31/01/2023       310       0002       C       270       MAA7333AU Distribution for 31/01/2023       -       366         31/01/2023       310       0002       C       270       MAA7333AU Distribution for 31/01/2023       -       368         202/2023       290       0001       C       165       SuperChoice P/L PC300123-100525563       -       93         3/02/2023       290       0001       C       165       PERPETUAL LTD Brookhaven Distrib       1,500.00       -       1,414         1/02/2023       290       0001       C       163       KKR Credit Incom S00101269442       435.83       -       14,140.00         7/02/2023       290       0001       C       163       KKR Credit Incom S00101269442       435.83       -       124.99         16/02/2023       290       0001       C       161       HBRD AUD EST 0.02	25/01/2023	290 0001	С	169	MA SFF Dist 0011045600	1,500.00	-
31/01/2023       G88 8297       J       270       MAA7333AU Distribution for 31/01/2023       -	31/01/2023	290 0001	С	167	MACQUARIE CMA INTEREST PAID	293.70	-
31/01/2023       310 0002       J       270       MAA7333AU Distribution for 31/01/2023       360.61         31/01/2023       310 0002       J       311       KKC AUD DRP SUSP       -       43         31/01/2023       310 0002       C       270       MAA7333AU Distribution for 31/01/2023       -       435         31/01/2023       310 0002       C       270       MAA7333AU Distribution for 31/01/2023       -       435         2/02/2023       320 0001       C       166       SuperChoice P/L PC300123-100525563       938.48         2/02/2023       608 00000       C       165       PERPETUAL LTD Brookhaven Distrib       -       1,500         7/02/2023       609 00001       C       164       MA REAL AST 0011045600       14,140.00       -       14,14         7/02/2023       310 0002       C       311       KKC AUD DRP SUSP       -       433         14/02/2023       310 0001       C       161       HBRD DST 00126953881       124.99       -       14.14         16/02/2023       300 0001       C       161       HBRD AUD EST 0.0282 FRANKED, 30% CTR, D       -       12         16/02/2023       310 0002       C       272       HBRD AUD EST 0.0282 FRANKED, 30% CTR, D	31/01/2023	690 0001	С	206	MACQUARIE CMA INTEREST PAID	-	293.70
31/01/2023       G07 0116       J       311       KKC AUD DRP SUSP       -       433         31/01/2023       310 0002       J       311       KKC AUD DRP SUSP       435.83         20/2023       290 0001       C       166       Super-Choice P/L PC300123-100525563       -       936         20/2/2023       290 0001       C       165       PERPETUAL LTD Brookhaven Distrib       -       1,500.00         3/02/2023       290 0001       C       165       PERPETUAL LTD Brookhaven Distrib       -       1,500.00         3/02/2023       608 00000       C       164       MA REAL AST 0011045600       14,140.00         7/02/2023       290 0001       C       163       KKR Credit Incom S00101269442       435.83         14/02/2023       310 0002       C       311       KKC AUD DRP SUSP       -       433         14/02/2023       310 0002       C       161       HBRD AUD EST 0.0282 FRANKED, 30% CTR, D       -       931         16/02/2023       310 0002       C       272       HBRD AUD EST 0.0282 FRANKED, 30% CTR, D       -       124.99         16/02/2023       310 0002       C       272       HBRD AUD EST 0.0282 FRANKED, 30% CTR, D       -       124.99         16	31/01/2023	608 8297	J	270	MAA7333AU Distribution for 31/01/2023	-	360.61
31/01/2023       310       0002       C       270       MAA7333AU Distribution for 31/01/2023	31/01/2023	310 0002	J	270	MAA7333AU Distribution for 31/01/2023	360.61	-
1/02/2023       310 0002       C       270       MAA7333AU Distribution for 31/01/2023       -       366         2/02/2023       300 0001       C       166       SuperChoice P/L PC300123-100525563       938.48         2/02/2023       702 00001       C       207       SuperChoice P/L PC300123-100525563       -       93         3/02/2023       608 00000       C       318       PERPETUAL LTD Brookhaven Distrib       1,500.00         3/02/2023       608 00001       C       164       MA REAL AST 0011045600       14,140.00         7/02/2023       290 0001       C       163       KKRC Credit Incom S00101269442       435.83         14/02/2023       310 0002       C       311       KKC Credit Incom S00101269442       435.83         16/02/2023       300 0001       C       161       HBRD DST 001289553881       124.99         16/02/2023       290 0001       C       162       PP TO SAGE ALLIANCE       931.98         16/02/2023       800 0002       J       272       HBRD AUD EST 0.0282 FRANKED, 30% CTR, D       12         16/02/2023       310 0002       C       272       HBRD AUD EST 0.0282 FRANKED, 30% CTR, D       12         16/02/2023       290 0001       C       157 <td< td=""><td>31/01/2023</td><td>607 0116</td><td>J</td><td>311</td><td>KKC AUD DRP SUSP</td><td>-</td><td>435.83</td></td<>	31/01/2023	607 0116	J	311	KKC AUD DRP SUSP	-	435.83
2/2/2023         290 0001         C         166         SuperChoice P/L PC300123-100525563         938.48           2/02/2023         290 0001         C         105         PERPETUAL LTD Brookhaven Distrib         1.500.00           3/02/2023         290 0001         C         165         PERPETUAL LTD Brookhaven Distrib         1.500.00           3/02/2023         608 00000         C         164         MA REAL AST 0011045600         1.4,140.00           7/02/2023         290 0001         C         163         KKR Credit Incom S00101269442         435.83           14/02/2023         310 0002         C         311         KKC AUD DRP SUSP         -         4.30           16/02/2023         290 0001         C         161         HBRD DST 001289553881         124.99         -           16/02/2023         290 0001         C         161         HBRD DST 00.282 FRANKED, 30% CTR, D         -         12           16/02/2023         802 0008         C         209         PP TO SAGE ALLIANCE         931.98         -           16/02/2023         310 0002         J         272         HBRD AUD EST 0.0282 FRANKED, 30% CTR, D         -         12           16/02/2023         290 0001         C         156         MSL SOA PAYM	31/01/2023	310 0002	J	311	KKC AUD DRP SUSP	435.83	-
2/2/2023       702 00001       C       207       SuperChoice P/L PC300123-100525563       -       933         3/02/2023       290 0001       C       165       PERPETUAL LTD Brookhaven Distrib       1,500.00         3/02/2023       290 0001       C       318       PERPETUAL LTD Brookhaven Distrib       -       1,500         7/02/2023       290 0001       C       164       MA REAL AST 0011045600       -       14,140         14/02/2023       290 0001       C       163       KKR Credit Incom S00101269442       435.83         14/02/2023       290 0001       C       161       HBRD DST 001289553881       124.99         16/02/2023       800 0008       C       209       PT O SAGE ALLIANCE       931.98         16/02/2023       800 0002       J       272       HBRD AUD EST 0.0282 FRANKED, 30% CTR, D       -       12         16/02/2023       800 0002       J       272       HBRD AUD EST 0.0282 FRANKED, 30% CTR, D       -       12         16/02/2023       800 0001       C       150       MSL SOA PAYMENT SOA23/00800387       53,744.58         17/02/2023       200 0001       C       157       SuperChoice P/L PC240223-116601043       938.48         27/02/2023       290 0001 <td>1/02/2023</td> <td>310 0002</td> <td>С</td> <td>270</td> <td>MAA7333AU Distribution for 31/01/2023</td> <td>-</td> <td>360.61</td>	1/02/2023	310 0002	С	270	MAA7333AU Distribution for 31/01/2023	-	360.61
3/02/2023       290       0001       C       165       PERPETUAL LTD Brookhaven Distrib       1,500.00         3/02/2023       608       00000       C       318       PERPETUAL LTD Brookhaven Distrib       -       1,50         7/02/2023       290       0001       C       164       MA REAL AST 0011045600       14,140.00       -       14,14         1/02/2023       290       0001       C       163       KKR Credit Incom S00101269442       435.83       -       -       435         1/02/2023       290       0001       C       161       HBRD DST 001289553881       124.99       -       435         1/6/02/2023       290       0001       C       162       PP TO SAGE ALLIANCE       -       931.98         1/6/02/2023       802       0003       J       272       HBRD AUD EST 0.0282 FRANKED, 30% CTR, D       -       12         1/02/2023       310       0002       C       272       HBRD AUD EST 0.0282 FRANKED, 30% CTR, D       -       12         1/02/2023       310       0002       C       150       MSL SOA PAYMENT SOA23/0080387       53,744.58       -         1/02/2023       290       0001       C       157       SuperChoice P/L PC240223-	2/02/2023	290 0001	С	166	SuperChoice P/L PC300123-100525563	938.48	-
3/02/2023       608 00000       C       318       PERPETUAL LTD Brookhaven Distrib       -       1,50         7/02/2023       290 0001       C       164       MA REAL AST 0011045600       14,140.00         7/02/2023       607 00001       C       208       MA REAL AST 0011045600       -       14,14         14/02/2023       290 0001       C       163       KKR Credit Incom S00101269442       435.83       -         14/02/2023       290 0001       C       161       HBRD DST 001289553881       124.99       -       -       933         16/02/2023       802 0008       C       209       PP TO SAGE ALLIANCE       931.98       -       12         16/02/2023       607 200       J       272       HBRD AUD EST 0.0282 FRANKED, 30% CTR, D       -       12         16/02/2023       310 0002       C       216       MSL SOA PAYMENT SOA23/00800387       53,744.58       -       -         17/02/2023       290 0001       C       159       MA SLS ClassA 0011045600       360.61       -       -       -       -       -       -       -       -       -       -       -       -       -       -       -       -       -       -       - <td< td=""><td>2/02/2023</td><td>702 00001</td><td>С</td><td>207</td><td>SuperChoice P/L PC300123-100525563</td><td>-</td><td>938.48</td></td<>	2/02/2023	702 00001	С	207	SuperChoice P/L PC300123-100525563	-	938.48
7/02/2023       290 0001       C       164       MA REAL AST 0011045600       14,140.00         7/02/2023       607 00001       C       208       MA REAL AST 0011045600       -       14,14         14/02/2023       290 0001       C       163       KKR Credit Incom S00101269442       435.83         14/02/2023       290 0001       C       161       HBRD DST 001289553881       124.99         16/02/2023       290 0001       C       161       HBRD DST 001289553881       124.99         16/02/2023       800 0001       C       162       PP TO SAGE ALLIANCE       931.98         16/02/2023       607 200       J       272       HBRD AUD EST 0.0282 FRANKED, 30% CTR, D       -       122         16/02/2023       310 0002       C       272       HBRD AUD EST 0.0282 FRANKED, 30% CTR, D       -       12         16/02/2023       310 0002       C       272       HBRD AUD EST 0.0282 FRANKED, 30% CTR, D       -       12         17/02/2023       290 0001       C       160       MSL SOA PAYMENT SOA23/00800387       -       53,74         17/02/2023       290 0001       C       157       SuperChoice P/L PC240223-116601043       938.48       27/02/2023 290 0001       C       158       BP	3/02/2023	290 0001	С	165	PERPETUAL LTD Brookhaven Distrib	1,500.00	-
7/02/2023       607 00001       C       208       MA REAL AST 0011045600       -       14,14         14/02/2023       290 0001       C       163       KKR Credit Incom S00101269442       435.83         14/02/2023       310 0002       C       311       KKC AUD DRP SUSP       -       433         16/02/2023       290 0001       C       161       HBRD DST 001289553881       124.99       -       933         16/02/2023       290 0001       C       162       PP TO SAGE ALLIANCE       -       933         16/02/2023       802 0008       C       209       PP TO SAGE ALLIANCE       -       122         16/02/2023       802 0008       C       209       PP TO SAGE ALLIANCE       -       122         16/02/2023       310 0002       J       272       HBRD AUD EST 0.0282 FRANKED, 30% CTR, D       -       122         16/02/2023       310 0002       C       272       HBRD AUD EST 0.0282 FRANKED, 30% CTR, D       -       122         17/02/2023       290 0001       C       160       MSL SOA PAYMENT SOA23/00800387       53,744.58       -         27/02/2023       290 0001       C       157       SuperChoice P/L PC240223-116601043       938.48       -	3/02/2023	608 00000	С	318	PERPETUAL LTD Brookhaven Distrib	-	1,500.00
14/02/2023       290       0001       C       163       KKR Credit Incom S00101269442       435.83         14/02/2023       310       0002       C       311       KKC AUD DRP SUSP       -       433         16/02/2023       290       0001       C       161       HBRD DST 001289553881       124.99       -       433         16/02/2023       290       0001       C       162       PP TO SAGE ALLIANCE       -       931         16/02/2023       802       0002       J       272       HBRD AUD EST 0.0282 FRANKED, 30% CTR, D       -       122         16/02/2023       310       0002       C       272       HBRD AUD EST 0.0282 FRANKED, 30% CTR, D       -       122         16/02/2023       310       0002       C       272       HBRD AUD EST 0.0282 FRANKED, 30% CTR, D       -       122         17/02/2023       290       0001       C       160       MSL SOA PAYMENT SOA23/00800387       53,744.58       -       -       37,744.58       -       -       -       123         17/02/2023       290       0001       C       157       SuperChoice P/L PC240223-1166101043       938.48       -       -       -       -       -       -       - <td>7/02/2023</td> <td>290 0001</td> <td>С</td> <td>164</td> <td>MA REAL AST 0011045600</td> <td>14,140.00</td> <td>-</td>	7/02/2023	290 0001	С	164	MA REAL AST 0011045600	14,140.00	-
14/02/2023       310       0002       C       311       KKC AUD DRP SUSP       -       433         16/02/2023       290       0001       C       161       HBRD DST 001289553881       124.99         16/02/2023       802       0008       C       209       PP TO SAGE ALLIANCE       931.98         16/02/2023       802       0008       C       209       PP TO SAGE ALLIANCE       931.98         16/02/2023       607       J       272       HBRD AUD EST 0.0282 FRANKED, 30% CTR, D       -       122         16/02/2023       310       0002       C       272       HBRD AUD EST 0.0282 FRANKED, 30% CTR, D       -       124.99         16/02/2023       310       0002       C       272       HBRD AUD EST 0.0282 FRANKED, 30% CTR, D       -       124.99         16/02/2023       300       0001       C       170       MSL SOA PAYMENT SOA23/00800387       53,744.58       -         17/02/2023       290       0001       C       159       MA SLS ClassA 0011045600       360.61       -         27/02/2023       290       0001       C       157       SuperChoice P/L PC240223-116601043       938.48       -       -       433         27/02/2023       <	7/02/2023	607 00001	С	208	MA REAL AST 0011045600	-	14,140.00
16/02/2023       290<0001	14/02/2023	290 0001	С	163	KKR Credit Incom S00101269442	435.83	-
16/02/2023       290 0001       C       162       PP TO SAGE ALLIANCE	14/02/2023	310 0002	С	311	KKC AUD DRP SUSP	-	435.83
Ind         Ind <thind< th=""> <thind< th=""> <thind< th=""></thind<></thind<></thind<>	16/02/2023	290 0001	С	161	HBRD DST 001289553881	124.99	-
16/02/2023       607 200       J       272       HBRD AUD EST 0.0282 FRANKED, 30% CTR, D       -       12         16/02/2023       310 0002       C       272       HBRD AUD EST 0.0282 FRANKED, 30% CTR, D       124.99         16/02/2023       310 0002       C       272       HBRD AUD EST 0.0282 FRANKED, 30% CTR, D       -       12         17/02/2023       290 0001       C       160       MSL SOA PAYMENT SOA23/00800387       53,744.58       -         17/02/2023       290 0001       C       159       MA SLS ClassA 0011045600       360.61       -       -       8,59         27/02/2023       290 0001       C       157       SuperChoice P/L PC240223-116601043       938.48       -       8,59         27/02/2023       290 0001       C       158       BPAY TO TAX OFFICE PAYMENTS       -       8,59         27/02/2023       702 00001       C       158       BPAY TO TAX OFFICE PAYMENTS       8,592.00       -       43         27/02/2023       702 00001       C       211       BPAY TO TAX OFFICE PAYMENTS       8,592.00       -       43         27/02/2023       310 0002       J       312       KKC AUD DRP SUSP       -       43         28/02/2023       310 0002	16/02/2023	290 0001	С	162	PP TO SAGE ALLIANCE	-	931.98
16/02/2023       607 200       J       272       HBRD AUD EST 0.0282 FRANKED, 30% CTR, D       -       12         16/02/2023       310 0002       C       272       HBRD AUD EST 0.0282 FRANKED, 30% CTR, D       124.99         16/02/2023       310 0002       C       272       HBRD AUD EST 0.0282 FRANKED, 30% CTR, D       -       12         17/02/2023       290 0001       C       160       MSL SOA PAYMENT SOA23/00800387       53,744.58       -         17/02/2023       290 0001       C       159       MA SLS ClassA 0011045600       360.61       -       -       8,59         27/02/2023       290 0001       C       157       SuperChoice P/L PC240223-116601043       938.48       -       8,59         27/02/2023       290 0001       C       158       BPAY TO TAX OFFICE PAYMENTS       -       8,59         27/02/2023       702 00001       C       158       BPAY TO TAX OFFICE PAYMENTS       8,592.00       -       433         27/02/2023       702 00001       C       211       BPAY TO TAX OFFICE PAYMENTS       8,592.00       -       433         27/02/2023       310 0002       J       312       KKC AUD DRP SUSP       -       433         28/02/2023       310 0002	16/02/2023	802 0008	С	209	PP TO SAGE ALLIANCE	931.98	-
16/02/2023       310 0002       J       272       HBRD AUD EST 0.0282 FRANKED, 30% CTR, D       124.99         16/02/2023       310 0002       C       272       HBRD AUD EST 0.0282 FRANKED, 30% CTR, D       12         17/02/2023       290 0001       C       160       MSL SOA PAYMENT SOA23/00800387       53,744.58         17/02/2023       290 0001       C       159       MA SLS ClassA 0011045600       360.61         27/02/2023       290 0001       C       157       SuperChoice P/L PC240223-116601043       938.48         27/02/2023       290 0001       C       158       BPAY TO TAX OFFICE PAYMENTS       8,59         27/02/2023       702 00001       C       158       BPAY TO TAX OFFICE PAYMENTS       8,592.00         27/02/2023       702 00001       C       211       BPAY TO TAX OFFICE PAYMENTS       8,592.00         27/02/2023       607 0014       J       312       KKC AUD DRP SUSP       435.83         28/02/2023       607 0011       C       156       MACQUARIE CMA INTEREST PAID       319.11         28/02/2023       609 0001       C       212       MACQUARIE CMA INTEREST PAID       312.24         28/02/2023       608 8297       J       276       MAA7333AU Distribution for 28/02/202			I		HBRD AUD EST 0.0282 FRANKED, 30% CTR, D	-	124.99
16/02/2023       310 0002       C       272       HBRD AUD EST 0.0282 FRANKED, 30% CTR, D       -       12         17/02/2023       290 0001       C       160       MSL SOA PAYMENT SOA23/00800387       53,744.58         17/02/2023       205 1462       C       249       MSL SOA PAYMENT SOA23/00800387       -       53,74         21/02/2023       290 0001       C       159       MA SLS ClassA 0011045600       360.61         27/02/2023       290 0001       C       157       SuperChoice P/L PC240223-116601043       938.48         27/02/2023       290 0001       C       158       BPAY TO TAX OFFICE PAYMENTS       -       8,59         27/02/2023       702 00001       C       210       SuperChoice P/L PC240223-116601043       93       93         27/02/2023       702 00001       C       211       BPAY TO TAX OFFICE PAYMENTS       -       43         27/02/2023       607 0116       J       312       KKC AUD DRP SUSP       -       -       43         28/02/2023       310 0002       J       312       KKC AUD DRP SUSP       -       31         28/02/2023       310 0002       J       276       MAACQUARIE CMA INTEREST PAID       -       31         28/02						124.99	-
17/02/2023       290       0001       C       160       MSL SOA PAYMENT SOA23/00800387       53,744.58         17/02/2023       205       1462       C       249       MSL SOA PAYMENT SOA23/00800387       -       53,74         21/02/2023       290       0001       C       159       MA SLS ClassA 0011045600       360.61       -         27/02/2023       290       0001       C       157       SuperChoice P/L PC240223-116601043       938.48       -         27/02/2023       290       0001       C       158       BPAY TO TAX OFFICE PAYMENTS       -       8,59         27/02/2023       702       00001       C       210       SuperChoice P/L PC240223-116601043       -       93         27/02/2023       702       00001       C       211       BPAY TO TAX OFFICE PAYMENTS       8,592.00       -         27/02/2023       600       004       C       211       BPAY TO TAX OFFICE PAYMENTS       8,592.00       -       433         27/02/2023       607       0116       J       312       KKC AUD DRP SUSP       435.83       -       -       319         28/02/2023       310       0002       J       276       MACQUARIE CMA INTEREST PAID       -			C			-	124.99
17/02/2023       205 1462       C       249       MSL SOA PAYMENT SOA23/00800387       -       53,74         21/02/2023       290 0001       C       159       MA SLS ClassA 0011045600       360.61       2702/2023         27/02/2023       290 0001       C       157       SuperChoice P/L PC240223-116601043       938.48       2702/2023         27/02/2023       290 0001       C       158       BPAY TO TAX OFFICE PAYMENTS       -       8,59         27/02/2023       702 00001       C       210       SuperChoice P/L PC240223-116601043       -       93         27/02/2023       860 0004       C       211       BPAY TO TAX OFFICE PAYMENTS       8,592.00       -       43         27/02/2023       860 0004       C       211       BPAY TO TAX OFFICE PAYMENTS       8,592.00       -       43         27/02/2023       607 0116       J       312       KKC AUD DRP SUSP       435.83       -       -       43         28/02/2023       310 0002       J       312       KKC AUD DRP SUSP       435.83       -       -       31         28/02/2023       690 0001       C       212       MACQUARIE CMA INTEREST PAID       -       31         28/02/2023       608 8297 <td></td> <td></td> <td>С</td> <td></td> <td></td> <td>53,744.58</td> <td>-</td>			С			53,744.58	-
21/02/2023       290       0001       C       159       MA SLS ClassA 0011045600       360.61         27/02/2023       290       0001       C       157       SuperChoice P/L PC240223-116601043       938.48         27/02/2023       290       0001       C       158       BPAY TO TAX OFFICE PAYMENTS       -       8,59         27/02/2023       702       0001       C       210       SuperChoice P/L PC240223-116601043       -       93         27/02/2023       702       0004       C       211       BPAY TO TAX OFFICE PAYMENTS       8,592.00       -       43         27/02/2023       607       0116       J       312       KKC AUD DRP SUSP       -       43         27/02/2023       290       0001       C       156       MACQUARIE CMA INTEREST PAID       319.11       -         28/02/2023       609       0001       C       212       MACQUARIE CMA INTEREST PAID       -       31         28/02/2023       609       0001       C       212       MACQUARIE CMA INTEREST PAID       -       32         28/02/2023       608       8297       J       276       MAA7333AU Distribution for 28/02/2023       321.24       -         1/03/2023							53,744.58
27/02/2023       290       0001       C       157       SuperChoice P/L PC240223-116601043       938.48         27/02/2023       290       0001       C       158       BPAY TO TAX OFFICE PAYMENTS       -       8,59         27/02/2023       702       00001       C       210       SuperChoice P/L PC240223-116601043       -       93         27/02/2023       860       0004       C       211       BPAY TO TAX OFFICE PAYMENTS       8,592.00       -       43         27/02/2023       607       0116       J       312       KKC AUD DRP SUSP       -       43         27/02/2023       607       0001       C       156       MACQUARIE CMA INTEREST PAID       319.11       -         28/02/2023       690       0001       C       212       MACQUARIE CMA INTEREST PAID       -       31         28/02/2023       690       0001       C       212       MACQUARIE CMA INTEREST PAID       -       32         28/02/2023       690       0001       C       212       MACQUARIE CMA INTEREST PAID       -       32         28/02/2023       608       8297       J       276       MAA7333AU Distribution for 28/02/2023       321.24       -	21/02/2023	290 0001	С		MA SLS ClassA 0011045600	360.61	-
27/02/2023       290 0001       C       158       BPAY TO TAX OFFICE PAYMENTS       -       8,59         27/02/2023       702 00001       C       210       SuperChoice P/L PC240223-116601043       -       93         27/02/2023       860 0004       C       211       BPAY TO TAX OFFICE PAYMENTS       8,592.00       -       43         27/02/2023       607 0116       J       312       KKC AUD DRP SUSP       -       43         27/02/2023       310 0002       J       312       KKC AUD DRP SUSP       435.83       -         28/02/2023       690 0001       C       156       MACQUARIE CMA INTEREST PAID       319.11       -         28/02/2023       690 0001       C       212       MACQUARIE CMA INTEREST PAID       -       31         28/02/2023       690 0001       C       212       MACQUARIE CMA INTEREST PAID       -       32         28/02/2023       608 8297       J       276       MAA7333AU Distribution for 28/02/2023       321.24       -         1/03/2023       290 0001       C       155       BUSINESS SERVIC AMM538714       50,423.84       -         1/03/2023       201 0010       C       247       Interest Mystate       423.84       -							-
27/02/2023       702 00001       C       210       SuperChoice P/L PC240223-116601043       -       93         27/02/2023       860 0004       C       211       BPAY TO TAX OFFICE PAYMENTS       8,592.00       -       43         27/02/2023       607 0116       J       312       KKC AUD DRP SUSP       -       43         27/02/2023       310 0002       J       312       KKC AUD DRP SUSP       435.83       -         28/02/2023       290 0001       C       156       MACQUARIE CMA INTEREST PAID       319.11       -         28/02/2023       608 0001       C       212       MACQUARIE CMA INTEREST PAID       -       31         28/02/2023       608 8297       J       276       MAA7333AU Distribution for 28/02/2023       -       32         28/02/2023       310 0002       J       276       MAA7333AU Distribution for 28/02/2023       321.24       -         1/03/2023       290 0001       C       155       BUSINESS SERVIC AMM538714       50,423.84       -       422.84         1/03/2023       201 0010       C       247       Interest Mystate       423.84       -       423.84         1/03/2023       201 0010       C       248       BUSINESS SERVIC AM			С			-	8,592.00
27/02/2023       860 0004       C       211       BPAY TO TAX OFFICE PAYMENTS       8,592.00         27/02/2023       607 0116       J       312       KKC AUD DRP SUSP       -       43         27/02/2023       310 0002       J       312       KKC AUD DRP SUSP       435.83       -         28/02/2023       290 0001       C       156       MACQUARIE CMA INTEREST PAID       319.11       -         28/02/2023       609 0001       C       212       MACQUARIE CMA INTEREST PAID       -       31         28/02/2023       608 8297       J       276       MAA7333AU Distribution for 28/02/2023       -       32         28/02/2023       310 0002       J       276       MAA7333AU Distribution for 28/02/2023       321.24       -         1/03/2023       290 0001       C       155       BUSINESS SERVIC AMM538714       50,423.84       -         1/03/2023       201 0010       C       247       Interest Mystate       -       423.84         1/03/2023       201 0010       C       248       BUSINESS SERVIC AMM538714       -       50,423.84			_			-	938.48
27/02/2023       607 0116       J       312       KKC AUD DRP SUSP       -       43         27/02/2023       310 0002       J       312       KKC AUD DRP SUSP       435.83       435.83         28/02/2023       290 0001       C       156       MACQUARIE CMA INTEREST PAID       319.11       -       311         28/02/2023       690 0001       C       212       MACQUARIE CMA INTEREST PAID       -       311         28/02/2023       608 8297       J       276       MAA7333AU Distribution for 28/02/2023       -       32         28/02/2023       310 0002       J       276       MAA7333AU Distribution for 28/02/2023       321.24       -         1/03/2023       290 0001       C       155       BUSINESS SERVIC AMM538714       50,423.84       -         1/03/2023       201 0010       C       247       Interest Mystate       423.84       -       423.84         1/03/2023       201 0010       C       248       BUSINESS SERVIC AMM538714       -       50,423.84						8,592.00	-
27/02/2023       310 0002       J       312       KKC AUD DRP SUSP       435.83         28/02/2023       290 0001       C       156       MACQUARIE CMA INTEREST PAID       319.11         28/02/2023       690 0001       C       212       MACQUARIE CMA INTEREST PAID       -       31         28/02/2023       608 8297       J       276       MACQUARIE CMA INTEREST PAID       -       32         28/02/2023       310 0002       J       276       MAA7333AU Distribution for 28/02/2023       321.24       -         1/03/2023       290 0001       C       155       BUSINESS SERVIC AMM538714       50,423.84       -         1/03/2023       601 0010       C       247       Interest Mystate       -       423.84         1/03/2023       201 0010       C       248       BUSINESS SERVIC AMM538714       -       50,423.84			-			_	435.83
28/02/2023       290       0001       C       156       MACQUARIE CMA INTEREST PAID       319.11         28/02/2023       690       0001       C       212       MACQUARIE CMA INTEREST PAID       -       31         28/02/2023       690       0001       C       212       MACQUARIE CMA INTEREST PAID       -       31         28/02/2023       608       8297       J       276       MAA7333AU Distribution for 28/02/2023       -       32         28/02/2023       310       0002       J       276       MAA7333AU Distribution for 28/02/2023       321.24       -         1/03/2023       290       0001       C       155       BUSINESS SERVIC AMM538714       50,423.84       -         1/03/2023       201       0010       C       247       Interest Mystate       -       423.84         1/03/2023       201       0010       C       248       BUSINESS SERVIC AMM538714       -       50,423						435.83	-
28/02/2023       690       0001       C       212       MACQUARIE CMA INTEREST PAID       -       31         28/02/2023       608       8297       J       276       MAA7333AU Distribution for 28/02/2023       -       32         28/02/2023       310       0002       J       276       MAA7333AU Distribution for 28/02/2023       321.24       -       -       32         1/03/2023       290       0001       C       155       BUSINESS SERVIC AMM538714       50,423.84       -       -       42         1/03/2023       601       0010       C       247       Interest Mystate       -       423.84       -         1/03/2023       201       0010       C       248       BUSINESS SERVIC AMM538714       -       50,423.84			C				-
28/02/2023       608       8297       J       276       MAA7333AU Distribution for 28/02/2023       -       32         28/02/2023       310       0002       J       276       MAA7333AU Distribution for 28/02/2023       321.24       10         1/03/2023       290       0001       C       155       BUSINESS SERVIC AMM538714       50,423.84       10         1/03/2023       601       0010       C       247       Interest Mystate       -       423.84         1/03/2023       201       0010       C       248       BUSINESS SERVIC AMM538714       -       50,423.84							319.11
28/02/2023 310 0002       J       276       MAA7333AU Distribution for 28/02/2023       321.24         1/03/2023 290 0001       C       155       BUSINESS SERVIC AMM538714       50,423.84         1/03/2023 601 0010       C       247       Interest Mystate       -       423.84         1/03/2023 201 0010       C       247       Interest Mystate       423.84       50,423.84         1/03/2023 201 0010       C       247       BUSINESS SERVIC AMM538714       -       50,423.84			-		•	_	321.24
1/03/2023       290 0001       C       155       BUSINESS SERVIC AMM538714       50,423.84         1/03/2023       601 0010       C       247       Interest Mystate       -       42         1/03/2023       201 0010       C       247       Interest Mystate       423.84       423.84         1/03/2023       201 0010       C       248       BUSINESS SERVIC AMM538714       -       50,423.84			J			321 24	
1/03/2023       601 0010       C       247       Interest Mystate       -       42         1/03/2023       201 0010       C       247       Interest Mystate       423.84         1/03/2023       201 0010       C       248       BUSINESS SERVIC AMM538714       -       50,42			, ,				-
1/03/2023       201 0010       C       247       Interest Mystate       423.84         1/03/2023       201 0010       C       248       BUSINESS SERVIC AMM538714       -       50,42							423.84
1/03/2023 201 0010 C 248 BUSINESS SERVIC AMM538714 - 50,42					-	423 84	- 125.04
					-		50,423.84
						-	321.24
1/03/2023 290 0007 C 330 ZTS 29.84						- 20 Q/	JZ1.Z4

As at 30 June 2023

Credit \$	Debit \$	Details	Batch	Cash/ Journal	Account Number	Date
29.84	-	ZTS	335	С	627 00009	1/03/2023
-	200,000.00	FROM CMA	102	С	290 0008	14/03/2023
-	435.83	KKR Credit Incom S00101269442	153	С	290 0001	14/03/2023
200,000.00	-	TO ACCELERATOR	154	С	290 0001	14/03/2023
435.83	-	KKC AUD DRP SUSP	312	С	310 0002	14/03/2023
-	110.65	HBRD DST 001293651590	150	С	290 0001	16/03/2023
931.98	-	PP TO SAGE ALLIANCE	151	С	290 0001	16/03/2023
20,622.66	-	DB CNT23230328 BUY 5000 MAF	152	С	290 0001	16/03/2023
-	931.98	PP TO SAGE ALLIANCE	213	С	802 0008	16/03/2023
-	20,622.66	DB CNT23230328 BUY 5000 MAF	240	С	205 2490	16/03/2023
110.65	-	HBRD AUD EST 0.022 FRANKED, 30% CTR, DR	278	J	607 200	16/03/2023
-	110.65	HBRD AUD EST 0.022 FRANKED, 30% CTR, DR	278	J	310 0002	16/03/2023
110.65	-	HBRD AUD EST 0.022 FRANKED, 30% CTR, DR	278	С	310 0002	16/03/2023
20,275.52	-	DB CNT23240121 BUY 7614 LSF	149	С	290 0001	20/03/2023
-	20,275.52	DB CNT23240121 BUY 7614 LSF	239	С	205 2	20/03/2023
-	321.24	MA SLS ClassA 0011045600	148	С	290 0001	21/03/2023
-	1,179.38	MEC DIVIDEND MAR23/00800626	147	С	290 0001	24/03/2023
1,179.38	-	MEC AUD 0.015 FRANKED, 30% CTR, DRP NIL	279	J	605 0576	24/03/2023
-	1,179.38	MEC AUD 0.015 FRANKED, 30% CTR, DRP NIL	279	J	310 0002	24/03/2023
1,179.38	-	MEC AUD 0.015 FRANKED, 30% CTR, DRP NIL	279	С	310 0002	24/03/2023
-	728.15	VGI Partners S00101269442	146	С	290 0001	29/03/2023
728.15	-	RG8 AUD 0.05 FRANKED, 30% CTR, DRP	275	J	605 2672	29/03/2023
-	728.15	RG8 AUD 0.05 FRANKED, 30% CTR, DRP	275	J	310 0002	29/03/2023
728.15	-	RG8 AUD 0.05 FRANKED, 30% CTR, DRP	275	С	310 0002	29/03/2023
-	1,050.00	CBA DIV 001291330482	145	С	290 0001	30/03/2023
1,050.00	-	CBA AUD 2.1 FRANKED, 30% CTR, DRP NIL DIS	273	J	605 0660	30/03/2023
-	1,050.00	CBA AUD 2.1 FRANKED, 30% CTR, DRP NIL DIS	273	J	310 0002	30/03/2023
1,050.00	-	CBA AUD 2.1 FRANKED, 30% CTR, DRP NIL DIS	273	С	310 0002	30/03/2023
435.84	-	KKC AUD DRP SUSP	282	J	607 0116	30/03/2023
-	435.84	KKC AUD DRP SUSP	282	J	310 0002	30/03/2023
-	343.54	MACQUARIE ACCELERATOR INTEREST PAID	103	С	290 0008	31/03/2023
343.54	-	MACQUARIE ACCELERATOR INTEREST PAID	107	С	690 0008	31/03/2023
-	266.34	MACQUARIE CMA INTEREST PAID	144	С	290 0001	31/03/2023
266.34	-	MACQUARIE CMA INTEREST PAID	214	С		31/03/2023
365.60	-	MAA7333AU Distribution for 31/03/2023	283	J	608 8297	31/03/2023
-	365.60	MAA7333AU Distribution for 31/03/2023	283		310 0002	31/03/2023
1,470.00	-	MAA4594AU Distribution for 31/03/2023	284	J		31/03/2023
	1,470.00	MAA4594AU Distribution for 31/03/2023	284	]		31/03/2023
	1,173.10	SuperChoice P/L PC310323-158062334	143	C		3/04/2023
1,173.10	-	SuperChoice P/L PC310323-158062334	215	C	702 00001	
365.60	-	MAA7333AU Distribution for 31/03/2023	283	C		3/04/2023
1,470.00	-	MAA4594AU Distribution for 31/03/2023	284	C	310 0002	
., ., 0.00	162.98	QAL ITM DIV 001295106359	141	C		4/04/2023

As at 30 June 2023

	Account Number	Cash/ Journal	Batch	Details	Debit \$	Credit \$
4/04/2023 2	290 0001	С	142	LSF ITM DIV 001295042989	541.30	-
4/04/2023 6	505 2630	J	280	QAL AUD 0.02 FRANKED, 30% CTR	-	162.98
4/04/2023 3	310 0002	J	280	QAL AUD 0.02 FRANKED, 30% CTR	162.98	-
4/04/2023 3	310 0002	С	280	QAL AUD 0.02 FRANKED, 30% CTR	-	162.98
4/04/2023 6	505 2	J	281	LSF AUD 0.05 FRANKED, 30% CTR, DRP NIL DI	-	541.30
4/04/2023 3	310 0002	J	281	LSF AUD 0.05 FRANKED, 30% CTR, DRP NIL DI	541.30	-
4/04/2023 3	310 0002	С	281	LSF AUD 0.05 FRANKED, 30% CTR, DRP NIL DI	-	541.30
14/04/2023 2	290 0001	С	140	PP TO SAGE ALLIANCE	-	931.98
14/04/2023 8	302 0008	С	216	PP TO SAGE ALLIANCE	931.98	-
18/04/2023 2	290 0001	С	139	KKR Credit Incom S00101269442	435.84	-
18/04/2023 3	310 0002	С	282	KKC AUD DRP SUSP	-	435.84
20/04/2023 2	290 0001	С	138	HBRD DST 001295382211	127.53	-
20/04/2023 6	507 200	J	285	HBRD AUD EST 0.0332 FRANKED, 30% CTR, D	-	127.53
20/04/2023 3	310 0002	J	285	HBRD AUD EST 0.0332 FRANKED, 30% CTR, D	127.53	-
20/04/2023 3	310 0002	С	285	HBRD AUD EST 0.0332 FRANKED, 30% CTR, D	-	127.53
21/04/2023 2	290 0001	С	136	MA SLS ClassA 0011045600	365.60	-
21/04/2023 2	290 0001	С	137	MA SFF Dist 0011045600	1,470.00	-
26/04/2023 2	290 0001	С	135	BPAY TO TAX OFFICE PAYMENTS	-	4,786.00
26/04/2023 8	360 0004	С	217	BPAY TO TAX OFFICE PAYMENTS	4,786.00	-
28/04/2023 2	290 0008	С	104	MACQUARIE ACCELERATOR INTEREST PAID	548.42	-
28/04/2023 6	590 0008	С	108	MACQUARIE ACCELERATOR INTEREST PAID	-	548.42
28/04/2023 2	290 0001	С	134	MACQUARIE CMA INTEREST PAID	79.84	-
28/04/2023 6	590 0001	С	218	MACQUARIE CMA INTEREST PAID	-	79.84
28/04/2023 6	507 0116	J	287	KKC AUD DRP SUSP	-	435.84
28/04/2023 3	310 0002	J	287	KKC AUD DRP SUSP	435.84	-
30/04/2023 6	508 8297	J	288	MAA7333AU Distribution for 30/04/2023	-	358.57
30/04/2023 3	310 0002	J	288	MAA7333AU Distribution for 30/04/2023	358.57	-
1/05/2023 3	310 0002	С	288	MAA7333AU Distribution for 30/04/2023	-	358.57
4/05/2023 2	290 0001	С	132	PERPETUAL LTD Brookhaven Distrib	1,500.00	-
4/05/2023 2	290 0001	С	133	SuperChoice P/L PC020523-193704233	938.48	-
4/05/2023 7	702 00001	С	219	SuperChoice P/L PC020523-193704233	-	938.48
4/05/2023 6	508 00000	С	317	PERPETUAL LTD Brookhaven Distrib	-	1,500.00
5/05/2023 2	290 0001	С	130	MA REAL AST 0011045600	404.00	-
5/05/2023 2	290 0001	С	131	TGFDIV S00101269442	1,388.88	-
5/05/2023 6	507 00001	С	220	MA REAL AST 0011045600	-	404.00
5/05/2023 6	505 2372	J	314	TGF AUD 0.075 SPEC, 0.125 FRANKED, 30% CT	-	1,388.88
5/05/2023 3	310 0002	J	314	TGF AUD 0.075 SPEC, 0.125 FRANKED, 30% CT	1,388.88	-
5/05/2023 3	310 0002	С	314	TGF AUD 0.075 SPEC, 0.125 FRANKED, 30% CT	-	1,388.88
12/05/2023 2	290 0001	С	128	KKR Credit Incom S00101269442	435.84	-
12/05/2023 2	290 0001	С	129	BPAY TO TAX OFFICE PAYMENTS	-	15,183.97
12/05/2023 3		С	287	KKC AUD DRP SUSP	-	435.84
12/05/2023 4	150 0009	С	341	BPAY TO TAX OFFICE PAYMENTS	14,924.97	-
12/05/2023 8	325 0005	С	341	ATO Levy Payment	259.00	-

As at 30 June 2023

16/05/2023       602 0008       C       222       PP TO SAGE ALLIANCE       931.98         16/05/2023       607 200       J       289       HBRD AUD EST 0.03852639, DRP       -         16/05/2023       310 0002       C       289       HBRD AUD EST 0.03852639, DRP       -         18/05/2023       310 0002       C       289       HBRD AUD EST 0.03852639, DRP       -         18/05/2023       310 0002       C       289       HBRD AUD EST 0.03852639, DRP       -         18/05/2023       320 0001       C       125       FY23 CONTRIBUTION       15,299,76         18/05/2023       700 00001       C       304       Contribution Self Employed Concessional Con       -       -         18/05/2023       290 0001       C       124       MA SLS ClassA 0011045600       358,57       -       -         20/05/2023       607 0001       C       123       SuperChoice P/L PC260523-150762520       - <t< th=""><th></th><th>Account Number</th><th>Cash/ Journal</th><th>Batch</th><th>Details</th><th>Debit \$</th><th>Credit \$</th></t<>		Account Number	Cash/ Journal	Batch	Details	Debit \$	Credit \$
16/05/2023       602 0008       C       222       PP TO SAGE ALLIANCE       931.98         16/05/2023       607 200       J       289       HBRD AUD EST 0.03852639, DRP       -         16/05/2023       310 0002       C       289       HBRD AUD EST 0.03852639, DRP       -         18/05/2023       310 0002       C       289       HBRD AUD EST 0.03852639, DRP       -         18/05/2023       704 00001       C       125       FY23 CONTRIBUTION       15,299,76         18/05/2023       704 00001       C       304       Contribution Self Employed Concessional Con       -         18/05/2023       290 0001       C       124       MA SLS ClassA 0011045600       358.57         29/05/2023       607 0010       C       123       SuperChoice P/L PC260523-150762520       -       -         30/05/2023       607 0011       J       290       KKC AUD DRP SUSP       -       -       -         31/05/2023       290 0008       C       105       MACQUARIE ACCELERATOR INTEREST PAID       -       -       -       -         31/05/2023       290 0001       C       122       MACQUARIE CMA INTEREST PAID       -       -       -       -       -       -       -	16/05/2023	290 0001	С	126	HBRD DST 001295794596	118.85	-
16/05/2023       GOT 200       J       289       HBRD AUD EST 0.3852639, DRP       -         16/05/2023       310 0002       C       289       HBRD AUD EST 0.3852639, DRP       -         16/05/2023       310 0002       C       289       HBRD AUD EST 0.3852639, DRP       -         18/05/2023       290 0001       C       125       FV23 CONTRIBUTION       15,299,76         18/05/2023       700 00001       C       304       Contribution Self-Employed Concessional Con       -       15,9         18/05/2023       290 0001       C       124       MA SLS ClassA 0011045600       358.57         29/05/2023       302 00001       C       123       SuperChoice P/L PC260523-150762520       -       -         30/05/2023       310 0002       J       290       KKC AUD DRP SUSP       -       -         31/05/2023       600 0001       C       122       MACQUARIE ACCELERATOR INTEREST PAID       -       -         31/05/2023       690 0001       C       122       MACQUARIE CMA INTEREST PAID       -       -         31/05/2023       690 0001       C       124       MACQUARIE CMA INTEREST PAID       -       -         31/05/2023       690 0001       C       124 <td>16/05/2023</td> <td>290 0001</td> <td>С</td> <td>127</td> <td>PP TO SAGE ALLIANCE</td> <td>-</td> <td>931.98</td>	16/05/2023	290 0001	С	127	PP TO SAGE ALLIANCE	-	931.98
16/05/2023       310       0002       C       289       HBRD AUD EST 0.03852639, DRP       -         18/05/2023       310       0002       C       289       HBRD AUD EST 0.03852639, DRP       -         18/05/2023       704       00001       C       324       Contribution Self-Employed Concessional Con       -       15,         18/05/2023       700       00001       C       304       Contribution Self-Employed Concessional Con       -       -         19/05/2023       290       0001       C       124       MA SLS ClassA 0011045600       358.57         29/05/2023       702       00001       C       223       SuperChoice P/L PC260523-150762520       -       -         30/05/2023       700       00001       C       223       SuperChoice P/L PC260523-150762520       -       -         30/05/2023       700       00002       J       290       KKC AUD DRP SUSP       -       -         31/05/2023       500       00008       C       105       MACQUARIE ACCELERATOR INTEREST PAID       -       -         31/05/2023       600       0001       C       224       MACQUARIE CMA INTEREST PAID       -       -         31/05/2023       310	16/05/2023	802 0008	С	222	PP TO SAGE ALLIANCE	931.98	-
16/05/2023       310 0002       C       289       HBRD AUD EST 0.03852639, DRP       -         18/05/2023       290 0001       C       125       FY23 CONTRIBUTION       15,299,76         18/05/2023       704 00001       C       304       Contribution Self-Employed Concessional Con       -         19/05/2023       290 0001       C       124       MA SLS ClassA 0011045600       358.57         29/05/2023       290 0001       C       123       SuperChoice P/L PC260523-150762520       -       -         30/05/2023       370 00002       J       290       KKC AUD DRP SUSP       -       -       -         30/05/2023       310 0002       J       290       KKC AUD DRP SUSP       -       -       -       -       -         31/05/2023       690 0008       C       109       MACQUARIE CCELERATOR INTEREST PAID       -	16/05/2023	607 200	J	289	HBRD AUD EST 0.03852639, DRP	-	118.85
18/05/2023       290 0001       C       125       PV23 CONTRIBUTION       15,299.76         18/05/2023       704 00001       C       304       Contribution Self-Employed Concessional Con       15,0         18/05/2023       290 0001       C       124       MA SLS ClassA 0011045600       358.57         29/05/2023       290 0001       C       123       SuperChoice P/L PC260523-150762520       938.48         29/05/2023       702 00001       C       223       SuperChoice P/L PC260523-150762520       938.48         30/05/2023       310 0002       J       290       KKC AUD DRP SUSP       435.84         31/05/2023       900 0001       C       122       MACQUARE ACCELERATOR INTEREST PAID       -         31/05/2023       690 0001       C       122       MACQUARE CMAINTEREST PAID       -         31/05/2023       690 0001       C       224       MACQUARE CMAINTEREST PAID       -         31/05/2023       690 0002       C       291       MAA7333AU Distribution for 31/05/2023       -       -         31/05/2023       310 0002       C       291       MAA7333AU Distribution for 31/05/2023       -       -         31/05/2023       290 0007       C       313       ZTS <td< td=""><td>16/05/2023</td><td>310 0002</td><td>J</td><td>289</td><td>HBRD AUD EST 0.03852639, DRP</td><td>118.85</td><td>-</td></td<>	16/05/2023	310 0002	J	289	HBRD AUD EST 0.03852639, DRP	118.85	-
18/05/2023       704 00001       C       304       Contribution Self-Employed Concessional Con       -       15,1         18/05/2023       290 0001       C       124       MA SLS ClassA 0011045600       358.57         29/05/2023       290 0001       C       123       SuperChoice P/L PC260523-150762520       938.48         29/05/2023       702 00001       C       123       SuperChoice P/L PC260523-150762520       -       -         30/05/2023       607 0116       J       290       KKC AUD DRP SUSP       -       -         30/05/2023       609 0008       C       105       MACQUARIE ACCELERATOR INTEREST PAID       671.67         31/05/2023       690 0001       C       122       MACQUARIE CMA INTEREST PAID       -       -         31/05/2023       690 0001       C       122       MACQUARIE CMA INTEREST PAID       -       -         31/05/2023       690 0001       C       224       MACQUARIE CMA INTEREST PAID       -       -         31/05/2023       690 0001       C       224       MACQUARIE CMA INTEREST PAID       -       -         31/05/2023       310 0002       C       291       MAA733AU Distribution for 31/05/2023       -       -         31/05/2023<	16/05/2023	310 0002	С	289	HBRD AUD EST 0.03852639, DRP	-	118.85
18/05/2023       700 00001       C       304       Contribution Self-Employed Concessional Con       - <td< td=""><td>18/05/2023</td><td>290 0001</td><td>С</td><td>125</td><td>FY23 CONTRIBUTION</td><td>15,299.76</td><td>-</td></td<>	18/05/2023	290 0001	С	125	FY23 CONTRIBUTION	15,299.76	-
19/05/2023       290 0001       C       124       MA SLS ClassA 0011045600       358.57         29/05/2023       290 0001       C       123       SuperChoice P/L PC260523-150762520       938.48         29/05/2023       702 00001       C       223       SuperChoice P/L PC260523-150762520       -       -         30/05/2023       310 0002       J       290       KKC AUD DRP SUSP       -       -         31/05/2023       290 0008       C       105       MACQUARIE ACCELERATOR INTEREST PAID       671.67         31/05/2023       690 0001       C       122       MACQUARIE CMA INTEREST PAID       -       -         31/05/2023       690 0001       C       122       MACQUARIE CMA INTEREST PAID       -       -         31/05/2023       690 0001       C       124       MACQUARIE CMA INTEREST PAID       -       -         31/05/2023       310 0002       J       291       MAA7333AU Distribution for 31/05/2023       -       -         31/05/2023       310 0002       C       291       MAA7333AU Distribution for 31/05/2023       -       -         10/06/2023       310 0002       C       291       MAA7333AU Distribution for 31/05/2023       -       -         10/06/2023	18/05/2023	704 00001	С	304	Contribution Self-Employed Concessional Con	-	15,080.69
29/05/2023       290 0001       C       123       SuperChoice P/L PC260523-150762520       938.48         29/05/2023       702 00001       C       223       SuperChoice P/L PC260523-150762520       -       -         30/05/2023       301 0002       J       290       KKC AUD DRP SUSP       -       -         30/05/2023       310 0002       J       290       KKC AUD DRP SUSP       435.84         31/05/2023       690 0008       C       105       MACQUARIE ACCELERATOR INTEREST PAID       -       -         31/05/2023       690 0001       C       122       MACQUARIE CMA INTEREST PAID       -       -         31/05/2023       690 0002       J       291       MAA7333AU Distribution for 31/05/2023       -       -         31/05/2023       100 0002       J       291       MAA7333AU Distribution for 31/05/2023       -       -         31/05/2023       10 0002       C       291       MAA7333AU Distribution for 31/05/2023       -       -         10/6/2023       10 0002       C       291       MAA733AU Distribution for 31/05/2023       -       -         10/6/2023       10 0002       C       291       MAA733AU Distribution for 31/05/2023       -       -	18/05/2023	700 00001	С	304	Contribution Self-Employed Concessional Con	-	219.07
29/05/2023       702 00001       C       223       SuperChoice P/L PC260523-150762520       -         30/05/2023       607 0116       J       290       KKC AUD DRP SUSP       435.84         30/05/2023       310 0002       J       290       KKC AUD DRP SUSP       435.84         31/05/2023       290 0008       C       109       MACQUARIE ACCELERATOR INTEREST PAID       671.67         31/05/2023       690 0001       C       122       MACQUARIE CMA INTEREST PAID       94.53         31/05/2023       600 0001       C       224       MACQUARIE CMA INTEREST PAID       -         31/05/2023       600 0002       J       291       MAA7333AU Distribution for 31/05/2023       -       -         31/05/2023       310 0002       J       291       MAA7333AU Distribution for 31/05/2023       377.32         1/06/2023       310 0002       C       291       MAA7333AU Distribution for 31/05/2023       377.32         1/06/2023       90 0001       C       313       ZTS       39.84         1/06/2023       800 0002       C       290       KKC AUD DRP SUSP       -         1/06/2023       800 0001       C       121       KKR Credit Incom S00101269442       435.84	19/05/2023	290 0001	С	124	MA SLS ClassA 0011045600	358.57	-
30/05/2023       607 0116       J       290       KKC AUD DRP SUSP       -       -         30/05/2023       310 0002       J       290       KKC AUD DRP SUSP       435.84         31/05/2023       290 0008       C       105       MACQUARIE ACCELERATOR INTEREST PAID       671.67         31/05/2023       690 0001       C       122       MACQUARIE CMA INTEREST PAID       -       -         31/05/2023       600 0001       C       224       MACQUARIE CMA INTEREST PAID       -       -         31/05/2023       600 8297       J       291       MAA7333AU Distribution for 31/05/2023       377.32         31/05/2023       310 0002       C       291       MAA7333AU Distribution for 31/05/2023       377.32         1/06/2023       310 0002       C       291       MAA7333AU Distribution for 31/05/2023       377.32         1/06/2023       310 0002       C       291       MAA7333AU Distribution for 31/05/2023       377.32         1/06/2023       310 0002       C       291       MAA7333AU Distribution for 31/05/2023       -       -         1/06/2023       310 0002       C       291       MAA7333AU Distribution for 31/05/2023       -       -         1/06/2023       310 0002	29/05/2023	290 0001	С	123	SuperChoice P/L PC260523-150762520	938.48	-
30/05/2023       607       0116       J       290       KKC AUD DRP SUSP       -       -         30/05/2023       310       0002       J       290       KKC AUD DRP SUSP       435.84         31/05/2023       290       0008       C       105       MACQUARIE ACCELERATOR INTEREST PAID       671.67         31/05/2023       690       0001       C       122       MACQUARIE CMA INTEREST PAID       -         31/05/2023       600       001       C       224       MACQUARIE CMA INTEREST PAID       -         31/05/2023       600       88 297       J       291       MAA7333AU Distribution for 31/05/2023       377.32         31/05/2023       310       0002       C       291       MAA7333AU Distribution for 31/05/2023       -       -         31/05/2023       310       0002       C       291       MAA7333AU Distribution for 31/05/2023       -       -       -         31/05/2023       310       0002       C       3131       ZTS       -       <	29/05/2023	702 00001	С	223	SuperChoice P/L PC260523-150762520	-	938.48
31/05/2023       290       0008       C       105       MACQUARIE ACCELERATOR INTEREST PAID       671.67         31/05/2023       690       0001       C       122       MACQUARIE CMA INTEREST PAID       94.53         31/05/2023       690       0001       C       122       MACQUARIE CMA INTEREST PAID       94.53         31/05/2023       608       8297       J       291       MAA7333AU Distribution for 31/05/2023       -       -         31/05/2023       100002       J       291       MAA7333AU Distribution for 31/05/2023       -       -       -         31/05/2023       310       0002       C       291       MAA7333AU Distribution for 31/05/2023       377.32       -       <	30/05/2023	607 0116	J	290	KKC AUD DRP SUSP	-	435.84
31/05/2023       690       0008       C       109       MACQUARIE ACCELERATOR INTEREST PAID       -       -         31/05/2023       290       0001       C       122       MACQUARIE CMA INTEREST PAID       94.53         31/05/2023       608       8297       J       291       MAA7333AU Distribution for 31/05/2023       -       -         31/05/2023       310       0002       J       291       MAA7333AU Distribution for 31/05/2023       377.32         31/05/2023       310       0002       C       291       MAA7333AU Distribution for 31/05/2023       377.32         1/06/2023       310       0002       C       291       MAA7333AU Distribution for 31/05/2023       377.32         1/06/2023       310       0002       C       291       MAA7333AU Distribution for 31/05/2023       377.32         1/06/2023       290       0007       C       331       ZTS       39.84       -         1/06/2023       290       0001       C       121       KKR Credit Incom S00101269442       435.84       -         1/06/2023       310       0002       C       290       KKC AUD DRP SUSP       -       -       -         16/06/2023       290       0001	30/05/2023	310 0002	J	290	KKC AUD DRP SUSP	435.84	-
31/05/2023       690       0008       C       109       MACQUARIE ACCELERATOR INTEREST PAID       -       -         31/05/2023       290       0001       C       122       MACQUARIE CMA INTEREST PAID       94.53         31/05/2023       608       8297       J       291       MAA7333AU Distribution for 31/05/2023       -       -         31/05/2023       310       0002       J       291       MAA7333AU Distribution for 31/05/2023       377.32         1/06/2023       310       0002       C       291       MAA7333AU Distribution for 31/05/2023       377.32         1/06/2023       310       0002       C       291       MAA7333AU Distribution for 31/05/2023       377.32         1/06/2023       290       0007       C       331       ZTS       39.84         1/06/2023       290       0001       C       121       KKR Credit Incom S00101269442       435.84         15/06/2023       310       0002       C       290       KKC AUD DRP SUSP       -       -         16/06/2023       802       0001       C       119       HBRD DST 001297730231       142.01       -         19/06/2023       300       0001       C       119       HBRD AUD	31/05/2023	290 0008	C	105	MACQUARIE ACCELERATOR INTEREST PAID	671.67	-
31/05/2023       290       0001       C       122       MACQUARIE CMA INTEREST PAID       94.53         31/05/2023       600       0001       C       224       MACQUARIE CMA INTEREST PAID       -         31/05/2023       608       8297       J       291       MAA7333AU Distribution for 31/05/2023       377.32         31/05/2023       310       0002       C       291       MAA7333AU Distribution for 31/05/2023       377.32         1/06/2023       310       0002       C       291       MAA7333AU Distribution for 31/05/2023       377.32         1/06/2023       310       0002       C       336       ZTS       -       -         1/06/2023       627       00007       C       336       ZTS       -       -         15/06/2023       290       0001       C       121       KKR Credit Incom S00101269442       435.84         15/06/2023       290       0001       C       120       PT O SAGE ALLIANCE       931.98         16/06/2023       800       0001       C       120       PT O SAGE ALLIANCE       931.98         19/06/2023       300       0001       C       119       HBRD DST 001297730231       142.01         19/0	31/05/2023	690 0008	С			-	671.67
31/05/2023       690 0001       C       224       MACQUARIE CMA INTEREST PAID       -         31/05/2023       608 8297       J       291       MAA7333AU Distribution for 31/05/2023       -       -         31/05/2023       310 0002       C       291       MAA7333AU Distribution for 31/05/2023       377.32       -         1/06/2023       310 0002       C       291       MAA7333AU Distribution for 31/05/2023       -       -         1/06/2023       300 0007       C       331       ZTS       39.84       -         1/06/2023       627 00009       C       336       ZTS       -       -         15/06/2023       310 0002       C       290       KKC AUD DRP SUSP       -       -       -         16/06/2023       290 0001       C       120       PP TO SAGE ALLIANCE       -       -       -         16/06/2023       290 0001       C       119       HBRD AUD EST 0.0299 FRANKED, 30% CTR, D       -       -         19/06/2023       310 0002       J       292       HBRD AUD EST 0.0299 FRANKED, 30% CTR, D       -       -         19/06/2023       310 0002       J       292       HBRD AUD EST 0.0299 FRANKED, 30% CTR, D       -       -	31/05/2023	290 0001	С	122		94.53	-
31/05/2023       608 8297       J       291       MAA7333AU Distribution for 31/05/2023       -       -         31/05/2023       310 0002       C       291       MAA7333AU Distribution for 31/05/2023       377.32         1/06/2023       310 0002       C       291       MAA7333AU Distribution for 31/05/2023       -       -         1/06/2023       290 0007       C       331       ZTS       39.84       -         1/06/2023       627 00009       C       336       ZTS       -       -         15/06/2023       290 0001       C       121       KKR Credit Incom S00101269442       435.84         15/06/2023       310 0002       C       290       KKC AUD DRP SUSP       -       -       -       -         16/06/2023       290 0001       C       120       PP TO SAGE ALLIANCE       931.98       -			С			-	94.53
31/05/2023       310 0002       C       291       MAA7333AU Distribution for 31/05/2023       377.32         1/06/2023       310 0002       C       291       MAA7333AU Distribution for 31/05/2023       -         1/06/2023       290 0007       C       331       ZTS       39.84         1/06/2023       627 00009       C       336       ZTS       -         15/06/2023       290 0001       C       121       KKR Credit Incom S00101269442       435.84         15/06/2023       310 0002       C       290       KKC AUD DRP SUSP       -       -         16/06/2023       290 0001       C       120       PP TO SAGE ALLIANCE       931.98       -         19/06/2023       802 0008       C       225       PP TO SAGE ALLIANCE       931.98       -         19/06/2023       800 0001       C       119       HBRD DST 001297730231       142.01       -         19/06/2023       310 0002       J       292       HBRD AUD EST 0.0299 FRANKED, 30% CTR, D       -       -         22/06/2023       290 0001       C       117       DB CNT23597529 SELL 111111 TGF       19,533.84         22/06/2023       290 0001       C       118       MA SLS ClassA 0011045600 <t< td=""><td></td><td></td><td>I</td><td></td><td>-</td><td>-</td><td>377.32</td></t<>			I		-	-	377.32
1/06/2023       310 0002       C       291       MAA7333AU Distribution for 31/05/2023       -       -         1/06/2023       290 0007       C       331       ZTS       39.84         1/06/2023       627 00009       C       336       ZTS       -         15/06/2023       627 00009       C       121       KKR Credit Incom S00101269442       435.84         15/06/2023       310 0002       C       290       KKC AUD DRP SUSP       -       -         16/06/2023       290 0001       C       120       PP TO SAGE ALLIANCE       931.98       -         16/06/2023       290 0001       C       119       HBRD DST 001297730231       142.01       -         19/06/2023       607 200       J       292       HBRD AUD EST 0.0299 FRANKED, 30% CTR, D       -       -         19/06/2023       310 0002       C       292       HBRD AUD EST 0.0299 FRANKED, 30% CTR, D       -       -         22/06/2023       290 0001       C       117       DB CNT23597529 SELL 111111 TGF       19,533.84         22/06/2023       290 0001       C       118       MA SLS ClassA 0011045600       377.32         22/06/2023       290 0001       C       118       MA CL DIVIDEND JUN2					MAA7333AU Distribution for 31/05/2023	377.32	-
1/06/2023       290 0007       C       331       ZTS       39.84         1/06/2023       627 0009       C       336       ZTS       -         15/06/2023       290 0001       C       121       KKR Credit Incom S00101269442       435.84         15/06/2023       310 0002       C       290       KKC AUD DRP SUSP       -       -         16/06/2023       290 0001       C       120       PP TO SAGE ALLIANCE       931.98       -         16/06/2023       290 0001       C       120       PP TO SAGE ALLIANCE       931.98       -         19/06/2023       290 0001       C       120       PT TO SAGE ALLIANCE       931.98       -       -         19/06/2023       290 0001       C       119       HBRD DST 001297730231       142.01       -       -       -         19/06/2023       310 0002       J       292       HBRD AUD EST 0.0299 FRANKED, 30% CTR, D       -       -       -       -         20/06/2023       290 0001       C       117       DE CNT23597529 SELL 11111 TGF       19,533.84       -       -       19,233.84       -       -       -       -       -       -       -       19,233.84       -       - <t< td=""><td></td><td></td><td>Ç</td><td></td><td>MAA7333AU Distribution for 31/05/2023</td><td>-</td><td>377.32</td></t<>			Ç		MAA7333AU Distribution for 31/05/2023	-	377.32
1/06/2023       627 00009       C       336       ZTS       -         15/06/2023       290 0001       C       121       KKR Credit Incom S00101269442       435.84         15/06/2023       310 0002       C       290       KKC AUD DRP SUSP       -       -         16/06/2023       290 0001       C       120       PP TO SAGE ALLIANCE       -       -       -         16/06/2023       290 0001       C       120       PP TO SAGE ALLIANCE       931.98       -						39.84	-
15/06/2023       290       0001       C       121       KKR Credit Incom S00101269442       435.84         15/06/2023       310       0002       C       290       KKC AUD DRP SUSP       -       -         16/06/2023       290       0001       C       120       PP TO SAGE ALLIANCE       -       -         16/06/2023       802       0008       C       225       PP TO SAGE ALLIANCE       931.98         19/06/2023       290       0001       C       119       HBRD DST 001297730231       142.01         19/06/2023       607       200       J       292       HBRD AUD EST 0.0299 FRANKED, 30% CTR, D       -         19/06/2023       310       0002       J       292       HBRD AUD EST 0.0299 FRANKED, 30% CTR, D       -         19/06/2023       310       0002       C       292       HBRD AUD EST 0.0299 FRANKED, 30% CTR, D       -         22/06/2023       290       0001       C       117       DB CNT23597529 SELL 11111 TGF       19,533.84         22/06/2023       290       0001       C       118       MA SLS ClassA 0011045600       377.32         22/06/2023       290       0001       C       118       MEC AUD 0.015 FRANKED, 30% CTR, DRP NIL			С		ZTS	-	39.84
15/06/2023       310 0002       C       290       KKC AUD DRP SUSP       -			С		KKR Credit Incom S00101269442	435.84	-
16/06/2023       290 0001       C       120       PP TO SAGE ALLIANCE       -					KKC AUD DRP SUSP	-	435.84
16/06/2023       802 0008       C       225       PP TO SAGE ALLIANCE       931.98         19/06/2023       290 0001       C       119       HBRD DST 001297730231       142.01         19/06/2023       607 200       J       292       HBRD AUD EST 0.0299 FRANKED, 30% CTR, D       -         19/06/2023       310 0002       J       292       HBRD AUD EST 0.0299 FRANKED, 30% CTR, D       142.01         19/06/2023       310 0002       C       292       HBRD AUD EST 0.0299 FRANKED, 30% CTR, D       -         22/06/2023       310 0002       C       292       HBRD AUD EST 0.0299 FRANKED, 30% CTR, D       -         22/06/2023       290 0001       C       117       DB CNT23597529 SELL 11111 TGF       19,533.84         22/06/2023       205 2372       C       244       DB CNT23597529 SELL 11111 TGF       -       19,         23/06/2023       205 0001       C       116       MEC DIVIDEND JUN23/00800614       1,179.38       -       1,         23/06/2023       310 0002       J       293       MEC AUD 0.015 FRANKED, 30% CTR, DRP NIL       -       1,         23/06/2023       310 0002       J       293       MEC AUD 0.015 FRANKED, 30% CTR, DRP NIL       -       1,         23/06/2023						-	931.98
19/06/2023       290       0001       C       119       HBRD DST 001297730231       142.01         19/06/2023       607       200       J       292       HBRD AUD EST 0.0299 FRANKED, 30% CTR, D       -         19/06/2023       310       0002       J       292       HBRD AUD EST 0.0299 FRANKED, 30% CTR, D       142.01         19/06/2023       310       0002       C       292       HBRD AUD EST 0.0299 FRANKED, 30% CTR, D       -         22/06/2023       290       0001       C       117       DB CNT23597529 SELL 11111 TGF       19,533.84         22/06/2023       290       0001       C       118       MA SLS ClassA 0011045600       377.32         22/06/2023       205       2372       C       244       DB CNT23597529 SELL 11111 TGF       19,533.84         23/06/2023       290       0001       C       116       MEC DIVIDEND JUN23/00800614       1,179.38         23/06/2023       605       0576       J       293       MEC AUD 0.015 FRANKED, 30% CTR, DRP NIL       1,179.38         23/06/2023       310       0002       J       293       MEC AUD 0.015 FRANKED, 30% CTR, DRP NIL       1,         26/06/2023       290       0001       C       129       MEC AUD 0.015					PP TO SAGE ALLIANCE	931.98	-
19/06/2023       607 200       J       292       HBRD AUD EST 0.0299 FRANKED, 30% CTR, D       -         19/06/2023       310 0002       J       292       HBRD AUD EST 0.0299 FRANKED, 30% CTR, D       142.01         19/06/2023       310 0002       C       292       HBRD AUD EST 0.0299 FRANKED, 30% CTR, D       -         22/06/2023       290 0001       C       117       DB CNT23597529 SELL 11111 TGF       19,533.84         22/06/2023       290 0001       C       118       MA SLS ClassA 0011045600       377.32         22/06/2023       205 2372       C       244       DB CNT23597529 SELL 11111 TGF       19,533.84         23/06/2023       290 0001       C       116       MEC DIVIDEND JUN23/00800614       1,179.38         23/06/2023       605 0576       J       293       MEC AUD 0.015 FRANKED, 30% CTR, DRP NIL       1,179.38         23/06/2023       310 0002       J       293       MEC AUD 0.015 FRANKED, 30% CTR, DRP NIL       1,179.38         23/06/2023       310 0002       J       293       MEC AUD 0.015 FRANKED, 30% CTR, DRP NIL       1,         26/06/2023       290 0001       C       115       DB CNT23605766 BUY 17679 NIC       16,019.49						142.01	-
19/06/2023 310 0002       J       292       HBRD AUD EST 0.0299 FRANKED, 30% CTR, D       142.01         19/06/2023 310 0002       C       292       HBRD AUD EST 0.0299 FRANKED, 30% CTR, D       -         22/06/2023 290 0001       C       117       DB CNT23597529 SELL 11111 TGF       19,533.84         22/06/2023 290 0001       C       118       MA SLS ClassA 0011045600       377.32         22/06/2023 205 2372       C       244       DB CNT23597529 SELL 11111 TGF       -       19,533.84         23/06/2023 290 0001       C       116       MEC DIVIDEND JUN23/00800614       1,179.38       1         23/06/2023 605 0576       J       293       MEC AUD 0.015 FRANKED, 30% CTR, DRP NIL       -       1,         23/06/2023 310 0002       J       293       MEC AUD 0.015 FRANKED, 30% CTR, DRP NIL       1,179.38       1       1,179.38         23/06/2023 310 0002       J       293       MEC AUD 0.015 FRANKED, 30% CTR, DRP NIL       1,179.38         23/06/2023 290 0001       C       115       DB CNT23605766 BUY 17679 NIC       16,019.49         26/06/2023 205 2711       C       242       DB CNT23605766 BUY 17679 NIC       16,019.49			-			-	142.01
19/06/2023 310 0002       C       292       HBRD AUD EST 0.0299 FRANKED, 30% CTR, D       -         22/06/2023 290 0001       C       117       DB CNT23597529 SELL 11111 TGF       19,533.84         22/06/2023 290 0001       C       118       MA SLS ClassA 0011045600       377.32         22/06/2023 205 2372       C       244       DB CNT23597529 SELL 11111 TGF       -       19,0         23/06/2023 290 0001       C       116       MEC DIVIDEND JUN23/00800614       1,179.38       1,179.38         23/06/2023 605 0576       J       293       MEC AUD 0.015 FRANKED, 30% CTR, DRP NIL       -       1,         23/06/2023 310 0002       J       293       MEC AUD 0.015 FRANKED, 30% CTR, DRP NIL       1,179.38       1,179.38         23/06/2023 310 0002       C       293       MEC AUD 0.015 FRANKED, 30% CTR, DRP NIL       1,179.38         23/06/2023 290 0001       C       115       DB CNT23605766 BUY 17679 NIC       16,019.49         26/06/2023 205 2711       C       242       DB CNT23605766 BUY 17679 NIC       16,019.49			J			142.01	-
22/06/2023 290 0001       C       117       DB CNT23597529 SELL 11111 TGF       19,533.84         22/06/2023 290 0001       C       118       MA SLS ClassA 0011045600       377.32         22/06/2023 205 2372       C       244       DB CNT23597529 SELL 11111 TGF       -       19,533.84         23/06/2023 290 0001       C       116       MEC DIVIDEND JUN23/00800614       1,179.38       1,179.38         23/06/2023 305 0576       J       293       MEC AUD 0.015 FRANKED, 30% CTR, DRP NIL       -       1,         23/06/2023 310 0002       J       293       MEC AUD 0.015 FRANKED, 30% CTR, DRP NIL       1,179.38       1,179.38         23/06/2023 290 0001       C       293       MEC AUD 0.015 FRANKED, 30% CTR, DRP NIL       1,179.38         23/06/2023 310 0002       C       293       MEC AUD 0.015 FRANKED, 30% CTR, DRP NIL       1,179.38         23/06/2023 290 0001       C       115       DB CNT23605766 BUY 17679 NIC       16,019.49         26/06/2023 205 2711       C       242       DB CNT23605766 BUY 17679 NIC       16,019.49			C			-	142.01
22/06/2023       290 0001       C       118       MA SLS ClassA 0011045600       377.32         22/06/2023       205 2372       C       244       DB CNT23597529 SELL 11111 TGF       -       19,'         23/06/2023       290 0001       C       116       MEC DIVIDEND JUN23/00800614       1,179.38         23/06/2023       605 0576       J       293       MEC AUD 0.015 FRANKED, 30% CTR, DRP NIL       -       1,'         23/06/2023       310 0002       J       293       MEC AUD 0.015 FRANKED, 30% CTR, DRP NIL       1,179.38       1,'         23/06/2023       310 0002       C       293       MEC AUD 0.015 FRANKED, 30% CTR, DRP NIL       1,'       1,'         26/06/2023       290 0001       C       115       DB CNT23605766 BUY 17679 NIC       -       16,'         26/06/2023       205 2711       C       242       DB CNT23605766 BUY 17679 NIC       16,019.49       -						19.533.84	_
22/06/2023       205       2372       C       244       DB CNT23597529 SELL 11111 TGF       -       19,4         23/06/2023       290       0001       C       116       MEC DIVIDEND JUN23/00800614       1,179.38         23/06/2023       605       0576       J       293       MEC AUD 0.015 FRANKED, 30% CTR, DRP NIL       -       1,         23/06/2023       310       0002       J       293       MEC AUD 0.015 FRANKED, 30% CTR, DRP NIL       1,179.38         23/06/2023       310       0002       C       293       MEC AUD 0.015 FRANKED, 30% CTR, DRP NIL       1,179.38         23/06/2023       310       0002       C       293       MEC AUD 0.015 FRANKED, 30% CTR, DRP NIL       1,179.38         26/06/2023       290       0001       C       115       DB CNT23605766 BUY 17679 NIC       16,019.49         26/06/2023       205       2711       C       242       DB CNT23605766 BUY 17679 NIC       16,019.49							-
23/06/2023 290 0001       C       116       MEC DIVIDEND JUN23/00800614       1,179.38         23/06/2023 605 0576       J       293       MEC AUD 0.015 FRANKED, 30% CTR, DRP NIL       -       1,         23/06/2023 310 0002       J       293       MEC AUD 0.015 FRANKED, 30% CTR, DRP NIL       1,179.38         23/06/2023 310 0002       C       293       MEC AUD 0.015 FRANKED, 30% CTR, DRP NIL       1,179.38         23/06/2023 310 0002       C       293       MEC AUD 0.015 FRANKED, 30% CTR, DRP NIL       -       1,         26/06/2023 290 0001       C       115       DB CNT23605766 BUY 17679 NIC       -       16,019.49         26/06/2023 205 2711       C       242       DB CNT23605766 BUY 17679 NIC       16,019.49						-	19,533.84
23/06/2023 605 0576       J       293       MEC AUD 0.015 FRANKED, 30% CTR, DRP NIL       -       1,         23/06/2023 310 0002       J       293       MEC AUD 0.015 FRANKED, 30% CTR, DRP NIL       1,179.38         23/06/2023 310 0002       C       293       MEC AUD 0.015 FRANKED, 30% CTR, DRP NIL       -       1,         23/06/2023 310 0002       C       293       MEC AUD 0.015 FRANKED, 30% CTR, DRP NIL       -       1,         26/06/2023 290 0001       C       115       DB CNT23605766 BUY 17679 NIC       -       16,019.49         26/06/2023 205 2711       C       242       DB CNT23605766 BUY 17679 NIC       16,019.49						1,179,38	
23/06/2023 310 0002       J       293       MEC AUD 0.015 FRANKED, 30% CTR, DRP NIL       1,179.38         23/06/2023 310 0002       C       293       MEC AUD 0.015 FRANKED, 30% CTR, DRP NIL       -       1,         26/06/2023 290 0001       C       115       DB CNT23605766 BUY 17679 NIC       -       16,019.49         26/06/2023 205 2711       C       242       DB CNT23605766 BUY 17679 NIC       16,019.49					-		1,179.38
23/06/2023 310 0002       C       293       MEC AUD 0.015 FRANKED, 30% CTR, DRP NIL       -       1,         26/06/2023 290 0001       C       115       DB CNT23605766 BUY 17679 NIC       -       16,019.49         26/06/2023 205 2711       C       242       DB CNT23605766 BUY 17679 NIC       16,019.49			J				-
26/06/2023 290 0001         C         115         DB CNT23605766 BUY 17679 NIC         -         16,0           26/06/2023 205 2711         C         242         DB CNT23605766 BUY 17679 NIC         16,019.49         16,019.49			, ,				1,179.38
26/06/2023 205 2711 C 242 DB CNT23605766 BUY 17679 NIC 16,019.49						-	16,019.49
						16.019.49	
							15,955.40
28/06/2023 205 1589 C 241 DB CNT23617510 BUY 227 MIN 15,955.40						15 955 40	
							435.84

As at 30 June 2023

Credit S	Debit \$	Details	Batch	Cash/ Journal	Account Number	Date
	435.84	KKC AUD DRP SUSP	294	J	310 0002	29/06/2023
	651.60	MACQUARIE ACCELERATOR INTEREST PAID	106	С	290 0008	30/06/2023
651.60	-	MACQUARIE ACCELERATOR INTEREST PAID	110	С	690 0008	30/06/2023
	107.06	MACQUARIE CMA INTEREST PAID	112	С	290 0001	30/06/2023
	1,173.10	SuperChoice P/L PC290623-131209419	113	С	290 0001	30/06/2023
107.06	-	MACQUARIE CMA INTEREST PAID	226	С	690 0001	30/06/2023
1,173.10	-	SuperChoice P/L PC290623-131209419	227	С	702 00001	30/06/2023
126.90	-	BAE01 Distribution for 30/06/2023	295	J	605 2667	30/06/2023
	126.90	BAE01 Distribution for 30/06/2023	295	J	310 0002	30/06/2023
1,450.00	-	MAA4594AU Distribution for 30/06/2023	296	J	608 10006	30/06/2023
	1,450.00	MAA4594AU Distribution for 30/06/2023	296	J	310 0002	30/06/2023
774.37	-	PIM5565AU Distribution for 30/06/2023	297	J	608 8311	30/06/2023
	774.37	PIM5565AU Distribution for 30/06/2023	297	J	310 0002	30/06/2023
376.57	-	MAA7333AU Distribution for 30/06/2023	298	J	608 8297	30/06/2023
	376.57	MAA7333AU Distribution for 30/06/2023	298	J	310 0002	30/06/2023
2,008.73	-	FHT0042AU Distribution for 30/06/2023	299	J	608 10003	30/06/2023
	2,008.73	FHT0042AU Distribution for 30/06/2023	299	J	310 0002	30/06/2023
1,694.45	-	ETL0511AU Distribution for 30/06/2023	300	J	608 10005	30/06/2023
	1,694.45	ETL0511AU Distribution for 30/06/2023	300	J	310 0002	30/06/2023
136.39	-	HBRD AUD EST 0.0340 FRANKED, 30% CTR, D	301	J	607 200	30/06/2023
	136.39	HBRD AUD EST 0.0340 FRANKED, 30% CTR, D	301	J	310 0002	30/06/2023
1,500.00	-	Distribution after 30.6	315	С	608 00000	30/06/2023
	1,500.00	LP Brookhaven dist after 30.6	316	С	310 0002	30/06/2023
	404.00	MA RE After 30.6	324	J	310 0002	30/06/2023
404.00	-	MA RE After 30.6	324	J	607 00001	30/06/2023
	1,000.14	Bronte After 30.6	327	J	310 0002	30/06/2023
1,000.14	-	Bronte After 30.6	327	J	607 00000	30/06/2023
	103.36	ZTS DIV FX UNREALISED	332	С	290 0007	30/06/2023
103.36	-	ZTS DIV FX UNREALISED	337	С	627 00009	30/06/2023
4,786.00	-	June Instalment made July	339	J	450 0009	30/06/2023
	4,786.00	June Instalment made July	339	J	860 0004	30/06/2023
	4,786.00	June Instalment made July	340	J	450 0009	30/06/2023
4,786.00	-	June Instalment made July	340	С	000	30/06/2023
	(13,049.59)	Current year tax expense	1	J	860 0004	30/06/2023
(13,049.59	-	Current year tax expense	1	J	450 0009	30/06/2023
	4,032.73	Deferred tax expense	1	J	860 0008	30/06/2023
4,032.73	-	Provision for deferred tax	1	J	450 0006	30/06/2023
3,202.08	-	Unrealised market movement	1	J	242 0008	30/06/2023
	3,202.08	Unrealised market movement - Cryptocurrenc	1	J	780 0024	30/06/2023
	127.45	Realised market movement	1	J	205 0176	30/06/2023
	786.25	Unrealised market movement	1	J	205 0576	30/06/2023
	4,945.00	Unrealised market movement	1	J	205 0660	30/06/2023
	28,238.68	Realised market movement	1	J	205 1462	30/06/2023

As at 30 June 2023

	Account Number	Cash/ Journal	Batch	Details	Debit \$	Credit \$
30/06/2023	205 15	J	1	Realised market movement	4,811.51	-
30/06/2023	205 1589	J	1	Unrealised market movement	259.21	-
30/06/2023	205 2	J	1	Unrealised market movement	3,826.32	-
30/06/2023	205 2243	J	1	Realised market movement	-	149.72
30/06/2023	205 2372	J	1	Realised market movement	-	3,132.60
30/06/2023	205 2490	J	1	Unrealised market movement	4,777.34	-
30/06/2023	205 2630	J	1	Unrealised market movement	9,208.37	-
30/06/2023	205 2668	J	1	Realised market movement	8,291.91	-
30/06/2023	205 2672	J	1	Unrealised market movement	403.89	-
30/06/2023	205 2711	J	1	Unrealised market movement	-	373.58
30/06/2023	785 0015	J	1	Realised market movement - Domestic Shares	-	38,187.23
30/06/2023	780 0015	J	1	Unrealised market movement - Domestic Shar	-	23,832.80
30/06/2023	227 00009	J	1	Unrealised market movement	1,091.74	-
30/06/2023	227 0139	J	1	Unrealised market movement	-	3,189.34
30/06/2023	227 0182	J	1	Unrealised market movement	796.58	-
30/06/2023	780 0012	J	1	Unrealised market movement - Overseas Shar	1,301.02	-
30/06/2023	208 10003	J	1	Unrealised market movement	2,708.29	-
30/06/2023	208 10004	J	1	Unrealised market movement	-	838.26
30/06/2023	208 10005	J	1	Unrealised market movement	2,966.42	-
30/06/2023	208 10006	J	1	Unrealised market movement	500.00	-
30/06/2023	208 8309	J	1	Realised market movement	240.00	-
30/06/2023	208 8311	J	1	Unrealised market movement	4,150.25	-
30/06/2023	785 0017	J	1	Realised market movement - Non-Public & No	-	240.00
30/06/2023	780 0017	J	1	Unrealised market movement - Non-Public &	-	9,486.70
30/06/2023	205 2667	J	1	Unrealised market movement	-	110.76
30/06/2023	207 00000	J	1	Realised market movement	1.24	-
30/06/2023	207 00000	J	1	Unrealised market movement	15,138.57	-
30/06/2023	207 00001	J	1	Unrealised market movement	-	10,623.18
30/06/2023	207 00008	J	1	Realised market movement	-	5,800.34
30/06/2023	207 0116	J	1	Unrealised market movement	3,984.80	-
30/06/2023	207 200	J	1	Unrealised market movement	308.50	-
30/06/2023	785 0018	J	1	Realised market movement - Unit Trusts	5,799.10	-
30/06/2023	780 0018	J	1	Unrealised market movement - Unit Trusts	-	8,697.93
30/06/2023	208 00000	J	1	Unrealised market movement	-	4,500.00
30/06/2023	780 0016	J	1	Unrealised market movement - Unlisted Share	4,500.00	-
30/06/2023	500 0001	J	344	End of Year Master Clearing Account Balancin	-	5,748.00
30/06/2023	000	1	344	End of Year Master Clearing Account Balancin	5,748.00	-

Transactions that have been reconciled to each other within the Master Clearing Account in the selected report period have not been included in this report.

As at 30 June 2023

Account Number	Account I Description	Units	Amoun	t Opening \$         \$	Closing \$
000	Master Clearing Account			-	-
	1/07/2022		(962.00)	End of Year Master Clearing Account Bala	ncing
	30/06/2023			June Instalment made July	0
	30/06/2023			End of Year Master Clearing Account Bala	ncing
125	Accumulation Member Balance			1,092,301.50	1,092,301.50
00001	lacono, Michele Stefano			875,356.55	875,356.55
00002	lacono, Tina			216,944.95	216,944.95
199	Current Period Surplus			-	126,814.94
201	Term Deposits			-	-
201 0010	MYSTATE Bank			-	-
	30/11/2022			MYSTATE - AMM	
	1/03/2023		,	BUSINESS SERVIC AMM538714	
	1/03/2023		423.84	Interest Mystate	
205	Australian Listed Shares			334,226.54	306,065.49
205 0176	ARGO Investments			8,650.40	-
		.0000			
		0000)	,	DB CNT22629048 SELL 983 ARG	
	30/06/2023	-	127.45	Realised market movement	
	Marphicast Ordinary Fully Daid	-		79 625 00	70 411 25
205 0576	Morphiceef Ordinary Fully Paid 1/07/2022 78,625	0000		78,625.00	79,411.25
	30/06/2023	-00000	786.25	Unrealised market movement	
	78,625	.0000			
205 0660	Commonwealth Bank.			45,190.00	50,135.00
		.0000			
	30/06/2023	-	4,945.00	Unrealised market movement	
205 4 462		.0000			
205 1462	MSL Solutions Limited 1/07/2022 182,185	0000		25,505.90	-
	17/02/2023 (182,185)		(53,744,58)	MSL SOA PAYMENT SOA23/00800387	
	30/06/2023	-	,	Realised market movement	
205 15	Future Generation Global Investment (		any Limited	54,673.90	-
	1/07/202251,33722/11/2022(35,404.)		(11 022 16)		
	22/11/2022(35,404.)23/11/2022(15,933.)	,		DB CNT22836269 SELL 35404 FGG DB CNT22836555 SELL 15933 FGG	
	30/06/2023	-	,	Realised market movement	
			,		
205 1589	Mineral Resources.			-	16,214.61
	1/07/2022	-			
		.0000		DB CNT23617510 BUY 227 MIN	
	30/06/2023	-	259.21	Unrealised market movement	
205 2	227 L1 CAPITAL LONG SHORT - RETAIL	.0000			E1 016 10
20J Z	1/07/2022 10,826	0000		27,714.56	51,816.40
	20/03/2023 7,614		20,275.52	DB CNT23240121 BUY 7614 LSF	
	30/06/2023	-		Unrealised market movement	
	18,440	.0000			
	Uniti Group Limited			29,465.88	

As at 30 June 2023

Account Number	Account Description	Units	Amoun	t Opening \$ \$	Closing \$
	1/07/2022	5,989.0000			
	4/08/2022	(5,989.0000)	(29.316.16)	MBC BIDCO SCHEME S00101269442	
	30/06/2023	(0)000000	,	Realised market movement	
			(115.72)	Redibed market movement	
205 2372	Tribeca Global Na	- atural Resources Limited		22,666.44	_
205 2572	1/07/2022	11,111.0000		22,000.44	
	22/06/2023	(11,111.0000)	(19 533 84)	DB CNT23597529 SELL 11111 TGF	
	30/06/2023	(11,111.0000)	,	Realised market movement	
			(3,132.00)	Redified market movement	
205 2490	MA Financial Grou	- In Limitod			25,400.00
203 2490	1/07/2022	up Limited		-	23,400.00
	16/03/2023	5,000.0000	20 622 66	DB CNT23230328 BUY 5000 MAF	
	30/06/2023	3,000.0000		Unrealised market movement	
			4,777.54	on ealised that ket movement	
205 2620		5,000.0000			24.020.04
205 2630	Qualitas Limited	0.4.40.0000		12,712.44	21,920.81
	1/07/2022	8,149.0000	0 000 07		
	30/06/2023		9,208.37	Unrealised market movement	
		8,149.0000			
205 2667		Management Ltd (BAEP) Aus	stralian	15,195.60	15,084.84
	1/07/2022	6,476.6839			
	30/06/2023	-	(110.76)	Unrealised market movement	
		6,476.6839			
205 2668	Polynovo Ordinar	y Fully Paid		13,826.42	-
	1/07/2022	10,204.0000			
	11/08/2022	(10,204.0000)		DB CNT22448362 SELL 10204 PNV	
	30/06/2023	-	8,291.91	Realised market movement	
		-			
205 2672	Regal Asian Invest	tments Limited		-	30,436.67
	1/07/2022	-			
	29/11/2022	14,563.0000		VG8 ASX Code Change to RG8	
	30/06/2023	-	403.89	Unrealised market movement	
		14,563.0000			
205 2711	Nickel Industries	Limited		-	15,645.91
	1/07/2022	-			
	26/06/2023	17,679.0000	'	DB CNT23605766 BUY 17679 NIC	
	30/06/2023	-	(373.58)	Unrealised market movement	
		17,679.0000			
205 2712	VGI Partners Asia	n Investments Limited		-	-
	1/07/2022	-			
	22/11/2022	14,563.0000	30,032.78	DB CNT22833516 BUY 14563 VG8	
	29/11/2022	(14,563.0000)	(30,032.78)	VG8 ASX Code Change to RG8	
		-			
207	Australian Liste	d Unit Trust		269,569.07	247,381.97
207	Bronte Capital An			109,884.51	124,527.29
201	1/07/2022	49.8680		102,004.51	124,321.29
	1/07/2022	(0.2250)	(107 03)	Mgt Fees Sale of Bronte Capital Amalthea F	Fund
	30/06/2023	(0.2230)		Realised market movement	anu
	30/06/2023	-		Unrealised market movement	
			10.07		
207		49.6430			4 - 40 4 00
207		portunities Fund - Class A		26,058.00	15,434.82
	1/07/2022	20,200.0000			

As at 30 June 2023

Account Number	Account Description	Units	Amoun	t \$	Opening \$	Closing \$
	30/06/2023		(10,623.18)	Unrealised market moveme	ent	
		20,200.0000				
207	Digital Asset Fu				30,500.00	-
	1/07/2022	25,000.0000				
	1/12/2022	(3,241.0100)		FX Split of Digital Asset Fund		
	22/12/2022	(21,758.9900)		Digital Asset Fu 258469		
	30/06/2023		(5,800.34)	Realised market movement		
207 0116	Kkr Credit Inco	- me Fund			72,523.36	76,508.16
	1/07/2022	39,848.0000			,	,
	30/06/2023	<u> </u>	3,984.80	Unrealised market moveme	ent	
		39,848.0000				
207 200	Betahybrid Tra	ding Managed Units Fully Paid			30,603.20	30,911.70
	1/07/2022	3,085.0000				
	30/06/2023		308.50	Unrealised market moveme	ent	
		3,085.0000				
208	Unit Trusts (U				323,539.42	327,361.12
208	LP Brookhaven	8			108,500.00	104,000.00
	1/07/2022	100,000.0000	(4 500 00)			
	30/06/2023		(4,500.00)	Unrealised market moveme	ent	
200		100,000.0000			10 (10 24	22 226 52
208		sset Management Abs Ret 15,645.7796			19,618.24	22,326.53
	1/07/2022 30/06/2023	15,645.7796	2 708 29	Unrealised market moveme	ont	
	50/00/2025	15,645.7796	2,700.25	oni ealised market moveme		
208	Rombora Spec	ial Investments Growth			24,210.17	23,371.91
200	1/07/2022	13,455.3283			27,210.17	23,371.31
	30/06/2023		(838.26)	Unrealised market moveme	ent	
		13,455.3283				
208	L1 Capital Cata				29,589.55	32,555.97
	1/07/2022	26,652.4500				
	30/06/2023		2,966.42	Unrealised market moveme	ent	
		26,652.4500				
208	MA Sustainable	e Future			-	50,500.00
	1/07/2022	-	50,000,00			
	21/09/2022	50,000.0000		BPAY TO MA SUSTAINABLE		
	30/06/2023		500.00	Unrealised market moveme	ent.	
200 0207	Moolie Australi	50,000.0000				
208 8297	Moells Australia	a Secured Loan Series A			50,000.00	50,000.00
208 8309	MA Credit Opp	50,000.0000			51,165.00	
200 0309	1/07/2022	50,000.0000			51,105.00	-
	12/08/2022	(50,000.0000)	(51,405,00)	MA COF 0011045600		
	30/06/2023			Realised market movement		
		-				
208 8311	1851 Emerging				40,456.46	44,606.71
	1/07/2022	33,962.7768	4 4 5 0 0 5	the second second second second	- 1	
	30/06/2023	-	4,150.25	Unrealised market moveme	int	
		33,962.7768				
227	<b>Overseas List</b>	ed Shares			84,700.65	83,399.63

As at 30 June 2023

Closin	t Opening \$       \$	Amount	Units	Account Description	Account Number
32,321.7	31,230.01			Zoetis Cl A	227
			125.0000	1/07/2022	
	Unrealised market movement	1,091.74		30/06/2023	
			125.0000		
10,012.0	13,201.34		olding Ltd. Sponsored ADR		227 0139
		(2400.24)	80.0000	1/07/2022	
	Unrealised market movement	(3,189.34)		30/06/2023	
44.065.0	40.260.20		80.0000		227 04 02
41,065.8	40,269.30			Lastminute.com N 1/07/2022	227 0182
	Unrealised market movement	706 58	865.0000	30/06/2023	
		790.56	865.0000	50/00/2025	
				Currento currento non	242
	-			Cryptocurrency	242
	-			FTX Token	242 0008
	Digital Split	2 202 00	- 3,202.080000000	1/07/2022 1/12/2022	
	Digital Split Unrealised market movement		5,202.080000000	30/06/2023	
		(3,202.00)	3,202.080000000		
			3,202.000000000		
241,504.3	86,953.54			Cash at Bank	290
38,839.7	86,746.24			Macquarie Bank	290 0001
	BPAY TO TAX OFFICE PAYMENTS	. ,		1/07/2022	
	KKR Credit Incom S00101269442			15/07/2022	
	BENNELONG FUNDS Distribution BFL00			15/07/2022	
	PP TO SAGE ALLIANCE			15/07/2022	
	HBRD DST 001279111926			18/07/2022	
	1851 18510003118924			22/07/2022	
	L1 Capital Catal Dist L1 Capital Ca			25/07/2022	
	MA COF 0011045600			28/07/2022	
	Digital Asset Fu DAF072022 47	5,568.75		28/07/2022	
	MACQUARIE CMA INTEREST PAID			29/07/2022	
	SuperChoice P/L PC280722-194756067			29/07/2022	
	MA SLS ClassA 0011045600	263.27		29/07/2022	
	MBC BIDCO SCHEME S00101269442			4/08/2022	
	MBC BIDCO SCHEME S00101269442			4/08/2022	
	DB CNT22448362 SELL 10204 PNV	22,118.33		11/08/2022	
	KKR Credit Incom S00101269442	435.83		11/08/2022	
	MA COF 0011045600	300.32		12/08/2022	
	MA COF 0011045600	51,405.00		12/08/2022	
	HBRD DST 001280020118	84.47		16/08/2022	
	PP TO SAGE ALLIANCE	(931.98)		16/08/2022	
	MA SLS ClassA 0011045600	281.54		23/08/2022	
	MACQUARIE CMA INTEREST PAID			31/08/2022	
	SuperChoice P/L PC080922-177953053	1,173.10		9/09/2022	
	MA REAL AST 0011045600			12/09/2022	
	KKR Credit Incom S00101269442			14/09/2022	
	HBRD DST 001283629440			16/09/2022	
	Argo Investments S00101269442			16/09/2022	
	PP TO SAGE ALLIANCE	, ,		16/09/2022	
	MA SLS ClassA 0011045600	314.56		21/09/2022	
	BPAY TO MA SUSTAINABLE FUTURE FUND	(50,000.00)		21/09/2022	
	MEC DIVIDEND SEP22/00800649			23/09/2022	

As at 30 June 2023

Account Number	Account Description	Units Amount \$	1 0	Closing \$
	28/09/2022	8,777.85	DB CNT22629048 SELL 983 ARG	
	29/09/2022	1,050.00	CBA FNL DIV 001280822903	
	30/09/2022	161.09	MACQUARIE CMA INTEREST PAID	
	30/09/2022	487.17	LSF FNL DIV 001284765428	
	30/09/2022	325.96	QAL PAYMENT 001284898640	
	6/10/2022	938.48	SuperChoice P/L PC041022-135599458	
	6/10/2022	(981.00)	BPAY TO TAX OFFICE PAYMENTS	
	7/10/2022	(59.00)	BPAY TO ASIC	
	13/10/2022	435.83	KKR Credit Incom S00101269442	
	14/10/2022	(931.98)	PP TO SAGE ALLIANCE	
	18/10/2022	96.86	HBRD DST 001285159778	
	24/10/2022	317.42	MA SLS ClassA 0011045600	
	25/10/2022	1,796.80	FGG - Future Gen S00101269442	
	31/10/2022	192.90	MACQUARIE CMA INTEREST PAID	
	31/10/2022	938.48	SuperChoice P/L PC281022-118768419	
	1/11/2022		PERPETUAL LTD Brookhaven Distrib	
	4/11/2022	252.50	MA REAL AST 0011045600	
	11/11/2022	435.83	KKR Credit Incom S00101269442	
	16/11/2022	112.31	HBRD DST 001285612720	
	16/11/2022	(931.98)	PP TO SAGE ALLIANCE	
	21/11/2022		MA SLS ClassA 0011045600	
	22/11/2022		DB CNT22836269 SELL 35404 FGG	
	22/11/2022	(30,032.78)	DB CNT22833516 BUY 14563 VG8	
	23/11/2022		DB CNT22836555 SELL 15933 FGG	
	30/11/2022		MYSTATE - AMM	
	30/11/2022		MACQUARIE CMA INTEREST PAID	
	2/12/2022		Audit Iacono Super	
	2/12/2022	(2,890.00)		
	5/12/2022		SuperChoice P/L PC021222-103167497	
	8/12/2022		MEC DIVIDEND DEC22/00800647	
	13/12/2022	435.83	KKR Credit Incom S00101269442	
	16/12/2022		HBRD DST 001287336755	
	16/12/2022	(931.98)	PP TO SAGE ALLIANCE	
	21/12/2022		MA SLS ClassA 0011045600	
	22/12/2022		Digital Asset Fu 258469	
	29/12/2022		SuperChoice P/L PC281222-194172425	
	30/12/2022	233.00	MACQUARIE CMA INTEREST PAID	
	10/01/2023		BENNELONG FUNDS Distribution BFL00	
	16/01/2023		KKR Credit Incom S00101269442	
	16/01/2023		PP TO SAGE ALLIANCE	
	18/01/2023		HBRD DST 001288213646	
	25/01/2023		MA SLS ClassA 0011045600	
	25/01/2023		MA SFF Dist 0011045600	
	31/01/2023		MACQUARIE CMA INTEREST PAID	
	2/02/2023		SuperChoice P/L PC300123-100525563	
	3/02/2023		PERPETUAL LTD Brookhaven Distrib	
	7/02/2023		MA REAL AST 0011045600	
	14/02/2023		KKR Credit Incom S00101269442	
	16/02/2023		HBRD DST 001289553881	
	16/02/2023		PP TO SAGE ALLIANCE	
	17/02/2023		MSL SOA PAYMENT SOA23/00800387	
	21/02/2023		MA SLS ClassA 0011045600	

As at 30 June 2023

Account Number	Account Description	Units Amour	t Opening \$ \$	Closing \$
	27/02/2023	938.48	SuperChoice P/L PC240223-116601043	
	27/02/2023		BPAY TO TAX OFFICE PAYMENTS	
	28/02/2023	319.11	MACQUARIE CMA INTEREST PAID	
	1/03/2023	50,423.84	BUSINESS SERVIC AMM538714	
	14/03/2023	435.83	KKR Credit Incom S00101269442	
	14/03/2023	(200,000.00)	TO ACCELERATOR	
	16/03/2023	110.65	HBRD DST 001293651590	
	16/03/2023	(931.98)	PP TO SAGE ALLIANCE	
	16/03/2023	(20,622.66)	DB CNT23230328 BUY 5000 MAF	
	20/03/2023	(20,275.52)	DB CNT23240121 BUY 7614 LSF	
	21/03/2023	321.24	MA SLS ClassA 0011045600	
	24/03/2023	1,179.38	MEC DIVIDEND MAR23/00800626	
	29/03/2023	728.15	VGI Partners S00101269442	
	30/03/2023	1,050.00	CBA DIV 001291330482	
	31/03/2023	266.34	MACQUARIE CMA INTEREST PAID	
	3/04/2023	1,173.10	SuperChoice P/L PC310323-158062334	
	4/04/2023		QAL ITM DIV 001295106359	
	4/04/2023		LSF ITM DIV 001295042989	
	14/04/2023	(931.98)	PP TO SAGE ALLIANCE	
	18/04/2023	435.84	KKR Credit Incom S00101269442	
	20/04/2023	127.53	HBRD DST 001295382211	
	21/04/2023		MA SLS ClassA 0011045600	
	21/04/2023		MA SFF Dist 0011045600	
	26/04/2023		BPAY TO TAX OFFICE PAYMENTS	
	28/04/2023		MACQUARIE CMA INTEREST PAID	
	4/05/2023		PERPETUAL LTD Brookhaven Distrib	
	4/05/2023		SuperChoice P/L PC020523-193704233	
	5/05/2023		MA REAL AST 0011045600	
	5/05/2023		TGFDIV S00101269442	
	12/05/2023		KKR Credit Incom S00101269442	
	12/05/2023		BPAY TO TAX OFFICE PAYMENTS	
	16/05/2023		PP TO SAGE ALLIANCE	
	16/05/2023		HBRD DST 001295794596	
	18/05/2023		FY23 CONTRIBUTION	
	19/05/2023		MA SLS ClassA 0011045600	
	29/05/2023		SuperChoice P/L PC260523-150762520	
	31/05/2023		MACQUARIE CMA INTEREST PAID	
	15/06/2023		KKR Credit Incom S00101269442	
	16/06/2023		PP TO SAGE ALLIANCE	
	19/06/2023		HBRD DST 001297730231	
	22/06/2023		DB CNT23597529 SELL 11111 TGF	
	22/06/2023		MA SLS ClassA 0011045600	
	23/06/2023		MEC DIVIDEND JUN23/00800614	
	26/06/2023		DB CNT23605766 BUY 17679 NIC	
	28/06/2023		DB CNT23617510 BUY 227 MIN	
	30/06/2023		MACQUARIE CMA INTEREST PAID	
	30/06/2023		SuperChoice P/L PC290623-131209419	
290 0007	Bell Potter	1,1,3.10	207.30	449.40
	2/09/2022	34.53		. 15. 70
	2/12/2022	34.53		
	1/03/2023	29.84		
	1/06/2023	39.84		
	110012023	53.04	213	

As at 30 June 2023

Account Number	Account Description	Units A	Amount \$	1 0	Closing \$
	30/06/2023		103.36	ZTS DIV FX UNREALISED	
290 0008	Macquarie Accellerator			-	202,215.23
	14/03/2023	200,	00.00	FROM CMA	,
	31/03/2023			MACQUARIE ACCELERATOR INTEREST PAID	
	28/04/2023			MACQUARIE ACCELERATOR INTEREST PAID	
	31/05/2023			MACQUARIE ACCELERATOR INTEREST PAID	
	30/06/2023		651.60	MACQUARIE ACCELERATOR INTEREST PAID	
310	Accrued Income			9,933.62	9,907.39
310 0002	Accrued Income			9,933.62	9,907.39
	15/07/2022	(6	6.68)	KKR Credit Incom S00101269442	- /
	15/07/2022			BENNELONG FUNDS Distribution BFL00	
	18/07/2022			HBRD AUD EST 0.0229 FRANKED, 30% CTR, D	RP
	22/07/2022			1851 18510003118924	
	25/07/2022			L1 Capital Catal Dist L1 Capital Ca	
	28/07/2022			MA COF 0011045600	
	28/07/2022			Digital Asset Fu DAF072022 47	
	28/07/2022			KKC AUD DRP SUSP	
	29/07/2022			MA SLS ClassA 0011045600	
	31/07/2022			MAA7333AU Distribution for 31/07/2022	
	31/07/2022			MAA8412AU Distribution for 31/07/2022	
	1/08/2022			MAA7333AU Distribution for 31/07/2022	
	1/08/2022			MAA8412AU Distribution for 31/07/2022	
	4/08/2022			UWL AUD 0.105 SPEC, 0.105 FRANKED, 30% C	TD
	4/08/2022				
	11/08/2022			UWL AUD 0.105 SPEC, 0.105 FRANKED, 30% C KKC AUD DRP SUSP	.1K
		(2			מחמ חד
	16/08/2022 16/08/2022			HBRD AUD EST 0.000684529 FRANKED, 30% (	
				HBRD AUD EST 0.000684529 FRANKED, 30% (	CIR, DRP
	30/08/2022			KKC AUD DRP SUSP MAA7333AU Distribution for 31/08/2022	
	31/08/2022 1/09/2022			MAA7333AU Distribution for 31/08/2022	
	8/09/2022	,	,	QAL AUD 0.04 FRANKED, 30% CTR	
	8/09/2022				
				QAL AUD 0.04 FRANKED, 30% CTR	
	12/09/2022			MA REAL AST 0011045600	
	14/09/2022	(2		KKC AUD DRP SUSP	חח
	16/09/2022			HBRD AUD EST 0.0007 FRANKED, 30% CTR, D	
	16/09/2022			HBRD AUD EST 0.0007 FRANKED, 30% CTR, D	
	16/09/2022			ARG AUD 0.17 FRANKED, 30% CTR, DRP 2% D	
	16/09/2022	•	,	ARG AUD 0.17 FRANKED, 30% CTR, DRP 2% D	
	23/09/2022			MEC AUD 0.015 FRANKED, 30% CTR, DRP NIL	
	23/09/2022			MEC AUD 0.015 FRANKED, 30% CTR, DRP NIL	
	29/09/2022			CBA AUD 2.1 FRANKED, 30% CTR, DRP NIL DIS	
	29/09/2022			CBA AUD 2.1 FRANKED, 30% CTR, DRP NIL DIS	SC
	29/09/2022			KKC AUD DRP SUSP	
	30/09/2022			MAA7333AU Distribution for 30/09/2022	
	30/09/2022			LSF AUD 0.045 FRANKED, 30% CTR, DRP NIL D	
	30/09/2022			LSF AUD 0.045 FRANKED, 30% CTR, DRP NIL D	DISC
	3/10/2022			MAA7333AU Distribution for 30/09/2022	
	13/10/2022	(2		KKC AUD DRP SUSP	
	18/10/2022			HBRD AUD EST 0.0303 FRANKED, 30% CTR, D	
	18/10/2022		(96.86)	HBRD AUD EST 0.0303 FRANKED, 30% CTR, D	RP
	25/10/2022	· · ·	,	FGG AUD 0.035 FRANKED, 30% CTR, DRP NIL	
	25/10/2022	1,	796.80	FGG AUD 0.035 FRANKED, 30% CTR, DRP NIL	DISC

As at 30 June 2023

Account Number	Account Description	Units Amount	
	28/10/2022	435.83	KKC AUD DRP SUSP
	31/10/2022	334.36	MAA7333AU Distribution for 31/10/2022
	1/11/2022	(334.36)	MAA7333AU Distribution for 31/10/2022
	1/11/2022	(424.29)	PERPETUAL LTD Brookhaven Distrib
	11/11/2022	(435.83)	KKC AUD DRP SUSP
	16/11/2022	112.31	HBRD AUD EST 0.0303 FRANKED, 30% CTR, DRP
	16/11/2022	(112.31)	HBRD AUD EST 0.0303 FRANKED, 30% CTR, DRP
	29/11/2022	435.83	KKC AUD DRP SUSP
	30/11/2022	328.40	MAA7333AU Distribution for 30/11/2022
	1/12/2022	(328.40)	MAA7333AU Distribution for 30/11/2022
	8/12/2022	1,179.38	MEC AUD 0.015 FRANKED, 30% CTR, DRP NIL DISC
	8/12/2022	(1,179.38)	MEC AUD 0.015 FRANKED, 30% CTR, DRP NIL DISC
	13/12/2022	(435.83)	KKC AUD DRP SUSP
	16/12/2022	109.58	HBRD AUD EST 0.0203 FRANKED, 30% CTR, DRP
	16/12/2022	(109.58)	HBRD AUD EST 0.0203 FRANKED, 30% CTR, DRP
	29/12/2022	435.83	KKC AUD DRP SUSP
	30/12/2022	147.72	BAE01 Distribution for 30/12/2022
	30/12/2022	1,500.00	MAA4594AU Distribution for 30/12/2022
	31/12/2022	(147.72)	BAE01 Distribution for 30/12/2022
	31/12/2022	346.38	MAA7333AU Distribution for 31/12/2022
	2/01/2023	(1,500.00)	MAA4594AU Distribution for 30/12/2022
	2/01/2023	(346.38)	MAA7333AU Distribution for 31/12/2022
	16/01/2023	(435.83)	KKC AUD DRP SUSP
	18/01/2023	114.10	HBRD AUD EST 0.0321 FRANKED, 30% CTR, DRP
	18/01/2023	(114.10)	HBRD AUD EST 0.0321 FRANKED, 30% CTR, DRP
	31/01/2023	360.61	MAA7333AU Distribution for 31/01/2023
	31/01/2023	435.83	KKC AUD DRP SUSP
	1/02/2023		MAA7333AU Distribution for 31/01/2023
	14/02/2023	(435.83)	KKC AUD DRP SUSP
	16/02/2023	124.99	HBRD AUD EST 0.0282 FRANKED, 30% CTR, DRP
	16/02/2023		HBRD AUD EST 0.0282 FRANKED, 30% CTR, DRP
	27/02/2023		KKC AUD DRP SUSP
	28/02/2023		MAA7333AU Distribution for 28/02/2023
	1/03/2023		MAA7333AU Distribution for 28/02/2023
	14/03/2023		KKC AUD DRP SUSP
	16/03/2023		HBRD AUD EST 0.022 FRANKED, 30% CTR, DRP
	16/03/2023		HBRD AUD EST 0.022 FRANKED, 30% CTR, DRP
	24/03/2023		MEC AUD 0.015 FRANKED, 30% CTR, DRP NIL DISC
	24/03/2023		MEC AUD 0.015 FRANKED, 30% CTR, DRP NIL DISC
	29/03/2023		RG8 AUD 0.05 FRANKED, 30% CTR, DRP
	29/03/2023		RG8 AUD 0.05 FRANKED, 30% CTR, DRP
	30/03/2023		KKC AUD DRP SUSP
	30/03/2023		CBA AUD 2.1 FRANKED, 30% CTR, DRP NIL DISC
	30/03/2023		CBA AUD 2.1 FRANKED, 30% CTR, DRP NIL DISC
	31/03/2023		MAA7333AU Distribution for 31/03/2023
	31/03/2023		MAA4594AU Distribution for 31/03/2023
	3/04/2023		MAA7333AU Distribution for 31/03/2023
	3/04/2023		MAA4594AU Distribution for 31/03/2023
	4/04/2023		QAL AUD 0.02 FRANKED, 30% CTR
	4/04/2023		QAL AUD 0.02 FRANKED, 30% CTR
	4/04/2023		LSF AUD 0.05 FRANKED, 30% CTR, DRP NIL DISC
	4/04/2023	(541.30)	LSF AUD 0.05 FRANKED, 30% CTR, DRP NIL DISC

As at 30 June 2023

Account Number	Account Description	Units Amoun	t \$	Opening \$	Closing \$
	18/04/2023	(435 84)	KKC AUD DRP SUSP		
	20/04/2023		HBRD AUD EST 0.0332 FRA	NKED, 30% CTR	, DRP
	20/04/2023		HBRD AUD EST 0.0332 FRA		
	28/04/2023	, ,	KKC AUD DRP SUSP	,	,
	30/04/2023		MAA7333AU Distribution fo	or 30/04/2023	
	1/05/2023		MAA7333AU Distribution fo		
	5/05/2023	1,388.88	TGF AUD 0.075 SPEC, 0.125	5 FRANKED, 30%	6 CTR, DRP NIL
	5/05/2023		TGF AUD 0.075 SPEC, 0.125		
	12/05/2023		KKC AUD DRP SUSP		
	16/05/2023	118.85	HBRD AUD EST 0.03852639	), DRP	
	16/05/2023		HBRD AUD EST 0.03852639		
	30/05/2023	435.84	KKC AUD DRP SUSP		
	31/05/2023	377.32	MAA7333AU Distribution for	or 31/05/2023	
	1/06/2023	(377.32)	MAA7333AU Distribution fo	or 31/05/2023	
	15/06/2023	(435.84)	KKC AUD DRP SUSP		
	19/06/2023	142.01	HBRD AUD EST 0.0299 FRA	NKED, 30% CTR	, DRP
	19/06/2023	(142.01)	HBRD AUD EST 0.0299 FRA	NKED, 30% CTR	, DRP
	23/06/2023	(1,179.38)	MEC AUD 0.015 FRANKED,	30% CTR, DRP N	NIL DISC
	23/06/2023	1,179.38	MEC AUD 0.015 FRANKED,	30% CTR, DRP N	NIL DISC
	29/06/2023	435.84	KKC AUD DRP SUSP		
	30/06/2023	404.00	MA RE After 30.6		
	30/06/2023	1,000.14	Bronte After 30.6		
	30/06/2023	126.90	BAE01 Distribution for 30/0	6/2023	
	30/06/2023	1,450.00	MAA4594AU Distribution fo	or 30/06/2023	
	30/06/2023	774.37	PIM5565AU Distribution for	r 30/06/2023	
	30/06/2023	376.57	MAA7333AU Distribution fo	or 30/06/2023	
	30/06/2023	2,008.73	FHT0042AU Distribution fo	r 30/06/2023	
	30/06/2023	1,694.45	ETL0511AU Distribution for	30/06/2023	
	30/06/2023	136.39	HBRD AUD EST 0.0340 FRA	NKED, 30% CTR	, DRP
	30/06/2023	1,500.00	LP Brookhaven dist after 30	).6	
450	Provisions for Tax - Fund			15,659.35	(8,282.48)
450 0006	Provision for Deferred Tax (Fund)			734.38	4,767.11
	30/06/2023	4,032.73	Provision for deferred tax		
450 0009	Provision for Income Tax (Fund)			14,924.97	(13,049.59)
	12/05/2023	(14,924.97)	BPAY TO TAX OFFICE PAYM	ENTS	
	30/06/2023		June Instalment made July		
	30/06/2023		Current year tax expense		
	30/06/2023	(4,786.00)	June Instalment made July		
500	Sundry Creditors			962.00	4,786.00
500 0001	Tax Instalment After 30.6			962.00	4,786.00
	1/07/2022	(962.00)	End of Year Master Clearing	g Account Balan	cing
	1/07/2022	(962.00)	BPAY TO TAX OFFICE PAYM	ENTS	
	30/06/2023	5,748.00	End of Year Master Clearing	g Account Balan	cing
601	Term Deposits			-	423.84
601 0010	MYSTATE Bank			-	423.84
	1/03/2023	423.84	Interest Mystate		
605	Australian Listed Shares			-	13,319.34
605 0176	ARGO Investments - Dividends			-	167.11
-	16/09/2022	167.11	ARG AUD 0.17 FRANKED, 3	0% CTR, DRP 2%	
605 0576	Morphiceef Ordinary Fully Paid		,	-	4,717.52
	o.,				

As at 30 June 2023

	Description	\$	t Opening \$       \$	Closing \$
	23/09/2022	1,179.38	MEC AUD 0.015 FRANKED, 30% CTR, DRP N	NIL DISC
	8/12/2022	1,179.38	MEC AUD 0.015 FRANKED, 30% CTR, DRP N	NIL DISC
	24/03/2023	1,179.38	MEC AUD 0.015 FRANKED, 30% CTR, DRP N	NIL DISC
	23/06/2023	1,179.38	MEC AUD 0.015 FRANKED, 30% CTR, DRP N	NIL DISC
605 0660	Commonwealth Bank Dividends		-	2,100.00
	29/09/2022		CBA AUD 2.1 FRANKED, 30% CTR, DRP NIL	
	30/03/2023		CBA AUD 2.1 FRANKED, 30% CTR, DRP NIL	DISC
605 15	Future Generation Global Investme		-	1,796.80
605.0	25/10/2022	1,796.80	FGG AUD 0.035 FRANKED, 30% CTR, DRP N	
605 2	L1 CAPITAL LONG SHORT - RETAIL			1,028.47
	30/09/2022		LSF AUD 0.045 FRANKED, 30% CTR, DRP N	
COF 2242	4/04/2023	541.30	LSF AUD 0.05 FRANKED, 30% CTR, DRP NIL	
605 2243	Uniti Group Limited 4/08/2022	670 OF	- UWL AUD 0.105 SPEC, 0.105 FRANKED, 30 <sup>4</sup>	628.85
605 2372	Tribeca Global Natural Resources L		UVIL AUD U.TUS SPEC, U.TUS FRANKED, 30	1,388.88
005 2572	5/05/2023		- TGF AUD 0.075 SPEC, 0.125 FRANKED, 30%	,
605 2630	Qualitas Limited	1,500.00	TOT AOD 0.075 SFEC, 0.125 TRANKED, 507	488.94
005 2050	8/09/2022	325.96	QAL AUD 0.04 FRANKED, 30% CTR	400.94
	4/04/2023		QAL AUD 0.02 FRANKED, 30% CTR	
605 2667	Bennelong Funds Management Ltd			274.62
	30/12/2022		BAE01 Distribution for 30/12/2022	
	30/06/2023		BAE01 Distribution for 30/06/2023	
605 2672	Regal Asian Investments Limited		-	728.15
	29/03/2023	728.15	RG8 AUD 0.05 FRANKED, 30% CTR, DRP	
607	Australian Listed Unit Trust		-	22,805.03
607	Bronte Capital Amalthea Fund		-	1,000.14
	30/06/2023	1,000.14	Bronte After 30.6	
607	MA Real Asset Opportunities Fund -	Class A	-	15,200.50
	4/11/2022	252.50	MA REAL AST 0011045600	
	7/02/2023		MA REAL AST 0011045600	
	5/05/2023		MA REAL AST 0011045600	
	30/06/2023	404.00	MA RE After 30.6	
607 0116	Kkr Credit Income Fund		-	5,230.00
	28/07/2022		KKC AUD DRP SUSP	
	30/08/2022		KKC AUD DRP SUSP	
	29/09/2022		KKC AUD DRP SUSP	
	28/10/2022		KKC AUD DRP SUSP	
	29/11/2022		KKC AUD DRP SUSP	
	29/12/2022		KKC AUD DRP SUSP	
	31/01/2023		KKC AUD DRP SUSP	
	27/02/2023			
	30/03/2023 28/04/2023		KKC AUD DRP SUSP KKC AUD DRP SUSP	
	30/05/2023		KKC AUD DRP SUSP	
	29/06/2023		KKC AUD DRP SUSP	
607 200	Betahybrid Trading Managed Units			1,374.39
007 200	16/08/2022	-	- HBRD AUD EST 0.000684529 FRANKED, 30	,
	16/09/2022		HBRD AUD EST 0.0007 FRANKED, 30% CTR	
	18/10/2022		HBRD AUD EST 0.0303 FRANKED, 30% CTR	
		50.00		
	16/11/2022	112 31	HBRD AUD EST 0.0303 FRANKED 30% CTR	. DRP
	16/11/2022 16/12/2022		HBRD AUD EST 0.0303 FRANKED, 30% CTR HBRD AUD EST 0.0203 FRANKED, 30% CTR	

As at 30 June 2023

Account Number	Account Units Description	Amoun	t Opening \$ \$	Closing \$
	16/02/2023	124.99	HBRD AUD EST 0.0282 FRANKED, 30% CTR,	DRP
	16/03/2023		HBRD AUD EST 0.022 FRANKED, 30% CTR, E	
	20/04/2023		HBRD AUD EST 0.0332 FRANKED, 30% CTR,	
	16/05/2023		HBRD AUD EST 0.03852639, DRP	
	19/06/2023		HBRD AUD EST 0.0299 FRANKED, 30% CTR,	DRP
	30/06/2023		HBRD AUD EST 0.0340 FRANKED, 30% CTR,	
608	Unit Trusts (Unlisted)		-	17,780.44
508	LP Brookhaven Village Fund		-	4,500.00
	3/02/2023	1,500.00	PERPETUAL LTD Brookhaven Distrib	
	4/05/2023	1,500.00	PERPETUAL LTD Brookhaven Distrib	
	30/06/2023	1,500.00	Distribution after 30.6	
508	Harvest Lane Asset Management Abs Ret		-	2,008.73
	30/06/2023	2,008.73	FHT0042AU Distribution for 30/06/2023	
508	L1 Capital Catalyst Founders		-	1,694.45
	30/06/2023	1,694.45	ETL0511AU Distribution for 30/06/2023	
508	MA Sustainable Future		-	4,420.00
	30/12/2022	1,500.00	MAA4594AU Distribution for 30/12/2022	
	31/03/2023	1,470.00	MAA4594AU Distribution for 31/03/2023	
	30/06/2023	1,450.00	MAA4594AU Distribution for 30/06/2023	
508 8297	Moelis Australia Secured Loan Series A		-	4,082.57
	31/07/2022	281.54	MAA7333AU Distribution for 31/07/2022	
	31/08/2022	314.56	MAA7333AU Distribution for 31/08/2022	
	30/09/2022	317.42	MAA7333AU Distribution for 30/09/2022	
	31/10/2022	334.36	MAA7333AU Distribution for 31/10/2022	
	30/11/2022	328.40	MAA7333AU Distribution for 30/11/2022	
	31/12/2022	346.38	MAA7333AU Distribution for 31/12/2022	
	31/01/2023	360.61	MAA7333AU Distribution for 31/01/2023	
	28/02/2023	321.24	MAA7333AU Distribution for 28/02/2023	
	31/03/2023	365.60	MAA7333AU Distribution for 31/03/2023	
	30/04/2023	358.57	MAA7333AU Distribution for 30/04/2023	
	31/05/2023	377.32	MAA7333AU Distribution for 31/05/2023	
	30/06/2023	376.57	MAA7333AU Distribution for 30/06/2023	
508 8309	MA Credit Opportunities Fund		-	300.32
	31/07/2022	300.32	MAA8412AU Distribution for 31/07/2022	
508 8311	1851 Emerging Companies		-	774.37
	30/06/2023	774.37	PIM5565AU Distribution for 30/06/2023	
527	Overseas Listed Shares		-	242.10
527	Zoetis Cl A		-	242.10
	2/09/2022	34.53	ZTS	
	2/12/2022	34.53	ZTS	
	1/03/2023	29.84		
	1/06/2023	39.84		
	30/06/2023		ZTS DIV FX UNREALISED	
590	Cash at Bank		-	4,339.59
590 0001	Macquarie Bank		-	2,124.36
	29/07/2022	26 94	MACQUARIE CMA INTEREST PAID	2,121.30
	31/08/2022		MACQUARIE CMA INTEREST PAID	
	30/09/2022		MACQUARIE CMA INTEREST PAID	
			-	
	31/10/2022	192.90	MACQUARIE CMA INTEREST PAID	

As at 30 June 2023

Account Number	Account Description	Units Amoun	t Opening \$       \$	Closing \$
	30/12/2022	233.00	MACQUARIE CMA INTEREST PAID	
	31/01/2023		MACQUARIE CMA INTEREST PAID	
	28/02/2023		MACQUARIE CMA INTEREST PAID	
	31/03/2023		MACQUARIE CMA INTEREST PAID	
	28/04/2023		MACQUARIE CMA INTEREST PAID	
	31/05/2023		MACQUARIE CMA INTEREST PAID	
	30/06/2023		MACQUARIE CMA INTEREST PAID	
690 0008	Macquarie Accellerator		-	2,215.23
000000	31/03/2023	343.54	MACQUARIE ACCELERATOR INTEREST PAID	2,2 . 0.20
	28/04/2023		MACQUARIE ACCELERATOR INTEREST PAID	
	31/05/2023		MACQUARIE ACCELERATOR INTEREST PAID	
	30/06/2023		MACQUARIE ACCELERATOR INTEREST PAID	
700	Member Non-Concessional Cont	ributions	-	219.07
00001	lacono, Michele Stefano		-	219.07
	18/05/2023	219.07	Contribution Self-Employed Concessional C	ontributions
702	Employer Concessional Contribu	tions	-	12,419.31
00001	lacono, Michele Stefano		-	12,419.31
	29/07/2022	1,157.55	SuperChoice P/L PC280722-194756067	
	9/09/2022	1,173.10	SuperChoice P/L PC080922-177953053	
	6/10/2022	938.48	SuperChoice P/L PC041022-135599458	
	31/10/2022	938.48	SuperChoice P/L PC281022-118768419	
	5/12/2022	1,173.10	SuperChoice P/L PC021222-103167497	
	29/12/2022	938.48	SuperChoice P/L PC281222-194172425	
	2/02/2023	938.48	SuperChoice P/L PC300123-100525563	
	27/02/2023	938.48	SuperChoice P/L PC240223-116601043	
	3/04/2023	1,173.10	SuperChoice P/L PC310323-158062334	
	4/05/2023	938.48	SuperChoice P/L PC020523-193704233	
	29/05/2023		SuperChoice P/L PC260523-150762520	
	30/06/2023	1,173.10	SuperChoice P/L PC290623-131209419	
704	Self-Employed Concessional Con	tributions	-	15,080.69
00001	lacono, Michele Stefano		-	15,080.69
	18/05/2023	15,080.69	Contribution Self-Employed Concessional C	ontributions
780	Market Movement Non-Realised	l	-	33,014.33
780 0012	Market Movement Non-Realised - C	verseas Shares	-	(1,301.02)
	30/06/2023	(1,301.02)	Unrealised market movement - Overseas Sł	nares
780 0015	Market Movement Non-Realised - S		-	23,832.80
	30/06/2023	23,832.80	Unrealised market movement - Domestic Sl	hares
780 0016	Market Movement Non-Realised - S		-	(4,500.00)
	30/06/2023	(4,500.00)	Unrealised market movement - Unlisted Sh	ares &
780 0017	Market Movement Non-Realised - T		-	9,486.70
700 0010	30/06/2023 Market Movement Non-Realised - T		Unrealised market movement - Non-Public	
780 0018	30/06/2023		- Unrealised market movement - Unit Trusts	8,697.93
780 0024	Market Movement Non-Realised - C		-	(3,202.08)
	30/06/2023		Unrealised market movement - Cryptocurre	
785	Market Movement Realised		-	32,628.13
785 0015	Market Movement Realised - Shares	s - Listed	-	38,187.23
	30/06/2023	38,187.23	Realised market movement - Domestic Sha	res
785 0017	Market Movement Realised - Trusts	- Non-Public & Non-PST	-	240.00

As at 30 June 2023

Account Number	Account Units Description	Amoun	t \$	Opening \$	Closing \$
	30/06/2023	240.00	Realised market movement - N	Non-Public & I	Non-PST
785 0018	Market Movement Realised - Trusts - Unit			-	(5,799.10)
	30/06/2023	(5,799.10)	Realised market movement - L	Jnit Trusts	
801	Fund Administration Expenses			-	3,330.00
801 0001	Accountancy Fees			-	2,890.00
	2/12/2022	2,890.00	IACO001		
801 0005	Audit Fees			-	440.00
	2/12/2022	440.00	Audit lacono Super		
802	Investment Expenses			-	11,680.79
802 0008	Investment Advisor Fee			-	11,183.76
	15/07/2022	931.98	PP TO SAGE ALLIANCE		
	16/08/2022	931.98	PP TO SAGE ALLIANCE		
	16/09/2022	931.98	PP TO SAGE ALLIANCE		
	14/10/2022	931.98	PP TO SAGE ALLIANCE		
	16/11/2022	931.98	PP TO SAGE ALLIANCE		
	16/12/2022	931.98	PP TO SAGE ALLIANCE		
	16/01/2023	931.98	PP TO SAGE ALLIANCE		
	16/02/2023		PP TO SAGE ALLIANCE		
	16/03/2023	931.98	PP TO SAGE ALLIANCE		
	14/04/2023	931.98	PP TO SAGE ALLIANCE		
	16/05/2023		PP TO SAGE ALLIANCE		
	16/06/2023	931.98	PP TO SAGE ALLIANCE		
802 0011	Investment Management Fees			-	497.03
	1/07/2022	497.03	Bronte Mgt Fees		
825	Fund Lodgement Expenses			-	318.00
825 0003	ASIC Annual Return Fee			-	59.00
	7/10/2022	59.00	BPAY TO ASIC		
825 0005	ATO Annual Return Fee - Supervisory levy			-	259.00
	12/05/2023	259.00	ATO Levy Payment		
860	Fund Tax Expenses			-	10,128.14
860 0004	Income Tax Expense			-	6,095.41
000 000 1	6/10/2022	981.00	BPAY TO TAX OFFICE PAYMEN	TS	0,000111
	27/02/2023		BPAY TO TAX OFFICE PAYMEN		
	26/04/2023		BPAY TO TAX OFFICE PAYMEN		
	30/06/2023		Current year tax expense		
	30/06/2023		June Instalment made July		
860 0008	Tax Accrued During Period (Deferred Tax)	,	,	-	4,032.73
	30/06/2023	4,032.73	Deferred tax expense		

Transactions that have been reconciled to each other within the Master Clearing Account in the selected report period have not been included in this report.

## Tax Reconciliation

For the year ended 30 June 2023

INCOME			
Gross Interest Income		4,781.00	
Gross Dividend Income			
Imputation Credits	6,085.61		
Franked Amounts	14,066.14		
Unfranked Amounts	34.95	20,186.00	
Gross Rental Income		-	
Gross Foreign Income		1,630.00	
Gross Trust Distributions		12,226.00	
Gross Assessable Contributions			
Employer Contributions/Untaxed Transfers	12,419.00		
Member Contributions	15,080.00	27,499.00	
Croce Capital Cain			
<b>Gross Capital Gain</b> Net Capital Gain	34,307.00		
Pension Capital Gain Revenue	54,507.00	34,307.00	
		54,507.00	
Non-arm's length income		-	
Net Other Income		664.00	
Gross Income			101,293.00
Less Exempt Current Pension Income		-	
Total Income			101,293.00
LESS DEDUCTIONS			
Other Deduction		15,329.00	
Total Deductions			15,329.00
TAXABLE INCOME			85,964.00
Gross Income Tax Expense (15% of Standard Component)		12,894.60	
(45% of Non-arm's length income)		-	
Less Foreign Tax Offset	68.04		
Less Other Tax Credit		68.04	
Tax Assessed			12,826.56
Less Imputed Tax Credit		6,731.15	12,820.30
Less Amount Already paid (for the year)		19,145.00	25,876.15
TAX DUE OR REFUNDABLE		13,113.00	(13,049.59)
Supervisory Levy			(13,049.59) 259.00
AMOUNT DUE OR REFUNDABLE			(12,790.59)
			(12,730.39)

Δ
Z
ш
R
۳ ۳
5
ร
0
ž
ō
Ŭ
4

# Notes to the Tax Reconciliation

## Trust Distributions - Assessable Amounts

For the year ended 30 June 2023

Account	Account Description	Date Re	Rent	Unfranked	Unfranked CFI	Franked	Franked Imputation Credit	NALI	Interest	Other Taxable	Total
608 10003	Harvest Lane Asset Management Abs Ret	30/06/2023	ī	11.93	1,577.44	149.32	115.43	1	78.21	151.88	2,084.21
608 10005	L1 Capital Catalyst Founders	30/06/2023	I	2.12	38.35	12.02	50.80	ı	ı	13.45	116.74
608 10006	MA Sustainable Future	30/12/2022	ı	ı	1	1			1,331.19	168.81	1,500.00
608 10006	MA Sustainable Future	31/03/2023	ı			ı		ı	1,304.57	165.43	1,470.00
608 10006	MA Sustainable Future	30/06/2023	ı	I		ı		I	1,286.82	163.18	1,450.00
608 8297	Moelis Australia Secured Loan Series A 31/07/2022	31/07/2022	ı	ı	1	1			229.53	52.01	281.54
608 8297	Moelis Australia Secured Loan Series A 31/08/2022	31/08/2022	ı	ı		ı		ı	256.45	58.11	314.56
608 8297	Moelis Australia Secured Loan Series A 30/09/2022	30/09/2022	ı		,	1			258.79	58.63	317.42
608 8297	Moelis Australia Secured Loan Series A 31/10/2022	31/10/2022	ı	ı	ı	ı			272.60	61.76	334.36
608 8297	Moelis Australia Secured Loan Series A 30/11/2022	30/11/2022	ı	ı		ı		ı	267.74	60.66	328.40
608 8297	Moelis Australia Secured Loan Series A 31/12/2022	31/12/2022	ı	I	ı	ı	I	,	282.40	63.98	346.38
608 8297	Moelis Australia Secured Loan Series A 31/01/2023	31/01/2023		ı		ı			294.00	66.61	360.61
608 8297	Moelis Australia Secured Loan Series A 28/02/2023	28/02/2023	ı	I	ı	ı	ı	ı	261.90	59.34	321.24
608 8297	Moelis Australia Secured Loan Series A 31/03/2023	31/03/2023	ı	I	ı	ı	I	,	298.07	67.53	365.60
608 8297	Moelis Australia Secured Loan Series A 30/04/2023	30/04/2023	·			ı			292.34	66.23	358.57
608 8297	Moelis Australia Secured Loan Series A 31/05/2023	31/05/2023	·			ı			307.61	69.71	377.32
608 8297	Moelis Australia Secured Loan Series A 30/06/2023	30/06/2023	ı	I	ı	ı	ı	ı	307.01	69.56	376.57
608 8309	MA Credit Opportunities Fund	31/07/2022	ı	I	ı	ı	ı	ı	287.22	4.02	291.24
608 8311	1851 Emerging Companies	30/06/2023		224.46	ı	486.86	479.31	ı	39.55	1.34	1,231.52
TOTALS			•	238.51	1,615.79	648.20	645.54		7,656.00	1,422.24	12,226.28

Fund: IACO0001 docrd: 60505:IAC00001:d1f89de6-aaf2-83a3-bd14-b40610f69c4e

# Notes to the Tax Reconciliation

## Trust Distributions - Non-Assessable Amounts

For the year ended 30 June 2023

	Description	Date	Tax exempted	Tax free trust	Tax deferred/ Cost base adj	Total
607 0116	Kkr Credit Income Fund	28/07/2022		I	333.17	333.17
607 0116	Kkr Credit Income Fund	30/08/2022			333.17	333.17
607 0116	Kkr Credit Income Fund	29/09/2022			333.17	333.17
607 0116	Kkr Credit Income Fund	28/10/2022			333.17	333.17
607 0116	Kkr Credit Income Fund	29/11/2022	1		333.17	333.17
607 0116	Kkr Credit Income Fund	29/12/2022			333.17	333.17
607 0116	Kkr Credit Income Fund	31/01/2023			333.17	333.17
607 0116	Kkr Credit Income Fund	27/02/2023	1		333.17	333.17
607 0116	Kkr Credit Income Fund	30/03/2023			333.18	333.18
607 0116	Kkr Credit Income Fund	28/04/2023	1		333.18	333.18
607 0116	Kkr Credit Income Fund	30/05/2023			333.18	333.18
607 0116	Kkr Credit Income Fund	29/06/2023	ı		333.18	333.18
TOTALS				•	3,998.08	3,998.08

# Notes to the Tax Reconciliation

## Revenue Summary

For the year ended 30 June 2023

tes																								
ABN Credit Notes			ı	ı	ı	ı			ı	ı	ı	ı	ı	ı	ı	ı	I		ı	ı	I	I	·	
TFN Closely Held Trusts		ı									·		,					I					ı	
TFN Credit		ı	ı	ı	ı	ı	ı	ı	ı	ı	ı	ı	ı	ı	ı	ı	ı	ı	ı	ı	,	ı	,	
Revenue Amount		423.84	167.11	1,179.38	1,179.38	1,179.38	1,179.38	1,050.00	1,050.00	1,796.80	487.17	541.30	628.85	1,388.88	325.96	162.98	147.72	126.90	728.15	1,000.14	252.50	14,140.00	404.00	
Date		01/03/2023	16/09/2022	23/09/2022	08/12/2022	24/03/2023	23/06/2023	29/09/2022	30/03/2023	25/10/2022	30/09/2022	04/04/2023	04/08/2022	ed 05/05/2023	08/09/2022	04/04/2023	30/12/2022	30/06/2023	29/03/2023	30/06/2023	ss 04/11/2022	ss 07/02/2023	ss 05/05/2023	
Description	Assessable Revenue Accounts	MYSTATE Bank	ARGO Investments - Dividends	Morphiceef Ordinary Fully Paid	Commonwealth Bank Dividends	Commonwealth Bank Dividends	Future Generation Global Investment	Company Limited L1 CAPITAL LONG SHORT - RETAIL	L1 CAPITAL LONG SHORT - RETAIL	Uniti Group Limited	Tribeca Global Natural Resources Limited 05/05/2023	Qualitas Limited	Qualitas Limited	Bennelong Funds Management Ltd (BAEP) Australian Equities Fund	Bennelong Funds Management Ltd (BAEP) Australian Equities Fund	Regal Asian Investments Limited	Bronte Capital Amalthea Fund	MA Real Asset Opportunities Fund - Class 04/11/2022	A MA Real Asset Opportunities Fund - Class 07/02/2023	A MA Real Asset Opportunities Fund - Class 05/05/2023	A			
Account	Assessable R	601 0010	605 0176	605 0576	605 0576	605 0576	605 0576	605 0660	605 0660	605 15	605 2	605 2	605 2243	. 605 2372	605 2630	605 2630	605 2667	605 2667	605 2672	607 00000	607 00001	607 00001	607 00001	

# Notes to the Tax Reconciliation

## Revenue Summary

For the year ended 30 June 2023

ABN Credit Notes		·			1	1	ı	ı	ı				ı	ı	ı	ı	ı	ı	ı	ı		
TFN Closely Held Trusts		ī													·					·	1	1
TFN Credit	1	,			ı	ı	,	,	,			ı	,	·	ı	I	I	·		I	,	ı
Revenue Amount	404.00	435.83	435.83	435.83	435.83	435.83	435.83	435.83	435.83	435.84	435.84	435.84	435.84	84.47	96.65	96.86	112.31	109.58	114.10	124.99	110.65	127.53
Date	30/06/2023	28/07/2022	30/08/2022	29/09/2022	28/10/2022	29/11/2022	29/12/2022	31/01/2023	27/02/2023	30/03/2023	28/04/2023	30/05/2023	29/06/2023	16/08/2022	16/09/2022	18/10/2022	16/11/2022	16/12/2022	18/01/2023	16/02/2023	16/03/2023	20/04/2023
Description	MA Real Asset Opportunities Fund - Class 30/06/2023 A	Kkr Credit Income Fund	Betahybrid Trading Managed Units Fully Paid	Betahybrid Trading Managed Units Fully 16/09/2022 Paid	Betahybrid Trading Managed Units Fully Paid	Betahybrid Trading Managed Units Fully 16/11/2022 Paid	Betahybrid Trading Managed Units Fully 16/12/2022 Paid	Betahybrid Trading Managed Units Fully 18/01/2023 Paid	Betahybrid Trading Managed Units Fully 16/02/2023 Paid	Betahybrid Trading Managed Units Fully 16/03/2023	each Paid Paid											
Account	607 00001	607 0116	607 0116	607 0116	607 0116	607 0116	607 0116	607 0116	607 0116	607 0116	607 0116	607 0116	607 0116	607 200	607 200	607 200	607 200	607 200	607 200	607 200	607 200	607 200

Fund: IACO0001 docrd: 60505:IAC00001:d1f89de6-aaf2-83a3-bd14-b40610f69c4e

# Notes to the Tax Reconciliation

## Revenue Summary

For the year ended 30 June 2023

Account	Description	Date	Revenue Amount	TFN	TFN Closely Held	ABN Credit Notes	
		רמות		רובמור	ciosciy neiu Trusts		
607 200	Betahybrid Trading Managed Units Fully Paid	16/05/2023	118.85				
607 200	Betahybrid Trading Managed Units Fully 19/06/2023 Paid	19/06/2023	142.01	·	·		
607 200	Betahybrid Trading Managed Units Fully	30/06/2023	136.39				
608 00000	LP Brookhaven Village Fund	03/02/2023	1,500.00		ı		
608 00000	LP Brookhaven Village Fund	04/05/2023	1,500.00				
608 00000	LP Brookhaven Village Fund	30/06/2023	1,500.00				
608 10003	Harvest Lane Asset Management Abs Ret	30/06/2023	2,008.73	I			
608 10005	L1 Capital Catalyst Founders	30/06/2023	1,694.45	I			
608 10006	MA Sustainable Future	30/12/2022	1,500.00	I	,		
608 10006	MA Sustainable Future	31/03/2023	1,470.00	ı			
608 10006	MA Sustainable Future	30/06/2023	1,450.00	ı			
608 8297	Moelis Australia Secured Loan Series A	31/07/2022	281.54				
608 8297	Moelis Australia Secured Loan Series A	31/08/2022	314.56			ı	
608 8297	Moelis Australia Secured Loan Series A	30/09/2022	317.42	I		ı	
608 8297	Moelis Australia Secured Loan Series A	31/10/2022	334.36	I		ı	
608 8297	Moelis Australia Secured Loan Series A	30/11/2022	328.40	ı			
608 8297	Moelis Australia Secured Loan Series A	31/12/2022	346.38	I	,		
608 8297	Moelis Australia Secured Loan Series A	31/01/2023	360.61	ı			
608 8297	Moelis Australia Secured Loan Series A	28/02/2023	321.24	ı			
608 8297	Moelis Australia Secured Loan Series A	31/03/2023	365.60	ı			
608 8297	Moelis Australia Secured Loan Series A	30/04/2023	358.57	I			
608 8297	Moelis Australia Secured Loan Series A	31/05/2023	377.32	I			
608 8297	Moelis Australia Secured Loan Series A	30/06/2023	376.57	ı			
608 8309	MA Credit Opportunities Fund	31/07/2022	300.32	ı			
608 8311	1851 Emerging Companies	30/06/2023	774.37	ı			
677 00009	Zonatis CI A	CCUC/60/CU	34 53	,			

Fund: IACO0001 docId: 60505:IAC00001:d1f89de6-aaf2-83a3-bd14-b40610f69c4e

# Notes to the Tax Reconciliation

## Revenue Summary

For the year ended 30 June 2023

Notes																							
TFN ABN y Held Credit Trusts																				ı			
TFN TFN Credit Closely Held Trusts	I														ı	ı	·	·	·	ı			
Revenue Amount	34.53	29.84	39.84	103.36	26.94	118.79	161.09	192.90	231.06	233.00	293.70	319.11	266.34	79.84	94.53	107.06	343.54	548.42	671.67	651.60	58,910.34		
Date	02/12/2022	01/03/2023	01/06/2023	30/06/2023	29/07/2022	31/08/2022	30/09/2022	31/10/2022	30/11/2022	30/12/2022	31/01/2023	28/02/2023	31/03/2023	28/04/2023	31/05/2023	30/06/2023	31/03/2023	28/04/2023	31/05/2023	30/06/2023			e
Description	Zoetis CI A	Zoetis CI A	Zoetis CI A	Zoetis CI A	Macquarie Bank	Macquarie Accellerator	Macquarie Accellerator	Macquarie Accellerator	Macquarie Accellerator	Total Assessable Revenue	Non-assessable Revenue Accounts	Total Non-assessable Revenue											
Account	627 00009	627 00009	627 00009	627 00009	690 0001	690 0001	690 0001	690 0001	690 0001	690 0001	690 0001	690 0001	690 0001	690 0001	690 0001	690 0001	8000 069	8000 069	8000 069	690 0008		Non-assess	

58,910.34

**Total Revenue** 

## Notes to the Tax Reconciliation

## Revenue Summary

For the year ended 30 June 2023

ABN	Credit Notes		
TFN	Closely Held	Trusts	
TFN			
Revenue	Amount		
	Date		
	Account Description		
	Account		Notes:

## Notes:

FMIS - Forestry Managed Investment Scheme (FMIS) income, NZL - Australian franking credits from a New Zealand company, ABN - Payment where ABN not quoted, PARTNERSHIP - Distribution from partnership

## Notes to the Tax Reconciliation

Exempt Pension Income / Deduction Apportionment

For the year ended 30 June 2023

### **EXEMPT CURRENT PENSION INCOME**

The Exempt Current Pension Income is calculated using segregation of assets and income.

The calculation is outlined below using only transactions tagged to segregated pension members:

Gross Interest Income		-	
Gross Dividend Income			
Imputation Credits	-		
Franked Amounts	-		
Unfranked Amounts		-	
Gross Rental Income		-	
Gross Foreign Income		-	
Gross Trust Distributions		-	
Net Capital Gains		-	
Net Other Income			
Exempt Current Pension Income			-

## Notes to the Tax Reconciliation

Exempt Pension Income / Deduction Apportionment

For the year ended 30 June 2023

### APPORTIONMENT FACTOR FOR GENERAL ADMINISTRATIVE EXPENSES

Fund Income:	
Gross Income	101,293.00
PLUS Non-assessable Contributions	219.07
PLUS Rollins	
	101,512.07
Reduced Fund Income:	
Fund Income	101,512.07
LESS Exempt Current Pension Income	<u> </u>
	101,512.07
Apportionment Factor:	
Reduced Fund Income	101,512.07
Fund Income	101,512.07
	1.0000000000

### **APPORTIONMENT FACTOR FOR INVESTMENT EXPENSES**

Assessable Investment Income:	
Gross Income	101,293.00
LESS Gross Taxable Contributions	27,499.00
LESS Exempt Current Pension Income	<u>-</u>
	73,794.00
Total Investment Income:	
Gross Income	101,293.00
LESS Gross Taxable Contributions	27,499.00
	73,794.00
Apportionment Factor:	
Assessable Investment Income	73,794.00
Total Investment Income	73,794.00
	1.0000000000

# Notes to the Tax Reconciliation

## Deductions

For the year ended 30 June 2023

Account	Member Date	Date Description	Transaction Amount	Deductible %	Deductible \$	Pension Exempt Apportionment	Apportionment Factor	Tagged to Member	Deduction
802 0011	£	1/07/2022 Bronte Mgt Fees	497.03	100.00	497.03	Yes	1.0000		497.03
802 0008	1	15/07/2022 PP TO SAGE ALLIANCE	931.98	100.00	931.98	Yes	1.0000		931.98
802 0008	1	16/08/2022 PP TO SAGE ALLIANCE	931.98	100.00	931.98	Yes	1.0000		931.98
802 0008		16/09/2022 PP TO SAGE ALLIANCE	931.98	100.00	931.98	Yes	1.0000		931.98
825 0003	17	7/10/2022 BPAY TO ASIC	59.00	100.00	59.00	Yes	1.0000		59.00
802 0008	1	14/10/2022 PP TO SAGE ALLIANCE	931.98	100.00	931.98	Yes	1.0000		931.98
802 0008		16/11/2022 PP TO SAGE ALLIANCE	931.98	100.00	931.98	Yes	1.0000		931.98
801 0001	()	2/12/2022 IACO001	2,890.00	100.00	2,890.00	Yes	1.0000		2,890.00
801 0005	1	2/12/2022 Audit lacono Super	440.00	100.00	440.00	Yes	1.0000		440.00
802 0008		16/12/2022 PP TO SAGE ALLIANCE	931.98	100.00	931.98	Yes	1.0000		931.98
802 0008	1	16/01/2023 PP TO SAGE ALLIANCE	931.98	100.00	931.98	Yes	1.0000		931.98
802 0008	1	16/02/2023 PP TO SAGE ALLIANCE	931.98	100.00	931.98	Yes	1.0000		931.98
802 0008	1	16/03/2023 PP TO SAGE ALLIANCE	931.98	100.00	931.98	Yes	1.0000		931.98
802 0008	1	14/04/2023 PP TO SAGE ALLIANCE	931.98	100.00	931.98	Yes	1.0000		931.98
825 0005		12/05/2023 ATO Levy Payment	259.00	100.00	259.00	Yes	1.0000		259.00
802 0008	1	16/05/2023 PP TO SAGE ALLIANCE	931.98	100.00	931.98	Yes	1.0000		931.98
802 0008	<i>`</i> -	16/06/2023 PP TO SAGE ALLIANCE	931.98	100.00	931.98	Yes	1.0000		931.98
TOTALS			15,328.79		15,328.79				15,328.79

Page 1

### Notes to the Tax Reconciliation

### Capital Gains Revenue

For the year ended 30 June 2023

Account	Description	Date	CG - Discount	CG - Indexation	CG - Other
605 2667	Bennelong Funds Management Ltd (BAEP) Australian Equities Fund	30/12/2022	1.76	-	-
605 2667	Bennelong Funds Management Ltd (BAEP) Australian Equities Fund	30/06/2023	1.51	-	-
607 00000	Bronte Capital Amalthea Fund	30/06/2023	618.00	-	309.14
607 00001	MA Real Asset Opportunities Fund - Class A	04/11/2022	135.20	-	-
607 00001	MA Real Asset Opportunities Fund - Class A	07/02/2023	7,570.96	-	-
607 00001	MA Real Asset Opportunities Fund - Class A	05/05/2023	216.31	-	-
607 00001	MA Real Asset Opportunities Fund - Class A	30/06/2023	216.31	-	-
608 10005	L1 Capital Catalyst Founders	30/06/2023	1,623.14	-	-
608 8311	1851 Emerging Companies	30/06/2023	0.98	-	-
TOTALS			10,384.17	-	309.14

### Notes to the Tax Reconciliation

### Foreign Tax Offset

For the year ended 30 June 2023

### FOREIGN TAX OFFSET

Foreign Credits	68.04*
Foreign CG Credits	0.00*
Net Capital Gain	34,307.00
* these amounts exclude revenue transactions to segregated pensioner	S.
The Adjusted Foreign CG Credits amount is the lesser of the Foreign CG	Credits and the Net Capital Gain.
Adjusted Foreign CG Credit	0.00
Adjusted Foreign Tax Paid	(Foreign Credits + Adj. Foreign CG Credit)
	x (1 - pension exempt factor)
	(68.04 + 0.00) × (1 - 0.0000000)
	68.04
Foreign Tax Offset de minimis cap	1,000.00
Adjusted Foreign Tay paid is less than an aqual to the Foreign Tay Offeet	de minimie con
Adjusted Foreign Tax paid is less than or equal to the Foreign Tax Offset	de minimis cap.
Current Year Foreign Tax Offset	68.04
5	

### IACONO SUPER FUND

# Notes to the Tax Reconciliation

# Non-Trust Income - Non-Assessable Amounts

For the year ended 30 June 2023

			-		Cost base adj	
	MA Real Asset Opportunities Fund - Class A	04/11/2022			115.52	115.52
	MA Real Asset Opportunities Fund - Class A	07/02/2023	,		6,469.79	6,469.79
607 00001 MA Real Asset (	MA Real Asset Opportunities Fund - Class A	05/05/2023	1		184.85	184.85
607 00001 MA Real Asset 0	MA Real Asset Opportunities Fund - Class A	30/06/2023	1	I	184.85	184.85
608 00000 LP Brookhaven Village Fund	Village Fund	03/02/2023	1		1,500.00	1,500.00
608 00000 LP Brookhaven Village Fund	Village Fund	04/05/2023	1	I	1,500.00	1,500.00
608 00000 LP Brookhaven Village Fund	Village Fund	30/06/2023			1,500.00	1,500.00
TOTALS					11,455.01	11,455.01

### IACONO SUPER FUND

# Notes to the Tax Reconciliation

### Foreign Income

For the year ended 30 June 2023

Account	Description	Date	Interest Income	Tax Paid on Interest	Modified passive income	Tax Paid on passive income	Other assessable income	Tax Paid on Other	Total Net Income	Total Tax Paid	Total Gross Income
605 2667	Bennelong Funds Management Ltd (BA 30/12/2022	I (BA 30/12/2022	ı	,	,	ı	7.01	0.32	7.01	0.32	7.33
605 2667	Bennelong Funds Management Ltd (BA 30/06/2023	I (BA 30/06/2023	I	I	I	I	6.02	0.27	6.02	0.27	6.29
607 0116	Kkr Credit Income Fund	28/07/2022	I	I	I	ı	102.66	ı	102.66	I	102.66
607 0116	Kkr Credit Income Fund	30/08/2022	ı	ı	ı	ı	102.66	ı	102.66	ı	102.66
607 0116	Kkr Credit Income Fund	29/09/2022	ı	ı	ı	ı	102.66	ı	102.66	ı	102.66
607 0116	Kkr Credit Income Fund	28/10/2022	ı	ı	ı	ı	102.66	ı	102.66	ı	102.66
607 0116	Kkr Credit Income Fund	29/11/2022				ı	102.66	ı	102.66	ı	102.66
607 0116	Kkr Credit Income Fund	29/12/2022	ı	I	ı	ı	102.66	,	102.66	ı	102.66
607 0116	Kkr Credit Income Fund	31/01/2023	I	I	I	ı	102.66	ı	102.66	I	102.66
607 0116	Kkr Credit Income Fund	27/02/2023	I	I	I	ı	102.66	ı	102.66	I	102.66
607 0116	Kkr Credit Income Fund	30/03/2023	I	I	I	I	102.66	I	102.66	I	102.66
607 0116	Kkr Credit Income Fund	28/04/2023	I	I	ı	I	102.66	I	102.66	ı	102.66
607 0116	Kkr Credit Income Fund	30/05/2023	I	I	ı	I	102.66	I	102.66	ı	102.66
607 0116	Kkr Credit Income Fund	29/06/2023	ı	ı	ı	ı	102.66	ı	102.66		102.66
608 10003	3 Harvest Lane Asset Management Abs R 30/06/2023	bs R 30/06/2023	ı	ı	ı	ı	39.95	0.08	39.95	0.08	40.03
608 10005	5 L1 Capital Catalyst Founders	30/06/2023	ı	ı	ı	ı	5.37	15.88	5.37	15.88	21.25
608 8309	MA Credit Opportunities Fund	31/07/2022	I	I	I	I	9.08	I	9.08	I	9.08
608 8311	1851 Emerging Companies	30/06/2023	I	I	I	I	21.18	8.77	21.18	8.77	29.95
627 00009		2/09/2022	I	I	ı	I	34.53	60.9	34.53	6.09	40.62
627 00009	J Zoetis Cl A	2/12/2022	ı	I	ı	ı	34.53	60.9	34.53	60.9	40.62
627 00009	J Zoetis CI A	1/03/2023	I	I	ı	ı	29.84	5.27	29.84	5.27	35.11
627 00009	Detis CI A	1/06/2023	ı	ı	ı	ı	39.84	7.03	39.84	7.03	46.87
627 00009	J Zoetis CI A	30/06/2023		ı	ı	I	103.36	18.24	103.36	18.24	121.60
TOTALS			ı				1,562.63	68.04	1,562.63	68.04	1,630.67

Fund: IACO0001 docrd: 60505:IAC00001:d1f89de6-aaf2-83a3-bd14-b40610f69c4e

C	ב
-	7
4	
Ξ	כ
ш	L
_	ī
	⊆
ш	Ц
	L
-	5
	2
v	1
C	5
2	2
2	2
7	5
5	2
ç	J
<	٢
_	_

# Notes to the Tax Reconciliation

## Non-Trust Income - Assessable Amounts

For the year ended 30 June 2023

Account	Description	Date	Rent	Unfranked	Unfranked CFI	Franked	lmputation Credit	NALI	Interest	Other Taxable	Total
601 0010	MYSTATE Bank	01/03/2023	,	I	I		ı		423.84	I	423.84
605 01 76	ARGO Investments - Dividends	16/09/2022	I	ı		167.11	71.62	,			238.73
605 0576	Morphiceef Ordinary Fully Paid	23/09/2022	I	I	I	1,179.38	505.45	I			1,684.83
605 0576	Morphiceef Ordinary Fully Paid	08/12/2022	ı	ı	ı	1,179.38	505.45	I			1,684.83
605 0576	Morphiceef Ordinary Fully Paid	24/03/2023	ı	ı		1,179.38	505.45				1,684.83
605 0576	Morphiceef Ordinary Fully Paid	23/06/2023	ı	ı		1,179.38	505.45	I	ı		1,684.83
605 0660	Commonwealth Bank Dividends	29/09/2022	ı	I	I	1,050.00	450.00	I	ı	ı	1,500.00
605 0660	Commonwealth Bank Dividends	30/03/2023	ı	ı	ı	1,050.00	450.00	ı	ı	,	1,500.00
605 15	Future Generation Global Investment Company Limited	25/10/2022	ı	ı		1,796.80	770.06	,	ı		2,566.86
605 2	L1 CAPITAL LONG SHORT - RETAIL	30/09/2022	ı	ı	ı	487.17	208.79	I	ı	I	695.96
605 2	L1 CAPITAL LONG SHORT - RETAIL	04/04/2023	I	ı		541.30	231.99				773.29
605 2243	Uniti Group Limited	04/08/2022	I	ı	ı	628.85	269.51	ı			898.36
605 2372	Tribeca Global Natural Resources	05/05/2023	ı	I	I	1,388.88	595.23	I	I	ı	1,984.11
	Limited										
605 2630	Qualitas Limited	08/09/2022	I	I	I	325.96	139.70	I	ı	ı	465.66
605 2630	Qualitas Limited	04/04/2023	ı	I	ı	162.98	69.85	ı	ı	ı	232.83
605 2667	Bennelong Funds Management Ltd (BAEP) Australian Equities Fund	30/12/2022	ı	9.98	8.82	115.02	80.08	,	4.20	0.93	219.03
605 2667	Bennelong Funds Management Ltd (BAEP) Australian Equities Fund	30/06/2023	ı	8.58	7.57	98.82	68.79	1	3.61	0.79	188.16
605 2672	Regal Asian Investments Limited	29/03/2023	ı	ı	ı	728.15	312.06	ı	ı	,	1,040.21
607 00001	MA Real Asset Opportunities Fund - Class A	04/11/2022	ı	1	ı	ı		,	0.18	1.60	1.78
607 00001	MA Real Asset Opportunities Fund - Class A	07/02/2023	ı			1			9.85	89.42	99.27
607 00001	MA Real Asset Opportunities Fund - Class A	05/05/2023	ı		ı	ı	·		0.28	2.55	2.83
607 00001	MA Real Asset Opportunities Fund - Class A	30/06/2023	ı			1		,	0.28	2.55	2.83
607 200	Betahybrid Trading Managed Units Fully Paid	16/08/2022	I		'	2.11	0.91	I	I	82.36	85.38
607 200	Betahybrid Trading Managed Units Fully Paid	16/09/2022	I	,	I	2.12	0.91	ı	I	94.53	97.56

Fund: IACO0001 docId: 60505:IAC00001:d1f89de6-aaf2-83a3-bd14-b40610f69c4e

Page 1

0
4
5
Ц
~
Ē
4
2
0
2
~
2
Ă

# Notes to the Tax Reconciliation

## Non-Trust Income - Assessable Amounts

For the year ended 30 June 2023

Account	Description	Date	Rent	Unfranked	Unfranked CFI	Franked	lmputation Credit	NALI	Interest	Other Taxable	Total
607 200	Betahybrid Trading Managed Units Fully Paid	18/10/2022	I	ı	1	93.39	40.03	I	1	3.47	136.89
607 200	Betahybrid Trading Managed Units Fully Paid	16/11/2022	ı		'	93.40	40.03		ı	18.91	152.34
607 200	Betahybrid Trading Managed Units Fully Paid	16/12/2022	ı		'	62.59	26.83		ı	46.99	136.41
607 200	Betahybrid Trading Managed Units Fully Paid	18/01/2023	I	'		60.66	42.47	ı	I	15.01	156.57
607 200	Betahybrid Trading Managed Units Fully Paid	16/02/2023	I	·	1	87.09	37.33	I	I	37.90	162.32
607 200	Betahybrid Trading Managed Units Fully Paid	16/03/2023	ı	I	I	67.99	29.14	I	I	42.66	139.79
607 200	Betahybrid Trading Managed Units Fully Paid	20/04/2023	ı			102.45	43.91		ı	25.08	171.44
607 200	Betahybrid Trading Managed Units Fully Paid	16/05/2023	ı					ı	ı	118.85	118.85
607 200	Betahybrid Trading Managed Units Fully Paid	19/06/2023	ı			92.38	39.59			49.63	181.60
607 200	Betahybrid Trading Managed Units Fully Paid	30/06/2023	I		T	104.97	44.98	ı	ı	31.42	181.37
690 0001	Macquarie Bank	29/07/2022	ı	ı					26.94	ı	26.94
690 0001	Macquarie Bank	31/08/2022		ı				ı	118.79		118.79
690 0001	Macquarie Bank	30/09/2022		ı	ı			ı	161.09	I	161.09
690 0001	Macquarie Bank	31/10/2022	ı	I	I	I	ı	I	192.90	I	192.90
690 0001	Macquarie Bank	30/11/2022	ı	I	ı	ı	ı	ı	231.06	I	231.06
690 0001	Macquarie Bank	30/12/2022	ı	I	ı	ı		I	233.00	I	233.00
690 0001	Macquarie Bank	31/01/2023	ı	I	ı	ı		I	293.70	I	293.70
690 0001	Macquarie Bank	28/02/2023	I	I	I	I	ı	I	319.11	ı	319.11
690 0001	Macquarie Bank	31/03/2023	ı	I	ı	ı		ı	266.34	I	266.34
690 0001	Macquarie Bank	28/04/2023	·	I	ı	I		ı	79.84	ı	79.84
690 0001	Macquarie Bank	31/05/2023	·	ı	ı	I		ı	94.53	ı	94.53
690 0001	Macquarie Bank	30/06/2023	I	I	I	I	ı	I	107.06	I	107.06
690 0008	Macquarie Accellerator	31/03/2023	ı	I	ı	I	·	ı	343.54	ı	343.54
690 0008	Macquarie Accellerator	28/04/2023			ı	1	1		548.42	ı	548.42
Fund: IACO0001	und: IACO0001										Page 2

Fund: IACO0001 doctd: 60505:IAC00001:dlf89de6-aaf2-83a3-bdl4-b40610f69c4e

### IACONO SUPER FUND

# Notes to the Tax Reconciliation

## Non-Trust Income - Assessable Amounts

For the year ended 30 June 2023

Account	Account Description	Date	Rent	Unfranked	Unfranked CFI	Franked	lmputation Credit	NALI	Interest	Other Taxable	Total
690 0008	Macquarie Accellerator	31/05/2023			I		I		671.67		671.67
690 0008	Macquarie Accellerator	30/06/2023		1	1			I	651.60	ı	651.60
TOTALS				18.56	16.39	14,066.14	6,085.61	•	4,781.83	664.65	25,633.18

-
Δ
~
ш
- 4
<u>r</u>
ш
Δ
_
S
-
0
<u> </u>
~
-
0
Ū
-
4
_

## Market Value Movements

From 01/07/2022 to 30/06/2023

Account Number	Account Description	Code	Opening Balance	Purchases	Sales	Adjustments	Closing Market Value	Realised Movement	Unrealised Movement
Cryptocurrency	ncy								
2420008	FTX Token	FTT:CRYPTO	I	3,202.08	I			I	(3,202.08)
			•	3,202.08	•	•	•	•	(3,202.08)
<b>Domestic Shares</b>	ares								
2050176	ARGO Investments	ARG	8,650.40		8,777.85			127.45	
2050576	Morphiceef Ordinary Fully Paid	MEC	78,625.00	,	,		79,411.25	,	786.25
2050660	Commonwealth Bank.	CBA	45,190.00				50,135.00		4,945.00
2051462	MSL Solutions Limited	MSL	25,505.90	ı	53,744.58			28,238.68	
20515	Future Generation Global Investment	FGG	54,673.90		59,485.41			4,811.51	
2051589	Mineral Resources.	MIN	,	15,955.40	,		16,214.61	,	259.21
2052	L1 CAPITAL LONG SHORT - RETAIL	LSF	27,714.56	20,275.52	,		51,816.40	,	3,826.32
2052243	Uniti Group Limited	UWL	29,465.88	,	29,316.16			(149.72)	
2052372	Tribeca Global Natural Resources Limited	TGF	22,666.44	,	19,533.84			(3,132.60)	
2052490	MA Financial Group Limited	MAF		20,622.66			25,400.00		4,777.34
2052630	Qualitas Limited	QAL	12,712.44				21,920.81		9,208.37
2052668	Polynovo Ordinary Fully Paid	PNV	13,826.42		22,118.33			8,291.91	
2052672	Regal Asian Investments Limited	RG8		30,032.78			30,436.67		403.89
2052711	Nickel Industries Limited	NIC		16,019.49	ı		15,645.92		(373.58)
2052712	VGI Partners Asian Investments Limited	VG8		30,032.78	30,032.78				
			319,030.94	132,938.63	223,008.95	•	290,980.66	38,187.23	23,832.80
<b>Overseas Shares</b>	ares								
22700009	Zoetis Cl A	ZTS.NYS	31,230.01	I	I	Т	32,321.75	I	1,091.74
2270139	Alibaba Group Holding Ltd. Sponsored ADR	<b>BABA:NYSE</b>	13,201.34	ı	ı		10,012.00	ı	(3,189.34)
2270182	Lastminute.com NV	LMN:SWX	40,269.30		ı		41,065.88	1	796.58
			84,700.65	•	•	•	83,399.63	•	(1,301.03)
Non-public {	Non-public & Non-pst Trusts								
20810003	Harvest Lane Asset Management Abs Ret	FHT0042AU	19,618.24	I	I		22,326.53	I	2,708.29
20810004	Bombora Special Investments Growth	BIM8414AU	24,210.17	ı		ı	23,371.91	·	(838.26)
20810005	L1 Capital Catalyst Founders	ETL0511AU	29,589.55	ı	ı		32,555.97		2,966.42
20810006	MA Sustainable Future	MAA4594AU	ı	50,000.00	ı		50,500.00		500.00
2088297	Moelis Australia Secured Loan Series A	MAA7333AU	50,000.00	,	ı		50,000.00		ı
2088309	MA Credit Opportunities Fund	MAA8412AU	51,165.00	ı	51,405.00			240.00	I
2088311	1851 Emerging Companies	PIM5565AU	40,456.46				44,606.71		4,150.25
			215,039.42	50,000.00	51,405.00		223,361.11	240.00	9,486.69
Unit Trusts									
2052667	Bennelong Funds Management Ltd (BAEP)	BAE01	15,195.60	I	I	1	15,084.84	I	(110.76)
20700000	Bronte Capital Amalthea Fund	BRONTE	109,884.51		497.03		124,527.29	1.24	15,138.57
20700001	MA Real Asset Opportunities Fund - Class A	MOELISCLASS	26,058.00				15,434.82		(10,623.18)
20700008	Digital Asset Fund	DIGITAL0721	30,500.00	,	24,699.66			(5,800.34)	ı
Fund: IACO000									Page 1
									- 960 -

docId: 60505:IAC00001:d1f89de6-aaf2-83a3-bd14-b40610f69c4e

### IACONO SUPER FUND

## Market Value Movements

From 01/07/2022 to 30/06/2023

Account Number	Account Description	Code	Opening Balance	Purchases	Sales	Adjustments	Closing Market Value	Realised Movement	Unrealised Movement
2070116 207200	Kkr Credit Income Fund Betahvbrid Trading Managed Units Fullv	KKC HBRD	72,523.36 30.603.20	1 1	1 1	1 1	76,508.16 30.911.70	1 1	3,984.80 308.50
			284,764.67		25,196.69		262,466.82	(5,799.10)	8,697.93
Unlisted Shi	Julisted Shares & Equities								
20800000	LP Brookhaven Village Fund	LPBROOKHAV	108,500.00				104,000.00		(4,500.00)
			108,500.00	•	•	•	104,000.00	•	(4,500.00)
	TOTALS		1,012,035.68	186,140.71	299,610.64		964,208.21	32,628.13	33,014.33

Australian Government **Australian Taxation Office** 

Self-managed superannuation fund annual return

### Who should complete this annual return?

Only self-managed superannuation funds (SMSFs) can complete this annual return. All other funds must complete the Fund income tax return 2023 (NAT 71287).



The Self-managed superannuation fund annual return instructions 2023 (NAT 71606) (the instructions) can assist you to complete this annual return.



The SMSF annual return cannot be used to notify us of a change in fund membership. You must update fund details via ABR.gov.au or complete the Change of details for superannuation entities form (NAT 3036).

### To complete this annual return

Print clearly, using a BLACK pen only.

■ Use BLOCK LETTERS and print one character per box. SM H S Τ Τ Place X in ALL applicable boxes  $\mathbf{\Sigma}$ Postal address for annual returns: Australian Taxation Office **GPO Box 9845** [insert the name and postcode of your capital city] For example; Australian Taxation Office **GPO Box 9845** SYDNEY NSW 2001

### Section A: Fund information

### Tax file number (TFN) On File 1

To assist processing, write the fund's TFN at the top of pages 3, 5, 7, 9 and 11.

The ATO is authorised by law to request your TFN. You are not obliged to quote your TFN but not quoting it could increase the chance of delay or error in processing your annual return. See the Privacy note in the Declaration.

### Name of self-managed superannuation fund (SMSF) 2

### IACONO SUPER FUND

Australian business number (ABN) (if applicable) 3

45427436967

4 P(	Current postal address D BOX 65			
	urb/town ount Colah		State/territory	Postcode 2079
5	<b>Annual return status</b> Is this an amendment to the SMSF's 2023 return? Is this the first required return for a newly registered SMSF?	<b>A</b> No Yes <b>B</b> No X Yes		712
				2260623

### 6 SMSF auditor

Auditor's name					
Title: Mr X Mrs Miss	Ms Other				
Family name					
Boys					
First given name		Other given names			
Anthony		William			
SMSF Auditor Number	Auditor's pho	one number			
100014140	0410712	708			
Postal address					
SUPERAUDITS					
PO BOX 3376					
Suburb/town				State/territory	Postcode
Rundle Mall				SA	5000
Date audit was completed	Day Month	Year			
Was Part A of the audit report	qualified?	B No X Yes	]		
Was Part B of the audit report	qualified?	C No X Yes	]		
If Part B of the audit report was have the reported issues been		D No Yes	]		

### 7 Electronic funds transfer (EFT)

We need your self-managed super fund's financial institution details to pay any super payments and tax refunds owing to you.

### A Fund's financial institution account details

Theire	a a a a curat la			contributions		allassaura			- +			
Ins	ACCOUNTIS	S LISPO T	or super	CONTRIDUTIONS	andra	Ollovers	110 110	$\Gamma$ DrOVICE	atax	adent	account	TIPPP
11110	accounting	5 0000 F	or oupor	00111100110110	andin	0110 1010.	20110	L provido	alan	agoin	account	11010

Fund BSB number	182512	Fund account number <b>964347587</b>
Fund account name		
IACONO SUP	ER FUND	
I would like my tax r	efunds made to this	account. X) Go to C.
		<b></b> , <b>- - -</b>
Financial institut	ion account deta	ails for tax refunds
This account is used	d for tax refunds. You	u can provide a tax agent account here.
BSB number		Account number
Account name		

### C Electronic service address alias

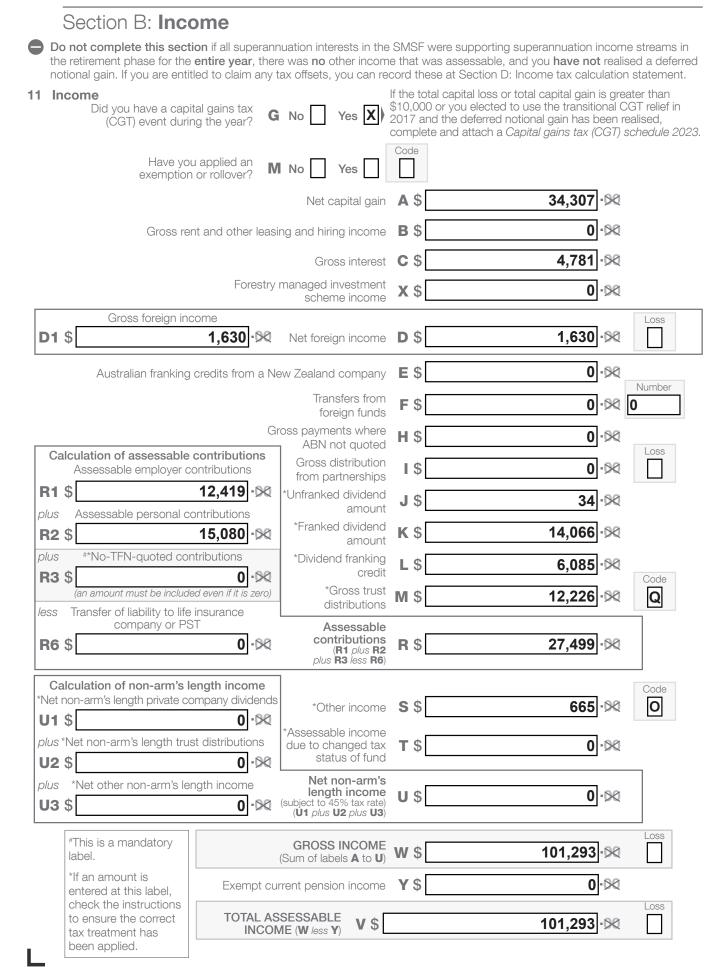
Provide the electronic service address alias (ESA) issued by your SMSF messaging provider. (For example, SMSFdataESAAlias). See instructions for more information.

### SuperMate

В

	Fund's tax file number (TFN) On File	1
8	tatus of SMSF       Australian superannuation fund       A No       Yes       Yes       Fund benefit structure       B       A Code         Does the fund trust deed allow acceptance of the Government's Super Co-contribution and Low Income Super Amounts?       C       No       Yes       Yes       X       Yes       Yes	Э
	Low income Super Amounts?	_
9	If yes, provide the date on which the fund was wound up       Day       Month       Year       Have all tax lodgment and payment obligations been met?         No       Year       Year       State       State       No       Year	]
10	<b>xempt current pension income</b> id the fund pay retirement phase superannuation income stream benefits to one or more members in the income year?	_
	To claim a tax exemption for current pension income, you must pay at least the minimum benefit payment under the law. Record exempt current pension income at Label A.	
	o X) Go to Section B: Income.	
	es ) Exempt current pension income amount A \$ 0 • DA	
	Which method did you use to calculate your exempt current pension income?	
	Segregated assets method B	
	Unsegregated assets method C ) Was an actuarial certificate obtained? D Yes	
	id the fund have any other income that was assessable?	
	Yes O to Section B: Income.	
	No Choosing 'No' means that you do not have any assessable income, including no-TFN quoted contributions. Go to Section C: Deductions and non-deductible expenses. (Do <b>not</b> complete Section B: Income.)	
	If you are entitled to claim any tax offsets, you can list these at Section D: Income tax calculation statement.	

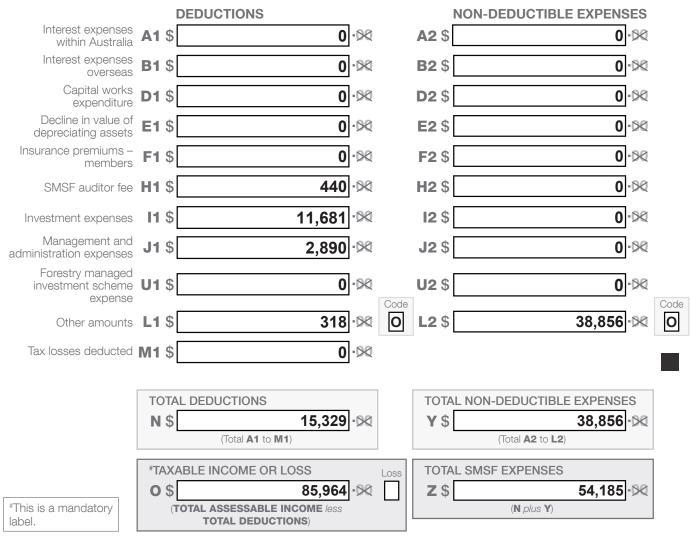




### Section C: Deductions and non-deductible expenses

### 12 Deductions and non-deductible expenses

Under 'Deductions' list all expenses and allowances you are entitled to claim a deduction for. Under 'Non-deductible expenses', list all other expenses or normally allowable deductions that you cannot claim as a deduction (for example, all expenses related to exempt current pension income should be recorded in the 'Non-deductible expenses' column).

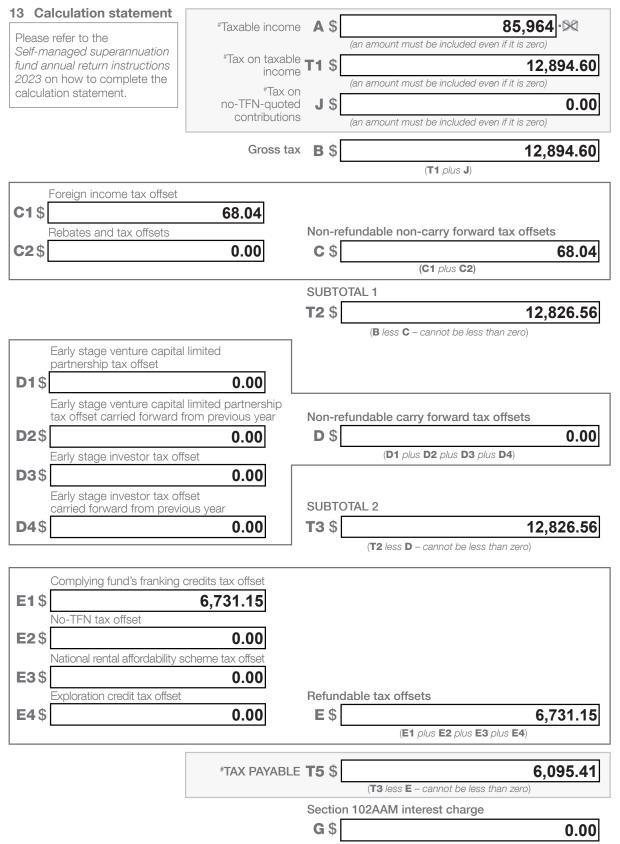




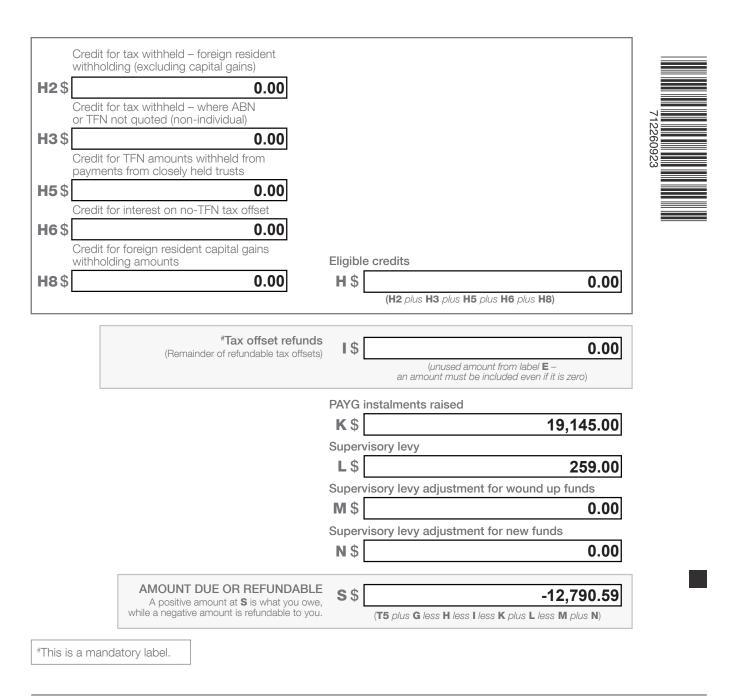
### Section D: Income tax calculation statement

### #Important:

Section B label R3, Section C label O and Section D labels A,T1, J, T5 and I are mandatory. If you leave these labels blank, you will have specified a zero amount.



Fund's tax file number (TFN) On File




### Section E: Losses



If total loss is greater than \$100,000, complete and attach a Losses schedule 2023. Tax losses carried forward to later income years

Net capital losses carried forward to later income years



Section F: Member information							
MEMBER 1							
Title: Mr 🗶 Mrs 🗌 Miss 🗌 Ms 🚺 Other							
Family name							
First given name	Other giver	n na	mes				
Michele	Stefan	0					
Member's TFN See the Privacy note in the Declaration. On File			Date of birth 23 / 05 / 1965				
See the Privacy note in the Declaration.							
Contributions OPENING ACCOUNT BAL	ANCE \$		875,356.55				
Refer to instructions for completing these labels	6. L	\$	Proceeds from primary residence disposal				
Employer contributions	_ n	Φ	Day Month Year				
A \$ 12,419.31	н	11	Receipt date / / /				
ABN of principal employer	<b>_</b> .		Assessable foreign superannuation fund amount				
Personal contributions		\$	<b>0.00</b> Non-assessable foreign superannuation fund amount				
B \$ 15,299.76	J	\$					
CGT small business retirement exemption			Transfer from reserve: assessable amount				
		\$	0.00				
CGT small business 15-year exemption amo		\$	Transfer from reserve: non-assessable amount 0.00				
Personal injury election	-		Contributions from non-complying funds				
E \$ 0.00	-	\$	and previously non-complying funds				
Spouse and child contributions <b>F \$</b>			0.00 Any other contributions				
<b>F \$</b> 0.00 Other third party contributions		(	(including Super Co-contributions and Low Income Super Amounts)				
G \$0.00	М		0.00				
TOTAL CONTRIBUT	TIONS N	\$	27,719.07				
		Ψ	(Sum of labels A to M)				
		,	Allocated earnings or losses				
Other transactions	0	\$	78,735.41				
Accumulation phase account balance	D	\$	Inward rollovers and transfers 0.00				
S1 \$ 981,811.03	F		Outward rollovers and transfers				
Retirement phase account balance – Non CDBIS	Q	\$	0.00				
S2 \$ 0.00			Lump Sum payments Code				
Retirement phase account balance	<b>R1</b>	\$	0.00				
	Bo		ncome stream payments				
S3 \$ 0.00	R2	Э	0.00				
TRIS Count CLOSING ACCOUNT BAL	ANCE S	\$	<b>981,811.03</b> ( <b>S1</b> plus <b>S2</b> plus <b>S3</b> )				
Accumulation phase	e value <b>X1</b>	\$	0.00				
Retirement phase	e value <b>X2</b>	\$	0.00				
Outstanding limited rec	course 🗸	\$	0.00				
borrowing arrangement a	mount	Ψ	0.00				

Fund's ta	ax file	e n	umber (TFN) On File
MEMBER 2			
Title: Mr Mrs X Miss Ms Other			
Family name			
lacono First given name Oth	er give	n na	ames
Tina	0		
Member's TFN See the Privacy note in the Declaration. On File			Date of birth         Day         Month         Year           10         10         1968         1968
Contributions OPENING ACCOUNT BALANCE	\$		216,944.95
Refer to instructions for completing these labels.			Proceeds from primary residence disposal
Employer contributions	П	\$	Day Month Year
A \$ 0.00	Ŀ	11	Receipt date / / /
ABN of principal employer		\$	Assessable foreign superannuation fund amount
Personal contributions		Φ	0.00 Non-assessable foreign superannuation fund amount
B \$ 0.00	J	\$	
CGT small business retirement exemption C \$ 0.00	V	ф.	Transfer from reserve: assessable amount
CGT small business 15-year exemption amount	K	\$	0.00 Transfer from reserve; non-assessable amount
D \$ 0.00	L	\$	
Personal injury election			Contributions from non-complying funds
E \$ 0.00 Spouse and child contributions	Т	\$	and previously non-complying funds     0.00       Any other contributions     0.00
F \$ 0.00			Any other contributions (including Super Co-contributions
Other third party contributions		-	and Low Income Super Amounts)
G \$0.00	Μ	\$	0.00
TOTAL CONTRIBUTION	s N	\$	<b>0.00</b> (Sum of labels <b>A</b> to <b>M</b> )
			Allocated earnings or losses
Other transactions	0	\$	
Accumulation phase account balance	Р	\$	Inward rollovers and transfers 0.00
S1 \$ 237,305.41		Ψ	Outward rollovers and transfers
Retirement phase account balance – Non CDBIS	Q	\$	0.00
S2 \$ 0.00	Dd	ሱ	Lump Sum payments
Retirement phase account balance – CDBIS	<b>R1</b>	\$	0.00
<b>S3</b> \$ 0.00	<b>R2</b>	\$	Income stream payments     Code       0.00
TRIS Count CLOSING ACCOUNT BALANC	E S	\$	237,305.41
			( <b>S1</b> <i>plus</i> <b>S2</b> <i>plus</i> <b>S3</b> )
Accumulation phase valu	e <b>X1</b>	\$	0.00
Retirement phase valu	e <b>X2</b>	\$	0.00
Outstanding limited recours borrowing arrangement amour	e Y	\$	0.00
	16		

Title: Mr Mrs	Miss Ms Other			
First given name	Ot	her give	n na	names
Member's TFN See the Privacy note	in the Declaration.			Date of birth Month Year
Contributions	OPENING ACCOUNT BALANC	E \$		0.00
Refer to instruc	tions for completing these labels.	н	\$	Proceeds from primary residence disposal
Employer co	0.00	ŀ		Receipt date A date Month Year
A1	sipal employer	I	\$	
Personal cor <b>B \$</b>	0.00	J	\$	Non-assessable foreign superannuation fund amount 0.00
CGT small b	usiness retirement exemption 0.00	K	\$	Transfer from reserve: assessable amount 0.00
CGT small b	usiness 15-year exemption amount 0.00	L	\$	Transfer from reserve: non-assessable amount
Personal inju <b>E \$</b>	iry election 0.00			Contributions from non-complying funds and previously non-complying funds
Spouse and	child contributions 0.00	Т	\$	Any other contributions
Other third p	arty contributions 0.00	Μ	\$	(including Super Co-contributions and Low Income Super Amounts) 0.00
	TOTAL CONTRIBUTION	IS N	\$	5 0.00
				(Sum of labels A to M) Allocated earnings or losses
Other transactions		0	\$	O.00     Inward rollovers and transfers
Accumulatio	n phase account balance 0.00	P	\$	
Retirement p – Non CDBI	hase account balance S	Q	\$	0.00
S2 \$	0.00	R1		Lump Sum payments Code
- CDBIS		R2		Income stream payments
0 TRIS Count	CLOSING ACCOUNT BALANC		\$	b 0.00
	Δ		¢	
	Accumulation phase valu Retirement phase valu			
	Outstanding limited recours borrowing arrangement amou	se 🗸	\$	
	Softewing analigement amou			

Fund's ta	x file	e n	umber (TFN) On File
MEMBER 4			
Title: Mr Mrs Miss Ms Other			
Family name			
First given name Othe	er give	n ne	ames
	0		
Member's TFN See the Privacy note in the Declaration.		_	Date of birth
Contributions OPENING ACCOUNT BALANCE	\$	_	0.00
Refer to instructions for completing these labels.	U		Proceeds from primary residence disposal
Employer contributions		\$	Day Month Year
A \$ 0.00	H	11	Receipt date / / /
ABN of principal employer		\$	Assessable foreign superannuation fund amount
Personal contributions			0.00 Non-assessable foreign superannuation fund amount
B \$ 0.00	J	\$	
CGT small business retirement exemption C \$ 0.00		-	Transfer from reserve: assessable amount
C \$ 0.00 CGT small business 15-year exemption amount	K	\$	0.00       Transfer from reserve: non-assessable amount
D \$ 0.00	L	\$	
Personal injury election			Contributions from non-complying funds
E \$ 0.00 Spouse and child contributions	т	\$	and previously non-complying funds
<b>F \$</b> 0.00		Ŧ	Any other contributions
Other third party contributions			(including Super Co-contributions and Low Income Super Amounts)
G \$0.00	Μ	\$	0.00
TOTAL CONTRIBUTIONS	5 N	\$	0.00
			(Sum of labels <b>A</b> to <b>M</b> )
Other transactions			Allocated earnings or losses
	0	\$	0.00 Inward rollovers and transfers
Accumulation phase account balance	Р		
S1 \$ 0.00			Outward rollovers and transfers
Retirement phase account balance – Non CDBIS	Q	\$	
S2 \$ 0.00	R1		Lump Sum payments
Retirement phase account balance – CDBIS	nı	·	
S3 \$ 0.00	R2		Income stream payments  Code  Code
0 TRIS Count CLOSING ACCOUNT BALANCE	S	\$	0.00 (S1 plus S2 plus S3)
Accumulation phase value	• X1	\$	0.00
Retirement phase value	• <b>X2</b>	\$	0.00
Outstanding limited recourse borrowing arrangement amount	, Y	\$	0.00
borrowing analigement alfound	L		

Title: Mr D Mrs	Miss Ms Other			
irst given name		Other give	n nam	ames
<b>Member's TFN</b> See the Privacy note in	the Declaration.			Date of birth
Contributions	OPENING ACCOUNT BALA	NCE \$		0.00
•	ons for completing these labels.	н	Pi	Proceeds from primary residence disposal 0.00
Employer con	0.00	н	<b>11</b> R	Receipt date A date Month Year
ABN of princip			\$	Assessable foreign superannuation fund amount 0.00
Personal cont	0.00	J	\$	Non-assessable foreign superannuation fund amount 0.00
<b>C</b> \$	siness retirement exemption 0.00		\$	Transfer from reserve: assessable amount 0.00
D \$	siness 15-year exemption amou 0.00		\$	Transfer from reserve: non-assessable amount 0.00
Personal injury	0.00	-		Contributions from non-complying funds and previously non-complying funds <b>0.00</b>
F \$	hild contributions 0.00		A (ir	Any other contributions (including Super Co-contributions
Other third pa	rty contributions 0.00	М		and Low Income Super Amounts) 0.00
	TOTAL CONTRIBUT	IONS N	\$	<b>0.00</b> (Sum of labels <b>A</b> to <b>M</b> )
ther transactions		0		Allocated earnings or losses
	phase account balance	0	· 🖵	Inward rollovers and transfers
S1 \$	0.00		0	Outward rollovers and transfers
– Non CDBİS S2 \$	0.00			Lump Sum payments Code
- CDBIS	ase account balance	R1	· 🖵	0.00     Income stream payments
S3 \$	0.00	R2	\$	
0 TRIS Count	CLOSING ACCOUNT BALA	ANCE S	\$	<b>0.00</b> (S1 plus S2 plus S3)
	Accumulation phase	value <b>X1</b>	\$	
	Retirement phase Outstanding limited rec	ourse 🗸	\$_ \$_	
	borrowing arrangement an	nount <b>T</b>	Ψ	0.00

	liss Ms Other			
First given name	Oth	er give	n na	ames
Member's TFN See the Privacy note in th	ne Declaration.			Day Month Year
Contributions	OPENING ACCOUNT BALANCE	\$		0.00
•	ns for completing these labels.	н	I \$	Proceeds from primary residence disposal 0.00
A \$ ABN of principa	0.00		<b>11</b>	Receipt date/ Month / Year Assessable foreign superannuation fund amount
Personal contrib	outions 0.00		I\$	0.00 Non-assessable foreign superannuation fund amount 0.00
<b>C</b> \$	ness retirement exemption 0.00 ness 15-year exemption amount	к	\$	Transfer from reserve: assessable amount 0.00 Transfer from reserve: non-assessable amount
D\$ Personal injury e	0.00	L	\$	Contributions from non-complying funds
E \$ Spouse and chi	0.00	т	\$	and previously non-complying funds 0.00
F \$ Other third party G \$	0.00 y contributions 0.00	M		Any other contributions (including Super Co-contributions and Low Income Super Amounts) 0.00
	TOTAL CONTRIBUTION		\$	
Other transactions		0	\$	Allocated earnings or losses
Accumulation p	hase account balance 0.00	Ρ	\$	Inward rollovers and transfers 0.00
	se account balance	Q	\$	Outward rollovers and transfers 0.00
S2 \$	0.00 se account balance	R1	\$	Lump Sum payments
- CDBIS	0.00	R2	\$	Income stream payments Code
0 TRIS Count	CLOSING ACCOUNT BALANCI	E S	\$	<b>0.00</b> (S1 plus S2 plus S3)
	Accumulation phase value	ə <b>X1</b>	\$	0.00
	Retirement phase value Outstanding limited recourse			0.00
	borrowing arrangement amoun	t Y	′\$	0.00

Section G: S	upplementary	, mem	be	er	information	
MEMBER 7						Code
Title: Mr Mrs Miss	Ms Other					Account status
Family name						
		011				
First given name		Other giver	n nar	nes		
Member's TFN	Date of I	birth			If deceased	, date of death
See the Privacy note in the Dec		Month	_	Y		Nonth Year
Quantaileatium			*			
Contributions	OPENING ACCOUNT B	ALANCE	▶			0.00
Refer to instructions for	or completing these labels	b.	н		Proceeds from primary residence d	isposal 0.00
Employer contribut	ions			ΨL	Day Month	Year
<b>A</b> \$	0.00		Η	1	Receipt date / / /	
ABN of principal en	nployer				Assessable foreign superannuation	
Personal contribution	ons		1	\$		0.00
B \$	0.00		J		Non-assessable foreign superannu	ation fund amount
	s retirement exemption			· L	Transfer from reserve: assessable a	
<b>C</b> \$	0.00		Κ			0.00
CGT small busines:	s 15-year exemption amo	unt			Transfer from reserve: non-assessa	ble amount
Personal injury elec	<b>0.00</b>		L	\$		0.00
E \$	0.00				Contributions from non-complying and previously non-complying fund	
Spouse and child c			Т			0.00
F \$	0.00			/	Any other contributions (including S	Super
Other third party co			Μ		Co-contributions and Low Income	<b>0.00</b>
G \$	0.00			ΨL		0.00
	TOTAL CONTRIE	BUTIONS	Ν	\$		0.00
				-	(Sum of labels A to M)	
Other transactions			_		Allocated earnings or losses	Loss
			0	· L		0.00
Accumulation phas	e account balance		Р		Inward rollovers and transfers	0.00
S1 \$	0.00		F	· L	Outward rollovers and transfers	0.00
Retirement phase a – Non CDBIS	account balance		Q			0.00
\$2 \$	0.00			· L	Lump Sum payments	Code
Retirement phase a		1	R1	\$		0.00
– CDBIS					Income stream payments	Code
<b>S3</b> \$	0.00	I	<b>R2</b>	\$		0.00
<b>O</b> TRIS Count	L CLOSING ACCOUNT B		S	¢		0.00
			3	Ψ	( <b>S1</b> plus <b>S2</b> plus <b>S3</b> )	0.00
L	A aguing dation at		<b>V</b> -1	¢٢		
	Accumulation ph			. r		0.00
	Retirement ph	ase value	X2	\$		0.00
1	Outstanding limited borrowing arrangemer	recourse	Y	\$		0.00
	5			-		

**OFFICIAL: Sensitive** (when completed)

MEMBER 8	Code			
Title: Mr Mrs Miss Ms Other				
Family name				
First given name Other g	given names			
Member's TFNDate of birthSee the Privacy note in the Declaration.DayDayMonth	If deceased, date of death           Year         Day         Month         Year			
Contributions OPENING ACCOUNT BALANCE	E \$ 0.00			
Refer to instructions for completing these labels.	Proceeds from primary residence disposal			
Employer contributions	H \$0.00			
A \$ 0.00	H1 Receipt date / / / / Year			
ABN of principal employer	Assessable foreign superannuation fund amount			
A1 Personal contributions	I \$ 0.00			
B \$ 0.00	Non-assessable foreign superannuation fund amount <b>J</b>			
CGT small business retirement exemption	Transfer from reserve: assessable amount			
C \$ 0.00 CGT small business 15-year exemption amount	К \$ 0.00			
D \$ 0.00	Transfer from reserve: non-assessable amount			
Personal injury election	Contributions from non-complying funds			
E \$ 0.00 Spouse and child contributions	and previously non-complying funds			
F \$ 0.00	T \$ 0.00 Any other contributions (including Super			
Other third party contributions	Co-contributions and Low Income Super Amounts)			
G \$0.00	M \$0.00			
TOTAL CONTRIBUTION	IS N \$ 0.00			
	(Sum of labels <b>A</b> to <b>M</b> )			
Other transactions	Allocated earnings or losses			
	Inward rollovers and transfers			
Accumulation phase account balance <b>S1 \$ 0.00</b>	P \$ 0.00			
Retirement phase account balance	Outward rollovers and transfers			
– Non CDBİS	Q \$ 0.00 Lump Sum payments Code			
S2 \$ 0.00	R1 \$ 0.00			
Retirement phase account balance – CDBIS	Income stream payments Code			
S3 \$ 0.00	R2 \$ 0.00			
TRIS Count CLOSING ACCOUNT BALANCI	CE S\$ 0.00			
	(S1 plus S2 plus S3)			
Accumulation phase value	ue X1 \$ 0.00			
Retirement phase valu	ue <b>X2</b> \$ 0.00			
Outstanding limited recours				
borrowing arrangement amoun	nt <b>Y</b> \$0.00			

Title: Mr Mrs Miss Ms Other	Account status
First given name Other give	/en names
Member's TFN Date of birth	If deceased, date of death
See the Privacy note in the Declaration.	Year Day Month Year
Contributions OPENING ACCOUNT BALANCE	\$0.00
Refer to instructions for completing these labels.	Proceeds from primary residence disposal <b>H</b> \$ 0.00
Employer contributions  A \$ 0.00	H1 Receipt date
ABN of principal employer	Assessable foreign superannuation fund amount
Personal contributions	Non-assessable foreign superannuation fund amount
B \$ 0.00 CGT small business retirement exemption	J \$ 0.00
C \$ 0.00	Transfer from reserve: assessable amount  K \$ 0.00
CGT small business 15-year exemption amount 0.00	Transfer from reserve: non-assessable amount
Personal injury election E \$ 0.00	Contributions from non-complying funds
Spouse and child contributions	and previously non-complying funds <b>T \$</b>
<b>F</b> \$ 0.00 Other third party contributions	Any other contributions (including Super Co-contributions and Low Income Super Amounts)
G \$ 0.00	M \$0.00
TOTAL CONTRIBUTIONS	
	(Sum of labels <b>A</b> to <b>M</b> ) Allocated earnings or losses
Other transactions	o \$ 0.00
Accumulation phase account balance	Inward rollovers and transfers <b>0.00</b>
S1 \$ 0.00 Retirement phase account balance	Outward rollovers and transfers
- Non CDBİS <b>S2 \$</b> 0.00	Q \$ 0.00 Lump Sum payments Code
Retirement phase account balance	R1 \$ 0.00
- CDBIS 0.00	Income stream payments     Code       R2 \$     0.00
TRIS Count CLOSING ACCOUNT BALANCE	s \$ 0.00
	(S1 plus S2 plus S3)
Accumulation phase value	X1 \$ 0.00
Retirement phase value	X2 \$ 0.00
Outstanding limited recourse borrowing arrangement amount	Y \$ 0.00

OFFICIAL: Sensitive (when completed)

MEMBER 10	Code				
Title: Mr Mrs Miss Ms Other					
Family name					
First given name Other giv	en names				
Member's TFN         Date of birth           See the Privacy note in the Declaration.         Day         Month	Year Day Month Year				
Contributions OPENING ACCOUNT BALANCE	\$ 0.00				
	Proceeds from primary residence disposal				
Refer to instructions for completing these labels.	Н\$ 0.00				
Employer contributions  A \$ 0.00	H1 Receipt date				
ABN of principal employer	Assessable foreign superannuation fund amount				
A1	I \$ 0.00				
Personal contributions <b>B</b> \$ 0.00	Non-assessable foreign superannuation fund amount				
CGT small business retirement exemption					
C \$ 0.00	Transfer from reserve: assessable amount  K \$ 0.00				
CGT small business 15-year exemption amount D \$ 0.00	Transfer from reserve: non-assessable amount				
D \$ 0.00 Personal injury election	L \$0.00				
E \$ 0.00	Contributions from non-complying funds and previously non-complying funds				
Spouse and child contributions	T \$ 0.00				
<b>F</b> \$ 0.00 Other third party contributions	Any other contributions (including Super Co-contributions and Low Income Super Amounts)				
G \$ 0.00	M \$ 0.00				
TOTAL CONTRIBUTIONS	(Sum of labels <b>A</b> to <b>M</b> )				
	Allocated earnings or losses Loss				
Other transactions	O \$ 0.00				
Accumulation phase account balance	Inward rollovers and transfers <b>P 0.00</b>				
S1 \$0.00	Outward rollovers and transfers				
Retirement phase account balance – Non CDBIS	Q \$ 0.00				
S2 \$ 0.00	Lump Sum payments   Code     R1 \$   0.00				
Retirement phase account balance – CDBIS					
S3 \$ 0.00	R2 \$ 0.00				
CLOSING ACCOUNT BALANCE	<b>S</b> \$ 0.00 (S1 plus S2 plus S3)				
Accumulation phase value					
Retirement phase value					
Outstanding limited recourse borrowing arrangement amount	¥ \$0.00				

Title:         Mr         Miss         Ms         Other           Family name	status 📙
First given name Other gi	given names
Member's TFNDate of birthSee the Privacy note in the Declaration.DayDayMonth	If deceased, date of deathYearDayMonthYear
Contributions OPENING ACCOUNT BALANCE	E \$ 0.00
Refer to instructions for completing these labels.	Proceeds from primary residence disposal 0.00
Employer contributions	H \$ 0.00
A \$ 0.00	H1 Receipt date / / /
ABN of principal employer	Assessable foreign superannuation fund amount
Personal contributions	<b>0.00</b>
В \$ 0.00	Non-assessable foreign superannuation fund amount
CGT small business retirement exemption	Transfer from reserve: assessable amount
C \$ 0.00 CGT small business 15-year exemption amount	K \$ 0.00
D \$ 0.00	Transfer from reserve: non-assessable amount
Personal injury election	Contributions from non-complying funds
	and previously non-complying funds
Spouse and child contributions <b>F \$</b>	T \$ 0.00
Other third party contributions	Any other contributions (including Super Co-contributions and Low Income Super Amounts)
G \$ 0.00	M \$0.00
TOTAL CONTRIBUTIONS	IS N \$ 0.00
	(Sum of labels <b>A</b> to <b>M</b> )
Other transactions	Allocated earnings or losses
	0 \$ 0.00 Inward rollovers and transfers
Accumulation phase account balance	P \$ 0.00
S1 \$ 0.00	Outward rollovers and transfers
Retirement phase account balance – Non CDBIS	Q \$ 0.00
S2 \$ 0.00	Lump Sum payments   Code     R1 \$   0.00
Retirement phase account balance – CDBIS	
S3 \$ 0.00	Income stream payments   Code     R2 \$   0.00
0 TRIS Count CLOSING ACCOUNT BALANCE	
	( <b>S1</b> plus <b>S2</b> plus <b>S3</b> )
Accumulation phase value	ue X1 \$ 0.00
Retirement phase value	ue <b>X2</b> \$ 0.00
Outstanding limited recourse borrowing arrangement amoun	se Y\$ 0.00

OFFICIAL: Sensitive (when completed)

MEMBER 12           Title:         Mr         Mrs         Ms         Other           Family name         Mrs         Mrs         Mrs         Mrs			Account status
First given name	Other given nar	mes	
Member's TFN     Date of bill       See the Privacy note in the Declaration.     Day	Ŭ	Year	If deceased, date of death       Day     Month       Year
Contributions OPENING ACCOUNT BA	LANCE \$		0.00
Refer to instructions for completing these labels.			nary residence disposal
Employer contributions  A \$ 0.00  ABN of principal employer  A1	н	<u> </u>	
Personal contributions		\$ Non-assessable fo	<b>0.00</b> reign superannuation fund amount
B \$ 0.00 CGT small business retirement exemption	J	\$	0.00
C \$ 0.00	к		ve: assessable amount 0.00
CGT small business 15-year exemption amoun D			ve: non-assessable amount
Personal injury election	L	Contributions from	0.00 non-complying funds
E \$ 0.00 Spouse and child contributions	т	and previously non	
<b>F</b> \$ 0.00		Ŧ	tions (including Super nd Low Income Super Amounts)
Other third party contributions <b>G \$</b>	Μ		nd Low Income Super Amounts) 0.00
TOTAL CONTRIB	utions <b>N</b>	\$ (Sum of labels	0.00
Other transactions	0	Allocated earnings	
	0	▶ Inward rollovers an	0.00 d transfers
Accumulation phase account balance <b>S1 \$ 0.00</b>	Р	\$	0.00
Retirement phase account balance	Q	Outward rollovers a	and transfers 0.00
- Non CDBIS  52 \$ 0.00		Lump Sum payme	Code
Retirement phase account balance	R1		0.00
- CDBIS <b>S3 \$ 0.00</b>	R2	Income stream pay	Imments         Code           0.00
O TRIS Count CLOSING ACCOUNT BA	LANCE S	( <b>S1</b> plus <b>S2</b>	<b>0.00</b> plus \$3)
Accumulation pha	se value <b>X1</b>	\$	0.00
Retirement pha	se value <b>X2</b>	\$	0.00
Outstanding limited r borrowing arrangement	recourse <b>Y</b> amount	\$	0.00

**OFFICIAL: Sensitive** (when completed)

### Section H: Assets and liabilities 15 ASSETS 137,940 Listed trusts A \$ -00 15a Australian managed investments Unlisted trusts **B**\$ 347,888 Insurance policy C\$ 0.00 0.00 Other managed investments **D**\$ Cash and term deposits **E**\$ 241,504 15b Australian direct investments Limited recourse borrowing arrangements 0.00 Debt securities **F**\$ Australian residential real property 0.00 Loans G\$ **J1**\$ 0.00 Australian non-residential real property 290,981 Listed shares H \$ **J2**\$ 0.00 104,000 Unlisted shares |\$ Overseas real property **J3**\$ 0.00 Limited recourse 0-00 **J**\$ borrowing arrangements Australian shares **J4**\$ 0.00 Non-residential 0-00 **K**\$ real property Overseas shares Residential 0.00 L \$ **J5**\$ 0.00 real property Collectables and personal use assets M \$ Other 0.00 **J6**\$ 0.00 22,957 Other assets **O**\$ Property count 0 **J7** 0.00 15c Other investments Crypto-Currency N \$ 83,400 15d Overseas direct investments Overseas shares **P**\$ Overseas non-residential real property Q\$ 0 -00 Overseas residential real property R\$ 0 -60 0.00 Overseas managed investments **S**\$ Other overseas assets **T**\$ 0-00 1,228,670 TOTAL AUSTRALIAN AND OVERSEAS ASSETS **U**\$ (Sum of labels A to T) 15e In-house assets Did the fund have a loan to, lease to A No X Yes \$ 0.00 or investment in, related parties (known as in-house assets) at the end of the income year?

15f	Limited recourse borrowing arrangements If the fund had an LRBA were the LRBA borrowings from a licensed financial institution?	A No	Yes	]			
	Did the members or related parties of the fund use personal guarantees or other security for the LRBA?	B No	Yes	]			
16	LIABILITIES						
	Borrowings for limited recourse borrowing arrangements V1 \$ 0.500						
	Permissible temporary borrowings						
	Other borrowings						
	V3 \$ 0 · 80	Во	rrowings	V	\$	0	-04
	Total member clos (total of all <b>CLOSING ACCOUNT BALANCE</b> s fr			W	\$	1,219,116	-90
		Reserve a	iccounts	Χ	\$	0	-04
		Other	liabilities	Y	\$	9,554	-00
		TOTAL LI	ABILITIES	5 <b>Z</b>	\$	1,228,670	-04
	ction I: <b>Taxation of financia</b> Taxation of financial arrangements (TOF		geme	nts	•		
		Total TOFA	gains H	\$		0	-04
		Total TOFA I	osses 🛛	\$		0	-90
Se	ction J: Other information						
	<b>ily trust election status</b> If the trust or fund has made, or is making, a fam <b>specified</b> of the election (for ex						] .
	If revoking or varying a family trust and complete and attach the <i>l</i>						
Inte	rposed entity election status If the trust or fund has an existing election, or or fund is making one or more elect specified and complete an <i>Interposed</i> election	write the earlie	est income write the	e year earlie	r spec est inc	cified. If the trust come year being C	
						R, and complete evocation 2023. D	

Section K: Declarations

Penalties may be imposed for false or misleading information in addition to penalties relating to any tax shortfalls.

### Important

Before making this declaration check to ensure that all income has been disclosed and the annual return, all attached schedules and any additional documents are true and correct in every detail. If you leave labels blank, you will have specified a zero amount or the label was not applicable to you. If you are in doubt about any aspect of the annual return, place all the facts before the ATO.

### Privacy

The ATO is authorised by the *Taxation Administration Act 1953* to request the provision of tax file numbers (TFNs). We will use the TFN to identify the entity in our records. It is not an offence not to provide the TFN. However if you do not provide the TFN, the processing of this form may be delayed.

Taxation law authorises the ATO to collect information and disclose it to other government agencies. For information about your privacy go to **ato.gov.au/privacy** 

### TRUSTEE'S OR DIRECTOR'S DECLARATION:

I declare that, the current trustees and directors have authorised this annual return and it is documented as such in the SMSF's records. I have received a copy of the audit report and are aware of any matters raised therein. The information on this annual return, including any attached schedules and additional documentation is true and correct.

Authorised trustee's, director's or public officer's signature

		Day	Month Year
		Date	
Preferred trustee or director contact detail	S:		
Title: Mr 🗙 Mrs Miss Ms Other			
Family name			1
lacono			
First given name	Other given names		
Michele	Stefano		
Phone number 0299871958 Email address			
Non individual trustee name (if applicable)			
Non-individual trustee name (if applicable) TERZANO PTY LTD			
ABN of non-individual trustee			
Time taken to prepare a	and complete this annual return	0 Hrs	
The Commissioner of Taxation, as Registrar of the provide on this annual return to maintain the integ			
<b>TAX AGENT'S DECLARATION:</b> I declare that the <i>Self-managed superannuation fund</i> provided by the trustees, that the trustees have given correct, and that the trustees have authorised me to	me a declaration stating that the		
Tax agent's signature			
		Day	Month Year
		Date	
Tax agent's contact details           Title:         Mr         Mrs         Ms         Other           Family name         Mrs         Mrs         Mrs         Mrs			
Gibbon			
First given name	Other given names		]
Jennifer			
Tax agent's practice			
Jennifer Gibbon			
Tax agent's phone number	Reference number	Tax ag	ent number
0299871958	IACO0001	6533	30009

### **Declaration Instructions**

### Please read this page carefully before completing this declaration.

### When should this declaration be completed?

Complete this declaration if you would like your tax agent to prepare and lodge your tax return and any applicable schedule or notification of a consolidated group via an approved ATO electronic lodgement channel.

### About this declaration

The declaration is divided into four parts:

**PART A** (Compulsory) - Taxpayer's declaration relating to an approved ATO electronic lodgement channel component of lodgement of a tax return.

As your tax return or request for amendment is to be lodged via an approved ATO electronic lodgement channel, you are required to complete Part A of this declaration. This gives your tax agent the authority to lodge via an approved ATO electronic lodgement channel your tax return or request for amendment.

**PART B** (Optional) - Taxpayer's consent relating to the electronic funds transfer (EFT) of an anticipated income tax refund.

If you are expecting a tax refund, it is to be deposited by EFT to a bank account. You must provide the name of the account at Part B of this declaration (BSB and account number details are to be included on the tax return). If the account is your tax agent's account include the agent reference number at part B of this declaration.

Note: Care should be taken when completing EFT details, as the amount refundable will be paid into the account named on this declaration and transmitted via an approved ATO electronic lodgement channel.

**PART C** (Optional) - Taxpayers declaration relating to schedules that are also being transmitted with the return form.

If either an Interposed Entity Election/Revocation or Family Trust Election/Revocation schedules are being transmitted with a return form, the taxpayer must sign the declaration in relation to the schedule. Other schedules transmitted with a return do not require a declaration to be made.

**PART D** (Compulsory if a share facility user) - Tax agent's declaration relating to the taxpayer's authorisation.

If the taxpayer has authorised the lodgement of their tax return via an approved ATO electronic lodgement channel by completing Part A of this declaration, and you (the tax agent) are registered and lodging with an approved ATO electronic lodgement channel under the shared facility arrangements, you must complete Part D.

Legislation requires that the original declaration be maintained by the taxpayer for a period of five years, penalties may apply for failure to do so.

### PART A

### Electronic Lodgement declaration (Form F or SMSF)

This declaration is to be completed where the tax return is to be lodged via an approved ATO electronic lodgement channel. It is the reponsibility of the taxpayer to retain this declaration for a period of five years after the declaration is made, penalties may apply for failure to do so.

### Privacy

The ATO is authorised by the Taxation Administration Act 1953 to request the provision of tax file numbers (TFNs). The ATO will use the TFNs to identify the entity in our records. It is not an offence not to provide the TFNs. However, lodgements cannot be accepted electronically if the TFN is not quoted.

Taxation law authorises the ATO to collect information and to disclose it to other government agencies. For information about your privacy go to ato.gov.au/privacy

### The Australian Business Register

The Commissioner of Taxation, as Registrar of the Australian Business Register, may use the ABN and business details which you provide on this tax return to maintain the integrity of the register.

Please refer to the privacy statement on the Australian Business Register (ABR) website (www.abr.gov.au) for further information - it outlines our commitment to safeguarding your details.

### Electronic funds transfer - direct debit

Where you have requested an EFT direct debit some of your details will be provided to your financial institution and the Tax Office's sponsor bank to facilitate the payment of your taxation liability from your nominated account.

Tax file number	Name of partnership, trust, fund or entity	Year
On File	IACONO SUPER FUND	2023

I authorise my tax agent to electronically transmit this tax return via an approved ATO electronic lodgement channel. **Important** 

Before making this declaration please check to ensure that all income has been disclosed and the tax return is true and correct in every detail. If you are in doubt about any aspect of the tax return, place all the facts before the Tax Office. The tax law provides heavy penalties for false or misleading statements on tax returns.

**Declaration:** I declare that:

■ All of the information I have provided to the agent for the preparation of this document, including any applicable schedules, is true and correct

■ I authorise the agent to give this document, including any applicable schedules, to the Commissioner of Taxation.

Signature of partner, trustee or director	Date

### PART B

### **ELECTRONIC FUNDS TRANSFER CONSENT**

This declaration is to be completed when an electronic funds transfer (EFT) of a refund is requested and the tax return is being lodged through an approved ATO electronic lodgement channel.

This declaration must be signed by the partner, trustee, director or public officer prior to the EFT details being transmitted to the Tax Office. If you elect for an EFT, all details below must be completed.

Important: Care should be taken when completing EFT details as the payment of any refund will be made to the account specified.

Agent's reference number: 65330009

Account name: IACONO SUPER FUND

I authorise the refund to be deposited directly to the specified account

Signature

Date

### PART D

### Tax agent's certificate (shared facilities only)

I declare that:

■ I have prepared this tax return in accordance with the information supplied by the partner, trustee, director or public officer

■ I have received a declaration made by the entity that the information provided to me for the preparation of this tax return is true and correct, and

■ I am authorised by the partner, trustee, director or public officer to lodge this tax return, including any applicable schedules.

Agent's signature	Date	Client reference IACO0001
Contact Name Jennifer Gibbon		Agent's reference number 65330009
Agent's phone number 02 99871958		