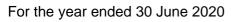
Operating Statement





Income Investment Investment Income Investment Income In		Note	2020	2019
Investment Income Trust Distributions 10 10,948.08 7,958.74 Interest Received 1,209.47 856.92 Property Income 11 100,000.00 100,000.00 Investment Gains 2 55,002.09 34,563.77 Contribution Income 27,083.29 24,999.96 Employer Contributions 27,083.29 24,999.96 Other Income 27,083.29 24,999.96 Total Income 194,257.63 168,379.39 Expenses 3,193.00 2,992.25 ATO Supervisory Levy 259.00 259.00 Auditor's Remuneration 550.00 563.75 ASIC Fees 54.00 53.00 Depreciation 8,869.71 11,825.62 Investment Expenses 4,292.01 4,412.74 Total Expenses 17,217.72 20,106.36 Benefits accrued as a result of operations before income tax 177,039.91 148,273.03 Income Tax Expense 13 16,929.68 16,029.08			\$	\$
Trust Distributions 10 10,948.08 7,958.74 Interest Received 1,209.47 856.92 Property Income 11 100,000.00 100,000.00 Investment Gains Total Income 27,083.29 34,563.77 Contribution Income Employer Contributions 27,083.29 24,999.96 Other Income 14,70 0.00 Total Income 194,257.63 168,379.39 Expenses Accountancy Fees 3,193.00 2,992.25 ATO Supervisory Levy 259.00 259.00 Auditor's Remuneration 550.00 563.75 ASIC Fees 54.00 53.00 Depreciation 8,869.71 11,825.62 Investment Expenses 4,292.01 4,412.74 Total Expenses 17,217.72 20,106.36 Benefits accrued as a result of operations before income tax 177,039.91 148,273.03 Income Tax Expense 13 16,929.68 16,029.68 </th <th>Income</th> <th></th> <th></th> <th></th>	Income			
Interest Received 1,209.47 856.92 Property Income 11 100,000.00 100,000.00 Investment Gains 2 55,002.09 34,563.77 Contribution Income 27,083.29 24,999.96 Employer Contributions 27,083.29 24,999.96 Other Income 14.70 0.00 Total Income 14.70 0.00 Total Income 3,193.00 2,992.25 ACCountancy Fees 3,193.00 2,992.25 ATO Supervisory Levy 259.00 259.00 Auditor's Remuneration 550.00 563.05 ASIC Fees 54.00 53.00 Depreciation 8,869.71 11,825.62 Investment Expenses 4,292.01 4,412.74 Total Expenses 17,217.72 20,106.36 Benefits accrued as a result of operations before income tax 1,77,039.91 148,273.03 Income Tax Expense 13 16,929.68 16,029.68	Investment Income			
Property Income 11 100,000.00 100,000.00 Investment Gains 2 55,002.09 34,563.77 Contribution Income 27,083.29 24,999.96 Cher Income 27,083.29 24,999.96 Other Income 27,083.29 24,999.96 Other Income 3 194,257.63 168,379.39 Expenses 2 20,000 Expenses 2 259.00 2,992.25 ATO Supervisory Levy 2 259.00 259.00 259.00 259.00 263.75 ASIC Fees 5 4.00 550.00 563.75 250.00	Trust Distributions	10	10,948.08	7,958.74
Investment Gains Changes in Market Values 12 55,002.09 34,563.77 Contribution Income Employer Contributions 27,083.29 24,999.96 Other Income Rebated Fees 14.70 0.00 Total Income 194,257.63 168,379.39 Expenses Accountancy Fees 3,193.00 2,992.25 ATO Supervisory Levy 259.00 259.00 Auditor's Remuneration 550.00 563.75 ASIC Fees 54.00 53.00 Depreciation 8,869.71 11,825.62 Investment Expenses 4,292.01 4,412.74 Total Expenses 17,217.72 20,106.36 Benefits accrued as a result of operations before income tax 177,039.91 148,273.03 Income Tax Expense 13 16,929.68 16,029.68	Interest Received		1,209.47	856.92
Changes in Market Values 34,563.77 Contribution Income Employer Contributions 27,083.29 24,999.96 Other Income 27,083.29 24,999.96 Rebated Fees 14.70 0.00 Total Income 194,257.63 168,379.39 Expenses Accountancy Fees 3,193.00 2,992.25 ATO Supervisory Levy 259.00 259.00 Auditor's Remuneration 550.00 563.75 ASIC Fees 54.00 53.00 Depreciation 8,869.71 11,825.62 Investment Expenses 4,292.01 4,412.74 Total Expenses 17,217.72 20,106.36 Benefits accrued as a result of operations before income tax 177,039.91 148,273.03 Income Tax Expense 13 16,929.68 16,029.68	Property Income	11	100,000.00	100,000.00
Contribution Income Employer Contributions 27,083.29 24,999.96 Other Income Rebated Fees 14.70 0.00 Total Income 194,257.63 168,379.39 Expenses Accountancy Fees 3,193.00 2,992.25 ATO Supervisory Levy 259.00 259.00 Auditor's Remuneration 550.00 563.75 ASIC Fees 54.00 53.00 Depreciation 8,869.71 11,825.62 Investment Expenses 4,292.01 4,412.74 Total Expenses 17,217.72 20,106.36 Benefits accrued as a result of operations before income tax 177,039.91 148,273.03 Income Tax Expense 13 16,929.68 16,029.63	Investment Gains			
Employer Contributions 27,083.29 24,999.96 Other Income 14.70 0.00 Rebated Fees 14.70 0.00 Total Income 194,257.63 168,379.39 Expenses 2 2 Accountancy Fees 3,193.00 2,992.25 ATO Supervisory Levy 259.00 259.00 Auditor's Remuneration 550.00 563.75 ASIC Fees 54.00 53.00 Depreciation 8,869.71 11,825.62 Investment Expenses 4,292.01 4,412.74 Total Expenses 17,217.72 20,106.36 Benefits accrued as a result of operations before income tax 177,039.91 148,273.03 Income Tax Expense 13 16,929.68 16,029.63	Changes in Market Values	12	55,002.09	34,563.77
Other Income Rebated Fees 14.70 0.00 Total Income 194,257.63 168,379.39 Expenses Accountancy Fees 3,193.00 2,992.25 ATO Supervisory Levy 259.00 259.00 Auditor's Remuneration 550.00 563.75 ASIC Fees 54.00 53.00 Depreciation 8,869.71 11,825.62 Investment Expenses 4,292.01 4,412.74 Total Expenses 17,217.72 20,106.36 Benefits accrued as a result of operations before income tax 177,039.91 148,273.03 Income Tax Expense 13 16,929.68 16,029.63	Contribution Income			
Rebated Fees 14.70 0.00 Total Income 194,257.63 168,379.39 Expenses 4ccountancy Fees 3,193.00 2,992.25 ATO Supervisory Levy 259.00 259.00 Auditor's Remuneration 550.00 563.75 ASIC Fees 54.00 53.00 Depreciation 8,869.71 11,825.62 Investment Expenses 4,292.01 4,412.74 Total Expenses 17,217.72 20,106.36 Benefits accrued as a result of operations before income tax 177,039.91 148,273.03 Income Tax Expense 13 16,929.68 16,029.63	Employer Contributions		27,083.29	24,999.96
Total Income 194,257.63 168,379.39 Expenses 3,193.00 2,992.25 ATO Supervisory Levy 259.00 259.00 Auditor's Remuneration 550.00 563.75 ASIC Fees 54.00 53.00 Depreciation 8,869.71 11,825.62 Investment Expenses 4,292.01 4,412.74 Total Expenses 17,217.72 20,106.36 Benefits accrued as a result of operations before income tax 177,039.91 148,273.03 Income Tax Expense 13 16,929.68 16,029.63	Other Income			
Expenses Accountancy Fees 3,193.00 2,992.25 ATO Supervisory Levy 259.00 259.00 Auditor's Remuneration 550.00 563.75 ASIC Fees 54.00 53.00 Depreciation 8,869.71 11,825.62 Investment Expenses 4,292.01 4,412.74 Total Expenses 17,217.72 20,106.36 Benefits accrued as a result of operations before income tax 177,039.91 148,273.03 Income Tax Expense 13 16,929.68 16,029.63	Rebated Fees		14.70	0.00
Accountancy Fees 3,193.00 2,992.25 ATO Supervisory Levy 259.00 259.00 Auditor's Remuneration 550.00 563.75 ASIC Fees 54.00 53.00 Depreciation 8,869.71 11,825.62 Investment Expenses 4,292.01 4,412.74 Total Expenses 17,217.72 20,106.36 Benefits accrued as a result of operations before income tax 177,039.91 148,273.03 Income Tax Expense 13 16,929.68 16,029.63	Total Income		194,257.63	168,379.39
ATO Supervisory Levy 259.00 259.00 Auditor's Remuneration 550.00 563.75 ASIC Fees 54.00 53.00 Depreciation 8,869.71 11,825.62 Investment Expenses 4,292.01 4,412.74 Total Expenses 17,217.72 20,106.36 Benefits accrued as a result of operations before income tax 177,039.91 148,273.03 Income Tax Expense 13 16,929.68 16,029.63	Expenses			
Auditor's Remuneration 550.00 563.75 ASIC Fees 54.00 53.00 Depreciation 8,869.71 11,825.62 Investment Expenses 4,292.01 4,412.74 Total Expenses 17,217.72 20,106.36 Benefits accrued as a result of operations before income tax 177,039.91 148,273.03 Income Tax Expense 13 16,929.68 16,029.63	Accountancy Fees		3,193.00	2,992.25
ASIC Fees 54.00 53.00 Depreciation 8,869.71 11,825.62 Investment Expenses 4,292.01 4,412.74 Total Expenses 17,217.72 20,106.36 Benefits accrued as a result of operations before income tax 177,039.91 148,273.03 Income Tax Expense 13 16,929.68 16,029.63	ATO Supervisory Levy		259.00	259.00
Depreciation 8,869.71 11,825.62 Investment Expenses 4,292.01 4,412.74 17,217.72 20,106.36 Total Expenses 17,217.72 20,106.36 Benefits accrued as a result of operations before income tax 177,039.91 148,273.03 Income Tax Expense 13 16,929.68 16,029.63	Auditor's Remuneration		550.00	563.75
17,217.72 20,106.36 17,217.72 17,2	ASIC Fees		54.00	53.00
Total Expenses 17,217.72 20,106.36 Benefits accrued as a result of operations before income tax 177,039.91 148,273.03 Income Tax Expense 13 16,929.68 16,029.63	Depreciation		8,869.71	11,825.62
Total Expenses 17,217.72 20,106.36 Benefits accrued as a result of operations before income tax 177,039.91 148,273.03 Income Tax Expense 13 16,929.68 16,029.63	Investment Expenses		4,292.01	4,412.74
Benefits accrued as a result of operations before income tax 177,039.91 148,273.03 Income Tax Expense 13 16,929.68 16,029.63			17,217.72	20,106.36
Income Tax Expense 13 16,929.68 16,029.63	Total Expenses		17,217.72	20,106.36
	Benefits accrued as a result of operations before income tax		177,039.91	148,273.03
Benefits accrued as a result of operations 160,110.23 132,243.40	Income Tax Expense	13	16,929.68	16,029.63
	Benefits accrued as a result of operations		160,110.23	132,243.40

Detailed Operating Statement



For the year ended 30 June 2020

	2020	2019
	\$	\$
ncome		
nvestment Income Trust Distributions		
Macquarie Investment Custodial Wrap	10,948.08	7,958.74
	10,948.08	7,958.74
terest Received		
ING Bank Act #0643	0.00	0.07
Macquarie Bank Act #3969	1,209.47 1,209.47	856.85 856.92
ranarh Incoma	1,209.47	636.92
operty Income Buildings	100,000.00	100,000.00
Buildings	100,000.00	100,000.00
ontribution Income	,	
mployer Contributions - Concessional		
KELLY CAMERON	27,083.29	24,999.96
	27,083.29	24,999.96
ther Income		
Rebated Fees	14.70	0.00
	14.70	0.00
vestment Gains nrealised Movements in Market Value		
Plant and Equipment (at written down value) - Unitised		
Floor Covering Carpet (Choices)	0.00	561.64
Vinyl (Choices)	0.00	7.63
	0.00	569.27
Real Estate Properties (Australian - Non Residential)	75.054.00	0.504.00
Buildings	75,051.03 75,051.03	6,594.00
	75,051.05	0,394.00
Shares in Listed Companies (Australian) Centrex Metals Limited	(50,797.27)	5,976.15
Controx Micialo Elimica	(50,797.27)	5,976.15
Inits in Listed Unit Trusts (Australian)	(00,101.21)	0,010.10
Macquarie Investment Custodial Wrap	30,748.33	21,424.35
	30,748.33	21,424.35
hanges in Market Values	55,002.09	34,563.77
otal Income	194,257.63	168,379.39
xpenses		
Accountancy Fees	3,193.00	2,992.25
ASIC Fees	54.00	53.00
ATO Supervisory Levy	259.00	259.00
Auditor's Remuneration	550.00 4,056.00	563.75 3,868.00
Depreciation	+,000.00	3,000.00

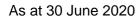
Detailed Operating Statement



For the year ended 30 June 2020

	2020	2019
	\$	\$
AIR CONDITIONER	920.53	1,150.66
Air Conditioner (Aerfusion)	326.83	435.77
Building Works (Jefferson)	47.18	47.18
Building Works (Jefferson Building)	79.50	79.50
Building Works (Jefferson Building)	125.00	125.00
Building Works (Jefferson Building)	125.00	125.00
Buildings	6,012.00	6,594.00
Cabinet (Arcadian Cabinetworks)	132.84	166.05
Curtains (Curtain Wonderland)	27.59	36.79
Data Sockets Etc (System Require)	275.29	317.63
Desks (Kitchens By Kathie)	634.17	792.71
Floor Covering Carpet (Choices)	0.00	1,735.68
Hot Water System	163.78	188.97
Vinyl (Choices)	0.00	30.68
	8,869.71	11,825.62
Investment Expenses		
Macquarie Investment Custodial Wrap	4,292.01	4,412.74
	4,292.01	4,412.74
Total Expenses	17,217.72	20,106.36
Benefits accrued as a result of operations before income tax	177,039.91	148,273.03
Income Tax Expense		
Income Tax Expense	16,929.68	16,029.63
Total Income Tax	16,929.68	16,029.63
Benefits accrued as a result of operations	160,110.23	132,243.40

Statement of Financial Position





	Note	2020	2019
		\$	\$
Assets			
Investments			
Plant and Equipment (at written down value) - Unitised	2	80,960.97	83,818.68
Real Estate Properties (Australian - Non Residential)	3	1,319,039.03	1,250,000.00
Shares in Listed Companies (Australian)	4	14,940.38	65,737.65
Units in Listed Unit Trusts (Australian)	5	369,254.36	212,575.04
Total Investments		1,784,194.74	1,612,131.37
Other Assets			
Preliminary Expenses		1,772.73	1,772.73
Macquarie Bank Act #3969		119,656.88	130,053.66
Distributions Receivable		6,940.14	5,892.45
Total Other Assets		128,369.75	137,718.84
Total Assets		1,912,564.49	1,749,850.21
Less:			
Liabilities			
GST Payable		9,639.90	9,744.90
Income Tax Payable		100.68	546.63
PAYG Payable		5,327.00	2,172.00
Total Liabilities		15,067.58	12,463.53
Net assets available to pay benefits		1,897,496.91	1,737,386.68
Represented by:			
Liability for accrued benefits allocated to members' accounts	7, 8		
CAMERON, KELLY - Accumulation		1,897,496.91	1,737,386.68
Total Liability for accrued benefits allocated to members' accounts		1,897,496.91	1,737,386.68

Detailed Statement of Financial Position



	Note	2020	2019
		\$	\$
Assets			
Investments			
Plant and Equipment (at written down value) - Unitised	2		
AIR CONDITIONER		3,682.12	4,602.65
Air Conditioner (Aerfusion)		980.47	1,307.30
Building Works (Jefferson)		1,637.76	1,684.94
Building Works (Jefferson Building)		4,335.00	4,460.00
Building Works (Jefferson Building)		2,757.50	2,837.00
Building Works (Jefferson Building)		4,335.00	4,460.00
Cabinet (Arcadian Cabinetworks)		531.37	664.21
Capital Improvements - At Cost		57,227.56	57,227.56
Curtains (Curtain Wonderland)		82.78	110.37
Data Sockets Etc (System Require)		1,789.87	2,065.16
Desks (Kitchens By Kathie)		2,536.68	3,170.85
Hot Water System		1,064.86	1,228.64
Real Estate Properties (Australian - Non Residential)	3		
Buildings		1,319,039.03	1,250,000.00
Shares in Listed Companies (Australian)	4		
Centrex Metals Limited	·	14,940.38	65,737.65
	_	,	55,151
Units in Listed Unit Trusts (Australian) Macquarie Investment Custodial Wrap	5	369,254.36	212,575.04
		-	
Total Investments		1,784,194.74	1,612,131.37
Other Assets			
Bank Accounts	6		
Macquarie Bank Act #3969		119,656.88	130,053.66
Distributions Receivable			
Macquarie Investment Custodial Wrap		6,940.14	5,892.45
Preliminary Expenses		1,772.73	1,772.73
Total Other Assets		128,369.75	137,718.84
Total Assets		1,912,564.49	1,749,850.21
Less:			
Liabilities			
GST Payable		9,639.90	9,744.90
Income Tax Payable		100.68	546.63
PAYG Payable		5,327.00	2,172.00
Total Liabilities		15,067.58	12,463.53
I Otal Elabilities		10,007.00	12,700.00
Net assets available to pay benefits		1,897,496.91	1,737,386.68

Detailed Statement of Financial Position



	Note	2020	2019
		\$	\$
Represented By:			
Liability for accrued benefits allocated to members' accounts	7, 8		
CAMERON, KELLY - Accumulation		1,897,496.91	1,737,386.68
Total Liability for accrued benefits allocated to members' accounts		1,897,496.91	1,737,386.68

General Ledger



Transaction Date	Description	Units	Debit	Credit	Balance
Distributions Re	eceived (23800)				
Macquarie Inv	estment Custodial Wrap (KELCAMMCQ)				
02/07/2019	Aristocrat div			33.00	33.00 C
02/08/2019	James Hardie Div			92.16	125.16 C
09/08/2019	Distribution Bentham Wholesale			22.33	147.49 C
09/08/2019	Distribution Legg Mason			16.28	163.77 C
14/08/2019	Distribution Macquarie Income Opportunities			15.83	179.60 CI
29/08/2019	Magellan			44.76	224.36 Cl
29/08/2019	Magellan			104.52	328.88 C
30/08/2019	GUD Holdings			89.59	418.47 C
05/09/2019	Dividend Visa			20.38	438.85 C
10/09/2019	Distribution			23.27	462.12 Cl
11/09/2019	Distribution			22.31	484.43 CI
12/09/2019	Distribution			15.83	500.26 Cl
16/09/2019	Distribution - Microsoft			47.25	547.51 CI
16/09/2019	SIQ Itm Div			70.31	617.82 CI
25/09/2019	BHP Div			171.69	789.51 CI
30/09/2019	OML Div			26.00	815.51 C
03/10/2019	SEK Div			51.04	866.55 C
03/10/2019	Cleanaway div			54.00	920.55 C
04/10/2019	WTC div			11.10	931.65 C
08/10/2019	Amcor div			54.06	985.71 C
10/10/2019	Brambles div			60.03	1,045.74 C
11/10/2019	Bentham			22.22	1,067.96 C
11/10/2019	Legg Mason			24.50	1,092.46 C
11/10/2019	Kapstream			38.52	1,130.98 C
11/10/2019	RWC Div			46.90	1,177.88 C
11/10/2019	CSL			40.73	1,218.61 C
14/10/2019	distribution macquarie income opportunities			15.83	1,234.44 CI
14/10/2019	IVV			72.67	1,307.11 CI
21/10/2019	ORA div			80.47	1,387.58 CI
22/10/2019	brambles			120.06	1,507.64 C
11/11/2019	dist bentham			22.22	1,529.86 CI
12/11/2019	Macquarie income opp			15.83	1,545.69 CI
12/11/2019	Legg mason			14.77	1,560.46 C
20/11/2019	NST div			24.75	1,585.21 C
05/12/2019	Dividend			23.94	1,609.15 C
09/12/2019	MXT dist			59.98	1,669.13 C
10/12/2019	legg mason			9.98	1,679.11 C
10/12/2019	Dist Bentham			22.14	1,701.25 C
12/12/2019	Dist Macquarie			15.83	1,717.08 C
16/12/2019	div microsoft			52.36	1,769.44 C
17/12/2019	Amcor div			50.94	1,820.38 C
17/12/2019	Aristocrat div			51.00	1,871.38 C
20/12/2019	James Hardie div			36.30	1,907.68 C
08/01/2020	IVV payment			100.15	2,007.83 CI

General Ledger



Transaction Date	Description	Units	Debit	Credit	Balance \$
09/01/2020	MXT			57.79	2,065.62 CF
14/01/2020	dist bentham			22.19	2,087.81 CF
15/01/2020	Dist Kapstream			39.61	2,127.42 CF
16/01/2020	Magellan dist			225.00	2,352.42 CF
20/01/2020	Dist Macquarie			15.83	2,368.25 CF
22/01/2020	Dist Legg mason			18.11	2,386.36 CF
10/02/2020	Dist			76.81	2,463.17 CF
11/02/2020	Dist Bentham			22.32	2,485.49 CF
12/02/2020	Dist Legg Mason			18.25	2,503.74 CF
14/02/2020	Dist Macquarie			19.79	2,523.53 CF
27/02/2020	Magellan			124.49	2,648.02 CF
05/03/2020	Visa			25.01	2,673.03 CF
09/03/2020	MCP Master			62.18	2,735.21 CF
10/03/2020	Distribution legg mason			24.18	2,759.39 CF
12/03/2020	Dist Bentham Wholesale			22.27	2,781.66 CF
13/03/2020	Dist Macquarie			11.87	2,793.53 CF
16/03/2020	Miscosoft div			55.80	2,849.33 CF
16/03/2020	SIQ Fnl div			70.31	2,919.64 CF
24/03/2020	Amcor			52.16	2,971.80 CF
24/03/2020	BHP			150.10	3,121.90 CF
03/04/2020	WTC div			9.67	3,131.57 CF
03/04/2020	Cleanaway div			56.84	3,188.41 CI
09/04/2020	Ora div			80.47	3,268.88 CF
09/04/2020	Brambles			55.39	3,324.27 CF
09/04/2020	CSL			41.20	3,365.47 CF
09/04/2020	MCP master			62.91	3,428.38 CF
15/04/2020	Bentham wholesale			25.33	3,453.71 CF
15/04/2020	IVV			87.91	3,541.62 CF
16/04/2020	Kapstream			39.29	3,580.91 CF
17/04/2020	Legg mason			39.06	3,619.97 CF
20/04/2020	Macquarie income opp			3.96	3,623.93 CF
08/05/2020	MCP Master			65.10	3,689.03 CF
11/05/2020	bentham			22.89	3,711.92 CF
13/05/2020	Legg mason			38.43	3,750.35 CF
13/05/2020	Macquare income opp			7.92	3,758.27 CF
04/06/2020	Dividend visa			24.12	3,782.39 CF
09/06/2020	MCP master			57.79	3,840.18 CF
15/06/2020	Bentham			23.42	3,863.60 CF
15/06/2020	Legg mason			22.53	3,886.13 CF
15/06/2020	Macquare income opp			15.83	3,901.96 CF
15/06/2020	Microsoft			51.99	3,953.95 CF
17/06/2020	Amcor div			53.99	4,007.94 CF
30/06/2020	30 June Distributions Receivable			6,940.14	
30/06/2020				0,540.14	10,948.08 CF
JU/UU/ZUZU	Annual Tax Statement - Macquarie Wrap				10,948.08 CF
			0.00	10,948.08	10,948.08 CF

General Ledger



Transaction Date	Description	Units	Debit	Credit	Balance \$
(Contributions) CAMERON, KELLY - Accumulation (CAMKEL000)	02A)			
25/07/2019	SuperChoice			2,083.33	2,083.33 CR
30/08/2019	SuperChoice			2,083.33	4,166.66 CR
25/09/2019	SuperChoice			2,083.33	6,249.99 CR
25/10/2019	Superchoice			2,083.33	8,333.32 CR
20/11/2019	SuperChoice			2,083.33	10,416.65 CR
24/12/2019	SuperChoice			2,083.33	12,499.98 CR
20/01/2020	SuperChoice			2,083.33	14,583.31 CR
20/02/2020	Superchoice			2,083.33	16,666.64 CR
19/03/2020	SuperChoice			2,083.33	18,749.97 CR
08/04/2020	SuperChoice			2,083.33	20,833.30 CR
22/04/2020	SuperChoice			2,083.33	22,916.63 CR
18/06/2020	SuperChoie			4,166.66	27,083.29 CR
				27,083.29	27,083.29 CR
Changes in Mar	ket Values of Investments (24700)				
Changes in M	arket Values of Investments (24700)				
30/04/2020	Revaluation - 28/04/2020 @ \$0.030000 (System Price) - 597,615.000000 Units on hand (CXM.AX)		47,809.20		47,809.20 DR
31/05/2020	Revaluation - 29/05/2020 @ \$0.026000 (System Price) - 597,615.000000 Units on hand (CXM.AX)		2,390.46		50,199.66 DR
30/06/2020	Revaluation - 29/06/2020 @ \$0.028000 (System Price) - 597,615.000000 Units on hand (CXM.AX)			1,195.23	49,004.43 DR
30/06/2020	Revaluation - 30/06/2020 @ \$369,254.360000 (Net Asset Value) - 1.000000 Units on hand (KELCAMMCQ)			30,748.33	18,256.10 DR
30/06/2020	Revaluation - 30/06/2020 @ \$0.025000 (System Price) - 597,615.000000 Units on hand (CXM.AX)		1,792.84		20,048.94 DR
30/06/2020	Revaluation - 30/06/2020 @ \$1,319,039.030000 (Net Asset Value) - 1.000000 Units on hand (BUILDINGSATCOST)			75,051.03	55,002.09 CR
			51,992.50	106,994.59	55,002.09 CR
Interest Receive	ed (25000)				
Macquarie Ba	nk Act #3969 (MBL961003969)				
02/07/2019	Rebate of adviser commission			8.08	8.08 CR
11/07/2019	Interest			273.40	281.48 CR
11/07/2019	Interest			797.58	1,079.06 CR
31/07/2019	Interest			48.85	1,127.91 CR
02/08/2019	Rebate of adviser commission			24.42	1,152.33 CR
30/08/2019	Interest			23.12	1,175.45 CR
03/09/2019	Rebate of Adviser Commission			11.55	1,187.00 CR
30/09/2019	Interest			2.73	1,189.73 CR
02/10/2019	Rebate of adviser commission			2.67	1,192.40 CR
31/10/2019	Interest			0.30	1,192.70 CR

General Ledger



Transaction Date	Description	Units	Debit	Credit	Balance \$
04/11/2019	Rebated commission			3.28	1,195.98 CR
03/12/2019	Rebate of advisor commission			3.31	1,199.29 CR
03/01/2020	Rebated commission			1.33	1,200.62 CR
04/02/2020	Rebated commission			1.23	1,201.85 CR
03/03/2020	Rebate adviser commission			1.64	1,203.49 CR
02/04/2020	Rebated fees			1.83	1,205.32 CR
04/05/2020	Rebated fees			2.08	1,207.40 CR
02/06/2020	Rebated fees			2.07	1,209.47 CR
Pohatod Foos (1,209.47	1,209.47 CR
Rebated Fees (2					
Rebated Fees	,			0.00	0.00.00
05/07/2019	Admin Fee Rebate			0.63	0.63 CR
10/10/2019	Admin fee rebate			0.64	1.27 CR
17/12/2019	admin fee rebate			3.12	4.39 CR
17/12/2019	admin fee rebate			0.64	5.03 CR
18/12/2019	Admin fee rebate			3.15	8.18 CR
19/06/2020	rebate			3.18	11.36 CR
22/06/2020	rebate			3.34 14.70	14.70 CR
Property Incom	<u> </u>				
	ILDINGSATCOST)				
26/06/2020	Rent 54A Hynes			55,000.00	55,000.00 CR
29/06/2020	cBA Rent 54B Hynes			45,000.00	100,000.00 CR
20/00/2020				100,000.00	100,000.00 CR
Accountancy F	ees (30100)				
Accountancy	Fees (30100)				
27/08/2019	Cleave Accounting		143.00		143.00 DR
28/05/2020	Cleave ACcounting		3,050.00		3,193.00 DR
	_		3,193.00		3,193.00 DR
ATO Superviso	ry Levy (30400)				
ATO Supervis	sory Levy (30400)				
28/05/2020	ATO payments		259.00		259.00 DR
			259.00		259.00 DR
Auditor's Remu	<u>nneration (30700)</u>				
Auditor's Rem	nuneration (30700)				
28/05/2020	Cleave ACcounting		550.00		550.00 DR
			550.00		550.00 DR
ASIC Fees (308					
ASIC Fees (3	0800)				
27/08/2019	ASIC		54.00		54.00 DR
Danus siedi (2	2400\		54.00		54.00 DR
Depreciation (3					
	er (Aerfusion) (BUILDING-ACA)		226.02		200.00 55
30/06/2020	Depreciation for the period {2020}		326.83		326.83 DR
40/04/0004 10:	46.22				

General Ledger



Transaction Date	Description	Units Debit	Credit Balance
		326.83	326.83 DI
AIR CONDITION	ONER (BUILDING-AIRCON)		
30/06/2020	Depreciation for the period {2020}	920.53	920.53 DI
	<u> </u>	920.53	920.53 DI
Building Work	ss (Jefferson) (BUILDING-BWJ)		
30/06/2020	Depreciation for the period {2020}	47.18	47.18 D
		47.18	47.18 D
Building Work	ss (Jefferson Building) (BUILDING-BWJB)		
30/06/2020	Depreciation for the period {2020}	79.50	79.50 D
		79.50	79.50 DI
Building Work	ss (Jefferson Building) (BUILDING-BWJB1)		
30/06/2020	Depreciation for the period {2020}	125.00	125.00 DI
		125.00	125.00 D
Building Work	ss (Jefferson Building) (BUILDING-BWJB2)		
30/06/2020	Depreciation for the period {2020}	125.00	125.00 D
		125.00	125.00 D
Cabinet (Arca	adian Cabinetworks) (BUILDING-CAC)		
30/06/2020	Depreciation for the period {2020}	132.84	132.84 D
		132.84	132.84 D
Curtains (Curt	tain Wonderland) (BUILDING-CCW)		
30/06/2020	Depreciation for the period (2020)	27.59	27.59 D
00/00/2020		27.59	27.59 Di
Desks (Kitche	ens By Kathie) (BUILDING-DKBK)		
30/06/2020	Depreciation for the period (2020)	634.17	634.17 D
00/00/2020		634.17	634.17 D
Data Sockets	Etc (System Require) (BUILDING-DSESR)		
30/06/2020	Depreciation for the period {2020}	275.29	275.29 D
30/00/2020	——————————————————————————————————————	275.29	275.29 DI
Hot Water Sy	stem (BUILDING-HWS)	2.0.20	
30/06/2020	Depreciation for the period {2020}	163.78	163.78 D
30/00/2020	Depreciation for the period (2020)	163.78	163.78 D
Decitation on ADLU		103.70	103.70 DI
	ILDINGSATCOST)	0.040.00	0.040.00 PJ
30/06/2020	Depreciation per QS Report	6,012.00 6,012.00	6,012.00 D
		6,012.00	6,012.00 Di
_	enses (37500)		
·	vestment Custodial Wrap (KELCAMMCQ)		
03/07/2019	Admin Fees	54.05	54.05 DI
03/07/2019	Adviser Fee	168.10	222.15 D
05/08/2019	Admin Fee	243.79	465.94 D
05/08/2019	Adviser Fee	247.35	713.29 D
04/09/2019	Admin Fee	204.75	918.04 D
04/09/2019	Adviser fee	242.33	1,160.37 D
03/10/2019	Admin fee	104.12	1,264.49 DI
03/10/2019	Adviser fee	230.65	1,495.14 DF

General Ledger

As at 30 June 2020



Transaction Date	Description	Units	Debit	Credit	Balance \$
05/11/2019	Admin Fee		105.88		1,601.02 DR
05/11/2019	Adviser fee		236.06		1,837.08 DR
04/12/2019	Admin fee		105.30		1,942.38 DR
04/12/2019	Adviser fee		236.48		2,178.86 DR
06/01/2020	Admin fee		110.39		2,289.25 DR
06/01/2020	Adviser fee		248.45		2,537.70 DR
05/02/2020	Admin fee		113.44		2,651.14 DR
05/02/2020	Adviser fee		259.17		2,910.31 DR
04/03/2020	Admin fee		107.13		3,017.44 DR
04/03/2020	Adviser fee		252.72		3,270.16 DR
03/04/2020	Admin Fee		98.36		3,368.52 DR
03/04/2020	Advisor fee		235.01		3,603.53 DR
05/05/2020	Admin fee		97.52		3,701.05 DR
05/05/2020	Adviser		233.85		3,934.90 DR
03/06/2020	Admin fee		101.47		4,036.37 DR
03/06/2020	Adviser fee		255.64		4,292.01 DR
			4,292.01		4,292.01 DR
Income Tax Ex					
	<u>xpense (48500)</u>				
30/06/2020	Create Entries - Franking Credits Adjustment - 30/06/2020			519.96	519.96 CR
30/06/2020	Create Entries - Foreign Credits Adjustment - 30/06/2020			329.71	849.67 CR
30/06/2020	Create Entries - Income Tax Expense - 30/06/2020		17,779.35		16,929.68 DR
			17,779.35	849.67	16,929.68 DR
	ocation Account (49000)				
Profit/Loss Al	location Account (49000)				
25/07/2019	System Member Journals		1,770.83		1,770.83 DR
30/08/2019	System Member Journals		1,770.83		3,541.66 DR
25/09/2019	System Member Journals		1,770.83		5,312.49 DR
25/10/2019	System Member Journals		1,770.83		7,083.32 DR
20/11/2019	System Member Journals		1,770.83		8,854.15 DR
24/12/2019	System Member Journals		1,770.83		10,624.98 DR
20/01/2020	System Member Journals		1,770.83		12,395.81 DR
20/02/2020	System Member Journals		1,770.83		14,166.64 DR
19/03/2020	System Member Journals		1,770.83		15,937.47 DR
08/04/2020	System Member Journals		1,770.83		17,708.30 DR
22/04/2020	System Member Journals		1,770.83		19,479.13 DR
18/06/2020	System Member Journals		3,541.66		23,020.79 DR
30/06/2020	Annual Tax Statement - Macquarie Wrap				23,020.79 DR
30/06/2020	Create Entries - Profit/Loss Allocation - 30/06/2020		150,806.29		173,827.08 DR
30/06/2020	Create Entries - Income Tax Expense Allocation - 30/06/2020			13,716.85	160,110.23 DR
			173,827.08	13,716.85	160,110.23 DR

Opening Balance (50010)

(Opening Balance) CAMERON, KELLY - Accumulation (CAMKEL00002A)

General Ledger



Balance	Credit	Debit	Units	Description	Transaction Date
1,605,143.27 C				Opening Balance	01/07/2019
1,737,386.67 C	132,243.40			Close Period Journal	01/07/2019
1,737,386.67 C	132,243.40				
			RE00002A)	ance) TULL, BRETT - Accumulation (TULBF	(Opening Bala
0.01 C				Opening Balance	01/07/2019
0.01 C					
				<u>52420)</u>	Contributions (5
			KEL00002A)	s) CAMERON, KELLY - Accumulation (CAM	(Contributions
24,999.96 C				Opening Balance	01/07/2019
0.00 DI		24,999.96		Close Period Journal	01/07/2019
2,083.33 C	2,083.33			System Member Journals	25/07/2019
4,166.66 C	2,083.33			System Member Journals	30/08/2019
6,249.99 Cl	2,083.33			System Member Journals	25/09/2019
8,333.32 Cl	2,083.33			System Member Journals	25/10/2019
10,416.65 C	2,083.33			System Member Journals	20/11/2019
12,499.98 C	2,083.33			System Member Journals	24/12/2019
14,583.31 C	2,083.33			System Member Journals	20/01/2020
16,666.64 C	2,083.33			System Member Journals	20/02/2020
18,749.97 C	2,083.33			System Member Journals	19/03/2020
20,833.30 C	2,083.33			System Member Journals	08/04/2020
22,916.63 C	2,083.33			System Member Journals	22/04/2020
27,083.29 C	4,166.66			System Member Journals	18/06/2020
27,083.29 C	27,083.29	24,999.96			
				(<u>Loss) (53100)</u>	Share of Profit/(
				fit/(Loss)) CAMERON, KELLY - Accumulation	(Share of Prof
			n (CAMKEL00002A)		
123,874.84 C			n (CAMKEL00002A)	Opening Balance	01/07/2019
123,874.84 C		123,874.84	n (CAMKEL00002A)	, , ,	01/07/2019 01/07/2019
	150,806.29	123,874.84	n (CAMKEL00002A)	Opening Balance Close Period Journal Create Entries - Profit/Loss Allocation -	
0.00 D	150,806.29 150,806.29	123,874.84 123,874.84	n (CAMKEL00002A)	Opening Balance Close Period Journal	01/07/2019
0.00 Di		·	n (CAMKEL00002A)	Opening Balance Close Period Journal Create Entries - Profit/Loss Allocation - 30/06/2020	01/07/2019
0.00 Di		·		Opening Balance Close Period Journal Create Entries - Profit/Loss Allocation - 30/06/2020	01/07/2019 30/06/2020 ncome Tax (53:
0.00 Di		·		Opening Balance Close Period Journal Create Entries - Profit/Loss Allocation - 30/06/2020	01/07/2019 30/06/2020 ncome Tax (53:
0.00 Di 150,806.29 Ci 150,806.29 Ci		·		Opening Balance Close Period Journal Create Entries - Profit/Loss Allocation - 30/06/2020 330) CAMERON, KELLY - Accumulation (CAMK	01/07/2019 30/06/2020 ncome Tax (53: (Income Tax)
0.00 DI 150,806.29 CI 150,806.29 CI	150,806.29	·		Opening Balance Close Period Journal Create Entries - Profit/Loss Allocation - 30/06/2020 330) CAMERON, KELLY - Accumulation (CAMK Opening Balance Close Period Journal Create Entries - Income Tax Expense	01/07/2019 30/06/2020 ncome Tax (53: (Income Tax) 01/07/2019
0.00 Di 150,806.29 Ci 150,806.29 Ci 12,881.40 Di 0.00 Di	150,806.29	123,874.84		Opening Balance Close Period Journal Create Entries - Profit/Loss Allocation - 30/06/2020 330) CAMERON, KELLY - Accumulation (CAMK Opening Balance Close Period Journal	01/07/2019 30/06/2020 ncome Tax (533 (Income Tax) 01/07/2019 01/07/2019
0.00 DI 150,806.29 CI 150,806.29 CI 12,881.40 DI 0.00 DI 13,716.85 DI	150,806.29 12,881.40	123,874.84 13,716.85		Opening Balance Close Period Journal Create Entries - Profit/Loss Allocation - 30/06/2020 330) CAMERON, KELLY - Accumulation (CAMK Opening Balance Close Period Journal Create Entries - Income Tax Expense Allocation - 30/06/2020	01/07/2019 30/06/2020 ncome Tax (533 (Income Tax) 01/07/2019 01/07/2019
0.00 DI 150,806.29 CI 150,806.29 CI 12,881.40 DI 0.00 DI 13,716.85 DI	150,806.29 12,881.40	123,874.84 13,716.85	EL00002A)	Opening Balance Close Period Journal Create Entries - Profit/Loss Allocation - 30/06/2020 330) CAMERON, KELLY - Accumulation (CAMK Opening Balance Close Period Journal Create Entries - Income Tax Expense Allocation - 30/06/2020	01/07/2019 30/06/2020 ncome Tax (533 (Income Tax) 01/07/2019 01/07/2019 30/06/2020
0.00 DI 150,806.29 CI 150,806.29 CI 12,881.40 DI 0.00 DI 13,716.85 DI	150,806.29 12,881.40	123,874.84 13,716.85	EL00002A)	Opening Balance Close Period Journal Create Entries - Profit/Loss Allocation - 30/06/2020 330) CAMERON, KELLY - Accumulation (CAMK Opening Balance Close Period Journal Create Entries - Income Tax Expense Allocation - 30/06/2020	01/07/2019 30/06/2020 ncome Tax (533 (Income Tax) 01/07/2019 01/07/2019 30/06/2020
0.00 Di 150,806.29 Ci 150,806.29 Ci 12,881.40 Di 0.00 Di 13,716.85 Di	150,806.29 12,881.40	123,874.84 13,716.85	EL00002A)	Opening Balance Close Period Journal Create Entries - Profit/Loss Allocation - 30/06/2020 330) CAMERON, KELLY - Accumulation (CAMK Opening Balance Close Period Journal Create Entries - Income Tax Expense Allocation - 30/06/2020 Fax (53800) Tax) CAMERON, KELLY - Accumulation (Camero)	01/07/2019 30/06/2020 ncome Tax (53: (Income Tax) 01/07/2019 01/07/2019 30/06/2020 Contributions T
0.00 Di 150,806.29 Ci 150,806.29 Ci 12,881.40 Di 0.00 Di 13,716.85 Di 3,750.00 Di	150,806.29 12,881.40 12,881.40	123,874.84 13,716.85	EL00002A)	Opening Balance Close Period Journal Create Entries - Profit/Loss Allocation - 30/06/2020 330) CAMERON, KELLY - Accumulation (CAMK Opening Balance Close Period Journal Create Entries - Income Tax Expense Allocation - 30/06/2020 Tax (53800) Tax CAMERON, KELLY - Accumulation (Companing Balance) Copening Balance	01/07/2019 30/06/2020 ncome Tax (53: (Income Tax) 01/07/2019 01/07/2019 30/06/2020 Contributions T (Contributions 01/07/2019
0.00 Di 150,806.29 Ci 150,806.29 Ci 12,881.40 Di 0.00 Di 13,716.85 Di 3,750.00 Di 0.00 Di	150,806.29 12,881.40 12,881.40	123,874.84 13,716.85 13,716.85	EL00002A)	Opening Balance Close Period Journal Create Entries - Profit/Loss Allocation - 30/06/2020 330) CAMERON, KELLY - Accumulation (CAMK Opening Balance Close Period Journal Create Entries - Income Tax Expense Allocation - 30/06/2020 5ax (53800) 5 Tax) CAMERON, KELLY - Accumulation (Companing Balance Close Period Journal	01/07/2019 30/06/2020 ncome Tax (533) (Income Tax) 01/07/2019 30/06/2020 Contributions T (Contributions 01/07/2019 01/07/2019
0.00 Di 150,806.29 Ci 150,806.29 Ci 12,881.40 Di 0.00 Di 13,716.85 Di 3,750.00 Di 0.00 Di 312.50 Di	150,806.29 12,881.40 12,881.40	123,874.84 13,716.85 13,716.85	EL00002A)	Opening Balance Close Period Journal Create Entries - Profit/Loss Allocation - 30/06/2020 330) CAMERON, KELLY - Accumulation (CAMK Opening Balance Close Period Journal Create Entries - Income Tax Expense Allocation - 30/06/2020 Fax (53800) Tax) CAMERON, KELLY - Accumulation (Compening Balance Close Period Journal System Member Journals	01/07/2019 30/06/2020 ncome Tax (53: (Income Tax) 01/07/2019 01/07/2019 30/06/2020 Contributions T (Contributions 01/07/2019 01/07/2019 25/07/2019
0.00 Di 150,806.29 Ci 150,806.29 Ci 12,881.40 Di 0.00 Di 13,716.85 Di 3,750.00 Di 0.00 Di 312.50 Di 625.00 Di	150,806.29 12,881.40 12,881.40	123,874.84 13,716.85 13,716.85 312.50 312.50	EL00002A)	Opening Balance Close Period Journal Create Entries - Profit/Loss Allocation - 30/06/2020 330) CAMERON, KELLY - Accumulation (CAMK Opening Balance Close Period Journal Create Entries - Income Tax Expense Allocation - 30/06/2020 (ax (53800) (Cax (53800)) (Cax (53800) (Cax (53800)) (Cax (53800) (Cax (53800)) (Cax (53800)) (Cax (53800) (Cax (53800))	01/07/2019 30/06/2020 ncome Tax (533 (Income Tax) 01/07/2019 01/07/2019 30/06/2020 Contributions T (Contributions 01/07/2019 01/07/2019 25/07/2019 30/08/2019

General Ledger



Transaction Date	Description	Units	Debit	Credit	Balance \$
24/12/2019	System Member Journals		312.50		1,875.00 DR
20/01/2020	System Member Journals		312.50		2,187.50 DR
20/02/2020	System Member Journals		312.50		2,500.00 DR
19/03/2020	System Member Journals		312.50		2,812.50 DR
08/04/2020	System Member Journals		312.50		3,125.00 DR
22/04/2020	System Member Journals		312.50		3,437.50 DR
18/06/2020	System Member Journals		625.00		4,062.50 DR
			4,062.50	3,750.00	4,062.50 DR
Internal Transfe	rs In (56100)				
(Internal Trans	sfers In) CAMERON, KELLY - Accumulation (CAM	(EL00002A)			
01/07/2019	Opening Balance	<i>,</i>			0.01 CR
0.7,0.7,=0.70					0.01 CR
Internal Transfe					
	sfers Out) TULL, BRETT - Accumulation (TULBRE)	000024)			
01/07/2019	, ,	<u> </u>			0.01 DR
01/07/2019	Opening Balance				0.01 DR
Bank Accounts					0.01 DK
	nk Act #3969 (MBL961003969)				420 052 CC DD
01/07/2019	Opening Balance		0.00		130,053.66 DR
02/07/2019	Rebate of adviser commission		8.08		130,061.74 DR
02/07/2019	Aristocrat div		33.00	54.05	130,094.74 DR
03/07/2019	Admin Fees			54.05	130,040.69 DR
03/07/2019	Adviser Fee			168.10	129,872.59 DR
05/07/2019	Admin Fee Rebate		0.63		129,873.22 DR
11/07/2019	Interest		797.58		130,670.80 DR
11/07/2019	Interest		273.40		130,944.20 DR
11/07/2019	IVV payment July 19		90.89		131,035.09 DR
12/07/2019	Distribution Macquare Income Opportunites Fund		149.43		131,184.52 DR
15/07/2019	Distribution T Rowe Price Global Equity Fund		2,254.79		133,439.31 DR
16/07/2019	Distribution Lazard Global Small Cap Fund		334.95		133,774.26 DR
16/07/2019	Distribution MFS Global Equity Trust		2,967.50		136,741.76 DR
18/07/2019	Distribution Bentham Wholesale Global Income Fund		25.54		136,767.30 DR
18/07/2019	Distribution Kapstream Absolute Return Income Fund		37.94		136,805.24 DR
19/07/2019	Distribution Legg Mason		31.41		136,836.65 DR
22/07/2019	Buy Alibaba Group			19,782.32	117,054.33 DR
22/07/2019	Buy Service Now			19,852.19	97,202.14 DR
22/07/2019	Buy Visa Inc			19,858.06	77,344.08 DR
25/07/2019	SuperChoice		2,083.33		79,427.41 DR
31/07/2019	Interest		48.85		79,476.26 DR
02/08/2019	Rebate of adviser commission		24.42		79,500.68 DR
02/08/2019	James Hardie Div		92.16		79,592.84 DR
05/08/2019	Admin Fee			243.79	79,349.05 DR
05/08/2019	Adviser Fee			247.35	79,101.70 DR
09/08/2019	Distribution Bentham Wholesale		22.33		79,124.03 DR

General Ledger



Transaction Date	Description	Units Debit	Credit	Balance
09/08/2019	Distribution Legg Mason	16.28		79,140.31 D
09/08/2019	Buy Microsoft		20,087.51	59,052.80 ₺
14/08/2019	Distribution Macquarie Income Opportunities	15.83		59,068.63 D
23/08/2019	Buy Amazon		21,458.91	37,609.72 D
26/08/2019	BPAY To ATO		11,917.00	25,692.72
27/08/2019	Cleave Accounting		143.00	25,549.72
27/08/2019	ASIC		54.00	25,495.72 [
29/08/2019	Magellan	44.76		25,540.48 [
29/08/2019	Magellan	104.52		25,645.00 [
29/08/2019	Buy Magellan		15,000.00	10,645.00 [
30/08/2019	Interest	23.12		10,668.12
30/08/2019	GUD Holdings	89.59		10,757.71
30/08/2019	SuperChoice	2,083.33		12,841.04 E
03/09/2019	Rebate of Adviser Commission	11.55		12,852.59
04/09/2019	Admin Fee		204.75	12,647.84
04/09/2019	Adviser fee		242.33	12,405.51
05/09/2019	Dividend Visa	20.38		12,425.89 [
10/09/2019	Distribution	23.27		12,449.16 [
11/09/2019	Distribution	22.31		12,471.47
12/09/2019	Distribution	15.83		12,487.30 [
16/09/2019	Distribution - Microsoft	47.25		12,534.55 [
16/09/2019	SIQ Itm Div	70.31		12,604.86 [
25/09/2019	BHP Div	171.69		12,776.55 I
25/09/2019	SuperChoice	2,083.33		14,859.88 [
30/09/2019	Interest	2.73		14,862.61 I
30/09/2019	OML Div	26.00		14,888.61 I
02/10/2019	Rebate of adviser commission	2.67		14,891.28 [
03/10/2019	SEK Div	51.04		14,942.32 [
03/10/2019	Cleanaway div	54.00		14,996.32
03/10/2019	Admin fee		104.12	14,892.20 [
03/10/2019	Adviser fee		230.65	14,661.55 I
04/10/2019	WTC div	11.10	200.00	14,672.65 I
08/10/2019	Amcor div	54.06		14,726.71
10/10/2019	Admin fee rebate	0.64		14,727.35
10/10/2019	Brambles div	60.03		14,787.38 [
11/10/2019	Bentham	22.22		14,809.60
11/10/2019	Legg Mason	24.50		14,834.10
11/10/2019	Kapstream	38.52		14,872.62
11/10/2019	RWC Div	46.90		
				14,919.52
11/10/2019	CSL	40.73		14,960.25
14/10/2019	distribution macquarie income opportunities	15.83		14,976.08 [
14/10/2019	IVV	72.67		15,048.75
21/10/2019	ORA div	80.47		15,129.22
22/10/2019	brambles	120.06		15,249.28
25/10/2019	Superchoice	2,083.33		17,332.61 [
31/10/2019	Interest	0.30		17,332.91

General Ledger



Credit	Debit	Units	Description	Transaction Date
	3.28		Rebated commission	04/11/2019
105.88			Admin Fee	05/11/2019
236.06			Adviser fee	05/11/2019
	22.22		dist bentham	11/11/2019
	15.83		Macquarie income opp	12/11/2019
	14.77		Legg mason	12/11/2019
	24.75		NST div	20/11/2019
	2,083.33		SuperChoice	20/11/2019
3,834.00			ATO payments	25/11/2019
	3,311.94			25/11/2019
	2,206.71		Sell Ooh media	28/11/2019
14,995.75			Buy MCP	28/11/2019
	3.31		Rebate of advisor commission	03/12/2019
105.30			Admin fee	04/12/2019
236.48			Adviser fee	04/12/2019
	23.94		Dividend	05/12/2019
	59.98		MXT dist	09/12/2019
	9.98		legg mason	10/12/2019
	22.14		Dist Bentham	10/12/2019
	15.83		Dist Macquarie	12/12/2019
	52.36		div microsoft	16/12/2019
	3.12		admin fee rebate	17/12/2019
	0.64		admin fee rebate	17/12/2019
	50.94		Amcor div	17/12/2019
				17/12/2019
			Admin fee rebate	18/12/2019
				20/12/2019
				24/12/2019
			'	03/01/2020
110.39				06/01/2020
				06/01/2020
	100.15			08/01/2020
				09/01/2020
				14/01/2020
5.000.00				14/01/2020
0,000.00	39 61			15/01/2020
			·	16/01/2020
				20/01/2020
				20/01/2020
				22/01/2020
				04/02/2020
				04/02/2020
113 //	- ,∪∂∪.∪∪			05/02/2020
				05/02/2020
209.17	76 04			
				10/02/2020
	22.32 18.25		Dist Legg Mason	11/02/2020 12/02/2020
	236.06 3,834.00 14,995.75 105.30	105.88 236.06 22.22 15.83 14.77 24.75 2,083.33 3,834.00 3,311.94 2,206.71 14,995.75 3.31 105.30 236.48 23.94 59.98 9.98 22.14 15.83 52.36 3.12 0.64 50.94 51.00 3.15 36.30 2,083.33 1.33 110.39 248.45 100.15 57.79 22.19 5,000.00 39.61 225.00 15.83 2,083.33 18.11 1.23 4,595.00	105.88 236.06 22.22 15.83 14.77 24.75 2,083.33 3,834.00 3,311.94 2,206.71 14,995.75 3.31 105.30 236.48 23.94 59.98 9.98 22.14 15.83 52.36 3.12 0.64 50.94 51.00 3.15 36.30 2,083.33 1.33 110.39 248.45 100.15 57.79 22.19 5,000.00 39.61 225.00 15.83 2,083.33 18.11 1.23 4,595.00 113.44 259.17	Adviser fee 236.06 Idst bentham 22.22 Macquarie income opp 15.83 Legg mason 14.77 NST div 24.75 SuperChoice 2,083.33 ATO payments 3,311.94 Buy MCP 14,995.75 Rebate of advisor commission 3,31 Admin fee 208.33 Adviser fee 236.48 Dividend 23.94 MXT dist 59.98 legg mason 9.98 logg mason 9.98 logg mason 9.98 logs Macquarie 15.83 div microsoft 52.36 admin fee rebate 0.64 Amoor div 50.94 Aristocrat div 51.00 Admin fee rebate 0.64 Admin fee rebate 0.64 Amoor div 50.94 Aristocrat div 51.00 Admin fee rebate 0.64 Amoor div 50.94 Aristocrat div 50.00

General Ledger



Transaction Date	Description	Units Debit	Credit	Balance
14/02/2020	Dist Macquarie	19.79		9,483.58 DF
19/02/2020	ATO payments		3,834.00	5,649.58 DF
20/02/2020	Superchoice	2,083.33		7,732.91 DF
27/02/2020	Magellan	124.49		7,857.40 DF
03/03/2020	Rebate adviser commission	1.64		7,859.04 DF
04/03/2020	Admin fee		107.13	7,751.91 DF
04/03/2020	Adviser fee		252.72	7,499.19 DF
05/03/2020	Visa	25.01		7,524.20 DF
09/03/2020	MCP Master	62.18		7,586.38 DF
10/03/2020	Distribution legg mason	24.18		7,610.56 DF
12/03/2020	Dist Bentham Wholesale	22.27		7,632.83 DF
13/03/2020	Dist Macquarie	11.87		7,644.70 DF
16/03/2020	Miscosoft div	55.80		7,700.50 DF
16/03/2020	SIQ Fnl div	70.31		7,770.81 DF
19/03/2020	SuperChoice	2,083.33		9,854.14 DF
24/03/2020	Amcor	52.16		9,906.30 DF
24/03/2020	ВНР	150.10		10,056.40 DF
02/04/2020	Rebated fees	1.83		10,058.23 DF
03/04/2020	WTC div	9.67		10,067.90 DF
03/04/2020	Cleanaway div	56.84		10,124.74 DI
03/04/2020	Admin Fee		98.36	10,026.38 DI
03/04/2020	Advisor fee		235.01	9,791.37 DI
08/04/2020	SuperChoice	2,083.33		11,874.70 DI
09/04/2020	Ora div	80.47		11,955.17 DI
09/04/2020	Brambles	55.39		12,010.56 DI
09/04/2020	CSL	41.20		12,051.76 DI
09/04/2020	MCP master	62.91		12,114.67 DF
14/04/2020	ATO payments		3,834.00	8,280.67 DF
15/04/2020	Bentham wholesale	25.33		8,306.00 DF
15/04/2020	IVV	87.91		8,393.91 DF
16/04/2020	Kapstream	39.29		8,433.20 DF
17/04/2020	Legg mason	39.06		8,472.26 DF
20/04/2020	Macquarie income opp	3.96		8,476.22 DF
22/04/2020	SuperChoice	2,083.33		10,559.55 DF
04/05/2020	Rebated fees	2.08		10,561.63 DF
05/05/2020	Admin fee		97.52	10,464.11 DI
05/05/2020	Adviser		233.85	10,230.26 DI
08/05/2020	MCP Master	65.10		10,295.36 DI
11/05/2020	bentham	22.89		10,318.25 DF
13/05/2020	Legg mason	38.43		10,356.68 DI
13/05/2020	Macquare income opp	7.92		10,364.60 DF
28/05/2020	Cleave ACcounting		3,960.00	6,404.60 DF
28/05/2020	ATO payments		805.63	5,598.97 DI
02/06/2020	Rebated fees	2.07		5,601.04 DI
03/06/2020	Admin fee		101.47	5,499.57 DI
03/06/2020	Adviser fee		255.64	5,243.93 DF
04/06/2020	Dividend visa	24.12		5,268.05 DF

General Ledger



Transaction Date	Description	Units	Debit	Credit	Balance \$
09/06/2020	MCP master		57.79		5,325.84 DR
15/06/2020	Bentham		23.42		5,349.26 DR
15/06/2020	Legg mason		22.53		5,371.79 DR
15/06/2020	Macquare income opp		15.83		5,387.62 DR
15/06/2020	Microsoft		51.99		5,439.61 DR
16/06/2020	Sell orora		3,243.56		8,683.17 DR
16/06/2020	Buy amcor			3,253.46	5,429.71 DR
17/06/2020	Amcor div		53.99		5,483.70 DR
18/06/2020	SuperChoie		4,166.66		9,650.36 DR
19/06/2020	rebate		3.18		9,653.54 DR
22/06/2020	rebate		3.34		9,656.88 DR
26/06/2020	Rent 54A Hynes		60,500.00		70,156.88 DR
29/06/2020	cBA Rent 54B Hynes		49,500.00		119,656.88 DR
			161,565.06	171,961.84	119,656.88 DR
Distributions Re	eceivable (61800)				
Macquarie Inv	vestment Custodial Wrap (KELCAMMCQ)				
01/07/2019	Opening Balance				5,892.45 DR
11/07/2019	IVV payment July 19			90.89	5,801.56 DR
12/07/2019	Distribution Macquare Income Opportunites Fund			149.43	5,652.13 DR
15/07/2019	Distribution T Rowe Price Global Equity Fund			2,254.79	3,397.34 DR
16/07/2019	Distribution MFS Global Equity Trust			2,967.50	429.84 DR
16/07/2019	Distribution Lazard Global Small Cap Fund			334.95	94.89 DR
18/07/2019 18/07/2019	Distribution Bentham Wholesale Global Income Fund Distribution Kapstream Absolute Return			25.54 37.94	69.35 DR 31.41 DR
18/07/2019	Income Fund			37.94	31.41 DK
19/07/2019	Distribution Legg Mason			31.41	0.00 DR
30/06/2020	30 June Distributions Receivable		6,940.14		6,940.14 DR
			6,940.14	5,892.45	6,940.14 DR
Preliminary Exp	<u>penses (67000)</u>				
Preliminary Ex	xpenses (67000)				
01/07/2019	Opening Balance				1,772.73 DR
					1,772.73 DR
Plant and Equip	oment (at written down value) - Unitised (76550)				
Air Conditione	er (Aerfusion) (BUILDING-ACA)				
01/07/2019	Opening Balance	1.00			1,307.30 DR
30/06/2020	Depreciation for the period {2020}			326.83	980.47 DR
		1.00		326.83	980.47 DR
AIR CONDITI	ONER (BUILDING-AIRCON)				
01/07/2019	Opening Balance	1.00			4,602.65 DR
30/06/2020	Depreciation for the period {2020}			920.53	3,682.12 DR
		1.00		920.53	3,682.12 DR
Building Work	ss (Jefferson) (BUILDING-BWJ)				
01/07/2019	Opening Balance	1.00			1,684.94 DR
30/06/2020	Depreciation for the period {2020}			47.18	1,637.76 DR
13/01/2021 10:	46:33				

General Ledger

As at 30 June 2020



Transaction Date	Description	Units	Debit	Credit	Balance
		1.00		47.18	1,637.76 DI
Building Work	s (Jefferson Building) (BUILDING-BWJB)				
01/07/2019	Opening Balance	1.00			2,837.00 DF
30/06/2020	Depreciation for the period {2020}			79.50	2,757.50 DF
		1.00		79.50	2,757.50 DI
Building Work	s (Jefferson Building) (BUILDING-BWJB1)				
01/07/2019	Opening Balance	1.00			4,460.00 DF
30/06/2020	Depreciation for the period {2020}			125.00	4,335.00 DF
		1.00		125.00	4,335.00 DF
Building Work	s (Jefferson Building) (BUILDING-BWJB2)				
01/07/2019	Opening Balance	1.00			4,460.00 DF
30/06/2020	Depreciation for the period {2020}			125.00	4,335.00 DF
		1.00		125.00	4,335.00 DF
Cabinet (Arca	adian Cabinetworks) (BUILDING-CAC)				
01/07/2019	Opening Balance	1.00			664.21 DF
30/06/2020	Depreciation for the period {2020}			132.84	531.37 DF
		1.00		132.84	531.37 DF
Curtains (Curt	ain Wonderland) (BUILDING-CCW)				
01/07/2019	Opening Balance	1.00			110.37 DF
30/06/2020	Depreciation for the period {2020}			27.59	82.78 DF
		1.00		27.59	82.78 DF
Desks (Kitche	ns By Kathie) (BUILDING-DKBK)				
01/07/2019	Opening Balance	1.00			3,170.85 DF
30/06/2020	Depreciation for the period {2020}	1.00		634.17	2,536.68 DF
00,00,2020		1.00		634.17	2,536.68 DF
Data Sockets	Etc (System Require) (BUILDING-DSESR)				,,,,,,,,,
01/07/2019	Opening Balance	1.00			2,065.16 DF
30/06/2020	Depreciation for the period {2020}	1.00		275.29	1,789.87 DF
00/00/2020		1.00		275.29	1,789.87 DF
Floor Covering	Carpet (Choices) (BUILDING-FCCC)				.,
01/07/2019	Opening Balance	1.00			0.00 DF
01/01/2019	———	1.00			0.00 DF
Llot Wotor Cv	stem (BUILDING-HWS)	1.00			0.00 21
-		4.00			4 000 04 DE
01/07/2019	Opening Balance	1.00		462.70	1,228.64 DF 1,064.86 DF
30/06/2020	Depreciation for the period {2020}	1.00		163.78	
	. (5.111.51.16.16)	1.00		163.78	1,064.86 DF
	s) (BUILDING-VC)	4.00			
01/07/2019	Opening Balance	1.00			0.00 DF
		1.00			0.00 DF
	vements - At Cost (CAPIMPAC)				
01/07/2019	Opening Balance	1.00			57,227.56 DF
		1.00			57,227.56 DF

Real Estate Properties (Australian - Non Residential) (77250)

Buildings (BUILDINGSATCOST)

General Ledger



Transaction Date	Description	Units	Debit	Credit	Balance \$
01/07/2019	Opening Balance	1.00			1,250,000.00 DR
30/06/2020	Depreciation per QS Report	0.00		6,012.00	1,243,988.00 DR
30/06/2020	Revaluation - 30/06/2020 @ \$1,319,039.030000 (Net Asset Value) - 1.000000 Units on hand	1.00	75,051.03 75,051.03	6,012.00	1,319,039.03 DR
Shares in Lister	d Companies (Australian) (77600)			0,0 : =:00	
Centrex Meta	ls Limited (CXM.AX)				
01/07/2019	Opening Balance	597,615.00			65,737.65 DR
30/04/2020	Revaluation - 28/04/2020 @ \$0.030000 (System Price) - 597,615.000000 Units	,		47,809.20	17,928.45 DR
31/05/2020	on hand Revaluation - 29/05/2020 @ \$0.026000 (System Price) - 597,615.000000 Units			2,390.46	15,537.99 DR
30/06/2020	on hand Revaluation - 29/06/2020 @ \$0.028000 (System Price) - 597,615.000000 Units		1,195.23		16,733.22 DR
30/06/2020	on hand Revaluation - 30/06/2020 @ \$0.025000 (System Price) - 597,615.000000 Units			1,792.84	14,940.38 DR
	on hand	597,615.00	1,195.23	51,992.50	14,940.38 DR
Units in Listed	Unit Trusts (Australian) (78200)				
Macquarie Inv	vestment Custodial Wrap (KELCAMMCQ)				
01/07/2019	Opening Balance	1.00			212,575.04 DR
22/07/2019	Buy Alibaba Group	0.00	19,782.32		232,357.36 DR
22/07/2019	Buy Service Now	0.00	19,852.19		252,209.55 DR
22/07/2019	Buy Visa Inc	0.00	19,858.06		272,067.61 DR
09/08/2019	Buy Microsoft	0.00	20,087.51		292,155.12 DR
23/08/2019	Buy Amazon	0.00	21,458.91		313,614.03 DR
29/08/2019	Buy Magellan	0.00	15,000.00		328,614.03 DR
25/11/2019		0.00		3,311.94	325,302.09 DR
28/11/2019	Sell Ooh media	0.00		2,206.71	323,095.38 DR
28/11/2019	Buy MCP	0.00	14,995.75		338,091.13 DR
14/01/2020	Buy northern star	0.00	5,000.00		343,091.13 DR
04/02/2020	NST SPP Refund	0.00		4,595.00	338,496.13 DR
16/06/2020	Sell orora	0.00		3,243.56	335,252.57 DR
16/06/2020	Buy amcor	0.00	3,253.46		338,506.03 DR
30/06/2020	Revaluation - 30/06/2020 @ \$369,254.360000 (Net Asset Value) - 1.000000 Units on hand		30,748.33		369,254.36 DR
		1.00	170,036.53	13,357.21	369,254.36 DR
GST Payable/Re	 efundable (84000)				
GST Payable	/Refundable (84000)				
01/07/2019	Opening Balance				9,744.90 CR
26/08/2019	BPAY To ATO		9,745.00		0.10 DR
28/05/2020	Cleave ACcounting		360.00		360.10 DR
26/06/2020	Rent 54A Hynes			5,500.00	5,139.90 CR
29/06/2020	cBA Rent 54B Hynes			4,500.00	9,639.90 CR
	_		10,105.00	10,000.00	9,639.90 CR
Income Tax Pay	yable/Refundable (85000)				

General Ledger

As at 30 June 2020



Transaction Date	Description	Units	Debit	Credit	Balance \$
Income Tax P	ayable/Refundable (85000)				
01/07/2019	Opening Balance				546.63 CR
25/11/2019	ATO payments		3,834.00		3,287.37 DR
19/02/2020	ATO payments		3,834.00		7,121.37 DR
14/04/2020	ATO payments		3,834.00		10,955.37 DR
28/05/2020	ATO payments		546.63		11,502.00 DR
30/06/2020	June PAYG Instalment payable		5,327.00		16,829.00 DR
30/06/2020	Create Entries - Franking Credits Adjustment - 30/06/2020		519.96		17,348.96 DR
30/06/2020	Create Entries - Foreign Credits Adjustment - 30/06/2020		329.71		17,678.67 DR
30/06/2020	Create Entries - Income Tax Expense - 30/06/2020			17,779.35	100.68 CR
			18,225.30	17,779.35	100.68 CR
PAYG Payable (<u>(86000)</u>				
PAYG Payabl	e (86000)				
01/07/2019	Opening Balance				2,172.00 CR
26/08/2019	BPAY To ATO		2,172.00		0.00 DR
30/06/2020	June PAYG Instalment payable			5,327.00	5,327.00 CR
			2,172.00	5,327.00	5,327.00 CR

Total Debits: 872,761.09
Total Credits: 872,761.09

Investment Income Report



Investment	Total Income	Franked	Unfranked	Interest/ Other	Franking Credits	Foreign Income	Foreign Credits * 1	Assessable Income (Excl. Capital Gains) * 2	Other TFN Deductions Credits	Distributed Capital Gains	Non- Assessable Payments
Bank Accounts											
Macquarie Bank Act #3969	1,209.47			1,209.47	0.00	0.00	0.00	1,209.47		0.00	0.00
	1,209.47			1,209.47	0.00	0.00	0.00	1,209.47		0.00	0.00
Real Estate Properties (Australian	- Non Residential)										
BUILDINGSABuildings TCOST	100,000.00							100,000.00			
	100,000.00							100,000.00			
Units in Listed Unit Trusts (Austra	alian)										
KELCAMMC Macquarie Investment Custodi Q Wrap	al 10,948.08	1,204.54	414.20	1,219.89	519.96	1,687.52	329.71	5,375.82	0.00	5,872.21	549.72
	10,948.08	1,204.54	414.20	1,219.89	519.96	1,687.52	329.71	5,375.82	0.00	5,872.21	549.72
_	112,157.55	1,204.54	414.20	2,429.36	519.96	1,687.52	329.71	106,585.29	0.00	5,872.21	549.72

Total Assessable Income	110,500.11
Net Capital Gain	3,914.82
Assessable Income (Excl. Capital Gains)	106,585.29

^{* 1} Includes foreign credits from foreign capital gains.

^{* 2} Assessable Income in the SMSF Annual Return will be different as capital gains and losses from disposals of assets have not been included. For a breakdown of Distributed Capital Gains and Non-Assessable Payments refer to Distributions Reconciliation Report.

KELCAM SUPERANNUATION FUND Interest Reconciliation Report



For The Period 01 July 2019 - 30 June 2020

Date	Payment Amount	Gross Interest	TFN Withheld	Foreign Income	Foreign Credits	
Bank Accounts						
MBL961003969 Macquarie Bank Act #3969						
02/07/2019	8.08	8.08				
11/07/2019	273.40	273.40				
11/07/2019	797.58	797.58				
31/07/2019	48.85	48.85				
02/08/2019	24.42	24.42				
30/08/2019	23.12	23.12				
03/09/2019	11.55	11.55				
30/09/2019	2.73	2.73				
02/10/2019	2.67	2.67				
31/10/2019	0.30	0.30				
04/11/2019	3.28	3.28				
03/12/2019	3.31	3.31				
03/01/2020	1.33	1.33				
04/02/2020	1.23	1.23				
03/03/2020	1.64	1.64				
02/04/2020	1.83	1.83				
04/05/2020	2.08	2.08				
02/06/2020	2.07	2.07				
	1,209.47	1,209.47				

KELCAM SUPERANNUATION FUND Interest Reconciliation Report

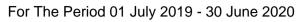


For The Period 01 July 2019 - 30 June 2020

Date	Payment Amount	Gross Interest	TFN Withheld	Foreign Income	Foreign Credits	
	1,209.47	1,209.47				
TOTAL	1,209.47	1,209.47				


Tax Return Reconciliation

	Totals	Tax Return Label
Gross Interest	1.209.47	11C



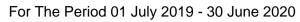


		Non	Primary Produ	ction Income (e (A) * 1 Distributed Capital Gains (B) * 2			B) * ₂		Foreign In	come* ₃	N	on-Assessa	able		
Date	Payment Received	Franked	Unfranked	Interest/ Other	Franking Credits	Discounted (After Discount)	Rate * 5	CGT Concession	Indexed	Other	Foreign Income	Foreign Credits	Tax Exempt	Tax Free	Tax Deferred / AMIT*6	Taxable Income
Units in Listed	l Unit Trusts (Aus	tralian)														
KELCAMMCQ	Macquarie Investr	ment Custodia	al Wrap													
02/07/2019	33.00						S								0.00	
02/08/2019	92.16						S								0.00	
09/08/2019	22.33						S								0.00	
09/08/2019	16.28						S								0.00	
14/08/2019	15.83						S								0.00	
29/08/2019	44.76						S								0.00	
29/08/2019	104.52						S								0.00	
30/08/2019	89.59						S								0.00	
05/09/2019	20.38						S								0.00	
10/09/2019	23.27						S								0.00	
11/09/2019	22.31						S								0.00	
12/09/2019	15.83						S								0.00	
16/09/2019	47.25						S								0.00	
16/09/2019	70.31						S								0.00	
25/09/2019	171.69						S								0.00	
30/09/2019	26.00						S								0.00	
	10:46:35															






		Nor	n Primary Produ	ction Income ((A) * ₁		Distribute	ed Capital Gains (B) * ₂		Foreign In	come* ₃		Ion-Assess	able	
Date	Payment Received	Franked	Unfranked	Interest/ Other	Franking Credits	Discounted (After Discount)	Rate * 5	CGT Concession	Indexed	Other	Foreign Income	Foreign Credits	Tax Exempt	Tax Free	Tax Deferred / AMIT 6	Taxable Income
03/10/2019	51.04						S								0.00	
03/10/2019	54.00						S								0.00	
04/10/2019	11.10						S								0.00	
08/10/2019	54.06						S								0.00	
10/10/2019	60.03						S								0.00	
11/10/2019	22.22						S								0.00	
11/10/2019	24.50						S								0.00	
11/10/2019	38.52						S								0.00	
11/10/2019	46.90						S								0.00	
11/10/2019	40.73						S								0.00	
14/10/2019	15.83						S								0.00	
14/10/2019	72.67						S								0.00	
21/10/2019	80.47						S								0.00	
22/10/2019	120.06						S								0.00	
11/11/2019	22.22						S								0.00	
12/11/2019	15.83						S								0.00	
12/11/2019	14.77						S								0.00	
20/11/2019	24.75						S								0.00	
13/01/2021	10:46:35															






		Noi	n Primary Produ	ction Income ((A) * ₁		Distribute	ed Capital Gains (B) * ₂		Foreign In	come* ₃		Ion-Assess	able	
Date	Payment Received	Franked	Unfranked	Interest/ Other	Franking Credits	Discounted (After Discount)	Rate * 5	CGT Concession	Indexed	Other	Foreign Income	Foreign Credits	Tax Exempt	Tax Free	Tax Deferred / AMIT* ₆	Taxable Income
05/12/2019	23.94						S								0.00	
09/12/2019	59.98						S								0.00	
10/12/2019	9.98						S								0.00	
10/12/2019	22.14						S								0.00	
12/12/2019	15.83						S								0.00	
16/12/2019	52.36						S								0.00	
17/12/2019	50.94						S								0.00	
17/12/2019	51.00						S								0.00	
20/12/2019	36.30						S								0.00	
08/01/2020	100.15						S								0.00	
09/01/2020	57.79						S								0.00	
14/01/2020	22.19						S								0.00	
15/01/2020	39.61						S								0.00	
16/01/2020	225.00						S								0.00	
20/01/2020	15.83						S								0.00	
22/01/2020	18.11						S								0.00	
10/02/2020	76.81						S								0.00	
11/02/2020	22.32						S								0.00	
13/01/2021	10:46:35															





		Nor	Primary Produ	Primary Production Income (A) * 1		Distributed Capital Gains (B) *2				Foreign In	come* ₃	Non-Assessable				
Date	Payment Received	Franked	Unfranked	Interest/ Other	Franking Credits	Discounted (After Discount)	Rate * 5	CGT Concession	Indexed	Other	Foreign Income	Foreign Credits	Tax Exempt	Tax Free	Tax Deferred / AMIT 6	Taxable Income
12/02/2020	18.25						S								0.00	
14/02/2020	19.79						S								0.00	
27/02/2020	124.49						S								0.00	
05/03/2020	25.01						S								0.00	
09/03/2020	62.18						S								0.00	
10/03/2020	24.18						S								0.00	
12/03/2020	22.27						S								0.00	
13/03/2020	11.87						S								0.00	
16/03/2020	55.80						S								0.00	
16/03/2020	70.31						S								0.00	
24/03/2020	52.16						S								0.00	
24/03/2020	150.10						S								0.00	
03/04/2020	9.67						S								0.00	
03/04/2020	56.84						S								0.00	
09/04/2020	80.47						S								0.00	
09/04/2020	55.39						S								0.00	
09/04/2020	41.20						S								0.00	
09/04/2020	62.91						S								0.00	





		Non Primary Production Income (A) * 1			Distribut	ed Capital Gains ((B) * ₂		Foreign In	come* ₃		lon-Assess	able			
Date	Payment Received	Franked	Unfranked	Interest/ Other	Franking Credits	Discounted (After Discount)	Rate * 5	CGT Concession	Indexed	Other	Foreign Income	Foreign Credits	Tax Exempt	Tax Free	Tax Deferred / AMIT* ₆	Taxable Income
15/04/2020	25.33						S								0.00	
15/04/2020	87.91						S								0.00	
16/04/2020	39.29						S								0.00	
17/04/2020	39.06						S								0.00	
20/04/2020	3.96						S								0.00	
08/05/2020	65.10						S								0.00	
11/05/2020	22.89						S								0.00	
13/05/2020	38.43						S								0.00	
13/05/2020	7.92						S								0.00	
04/06/2020	24.12						S								0.00	
09/06/2020	57.79						S								0.00	
15/06/2020	23.42						S								0.00	
15/06/2020	22.53						S								0.00	
15/06/2020	15.83						S								0.00	
15/06/2020	51.99						S								0.00	
17/06/2020	53.99						S								0.00	
30/06/2020	6,940.14						S								0.00	
30/06/2020	0.00	1,204.54	414.20	1,219.89	519.96	2,936.09	I	2,936.09		0.03	1,687.52	329.71			549.72	8,311.94
12/01/2021	10.40.25															

Distribution Reconciliation Report





		Non	Primary Produ	ction Income ((A) * ₁	Distributed Capital Gains (B) * 2			Foreign Income * 3		Non-Assessable				
Date	Payment Received	Franked	Unfranked	Interest/ Other	Franking Credits	Discounted (After Discount) Rate	CGT * 5 Concession	Indexed	Other	Foreign Income	Foreign Credits	Tax Exempt	Tax Free	Tax Deferred / AMIT 6	Taxable Income
	10,948.08	1,204.54	414.20	1,219.89	519.96	2,936.09	2,936.09		0.03	1,687.52	329.71			549.72	8,311.94
	Net Cash Distribution:	10,948.08													
	10,948.08	1,204.54	414.20	1,219.89	519.96	2,936.09	2,936.09		0.03	1,687.52	329.71			549.72	8,311.94
тоти	AL 10,948.08	1,204.54	414.20	1,219.89	519.96	2,936.09	2,936.09		0.03	1,687.52	329.71			549.72	8,311.94

Total Distributed Gains

Discount Rate	Discounted	Gross
Superfund 1/3	0.00	0.00
Individual 50%(I)	2,936.09	5,872.21
Total	2,936.09	5,872.21

^{* 1} Summary of Non Primary Production Income (A)

Tax Label	Franked	Unfranked	Interest/Other	Less Other Deduction	Income Before Credits * 7	Franking Credits	Total Including Credits
11M Gross trust distributions	1,204.54	414.20	1,219.89		2,838.63	519.96	3,358.59

^{* 2} Forms part of the Net Capital Gains calculation for Tax Label 11A.

Taxable Income in the SMSF Annual Return will be different due to application of Capital Losses in Net Capital Gain calculation and application of different discount method.

^{* 3} Forms part of the Foreign Credits calculation for Tax Label 11D, D1, 13C1.

^{* 4} Taxable Income is designed to match Tax Statement provided by Fund Manager.

^{*5} This is the discount rate selected for the transaction. "S" being Super Funds at 1/3 and "I" being Individual at 50%.

^{* 6} AMIT cost base net increase is reflected as negative amount i.e. negative tax deferred and AMIT cost base net decrease is reflected as positive amount i.e. positive tax deferred.

^{*7} Sum of Income Before Credits reconciles with Taxable Trust Distributions in Statement of Taxable Income.

Variance between Payment Received and Net Cash Distribution.

Investment Summary with Market Movement



Investment	t	Units	Market	Market	Average	Accounting		Unrealised	Realised
			Price	Value	Cost	Cost	Overall	Current Year	Movement
Cash/Bank	Accounts								
	Macquarie Bank Act #3969		119,656.880000	119,656.88	119,656.88	119,656.88			
				119,656.88		119,656.88			
	Equipment (at written down va	alue) - Unitised							
BUILDING- AIRCON	AIR CONDITIONER	1.00	3,682.120000	3,682.12	14,793.64	14,793.64	(11,111.52)	0.00	0.00
BUILDING- ACA	Air Conditioner (Aerfusion)	1.00	980.470000	980.47	4,479.09	4,479.09	(3,498.62)	0.00	0.00
BUILDING- BWJ	Building Works (Jefferson)	1.00	1,637.760000	1,637.76	1,887.30	1,887.30	(249.54)	0.00	0.00
BUILDING- BWJB	Building Works (Jefferson Building)	1.00	2,757.500000	2,757.50	3,180.00	3,180.00	(422.50)	0.00	0.00
BUILDING- BWJB1	Building Works (Jefferson Building)	1.00	4,335.000000	4,335.00	5,000.00	5,000.00	(665.00)	0.00	0.00
BUILDING- BWJB2	Building Works (Jefferson Building)	1.00	4,335.000000	4,335.00	5,000.00	5,000.00	(665.00)	0.00	0.00
BUILDING- CAC	Cabinet (Arcadian Cabinetworks)	1.00	531.370000	531.37	1,681.82	1,681.82	(1,150.45)	0.00	0.00
CAPIMPAC	Capital Improvements - At Cost	1.00	57,227.560000	57,227.56	57,227.56	57,227.56	0.00	0.00	0.00
BUILDING- CCW	Curtains (Curtain Wonderland)	1.00	82.780000	82.78	494.22	494.22	(411.44)	0.00	0.00
BUILDING- DSESR	Data Sockets Etc (System Require)	1.00	1,789.870000	1,789.87	3,807.27	3,807.27	(2,017.40)	0.00	0.00
BUILDING- DKBK	Desks (Kitchens By Kathie)	1.00	2,536.680000	2,536.68	8,275.45	8,275.45	(5,738.77)	0.00	0.00
BUILDING- FCCC	Floor Covering Carpet (Choices)	1.00	0.000000	0.00	6,942.72	6,942.72	(6,942.72)	0.00	0.00
BUILDING- HWS	Hot Water System	1.00	1,064.860000	1,064.86	2,363.64	2,363.64	(1,298.78)	0.00	0.00
_	Vinyl (Choices)	1.00	0.000000	0.00	122.73	122.73	(122.73)	0.00	0.00
				80,960.97		115,255.44	(34,294.47)	0.00	0.00
	e Properties (Australian - Non	•							_
BUILDINGS. TCOST	A Buildings	1.00	1,319,039.030000	1,319,039.03	929,181.80	929,181.80	389,857.23	75,051.03	0.00
Shares in I	Listed Companies (Australian)			1,319,039.03		929,181.80	389,857.23	75,051.03	0.00
CXM.AX	Listed Companies (Australian) Centrex Metals Limited) 597,615.00	0.025000	14,940.38	0.19	114,628.21	(99,687.83)	(50,797.27)	0.00

Investment Summary with Market Movement



Investment	Units	Market Price	Market Value	Average Cost	Accounting Cost	Overall	Unrealised Current Year	Realised Movement
Units in Listed Unit Trusts (Australian)			14,940.38		114,628.21	(99,687.83)	(50,797.27)	0.00
KELCAMMC Macquarie Investment Custodial Wrap Q	1.00	369,254.360000	369,254.36	317,081.68	317,081.68	52,172.68	30,748.33	0.00
			369,254.36		317,081.68	52,172.68	30,748.33	0.00
			1,903,851.62		1,595,804.01	308,047.61	55,002.09	0.00

Detailed Schedule of Fund Assets



Transaction Date	Description	Units	Amoun \$
Plant and Equi	pment (at written down value) - Unitised (76550)		
Air Conditione	(Aerfusion) (BUILDING-ACA)		
30/06/2017	Investment	1.00	4,479.09
30/06/2017	NMV		(2,155.00
30/06/2018	Depreciation for the period {2018}		(581.02
30/06/2019	Depreciation for the period {2019}		(435.77
30/06/2019	Revaluation - 30/06/2017 @ \$2,324.090000 (Exit) - 1.000000 Units on hand		1,016.79
30/06/2019	Revaluation - 30/06/2019 @ \$1,307.300000 (Exit) - 1.000000 Units on hand		(1,016.79
30/06/2020	Depreciation for the period {2020}		(326.83
	NVTD (2) W DWG A D 20 N	1.00	980.47
	ONER (BUILDING-AIRCON)		
30/06/2017	Investment	1.00	14,793.64
30/06/2017	NMV		(7,602.00
30/06/2018	Depreciation for the period {2018}		(1,438.33
30/06/2019	Depreciation for the period {2019}		(1,150.66
30/06/2019	Revaluation - 30/06/2017 @ \$7,191.640000 (Exit) - 1.000000 Units on hand		2,588.99
30/06/2019	Revaluation - 30/06/2019 @ \$4,602.650000 (Exit) - 1.000000 Units on hand		(2,588.99
30/06/2020	Depreciation for the period {2020}		(920.53
Building Works	s (Jefferson) (BUILDING-BWJ)	1.00	3,682.12
30/06/2017	Investment	1.00	1,887.30
	NMV	1.00	·
30/06/2017 30/06/2018	Depreciation for the period {2018}		(108.00 (47.18
30/06/2019	Depreciation for the period (2019)		(47.18
30/06/2019	Revaluation - 30/06/2017 @ \$1,779.300000 (Exit) - 1.000000 Units on hand		94.30
30/06/2019	Revaluation - 30/06/2019 @ \$1,684.940000 (Exit) - 1.000000 Units on hand		(94.36
30/06/2020	Depreciation for the period {2020}		(47.18
30/00/2020	Depreciation for the period (2020)	1.00	1,637.76
Building Works	s (Jefferson Building) (BUILDING-BWJB)	1.00	1,007.70
30/06/2017	Investment	1.00	3,180.00
30/06/2017	NMV	1.00	(184.00
30/06/2018	Depreciation for the period {2018}		(79.50
30/06/2019	Depreciation for the period (2019)		(79.50
30/06/2019	Revaluation - 30/06/2017 @ \$2,996.000000 (Exit) - 1.000000 Units on hand		159.00
30/06/2019	Revaluation - 30/06/2019 @ \$2,837.000000 (Exit) - 1.000000 Units on hand		(159.00
30/06/2020	Depreciation for the period {2020}		(79.50
	_	1.00	2,757.50
•	s (Jefferson Building) (BUILDING-BWJB1)		
30/06/2017	Investment	1.00	5,000.00
30/06/2017	NMV		(290.00
30/06/2018	Depreciation for the period {2018}		(125.00
30/06/2019	Depreciation for the period {2019}		(125.00
30/06/2019	Revaluation - 30/06/2017 @ \$4,710.000000 (Exit) - 1.000000 Units		250.00

Detailed Schedule of Fund Assets



Transaction Date	Description	Units	Amoun \$
	on hand		
30/06/2019	Revaluation - 30/06/2019 @ \$4,460.000000 (Exit) - 1.000000 Units on hand		(250.00
30/06/2020	Depreciation for the period {2020}		(125.00
	_	1.00	4,335.0
Building Works	s (Jefferson Building) (BUILDING-BWJB2)		
30/06/2017	Investment	1.00	5,000.0
30/06/2017	NMV		(290.00
30/06/2018	Depreciation for the period {2018}		(125.00
30/06/2019	Depreciation for the period {2019}		(125.00
30/06/2019	Revaluation - 30/06/2017 @ \$4,710.000000 (Exit) - 1.000000 Units on hand		250.0
30/06/2019	Revaluation - 30/06/2019 @ \$4,460.000000 (Exit) - 1.000000 Units on hand		(250.00
30/06/2020	Depreciation for the period {2020}		(125.00
		1.00	4,335.0
Cabinet (Arca	dian Cabinetworks) (BUILDING-CAC)		
30/06/2017	Investment	1.00	1,681.8
30/06/2017	NMV		(644.00
30/06/2018	Depreciation for the period {2018}		(207.56
30/06/2019	Depreciation for the period {2019}		(166.05
30/06/2019	Revaluation - 30/06/2017 @ \$1,037.820000 (Exit) - 1.000000 Units on hand		373.6
30/06/2019	Revaluation - 30/06/2019 @ \$664.210000 (Exit) - 1.000000 Units on hand		(373.61
30/06/2020	Depreciation for the period {2020}		(132.84
		1.00	531.3
Curtains (Curta	ain Wonderland) (BUILDING-CCW)		
30/06/2017	Investment	1.00	494.2
30/06/2017	NMV		(298.00
30/06/2018	Depreciation for the period {2018}		(49.06
30/06/2019	Depreciation for the period {2019}		(36.79
30/06/2019	Revaluation - 30/06/2017 @ \$196.220000 (Exit) - 1.000000 Units on hand		85.8
30/06/2019	Revaluation - 30/06/2019 @ \$110.370000 (Exit) - 1.000000 Units on hand		(85.85
30/06/2020	Depreciation for the period {2020}		(27.59
	_	1.00	82.7
Desks (Kitcher	ns By Kathie) (BUILDING-DKBK)		
30/06/2017	Investment	1.00	8,275.4
30/06/2017	NMV		(3,321.00
30/06/2018	Depreciation for the period {2018}		(990.89
30/06/2019	Depreciation for the period {2019}		(792.71
30/06/2019	Revaluation - 30/06/2017 @ \$4,954.450000 (Exit) - 1.000000 Units on hand		1,783.6
30/06/2019	Revaluation - 30/06/2019 @ \$3,170.850000 (Exit) - 1.000000 Units on hand		(1,783.60
30/06/2020	Depreciation for the period {2020}		(634.17
	-	1.00	2,536.6
Data Sockets I	Etc (System Require) (BUILDING-DSESR)		
30/06/2017	Investment	1.00	3,807.2
30/06/2017	NMV		(1,058.00

Detailed Schedule of Fund Assets



Transaction Date	Description	Units	Amount \$
30/06/2018	Depreciation for the period {2018}		(366.48)
30/06/2019	Depreciation for the period {2019}		(317.63)
30/06/2019	Revaluation - 30/06/2017 @ \$2,749.270000 (Exit) - 1.000000 Units on hand		684.11
30/06/2019	Revaluation - 30/06/2019 @ \$2,065.160000 (Exit) - 1.000000 Units on hand		(684.11)
30/06/2020	Depreciation for the period {2020}		(275.29)
Floor Covering	Carpet (Choices) (BUILDING-FCCC)	1.00	1,789.87
30/06/2017	Investment	1.00	6,942.72
30/06/2017	NMV	1.00	(4,033.00)
30/06/2018	Depreciation for the period {2018}		(1,735.68)
30/06/2019	Depreciation for the period {2019}		(1,735.68)
30/06/2019	Revaluation - 30/06/2017 @ \$2,909.720000 (Exit) - 1.000000 Units on hand		3,471.36
30/06/2019	Revaluation - 30/06/2019 @ \$0.000000 (Exit) - 1.000000 Units on hand		(2,909.72)
		1.00	0.00
Hot Water Sys	tem (BUILDING-HWS)		
30/06/2017	Investment	1.00	2,363.64
30/06/2017	NMV		(728.00)
30/06/2018	Depreciation for the period {2018}		(218.03)
30/06/2019	Depreciation for the period {2019}		(188.97)
30/06/2019	Revaluation - 30/06/2017 @ \$1,635.640000 (Exit) - 1.000000 Units on hand		407.00
30/06/2019	Revaluation - 30/06/2019 @ \$1,228.640000 (Exit) - 1.000000 Units on hand		(407.00)
30/06/2020	Depreciation for the period {2020}		(163.78)
		1.00	1,064.86
Vinyl (Choices	(BUILDING-VC)		
30/06/2017	Investment	1.00	122.73
30/06/2017	NMV		(69.00)
30/06/2018	Depreciation for the period {2018}		(30.68)
30/06/2019	Depreciation for the period {2019}		(30.68)
30/06/2019	Revaluation - 30/06/2017 @ \$53.730000 (Exit) - 1.000000 Units on hand		61.36
30/06/2019	Revaluation - 30/06/2019 @ \$0.000000 (Exit) - 1.000000 Units on hand		(53.73)
	_	1.00	0.00
Capital Improv	ements - At Cost (CAPIMPAC)		
30/06/2017	Investment	1.00	57,227.56 57,227.56
Real Estate Pro	perties (Australian - Non Residential) (77250)	1.00	51,221.50
30/06/2017		1.00	044 707 90
30/06/2017	Investment NMV	1.00	941,787.80 255,524.56
30/06/2017	Investment Deep per OS report		(41,787.80)
30/06/2018	Depn per QS report		(7,284.00)
30/06/2018	Revaluation - 30/06/2018 @ \$1,250,000.000000 (Exit) - 1.000000 Units on hand		101,759.44
30/06/2019	Depreciation per QS report	0.00	(6,594.00)

Detailed Schedule of Fund Assets



Date	Description	Units	Amoun \$
30/06/2019	Revaluation - 30/06/2018 @ \$1,250,000.000000 (Exit) - 1.000000 Units on		6,594.00
30/06/2020	hand Depreciation per QS Report	0.00	(6,012.00
30/06/2020	Revaluation - 30/06/2020 @ \$1,319,039.030000 (Net Asset Value) - 1.000000 Units on hand	5155	75,051.03
	d O	1.00	1,319,039.03
	d Companies (Australian) (77600)		
	s Limited (CXM.AX)		
30/06/2017	Investment	150,000.00	30,050.00
30/06/2017	Investment	187,500.00	37,500.00
30/06/2017	Investment	260,115.00	47,078.2
30/06/2017	NMV		(79,966.54
30/06/2018	Revaluation - 29/06/2018 @ \$0.100000 (System Price) - 597,615.000000 Units on hand		25,099.83
30/06/2019	Revaluation - 28/06/2019 @ \$0.110000 (System Price) - 597,615.000000 Units on hand		5,976.15
30/04/2020	Revaluation - 28/04/2020 @ \$0.030000 (System Price) - 597,615.000000 Units on hand		(47,809.20
31/05/2020	Revaluation - 29/05/2020 @ \$0.026000 (System Price) - 597,615.000000 Units on hand		(2,390.46
30/06/2020	Revaluation - 29/06/2020 @ \$0.028000 (System Price) - 597,615.000000 Units on hand		1,195.23
30/06/2020	Revaluation - 30/06/2020 @ \$0.025000 (System Price) - 597,615.000000 Units on hand	597,615.00	14,940.3
	Unit Trusts (Australian) (78200)		
Macquarie Inve	estment Custodial Wrap (KELCAMMCQ)	4.00	404.000.00
Macquarie Inve 23/10/2018	estment Custodial Wrap (KELCAMMCQ) All purchases on 23 Oct - into Macq Wrap	1.00	•
Macquarie Inve 23/10/2018 24/10/2018	estment Custodial Wrap (KELCAMMCQ) All purchases on 23 Oct - into Macq Wrap Share Purchases into Macq Wrap on 24/10/2018	0.00	95,623.36
Macquarie Invo 23/10/2018 24/10/2018 18/01/2019	estment Custodial Wrap (KELCAMMCQ) All purchases on 23 Oct - into Macq Wrap Share Purchases into Macq Wrap on 24/10/2018 macquarie	0.00 0.00	95,623.36 (2,785.28
Macquarie Invo 23/10/2018 24/10/2018 18/01/2019 18/01/2019	estment Custodial Wrap (KELCAMMCQ) All purchases on 23 Oct - into Macq Wrap Share Purchases into Macq Wrap on 24/10/2018 macquarie Buy corporate travel management in wrap	0.00 0.00 0.00	95,623.36 (2,785.28 1,357.00
Macquarie Invo 23/10/2018 24/10/2018 18/01/2019 18/01/2019 18/01/2019	All purchases on 23 Oct - into Macq Wrap Share Purchases into Macq Wrap on 24/10/2018 macquarie Buy corporate travel management in wrap Buy James hardie in wrap	0.00 0.00 0.00 0.00	95,623.36 (2,785.28 1,357.06 1,502.88
Macquarie Invo 23/10/2018 24/10/2018 18/01/2019 18/01/2019 18/01/2019 10/04/2019	estment Custodial Wrap (KELCAMMCQ) All purchases on 23 Oct - into Macq Wrap Share Purchases into Macq Wrap on 24/10/2018 macquarie Buy corporate travel management in wrap Buy James hardie in wrap Sell bingo industries in wrap	0.00 0.00 0.00 0.00 0.00	95,623.36 (2,785.28 1,357.00 1,502.88 (2,372.28
Macquarie Invo 23/10/2018 24/10/2018 18/01/2019 18/01/2019 18/01/2019 10/04/2019	All purchases on 23 Oct - into Macq Wrap Share Purchases into Macq Wrap on 24/10/2018 macquarie Buy corporate travel management in wrap Buy James hardie in wrap Sell bingo industries in wrap Sell Corporate travel management in wrap	0.00 0.00 0.00 0.00 0.00 0.00	95,623.36 (2,785.28 1,357.00 1,502.88 (2,372.28 (5,631.35
Macquarie Invo 23/10/2018 24/10/2018 18/01/2019 18/01/2019 18/01/2019 10/04/2019 10/04/2019	All purchases on 23 Oct - into Macq Wrap Share Purchases into Macq Wrap on 24/10/2018 macquarie Buy corporate travel management in wrap Buy James hardie in wrap Sell bingo industries in wrap Sell Corporate travel management in wrap Buy Wisetech in wrap	0.00 0.00 0.00 0.00 0.00 0.00	95,623.36 (2,785.28 1,357.00 1,502.88 (2,372.28 (5,631.35 6,500.00
Macquarie Invo 23/10/2018 24/10/2018 18/01/2019 18/01/2019 18/01/2019 10/04/2019 10/04/2019 10/04/2019 12/04/2019	All purchases on 23 Oct - into Macq Wrap Share Purchases into Macq Wrap on 24/10/2018 macquarie Buy corporate travel management in wrap Buy James hardie in wrap Sell bingo industries in wrap Sell Corporate travel management in wrap Buy Wisetech in wrap Buy northern star in wrap	0.00 0.00 0.00 0.00 0.00 0.00 0.00	95,623.36 (2,785.28 1,357.00 1,502.86 (2,372.28 (5,631.35 6,500.00 3,029.40
Macquarie Invo 23/10/2018 24/10/2018 18/01/2019 18/01/2019 10/04/2019 10/04/2019 10/04/2019 12/04/2019 03/06/2019	All purchases on 23 Oct - into Macq Wrap Share Purchases into Macq Wrap on 24/10/2018 macquarie Buy corporate travel management in wrap Buy James hardie in wrap Sell bingo industries in wrap Sell Corporate travel management in wrap Buy Wisetech in wrap Buy northern star in wrap Redemption Winton fund Revaluation - 30/06/2019 @ \$212,575.040000 (Exit) - 1.000000 Units on	0.00 0.00 0.00 0.00 0.00 0.00	95,623.36 (2,785.28 1,357.00 1,502.86 (2,372.28 (5,631.35 6,500.00 3,029.40 (10,073.04
Macquarie Invo 23/10/2018 24/10/2018 18/01/2019 18/01/2019 10/04/2019 10/04/2019 10/04/2019 12/04/2019 03/06/2019 30/06/2019	All purchases on 23 Oct - into Macq Wrap Share Purchases into Macq Wrap on 24/10/2018 macquarie Buy corporate travel management in wrap Buy James hardie in wrap Sell bingo industries in wrap Sell Corporate travel management in wrap Buy Wisetech in wrap Buy northern star in wrap Redemption Winton fund Revaluation - 30/06/2019 @ \$212,575.040000 (Exit) - 1.000000 Units on hand	0.00 0.00 0.00 0.00 0.00 0.00 0.00 0.0	95,623.36 (2,785.28 1,357.00 1,502.86 (2,372.28 (5,631.35 6,500.00 3,029.40 (10,073.04 21,424.36
Macquarie Invo 23/10/2018 24/10/2018 18/01/2019 18/01/2019 18/01/2019 10/04/2019 10/04/2019 12/04/2019 03/06/2019 30/06/2019	All purchases on 23 Oct - into Macq Wrap Share Purchases into Macq Wrap on 24/10/2018 macquarie Buy corporate travel management in wrap Buy James hardie in wrap Sell bingo industries in wrap Sell Corporate travel management in wrap Buy Wisetech in wrap Buy northern star in wrap Redemption Winton fund Revaluation - 30/06/2019 @ \$212,575.040000 (Exit) - 1.000000 Units on hand Buy Alibaba Group	0.00 0.00 0.00 0.00 0.00 0.00 0.00 0.00	95,623.36 (2,785.28 1,357.00 1,502.86 (2,372.28 (5,631.35 6,500.00 3,029.40 (10,073.04 21,424.38
Macquarie Invo 23/10/2018 24/10/2018 18/01/2019 18/01/2019 18/01/2019 10/04/2019 10/04/2019 12/04/2019 03/06/2019 30/06/2019 22/07/2019	All purchases on 23 Oct - into Macq Wrap Share Purchases into Macq Wrap on 24/10/2018 macquarie Buy corporate travel management in wrap Buy James hardie in wrap Sell bingo industries in wrap Sell Corporate travel management in wrap Buy Wisetech in wrap Buy northern star in wrap Redemption Winton fund Revaluation - 30/06/2019 @ \$212,575.040000 (Exit) - 1.000000 Units on hand Buy Alibaba Group Buy Service Now	0.00 0.00 0.00 0.00 0.00 0.00 0.00 0.00 0.00	95,623.36 (2,785.28 1,357.06 1,502.86 (2,372.28 (5,631.35 6,500.06 3,029.46 (10,073.04 21,424.36 19,782.36 19,852.16
Macquarie Invo 23/10/2018 24/10/2018 18/01/2019 18/01/2019 18/01/2019 10/04/2019 10/04/2019 12/04/2019 03/06/2019 30/06/2019 22/07/2019 22/07/2019	All purchases on 23 Oct - into Macq Wrap Share Purchases into Macq Wrap on 24/10/2018 macquarie Buy corporate travel management in wrap Buy James hardie in wrap Sell bingo industries in wrap Sell Corporate travel management in wrap Buy Wisetech in wrap Buy northern star in wrap Redemption Winton fund Revaluation - 30/06/2019 @ \$212,575.040000 (Exit) - 1.000000 Units on hand Buy Alibaba Group Buy Service Now Buy Visa Inc	0.00 0.00 0.00 0.00 0.00 0.00 0.00 0.00 0.00 0.00	95,623.36 (2,785.28 1,357.00 1,502.86 (2,372.28 (5,631.35 6,500.00 3,029.40 (10,073.04 21,424.36 19,782.32 19,852.19
Macquarie Invo 23/10/2018 24/10/2018 18/01/2019 18/01/2019 18/01/2019 10/04/2019 10/04/2019 10/04/2019 12/04/2019 03/06/2019 22/07/2019 22/07/2019 22/07/2019 22/07/2019 09/08/2019	All purchases on 23 Oct - into Macq Wrap Share Purchases into Macq Wrap on 24/10/2018 macquarie Buy corporate travel management in wrap Buy James hardie in wrap Sell bingo industries in wrap Sell Corporate travel management in wrap Buy Wisetech in wrap Buy northern star in wrap Redemption Winton fund Revaluation - 30/06/2019 @ \$212,575.040000 (Exit) - 1.000000 Units on hand Buy Alibaba Group Buy Service Now Buy Visa Inc Buy Microsoft	0.00 0.00 0.00 0.00 0.00 0.00 0.00 0.00 0.00 0.00 0.00 0.00	95,623.36 (2,785.28 1,357.00 1,502.86 (2,372.28 (5,631.35 6,500.00 3,029.40 (10,073.04 21,424.36 19,782.32 19,858.06 20,087.5
Macquarie Involution 10/2018 24/10/2018 18/01/2019 18/01/2019 18/01/2019 10/04/2019 10/04/2019 10/04/2019 12/04/2019 30/06/2019 30/06/2019 22/07/2019 22/07/2019 22/07/2019 09/08/2019 23/08/2019	All purchases on 23 Oct - into Macq Wrap Share Purchases into Macq Wrap on 24/10/2018 macquarie Buy corporate travel management in wrap Buy James hardie in wrap Sell bingo industries in wrap Sell Corporate travel management in wrap Buy Wisetech in wrap Buy northern star in wrap Redemption Winton fund Revaluation - 30/06/2019 @ \$212,575.040000 (Exit) - 1.000000 Units on hand Buy Alibaba Group Buy Service Now Buy Visa Inc Buy Microsoft Buy Amazon	0.00 0.00 0.00 0.00 0.00 0.00 0.00 0.0	95,623.36 (2,785.28 1,357.00 1,502.86 (2,372.28 (5,631.35 6,500.00 3,029.40 (10,073.04 21,424.39 19,782.32 19,852.19 19,858.06 20,087.5 21,458.9
Macquarie Invo 23/10/2018 24/10/2018 18/01/2019 18/01/2019 18/01/2019 10/04/2019 10/04/2019 10/04/2019 12/04/2019 03/06/2019 22/07/2019 22/07/2019 22/07/2019 22/07/2019 23/08/2019 23/08/2019	All purchases on 23 Oct - into Macq Wrap Share Purchases into Macq Wrap on 24/10/2018 macquarie Buy corporate travel management in wrap Buy James hardie in wrap Sell bingo industries in wrap Sell Corporate travel management in wrap Buy Wisetech in wrap Buy northern star in wrap Redemption Winton fund Revaluation - 30/06/2019 @ \$212,575.040000 (Exit) - 1.000000 Units on hand Buy Alibaba Group Buy Service Now Buy Visa Inc Buy Microsoft	0.00 0.00 0.00 0.00 0.00 0.00 0.00 0.0	95,623.36 (2,785.28 1,357.00 1,502.86 (2,372.28 (5,631.35 6,500.00 3,029.40 (10,073.04 21,424.33 19,782.33 19,852.19 19,858.06 20,087.57 21,458.97
Macquarie Invo 23/10/2018 24/10/2018 18/01/2019 18/01/2019 18/01/2019 10/04/2019 10/04/2019 10/04/2019 12/04/2019 03/06/2019 22/07/2019 22/07/2019 22/07/2019 22/07/2019 22/07/2019 23/08/2019 23/08/2019 29/08/2019 25/11/2019	All purchases on 23 Oct - into Macq Wrap Share Purchases into Macq Wrap on 24/10/2018 macquarie Buy corporate travel management in wrap Buy James hardie in wrap Sell bingo industries in wrap Sell Corporate travel management in wrap Buy Wisetech in wrap Buy Northern star in wrap Redemption Winton fund Revaluation - 30/06/2019 @ \$212,575.040000 (Exit) - 1.000000 Units on hand Buy Alibaba Group Buy Service Now Buy Visa Inc Buy Microsoft Buy Amazon Buy Magellan	0.00 0.00 0.00 0.00 0.00 0.00 0.00 0.0	95,623.36 (2,785.28 1,357.00 1,502.88 (2,372.28 (5,631.35 6,500.00 3,029.40 (10,073.04 21,424.38 19,782.32 19,852.18 19,858.06 20,087.5 21,458.9 15,000.00 (3,311.94
Macquarie Involution 23/10/2018 24/10/2018 18/01/2019 18/01/2019 10/04/2019 10/04/2019 10/04/2019 12/04/2019 22/07/2019 22/07/2019 22/07/2019 22/07/2019 23/08/2019 23/08/2019 25/11/2019 28/11/2019	All purchases on 23 Oct - into Macq Wrap Share Purchases into Macq Wrap on 24/10/2018 macquarie Buy corporate travel management in wrap Buy James hardie in wrap Sell bingo industries in wrap Sell Corporate travel management in wrap Buy Wisetech in wrap Buy onthern star in wrap Redemption Winton fund Revaluation - 30/06/2019 @ \$212,575.040000 (Exit) - 1.000000 Units on hand Buy Alibaba Group Buy Service Now Buy Visa Inc Buy Microsoft Buy Amazon Buy Magellan Sell Ooh media	0.00 0.00 0.00 0.00 0.00 0.00 0.00 0.0	95,623.36 (2,785.28 1,357.00 1,502.86 (2,372.28 (5,631.35 6,500.00 3,029.40 (10,073.04 21,424.36 19,782.32 19,852.19 19,858.06 20,087.5 21,458.9 15,000.00 (3,311.94 (2,206.71
Macquarie Invo 23/10/2018 24/10/2018 18/01/2019 18/01/2019 18/01/2019 10/04/2019 10/04/2019 10/04/2019 12/04/2019 03/06/2019 22/07/2019 22/07/2019 22/07/2019 22/07/2019 23/08/2019 23/08/2019 25/11/2019 28/11/2019	All purchases on 23 Oct - into Macq Wrap Share Purchases into Macq Wrap on 24/10/2018 macquarie Buy corporate travel management in wrap Buy James hardie in wrap Sell bingo industries in wrap Sell Corporate travel management in wrap Buy Wisetech in wrap Buy morthern star in wrap Buy northern star in wrap Redemption Winton fund Revaluation - 30/06/2019 @ \$212,575.040000 (Exit) - 1.000000 Units on hand Buy Alibaba Group Buy Service Now Buy Visa Inc Buy Microsoft Buy Amazon Buy Magellan Sell Ooh media Buy MCP	0.00 0.00 0.00 0.00 0.00 0.00 0.00 0.0	95,623.36 (2,785.28 1,357.00 1,502.86 (2,372.28 (5,631.35 6,500.00 3,029.40 (10,073.04 21,424.33 19,782.33 19,852.19 19,858.00 20,087.57 21,458.97 15,000.00 (3,311.94 (2,206.71 14,995.75
Macquarie Involution 23/10/2018 24/10/2018 18/01/2019 18/01/2019 10/04/2019 10/04/2019 10/04/2019 10/04/2019 22/07/2019 22/07/2019 22/07/2019 22/07/2019 22/07/2019 23/08/2019 25/11/2019 28/11/2019 28/11/2019 14/01/2020	All purchases on 23 Oct - into Macq Wrap Share Purchases into Macq Wrap on 24/10/2018 macquarie Buy corporate travel management in wrap Buy James hardie in wrap Sell bingo industries in wrap Sell Corporate travel management in wrap Buy Wisetech in wrap Buy Wisetech in wrap Buy northern star in wrap Redemption Winton fund Revaluation - 30/06/2019 @ \$212,575.040000 (Exit) - 1.000000 Units on hand Buy Alibaba Group Buy Service Now Buy Visa Inc Buy Microsoft Buy Amazon Buy Magellan Sell Ooh media Buy MCP Buy northern star	0.00 0.00 0.00 0.00 0.00 0.00 0.00 0.0	104,000.00 95,623.36 (2,785.28) 1,357.00 1,502.88 (2,372.28) (5,631.35) 6,500.00 3,029.40 (10,073.04) 21,424.35 19,782.32 19,852.19 19,858.06 20,087.51 21,458.91 15,000.00 (3,311.94) (2,206.71) 14,995.75 5,000.00
Macquarie Invo 23/10/2018 24/10/2018 18/01/2019 18/01/2019 18/01/2019 10/04/2019 10/04/2019 10/04/2019 12/04/2019 03/06/2019 22/07/2019 22/07/2019 22/07/2019 22/07/2019 23/08/2019 23/08/2019 25/11/2019 28/11/2019	All purchases on 23 Oct - into Macq Wrap Share Purchases into Macq Wrap on 24/10/2018 macquarie Buy corporate travel management in wrap Buy James hardie in wrap Sell bingo industries in wrap Sell Corporate travel management in wrap Buy Wisetech in wrap Buy morthern star in wrap Buy northern star in wrap Redemption Winton fund Revaluation - 30/06/2019 @ \$212,575.040000 (Exit) - 1.000000 Units on hand Buy Alibaba Group Buy Service Now Buy Visa Inc Buy Microsoft Buy Amazon Buy Magellan Sell Ooh media Buy MCP	0.00 0.00 0.00 0.00 0.00 0.00 0.00 0.0	95,623.36 (2,785.28 1,357.00 1,502.88 (2,372.28 (5,631.35) 6,500.00 3,029.40 (10,073.04) 21,424.35 19,782.32 19,852.19 19,858.06 20,087.51 21,458.91 15,000.00 (3,311.94) (2,206.71)
Macquarie Involution 23/10/2018 24/10/2018 18/01/2019 18/01/2019 10/04/2019 10/04/2019 10/04/2019 10/04/2019 22/07/2019 22/07/2019 22/07/2019 22/07/2019 22/07/2019 23/08/2019 25/11/2019 28/11/2019 28/11/2019 14/01/2020	All purchases on 23 Oct - into Macq Wrap Share Purchases into Macq Wrap on 24/10/2018 macquarie Buy corporate travel management in wrap Buy James hardie in wrap Sell bingo industries in wrap Sell Corporate travel management in wrap Buy Wisetech in wrap Buy Wisetech in wrap Buy northern star in wrap Redemption Winton fund Revaluation - 30/06/2019 @ \$212,575.040000 (Exit) - 1.000000 Units on hand Buy Alibaba Group Buy Service Now Buy Visa Inc Buy Microsoft Buy Amazon Buy Magellan Sell Ooh media Buy MCP Buy northern star	0.00 0.00 0.00 0.00 0.00 0.00 0.00 0.0	95,623.36 (2,785.28 1,357.00 1,502.88 (2,372.28 (5,631.35) 6,500.00 3,029.40 (10,073.04) 21,424.35 19,782.32 19,852.19 19,858.06 20,087.51 21,458.91 15,000.00 (3,311.94) (2,206.71) 14,995.75 5,000.00

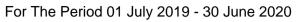
Detailed Schedule of Fund Assets



As at 30 June 2020

Transaction Date	Description	Units	Amount \$
30/06/2020	Revaluation - 30/06/2020 @ \$369,254.360000 (Net Asset Value) - 1.000000 Units on hand		30,748.33
		1.00	369,254.36

Realised Capital Gains Report





Investment	Accounting Treatment						Tax Treatment						
Purchase Contract Date	Disposal Contract Date	Units	Cost	Proceeds	Accounting Profit/(Loss)	Adjusted Cost Base	Reduced Cost Base	Indexed Cost Base	Indexed Gains	Discounted Gains (Gross)	Other Gains	Capital Loss	
Units in Liste	d Unit Trusts (Aust	ralian)											
Macquarie Wrap	Investment Custodi	al											
		0.00	0.00	0.00	0.00	0.00	0.00	0.00	0.00	5,872.18	0.03	(2,774.11)	
		0.00	0.00	0.00	0.00	0.00	0.00	0.00	0.00	5,872.18	0.03	(2,774.11)	
		0.00	0.00	0.00	0.00	0.00	0.00	0.00	0.00	5,872.18	0.03	(2,774.11)	
		0.00	0.00	0.00	0.00	0.00	0.00	0.00	0.00	5,872.18	0.03	(2,774.11)	

Unrealised Capital Gains Report

As at 30 June 2020

Investment	Units	Cost	Tax Deferred /Depreciation	CGT Cost Base	Market Value	Projected Profit /(Loss)	Taxable Profit Indexation	Taxable Profit Discounted	Taxable Profit Notional
Plant and Equipment (at written down v	/alue) - Unitised								
Air Conditioner (Aerfusion)	1.00	4,479.09	3,498.62	980.47	980.4700	0.00	0.00	0.00	0.00
AIR CONDITIONER	1.00	14,793.64	11,111.52	3,682.12	3,682.1200	0.00	0.00	0.00	0.00
Building Works (Jefferson)	1.00	1,887.30	249.54	1,637.76	1,637.7600	0.00	0.00	0.00	0.00
Building Works (Jefferson Building)	1.00	3,180.00	422.50	2,757.50	2,757.5000	0.00	0.00	0.00	0.00
Building Works (Jefferson Building)	1.00	5,000.00	665.00	4,335.00	4,335.0000	0.00	0.00	0.00	0.00
Building Works (Jefferson Building)	1.00	5,000.00	665.00	4,335.00	4,335.0000	0.00	0.00	0.00	0.00
Cabinet (Arcadian Cabinetworks)	1.00	1,681.82	1,150.45	531.37	531.3700	0.00	0.00	0.00	0.00
Curtains (Curtain Wonderland)	1.00	494.22	411.44	82.78	82.7800	0.00	0.00	0.00	0.00
Desks (Kitchens By Kathie)	1.00	8,275.45	5,738.77	2,536.68	2,536.6800	0.00	0.00	0.00	0.00
Data Sockets Etc (System	1.00	3,807.27	2,017.40	1,789.87	1,789.8700	0.00	0.00	0.00	0.00
Require) Floor Covering Carpet (Choices)	1.00	6,942.72	7,504.36	(561.64)	0.0000	561.64	0.00	374.43	0.00
Hot Water System	1.00	2,363.64	1,298.78	1,064.86	1,064.8600	0.00	0.00	0.00	0.00
Vinyl (Choices)	1.00	122.73	130.36	(7.63)	0.0000	7.63	0.00	5.09	0.00
Capital Improvements - At Cost	1.00	57,227.56	0.00	57,227.56	57,227.5600	0.00	0.00	0.00	0.00
		115,255.44	34,863.74	80,391.70	80,960.9700	569.27	0.00	379.51	0.00
Real Estate Properties (Australian - No	n Residential)								
Buildings	1.00	929,181.80	90,844.00	838,337.80	1,319,039.0300	480,701.23	0.00	320,467.49	0.00
		929,181.80	90,844.00	838,337.80	1,319,039.0300	480,701.23	0.00	320,467.49	0.00
Shares in Listed Companies (Australia	n)								
Centrex Metals Limited	597,615.00	114,628.21	0.00	114,628.21	14,940.3750	(99,687.84)	0.00	0.00	0.00

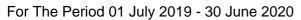
Unrealised Capital Gains Report

As at 30 June 2020



Investment	Units	Cost	Tax Deferred /Depreciation	CGT Cost Base	Market Value	Projected Profit /(Loss)	Taxable Profit Indexation	Taxable Profit Discounted	Taxable Profit Notional
Shares in Listed Companies (Australian)									
		114,628.21	0.00	114,628.21	14,940.3750	(99,687.84)	0.00	0.00	0.00
Units in Listed Unit Trusts (Australian)									
Macquarie Investment Custodial Wrap	1.00	317,081.68	549.72	316,531.96	369,254.3600	52,722.40	0.00	35,148.27	0.00
		317,081.68	549.72	316,531.96	369,254.3600	52,722.40	0.00	35,148.27	0.00
		1,476,147.13	126,257.46	1,349,889.67	1,784,194.7350	434,305.06	0.00	355,995.27	0.00

Contributions Summary Report





KELLY CAMERON

 Date of Birth:
 15/08/1975

 Age:
 44 (at year end)

 Member Code:
 CAMKEL00002A

 Total Super Balance*1 as at 30/06/2019:
 1,737,386.68

Contributions Summary Concessional Contribution	2020	2019
Employer	27,083.29	24,999.96
	27,083.29	24,999.96
Total Contributions	27,083.29	24,999.96

I, KELLY CAMERON, confirm that the amounts reported above are the total contributions deposited to the fund with respect of my member balance for the period 01/07/2019 to 30/06/2020.

KELLY CAMERON

^{*1} Total Super Balance is per individual across funds within a firm.

KELCAM SUPERANNUATION FUND Members Statement



KELLY LYNETTE CAMERON **54A HYNES STREET** FORTITUDE VALLEY, Queensland, 4006, Australia

Your Details

15/08/1975

N/A

Nominated Beneficiaries

Vested Benefits

Total Death Benefit

Date of Birth:

1,897,496.91 1,897,496.91

Age:

44

Tax File Number:

Provided

Date Joined Fund:

14/01/2004

Service Period Start Date:

19/05/1998

Date Left Fund:

Member Code:

CAMKEL00002A

Account Start Date

14/01/2004

Account Phase:

Accumulation Phase

Account Description:

Accumulation

Your Balance

Total Benefits

1,897,496.91

Preservation Components

Preserved

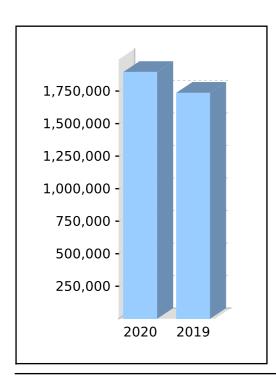
1,897,496.91

Unrestricted Non Preserved

Restricted Non Preserved

Tax Components

Tax Free 205,524.38 Taxable 1,691,972.53



Your Detailed Account Summary			
	This Year	Last Year	
Opening balance at 01/07/2019	1,737,386.67	1,605,143.27	
Increases to Member assount during the period			
Increases to Member account during the period Employer Contributions	27,083.29	24,999.96	
Personal Contributions (Concessional)	21,003.29	24,999.90	
,			
Personal Contributions (Non Concessional)			
Government Co-Contributions Other Contributions			
Proceeds of Insurance Policies			
Transfers In			
Net Earnings	150,806.29	123,874.84	
Internal Transfer In	0.01	0.01	
Decreases to Member account during the period			
Pensions Paid			
Contributions Tax	4,062.50 3,750.		
Income Tax	13,716.85	12,881.40	
No TFN Excess Contributions Tax			
Excess Contributions Tax			
Refund Excess Contributions			
Division 293 Tax			
Insurance Policy Premiums Paid			
Management Fees			
Member Expenses			
Benefits Paid/Transfers Out			
Superannuation Surcharge Tax			
Internal Transfer Out			
Closing balance at 30/06/2020	1,897,496.91	1,737,386.68	

Members Statement



KELLY LYNETTE CAMERON 54A HYNES STREET FORTITUDE VALLEY, Queensland, 4006, Australia

Your Details

Date of Birth : 15/08/1975 Age: 44

Tax File Number: Provided

Date Joined Fund: 14/01/2004

Service Period Start Date: 19/05/1998

Date Left Fund:

Member Code: Consolidated
Account Start Date 14/01/2004
Account Type: Consolidated
Account Description: Consolidated

 Vested Benefits
 1,897,496.91

 Total Death Benefit
 1,897,496.91

Nominated Beneficiaries N/A

Your Balance

Total Benefits 1,897,496.91

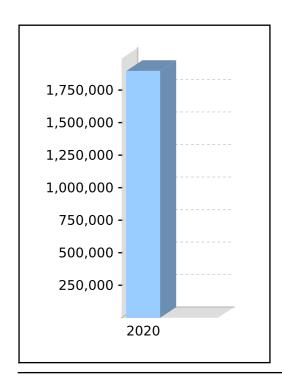
Preservation Components

Preserved 1,897,496.91

Unrestricted Non Preserved Restricted Non Preserved

Tax Components

Tax Free 205,524.38 Taxable 1,691,972.53



Your Detailed Account Summary

This Year
Opening balance at 01/07/2019 1,737,386.67

Increases to Member account during the period

Employer Contributions 27,083.29

Personal Contributions (Concessional)
Personal Contributions (Non Concessional)

Government Co-Contributions

Other Contributions

Proceeds of Insurance Policies

Transfers In

Net Earnings 150,806.29
Internal Transfer In 0.01

Decreases to Member account during the period

Pensions Paid

Contributions Tax 4,062.50 Income Tax 13,716.85

No TFN Excess Contributions Tax

Excess Contributions Tax
Refund Excess Contributions

Division 293 Tax

Insurance Policy Premiums Paid

Management Fees

Member Expenses

Benefits Paid/Transfers Out Superannuation Surcharge Tax

Internal Transfer Out

Closing balance at 30/06/2020 1,897,496.91

Members Summary Report As at 30 June 2020



		Increas	ses		Decreases						
Opening Balance	Contributions	Transfers In	Net Earnings	Insurance Proceeds	Pensions Paid	Contributions Tax	Taxes Paid	Benefits Paid/ Transfers Out	Insurance Premiums	Member Expenses	Closing Balance
KELLY LYNETT	E CAMERON (Age: 4	44)									
CAMKEL00002A	- Accumulation										
1,737,386.67	27,083.29	0.01	150,806.29			4,062.50	13,716.85				1,897,496.91
1,737,386.67	27,083.29	0.01	150,806.29			4,062.50	13,716.85				1,897,496.91
1,737,386.67	27,083.29	0.01	150,806.29			4,062.50	13,716.85				1,897,496.91

TAX AGENTS:

Minutes of a meeting of the Director(s)



held on 30 June 2020 at 54A HYNES STREET, FORTITUDE VALLEY, Queensland 4006

PRESENT:	KELLY CAMERON
MINUTES:	The Chair reported that the minutes of the previous meeting had been signed as a true record.
FINANCIAL STATEMENTS OF SUPERANNUATION FUND:	It was resolved that the financial statements would be prepared as special purpose financial statements as, in the opinion of the trustee(s), the superannuation fund is a non-reporting entity and therefore is not required to comply with all Australian Accounting Standards.
	The Chair tabled the financial statements and notes to the financial statements of the superannuation fund in respect of the year ended 30 June 2020 and it was resolved that such statements be and are hereby adopted as tabled.
TRUSTEE'S DECLARATION:	It was resolved that the trustee's declaration of the superannuation fund be signed.
ANNUAL RETURN:	Being satisfied that the fund had complied with the requirements of the Superannuation Industry (Supervision) Act 1993 (SISA) and Regulations during the year ended 30 June 2020, it was resolved that the annual return be approved, signed and lodged with the Australian Taxation Office.
TRUST DEED:	The Chair tabled advice received from the fund's legal adviser confirming that the fund's trust deed is consistent with all relevant superannuation and trust law.
INVESTMENT STRATEGY:	The allocation of the fund's assets and the fund's investment performance over this financial year were reviewed and found to be within the acceptable ranges outlined in the investment strategy. After considering the risk, rate of return and liquidity of the investments and the ability of the fund to discharge its existing liabilities, it was resolved that the investment strategy continues to reflect the purposes and circumstances of the fund and its members. Accordingly, no changes in the investment strategy were required.
INSURANCE COVER:	The trustee(s) reviewed the current life and total and permanent disability insurance coverage on offer to the members and resolved that the current insurance arrangements were appropriate for the fund.
ALLOCATION OF INCOME:	It was resolved that the income of the fund would be allocated to the members based on their average daily balance (an alternative allocation basis may be percentage of opening balance).
INVESTMENT ACQUISITIONS:	It was resolved to ratify the investment acquisitions throughout the financial year ended 30 June 2020.
INVESTMENT DISPOSALS:	It was resolved to ratify the investment disposals throughout the financial year ended 30 June 2020.
AUDITORS:	It was resolved that
	Super Audits Pty Ltd
	of
	PO Box 3376, Rundle Mall, South Australia 5000
	act as auditors of the Fund for the next financial year.

It was resolved that

Minutes of a meeting of the Director(s)



held on 30 June 2020 at 54A HYNES STREET, FORTITUDE VALLEY, Queensland 4006

Cleave Accounting Pty Ltd

act as tax agents of the Fund for the next financial year.

TRUSTEE STATUS: Each of the trustee(s) confirmed that they are qualified to act as trustee(s) of the

fund and that they are not disqualified persons as defined by s 120 of the SISA.

ACCEPTANCE OF ROLLOVERS: The trustee has ensured that any rollover made to the Fund, meets the

requirements of the Fund's deed and does not breach the superannuation laws

in relation to:

1. making rollover between Funds; and,

2. breaching the Fund or the member investment strategy.

The trustee has reviewed the rollover and received advice that the rollover is in $% \left\{ 1\right\} =\left\{ 1\right\} =$

accordance with the Trust Deed and the rules of the Fund and the

superannuation laws. As such the trustee has resolved to accept the rollover on

behalf of the member.

PAYMENT OF BENEFITS: The trustee has ensured that any payment of benefits made from the Fund,

meets the requirements of the Fund's deed and does not breach the

superannuation laws in relation to:

1. making payments to members; and,

2. breaching the Fund or the member investment strategy.

The trustee has reviewed the payment of the benefit and received advice that the transfer is in accordance with the Deed and the superannuation laws. As such the trustee has resolved to allow the payment of the benefits on behalf of

the member.

CLOSURE: All resolutions for this meeting were made in accordance with the SISA and

Regulations.

There being no further business the meeting then closed.

Signed as a true record -

.....

KELLY CAMERON

Chairperson

To the trustee of the KELCAM SUPERANNUATION FUND 54A HYNES STREET, FORTITUDE VALLEY Queensland, 4006

Dear Trustee,

The Objective and Scope of the Audit

You have requested that we audit the KELCAM SUPERANNUATION FUND (the Fund):

- 1. financial report, which comprises the statement of financial position, as at 30/06/2020 and the operating statement for the year then ended and the notes to the financial statements; and
- 2. compliance during the same period with the requirements of the Superannuation Industry (Supervision) Act 1993 (SISA) and SIS Regulations (SISR) specified in the approved form auditor's report as issued by the ATO, which are sections 17A, 35AE, 35B, 35C(2), 62, 65, 66, 67, 67A, 67B, 82-85, 103, 104, 104A,109 and 126K of the SISA and regulations 1.06(9A), 4.09, 4.09A, 5.03, 5.08, 6.17, 7.04, 8.02B, 13.12, 13.13, 13.14 and 13.18AA of the SISR.

We are pleased to confirm our acceptance and our understanding of this engagement by means of this letter. Our audit will be conducted pursuant to the SISA with the objective of our expressing an opinion on the financial report and the fund's compliance with the specified requirements of the SISA and SISR.

The Responsibilities of the Auditor

We will conduct our financial audit in accordance with Australian Auditing Standards and our compliance engagement in accordance with applicable Standards on Assurance Engagements, issued by the Auditing and Assurance Standards Board (AUASB). These standards require that we comply with relevant ethical requirements relating to audit and assurance engagements and plan and perform the audit to obtain reasonable assurance whether the financial report is free from material misstatement and that you have complied, in all material respects, with the specified requirements of the SISA and SISR.

The annual audit of the financial reports and records of the Fund must be carried out during and after the end of each year of income. In accordance with section 35C of the SISA, we are required to provide to the trustees of the Fund an auditor's report in the approved form within the prescribed time as set out in the SISR, 28 days after the trustees have provided all documents relevant to the preparation of the auditor's report.

Financial Audit

A financial audit involves performing audit procedures to obtain audit evidence about the amounts and disclosures in the financial report. The procedures selected depend on the auditor's judgement, including the assessment of the risks of material misstatement of the financial report, whether due to fraud or error. A financial audit also includes evaluating the appropriateness of the financial reporting framework, accounting policies used and the reasonableness of accounting estimates made by the trustees, as well as evaluating the overall presentation of the financial report. Due to the test nature and other inherent limitations of an audit, together with the inherent limitations of any accounting and internal control system, there is an unavoidable risk that even some material misstatements may remain undiscovered.

In making our risk assessments, we consider internal controls relevant to the fund's preparation of the financial report in order to design audit procedures that are appropriate in the circumstances, but not for the purpose of expressing an opinion on the effectiveness of the fund's internal controls. However, we expect to provide you with a separate letter concerning any significant deficiencies in the fund's system of accounting and internal controls that come to our attention during the audit of the financial report. This will be in the form of a trustee letter.

Compliance Engagement

A compliance engagement involves performing audit procedures to obtain audit evidence about the fund's compliance with the provisions of the SISA and SISR specified in the ATO's approved form auditor's report.

Our compliance engagement with respect to investments includes determining whether the investments are made for the sole purpose of funding members' retirement, death or disability benefits and whether you have an investment strategy for the fund, which has been reviewed regularly and gives due consideration to risk, return, liquidity, diversification and the insurance needs of members/managers. Our procedures will include testing whether the investments are made for the allowable purposes in accordance with the investment strategy, but not for the purpose of assessing the appropriateness of those investments to the members.

The Responsibilities of the Trustees

We take this opportunity to remind you that it is the responsibility of the trustees to ensure that the fund, at all times, complies with the SISA and SISR as well as any other legislation relevant to the fund. The trustees are also responsible for the preparation and fair presentation of the financial report.

Our auditor's report will explain that the trustees are responsible for the preparation and the fair presentation of the financial report and for determining that the accounting policies used are consistent with the financial reporting requirements of the SMSF's governing rules, comply with the requirements of SISA and SISR and are appropriate to meet the needs of the members. This responsibility includes:

- Establishing and maintaining controls relevant to the preparation of a financial report that is free from misstatement, whether due to fraud or error. The system of accounting and internal control should be adequate in ensuring that all transactions are recorded and that the recorded transactions are valid, accurate, authorised, properly classified and promptly recorded, so as to facilitate the preparation of reliable financial information. This responsibility to maintain adequate internal controls also extends to the Fund's compliance with SIS including any Circulars and Guidelines issued by a relevant regulator to the extent applicable. The internal controls should be sufficient to prevent and/or detect material non-compliance with such legislative requirements.
- Selecting and applying appropriate accounting policies.
- Making accounting estimates that are reasonable in the circumstances; and
- Making available to us all the books of the Funds, including any registers and general documents, minutes and
 other relevant papers of all Trustee meetings and giving us any information, explanations and assistance we require
 for the purposes of our audit.

Section 35C(2) of SIS requires that Trustees must give to the auditor any document that the auditor requests in writing within 14 days of the request.

As part of our audit process, we will request from the trustees written confirmation concerning representations made to us in connection with the audit.

Our audit report is prepared for the members of the Fund and we disclaim any assumption of responsibility for any reliance on our report, or on the financial report to which it relates, to any person other than the members of the fund, or for any purpose other than that for which it was prepared.

Independence

We confirm that, to the best of our knowledge and belief, the engagement team meets the current independence requirements of the SISA and SISR including APES 110 Code of Ethics for Professional Accountants in relation to the audit of the Fund. In conducting our financial audit and compliance engagement, should we become aware that we have contravened the independence requirements, we shall notify you on a timely basis.

Report on Matters Identified

Under section 129 of the SISA, we are required to report to you in writing, if during the course of, or in connection with, our audit, we become aware of any contravention of the SISA or SISR which we believe has occurred, is occurring or may occur. Furthermore, you should be aware that we are also required to notify the Australian Taxation Office (ATO) of certain contraventions of the SISA and SISR that we become aware of during the audit, which meet the tests stipulated by the ATO, irrespective of the materiality of the contravention or action taken by the trustees to rectify the matter. Finally, under section 130, we are required to report to you and the ATO if we believe the financial position of the Fund may be, or may be about to become unsatisfactory.

You should not assume that any matters reported to you, or that a report that there are no matters to be communicated, indicates that there are no additional matters, or matters that you should be aware of in meeting your responsibilities. The completed audit report may be provided to you as a signed hard copy or a signed electronic version.

Compliance Program

The conduct of our engagement in accordance with Australian Auditing Standards and applicable Standards on Assurance Engagements means that information acquired by us in the course of our engagement is subject to strict confidentiality requirements. Information will not be disclosed by us to other parties except as required or allowed for by law or professional standards, or with your express consent. Our audit files may, however, be subject to review as part of the compliance program of a professional accounting body or the ATO. We advise you that by signing this letter you acknowledge that, if requested, our audit files relating to this audit will be made available under these programs. Should this occur, we will advise you. The same strict confidentiality requirements apply under these programs as apply to us as your auditor.

Limitation of Liability

As a practitioner/firm participating in a scheme approved under the Professional Services Legislation, our liability may be limited under the scheme.

Fees

We look forward to full co-operation with you/your administrator and we trust that you will make available to us whatever records, documentation and other information are requested in connection with our audit.

Our fees, which will be billed as work progresses, are based on the time required by staff members assigned to the engagement plus out-of-pocket expenses. Individual hourly rates vary according to the degree of responsibility involved and the experience and skills required. Our annual audit fee will be revised and agreed upon each year with the Trustee. Any additional services required, that are outside the scope of this engagement, will be billed on a time basis.

If we are required to respond to requests for information from regulators in relation to our engagement as auditor, the Fund will reimburse us at standard billing rates for our professional time and expenses, including reasonable legal fees, incurred in responding to such requests.

We would appreciate if you could sign and return the attached copy of this letter to indicate that it is in accordance with your understanding of the arrangements for our financial audit and compliance engagement of the Fund for the year ended 30/06/2020.

Yours sincerely
Super Audits Pty Ltd
Acknowledged on behalf of the Trustee of the KELCAM SUPERANNUATION FUND by:
(Signed)(dated) / /

PO Box 3376, Rundle Mall, South Australia 5000

Dear Sir/Madam,

Re: KELCAM SUPERANNUATION FUND Trustee Representation Letter

This representation letter is provided in connection with your audit of the financial report of the KELCAM SUPERANNUATION FUND (the Fund) and the Fund's compliance with the Superannuation Industry (Supervision) Act 1993 (SISA) and SIS Regulations (SISR), for the year ended 30/06/2020, for the purpose of you expressing an opinion as to whether the financial report is, in all material respects, presented fairly in accordance with the accounting policies adopted by the Fund and the Fund complied, in all material respects, with the relevant requirements of SISA and SISR.

The Trustees have determined that the Fund is not a reporting entity for the year ended 30/06/2020 and that the requirement to apply Australian Accounting Standards and other mandatory reporting requirements do not apply to the Fund. Accordingly, the financial report prepared is a special purpose financial report which is for distribution to members of the Fund and to satisfy the requirements of the SISA and SISR. We acknowledge our responsibility for ensuring that the financial report is in accordance with the accounting policies as selected by ourselves and requirements of the SISA and SISR, and confirm that the financial report is free of material misstatements, including omissions.

We confirm, to the best of our knowledge and belief, the following representations are made to you during your audit.

1. Sole Purpose Test

The Fund is maintained for the sole purpose of providing benefits for each member on their retirement, death, termination of employment or ill-health.

2. Trustees are not disqualified

No disqualified person acts as a director of the trustee company/an individual trustee.

3. Fund's Governing Rules, Trustees' Responsibilities and Fund Conduct

The Fund meets the definition of a self-managed superannuation fund under SISA, including that no member is an employee of another member, unless they are relatives and no trustee/director of the corporate trustee, receives any remuneration for any duties or services performed by the trustee/director in relation to the fund.

The Fund has been conducted in accordance with its governing rules at all times during the year and there were no amendments to the governing rules during the year, except as notified to you.

The Trustees have complied with all aspects of the trustee requirements of the SISA and SISR.

The Trustees are not subject to any contract or obligation which would prevent or hinder the Trustees in properly executing their functions and powers.

The Fund has been conducted in accordance with the SISA, the SISR and the governing rules of the Fund.

The Fund has complied with the requirements of the SISA and SISR specified in the approved form auditor's report as issued by the ATO, which are sections 17A, 35AE, 35B, 35C(2), 62, 65, 66, 67, 67A, 67B, 82-85, 103, 104A, 105, 109 and 126K of the SISA and regulations 1.06(9A), 4.09, 4.09A, 5.03, 5.08, 6.17, 7.04, 8.02B, 13.12, 13.13, 13.14 and 13.18AA of the SISR.

All contributions accepted and benefits paid have been in accordance with the governing rules of the Fund and relevant provisions of the SISA and SISR.

There have been no communications from regulatory agencies concerning non-compliance with, or deficiencies in, financial reporting practices that could have a material effect on the financial report or we have disclosed to you all

known instances of non-compliance or suspected non-compliance with laws and regulations whose effects should be considered when preparing the financial report and the Auditor's/actuary contravention report.

4. Investment Strategy

The investment strategy has been determined and reviewed with due regard to risk, including recoverability of investments, return, liquidity, diversity and the insurance needs of Fund members, and the assets of the Fund are in line with this strategy.

5. Accounting Policies

All the significant accounting policies of the Fund are adequately described in the Financial Report and the Notes attached thereto. These policies are consistent with the policies adopted last year.

6. Fund Books and Records

All transactions have been recorded in the accounting records and are reflected in the financial report. We have made available to you all financial records and related data, other information, explanations and assistance necessary for the conduct of the audit; and minutes of all meetings of the Trustees.

We acknowledge our responsibility for the design and implementation of internal controls to prevent and detect error and fraud. We have established and maintained an adequate internal control structure to facilitate the preparation of reliable financial reports, and adequate financial records have been maintained. There are no material transactions that have not been properly recorded in the accounting records underlying the financial report.

We have disclosed to you the results of our assessment of the risk that the financial report may be materially misstated as a result of fraud. We have disclosed to you all information in relation to fraud or suspected fraud that we are aware of and that affects the Fund and involves the Trustees or others.

In instances where the fund uses a custodian, we confirm we have not been advised of any fraud, non-compliance with laws and regulations or uncorrected misstatements that would affect the financial report of the fund.

Information retention obligations have been complied with, including:

- Accounting records and financial reports are being kept for five (5) years,
- Minutes and records of trustees'/directors of the corporate trustee meetings/decisions are being kept for ten (10) years;
- Records of trustees'/directors of the corporate trustees' changes and trustees' consents are being kept for at least ten (10) years;
- Copies of all member or beneficiary reports are being kept for ten (10) years; and
- Trustee declarations in the approved form have been signed and are being kept for each Trustee appointed after 30 June 2007.

7. Fraud, error and non-compliance

There have been no:

- a) Frauds, error or non-compliance with laws and regulations involving management or employees who have a significant role in the internal control structure that could have a material effect on the financial report.
- b) Communications from regulatory agencies concerning non-compliance with, or deficiencies in, financial reporting practices that could have a material effect on the financial report.
- c) Violations or possible violations of laws or regulations whose effects should have been considered for disclosure in the financial report or as a basis for recording an expense.

8. Asset Form and Valuation

The assets of the Fund are being held in a form suitable for the benefit of the Members of the Fund, and are in accordance with our investment strategy.

Investments are carried in the books at their net market value. Such amounts are considered reasonable in light of present circumstances.

We have no plans or intentions that may materially affect the carrying values, or classification, of assets and liabilities.

We have assessed their recoverability and we are comfortable that the fund will be able, if needed, to realise these assets.

There are no commitments, fixed or contingent, for the purchase or sale of long term investments.

9. Safeguarding Assets

We have considered the importance of safeguarding the assets of the fund, and we confirm we have the following procedures in place to achieve this:

- Authorised signatories on bank and investment accounts are regularly reviewed and considered appropriate;
 and
- Tangible assets are, where appropriate, adequately insured and appropriately stored.

10. Significant Assumptions

We believe that significant assumptions used by us in making accounting estimates are reasonable.

11. Ownership and Pledging of Assets

The Fund has satisfactory title to all assets appearing in the Statement of Financial Position. All investments are registered in the name of the Fund, where possible, and are in the custody of the respective Trustee.

There are no liens or encumbrances on any assets or benefits and no assets, benefits or interests in the Fund have been pledged or assigned to secure liabilities of others.

All assets of the Fund are held separately from the assets of the members, employers and the Trustees. All assets are acquired, maintained and disposed of on an arm's length basis and appropriate action is taken to protect the assets of the Fund.

12. Payment of benefits

Benefits have been calculated and provided to members in accordance with the provisions of the Fund's governing rules and the relevant legislation.

The Trustee has revalued Member/s benefits to market value just prior to paying out a portion or all of a member's account balance.

13. Related Parties

We have disclosed to you the identity of the Fund's related parties and all related party transactions and related amounts receivable have been properly recorded or disclosed in the financial report.

[Delete this paragraph if not applicable]

Acquisitions from, loans to, leasing of assets to and investments in related parties have not exceeded the in-house asset restrictions in the SISA at the time of investment, acquisition or at year end.

The Fund has not made any loans or provided financial assistance to members of the Fund or their relatives.

If the Fund owns residential property the members of the Fund or associates or other related parties do not lease, or use the property for personal use.

14. Acquisitions from related parties

No assets have been acquired by the Fund from members or associates or other related parties of the Fund other than those assets specifically exempted by Section 66 of SISA.

15. Borrowings

The Fund has not borrowed money or maintained any borrowings during the period, with the exception of borrowings which were allowable under SISA.

16. Subsequent Events

No events or transactions have occurred since the date of the financial report, or are pending, which would have a significant adverse effect on the Fund's financial position at that date, or which are of such significance in relation to the Fund as to require mention in the notes to the Financial Statements in order to ensure they are not misleading as to the financial position of the Fund or its operations.

17. Outstanding Legal Action

[Delete this paragraph if not applicable]

We confirm that you have been advised of all significant legal matters, and that all known actual or possible litigation and claims have been adequately accounted for, and been appropriately disclosed in the financial report. There have been no communications from the ATO concerning a contravention of the SISA or SISR which has occurred, is occurring or is about to occur.

18. Going Concern

We confirm we have no knowledge of any event or conditions that would cast significant doubt on the fund's ability to continue as a going concern.

19. Residency

The Trustees declare that the Fund was a resident Australian superannuation fund at all times during the year of income.

20. Investment Returns

Investment returns of the Fund have been allocated to members in a manner that is fair and reasonable.

21. Insurance

Where the Fund has taken out a life insurance policy on behalf of a member, the Trustee confirms that the Fund is the beneficial owner.

The Trustee also confirms that the Fund has not purchased a policy over the life of a member, where the purchase is a condition and consequence of a buy-sell agreement the member has entered into with another individual.

22. Limiting powers of Trustees

The Trustees have not entered into a contract or done anything else, that would prevent the Trustees from, or hinder the Trustees in, properly performing or exercising the Trustees' functions and powers.

23. Collectables and Personal Use Assets

If the Trustees own collectables and/or personal use assets these assets are not being used for personal use.

24. Uncorrected misstatements

We believe the effects of those uncorrected financial report misstatements aggregated by the auditor during the audit are immaterial, both individually and in aggregate, to the financial report taken as a whole. A summary of such items is attached.

25. Additional Matters

Include any additional matters relevant to the particular circumstances of the audit, for example:

- · The work of an expert has been used; or
- Justification for a change in accounting policy

We understand that your examination was made in accordance with Australian Auditing Standards and applicable Standards on Assurance Engagements and was, therefore, designed primarily for the purpose of expressing an opinion on the financial report of the Fund taken as a whole, and on the compliance of the Fund with specified requirements of SISA and SISR, and that your tests of the financial and compliance records and other auditing procedures were limited to those which you considered necessary for that purpose.

Yours sincerely, For and on behalf of the Trustee(s)

.....

KELLY CAMERON KELCAM SUPER PTY LTD Director 13 January 2021

Self-managed superannuation fund annual return 2020

On this	ly self-managed superannuation funds (SMSFs) can complete annual return. All other funds must complete the Fund ome tax return 2020 (NAT 71287). The Self-managed superannuation fund annual return instructions 2020 (NAT 71606) (the instructions) can assist you to complete this annual return. The SMSF annual return cannot be used to notify us of a change in fund membership. You must update fund details via ABR.gov.au or complete the Change of details for superannuation entities form (NAT 3036).	■ P ■ U	rint clease BLO See BLO Posta Austr GPO [insert of your post of your p	ete this annuarly, using a BLA CK LETTERS a THE STATE	ACK pen only. and print one character ble boxes. nnual returns: Office d postcode	oter per box.				
	ection A: Fund information			•	ocessing, write the f	und's TFN at				
1	Tax file number (TFN)			pages 3, 5, 7 and 9.						
	The ATO is authorised by law to request your TFN. You are not obliged to quote your TFN but not quoting it could increas the chance of delay or error in processing your annual return. See the Privacy note in the Declaration.									
2	Name of self-managed superannuation fund (SMSF	·)								
3	Australian business number (ABN) (if applicable)									
4	Current postal address									
Sub	ourb/town				State/territory	Postcode				
 5	Annual return status Is this an amendment to the SMSF's 2020 return?	A	No	Yes						
	Is this the first required return for a newly registered SMSF?	В	No	Yes						

6 SMSF auditor

Auditor's name

Title: Mr Mrs Miss Ms Other

Family name

First given name Other given names

SMSF Auditor Number Auditor's phone number

Postal address

Suburb/town State/territory Postcode

Date audit was completed f A / / / /

Was Part A of the audit report qualified? **B** No Yes

Was Part B of the audit report qualified? C No Yes

If Part B of the audit report was qualified, have the reported issues been rectified?

7 Electronic funds transfer (EFT)

We need your self-managed super fund's financial institution details to pay any super payments and tax refunds owing to you.

A Fund's financial institution account details

This account is used for super contributions and rollovers. Do not provide a tax agent account here.

Fund BSB number Fund account number

Fund account name

I would like my tax refunds made to this account. Go to C.

B Financial institution account details for tax refunds

This account is used for tax refunds. You can provide a tax agent account here.

BSB number Account number

Account name

C Electronic service address alias

Provide the electronic service address alias (ESA) issued by your SMSF messaging provider. (For example, SMSFdataESAAlias). See instructions for more information.

Status of SMSF Australian superannuation fund A No Yes Fund benefit structure Code Does the fund trust deed allow acceptance of C No Yes the Government's Super Co-contribution and Low Income Super Amounts? Was the fund wound up during the income year? Have all tax lodgment Month and payment obligations been met? If yes, provide the date on Yes which the fund was wound up 10 Exempt current pension income Did the fund pay retirement phase superannuation income stream benefits to one or more members in the income year? To claim a tax exemption for current pension income, you must pay at least the minimum benefit payment under the law. Record exempt current pension income at Label A. No Go to Section B: Income. Exempt current pension income amount A\$ Yes Which method did you use to calculate your exempt current pension income? Segregated assets method **B** Unsegregated assets method C Was an actuarial certificate obtained? D Yes Did the fund have any other income that was assessable? E Yes Go to Section B: Income. Choosing 'No' means that you do not have any assessable income, including no-TFN quoted contributions. Go to Section C: Deductions and non-deductible expenses. (Do **not** complete Section B: Income.) No If you are entitled to claim any tax offsets, you can list these at Section D: Income tax calculation statement.

Section B: Income

Do not complete this section if all superannuation interests in the SMSF were supporting superannuation income streams in the retirement phase for the entire year, there was no other income that was assessable, and you have not realised a deferred notional gain. If you are entitled to claim any tax offsets, you can record these at Section D: Income tax calculation statement.

11 Income If the total capital loss or total capital gain is greater than \$10,000 or you elected to use the transitional CGT relief in Did you have a capital gains tax G No 2017 and the deferred notional gain has been realised, Yes (CGT) event during the year? complete and attach a Capital gains tax (CGT) schedule 2020. Have you applied an M No Yes exemption or rollover? Net capital gain A\$ Gross rent and other leasing and hiring income **B** \$ Gross interest **C** \$ Forestry managed investment **X** \$ scheme income Gross foreign income Loss **D1**\$ Net foreign income **D** \$ Australian franking credits from a New Zealand company Number Transfers from foreign funds Gross payments where ABN not quoted Loss Calculation of assessable contributions Gross distribution Assessable employer contributions from partnerships R1 \$ Unfranked dividend J \$ amount plus Assessable personal contributions *Franked dividend **K** \$ **R2** \$ amount **No-TFN-quoted contributions plus *Dividend franking L\$ credit **R3**\$ Code *Gross trust (an amount must be included even if it is zero) M \$ distributions Transfer of liability to life insurance company or PST Assessable contributions **R6**\$ **R**\$ (R1 plus R2 plus R3 less R6) Calculation of non-arm's length income Code *Net non-arm's length private company dividends *Other income S\$ U1 \$ 'Assessable income plus *Net non-arm's length trust distributions due to changed tax **T** \$ status of fund U2 \$ Net non-arm's plus *Net other non-arm's length income length income (subject to 45% tax rate) (**U1** plus **U2** plus **U3**) **U3**\$ Loss #This is a mandatory **GROSS INCOME W**\$ label. (Sum of labels A to U) *If an amount is **Y**\$ Exempt current pension income entered at this label, check the instructions Loss TOTAL ASSESSABLE to ensure the correct V \$ INCOME (W less Y) tax treatment has been applied.

Page 4

Section C: Deductions and non-deductible expenses

12 Deductions and non-deductible expenses

Under 'Deductions' list all expenses and allowances you are entitled to claim a deduction for. Under 'Non-deductible expenses', list all other expenses or normally allowable deductions that you cannot claim as a deduction (for example, all expenses related to exempt current pension income should be recorded in the 'Non-deductible expenses' column).

	DEDUCTIONS	NON-DEDUCTIBLE EXPENSES
Interest expenses within Australia	A1 \$	A2 \$
Interest expenses overseas	B1 \$	B2 \$
experiature	Β Ι ψ	D2 \$
Decline in value of depreciating assets	E1 \$	E2 \$
Insurance premiums – members		F2 \$
SMSF auditor fee	H1 \$	H2 \$
Investment expenses	I1 \$	12 \$
Management and administration expenses		J2 \$
Forestry managed investment scheme expense	U1 \$	U2 \$
Other amounts	L1 \$	L2\$
Tax losses deducted	M1 \$	

Loss

TOTAL DEDUCTIONS N \$ (Total A1 to M1)

***TAXABLE INCOME OR LOSS**

#This is a mandatory (TOTAL ASSESSABLE INCOME less TOTAL DEDUCTIONS

label.

TOTAL NON-DEDUCTIBLE EXPENSES **Y**\$ (Total A2 to L2)

TOTAL SMSF EXPENSES Z\$ (N plus Y)

Section D: Income tax calculation statement

#Important:

Section B label R3, Section C label O and Section D labels A,T1, J, T5 and I are mandatory. If you leave these labels blank, you will have specified a zero amount.

13 Calculation statement

Please refer to the Self-managed superannuation fund annual return instructions 2020 on how to complete the calculation statement. #Taxable income A\$

(an amount must be included even if it is zero)

#Tax on taxable income

#Tax on taxable income

#Tax on no-TFN-quoted contributions

(an amount must be included even if it is zero)

(an amount must be included even if it is zero)

Gross tax **B** \$

(T1 plus J)

Foreign income tax offset

C1 \$

Rebates and tax offsets

Non-refundable non-carry forward tax offsets

C2 \$

(C1 plus C2)

SUBTOTAL 1

T2 \$

(B less C - cannot be less than zero)

Early stage venture capital limited partnership tax offset

D1\$

Early stage venture capital limited partnership tax offset carried forward from previous year

D2\$

Early stage investor tax offset

D3\$

Early stage investor tax offset carried forward from previous year

D4\$

Non-refundable carry forward tax offsets

D\$

(D1 plus D2 plus D3 plus D4)

SUBTOTAL 2

T3 \$

(T2 less D - cannot be less than zero)

Complying fund's franking credits tax offset

E1\$

No-TFN tax offset

E2\$

National rental affordability scheme tax offset

E3\$

Exploration credit tax offset Refundable tax offsets

E4\$

E\$

(E1 plus E2 plus E3 plus E4)

*TAX PAYABLE **T5** \$

(T3 less E – cannot be less than zero)

Section 102AAM interest charge

G\$

Credit for interest on early payments – amount of interest

H1\$

Credit for tax withheld – foreign resident withholding (excluding capital gains)

H2\$

Credit for tax withheld – where ABN or TFN not quoted (non-individual)

H3\$

Credit for TFN amounts withheld from payments from closely held trusts

H5\$

Credit for interest on no-TFN tax offset

H6\$

Credit for foreign resident capital gains withholding amounts

H8\$

Eligible credits

H\$

1\$

(H1 plus H2 plus H3 plus H5 plus H6 plus H8)

*Tax offset refunds

(Remainder of refundable tax offsets)

(unused amount from label **E** – an amount must be included even if it is zero)

PAYG instalments raised

K\$

Supervisory levy

L\$

Supervisory levy adjustment for wound up funds

M\$

Supervisory levy adjustment for new funds

N\$

AMOUNT DUE OR REFUNDABLE

S\$

A positive amount at ${\bf S}$ is what you owe, while a negative amount is refundable to you.

(T5 plus G less H less I less K plus L less M plus N)

#This is a mandatory label.

Section E: Losses

14 Losses

A 16 1 1 1

If total loss is greater than \$100,000, complete and attach a Losses schedule 2020.

Tax losses carried forward to later income years

U \$

Net capital losses carried forward to later income years

V \$

Section F: Member informati	ion						
MEMBER 1							
Title: Mr Mrs Miss Ms Other							
Family name							
First given name	Other given r	names					
Member's TFN See the Privacy note in the Declaration.			Day Month Year Date of birth				
Contributions OPENING ACCOU	JNT BALANCE	\$					
Refer to instructions for completing these lab	els.	Proceeds H \$	from primary residence disposal				
Employer contributions		Receipt d	ate _{Day} Month Year				
A \$		H1	/ /				
ABN of principal employer			le foreign superannuation fund amount				
A1 Personal contributions		I \$	and the fermion of the second				
B \$		J \$	ssable foreign superannuation fund amount				
CGT small business retirement exemption			rom reserve: assessable amount				
C \$		K \$					
CGT small business 15-year exemption am	nount	Transfer from reserve: non-assessable amount					
D \$		L \$					
Personal injury election E \$			ons from non-complying funds ously non-complying funds				
Spouse and child contributions		T \$					
F \$		(including	contributions Super Co-contributions and				
Other third party contributions		Low Inco	ne Super Amounts)				
G \$		M \$					
TOTAL CONTRIBUTIONS	*	of labels A to	o M)				
Other transactions Allo	ocated earnings or losses		Loss				
	nward						
Accumulation phase account balance	rollovers and transfers						
S1 \$	Outward						
Retirement phase account balance – Non CDBIS	rollovers and transfers		Codo				
S2 \$	Lump Sum	R1 \$	Code				
Retirement phase account balance	payments	+	Code				
– CDBIS	Income stream	R2 \$	Code				
S3 \$	payments	+					
TDIS O. J. OLONIA ACCO	LINE DALANO	- - -					
TRIS Count CLOSING ACCO	ONT BALANCI	E 3 3	(S1 plus S2 plus S3)				
			(OT plus G2 plus GG)				
Accumulat	ion phase value	X1 \$					
Retireme	ent phase value	X2 \$					
Outstanding I	Iimited recourse	. v ¢					
borrowing arrang	gement amount	Ψ					

Section H: Assets and liabilities 15 ASSETS Listed trusts A\$ 15a Australian managed investments Unlisted trusts **B** \$ Insurance policy C\$ Other managed investments **D** \$ 15b Australian direct investments Cash and term deposits **E**\$ Limited recourse borrowing arrangements Debt securities **F**\$ Australian residential real property Loans G\$ Australian non-residential real property Listed shares **H** \$ **J2**\$ Unlisted shares | \$ Overseas real property **J3**\$ Australian shares Limited recourse borrowing arrangements ${f J}$ \$ **J4**\$ Overseas shares Non-residential **J5**\$ real property Residential Other real property **J6**\$ Collectables and personal use assets **M** \$ Property count **J7** Other assets **O** \$ 15c Other investments Crypto-Currency N \$ 15d Overseas direct investments Overseas shares **P**\$ Overseas non-residential real property Q \$ Overseas residential real property **R** \$ Overseas managed investments \$\$ Other overseas assets **T** \$ TOTAL AUSTRALIAN AND OVERSEAS ASSETS **U**\$ (Sum of labels A to T) 15e In-house assets Did the fund have a loan to, lease to A No \$ or investment in, related parties (known as in-house assets)

at the end of the income year?

15f Limited recourse borrowing arrangements

If the fund had an LRBA were the LRBA borrowings from a licensed financial institution?

No Yes

Did the members or related parties of the fund use personal guarantees or other security for the LRBA?

No Yes

16 LIABILITIES

Borrowings for limited recourse borrowing arrangements

V1 \$

Permissible temporary borrowings

V2\$

Other borrowings

V3\$

Borrowings V \$

Total member closing account balances (total of all **CLOSING ACCOUNT BALANCE**s from Sections F and G) **W** \$

x \$

Reserve accounts X S

Other liabilities Y \$

TOTAL LIABILITIES **Z** \$

Section I: Taxation of financial arrangements

17 Taxation of financial arrangements (TOFA)

Total TOFA gains **H** \$

Total TOFA losses | \$

Section J: Other information

Family trust election status

If the trust or fund has made, or is making, a family trust election, write the four-digit **income year specified** of the election (for example, for the 2019-20 income year, write **2020**).

If revoking or varying a family trust election, print **R** for revoke or print **V** for variation, and complete and attach the *Family trust election, revocation or variation* **2020**.

Interposed entity election status

If the trust or fund has an existing election, write the earliest income year specified. If the trust or fund is making one or more elections this year, write the earliest income year being specified and complete an *Interposed entity election or revocation 2020* for each election.

If revoking an interposed entity election, print **R**, and complete and attach the *Interposed entity election or revocation* **2020**.

01!	17.	D	laration	_
\sim echon	Ν.	Dec	iaration	S



Penalties may be imposed for false or misleading information in addition to penalties relating to any tax shortfalls.

Before making this declaration check to ensure that all income has been disclosed and the annual return, all attached schedules and any additional documents are true and correct in every detail. If you leave labels blank, you will have specified a zero amount or the label was not applicable to you. If you are in doubt about any aspect of the annual return, place all the facts before the ATO.

The ATO is authorised by the Taxation Administration Act 1953 to request the provision of tax file numbers (TFNs). We will use the TFN to identify the entity in our records. It is not an offence not to provide the TFN. However if you do not provide the TFN, the processing of this form may be delayed.

Taxation law authorises the ATO to collect information and disclose it to other government agencies. For information about your privacy go to ato.gov.au/privacy

TRUSTEE'S OR DIRECTOR'S DECLARATION:

I declare that, the current trustees and directors have authorised this annual return and records. I have received a copy of the audit report and are aware of any matters raised return, including any attached schedules and additional documentation is true and corre	therein. The info			
Authorised trustee's, director's or public officer's signature				
	Day	Month	Year	
	Date	/ /		
Preferred trustee or director contact details:	I	, ,		
Title: Mr Mrs Miss Ms Other				
Family name				
First given name Other given names				
Phone number				
Email address				
Non individual trustee name (if applicable)				
Non-individual trustee name (if applicable)				
ABN of non-individual trustee		_		
Time taken to prepare and complete this annual return	Hrs			
The Commissioner of Taxation, as Registrar of the Australian Business Register, may us provide on this annual return to maintain the integrity of the register. For further information	se the ABN and lition, refer to the i	business details w nstructions.	hich you	
TAX AGENT'S DECLARATION: I declare that the Self-managed superannuation fund annual return 2020 has been preparovided by the trustees, that the trustees have given me a declaration stating that the irrand correct, and that the trustees have authorised me to lodge this annual return. Tax agent's signature				
	Day	Month	Year	
	Date	/ /		
Tax agent's contact details				
Title: Mr Mrs Miss Ms Other				
Family name				
First given name Other given names				
Tax agent's practice				
Tax agent's phone number Reference number	Tax aç	Tax agent number		
	`	=		

Cannot generate Dividend Reconciliation report. ERROR - There is no data. Dividend Reconciliation Report cannot be displayed.

Cannot generate Pension Summary report, no pension member accounts available for the report in selected period. Cannot generate Projected Pension Calculation report. ERROR - There is no data. Projected Pension Calculation cannot be displayed.