

Financial statements and reports for the year ended 30 June 2022

Martyr Superannuation Fund

Prepared for: A & L Martyr Superannuation Pty Ltd

Martyr Superannuation Fund **Operating Statement**

For the year ended 30 June 2022



	Note	2022	2021
		\$	\$
Income			
Investment Income			
Interest Received		15.92	51.17
Property Income	8	19,560.00	19,080.00
Investment Gains			
Changes in Market Values	9		
Unrealised Movements in Market Value		70,998.67	35,490.60
Contribution Income			
Employer Contributions		10,440.75	10,566.68
Total Income	-	101,015.34	65,188.45
Expenses			
Accountancy Fees		2,530.00	2,310.00
ATO Supervisory Levy		259.00	259.00
Auditor's Remuneration		330.00	330.00
ASIC Fees		332.00	328.00
Advisor Fees		0.00	416.65
Depreciation		1,139.19	1,821.04
Property Expenses - Agents Management Fees		1,492.26	1,441.44
Property Expenses - Agents Commissions		638.00	396.00
Property Expenses - Council Rates		1,878.80	1,813.00
Property Expenses - Interest on Loans		9,773.02	10,455.05
Property Expenses - Pest Control		0.00	55.00
Property Expenses - Repairs Maintenance		588.25	85.00
Property Expenses - Stationery, Phone and Postage		66.00	68.20
Property Expenses - Strata Levy Fees		2,856.00	2,870.00
Property Expenses - Water Rates		1,491.06	1,704.27
Property Expenses - Borrowing costs		0.00	741.40
	-	23,373.58	25,094.05
Member Payments			
Life Insurance Premiums	-	4,562.16	3,765.69
Total Expenses	-	27,935.74	28,859.74
Benefits accrued as a result of operations before income tax	-	73,079.60	36,328.71
Income Tax Expense	10	0.00	0.00
Benefits accrued as a result of operations	-	73,079.60	36,328.71

DocuSigned by: The accompanying notes form part of these financial statements.

Lisa Martyr 4FB82DF8DF3E4BA... F8B3408F4CDF426..

Refer to compilation report

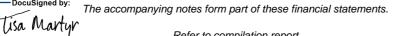
H.

cuSigned by

Martyr Superannuation Fund Detailed Statement of Financial Position

As at 30 June 2022

	Note	2022	2021
		\$	\$
Assets			
Investments			
Plant and Equipment (at written down value) - Unitised	2		
Blinds		357.03	0.00
Plant & Equipment per QSR		1,819.00	2,911.00
Security Screen		175.45	186.18
Smoke Alarms		371.00	412.22
Real Estate Properties (Australian - Residential)	3		
26/1 McKenzie Road, Mango Hill Q 4509		442,500.00	371,490.60
Total Investments		445,222.48	375,000.00
Other Assets			
Bank Accounts	4		
CBA ***7741		11,344.08	15,129.03
Westpac ***6671		24,130.90	27,758.91
Debtor - rent		1,471.30	1,648.20
Total Other Assets		36,946.28	44,536.14
Total Assets		482,168.76	419,536.14
Less:			
Liabilities			
Limited Recourse Borrowing Arrangements			
LRBA - WBC ***6874 26/1 McKenzie Rd, Mango Hill		184,495.71	194,942.69
Total Liabilities		184,495.71	194,942.69
Net assets available to pay benefits		297,673.05	224,593.45
Represented By :			
Liability for accrued benefits allocated to members' accounts	5, 6		
Martyr, Anthony - Accumulation		283,394.08	213,616.50
Martyr, Lisa - Accumulation		14,278.97	10,976.95
Total Liability for accrued benefits allocated to members' accounts		297,673.05	224,593.45



DocuSigned by:

Et Mar

DocuSigned by:

-4FB82DF8DF3E4BA

Simmons Livingstone & Associates

Refer to compilation report

Martyr Superannuation Fund Compilation Report



We have compiled the accompanying special purpose financial statements of the Martyr Superannuation Fund which comprise the statement of financial position as at 30 June 2022 the operating statement for the year then ended, a summary of significant accounting policies and other explanatory notes. The specific purpose for which the special purpose financial statements have been prepared is set out in Note 1 to the financial statements.

The Responsibility of the Trustee(s)

The Trustee(s) of Martyr Superannuation Fund are solely responsible for the information contained in the special purpose financial statements, the reliability, accuracy and completeness of the information and for the determination that the financial reporting framework used is appropriate to meet their needs and for the purpose that the financial statements were prepared.

Our Responsibility

On the basis of information provided by the Trustee(s), we have compiled the accompanying special purpose financial statements in accordance with the financial reporting framework as described in Note 1 to the financial statements and APES 315: Compilation of Financial Information.

We have applied our expertise in accounting and financial reporting to compile these financial statements in accordance with the financial reporting framework described in Note 1 to the financial statements. We have complied with the relevant ethical requirements of APES 110: Code of Ethics for Professional Accountants.

Assurance Disclaimer

Since a compilation engagement is not an assurance engagement, we are not required to verify the reliability, accuracy or completeness of the information provided to us by management to compile these financial statements. Accordingly, we do not express an audit opinion or a review conclusion on these financial statements.

The special purpose financial statements were compiled exclusively for the benefit of the directors of the trustee company who are responsible for the reliability, accuracy and completeness of the information used to compile them. We do not accept responsibility for the contents of the special purpose financial statements.

Simmons Livingstone & Associates of PO Box 806, OXENFORD, Queensland 4210

Signed:

Dated: 01/03/2023

For the year ended 30 June 2022



Note 1: Summary of Significant Accounting Policies

The trustees have prepared the financial statements on the basis that the Superannuation Fund is not a reporting entity because it is not publicly accountable and is not required by law or governing document to prepare financial statements that comply with Australian Accounting Standards. The financial statements are therefore special purpose financial statements that have been prepared in order to meet the requirements of the Superannuation Industry (Supervision) Act 1993 and associated Regulations, the trust deed of the Fund and the needs of members.

The financial statements have been prepared on a cash basis and are based on historical costs, except for investments which have been measured at market value.

The following significant accounting policies, which are consistent with the policies applied in the previous period unless otherwise stated, have been adopted in the preparation of the financial statements.

The financial statements were authorised for issue by the Director(s).

a. Measurement of Investments

- The Fund initially recognises:
- (i) an investment when it controls the future economic benefits expected to flow from the asset. For financial assets, the trade date is considered to be the date on which control of the future economic benefits attributable to the asset passes to the Fund; and
- (ii) a financial liability on the date it becomes a party to the contractual provisions of the instrument.

Investments of the Fund have been measured at market value, which refers to the amount that a willing buyer could reasonably be expected to pay to acquire an asset from a willing seller if the following assumptions were made:

- that the buyer and the seller deal with each other at arm's length in relation to the sale;
- that the sale occurred after proper marketing of the asset; and
- that the buyer and the seller acted knowledgeably and prudentially in relation to the sale.

Market value has been determined as follows:

- (i) shares and other securities listed on the Australian Securities Exchange by reference to the relevant market quotations at the end of the reporting period;
- (ii) units in managed funds by reference to the unit redemption price at the end of the reporting period;
- (iii) fixed-interest securities by reference to the redemption price at the end of the reporting period;
- (iv) unlisted investments are stated at trustees' assessment based on estimated market value at balance date or where necessary, an external valuer's opinion; and
- (v) investment properties at the trustees' assessment of the market value or where necessary a qualified independent valuer's opinion at the end of reporting period.

Financial liabilities, such as trade creditors and other payables, are measured at the gross value of the outstanding balance at the end of the reporting period. The trustees have determined that the gross values of the Fund's financial liabilities is equivalent to their market values. Any remeasurement changes in the gross values of non-current financial liabilities (including liabilities for members' accrued benefits) are recognised in the operating statement in the periods in which they occur.

b. Cash and Cash Equivalents

Cash and cash equivalents include cash on hand and at call, deposits with banks and short-term, highly liquid investments that are readily convertible to cash and subject to an insignificant risk of change in value.

c. Revenue

Revenue is recognised to the extent that it is probable that the economic benefits will flow to the Fund and the revenue can be reliably measured. Revenue is recognised at the fair value of the consideration received or receivable.



Refer to compilation report

For the year ended 30 June 2022



Interest revenue

Interest revenue is recognised in respect of fixed-interest securities, and cash and cash equivalent balances. Interest revenue is recognised upon receipt.

Dividend revenue

Dividend revenue is recognised when the dividend has been paid or, in the case of dividend reinvestment schemes, when the dividend is credited to the benefit of the fund.

Rental revenue

Rental revenue arising from operating leases on investment properties is recognised upon receipt.

Distribution revenue

Distributions from unit trusts and managed funds are recognised as at the date the unit value is quoted ex-distribution and if not received at the end of the reporting period, are reflected in the statement of financial position as a receivable at market value.

Remeasurement changes in market values

Remeasurement changes in the market values of assets are recognised as income and determined as the difference between the market value at year-end or consideration received (if sold during the year) and the market value as at the prior year-end or cost (if acquired during the period).

Contributions

Contributions and transfers in are recognised when the control and the benefits from the revenue have been attained and are recorded by the Fund, gross of any taxes, in the period to which they relate.

d. Liability for Accrued Benefits

The liability for accrued benefits represents the Fund's present obligation to pay benefits to members and beneficiaries, and has been calculated as the difference between the carrying amount of the assets and the carrying amount of the other payables and income tax liabilities as at the end of the reporting period.

e. Critical Accounting Estimates and Judgements

The preparation of financial statements requires the trustees to make judgements, estimates and assumptions that affect the application of accounting policies and the reported amounts of assets and liabilities, income and expenses. Actual results may differ from these estimates.

Estimates and underlying assumptions are reviewed on an ongoing basis. Revisions to accounting estimates are recognised in the period in which the estimate is revised and in any future period affected.

Note 2: Plant and Equipment (at written down value) - Unitised

	2022 \$	2021 \$
Blinds	357.03	0.00
Plant & Equipment per QSR	1,819.00	2,911.00
Security Screen	175.45	186.18
Smoke Alarms	371.00	412.22
	2,722.48	3,509.40

DocuSigned by: lisa Martu 4FB82DF8DF3F4B

For the year ended 30 June 2022

Note 3: Real Estate Properties (Australian - Residential)



Note 3: Real Estate Properties (Australian - Residential)	2022 \$	2021 \$
26/1 McKenzie Road, Mango Hill Q 4509	442,500.00	371,490.60
	442,500.00	371,490.60

Note 4: Banks and Term Deposits

	2022 \$	2021 \$
Banks	·	Ŧ
CBA ***7741	11,344.08	15,129.03
Westpac ***6671	24,130.90	27,758.91
	35,474.98	42,887.94

Note 5: Liability for Accrued Benefits

tote 5. Liability for Accided Denents	2022 \$	2021 \$
Liability for accrued benefits at beginning of year	224,593.45	188,264.74
Benefits accrued as a result of operations	73,079.60	36,328.71
Current year member movements	0.00	0.00
Liability for accrued benefits at end of year	297,673.05	224,593.45

Note 6: Vested Benefits

Vested benefits are benefits that are not conditional upon continued membership of the fund (or any factor other than resignation from the plan) and include benefits which members were entitled to receive had they terminated their fund membership as at the end of the reporting period.

	2022 \$	2021 \$
Vested Benefits	297,673.05	224,593.45

Note 7: Guaranteed Benefits

No guarantees have been made in respect of any part of the liability for accrued benefits.

DocuSigned by: Lisa Martyr F8B3408F4CDF426 4FB82DF8DF3E4BA.

For the year ended 30 June 2022





	2022 \$	2021 \$
26/1 McKenzie Road, Mango Hill Q 4509	19,560.00	19,080.00
	19,560.00	19,080.00

Note 9: Changes in Market Values

Unrealised Movements in Market Value

Unrealised Movements in Market Value	2022 \$	2021 \$
Plant and Equipment (at written down value) - Unitised Security Screen	(10.73)	0.00
-	(10.73)	0.00
Real Estate Properties (Australian - Residential) 26/1 McKenzie Road, Mango Hill Q 4509	71,009.40	35,490.60
-	71,009.40	35,490.60
Total Unrealised Movement	70,998.67	35,490.60
Realised Movements in Market Value	2022 \$	2021 \$
Total Realised Movement	0.00	0.00
Changes in Market Values	70,998.67	35,490.60
Note 10: Income Tax Expense	2022	2021
The components of tax expense comprise	\$	\$
The prima facie tax on benefits accrued before income tax is reconciled	to the income tax as follows:	
Prima facie tax payable on benefits accrued before income tax at 15%	10,961.94	5,449.31

Less: Tax effect of:

Increase in MV of Investments	10,649.80	5,323.59
Tax Adjustment - Capital Works Expenditure (D1)	897.00	895.35

DocuSigned by: ocuSigned by Lisa Martyr 4FB82DF8DF3E4BA... F8B3408F4CDF426

For the year ended 30 June 2022



Add: Tax effect of:

Tax Losses	585.00	769.50
Rounding	(0.14)	0.13
Less credits:		
Current Tax or Refund	0.00	0.00



Martyr Superannuation Fund Trustees Declaration A & L Martyr Superannuation Pty Ltd ACN: 608384185



The directors of the trustee company have determined that the Fund is not a reporting entity and that these special purpose financial statements should be prepared in accordance with the accounting policies described in Note 1 to the financial statements.

The directors of the trustee company declare that:

- the financial statements and notes to the financial statements for the year ended 30 June 2022 present fairly, in all material respects, the financial position of the Superannuation Fund at 30 June 2022 and the results of its operations for the year ended on that date in accordance with the accounting policies described in Note 1 to the financial statements;
- (ii) the financial statements and notes to the financial statements have been prepared in accordance with the requirements of the trust deed; and
- (iii) the operation of the superannuation fund has been carried out in accordance with its trust deed and in compliance with the requirements of the Superannuation Industry (Supervision) Act 1993 and associated Regulations during the year ended 30 June 2022.

Signed in accordance with a resolution of the directors of the trustee company by:

DocuSianed by: lisa Martur

4FB82DF8DF3E

Lisa Martyr A & L Martyr Superannuation Pty Ltd Director

DocuSigned by F8B3408F4CDF420

Anthony Martyr A & L Martyr Superannuation Pty Ltd Director

01 March 2023

Martyr Superannuation Fund Statement of Taxable Income

For the year ended 30 June 2022



	2022
	\$
Benefits accrued as a result of operations	73,079.60
Less	
Increase in MV of investments	70,998.67
Tax Adjustment - Capital Works Expenditure (D1)	5,980.00
	76,978.67
SMSF Annual Return Rounding	(0.93)
Taxable Income or Loss	(3,900.00)
Income Tax on Taxable Income or Loss	0.00
CURRENT TAX OR REFUND	0.00
Supervisory Levy	259.00
AMOUNT DUE OR REFUNDABLE	259.00



Members Statement



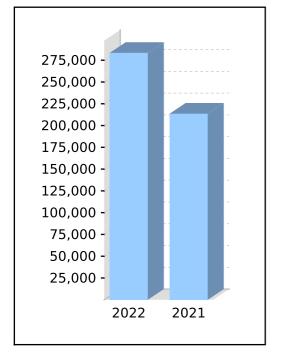
Anthony Martyr 25 Lysterfield Rise Upper Coomera, Queensland, 4209, Australia

Your Details

Date of Birth :	13/03/1969
Age:	53
Tax File Number:	490662520
Date Joined Fund:	23/09/2015
Service Period Start Date:	12/02/1990
Date Left Fund:	
Member Code:	MARANT00001A
Account Start Date:	23/09/2015
Account Phase:	Accumulation Phase
Account Description:	Accumulation

Nominated Beneficiaries:	N/A
Nomination Type:	N/A
Vested Benefits:	283,394.08
Total Death Benefit:	1,245,580.08
Disability Benefit:	962,186.00

Your Balance		Your Detailed Account Summary
Total Benefits	283,394.08	
Preservation Components		Opening balance at 01/07/2021
Preserved	272,964.09	Increases to Member account during the p
Unrestricted Non Preserved	10,429.99	Employer Contributions
Restricted Non Preserved		Personal Contributions (Concessional)
Tax Components		Personal Contributions (Non Concessional
Tax Free	15,189.74	Government Co-Contributions Other Contributions
Taxable	268,204.34	Proceeds of Insurance Policies
Investment Earnings Rate	30.37%	Transfers In



	This Year	Last Year		
Opening balance at 01/07/2021	213,616.50	178,802.96		
Increases to Member account during the period				
Employer Contributions	10,440.75	10,566.68		
Personal Contributions (Concessional)				
Personal Contributions (Non Concessional)				
Government Co-Contributions				
Other Contributions				
Proceeds of Insurance Policies				
Transfers In				
Net Earnings	63,941.76	28,063.15		
Internal Transfer In				
Decreases to Member account during the period				
Pensions Paid				
Contributions Tax	1,566.11	1,584.98		
Income Tax	(1,523.34)	(1,534.38)		
No TFN Excess Contributions Tax				
Excess Contributions Tax				
Refund Excess Contributions				
Division 293 Tax				
Insurance Policy Premiums Paid	4,562.16	3,765.69		
Management Fees				
Member Expenses				
Benefits Paid/Transfers Out				
Superannuation Surcharge Tax				
Internal Transfer Out				
Closing balance at 30/06/2022	283,394.08	213,616.50		



— DocuSigned by: Lisa Martyr — 4FB82DF8DF3E4BA.

Members Statement



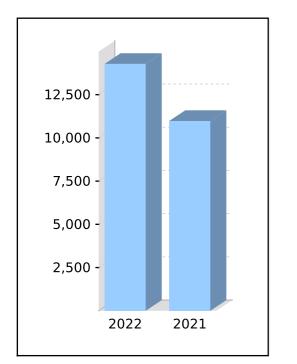
Lisa Martyr 25 Lysterfield Rise Upper Coomera, Queensland, 4209, Australia

Your Details

Date of Birth :	01/09/1969
Age:	52
Tax File Number:	158739809
Date Joined Fund:	23/09/2015
Service Period Start Date:	24/01/1990
Date Left Fund:	
Member Code:	MARLIS00001A
Account Start Date:	23/09/2015
Account Phase:	Accumulation Phase
Account Description:	Accumulation

Nominated Beneficiaries:	N/A
Nomination Type:	N/A
Vested Benefits:	14,278.97
Total Death Benefit:	14,278.97
Disability Benefit:	0.00

Your Balance		Your D
Total Benefits	14,278.97	
Preservation Components		Opening
Preserved	14,278.97	Increase
Unrestricted Non Preserved		Employe
Restricted Non Preserved		Personal
Tax Components		Personal
Tax Free	7,155.66	Governm Other Co
Taxable	7,123.31	Proceed
Investment Earnings Rate	30.08%	Transfer



DocuSigned by:

F8B3408F4CDF426

Your Detailed Account Summary		
Opening balance at 01/07/2021	This Year 10,976.95	Last Year 9,461.78
Increases to Member account during the period		
Employer Contributions		
Personal Contributions (Concessional)		
Personal Contributions (Non Concessional)		
Government Co-Contributions		
Other Contributions		
Proceeds of Insurance Policies		
Transfers In		
Net Earnings	3,259.25	1,464.57
Internal Transfer In		
Decreases to Member account during the period		
Pensions Paid		
Contributions Tax		
Income Tax	(42.77)	(50.60)
No TFN Excess Contributions Tax		
Excess Contributions Tax		
Refund Excess Contributions		
Division 293 Tax		
Insurance Policy Premiums Paid		
Management Fees		
Member Expenses		
Benefits Paid/Transfers Out		
Superannuation Surcharge Tax		
Internal Transfer Out		
Closing balance at 30/06/2022	14,278.97	10,976.95

DocuSigned by:

Lisa Martyr 4FB82DF8DF3E4BA..

Minutes of a meeting of the Director(s) held on 01 March 2023 at 30/340 Hope Island Road, Hope Island, Queensland 4212



•	
PRESENT:	Lisa Martyr and Anthony Martyr
MINUTES:	The Chair reported that the minutes of the previous meeting had been signed as a true record.
FINANCIAL STATEMENTS OF SUPERANNUATION FUND:	It was resolved that the financial statements would be prepared as special purpose financial statements as, in the opinion of the directors of the Trustee Company, the Superannuation Fund is not a reporting entity and therefore is not required to comply with all Australian Accounting Standards.
	The Chair tabled the financial statements and notes to the financial statements of the Superannuation Fund in respect of the year ended 30 June 2022 and it was resolved that such statements be and are hereby adopted as tabled.
TRUSTEE'S DECLARATION:	It was resolved that the trustee's declaration of the Superannuation Fund be signed.
ANNUAL RETURN:	Being satisfied that the Fund had complied with the requirements of the Superannuation Industry (Supervision) Act 1993 (SISA) and Regulations during the year ended 30 June 2022, it was resolved that the annual return be approved, signed and lodged with the Australian Taxation Office.
INVESTMENT STRATEGY:	The allocation of the Fund's assets and the Fund's investment performance over the financial year were reviewed and found to be within the acceptable ranges outlined in the investment strategy. After considering the risk, rate of return, diversification and liquidity of the investments and the ability of the Fund to discharge its existing liabilities, it was resolved that the investment strategy continues to reflect the purposes and circumstances of the Fund and its members. Accordingly, no changes in the investment strategy were required.
INSURANCE COVER:	The trustee(s) reviewed the current life and total and permanent disability insurance coverage on offer to the members and resolved that the current insurance arrangements were appropriate for the Fund.
ALLOCATION OF INCOME:	It was resolved that the income of the Fund would be allocated to the members based on their average daily balance (an alternative allocation basis may be percentage of opening balance).
INVESTMENT ACQUISITIONS:	It was resolved to ratify the investment acquisitions throughout the financial year ended 30 June 2022.
INVESTMENT DISPOSALS:	It was resolved to ratify the investment disposals throughout the financial year ended 30 June 2022.
AUDITORS:	It was resolved that
	Super Audits
	of
	Box 3376, RUNDLE MALL, South Australia 5000
	act as auditors of the Fund for the next financial year.
TAX AGENTS:	It was resolved that
	Simmons Livingstone & Associates
	act as tax agents of the Fund for the next financial year.
TRUSTEE STATUS:	Each of the trustee(s) confirmed that they are qualified to act as trustee(s) of the

Minutes of a meeting of the Director(s)

held on 01 March 2023 at 30/340 Hope Island Road, Hope Island, Queensland 4212



Fund and that they are not disqualified persons as defined by s 120 of the SISA.

CONTRIBUTIONS RECEIVED:

It was resolved that the contributions during the year be allocated to members on the basis of the schedule provided by the principal Fund employer.

CLOSURE:

All resolutions for this meeting were made in accordance with the SISA and Regulations.

There being no further business the meeting then closed.

Signed as a true record -

DocuSigned by:

Lisa Martyr 4FB82DF8DF3E4B

Anthony Martyr

Chairperson

Martyr Superannuation Fund Investment Summary Report

As at 30 June 2022



Investment	Units	Market Price	Market Value	Average Cost	Accounting Cost	Unrealised Gain/(Loss)	Gain/ (Loss)%	Portfolio Weight%
Cash/Bank Accounts								
CBA ***7741		11,344.080000	11,344.08	11,344.08	11,344.08			2.37 %
Westpac ***6671		24,130.900000	24,130.90	24,130.90	24,130.90			5.04 %
			35,474.98		35,474.98			7.41 %
Plant and Equipment (at written down	value) - Unitised	d						
MARTAS1Bli Blinds nds	1.00	357.030000	357.03	363.00	363.00	(5.97)	(1.64) %	0.07 %
MARTAS1_P Plant & Equipment per QSR LANT&EQUI PM	1.00	0.000000	0.00	4,373.00	4,373.00	(4,373.00)	(100.00) %	0.00 %
MARTAS1_S Security Screen ECURITYSC RE	1.00	175.450000	175.45	429.00	429.00	(253.55)	(59.10) %	0.04 %
MARTAS1_S Smoke Alarms MOKEALAR MS	1.00	371.000000	371.00	845.00	845.00	(474.00)	(56.09) %	0.08 %
			903.48		6,010.00	(5,106.52)	(84.97) %	0.19 %
Real Estate Properties (Australian - Real Estate	esidential)							
89KINSELLA 26/1 McKenzie Road, Mango Hill Q 4509	1.00	442,500.000000	442,500.00	352,973.46	352,973.46	89,526.54	25.36 %	92.40 %
			442,500.00		352,973.46	89,526.54	25.36 %	92.40 %
			478,878.46		394,458.44	84,420.02	21.40 %	100.00 %

DocuSigned by: -DocuSigned by: Lisa Martyr F8B3408F4CDF 4FB82DF8DF3E4B

Martyr Superannuation Fund Investment Movement Report

As at 30 June 2022

Investment O	Opening Ba	lance	Addition	IS		Disposals		С		
	Units	Cost	Units	Cost	Units	Cost	Accounting Profit/(Loss)	Units	Cost	Market Value
Bank Accounts										
CBA ***7741										
		15,129.03		15,454.07		(19,239.02)			11,344.08	11,344.08
Westpac ***66	71									
		27,758.91		16,591.99		(20,220.00)			24,130.90	24,130.90
	-	42,887.94		32,046.06		(39,459.02)			35,474.98	35,474.98
Plant and Equipm	nent (at written	down value) - Unitis	ed							
MARTAS1Blind	ds - Blinds									
			1.00	363.00				1.00	363.00	357.03
MARTAS1_PL	ANT&EQUIPM ·	- Plant & Equipment p	er QSR							
	1.00	4,373.00						1.00	4,373.00	0.00
MARTAS1_SE	CURITYSCRE	- Security Screen								
	1.00	429.00						1.00	429.00	175.45
MARTAS1_SM	IOKEALARMS -	Smoke Alarms								
	1.00	845.00						1.00	845.00	371.00
	_	5,647.00		363.00					6,010.00	903.48
Real Estate Prope	erties (Australi	an - Residential)								
26/1McKenzie	- 26/1 McKenzie	e Road, Mango Hill C	4509							
	1.00	352,973.46						1.00	352,973.46	442,500.00
	_	352,973.46							352,973.46	442,500.00
	-	401,508.40		32,409.06		(39,459.02)			394,458.44	478,878.46



Martyr Superannuation Fund Investment Performance

As at 30 June 2022

Investment	Opening Value	Purchases / Additions	Sales / Reductions	Closing Value	Realised Market Gain	Unrealised Market Gain	Net Income	Income and Market Gain	Return %
Bank Accounts									
CBA ***7741	15,129.03	0.00	0.00	11,344.08	0.00	0.00	13.32	13.32	0.09 %
Westpac ***6671	27,758.91	0.00	0.00	24,130.90	0.00	0.00	2.60	2.60	0.01 %
	42,887.94	0.00	0.00	35,474.98	0.00	0.00	15.92	15.92	0.04 %
Plant and Equipment (at written down	n value) - Unitised								
MARTAS1BI Blinds	0.00	363.00	0.00	357.03	0.00	(5.97)	(5.97)	(11.94)	(3.29) %
MARTAS1_ Plant & Equipment per QSR	2,911.00	0.00	0.00	1,819.00	0.00	(1,092.00)	(1,092.00)	(2,184.00)	(75.03) %
MARTAS1_ Security Screen	186.18	0.00	0.00	175.45	0.00	(10.73)	0.00	(10.73)	(5.76) %
MARTAS1_ Smoke Alarms	412.22	0.00	0.00	371.00	0.00	(41.22)	(41.22)	(82.44)	(20.00) %
	3,509.40	363.00	0.00	2,722.48	0.00	(1,149.92)	(1,139.19)	(2,289.11)	(59.11) %
Real Estate Properties (Australian - F	Residential)								
89KINSELL 26/1 McKenzie Road, Mango Hill Q 4509	371,490.60	0.00	0.00	442,500.00	0.00	71,009.40	776.61	71,786.01	19.32 %
	371,490.60	0.00	0.00	442,500.00	0.00	71,009.40	776.61	71,786.01	19.32 %
	417,887.94	363.00	0.00	480,697.46	0.00	69,859.48	(346.66)	69,512.82	16.62 %

