Trustees Declaration

The trustees have determined that the Fund is not a reporting entity and that these special purpose financial statements should be prepared in accordance with the accounting policies described in Note 1 to the financial statements.

The trustees declare that:

- (i) the financial statements and notes to the financial statements for the year ended 30 June 2019 present fairly, in all material respects, the financial position of the Superannuation Fund at 30 June 2019 and the results of its operations for the year ended on that date in accordance with the accounting policies described in Note 1 to the financial statements;
- (ii) the financial statements and notes to the financial statements have been prepared in accordance with the requirements of the trust deed; and
- (iii) the operation of the superannuation fund has been carried out in accordance with its trust deed and in compliance with the requirements of the Superannuation Industry (Supervision) Act 1993 and associated Regulations during the year ended 30 June 2019.

Specifically, the trustees declare that:

- in accordance with s120 of the Superannuation Industry (Supervision) Act 1993, no individual trustee has been or is a disqualified person;
- the Fund has satisfactory title to all assets, all assets are unencumbered and free from charge as prescribed by s50 of the Superannuation Industry (Supervision) Act 1993 and reg13.14 of the Superannuation Industry (Supervision) Act 1994; and
- to the knowledge of the trustees, there have been no events or transactions subsequent to the balance date which could have a material impact on the Fund. Where such events have occurred, the effect of such events has been accounted and noted in the Fund's financial statements.

Signed in accordance with a resolution of the trustees by:

| Andrzej Włoszczak |
|-------------------|
| Trustee |
| |
| Barbara Wloszczak |
| Trustee |
| |
| Michael Wloszczak |
| Trustee |
| |
| Nadia Wloszczak |

Trustee

Trustees Declaration

30 June 2019

Statement of Financial Position

As at 30 June 2019

| | Note | 2019 | 2018 |
|---|--------|------------|------------|
| | | \$ | \$ |
| Assets | | | |
| Investments | | | |
| Units in Unlisted Unit Trusts (Australian) | 2 | 301,733.09 | 301,733.09 |
| Total Investments | _ | 301,733.09 | 301,733.09 |
| Other Assets | | | |
| Distributions Receivable | | 20,339.24 | 20,724.13 |
| NAB Business ***3001 | | 29,703.30 | 13,248.07 |
| Income Tax Refundable | | 130.50 | 539.10 |
| Total Other Assets | _ | 50,173.04 | 34,511.30 |
| Total Assets | _ | 351,906.13 | 336,244.39 |
| Less: | | | |
| Liabilities | | | |
| PAYG Payable | | 693.00 | 0.00 |
| Deferred Tax Liability | | 6,172.81 | 6,172.81 |
| Total Liabilities | _ | 6,865.81 | 6,172.81 |
| Net assets available to pay benefits | _ = | 345,040.32 | 330,071.58 |
| Represented by: | | | |
| Liability for accrued benefits allocated to members' accounts | 4, 5 | | |
| Wloszczak, Andrzej - Accumulation | | 64,562.83 | 61,762.17 |
| Wloszczak, Barbara - Accumulation | | 64,874.78 | 62,060.65 |
| Wloszczak, Michael - Accumulation | | 166,435.72 | 159,214.82 |
| Wloszczak, Nadia - Accumulation | | 49,166.99 | 47,033.94 |
| Total Liability for accrued benefits allocated to members' accounts | _ | 345,040.32 | 330,071.58 |

Operating Statement

| | Note | 2019 | 2018 |
|--|--------------|-----------|-------------|
| | | \$ | \$ |
| Income | | | |
| Investment Income | | | |
| Trust Distributions | 7 | 20,339.24 | 20,723.89 |
| Total Income | - | 20,339.24 | 20,723.89 |
| Expenses | | | |
| Accountancy Fees | | 1,320.00 | 1,760.00 |
| ATO Supervisory Levy | | 259.00 | 259.00 |
| Auditor's Remuneration | | 660.00 | 770.00 |
| Bank Charges | | 120.00 | 119.88 |
| Insurance | | 370.00 | 370.00 |
| Investment Losses | | | |
| Changes in Market Values | 8 | 0.00 | (50,000.01) |
| Total Expenses | - | 2,729.00 | (46,721.13) |
| Benefits accrued as a result of operations before income tax | - | 17,610.24 | 67,445.02 |
| Income Tax Expense | 9 | 2,641.50 | 7,616.90 |
| Benefits accrued as a result of operations | _ | 14,968.74 | 59,828.12 |

Detailed Operating Statement

| | 2019 | 2018 |
|--|-----------|-----------|
| | \$ | \$ |
| Income | | |
| Investment Income Trust Distributions | | |
| 51-53 Capella Crescent Unit Turst | 20,339.24 | 20,723.89 |
| | 20,339.24 | 20,723.89 |
| Changes in Market Values | 0.00 | 0.00 |
| Total Income | 20,339.24 | 20,723.89 |
| Expenses | | |
| Accountancy Fees | 1,320.00 | 1,760.00 |
| ATO Supervisory Levy | 259.00 | 259.00 |
| Auditor's Remuneration | 660.00 | 770.00 |
| Bank Charges | 120.00 | 119.88 |
| Insurance | 370.00 | 370.00 |
| | 2,729.00 | 3,278.88 |
| Total Expenses | 2,729.00 | 3,278.88 |
| Benefits accrued as a result of operations before income tax | 17,610.24 | 17,445.01 |
| Income Tax Expense | | |
| Income Tax Expense | 2,641.50 | 7,616.90 |
| Total Income Tax | 2,641.50 | 7,616.90 |
| Benefits accrued as a result of operations | 14,968.74 | 9,828.11 |

Statement of Taxable Income

| | 2019 \$ |
|--|------------|
| Benefits accrued as a result of operations | 17,610.24 |
| Less | |
| Accounting Trust Distributions | 20,339.24 |
| | 20,339.24 |
| Add | |
| Taxable Trust Distributions | 20,339.00 |
| | 20,339.00 |
| Taxable Income or Loss | 17,610.00 |
| Income Tax on Taxable Income or Loss | 2,641.50 |
| | |
| CURRENT TAX OR REFUND | 2,641.50 |
| Supervisory Levy | 259.00 |
| Income Tax Instalments Paid | (2,772.00) |
| AMOUNT DUE OR REFUNDABLE | 128.50 |

Deferred Tax Reconciliation

For The Period 01 July 2018 - 30 June 2019

| Investment Code Investment Name | Revaluation/Tax Deferred | Permanent Difference (Non- Assessable) | Temporary Difference (Assessable) | Temporary Difference (Accumulation Portion) |
|--|-----------------------------|--|---|--|
| | | | | |
| | | | | |
| Deferred Tax Liability (Asset) Summary | | | | |
| Opening Balance | 6,172.81 | | | |
| Current Year Transactions | 0.00 | | | |
| Total Capital Losses | 0.00 | | | |
| Total Tax Losses | 0.00 | | | |
| Deferred Tax WriteBacks/Adjustment | 0.00 | | | |
| Capital Loss carried forward recouped | 0.00 | | | |
| Tax Loss carried forward recouped | 0.00 | | | |
| Closing Balance | 6,172.81 | _ | | |

Notes to the Financial Statements

For the year ended 30 June 2019

Note 1: Summary of Significant Accounting Policies

The trustees have prepared the financial statements on the basis that the Superannuation Fund is a non-reporting entity because there are no users dependent on general purpose financial statements. The financial statements are therefore special purpose financial statements that have been prepared in order to meet the requirements of the Superannuation Industry (Supervision) Act 1993 and associated Regulations, the trust deed of the Fund and the needs of members.

The financial statements have been prepared on a cash basis and are based on historical costs, except for investments which have been measured at market value.

The following significant accounting policies, which are consistent with the policies applied in the previous period unless otherwise stated, have been adopted in the preparation of the financial statements.

The financial statements were authorised for issue by the Trustee(s).

a. Measurement of Investments

The Fund initially recognises:

- (i) an investment when it controls the future economic benefits expected to flow from the asset. For financial assets, the trade date is considered to be the date on which control of the future economic benefits attributable to the asset passes to the Fund; and
- (ii) a financial liability on the date it becomes a party to the contractual provisions of the instrument.

Investments of the Fund have been measured at market value, which refers to the amount that a willing buyer could reasonably be expected to pay to acquire an asset from a willing seller if the following assumptions were made:

- that the buyer and the seller deal with each other at arm's length in relation to the sale;
- that the sale occurred after proper marketing of the asset; and
- that the buyer and the seller acted knowledgeably and prudentially in relation to the sale.

Market value has been determined as follows:

- (i) shares and other securities listed on the Australian Securities Exchange by reference to the relevant market quotations at the end of the reporting period;
- (ii) units in managed funds by reference to the unit redemption price at the end of the reporting period;
- (iii) fixed-interest securities by reference to the redemption price at the end of the reporting period;
- (iv) unlisted investments are stated at trustees' assessment based on estimated market value at balance date or where necessary, an external valuer's opinion; and
- (v) investment properties at the trustees' assessment of the market value or where necessary a qualified independent valuer's opinion at the end of reporting period.

Financial liabilities, such as trade creditors and other payables, are measured at the gross value of the outstanding balance at the end of the reporting period. The trustees have determined that the gross values of the Fund's financial liabilities is equivalent to their market values. Any remeasurement changes in the gross values of non-current financial liabilities (including liabilities for members' accrued benefits) are recognised in the operating statement in the periods in which they occur.

b. Cash and Cash Equivalents

Cash and cash equivalents include cash on hand and at call, deposits with banks and short-term, highly liquid investments that are readily convertible to cash and subject to an insignificant risk of change in value.

c. Revenue

Revenue is recognised to the extent that it is probable that the economic benefits will flow to the Fund and the revenue can be reliably measured. Revenue is recognised at the fair value of the consideration received or receivable.

Notes to the Financial Statements

For the year ended 30 June 2019

Interest revenue

Interest revenue is recognised in respect of fixed-interest securities, and cash and cash equivalent balances. Interest revenue is recognised upon receipt.

Dividend revenue

Dividend revenue is recognised when the dividend has been paid or, in the case of dividend reinvestment schemes, when the dividend is credited to the benefit of the fund.

Rental revenue

Rental revenue arising from operating leases on investment properties is recognised upon receipt.

Distribution revenue

Distributions from unit trusts and managed funds are recognised as at the date the unit value is quoted ex-distribution and if not received at the end of the reporting period, are reflected in the statement of financial position as a receivable at market value.

Remeasurement changes in market values

Remeasurement changes in the market values of assets are recognised as income and determined as the difference between the market value at year-end or consideration received (if sold during the year) and the market value as at the prior year-end or cost (if acquired during the period).

Contributions

Contributions and transfers in are recognised when the control and the benefits from the revenue have been attained and are recorded by the Fund, gross of any taxes, in the period to which they relate.

d. Liability for Accrued Benefits

The liability for accrued benefits represents the Fund's present obligation to pay benefits to members and beneficiaries, and has been calculated as the difference between the carrying amount of the assets and the carrying amount of the other payables and income tax liabilities as at the end of the reporting period.

e. Income Tax

The income tax expense (income) for the year comprises current income tax expense (income) and deferred tax expense (income).

Current tax expense charged to profit or loss is the tax payable on taxable income. Current tax liabilities (assets) are therefore measured at the amounts expected to be paid to (recovered from) the relevant taxation authority.

Deferred income tax expense reflects movements in deferred tax liability balances during the year as well as unused tax losses.

No deferred income tax is recognised from the initial recognition of an asset or liability where there is no effect on accounting or taxable profit or loss.

Deferred tax assets and liabilities are calculated at the tax rates that are expected to apply to the period when the asset is realised or the liability is settled, and their measurement also reflects the manner in which the trustees expect to recover or settle the carrying amount of the related asset or liability.

Deferred tax assets relating to temporary differences and unused tax losses are recognised only to the extent that it is probable that future taxable profit will be available against which the benefits of the deferred tax asset can be utilised.

f. Critical Accounting Estimates and Judgements

The preparation of financial statements requires the trustees to make judgements, estimates and assumptions that affect the application of accounting policies and the reported amounts of assets and liabilities, income and expenses. Actual results may differ from these estimates.

Notes to the Financial Statements

For the year ended 30 June 2019

Estimates and underlying assumptions are reviewed on an ongoing basis. Revisions to accounting estimates are recognised in the period in which the estimate is revised and in any future period affected.

| Note 2: Units in Unlisted Unit Trusts (Australian) | 2019 | 2018 |
|---|------------|------------|
| | \$ | \$ |
| 51-53 Capella Crescent Unit Turst | 301,733.09 | 301,733.09 |
| | 301,733.09 | 301,733.09 |
| | | |
| Note 3: Banks and Term Deposits | | |
| | 2019 | 2018 |
| Banks | \$ | \$ |
| NAB Business ***3001 | 29,703.30 | 13,248.07 |
| | 29,703.30 | 13,248.07 |
| | | |
| Note 4: Liability for Accrued Benefits | 2019 | 2018 |
| | \$ | \$ |
| Liability for accrued benefits at beginning of year | 330,071.58 | 270,243.46 |
| Benefits accrued as a result of operations | 14,968.74 | 59,828.12 |
| Current year member movements | 0.00 | 0.00 |
| Liability for accrued benefits at end of year | 345,040.32 | 330,071.58 |

Note 5: Vested Benefits

Vested benefits are benefits that are not conditional upon continued membership of the fund (or any factor other than resignation from the plan) and include benefits which members were entitled to receive had they terminated their fund membership as at the end of the reporting period.

| | 2019 \$_ | 2018 \$ |
|-----------------|-------------|------------|
| Vested Benefits | 345,040.32 | 330,071.58 |

Note 6: Guaranteed Benefits

Notes to the Financial Statements

For the year ended 30 June 2019

No guarantees have been made in respect of any part of the liability for accrued benefits.

| Note 7: Trust Distributions | 2019 \$ | 2018 \$ |
|--|------------|------------|
| 51-53 Capella Crescent Unit Turst | 20,339.24 | 20,723.89 |
| | 20,339.24 | 20,723.89 |
| Note 8:Unrealised Movements in Market Value | 2019 \$ | 2018 \$ |
| Units in Unlisted Unit Trusts (Australian) | | |
| 51-53 Capella Crescent Unit Turst | 0.00 | 50,000.01 |
| | 0.00 | 50,000.01 |
| Total Unrealised Movement | 0.00 | 50,000.01 |
| Realised Movements in Market Value | 2019 \$ | 2018 \$ |
| Total Realised Movement | 0.00 | 0.00 |
| Changes in Market Values | 0.00 | 50,000.01 |
| Note 9: Income Tax Expense The components of tax expense comprise | 2019 \$ | 2018 \$ |
| Current Tax | 2,641.50 | 2,616.90 |
| Deferred Tax Liability/Asset | 0.00 | 5,000.00 |
| Income Tax Expense | 2,641.50 | 7,616.90 |

The prima facie tax on benefits accrued before income tax is reconciled to the income tax as follows:

Prima facie tax payable on benefits accrued before income tax at 15%

Notes to the Financial Statements

| Less: Tax effect of: | | |
|--------------------------------------|----------|----------|
| Increase in MV of Investments | 0.00 | 7,500.00 |
| Accounting Trust Distributions | 3,050.89 | 3,108.58 |
| Add: Tax effect of: | | |
| Taxable Trust Distributions | 3,050.85 | 3,108.60 |
| Rounding | 0.00 | 0.13 |
| Income Tax on Taxable Income or Loss | 2,641.50 | 2,616.90 |
| Less credits: | | |
| Current Tax or Refund | 2,641.50 | 2,616.90 |
| | | |

Members Summary Report As at 30 June 2019

| | | Increases | | | Decreases | | | | | | |
|--------------------|----------------------|-----------------|-----------------|-----------------------|------------------|----------------------|---------------|---------------------------------|-----------------------|--------------------|--------------------|
| Opening Balance | Contributions | Transfers In | Net Earnings | Insurance Proceeds | Pensions Paid | Contributions Tax | Taxes Paid | Benefits Paid/ Transfers Out | Insurance Premiums | Member Expenses | Closing Balance |
| Andrzej Włoszcz | zak (Age: 66) | | | | | | | | | | |
| WLOAND00001A | A - Accumulation | | | | | | | | | | |
| 61,762.17 | | | 3,294.88 | | | | 494.22 | | | | 64,562.83 |
| 61,762.17 | | | 3,294.88 | | | | 494.22 | | | | 64,562.83 |
| Barbara Wloszc | zak (Age: 66) | | | | | | | | | | |
| WLOBAR00001A | A - Accumulation | | | | | | | | | | |
| 62,060.65 | | | 3,310.73 | | | | 496.60 | | | | 64,874.78 |
| 62,060.65 | | | 3,310.73 | | | | 496.60 | | | | 64,874.78 |
| Michael Wloszcz | zak (Age: 41) | | | | | | | | | | |
| WLOMIC00001A | - Accumulation | | | | | | | | | | |
| 159,214.82 | | | 8,495.17 | | | | 1,274.27 | | | | 166,435.72 |
| 159,214.82 | | | 8,495.17 | | | | 1,274.27 | | | | 166,435.72 |
| Nadia Włoszcza | k (Age: 40) | | | | | | | | | | |
| WLONAD00001A | A - Accumulation | | | | | | | | | | |
| 47,033.94 | | | 2,509.46 | | | | 376.41 | | | | 49,166.99 |
| 47,033.94 | | | 2,509.46 | | | | 376.41 | | | | 49,166.99 |
| 330,071.58 | | | 17,610.24 | | | | 2,641.50 | | | | 345,040.32 |

Andrzej Wloszczak 313a South Road

Brighton East, Victoria, 3187, Australia

| Υď | וור | r | I) | Δ, | ta. | ıl | C |
|----|-----|---|----|----|-----|----|---|
| | | | | | | | |

Date of Birth: 15/05/1953

Age: 66
Tax File Number: Provided
Date Joined Fund: 01/07/2015

Service Period Start Date:

Date Left Fund:

Member Code: WLOAND00001A
Account Start Date 01/07/2015

Account Phase: Accumulation Phase

Account Description: Accumulation

Nominated Beneficiaries

N/A

Vested Benefits 64,562.83
Total Death Benefit 64,562.83

Current Salary 0.00
Previous Salary 0.00

Disability Benefit 0.00

Your Balance

Total Benefits 64,562.83

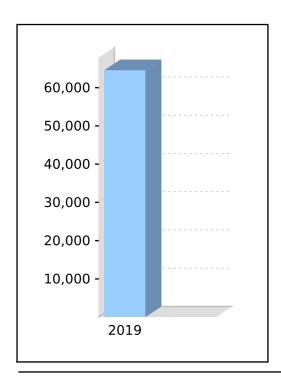
Preservation Components

Preserved 50,551.49 Unrestricted Non Preserved 14,011.34

Restricted Non Preserved

Tax Components

Tax Free 23,200.00 Taxable 41,362.83



Your Detailed Account Summary

This Year

64,562.83

Opening balance at 01/07/2018 61,762.17

Increases to Member account during the period

Employer Contributions

Personal Contributions (Concessional)

Personal Contributions (Non Concessional)

Government Co-Contributions

Other Contributions

Proceeds of Insurance Policies

Transfers In

Net Earnings 3,294.88

Internal Transfer In

Decreases to Member account during the period

Pensions Paid

Contributions Tax

Income Tax 494.22

No TFN Excess Contributions Tax

Excess Contributions Tax

Refund Excess Contributions

Division 293 Tax

Insurance Policy Premiums Paid

Management Fees

Member Expenses

Benefits Paid/Transfers Out

Superannuation Surcharge Tax

Internal Transfer Out

Closing balance at 30/06/2019

Barbara Wloszczak 313a South Road

Brighton East, Victoria, 3187, Australia

| Υď | וור | r | I) | Δ, | ta. | ıl | C |
|----|-----|---|----|----|-----|----|---|
| | | | | | | | |

Date of Birth: 23/06/1953

Age: 66
Tax File Number: Provided
Date Joined Fund: 01/07/2015

Service Period Start Date:

Date Left Fund:

Member Code: WLOBAR00001A
Account Start Date 01/07/2015

Account Phase: Accumulation Phase

Account Description: Accumulation

Nominated Beneficiaries

N/A

Vested Benefits 64,874.78

Total Death Benefit 64,874.78

Current Salary 0.00

Previous Salary 0.00
Disability Benefit 0.00

Your Balance

Total Benefits 64,874.78

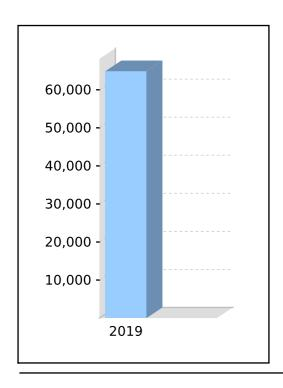
Preservation Components

Preserved 50,796.05 Unrestricted Non Preserved 14,078.73

Restricted Non Preserved

Tax Components

Tax Free 22,500.00
Taxable 42,374.78



Your Detailed Account Summary

This Year

64,874.78

Opening balance at 01/07/2018 62,060.65

Increases to Member account during the period

Employer Contributions

Personal Contributions (Concessional)

Personal Contributions (Non Concessional)

Government Co-Contributions

Other Contributions

Proceeds of Insurance Policies

Transfers In

Net Earnings 3,310.73

Internal Transfer In

Decreases to Member account during the period

Pensions Paid

Contributions Tax

Income Tax 496.60

No TFN Excess Contributions Tax

Excess Contributions Tax

Refund Excess Contributions

Division 293 Tax

Insurance Policy Premiums Paid

Management Fees

Member Expenses

Benefits Paid/Transfers Out

Superannuation Surcharge Tax

Internal Transfer Out

Closing balance at 30/06/2019

Michael Wloszczak 251 Como Parade East Parkdale, Victoria, 3195, Australia

Your Details

Date of Birth: 30/04/1978

Age: 41
Tax File Number: Provided
Date Joined Fund: 01/07/2015

Service Period Start Date:

Date Left Fund:

Member Code: WLOMIC00001A
Account Start Date 01/07/2015

Account Phase: Accumulation Phase

Account Description: Accumulation

Nominated Beneficiaries

N/A

Vested Benefits 166,435.72

Total Death Benefit 166,435.72

Current Salary 0.00
Previous Salary 0.00

Disability Benefit 0.00

Your Balance

Total Benefits 166,435.72

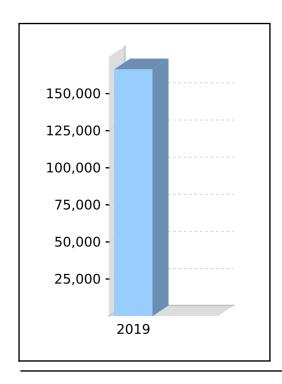
Preservation Components

Preserved 166,435.72

Unrestricted Non Preserved Restricted Non Preserved

Tax Components

Tax Free 81,705.00
Taxable 84,730.72



Your Detailed Account Summary

This Year

Opening balance at 01/07/2018 159,214.82

Increases to Member account during the period

Employer Contributions

Personal Contributions (Concessional)

Personal Contributions (Non Concessional)

Government Co-Contributions

Other Contributions

Proceeds of Insurance Policies

Transfers In

Net Earnings 8,495.17

Internal Transfer In

Decreases to Member account during the period

Pensions Paid

Contributions Tax

Income Tax 1,274.27

No TFN Excess Contributions Tax

Excess Contributions Tax

Refund Excess Contributions

Division 293 Tax

Insurance Policy Premiums Paid

Management Fees

Member Expenses

Benefits Paid/Transfers Out

Superannuation Surcharge Tax

Internal Transfer Out

Closing balance at 30/06/2019

166,435.72

Nadia Włoszczak 251 Como Parade East

Parkdale, Victoria, 3195, Australia

Your Details

Date of Birth: 28/09/1978

Age: 40
Tax File Number: Provided
Date Joined Fund: 01/07/2015

Service Period Start Date:

Date Left Fund:

Member Code: WLONAD00001A
Account Start Date 01/07/2015

Account Phase: Accumulation Phase

Account Description: Accumulation

Nominated Beneficiaries

N/A

Vested Benefits 49,166.99
Total Death Benefit 49,166.99

Current Salary 0.00
Previous Salary 0.00
Disability Benefit 0.00

Your Balance

Total Benefits 49,166.99

Preservation Components

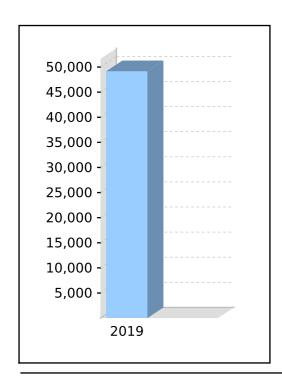
Preserved 49,166.99

Unrestricted Non Preserved Restricted Non Preserved

Tax Components

Tax Free

Taxable 49,166.99



Your Detailed Account Summary

This Year

Opening balance at 01/07/2018 47,033.94

Increases to Member account during the period

Employer Contributions

Personal Contributions (Concessional)

Personal Contributions (Non Concessional)

Government Co-Contributions

Other Contributions

Proceeds of Insurance Policies

Transfers In

Net Earnings 2,509.46

Internal Transfer In

Decreases to Member account during the period

Pensions Paid

Contributions Tax

Income Tax 376.41

No TFN Excess Contributions Tax

Excess Contributions Tax

Refund Excess Contributions

Division 293 Tax

Insurance Policy Premiums Paid

Management Fees

Member Expenses

Benefits Paid/Transfers Out

Superannuation Surcharge Tax

Internal Transfer Out

Closing balance at 30/06/2019 49,166.99

Investment Summary Report

As at 30 June 2019

| Investment | Units | Market Price | Market Value | Average Cost | Accounting Cost | Unrealised Gain/(Loss) | Gain/ (Loss)% | Portfolio Weight% |
|---|------------|---------------|--------------|--------------|-----------------|---------------------------|------------------|----------------------|
| Cash/Bank Accounts | | | | | | | | |
| NAB Business ***3001 | | 29,703.300000 | 29,703.30 | 29,703.30 | 29,703.30 | | | 8.96 % |
| | | | 29,703.30 | | 29,703.30 | | 0.00 % | 8.96 % |
| Units in Unlisted Unit Trusts (Austral | ian) | | | | | | | |
| 5153CAPELL 51-53 Capella Crescent Unit Turst | 240,005.00 | 1.257195 | 301,733.09 | 1.00 | 240,005.00 | 61,728.09 | 25.72 % | 91.04 % |
| | | | 301,733.09 | | 240,005.00 | 61,728.09 | 25.72 % | 91.04 % |
| | | | 331,436.39 | | 269,708.30 | 61,728.09 | 22.89 % | 100.00 % |

Minutes of a meeting of the Trustee(s)

held on 30 June 2019 at 313a South Road, Brighton East, Victoria 3187

| PRESENT: | Andrzej Włoszczak, Barbara Włoszczak, Michael Włoszczak and Nadia |
|----------|---|
| | |

Wloszczak

MINUTES: The Chair reported that the minutes of the previous meeting had been signed

as a true record.

FINANCIAL STATEMENTS OF SUPERANNUATION FUND:

It was resolved that the financial statements would be prepared as special purpose financial statements as, in the opinion of the trustee(s), the

Superannuation Fund is a non-reporting entity and therefore is not required to

comply with all Australian Accounting Standards.

The Chair tabled the financial statements and notes to the financial statements of the Superannuation Fund in respect of the year ended 30 June 2019 and it was resolved that such statements be and are hereby adopted as tabled.

TRUSTEE'S DECLARATION: It was resolved that the trustee's declaration of the Superannuation Fund be

signed.

ANNUAL RETURN: Being satisfied that the Fund had complied with the requirements of the

Superannuation Industry (Supervision) Act 1993 (SISA) and Regulations during the year ended 30 June 2019, it was resolved that the annual return be

approved, signed and lodged with the Australian Taxation Office.

TRUST DEED: The Chair tabled advice received from the Fund's legal adviser confirming that

the fund's trust deed is consistent with all relevant superannuation and trust

law.

INVESTMENT STRATEGY: The allocation of the Fund's assets and the Fund's investment performance

over this financial year were reviewed and found to be within the acceptable ranges outlined in the investment strategy. After considering the risk, rate of return and liquidity of the investments and the ability of the Fund to discharge its existing liabilities, it was resolved that the investment strategy continues to reflect the purposes and circumstances of the Fund and its members. Accordingly, no changes in the investment strategy were required.

ALLOCATION OF INCOME: It was resolved that the income of the Fund would be allocated to the members

based on their average daily balance (an alternative allocation basis may be

percentage of opening balance).

AUDITORS: It was resolved that

Anthony William Boys

of

PO Box 3376, Rundle Mall, South Australia 5000

act as auditors of the Fund for the next financial year.

TAX AGENTS: It was resolved that

PDK Financial Synergy Pty Ltd

act as tax agents of the Fund for the next financial year.

TRUSTEE STATUS: Each of the trustee(s) confirmed that they are qualified to act as trustee(s) of the

Fund and that they are not disqualified persons as defined by s 120 of the SISA.

CLOSURE: All resolutions for this meeting were made in accordance with the SISA and

Regulations.

Minutes of a meeting of the Trustee(s)

held on 30 June 2019 at 313a South Road, Brighton East, Victoria 3187

| There being no further business the meeting ther | ı closed. |
|--|-----------|
| Signed as a true record – | |
| | |
| | |
| Andrzej Włoszczak | |
| | |
| Chairperson | |

Projected Investment Strategy

Overview

The aim of this strategy is to provide the Members with an income on retirement.

Investment Objectives

The Trustee will at all times act prudently to maximise the rate of return, subject to acceptable risk parameters, and maintenance of appropriate diversification across a broad range of assets.

Having considered the risk profile of the fund and the member's needs and circumstances, the trustee has adopted the following objectives for the investment of assets of the fund;

- to achieve an investment return (based on market values and net of tax and charges) that exceeds the CPI by at least 3% per annum when measured over a rolling 5 year period.
- to have a probability of zero or negative returns in any 12 Month period of less than one in five years; and
- have sufficient liquidity to meet liabilities as and when they fall due.

Investment Strategy

The fund will invest in a portfolio of assets according to market conditions and within the ranges specified below:

Asset Allocation

The targeted asset allocation will be in the following ranges:

| Asset Class | Target Range | <u>Benchmark</u> |
|------------------------------|--------------|------------------|
| Australian Shares | 50 - 95 % | 91 % |
| International Shares | 0 - 0 % | 0 % |
| Cash | 5 - 50 % | 9 % |
| Australian Fixed Interest | 0 - 0 % | 0 % |
| International Fixed Interest | 0 - 0 % | 0 % |
| Mortgages | 0 - 0 % | 0 % |
| Direct Property | 0 - 0 % | 0 % |
| Listed Property | 0 - 0 % | 0 % |
| Other | 0 - 0 % | 0 % |

Quality companies and trusts as supported by research and fundamental analysis will be selected. Direct investments in property, artwork and lease equipment may form part of the strategy provided there is sufficient basis for the decision.

Insurance

The Trustees have considered and consulted Professional Advice where necessary to ensure that all fund members have the correct type and level of insurance. Insurance may be held within or outside the SMSF.

Review and Monitoring

The trustees will monitor and review the fund's investment activities on a regular basis and to communicate with the members should they feel that any change in strategy is necessary in order to achieve the fund's objective.

| Date: | 01/07/2018 |
|---------|------------|
| | |
| | |
| | |
| Andrzei | Wloszczak |

Projected Investment Strategy

| Barbara Wloszczak | | |
|-------------------|--|--|
| Michael Wloszczak | | |
| Nadia Wloszczak | | |