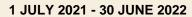
Financial Year Summary



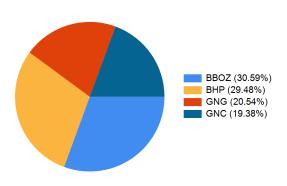


Portfolio Valuation	Account Number	Account Name	Value as at 30 June 2022
Shares	2496534	MR ALEXANDER ROBERT SANDHAM GARNOCK + MR CHRISTOPHER IAN CHARLES GARNOCK <alex GARNOCK SUPERFUND A/C></alex 	\$65,894.26

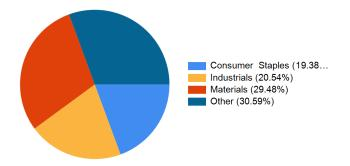
TOTAL PORTFOLIO VALUE \$65,894.26

Allocation as at 30 June 2022

Shares in your portfolio



Sectors in your portfolio



Estimated Interest & Dividends	2021-2022 Financial Year
Est. Franked Dividends	\$7,405.69
Est. Unfranked Dividends	\$542.01
Est. Franking Credits	\$3,173.86
Est. Interest Received from Interest Rate Securities	\$0.00
TOTAL INCOME	\$7,947.70

Fees & Charges	2021-2022 Financial Year
Total Brokerage (inc. GST)	\$3,322.09
Total Subscriptions (inc. GST)	\$0.00
Other Fees (inc. GST)	\$0.00
TOTAL FEES & CHARGES	\$3.322.09

Financial Year Summary

1 JULY 2021 - 30 JUNE 2022



This statement only provides information for CDIA accounts that have been designated as the settlement account for your Commonwealth Securities Limited Share Trading account as at 30 June. Please refer to NetBank for interest income from all other CBA accounts.

The interest shown is net of any non-resident or TFN withholding tax (if applicable). Please refer to Netbank for bank fees paid on your designated CDIA settlement account in the financial year.

The total brokerage outlined does not include any rebates you may have received over the financial year. Refer to your transaction statement records for this information.

This report only includes an estimate of dividends paid for holdings held with Commonwealth Securities Limited as at the ex-dividend date. For instance, any dividends paid prior to holdings being transferred to Commonwealth Securities Limited are not included.

This statement is an estimated summary document only and it is not intended to replace any document which contains information that may be required for taxation purposes. You should therefore refer to your CHESS statements, dividend statements, confirmation contract notes and other investment or bank account statements for your records in this regard. This statement may not include information on accounts which have been closed, switched product type, transferred Holder Identification Number (HIN), or switched Participant Identification Number (PID) during the financial year.

This statement is issued by Commonwealth Securities Limited ABN 60 067 254 399 AFSL 238814, a market participant of ASX and Cboe Australia Pty Ltd (formerly Chi-X Australia Pty Limited), a clearing participant of ASX Clear Pty Limited and a settlement participant of ASX Settlement Pty Limited. Commonwealth Securities Limited is a wholly owned but non-guaranteed subsidiary of the Commonwealth Bank of Australia ABN 48 123 123 124 AFSL 234945 ("CBA"). Information contained in this statement is believed to be accurate at the time the statement is generated. CBA and its subsidiaries do not accept any liability for any errors or omissions contained in this statement, or any responsibility for any action taken in reliance on this statement. This document contains general information only and does not take into account your individual objectives, financial and taxation situations or needs. Before acting on the information, consider the appropriateness of your own objectives, needs, financial and taxation situation and, if necessary, seek appropriate independent financial and taxation advice. CBA is not a registered tax (financial) adviser under the Tax Agent Services Act 2009. If there are any errors in this statement, please contact us.

Address: Commonwealth Securities Limited, Locked Bag 22, Australia Square NSW 1215 | Phone: 13 15 19 | Website: www.commsec.com.au

If you are not satisfied with the service or advice you receive from us, you are entitled to complain. We have established procedures to ensure that all enquiries and complaints are properly dealt with. Please refer to our Financial Services Guide for more information. If an issue has not been resolved to your satisfaction, you can lodge a complaint with the Australian Financial Complaints Authority. AFCA provides fair and independent financial services complaint resolution that is free to consumers. Website: www.afca.org.au, Telephone: 1800 931 678 (free call), Email: info@afca.org.au, In writing to: Australian Financial Complaints Authority, GPO Box 3, Melbourne VIC 3001.

Portfolio Valuation





SHARES - 2496534 - HIN 64607995

MR ALEXANDER ROBERT SANDHAM GARNOCK + MR CHRISTOPHER IAN CHARLES GARNOCK <ALEX GARNOCK SUPERFUND A/C>

Portfolio	Units	Unit Price	Portfolio Value	% of Portfolio
BBOZ - BETA AUST STR BEAR TMF UNITS (BETASHARES AUSTRALIAN STRONG BEAR (HEDGE FUND))	4,081	\$4.9400	\$20,160.14	30.59%
BHP - BHP GROUP LIMITED FPO (ORDINARY FULLY PAID)	471	\$41.2500	\$19,428.75	29.48%
GNC - GRAINCORP LIMITED FPO (ORDINARY FULLY PAID CLASS A)	1,343	\$9.5100	\$12,771.93	19.38%
GNG - GR ENGINEERING LTD FPO (ORDINARY FULLY PAID)	6,976	\$1.9400	\$13,533.44	20.54%
		Sub Total	\$65,894.26	100.00%

Portfolio Valuation

30 JUNE 2022



The total brokerage outlined does not include any rebates you may have received over the financial year. Refer to your transaction statement records for this information.

This report only includes an estimate of dividends paid for holdings held with Commonwealth Securities Limited as at the ex-dividend date. For instance, any dividends paid prior to holdings being transferred to Commonwealth Securities Limited are not included.

This statement is an estimated summary document only and it is not intended to replace any document which contains information that may be required for taxation purposes. You should therefore refer to your CHESS statements, dividend statements, confirmation contract notes and other investment or bank account statements for your records in this regard. This statement may not include information on accounts which have been closed, switched product type, transferred Holder Identification Number (HIN), or switched Participant Identification Number (PID) during the financial year.

This statement is issued by Commonwealth Securities Limited ABN 60 067 254 399 AFSL 238814, a market participant of ASX and Cboe Australia Pty Ltd (formerly Chi-X Australia Pty Limited), a clearing participant of ASX Clear Pty Limited and a settlement participant of ASX Settlement Pty Limited. Commonwealth Securities Limited is a wholly owned but non-guaranteed subsidiary of the Commonwealth Bank of Australia ABN 48 123 123 124 AFSL 234945 ("CBA"). Information contained in this statement is believed to be accurate at the time the statement is generated. CBA and its subsidiaries do not accept any liability for any errors or omissions contained in this statement, or any responsibility for any action taken in reliance on this statement. This document contains general information only and does not take into account your individual objectives, financial and taxation situations or needs. Before acting on the information, consider the appropriateness of your own objectives, needs, financial and taxation situation and, if necessary, seek appropriate independent financial and taxation advice. CBA is not a registered tax (financial) adviser under the Tax Agent Services Act 2009. If there are any errors in this statement, please contact us.

Address: Commonwealth Securities Limited, Locked Bag 22, Australia Square NSW 1215 | Phone: 13 15 19 | Website: www.commsec.com.au

If you are not satisfied with the service or advice you receive from us, you are entitled to complain. We have established procedures to ensure that all enquiries and complaints are properly dealt with. Please refer to our Financial Services Guide for more information. If an issue has not been resolved to your satisfaction, you can lodge a complaint with the Australian Financial Complaints Authority. AFCA provides fair and independent financial services complaint resolution that is free to consumers. Website: www.afca.org.au, Telephone: 1800 931 678 (free call), Email: info@afca.org.au, In writing to: Australian Financial Complaints Authority, GPO Box 3, Melbourne VIC 3001.

1 JULY 2021 - 30 JUNE 2022



MR ALEXANDER ROBERT SANDHAM GARNOCK + MR CHRISTOPHER IAN CHARLES GARNOCK <ALEX GARNOCK SUPERFUND A/C>

SHARES - 2496534 - HIN 64607995

Total Buys and Sells	2021 - 2022 Financial Year
Total Buys (inc. Brokerage + GST)	\$396,044.57
Total Sells (inc. Brokerage + GST)	\$416,864.27

AAC - AUSTRALIAN AGRICULT. FPO (ORDINARY FULLY PAID)										
Date	Туре	Quantity	Unit Price	Trade Value	Brokerage+GST	GST	CNote	Total Value		
27-Jan-2022	Sell	-9,365	\$1.4338	-\$13,427.53	\$41.62	\$3.78	129242415	-\$13,385.91		
16-Dec-2021	Buy	1,360	\$1.4650	\$1,992.40	\$29.95	\$2.72	127677259	\$2,022.35		
23-Nov-2021	Sell	-738	\$1.5000	-\$1,107.00	\$29.95	\$2.72	126765315	-\$1,077.05		
04-Nov-2021	Buy	1,875	\$1.5900	\$2,981.25	\$29.95	\$2.72	125864429	\$3,011.20		
25-Oct-2021	Buy	806	\$1.5350	\$1,237.21	\$29.95	\$2.72	125329768	\$1,267.16		
25-Oct-2021	Sell	-806	\$1.5450	-\$1,245.27	\$29.95	\$2.72	125370317	-\$1,215.32		
04-Oct-2021	Buy	6,868	\$1.4800	\$10,164.64	\$31.50	\$2.86	124457260	\$10,196.14		
				Sub Total	\$222.87	\$20.24		\$818.57		

AMO - AMBI	ERTECH	LIMITED FPO (OF	RDINARY FU	LLY PAID)				
Date	Туре	Quantity	Unit Price	Trade Value	Brokerage+GST	GST	CNote	Total Value
07-Dec-2021	Sell	-34,665	\$.3400	-\$11,786.10	\$36.53	\$3.32	127369020	-\$11,749.57
24-Nov-2021	Sell	-9,024	\$.4250	-\$3,835.20	\$29.95	\$2.72	126770866	-\$3,805.25
25-Oct-2021	Sell	-3,809	\$.4200	-\$1,599.78	\$29.95	\$2.72	125370419	-\$1,569.83
04-Oct-2021	Sell	-9,777	\$.3100	-\$3,030.87	\$29.95	\$2.72	124457098	-\$3,000.92
01-Sep-2021	Buy	8,888	\$.3111	\$2,765.02	\$29.95	\$2.72	122797118	\$2,794.97
27-Aug-2021	Buy	5,813	\$.3100	\$1,802.03	\$5.59	\$0.51	122566296	\$1,807.62
26-Aug-2021	Buy	42,574	\$.3100	\$13,197.94	\$40.91	\$3.72	122537266	\$13,238.85
				Sub Total	\$202.83	\$18.43		-\$2,284.13

AVA - AVA RISK GROUP LTD FPO (ORDINARY FULLY PAID)										
Date	Туре	Quantity	Unit Price	Trade Value	Brokerage+GST	GST	CNote	Total Value		
04-Nov-2021	Sell	-23,599	\$.4400	-\$10,383.56	\$32.19	\$2.93	125859397	-\$10,351.37		
23-Sep-2021	Sell	-4,413	\$.4606	-\$2,032.49	\$29.95	\$2.72	123945660	-\$2,002.54		
06-Sep-2021	Sell	-7,460	\$.5000	-\$3,730.00	\$29.95	\$2.72	122995092	-\$3,700.05		
01-Sep-2021	Sell	-18,867	\$.5300	-\$9,999.51	\$29.95	\$2.72	122795942	-\$9,969.56		
				Sub Total	\$122.04	\$11.09		-\$26,023.52		

BBOZ - BETA AUST STR BEAR TMF UNITS (BETASHARES AUSTRALIAN STRONG BEAR (HEDGE FUND))									
Date	Туре	Quantity	Unit Price	Trade Value	Brokerage+GST	GST	CNote	Total Value	
30-Jun-2022	2 Buy	4,081	\$4.8700	\$19,874.47	\$61.61	\$5.60	134899924	\$19,936.08	

1 JULY 2021 - 30 JUNE 2022

27-Jan-2022 Sell

16-Dec-2021 Buy

-745

52

\$19.4150

\$19.0200



Date	Туре	Quantity	Unit Price	Trade Value	Brokerage+GST	GST	CNote	Total Value
17-Mar-2022	Sell	-5,222	\$4.1200	-\$21,514.64	\$66.69	\$6.06	131181497	-\$21,447.95
28-Feb-2022	Buy	5,222	\$4.4900	\$23,446.78	\$72.68	\$6.61	130502967	\$23,519.46
01-Feb-2022	Sell	-4,980	\$4.7000	-\$23,406.00	\$72.56	\$6.60	129423876	-\$23,333.44
27-Jan-2022	Buy	4,980	\$5.0200	\$24,999.60	\$77.50	\$7.05	129243815	\$25,077.10
				Sub Total	\$351.04	\$31.92		\$23,751.25
			(222014214					
		AL GROUP FPO			Danis and a COT	007	ONete	Tetal Males
Date	Туре	Quantity	Unit Price	Trade Value	Brokerage+GST	GST	CNote	Total Value
12-Jul-2021	Sell	-12,163	\$1.7056	-\$20,745.14	\$64.31		120484495	-\$20,680.83
				Sub Total	\$64.31	\$5.85		-\$20,680.83
BHP - BHP	GROUP LI	MITED FPO (OR	DINARY FUL	LY PAID)				
Date	Туре	Quantity	Unit Price	Trade Value	Brokerage+GST	GST	CNote	Total Value
17-Mar-2022	Buy	471	\$45.5700	\$21,463.47	\$66.53	\$6.05	131182831	\$21,530.00
				Sub Total	\$66.53	\$6.05		\$21,530.00
BOE - BOSS	ENERGY	LTD FPO (ORD	INARY FULL	Y PAID)				
Date	Type	Quantity	Unit Price	Trade Value	Brokerage+GST	GST	CNote	Total Value
27-Jan-2022	Sell	-6,229	\$1.8636	-\$11,608.16	\$35.98	\$3.27	129242336	-\$11,572.18
16-Dec-2021	Buy	869	\$2.2900	\$1,990.01	\$29.95	\$2.72	127677285	\$2,019.96
24-Nov-2021	Sell	-6,060	\$.3500	-\$2,121.00	\$29.95	\$2.72	126771406	-\$2,091.05
04-Nov-2021	Buy	6,557	\$.3050	\$1,999.89	\$29.95	\$2.72	125864556	\$2,029.84
04-Nov-2021	Buy	16,393	\$.3050	\$4,999.87	\$29.95	\$2.72	125864121	\$5,029.82
03-Nov-2021	Buy	21,321	\$.2800	\$5,969.88	\$29.95	\$2.72	125819972	\$5,999.83
25-Oct-2021	Buy	4,666	\$.2950	\$1,376.47	\$29.95	\$2.72	125329203	\$1,406.42
				Sub Total	\$215.68	\$19.59		\$2,822.64
CAA - CAPR	AL LIMITI	ED FPO (ORDINA	ARY FULLY F	PAID)				
Date	Туре	•	Unit Price	•	Brokerage+GST	GST	CNote	Total Value
07-Mar-2022		-2,472	\$8.5243	-\$21,072.14	\$65.32		130747137	-\$21,006.82
10-Feb-2022		2,472	\$9.0928	\$22,477.41	\$69.67		129770778	\$22,547.08
	-,	,		Sub Total	\$134.99	\$12.27		\$1,540.26
FMG - FORT	ESCUE M	ETALS GRP FP	O (ORDINAR) Unit Price	•	Brokerage+GST	GST	CNote	Total Value

\$44.84

\$29.95

\$4.08 129248278

\$2.72 127677378

-\$14,419.34

\$1,018.99

-\$14,464.18

\$989.04

1 JULY 2021 - 30 JUNE 2022



Date	Туре	Quantity	Unit Price	Trade Value	Brokerage+GST	GST	CNote	Total Value
23-Nov-2021	Sell	-149	\$17.4100	-\$2,594.09	\$29.95	\$2.72	126765222	-\$2,564.14
23-Sep-2021	Buy	195	\$15.8300	\$3,086.85	\$29.95	\$2.72	123946810	\$3,116.80
23-Sep-2021	Buy	647	\$15.4400	\$9,989.68	\$29.95	\$2.72	123973996	\$10,019.63
20-Sep-2021	Sell	-603	\$14.5100	-\$8,749.53	\$29.95	\$2.72	123675671	-\$8,719.58
20-Sep-2021	Sell	-205	\$14.5100	-\$2,974.55	\$6.39	\$0.58	123721561	-\$2,968.16
06-Sep-2021	Sell	-163	\$18.6200	-\$3,035.06	\$29.95	\$2.72	122995291	-\$3,005.11
01-Sep-2021	Buy	393	\$20.3085	\$7,981.26	\$29.95	\$2.72	122796132	\$8,011.21
26-Aug-2021	Sell	-299	\$20.0200	-\$5,985.98	\$29.95	\$2.72	122535060	-\$5,956.03
				Sub Total	\$290.83	\$26.42		-\$15,465.73

GEAR - BET	GEAR - BETSHARES GEAR FUND ETF UNITS (BETASHARES GEARED AUS EQUITY FUND (HEDGE FUND))									
Date	Туре	Quantity	Unit Price	Trade Value	Brokerage+GST	GST	CNote	Total Value		
10-Feb-2022	Sell	-1,568	\$26.6400	-\$41,771.52	\$129.48	\$11.77	129770461	-\$41,642.04		
02-Feb-2022	Buy	500	\$24.9295	\$12,464.75	\$38.64	\$3.51	129469763	\$12,503.39		
02-Feb-2022	Sell	-500	\$24.9600	-\$12,480.00	\$38.69	\$3.52	129469986	-\$12,441.31		
01-Feb-2022	Buy	1,568	\$24.5200	\$38,447.36	\$119.17	\$10.83	129428579	\$38,566.53		
				Sub Total	\$325.98	\$29.63		-\$3,013.43		

GLB - GLOBE INTERNATIONAL FPO (ORDINARY FULLY PAID)											
Date	Туре	Quantity	Unit Price	Trade Value	Brokerage+GST	GST	CNote	Total Value			
23-Sep-2021	Sell	-1,696	\$6.0953	-\$10,337.62	\$32.04	\$2.91	123969358	-\$10,305.58			
26-Aug-2021	Sell	-1,459	\$6.8500	-\$9,994.16	\$29.95	\$2.72	122534836	-\$9,964.21			
18-Aug-2021	Buy	3,155	\$6.4919	\$20,481.94	\$63.49	\$5.77	122115481	\$20,545.43			
				Sub Total	\$125.48	\$11.40		\$275.64			

GNC - GRAINCORP LIMITED FPO (ORDINARY FULLY PAID CLASS A)											
Date	Type	Quantity	Unit Price	Trade Value	Brokerage+GST	GST	CNote	Total Value			
13-May-202	22 Buy	190	\$9.8900	\$1,879.10	\$29.95	\$2.72	133323088	\$1,909.05			
04-Apr-202	2 Buy	1,153	\$8.6500	\$9,973.45	\$29.95	\$2.72	131815610	\$10,003.40			
				Sub Total	\$59.90	\$5.44		\$11,912.45			

GNG - GR ENGINEERING LTD FPO (ORDINARY FULLY PAID)										
Date	Туре	Quantity	Unit Price	Trade Value	Brokerage+GST	GST	CNote	Total Value		
04-Apr-2022	Buy	6,976	\$2.1500	\$14,998.40	\$46.50	\$4.23	131815425	\$15,044.90		
				Sub Total	\$46.50	\$4.23		\$15,044.90		

1 JULY 2021 - 30 JUNE 2022



MAM - MICROEQUITIES FPO (ORDINARY FULLY PAID)											
Date	Туре	Quantity	Unit Price	Trade Value	Brokerage+GST	GST	CNote	Total Value			
14-Jun-2022	Sell	-26,568	\$.6015	-\$15,980.80	\$49.53	\$4.50	134255211	-\$15,931.27			
10-Feb-2022	Buy	9,770	\$.8650	\$8,451.05	\$29.95	\$2.72	129770868	\$8,481.00			
16-Dec-2021	Buy	2,139	\$.9300	\$1,989.27	\$29.95	\$2.72	127677435	\$2,019.22			
06-Sep-2021	Buy	14,659	\$.9630	\$14,116.67	\$43.76	\$3.98	122996263	\$14,160.43			
				Sub Total	\$153.19	\$13.92		\$8,729.38			

MEA - MCGRATH LTD FPO (ORDINARY FULLY PAID)											
Date	Туре	Quantity	Unit Price	Trade Value	Brokerage+GST	GST	CNote	Total Value			
30-May-202	2 Sell	-35,982	\$.3500	-\$12,593.70	\$39.04	\$3.55	133752127	-\$12,554.66			
10-Feb-2022	2 Buy	7,460	\$.6250	\$4,662.50	\$29.95	\$2.72	129770964	\$4,692.45			
04-Jan-2022	2 Buy	2,833	\$.6000	\$1,699.80	\$29.95	\$2.72	128084029	\$1,729.75			
04-Oct-2021	I Sell	-3,726	\$.5450	-\$2,030.67	\$29.95	\$2.72	124456886	-\$2,000.72			
06-Sep-202	1 Sell	-7,750	\$.5200	-\$4,030.00	\$29.95	\$2.72	122995403	-\$4,000.05			
				Sub Total	\$158.84	\$14.43		-\$12,133.23			

MHJ - MICH	AEL HILL	INT FPO (ORDIN	IARY FULLY	PAID)				
Date	Туре	Quantity	Unit Price	Trade Value	Brokerage+GST	GST	CNote	Total Value
23-Feb-2022	Sell	-17,723	\$1.3198	-\$23,390.81	\$72.51	\$6.59	130269678	-\$23,318.30
10-Feb-2022	Buy	2,447	\$1.4289	\$3,496.51	\$29.95	\$2.72	129771600	\$3,526.46
16-Dec-2021	Buy	1,754	\$1.1400	\$1,999.56	\$29.95	\$2.72	127677644	\$2,029.51
24-Nov-2021	Sell	-2,142	\$1.2100	-\$2,591.82	\$29.95	\$2.72	126773216	-\$2,561.87
04-Oct-2021	Sell	-2,403	\$.8550	-\$2,054.57	\$29.95	\$2.72	124457031	-\$2,024.62
06-Sep-2021	Sell	-3,672	\$.8250	-\$3,029.40	\$29.95	\$2.72	122995553	-\$2,999.45
19-Jul-2021	Buy	-21,505	\$.9200	-\$19,784.60	-\$61.33	-\$5.58	120753042	-\$19,845.93
19-Jul-2021	Buy	21,505	\$.9200	\$19,784.60	\$61.33	\$5.58	120753042	\$19,845.93
19-Jul-2021	Buy	21,739	\$.9186	\$19,968.87	\$61.90	\$5.63	120752735	\$20,030.77
				Sub Total	\$284.16	\$25.82		-\$5,317.50

PMGOLD - GOLD CORPORATION PMGOLD (PERTH MINT GOLD)											
Date	Type	Quantity	Unit Price	Trade Value	Brokerage+GST	GST	CNote	Total Value			
04-Apr-2022	Sell	-853	\$25.6300	-\$21,862.39	\$67.77	\$6.16	131813839	-\$21,794.62			
07-Mar-2022	Buy	853	\$26.9500	\$22,988.35	\$71.26	\$6.48	130749568	\$23,059.61			
04-Mar-2022	. Buy	-208	\$26.4000	-\$5,491.20	-\$29.95	-\$2.72	130719679	-\$5,521.15			
04-Mar-2022	. Buy	208	\$26.4000	\$5,491.20	\$29.95	\$2.72	130719679	\$5,521.15			
				Sub Total	\$139.03	\$12.64		\$1,264.99			

-5,317

28,301

\$.6350

\$.5300

1 JULY 2021 - 30 JUNE 2022

24-Nov-2021 Sell

03-Nov-2021 Buy



PRT - PRIM	E MEDIA	GRP LTD FPO (O	RDINARY FU	ILLY PAID)				
Date	Туре	Quantity	Unit Price	Trade Value	Brokerage+GST	GST	CNote	Total Value
03-Nov-2021	Sell	-48,000	\$.4050	-\$19,440.00	\$60.26	\$5.48	125819660	-\$19,379.74
20-Sep-2021	Buy	48,000	\$.2500	\$12,000.00	\$37.20	\$3.38	123667121	\$12,037.20
				Sub Total	\$97.46	\$8.86		-\$7,342.54
SLR - SILVE	R LAKE	RESOURCE FPO	(ORDINARY	FULLY PAID)				
Date	Туре	Quantity	Unit Price	Trade Value	Brokerage+GST	GST	CNote	Total Value
19-Jul-2021	Sell	-10,736	\$1.7707	-\$19,010.24	\$58.93	\$5.36	120752556	-\$18,951.31
				Sub Total	\$58.93	\$5.36		-\$18,951.31
SWM - SEV	EN WEST	MEDIA LTD FPO	(ORDINARY	FULLY PAID)				
Date	Туре	Quantity	Unit Price	Trade Value	Brokerage+GST	GST	CNote	Total Value
14-Jun-2022	Sell	-29,857	\$.3804	-\$11,356.27	\$35.20	\$3.20	134254705	-\$11,321.07
10-Feb-2022	Buy	3,797	\$.7900	\$2,999.63	\$29.95	\$2.72	129771226	\$3,029.58
16-Dec-2021	Buy	3,076	\$.6500	\$1,999.40	\$29.95	\$2.72	127677692	\$2,029.35

WDS - WC	OODSIDE EN	ERGY FPO (ORI	DINARY FULI	LY PAID)				
Date	Туре	Quantity	Unit Price	Trade Value	Brokerage+GST	GST	CNote	Total Value
06-Jun-202	22 Sell	-85	\$32.5300	-\$2,765.05	\$29.95	\$2.72	134005238	-\$2,735.10
				Sub Total	\$29.95	\$2.72		-\$2,735.10

-\$3,376.30

\$14,999.53

Sub Total

\$29.95

\$46.50

\$171.55

\$2.72 126776657

\$4.23 125820058

\$15.59

-\$3,346.35 \$15,046.03

\$5,437.54

1 JULY 2021 - 30 JUNE 2022



The transaction summary is only able to display information available to Commonwealth Securities Limited. Certain transactions may not be displayed, including but not limited to transactions made off market such as Initial Public Offerings (IPOs) and Delivery vs Payment Settlements (DvP). Transactions regarding corporate actions or stock transfers are not included and can be found on your statements as issued by the company or the share registry. Transactions for Issuer Sponsored holdings placed outside of this account are not included in this summary. Links to some of the key share registries can be found below:

Computershare (http://www.computershare.com/au/Pages/default.aspx) Link Market Services (https://investorcentre.linkmarketservices.com.au/Login.aspx/Login) Boardroom Limited (https://boardroomlimited.com.au) Security Transfer Registrars (https://www.securitytransfer.com.au) Advanced Share Registry Services (http://www.advancedshare.com.au/Home.aspx)

The total brokerage outlined does not include any rebates you may have received over the financial year. Refer to your transaction statement records for this information.

This report only includes an estimate of dividends paid for holdings held with Commonwealth Securities Limited as at the ex-dividend date. For instance, any dividends paid prior to holdings being transferred to Commonwealth Securities Limited are not included.

This statement is an estimated summary document only and it is not intended to replace any document which contains information that may be required for taxation purposes. You should therefore refer to your CHESS statements, dividend statements, confirmation contract notes and other investment or bank account statements for your records in this regard. This statement may not include information on accounts which have been closed, switched product type, transferred Holder Identification Number (HIN), or switched Participant Identification Number (PID) during the financial year.

This statement is issued by Commonwealth Securities Limited ABN 60 067 254 399 AFSL 238814, a market participant of ASX and Close Australia Ptv Ltd (formerly Chi-X Australia Ptv Limited), a clearing participant of ASX Clear Pty Limited and a settlement participant of ASX Settlement Pty Limited. Commonwealth Securities Limited is a wholly owned but non-guaranteed subsidiary of the Commonwealth Bank of Australia ABN 48 123 124 AFSL 234945 ("CBA"). Information contained in this statement is believed to be accurate at the time the statement is generated. CBA and its subsidiaries do not accept any liability for any errors or omissions contained in this statement, or any responsibility for any action taken in reliance on this statement. This document contains general information only and does not take into account your individual objectives, financial and taxation situations or needs. Before acting on the information, consider the appropriateness of your own objectives, needs, financial and taxation situation and, if necessary, seek appropriate independent financial and taxation advice. CBA is not a registered tax (financial) adviser under the Tax Agent Services Act 2009. If there are any errors in this statement, please contact us.

Address: Commonwealth Securities Limited, Locked Bag 22, Australia Square NSW 1215 | Phone: 13 15 19 | Website: www.commsec.com.au

If you are not satisfied with the service or advice you receive from us, you are entitled to complain. We have established procedures to ensure that all enquiries and complaints are properly dealt with. Please refer to our Financial Services Guide for more information. If an issue has not been resolved to your satisfaction, you can lodge a complaint with the Australian Financial Complaints Authority. AFCA provides fair and independent financial services complaint resolution that is free to consumers. Website: www.afca.org.au, Telephone: 1800 931 678 (free call), Email: info@afca.org.au, In writing to: Australian Financial Complaints Authority, GPO Box 3, Melbourne VIC 3001.



1 JULY 2021 - 30 JUNE 2022

SHARES - 2496534 - HIN 64607995

MR ALEXANDER ROBERT SANDHAM GARNOCK + MR CHRISTOPHER IAN CHARLES GARNOCK <ALEX GARNOCK SUPERFUND A/C>

ESTIMATE	D DIVIDEND	SUMM	ARY					
AMO - AMBE	RTECH LIMITE	D FPO (OF	RDINARY FUL	LY PAID)				
Ex-div date	Payment Date	Туре	Dividend per share	Units	Est. Unfranked Amount	Est. Franked Amount	Est. Total Dividend	Est. Franking Credit
17-Sep-2021	05-Oct-2021	Final	\$0.0160	57,275	\$0.00	\$916.40	\$916.40	\$392.74
				Sub Total	\$0.00	\$916.40	\$916.40	\$392.74
CAA - CAPRA	L LIMITED FPO	O (ORDINA	ARY FULLY PA	AID)				
Ex-div date	Payment Date	Туре	Dividend per share	Units	Est. Unfranked Amount	Est. Franked Amount	Est. Total Dividend	Est. Franking Credit
03-Mar-2022	25-Mar-2022	Final	\$0.5000	2,472	\$0.00	\$1,236.00	\$1,236.00	\$529.71
				Sub Total	\$0.00	\$1,236.00	\$1,236.00	\$529.71
FMG - FORTE	SCUE METALS	GRP FP	O (ORDINARY	FULLY PAID)			
Ex-div date	Payment Date	Туре	Dividend per share	Units	Est. Unfranked Amount	Est. Franked Amount	Est. Total Dividend	Est. Franking Credit
06-Sep-2021	30-Sep-2021	Final	\$2.1100	971	\$0.00	\$2,048.81	\$2,048.81	\$878.06
				Sub Total	\$0.00	\$2,048.81	\$2,048.81	\$878.06
GLB - GLOBE	INTERNATION	NAL FPO (ORDINARY F	JLLY PAID)				
GLB - GLOBE Ex-div date	INTERNATION Payment Date	NAL FPO (Type	ORDINARY FO Dividend per share	Units	Est. Unfranked Amount	Est. Franked Amount	Est. Total Dividend	Est. Franking Credit
	Payment	,	Dividend	<u> </u>				•
Ex-div date	Payment Date	Туре	Dividend per share	Units	Amount	Amount	Dividend	Credit
Ex-div date	Payment Date	Туре	Dividend per share	Units 1,696	Amount \$0.00	Amount \$339.20	Dividend \$339.20	Credit \$145.37
Ex-div date 01-Sep-2021	Payment Date	Type Final	Dividend per share \$0.2000	Units 1,696 Sub Total	Amount \$0.00	Amount \$339.20	Dividend \$339.20	Credit \$145.37
Ex-div date 01-Sep-2021	Payment Date 16-Sep-2021	Type Final	Dividend per share \$0.2000	Units 1,696 Sub Total	Amount \$0.00	Amount \$339.20	Dividend \$339.20	Credit \$145.37
Ex-div date 01-Sep-2021 MAM - MICRO Ex-div date	Payment Date 16-Sep-2021 PEQUITIES FPO	Type Final O (ORDINA Type	Dividend per share \$0.2000 ARY FULLY PA	Units 1,696 Sub Total	\$0.00 \$0.00 Est. Unfranked	\$339.20 \$339.20 \$339.20	\$339.20 \$339.20 \$339.20 Est. Total	\$145.37 \$145.37 Est. Franking
Ex-div date 01-Sep-2021 MAM - MICRO Ex-div date	Payment Date 16-Sep-2021 PEQUITIES FPC Payment Date	Type Final O (ORDINA Type	Dividend per share \$0.2000 ARY FULLY PA Dividend per share	Units 1,696 Sub Total AID) Units	\$0.00 \$0.00 Est. Unfranked Amount	\$339.20 \$339.20 Est. Franked Amount	\$339.20 \$339.20 Est. Total Dividend	\$145.37 \$145.37 Est. Franking Credit
Ex-div date 01-Sep-2021 MAM - MICRO Ex-div date	Payment Date 16-Sep-2021 PEQUITIES FPC Payment Date	Type Final O (ORDINA Type	Dividend per share \$0.2000 ARY FULLY PA Dividend per share	Units 1,696 Sub Total AID) Units 26,568	\$0.00 \$0.00 Est. Unfranked Amount \$0.00	### Amount ### \$339.20 ### ### ### ### ### ### ### ### ### #	\$339.20 \$339.20 \$339.20 Est. Total Dividend \$1,594.08	\$145.37 \$145.37 \$145.37 Est. Franking Credit \$683.18
Ex-div date 01-Sep-2021 MAM - MICRO Ex-div date 16-Feb-2022	Payment Date 16-Sep-2021 PEQUITIES FPC Payment Date	Type Final O (ORDINA Type Interim	Dividend per share \$0.2000 ARY FULLY PA Dividend per share \$0.0600	Units 1,696 Sub Total AID) Units 26,568 Sub Total	\$0.00 \$0.00 Est. Unfranked Amount \$0.00	### Amount ### \$339.20 ### ### ### ### ### ### ### ### ### #	\$339.20 \$339.20 \$339.20 Est. Total Dividend \$1,594.08	\$145.37 \$145.37 \$145.37 Est. Franking Credit \$683.18
Ex-div date 01-Sep-2021 MAM - MICRO Ex-div date 16-Feb-2022	Payment Date 16-Sep-2021 PEQUITIES FPO Payment Date 07-Mar-2022	Type Final O (ORDINA Type Interim	Dividend per share \$0.2000 ARY FULLY PA Dividend per share \$0.0600	Units 1,696 Sub Total AID) Units 26,568 Sub Total	\$0.00 \$0.00 Est. Unfranked Amount \$0.00	### Amount ### \$339.20 ### ### ### ### ### ### ### ### ### #	\$339.20 \$339.20 \$339.20 Est. Total Dividend \$1,594.08	\$145.37 \$145.37 \$145.37 Est. Franking Credit \$683.18
Ex-div date 01-Sep-2021 MAM - MICRO Ex-div date 16-Feb-2022	Payment Date 16-Sep-2021 Payment Date 07-Mar-2022 ATH LTD FPO (Payment)	Type Final O (ORDINA Type Interim	Dividend per share \$0.2000 ARY FULLY PADICULATION STATE \$0.0600 Y FULLY PAID Dividend Dividend Dividend Dividend Dividend Dividend	Units 1,696 Sub Total AID) Units 26,568 Sub Total	So.00 \$0.00 \$0.00 Est. Unfranked Amount \$0.00 \$0.00	### Amount ### \$339.20 ### \$339.20 ### ### ### ### ### ### ### ### ### #	### St. Total Dividend \$1,594.08 ### St. Total Est. Total ### St. Total ### St. Total ### St. Total ### Est. Total #### Est. Total #### Est. Total ### Est. ###	\$145.37 \$145.37 \$145.37 Est. Franking Credit \$683.18 \$683.18
Ex-div date 01-Sep-2021 MAM - MICRO Ex-div date 16-Feb-2022 MEA - MCGRA Ex-div date	Payment Date 16-Sep-2021 PEQUITIES FPO Payment Date 07-Mar-2022 ATH LTD FPO (Payment Date	Type Final O (ORDINA Type Interim ORDINAR Type	Dividend per share \$0.2000 ARY FULLY PART Dividend per share \$0.0600 Y FULLY PART Dividend per share	Units 1,696 Sub Total AID) Units 26,568 Sub Total D) Units	So.oo \$0.00 \$0.00 Est. Unfranked Amount \$0.00 \$0.00	### ### ##############################	### Dividend ### \$339.20 ### ### ### ### ### ### ### ### ### #	\$145.37 \$145.37 \$145.37 Est. Franking Credit \$683.18 \$683.18
Ex-div date 01-Sep-2021 MAM - MICRO Ex-div date 16-Feb-2022 MEA - MCGRA Ex-div date 28-Feb-2022	Payment Date 16-Sep-2021 Payment Date 07-Mar-2022 ATH LTD FPO (Payment Date 23-Mar-2022	Type Final O (ORDINA Type Interim ORDINAR Type Interim	Dividend per share \$0.2000 ARY FULLY PA Dividend per share \$0.0600 Y FULLY PAIL Dividend per share \$0.0250	Units 1,696 Sub Total AID) Units 26,568 Sub Total D) Units 35,982	Amount \$0.00 \$0.00 Est. Unfranked Amount \$0.00 \$0.00	### Amount ### \$339.20 ### \$339.20 ### ### ### ### ### ### ### ### ### #	### St. Total Dividend ### St. Total Dividen	\$145.37 \$145.37 \$145.37 Est. Franking Credit \$683.18 \$683.18 Est. Franking Credit \$385.52



1 JULY 2021 - 30 JUNE 2022

MHJ - MICHAI	EL HILL INT FP	O (ORDI	NARY FULLY P	AID)				
Ex-div date	Payment Date	Туре	Dividend per share	Units	Est. Unfranked Amount	Est. Franked Amount	Est. Total Dividend	Est. Franking Credit
09-Sep-2021	24-Sep-2021	Final	\$0.0300	18,067	\$542.01	\$0.00	\$542.01	\$0.00
				Sub Total	\$542.01	\$0.00	\$542.01	\$0.00
				TOTAL	\$542.01	\$7,405.69	\$7,947.70	\$3,173.86

ESTIMATED INTEREST RECEIVED

There are no transactions on this account.

TOTAL \$0.00

CommSec

1 JULY 2021 - 30 JUNE 2022

(1) This is an estimate prepared by Commonwealth Securities Limited based upon units that you hold in accordance with our records and may not distinguish between cash dividends or dividends reinvested through any particular company's dividend reinvestment plan. Your actual entitlement will be determined by information recorded in the company's share registry at the relevant record dates. Amounts that may have been withheld for failing to provide your tax file number to your share registries are not disclosed on this report.

Dividends are estimated by CommSec based on the total registered Units held on the Record Date of the dividend. The following fields are estimated in accordance with the calculations outlined below:

- (a) Units = Total registered units of security held on the Record Date of the dividend
- (b) Est. Unfranked Amount = Units X Dividend per security X Unfranked % (c) Est. Franked Amount = Units X Dividend per security X Franked %
- (d) Est. Franking Credit = (Est. Franked Amount X company tax rate)/(100 company tax rate)
- (e) Est. Total Dividend = Units x Dividend per security

(2) In order to be eligible to claim the benefit of a franking credit, you must be a 'qualified person'. You will be a qualified person if you satisfy:

One of the specific concessions in the legislation (for example, you are an individual whose total franking credit entitlement for the income year does not exceed \$5,000); and/or

The 45-day rule

The 45-day rule requires that if you are an Australian tax resident shareholder, you must have held the security 'at risk' for at least 45 consecutive days, not including date of purchase and date of sale. Where the 45 day holding requirement has not been satisfied, the 45-day rule may apply to deny the franking credits attached to the dividend received in respect of the particular security. The 45-day rule is complex. You should obtain your own taxation advice to understand how these provisions apply to you.

Please refer to the statements provided by the Share Registry for tax return purposes. These may include details of any foreign tax credits you may be entitled to and breakdown of any trust distribution you may have received.

For details of the components of your ASX listed trust distributions you will need to refer to the Annual Tax Statement issued by the trust manager.

The total brokerage outlined does not include any rebates you may have received over the financial year. Refer to your transaction statement records for this information.

This report only includes an estimate of dividends paid for holdings held with Commonwealth Securities Limited as at the ex-dividend date. For instance, any dividends paid prior to holdings being transferred to Commonwealth Securities Limited are not included.

This statement is an estimated summary document only and it is not intended to replace any document which contains information that may be required for taxation purposes. You should therefore refer to your CHESS statements, dividend statements, confirmation contract notes and other investment or bank account statements for your records in this regard. This statement may not include information on accounts which have been closed, switched product type, transferred Holder Identification Number (HIN), or switched Participant Identification Number (PID) during the financial year.

This statement is issued by Commonwealth Securities Limited ABN 60 067 254 399 AFSL 238814, a market participant of ASX and Cboe Australia Pty Ltd (formerly Chi-X Australia Pty Limited), a clearing participant of ASX Clear Pty Limited and a settlement participant of ASX Settlement Pty Limited. Commonwealth Securities Limited is a wholly owned but non-guaranteed subsidiary of the Commonwealth Bank of Australia ABN 48 123 123 124 AFSL 234945 ("CBA"). Information contained in this statement is believed to be accurate at the time the statement is generated. CBA and its subsidiaries do not accept any liability for any errors or omissions contained in this statement, or any responsibility for any action taken in reliance on this statement. This document contains general information only and does not take into account your individual objectives, financial and taxation situations or needs. Before acting on the information, consider the appropriateness of your own objectives, needs, financial and taxation situation and, if necessary, seek appropriate independent financial and taxation advice. CBA is not a registered tax (financial) adviser under the Tax Agent Services Act 2009. If there are any errors in this statement, please contact us.

Address: Commonwealth Securities Limited, Locked Bag 22, Australia Square NSW 1215 | Phone: 13 15 19 | Website: www.commsec.com.au

If you are not satisfied with the service or advice you receive from us, you are entitled to complain. We have established procedures to ensure that all enquiries and complaints are properly dealt with. Please refer to our Financial Services Guide for more information. If an issue has not been resolved to your satisfaction, you can lodge a complaint with the Australian Financial Complaints Authority. AFCA provides fair and independent financial services complaint resolution that is free to consumers. Website: www.afca.org.au, Telephone: 1800 931 678 (free call), Email: info@afca.org.au, In writing to: Australian Financial Complaints Authority. GPO Box 3. Melhourne VIC 3001

CommSec

1 JULY 2021 - 30 JUNE 2022

GLOSSARY

Units The number of registered securities that you own.

Unit Price The Portfolio Valuation 'Unit Price' is calculated using a 'Reference' Price provided by the ASX which takes into account an adjustment to determine value at Close of

Market if the Security does not trade in the Closing Single Price Auction on the Valuation Date.

Brokerage The fee or charge that is paid by you when transacting a buy or sell.

When you are CHESS sponsored with a Broker you will be issued a unique number, called a HIN. Multiple holdings can be registered under the single HIN. A HIN starts Holder Identification Number (HIN)

with the letter X and usually followed by 10 numbers, e.g. X0001234567.

A dividend is a payment made to shareholders from the company. This payment is a portion of the company's profits. ASX listed companies typically pay dividends twice a year, usually as an 'interim' dividend and a 'final dividend'. From time to time, a company may also pay a 'special' dividend.

The ex-dividend date occurs two business days before the company's Record Date. To be entitled to a dividend a shareholder must have purchased the shares before Ex-dividend date

Interim dividend A dividend paid during the year, usually accompanying a company's interim financial statements.

Final dividend A dividend paid at the end of a company's financial year, representing a return based on the previous twelve months' financial performance and the future outlook.

Special dividend A dividend paid by the company outside typical recurring (interim and final) dividend cycle.

Record date The record date is the date the share registries use in determining who is entitled to a dividend or entitlement associated with a security. Those who held the security in

the company and were on the register on the record date are eligible for the entitlement.

Payment date The date on which a declared dividend is scheduled to be paid.

Unfranked dividend Dividends which do not carry a franking credit.

Franked dividend Franked dividends are paid to security holders out of profits on which the company has already paid tax

Franking /Imputation Credit A franking credit is your share of tax paid by a company on the profits from which your dividend is paid. They are also known as Imputation Credits.

Total subscription Total subscription can include, but is not limited to market data and research subscription fees and share trade alerts

Other fees Other fees can include, but are not limited to: Off market transfer fees, conditional trading fees, rejection fees, early and late settlement fees, fail fees, SRN query,

rebooking fees, cheque payment fee or cheque dishonour fees and the printing and posting of contract notes.

Corporate action (CA) Any action initiated by the company or corporation, for the purpose of giving an entitlement to shareholders