Reports Index

Statement of Financial Position
Operating Statement
Notes to the Financial Statements
Trustees Declaration
Compilation Report
Members Statement
Trustee Minute / Resolution
Statement of Taxable Income
Investment Summary
Investment Income
Realised Capital Gains
SMSF Annual Return
Capital Gains Schedule
Losses Schedule
General Ledger - Audit View
Trial Balance

Statement of Financial Position

	Note	2021	2020
		\$	\$
Assets			
Investments			
Managed Investments (Australian)	2	2,246,427.04	2,004,761.84
Total Investments	-	2,246,427.04	2,004,761.84
Other Assets			
Distributions Receivable		83,055.25	78,645.63
Cash at Bank		269,904.03	294,729.71
GST Refundable		1,601.46	7,594.74
Income Tax Refundable		5,189.13	3,362.20
Total Other Assets	-	359,749.87	384,332.28
Total Assets	-	2,606,176.91	2,389,094.12
Net assets available to pay benefits	-	2,606,176.91	2,389,094.12
Represented by:			
Liability for accrued benefits allocated to members' accounts	4, 5		
Macphee, Cameron Alexander - Pension (Pension)		1,419,256.63	1,279,849.06
Macphee, Cameron Alexander - Accumulation		176,025.71	200,669.35
Macphee, Glynis - Pension (Pension)		703,851.07	634,120.87
Macphee, Glynis - Accumulation		968.24	0.00
Macphee, Glynis - Pension (Account Based Pension 2)		306,075.26	274,454.84
Total Liability for accrued benefits allocated to members' accounts	_	2,606,176.91	2,389,094.12

Operating Statement

For the year ended 30 June 2021

	Note	2021	2020
		\$	\$
Income			
Investment Income			
Trust Distributions	7	109,385.51	107,191.54
Interest Received		299.12	1,165.43
Investment Gains			
Changes in Market Values	8	239,067.55	(94,003.48)
Contribution Income			
Employer Contributions		3,572.95	4,571.44
Personal Concessional		0.00	20,713.00
Personal Non Concessional		190.00	116,002.00
Other Contributions		602.10	3,543.95
Total Income		353,117.23	159,183.88
Expenses			
Accountancy Fees		3,938.00	6,385.75
Administration Costs		275.00	275.00
ATO Supervisory Levy		259.00	259.00
Auditor's Remuneration		495.00	495.00
Investment Expenses		21,753.43	15,759.62
	•	26,720.43	23,174.37
Member Payments			
Pensions Paid		64,503.14	53,220.00
Total Expenses		91,223.57	76,394.37
Benefits accrued as a result of operations before income tax		261,893.66	82,789.51
Income Tax Expense	9	(5,189.13)	(3,362.20)
Benefits accrued as a result of operations	-	267,082.79	86,151.71

Notes to the Financial Statements

For the year ended 30 June 2021

Note 1: Summary of Significant Accounting Policies

The trustees have prepared the financial statements on the basis that the superannuation fund is a non-reporting entity because there are no users dependent on general purpose financial statements. The financial statements are therefore special purpose financial statements that have been prepared in order to meet the requirements of the Superannuation Industry (Supervision) Act 1993 and accompanying Regulations, the trust deed of the fund and the needs of members.

The financial statements have also been prepared on a cash basis and are based on historical costs, except for investments, which have been measured at market values.

The following significant accounting policies, which are consistent with the policies applied in the previous period unless otherwise stated, have been adopted in the preparation of the financial statements.

The financial statements were authorised for issue by the Trustee(s).

a. Measurement of Investments

The fund initially recognises:

- (i) an investment when it controls the future economic benefits expected to flow from the asset. For financial assets, the trade date is considered to be the date on which control of the future economic benefits attributable to the asset passes to the fund; and
- (ii) a financial liability on the date it becomes a party to the contractual provisions of the instrument.

Investments of the fund have been measured at their market values, which refers to the amount that a willing buyer could reasonably be expected to pay to acquire the asset from a willing seller if the following assumptions were made:

- that the buyer and the seller deal with each other at arm's length in relation to the sale;
- that the sale occurred after proper marketing of the asset; and
- that the buyer and the seller acted knowledgeably and prudentially in relation to the sale.

Market values have been determined as follows:

- (i) shares and other securities listed on the Australian Securities Exchange by reference to the relevant market quotations at the end of the reporting period;
- (ii) units in managed funds by reference to the unit redemption price at the end of the reporting period;
- (iii) fixed-interest securities by reference to the redemption price at the end of the reporting period;
- (iv) unlisted investments are stated at trustees' assessment based on estimated market value at balance date or where necessary, an external valuer's opinion; and
- (v) investment properties at the trustees' assessment of the market value or where necessary a qualified independent valuer's opinion at the end of reporting period.

Financial liabilities, such as trade creditors and other payables, are measured at the gross value of the outstanding balance at the end of the reporting period. The trustees have determined that the gross values of the fund's financial liabilities are equivalent to their market values. Any remeasurement changes in the gross values of non-current financial liabilities (including liabilities for members' accrued benefits) are recognised in the operating statement in the periods in which they occur.

b. Cash and Cash Equivalents

Cash and cash equivalents include cash on hand and at call, deposits with banks and short-term, highly liquid investments that are readily convertible to cash and subject to an insignificant risk of change in value.

c. Revenue

Revenue is recognised at the fair value of the consideration received or receivable.

Interest revenue

Interest revenue is recognised in respect of fixed-interest securities, and cash and cash equivalent balances. Interest revenue is recognised upon receipt.

Notes to the Financial Statements

For the year ended 30 June 2021

Dividend revenue

Dividend revenue is recognised when the dividend has been paid or, in the case of dividend reinvestment schemes, when the dividend is credited to the benefit of the fund.

Rental revenue

Rental revenue arising from operating leases on investment properties is recognised upon receipt.

Distribution revenue

Distributions from unit trusts and managed funds are recognised as at the date the unit value is quoted ex-distribution and if not received at the end of the reporting period, are reflected in the statement of financial position as a receivable at market value.

Remeasurement changes in market values

Remeasurement changes in the market values of assets are recognised as income and are determined as the difference between the market value at year-end or consideration received (if sold during the year) and the market value as at the prior year-end or cost (if the investment was acquired during the period).

d. Liability for Accrued Benefits

The liability for accrued benefits represents the fund's present obligation to pay benefits to members and beneficiaries and has been calculated as the difference between the carrying amount of the assets and the carrying amount of the other payables and income tax liabilities as at the end of the reporting period.

e. Goods and Services Tax (GST)

Revenues, expenses and assets are recognised net of the amount of GST, except where the amount of GST incurred is not recoverable from the Australian Taxation Office (ATO).

The net amount of GST recoverable from, or payable to, the ATO is included with other receivables or other payables in the statement of financial position.

f. Critical Accounting Estimates and Judgements

The preparation of financial statements requires the trustees to make judgements, estimates and assumptions that affect the application of accounting policies and the reported amounts of assets and liabilities, income and expenses. Actual results may differ from these estimates.

Estimates and underlying assumptions are reviewed on an ongoing basis. Revisions to accounting estimates are recognised in the period in which the estimate is revised and in any future period affected.

Note 2: Managed Investments (Australian)

toto managou mroomiono (raonanan)	2021 \$	2020 \$
APN AREIT Fund	121,519.35	101,089.35
Smallco Investment	96,516.31	77,434.96
Hyperion Small Growth Companies Fund	76,548.61	67,455.05
Bentham Ws Global Income Fund	97,710.35	93,670.89
Pimco Aust Bond Fund - Wholesale	130,428.06	134,231.77
Pimco Global Bond Fund - Wholesale	84,172.89	85,977.08

Notes to the Financial Statements

For the year ended 30 June 2021

The Montgomery Fund	115,649.10	91,722.67
Fidelity Aust Equities Fund	123,907.45	103,620.49
Franklin Global Growth Fund-CI W	151,237.03	124,274.81
FranklinTempleton Multisec Bnd Fd W	40,874.24	40,953.56
Investors Mutual Australian Share Fund	57,790.87	52,922.93
IFP Global Franchise	79,288.56	77,519.80
Walter Scott Global Equity Fund	144,528.87	120,177.93
Arrowstreet Global Equity Fund	101,159.62	96,652.25
Magellan Global Fund	120,089.92	117,230.21
Magellan Infrastructure Fd	98,690.44	97,713.99
Platinum - International Fund	111,715.99	95,512.95
Platinum - Asia Fund	56,166.71	58,421.80
Pendal Wsale Smaller Companies Fund	96,326.02	85,102.34
Schroder Wholesale Aust Equity Fund	111,153.00	90,707.28
Resolution Cap Glbl Prop Sec Fund	112,248.85	93,411.74
Plato Australian Shares Income Fund	60,729.50	49,403.51
Plato Australian Shares Income Fund	57,975.30	49,554.48
	2,246,427.04	2,004,761.84

Note 4: Liability for Accrued Benefits

ote 4. Elability for Addition Belleting	2021 \$	2020 \$
Liability for accrued benefits at beginning of year	2,389,094.12	2,417,233.17
Benefits accrued as a result of operations	267,082.79	86,151.71
Current year member movements	(50,000.00)	(114,290.76)
Liability for accrued benefits at end of year	2,606,176.91	2,389,094.12

Note 5: Vested Benefits

Vested benefits are benefits which are not conditional upon continued membership of the fund (or any factor other than resignation from the plan) and include benefits which members were entitled to receive had they terminated their fund membership as at the end of the reporting period.

Notes to the Financial Statements

For the year ended 30 June 2021

	2021 \$	2020 \$
Vested Benefits	2,606,176.91	2,389,094.12

Note 6: Guaranteed Benefits

No guarantees have been made in respect of any part of the liability for accrued benefits.

Mata	7	T	D: - 4 ! b	
NOTE	7.	I THIST	Distrib	HITIONS

	2021 \$	2020 \$
Bentham Ws Global Income Fund	5,840.46	3,870.14
Plato Australian Shares Income Fund	5,161.39	5,976.77
Resolution Cap Glbl Prop Sec Fund	1,902.24	1,930.35
Pimco Aust Bond Fund - Wholesale	1,986.53	3,849.11
Hyperion Small Growth Companies Fund	6,187.49	7,911.68
Investors Mutual Australian Share Fund	3,115.57	3,696.46
Fidelity Aust Equities Fund	5,381.19	7,072.50
Walter Scott Global Equity Fund	1,124.99	1,599.43
Pimco Global Bond Fund - Wholesale	2,308.69	2,942.81
Magellan Infrastructure Fd	4,134.66	3,966.84
Magellan Global Fund	4,459.36	4,691.72
Pendal Wsale Smaller Companies Fund	13,013.59	1,626.92
Platinum - International Fund	3,320.48	4,368.14
Platinum - Asia Fund	11,124.20	5,125.66
APN AREIT Fund	6,606.36	7,270.57
Schroder Wholesale Aust Equity Fund	2,532.21	3,062.57
The Montgomery Fund	3,886.12	6,058.92
Arrowstreet Global Equity Fund	18,786.24	9,323.48
Smallco Investment	3,970.58	6,755.05
IFP Global Franchise	4,543.16	8,251.32
Franklin Global Growth Fund-Cl W	0.00	7,489.08
FranklinTempleton Multisec Bnd Fd W	0.00	40.77
Antares Prof Select Listed Property Trust	0.00	311.25
	109,385.51	107,191.54

Notes to the Financial Statements

For the year ended 30 June 2021

Realised Movements in Market Value

Note 8: Changes in Market ValuesUnrealised Movements in Mark	xet Value 2021 \$	2020 \$
Managed Investments (Australian) APN AREIT Fund	20,430.00	(40,108.81)
Antares Prof Select Listed Property Trust	0.00	(1,492.76)
Arrowstreet Global Equity Fund	4,507.37	2,614.10
Bentham Ws Global Income Fund	4,039.46	(3,965.00)
Fidelity Aust Equities Fund	20,286.96	(8,709.06)
Franklin Global Growth Fund-Cl W	26,962.22	23,277.33
FranklinTempleton Multisec Bnd Fd W	(79.32)	(8,544.10)
Hyperion Small Growth Companies Fund	9,093.56	8,733.99
IFP Global Franchise	1,768.76	5,107.94
Investors Mutual Australian Share Fund	4,867.94	(8,341.67)
Magellan Global Fund	2,859.71	4,182.32
Magellan Infrastructure Fd	976.45	(11,175.81)
Pendal Wsale Smaller Companies Fund	11,223.68	(9,629.72)
Pimco Aust Bond Fund - Wholesale	(3,803.71)	(5,469.48)
Pimco Global Bond Fund - Wholesale	(1,804.19)	(1,509.03)
Platinum - Asia Fund	(2,255.09)	7,487.38
Platinum - International Fund	16,203.04	(4,079.26)
Plato Australian Shares Income Fund	8,728.34	(6,732.64)
Plato Australian Shares Income Fund	8,420.82	(7,035.73)
Resolution Cap Glbl Prop Sec Fund	18,837.11	(11,600.90)
Schroder Wholesale Aust Equity Fund	20,445.72	(12,731.65)
Smallco Investment	19,081.35	(6,986.45)
The Montgomery Fund	23,926.43	(5,752.53)
Walter Scott Global Equity Fund	24,350.94	6,472.62
	239,067.55	(95,988.92)
Total Unrealised Movement	239,067.55	(95,988.92)

2021

2020

Notes to the Financial Statements

For the year ended 30 June 2021

Managed Investments (Australian) Antares Prof Select Listed Property Trust	0.00	1,985.44
_	0.00	1,985.44
Total Realised Movement	0.00	1,985.44
Total Market Movement	239,067.55	(94,003.48)
Note 9: Income Tax Expense	0004	2000
The components of tax expense comprise	2021 \$	2020 \$
Current Tax	(5,189.13)	(3,362.20)
Income Tax Expense —	(5,189.13)	(3,362.20)
The prima facie tax on benefits accrued before income tax is reconciled t	o the income tax as follows:	
Prima facie tax payable on benefits accrued before income tax at 15%	39,284.05	12,418.43
Less: Tax effect of:		
Non Taxable Contributions	118.82	17,931.89
Increase in MV of Investments	35,860.13	0.00
Exempt Pension Income	13,500.00	12,933.60
Realised Accounting Capital Gains	0.00	297.82
Accounting Trust Distributions	16,407.83	16,078.73
Add: Tax effect of:		
Decrease in MV of Investments	0.00	14,398.34
Pension non deductible expenses	3,652.50	2,413.35
Pension Payments	9,675.47	7,983.00
Franking Credits	946.47	1,192.77
Foreign Credits	227.76	238.67
Net Capital Gains	8,561.70	7,821.30
Taxable Trust Distributions	2,409.05	3,493.22
Distributed Foreign Income	2,367.75	2,098.79
Rounding	0.13	0.07

Notes to the Financial Statements

For the year ended 30 June 2021

Income Tax on Taxable Income or Loss	1,238.10	4,815.90
Less credits:		
Franking Credits	6,309.80	7,951.80
Foreign Credits	117.43	226.30
Current Tax or Refund	(5,189.13)	(3,362.20)

Trustees Declaration

The trustees have determined that the fund is not a reporting entity and that the special purpose financial statements should be prepared in accordance with the accounting policies described in Note 1 to the financial statements.

In the opinion of the trustees:

- (i) the financial statements and notes to the financial statements for the year ended 30 June 2021 present fairly, in all material respects, the financial position of the superannuation fund at 30 June 2021 and the results of its operations for the year then ended in accordance with the accounting policies described in Note 1 to the financial statements;
- (ii) the financial statements and notes to the financial statements have been prepared in accordance with the requirements of the trust deed; and
- (iii) the operation of the superannuation fund has been carried out in accordance with its trust deed and in compliance with the requirements of the Superannuation Industry (Supervision) Act 1993 and associated Regulations during the year ended 30 June 2021.

Cameron Alexander Macphee

Trustee

Glynis Macphee

Trustee

Dated thisday of2021

Signed in accordance with a resolution of the trustees by:

Compilation Report

We have compiled the accompanying special purpose financial statements of the Macphee Superannuation Fund which comprise the

statement of financial position as at 30/06/2021 the operating statement for the year then ended, a summary of significant accounting

policies and other explanatory notes. The specific purpose for which the special purpose financial statements have been prepared is set

out in Note 1 to the financial statements.

The Responsibility of the Trustee

The Trustee of Macphee Superannuation Fund are solely responsible for the information contained in the special purpose financial

statements, the reliability, accuracy and completeness of the information and for the determination that the financial reporting

framework used is appropriate to meet their needs and for the purpose that the financial statements were prepared.

Our Responsibility

On the basis of information provided by the Trustee, we have compiled the accompanying special purpose financial statements in

accordance with the financial reporting framework as described in Note 1 to the financial statements and APES 315: Compilation of

Financial Information.

We have applied our expertise in accounting and financial reporting to compile these financial statements in accordance with the

financial reporting framework described in Note 1 to the financial statements. We have complied with the relevant ethical requirements

of APES 110: Code of Ethics for Professional Accountants.

Assurance Disclaimer

Since a compilation engagement is not an assurance engagement, we are not required to verify the reliability, accuracy or

completeness of the information provided to us by management to compile these financial statements. Accordingly, we do not express

an audit opinion or a review conclusion on these financial statements.

The special purpose financial statements were compiled exclusively for the benefit of the directors of the trustee company who are

responsible for the reliability, accuracy and completeness of the information used to compile them. We do not accept responsibility for

the contents of the special purpose financial statements.

Michelle Gargar

of

Superannuation Professionals Pty Ltd Suite 2A, Ground Floor Suite 2A, Ground Floor, 140 Bundall Road, Bundall, Queensland 4217

Signed:

Dated: 25/11/2021

Members Statement

Cameron Alexander Macphee

PO Box 955

Paddington, Queensland, 4064, Australia

` '							٠.	
Υ	\sim	ı	r	Ιì	Δ'	tつ	ıI	c

Date of Birth: Provided 70 Age: Provided Tax File Number: Date Joined Fund: 22/12/2011 Service Period Start Date: 01/08/1995

Date Left Fund:

Member Code: MACCAM00001P Account Start Date 01/07/2015 Account Phase: Retirement Phase

Pension Account Description:

Nominated Beneficiaries

N/A

Vested Benefits 1,419,256.63

Total Death Benefit 1,419,256.63

Current Salary 0.00 **Previous Salary** 0.00 Disability Benefit 0.00

Your Balance

Total Benefits 1,419,256.63

Preservation Components

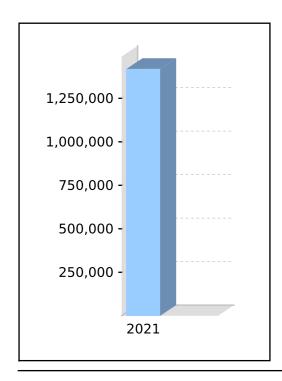
Preserved

Unrestricted Non Preserved 1,419,256.63

Restricted Non Preserved

Tax Components

Tax Free (23.73%) 336,800.79 Taxable 1,082,455.84



Your Detailed Account Summary

This Year Opening balance at 01/07/2020 1,279,849.06

Increases to Member account during the period

Employer Contributions

Personal Contributions (Concessional) Personal Contributions (Non Concessional)

Government Co-Contributions

Other Contributions

Proceeds of Insurance Policies

Transfers In

Net Earnings 178,747.57

Internal Transfer In

Decreases to Member account during the period

Pensions Paid 39,340.00

Contributions Tax Income Tax

No TFN Excess Contributions Tax

Excess Contributions Tax

Refund Excess Contributions

Division 293 Tax

Insurance Policy Premiums Paid

Management Fees

Member Expenses

Benefits Paid/Transfers Out

Superannuation Surcharge Tax

Internal Transfer Out

Closing balance at 30/06/2021 1,419,256.63

Members Statement

Cameron Alexander Macphee

PO Box 955

Paddington, Queensland, 4064, Australia

			ta	

Date of Birth:

Age:
70

Tax File Number:
Provided

Date Joined Fund:
22/12/2011

Service Period Start Date:
01/08/1995

Date Left Fund:

Member Code: MACCAM00002A

Account Start Date 22/12/2011

Account Phase: Accumulation Phase

Account Description: Accumulation

Nominated Beneficiaries

Disability Benefit

N/A

0.00

Vested Benefits 176,025.71

Total Death Benefit 176,025.71

Current Salary 0.00
Previous Salary 0.00

Your Balance

Total Benefits 176,025.71

Preservation Components

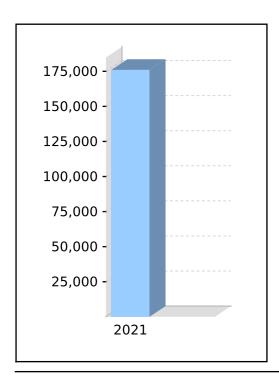
Preserved (217,484.04)

Unrestricted Non Preserved 393,509.75

Restricted Non Preserved

Tax Components

Tax Free 95,865.09
Taxable 80,160.62



Your	Detailed	Account	Summary

		This Year
Opening balance at	01/07/2020	200,669.35

Increases to Member account during the period

Employer Contributions 3,382.95

Personal Contributions (Concessional)

Personal Contributions (Non Concessional)

Government Co-Contributions 59.35

Other Contributions

Proceeds of Insurance Policies

Transfers In

Net Earnings 23,119.80

Internal Transfer In

Decreases to Member account during the period

Pensions Paid

Contributions Tax 507.44 Income Tax 698.30

No TFN Excess Contributions Tax

Excess Contributions Tax

Refund Excess Contributions

Division 293 Tax

Insurance Policy Premiums Paid

Management Fees

Member Expenses

Benefits Paid/Transfers Out 50,000.00

Superannuation Surcharge Tax

Internal Transfer Out

Closing balance at 30/06/2021 176,025.71

Members Statement

Glynis Macphee

PO Box 955

Paddington, Queensland, 4064, Australia

` '							٠.	
Υ	\sim		r	ıη	0	ra	ıI	C
	.,	u		ப	C	a		

Date of Birth: Provided Age: 69 Provided Tax File Number: Date Joined Fund: 22/12/2011 Service Period Start Date: 29/06/1998

Date Left Fund:

Member Code: MACGLY00001P Account Start Date 01/07/2015 Account Phase: Retirement Phase

Pension Account Description:

Nominated Beneficiaries

Disability Benefit

N/A

0.00

Vested Benefits 703,851.07 **Total Death Benefit** 703,851.07 **Current Salary** 0.00 **Previous Salary** 0.00

Your Balance

Total Benefits 703,851.07

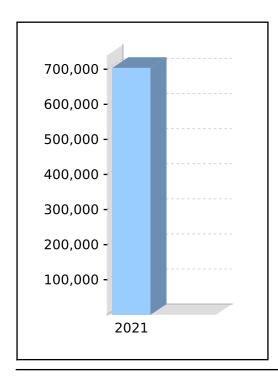
Preservation Components

Preserved 578,065.23 Unrestricted Non Preserved 125,785.84

Restricted Non Preserved

Tax Components

Tax Free (82.81%) 582,839.70 Taxable 121,011.37



Your Detailed Account Summary

This Year Opening balance at 01/07/2020 634,120.87

Increases to Member account during the period

Employer Contributions

Personal Contributions (Concessional)

Personal Contributions (Non Concessional)

Government Co-Contributions

Other Contributions

Proceeds of Insurance Policies

Transfers In

Net Earnings 88,033.34

Internal Transfer In

Decreases to Member account during the period

Pensions Paid 18,303.14

Contributions Tax Income Tax

No TFN Excess Contributions Tax

Excess Contributions Tax Refund Excess Contributions

Division 293 Tax

Insurance Policy Premiums Paid

Management Fees

Member Expenses

Benefits Paid/Transfers Out Superannuation Surcharge Tax

Internal Transfer Out

Closing balance at 30/06/2021 703,851.07

Members Statement

Glynis Macphee

PO Box 955

Paddington, Queensland, 4064, Australia

Your Details	
Date of Birth :	Provided
Age:	69
Tax File Number:	Provided
Date Joined Fund:	22/12/2011
Service Period Start Date:	29/06/1998

Date Left Fund:

Member Code: MACGLY00002A
Account Start Date 22/12/2011

Account Phase: Accumulation Phase

Account Description: Accumulation

Nominated Beneficiaries	N/A
Vested Benefits	968.24
Total Death Benefit	968.24
Current Salary	0.00
Previous Salary	0.00
Disability Benefit	0.00

Your Balance

Total Benefits 968.24

Preservation Components

Preserved

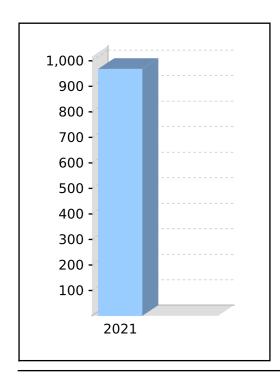
Unrestricted Non Preserved 968.24

Restricted Non Preserved

Tax Components

 Tax Free
 732.75

 Taxable
 235.49



Your Detailed Account Summary	
	This Year
Opening balance at 01/07/2020	THIS TEAL
Increases to Member account during the period	
Employer Contributions	190.00
Personal Contributions (Concessional)	
Personal Contributions (Non Concessional)	190.00
Government Co-Contributions	500.00
Other Contributions	42.75
Proceeds of Insurance Policies	
Transfers In	
Net Earnings	77.85
Internal Transfer In	
Decreases to Member account during the period	
Pensions Paid	
Contributions Tax	28.50
Income Tax	3.86
No TFN Excess Contributions Tax	
Excess Contributions Tax	
Refund Excess Contributions	
Division 293 Tax	
Insurance Policy Premiums Paid	
Management Fees	
Member Expenses	
Benefits Paid/Transfers Out	
Superannuation Surcharge Tax	
Internal Transfer Out	
Closing balance at 30/06/2021	968.24

Members Statement

Glynis Macphee

PO Box 955

Paddington, Queensland, 4064, Australia

Yο	ıır	11)	et:	aıl	2
T ()	ш		Hic	41I	ŀ

Date of Birth:

Age:
69
Tax File Number:
Provided
Date Joined Fund:
22/12/2011
Service Period Start Date:
29/06/1998

Date Left Fund:

Member Code: MACGLY00004P

Account Start Date 12/02/2020

Account Phase: Retirement Phase

Account Description: Account Based Pension 2

Nominated Beneficiaries

Disability Benefit

Cameron Alexander Macphee

Vested Benefits 306,075.26

Total Death Benefit 306,075.26

Current Salary 0.00

Previous Salary 0.00

Your Balance

Total Benefits 306,075.26

Preservation Components

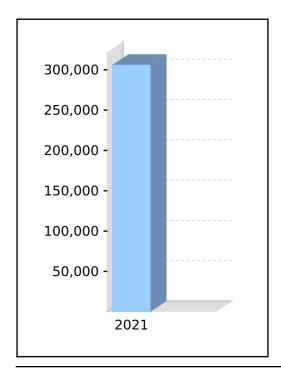
Preserved

Unrestricted Non Preserved 306,075.26

Restricted Non Preserved

Tax Components

Tax Free (91.69%) 280,638.02 Taxable 25,437.24



Your Detailed Account Summary

Opening balance at 01/07/2020 274,454.84

0.00

Increases to Member account during the period

Employer Contributions

Personal Contributions (Concessional)
Personal Contributions (Non Concessional)

Government Co-Contributions

Other Contributions

Proceeds of Insurance Policies

Transfers In

Net Earnings 38,480.42

Internal Transfer In

Decreases to Member account during the period

Pensions Paid 6,860.00

Contributions Tax Income Tax

No TFN Excess Contributions Tax

Excess Contributions Tax
Refund Excess Contributions

Division 293 Tax

Insurance Policy Premiums Paid

Management Fees

Member Expenses

Benefits Paid/Transfers Out Superannuation Surcharge Tax

Internal Transfer Out

Closing balance at 30/06/2021 306,075.26

Memorandum of Resolutions of

Cameron Alexander Macphee and Glynis Macphee

ATF Macphee Superannuation Fund

FINANCIAL STATEMENTS OF SUPERANNUATION FUND:

It was resolved that the financial statements would be prepared as special purpose financial statements as, in the opinion of the trustee(s), the superannuation fund is a non-reporting entity and therefore is not required to comply with all Australian Accounting Standards.

The Chair tabled the financial statements and notes to the financial statements of the superannuation fund in respect of the year ended 30 June 2021 and it was resolved that such statements be and are hereby adopted as tabled.

ANNUAL RETURN: Being satisfied that the fund had complied with the requirements of the

Superannuation Industry (Supervision) Act 1993 (SISA) and Regulations during the year ended 30 June 2021, it was resolved that the annual return be

approved, signed and lodged with the Australian Taxation Office.

INVESTMENT STRATEGY: The allocation of the fund's assets and the fund's investment performance over

the financial year were reviewed and found to be within the acceptable ranges outlined in the investment strategy. After considering the risk, rate of return and liquidity of the investments and the ability of the fund to discharge its existing liabilities, it was resolved that the investment strategy continues to reflect the purposes and circumstances of the fund and its members. Accordingly, no

changes in the investment strategy were required.

INSURANCE COVER: The trustee(s) reviewed the current life and total and permanent disability

insurance coverage on offer to the members and resolved that the current

insurance arrangements were appropriate for the fund.

ALLOCATION OF INCOME: It was resolved that the income of the fund would be allocated to the members

based on their average daily balance (an alternative allocation basis may be

percentage of opening balance).

INVESTMENT ACQUISITIONS: It was resolved to ratify the investment acquisitions throughout the financial year

ended 30 June 2021.

INVESTMENT DISPOSALS: It was resolved to ratify the investment disposals throughout the financial year

ended 30 June 2021.

AUDITORS: It was resolved that

Tony Boys

of

GPO Box 3376. Rundle Mall. South Australia 5000

act as auditors of the Fund for the next financial year.

TAX AGENTS: It was resolved that

Superannuation Professionals Pty Ltd

act as tax agents of the Fund for the next financial year.

PAYMENT OF BENEFITS: The trustee has ensured that any payment of benefits made from the Fund,

meets the requirements of the Fund's deed and does not breach the

superannuation laws in relation to:

1. making payments to members; and,

2. breaching the Fund or the member investment strategy.

The trustee has reviewed the payment of the benefit and received advice that

Memorandum of Resolutions of

Cameron Alexander Macphee and Glynis Macphee

ATF Macphee Superannuation Fund

	the transfer is in accordance with the Deed and the superannuation laws. As such the trustee has resolved to allow the payment of the benefits on behalf of the member.
CLOSURE:	Signed as a true record –
	Cameron Alexander Macphee
	25 November 2021
	OL CLIN AND AND AND AND AND AND AND AND AND AN
	Glynis Macphee
	25 November 2021

Statement of Taxable Income

For the year ended 30 June 2021

	2021
	\$
Benefits accrued as a result of operations	261,893.66
Less	
Increase in MV of investments	239,067.55
Exempt current pension income	90,000.00
Accounting Trust Distributions	109,385.51
Non Taxable Contributions	792.10
	439,245.16
Add	
SMSF non deductible expenses	24,350.00
Pension Payments	64,503.14
Franking Credits	6,309.80
Foreign Credits	1,518.39
Net Capital Gains	57,078.00
Taxable Trust Distributions	16,060.36
Distributed Foreign income	15,785.00
	185,604.69
SMSF Annual Return Rounding	0.81
Taxable Income or Loss	8,254.00
Income Tax on Taxable Income or Loss	1,238.10
Less	
Franking Credits	6,309.80
Foreign Credits	117.43
CURRENT TAX OR REFUND	(5,189.13)
Supervisory Levy	259.00
AMOUNT DUE OR REFUNDABLE	(4,930.13)

Investment Summary Report

Investment	Units	Market Price	Market Value	Average Cost	Accounting Cost	Unrealised Gain/(Loss)	Gain/ (Loss)%	Portfolio Weight%
Cash/Bank Accounts								
Cash at Bank		269,904.030000	269,904.03	269,904.03	269,904.03			10.73 %
			269,904.03		269,904.03		0.00 %	10.73 %
Managed Investments (Australian)								
APN0008AU APN AREIT Fund	79,155.39	1.535200	121,519.35	1.59	126,171.85	(4,652.50)	(3.69) %	4.83 %
MAQ0464AU Arrowstreet Global Equity Fund	86,847.20	1.164800	101,159.62	0.98	85,252.56	15,907.06	18.66 %	4.02 %
CSA0038AU Bentham Ws Global Income Fund	93,075.20	1.049800	97,710.35	1.07	100,000.00	(2,289.65)	(2.29) %	3.88 %
FID0008AU Fidelity Aust Equities Fund	3,174.55	39.031500	123,907.45	27.62	87,680.94	36,226.51	41.32 %	4.92 %
FRT0009AU Franklin Global Growth Fund-CI	62,455.93	2.421500	151,237.03	1.36	85,000.00	66,237.03	77.93 %	6.01 %
FRT0011AU FranklinTempleton Multisec Bnd Fd W	44,064.51	0.927600	40,874.24	1.13	50,000.00	(9,125.76)	(18.25) %	1.62 %
BNT0101AU Hyperion Small Growth Companies Fund	14,100.73	5.428700	76,548.61	4.26	60,000.00	16,548.61	27.58 %	3.04 %
MAQ0404AU IFP Global Franchise	32,513.97	2.438600	79,288.56	1.55	50,391.26	28,897.30	57.35 %	3.15 %
IML0002AU Investors Mutual Australian Share Fund	19,636.72	2.943000	57,790.87	3.06	60,000.00	(2,209.13)	(3.68) %	2.30 %
MGE0001AU Magellan Global Fund	44,682.96	2.687600	120,089.92	2.24	100,000.00	20,089.92	20.09 %	4.77 %
MGE0002AU Magellan Infrastructure Fd	76,285.41	1.293700	98,690.44	1.31	100,000.00	(1,309.56)	(1.31) %	3.92 %
RFA0819AU Pendal Wsale Smaller Companies Fund	41,187.85	2.338700	96,326.02	2.43	100,000.00	(3,673.98)	(3.67) %	3.83 %
ETL0015AU Pimco Aust Bond Fund - Wholesale	131,162.57	0.994400	130,428.06	1.02	134,341.88	(3,913.82)	(2.91) %	5.18 %
ETL0018AU Pimco Global Bond Fund - Wholesale	84,307.79	0.998400	84,172.89	1.03	86,893.49	(2,720.60)	(3.13) %	3.34 %
PLA0004AU Platinum - Asia Fund	20,632.08	2.722300	56,166.71	2.22	45,843.89	10,322.82	22.52 %	2.23 %
PLA0002AU Platinum - International Fund	51,833.15	2.155300	111,715.99	2.04	105,946.68	5,769.31	5.45 %	4.44 %
WHT0039AU Plato Australian Shares Income Fund	46,206.72	1.314300	60,729.50	1.28	59,172.90	1,556.60	2.63 %	2.41 %
WHT0039AU Plato Australian Shares Income Fund	44,111.16	1.314300	57,975.30	1.36	60,000.00	(2,024.70)	(3.37) %	2.30 %
WHT0015A Resolution Cap Glbl Prop	60,452.85	1.856800	112,248.85	1.82	110,000.00	2,248.85	2.04 %	4.46 %

Investment Summary Report

Investment	Units	Market Price	Market Value	Average Cost	Accounting Cost	Unrealised Gain/(Loss)	Gain/ (Loss)%	Portfolio Weight%
U Sec Fund								
SCH0101AU Schroder Wholesale Aust Equity Fund	76,604.41	1.451000	111,153.00	1.14	87,703.68	23,449.32	26.74 %	4.42 %
ASC0001AU Smallco Investment	17,229.21	5.601900	96,516.31	3.48	60,000.00	36,516.31	60.86 %	3.84 %
FHT0030AU The Montgomery Fund	70,746.37	1.634700	115,649.10	1.41	100,000.00	15,649.10	15.65 %	4.60 %
MAQ0410AU Walter Scott Global Equity Fund	41,385.01	3.492300	144,528.87	2.17	90,000.00	54,528.87	60.59 %	5.74 %
			2,246,427.04		1,944,399.13	302,027.91	15.53 %	89.27 %
		_	2,516,331.07		2,214,303.16	302,027.91	13.64 %	100.00 %

Investment Income Report

Investment	Total Income	Franked	Unfranked	Interest/ Other	Franking Credits	Foreign Income	A Foreign Credits * 1	ssessable Income (Excl. Capital Gains) * 2	TFN Ded Credits	Other luctions	Distributed Capital Gains	Non- Assessable Payments
Bank Accounts												
Cash at Bank	299.12			299.12	0.00	0.00	0.00	299.12			0.00	0.00
	299.12			299.12	0.00	0.00	0.00	299.12			0.00	0.00
Managed Investments (Australian)												
APN0008AU APN AREIT Fund	6,606.36			874.96	0.00	24.83	4.38	904.17		0.00	5,936.80	(230.23)
MAQ0464AU Arrowstreet Global Equity Fund	18,786.24			260.79	0.00	2,079.64	296.56	2,636.99		0.00	16,445.81	0.00
CSA0038AU Bentham Ws Global Income Fund	5,840.46			692.80	0.00	5,089.44	0.02	5,782.26		0.00	0.00	58.22
FID0008AU Fidelity Aust Equities Fund	5,381.19	1,617.46	238.46	27.32	1,044.07	2.73	0.16	2,930.20		0.00	3,495.22	0.00
BNT0101AU Hyperion Small Growth Companies Fund	6,187.49				137.99	0.00	0.00	1.53		136.46	6,187.50	136.45
MAQ0404AU IFP Global Franchise	4,543.16			4.10	0.00	1,084.20	207.82	1,296.12		0.00	3,454.86	0.00
IML0002AU Investors Mutual Australian Share Fund	3,115.57	478.38	170.40	14.66	484.16	87.84	6.25	1,241.69		0.00	2,307.86	56.43
MGE0001AU Magellan Global Fund	4,459.36	0.00	0.00	0.00	0.00	0.00	0.00	0.00	0.00	0.00	2,095.18	2,364.18
MGE0002AU Magellan Infrastructure Fd	4,134.66	12.21	16.14	3,183.29	25.58	2,395.22	294.02	5,926.46	0.00	0.00	61.86	(1,534.06)
RFA0819AU Pendal Wsale Smaller Companies Fund	13,013.59	441.22	57.66	5.62	626.16	49.46	35.35	1,215.47		0.00	12,238.39	221.24
ETL0015AU Pimco Aust Bond Fund - Wholesale	1,986.53			181.63	0.00	182.66	0.00	364.29		0.00	0.00	1,622.24
ETL0018AU Pimco Global Bond Fund - Wholesale	2,308.69			30.18	0.00	2,278.51	0.00	2,308.69		0.00	0.00	0.00
PLA0004AU Platinum - Asia Fund	11,124.20	0.00	0.00	0.00	0.00	0.00	98.62	0.00	0.00	0.00	11,222.82	0.00
PLA0002AU Platinum - International Fund	3,320.48	0.00	0.00	0.00	6.69	0.00	0.00	0.01	0.00	6.68	3,327.16	0.00
WHT0039AU Plato Australian Shares Income Fund	2,563.74	2,180.02	224.67	85.55	1,088.79	39.26	6.43	3,624.72		0.00	0.00	34.24
WHT0039AU Plato Australian Shares Income Fund	2,597.65	2,208.21	226.49	88.03	1,104.24	40.12	6.64	3,673.73		0.00	0.00	34.80
WHT0015AU Resolution Cap Glbl Prop Sec Fund	1,902.24	1.98		74.21	0.01	1,809.19	293.10	2,178.49		0.00	0.00	16.86
SCH0101AU Schroder Wholesale Aust Equity Fund	2,532.21	1,680.65	216.73	218.21	967.32	118.65	19.32	3,220.88		0.00	3,842.80	(3,544.83)
ASC0001AU Smallco Investment	3,970.58				177.38	0.00	0.00	177.38		0.00	433.88	3,536.70

Investment Income Report

							Α	ssessable Income			Distributed	Non-
Investment	Total Income	Franked	Unfranked	Interest/ Other	Franking Credits		Foreign Credits * 1	(Excl. Capital		Other TFN Deductions	•	Assessable
Investment		Trankeu	Uniranked	Other	Orcuito		Credits * 1	Gains) * 2	Credits		Gains	Payments
FHT0030AU The Montgomery Fund	3,886.12	436.64	218.34	35.31	647.41	82.22	35.08	1,455.00		0.00	3,112.42	1.19
MAQ0410AU Walter Scott Global Equity	Fund 1,124.99			1.18	0.00	421.03	313.26	735.47		0.00	702.78	0.00
_	109,385.51	9,056.77	1,368.89	5,777.84	6,309.80	15,785.00	1,617.01	39,673.55	0.00	143.14	74,865.34	2,773.43
_	109,684.63	9,056.77	1,368.89	6,076.96	6,309.80	15,785.00	1,617.01	39,972.67	0.00	143.14	74,865.34	2,773.43

Total Assessable Income	97,050.60
Net Capital Gain	57,077.93
Assessable Income (Excl. Capital Gains)	39,972.67

^{* 1} Includes foreign credits from foreign capital gains.

^{*2} Assessable Income in the SMSF Annual Return will be different as capital gains and losses from disposals of assets have not been included. For a breakdown of Distributed Capital Gains and Non-Assessable Payments refer to Distributions Reconciliation Report.

Realised Capital Gains Report

For The Period 01 July 2020 - 30 June 2021

nvestment		Accou	inting Treatme	nt					Tax Treatme	ent		
urchase ontract Date	Disposal Contract Date	Units	Cost	Proceeds	Accounting Profit/(Loss)	Adjusted Cost Base	Reduced Cost Base	Indexed Cost Base	Indexed Gains	Discounted Gains (Gross)	Other Gains	Capita Los
lanaged Inve	estments (Australi	ian)										
APN AREI	T Fund											
		0.00	0.00	0.00	0.00	0.00	0.00	0.00	0.00	5,756.04	180.76	0.0
		0.00	0.00	0.00	0.00	0.00	0.00	0.00	0.00	5,756.04	180.76	0.0
Arrowstree	t Global Equity Fu	nd										
		0.00	0.00	0.00	0.00	0.00	0.00	0.00	0.00	5,106.68	11,339.13	0.0
		0.00	0.00	0.00	0.00	0.00	0.00	0.00	0.00	5,106.68	11,339.13	0.0
Fidelity Aus	st Equities Fund											
		0.00	0.00	0.00	0.00	0.00	0.00	0.00	0.00	3,495.22	0.00	0.0
,		0.00	0.00	0.00	0.00	0.00	0.00	0.00	0.00	3,495.22	0.00	0.0
Hyperion S Fund	Small Growth Comp	oanies										
		0.00	0.00	0.00	0.00	0.00	0.00	0.00	0.00	6,187.49	0.00	0.0
,		0.00	0.00	0.00	0.00	0.00	0.00	0.00	0.00	6,187.49	0.00	0.0
IFP Global	Franchise											
		0.00	0.00	0.00	0.00	0.00	0.00	0.00	0.00	3,454.86	0.00	0.0
,		0.00	0.00	0.00	0.00	0.00	0.00	0.00	0.00	3,454.86	0.00	0.0
Investors N Fund	/lutual Australian S	hare										
		0.00	0.00	0.00	0.00	0.00	0.00	0.00	0.00	2,307.86	0.00	0.0
		0.00	0.00	0.00	0.00	0.00	0.00	0.00	0.00	2,307.86	0.00	0.0
Magellan G	Blobal Fund											

Realised Capital Gains Report

For The Period 01 July 2020 - 30 June 2021

Investment		Accou	ınting Treatme	nt		Tax Treatment							
Purchase Contract Date	Disposal Contract Date	Units	Cost	Proceeds	Accounting Profit/(Loss)	Adjusted Cost Base	Reduced Cost Base	Indexed Cost Base	Indexed Gains	Discounted Gains (Gross)	Other Gains	Capital Loss	
Managed Inve	estments (Australi	an)											
		0.00	0.00	0.00	0.00	0.00	0.00	0.00	0.00	2,095.18	0.00	0.00	
		0.00	0.00	0.00	0.00	0.00	0.00	0.00	0.00	2,095.18	0.00	0.00	
Magellan II	nfrastructure Fd												
		0.00	0.00	0.00	0.00	0.00	0.00	0.00	0.00	61.86	0.00	0.00	
		0.00	0.00	0.00	0.00	0.00	0.00	0.00	0.00	61.86	0.00	0.00	
Pendal Ws Fund	sale Smaller Compa	anies											
		0.00	0.00	0.00	0.00	0.00	0.00	0.00	0.00	11,673.60	564.79	0.00	
		0.00	0.00	0.00	0.00	0.00	0.00	0.00	0.00	11,673.60	564.79	0.00	
Platinum -	Asia Fund												
		0.00	0.00	0.00	0.00	0.00	0.00	0.00	0.00	1,861.34	9,262.88	0.00	
		0.00	0.00	0.00	0.00	0.00	0.00	0.00	0.00	1,861.34	9,262.88	0.00	
Platinum -	International Fund												
		0.00	0.00	0.00	0.00	0.00	0.00	0.00	0.00	3,327.16	0.00	0.00	
		0.00	0.00	0.00	0.00	0.00	0.00	0.00	0.00	3,327.16	0.00	0.00	
Schroder V Fund	Wholesale Aust Equ	uity											
		0.00	0.00	0.00	0.00	0.00	0.00	0.00	0.00	3,842.80	0.00	0.00	
		0.00	0.00	0.00	0.00	0.00	0.00	0.00	0.00	3,842.80	0.00	0.00	
Smallco In	vestment												
		0.00	0.00	0.00	0.00	0.00	0.00	0.00	0.00	377.05	56.83	0.00	

Realised Capital Gains Report

For The Period 01 July 2020 - 30 June 2021

Investment		Αςςοι	ınting Treatme	nt					Tax Treatme	ent		
Purchase Contract Date	Disposal Contract Date	Units	Cost	Proceeds	Accounting Profit/(Loss)	Adjusted Cost Base	Reduced Cost Base	Indexed Cost Base	Indexed Gains	Discounted Gains (Gross)	Other Gains	Capital Loss
Managed Inve	estments (Austral	ian)										
		0.00	0.00	0.00	0.00	0.00	0.00	0.00	0.00	377.05	56.83	0.00
The Montg	gomery Fund											
		0.00	0.00	0.00	0.00	0.00	0.00	0.00	0.00	3,112.34	0.08	0.00
		0.00	0.00	0.00	0.00	0.00	0.00	0.00	0.00	3,112.34	0.08	0.00
Walter Sco	ott Global Equity Fu	und										
		0.00	0.00	0.00	0.00	0.00	0.00	0.00	0.00	702.78	0.00	0.00
		0.00	0.00	0.00	0.00	0.00	0.00	0.00	0.00	702.78	0.00	0.00
		0.00	0.00	0.00	0.00	0.00	0.00	0.00	0.00	53,362.26	21,404.47	0.00
		0.00	0.00	0.00	0.00	0.00	0.00	0.00	0.00	53,362.26	21,404.47	0.00

Page 1

Self-managed superannuation fund annual return 2021

To complete this annual return
■ Print clearly, using a BLACK pen only.

■ Use BLOCK LETTERS and print one character per box.

	The Self-managed superannuation fund annual return instructions 2021 (NAT 71606) (the instructions) can assist you to complete this annual return. The SMSF annual return cannot be used to notify us of a change in fund membership. You must update fund details via ABR.gov.au or complete the Change of details for superannuation entities form (NAT 3036).	Postal Austra GPO I [insert of you For ex Austra GPO I	in ALL applicable boxes. In ALL applicable				
_ Se	ection A: Fund information						
1	Tax file number (TFN)			processing, write the for pages 3, 5, 7 and 9.	und's TFN at		
•	The ATO is authorised by law to request your TFN. You are the chance of delay or error in processing your annual returns.		o quote your	TFN but not quoting	it could increase		
2	Name of self-managed superannuation fund (SMSF	·)					
3	Australian business number (ABN) (if applicable)						
4	Current postal address						
Sub	ourb/town			State/territory	Postcode		
 5	Annual return status Is this an amendment to the SMSF's 2021 return?	A No	Yes				
	Is this the first required return for a newly registered SMSF?	B No	Yes				

Who should complete this annual return?
Only self-managed superannuation funds (SMSFs) can complete

this annual return. All other funds must complete the Fund

OFFICIAL: Sensitive (when completed)

Title	litor's		Other							
First	given	name		Other giver	n names					
SM	SF Au	uditor Number	Auditor's phone r	number						
Pos	ital ac	ddress								
Sub	urb/tov	wn					State/territory	Postcode		
Dat	e aud	dit was completed A	Month /	Year						
Wa	s Part	t A of the audit report qualified	l? B	No	Yes					
Was	s Part	t B of the audit report qualified	i? C	No	Yes					
		of the audit report was qualified reported issues been rectified?		No	Yes					
7		ctronic funds transfer (E need your self-managed super		nstitution (details to pay any sup	er payments a	nd tax refunds o	wing to you.		
	Α	Fund's financial institution account details								
		This account is used for superfund BSB number Fund account name	er contributions a		ers. Do not provide a	tax agent acc	ount here.			
		I would like my tax refunds m	nade to this acco	unt.	Go to C.					
	В	Financial institution acc This account is used for tax in BSB number Account name		provide a		ere.				

C Electronic service address alias

Provide the electronic service address alias (ESA) issued by your SMSF messaging provider. (For example, SMSFdataESAAlias). See instructions for more information.

8	Status	of SMSF	Australian supera	nnuation fund	A No	Yes	Fund benefit structure	B Code				
		Does the Go	ne fund trust deed allow a overnment's Super Co-cor Low Income Sup	ntribution and	C No	Yes						
9	Was the		ound up during the ir If yes, provide the date on which the fund was wound	Day /	? Month	Year	Have all tax lodgment and payment obligations been met?	Yes				
10	Exemp	t current	pension income									
	Did the f	und pay re	tirement phase superann	uation income	stream be	nefits to on	e or more members in the income	e year?				
			k exemption for current penpt current pension incom		, you must	pay at leas	t the minimum benefit payment u	nder the law.				
	No	Go to Se	ction B: Income.									
	Yes Exempt current pension income amount A\$											
		Which method did you use to calculate your exempt current pension income?										
			Segregated assets m	ethod B								
			Unsegregated assets m	ethod C	Was an	actuarial cer	rtificate obtained? D Yes					
10 E	Did the f	und have a	any other income that was	s assessable?								
	E Yes	Go to	Section B: Income.									
	No	Choo Go to	sing 'No' means that you Section C: Deductions a	do not have a nd non-deduc	any assess ctible expe	able incomenses. (Do n e	e, including no-TFN quoted contri ot complete Section B: Income.)	butions.				
			itled to claim any tax offse ion D: Income tax calcula									

Section B: Income

Do not complete this section if all superannuation interests in the SMSF were supporting superannuation income streams in the retirement phase for the entire year, there was no other income that was assessable, and you have not realised a deferred notional gain. If you are entitled to claim any tax offsets, you can record these at Section D: Income tax calculation statement. If the total capital loss or total capital gain is greater than 11 Income \$10,000 or you elected to use the transitional CGT relief in Did you have a capital gains tax G No Yes 2017 and the deferred notional gain has been realised, (CGT) event during the year? complete and attach a Capital gains tax (CGT) schedule 2021. Have you applied an M No Yes exemption or rollover? Net capital gain Gross rent and other leasing and hiring income **B** \$ Gross interest Forestry managed investment **X** \$ scheme income Gross foreign income Loss **D1**\$ Net foreign income **D** \$ E\$ Australian franking credits from a New Zealand company Number Transfers from F\$ foreign funds Gross payments where **H** \$ ABN not quoted Loss Calculation of assessable contributions Gross distribution Assessable employer contributions I \$ from partnerships **R1**\$ *Unfranked dividend **J** \$ amount sula Assessable personal contributions *Franked dividend **R2** \$ **K** \$ amount plus **No-TFN-quoted contributions *Dividend franking credit **R3** \$ Code *Gross trust (an amount must be included even if it is zero) **M** \$ distributions Transfer of liability to life insurance company or PST Assessable contributions **R6**\$ R\$ (R1 plus R2 plus R3 less R6) Calculation of non-arm's length income Code *Net non-arm's length private company dividends *Other income S\$ **U1** \$ *Assessable income plus *Net non-arm's length trust distributions due to changed tax T \$ status of fund Net non-arm's plus *Net other non-arm's length income length income (subject to 45% tax rate) (U1 plus U2 plus U3) U\$ **U3** \$ Loss #This is a mandatory **GROSS INCOME W** \$ label. (Sum of labels A to U) *If an amount is **Y**\$ Exempt current pension income entered at this label. check the instructions Loss TOTAL ASSESSABLE to ensure the correct INCOME (W less Y)

OFFICIAL: Sensitive (when completed)

Page 4

tax treatment has been applied.

Section C: Deductions and non-deductible expenses

12 Deductions and non-deductible expenses

■ Under 'Deductions' list all expenses and allowances you are entitled to claim a deduction for. Under 'Non-deductible expenses', list all other expenses or normally allowable deductions that you cannot claim as a deduction (for example, all expenses related to exempt current pension income should be recorded in the 'Non-deductible expenses' column).

	DEDUCTIONS	NON-DEDUCTIBLE EXPENSES	
Interest expenses within Australia	A1 \$	A2 \$	
Interest expenses overseas	B1 \$	B2 \$	
Capital works expenditure	рιφ	D2 \$	
Decline in value of depreciating assets	E1 \$	E2 \$	
Insurance premiums – members	F1 \$	F2 \$	
SMSF auditor fee	H1 \$	H2 \$	
Investment expenses	I1 \$	12 \$	
Management and administration expenses	J1 \$	J2 \$	
Forestry managed investment scheme expense	U1 \$	U2 \$	Code
Other amounts	L1 \$	L2 \$	Code
Tax losses deducted	M1 \$		

TOTAL DEDUCTIONS N\$

(Total A1 to M1)

***TAXABLE INCOME OR LOSS** Loss

#This is a mandatory (TOTAL ASSESSABLE INCOME less TOTAL DEDUCTIONS label.

TOTAL SMSF EXPENSES Z\$

Y\$

(N plus Y)

TOTAL NON-DEDUCTIBLE EXPENSES

(Total A2 to L2)

Section D: Income tax calculation statement

#Important:

Section B label R3, Section C label O and Section D labels A,T1, J, T5 and I are mandatory. If you leave these labels blank, you will have specified a zero amount.

13 Calculation statement

Please refer to the Self-managed superannuation fund annual return instructions 2021 on how to complete the calculation statement.

#Taxable income A\$

(an amount must be included even if it is zero)

#Tax on taxable income T1\$

(an amount must be included even if it is zero)

#Tax on no-TFN-quoted contributions

(an amount must be included even if it is zero)

Gross tax **B** \$

(T1 plus J)

Foreign income tax offset

C1 \$

Rebates and tax offsets

Non-refundable non-carry forward tax offsets

C2 \$

(C1 plus C2)

SUBTOTAL 1

T2\$

(B less C - cannot be less than zero)

Early stage venture capital limited partnership tax offset

D1\$

Early stage venture capital limited partnership tax offset carried forward from previous year

D2\$

Early stage investor tax offset

D3\$

Early stage investor tax offset carried forward from previous year

D4\$

Non-refundable carry forward tax offsets

D\$

(D1 plus D2 plus D3 plus D4)

SUBTOTAL 2

T3 \$

(T2 less D - cannot be less than zero)

Complying fund's franking credits tax offset

E1\$

No-TFN tax offset

E2\$

National rental affordability scheme tax offset

E3\$

E4\$

Exploration credit tax offset

Refundable tax offsets

E\$

(E1 plus E2 plus E3 plus E4)

*TAX PAYABLE **T5** \$

(T3 less E - cannot be less than zero)

Section 102AAM interest charge

G\$

Credit for interest on early payments amount of interest

H1\$

Credit for tax withheld – foreign resident withholding (excluding capital gains)

H2\$

Credit for tax withheld - where ABN or TFN not quoted (non-individual)

H3\$

Credit for TFN amounts withheld from payments from closely held trusts

H5\$

Credit for interest on no-TFN tax offset

H6\$

Credit for foreign resident capital gains withholding amounts

H8\$

Eligible credits

H\$

(H1 plus H2 plus H3 plus H5 plus H6 plus H8)

*Tax offset refunds

(Remainder of refundable tax offsets)

1\$

(unused amount from label E an amount must be included even if it is zero)

PAYG instalments raised

K\$

Supervisory levy

Supervisory levy adjustment for wound up funds

M \$

Supervisory levy adjustment for new funds

N\$

AMOUNT DUE OR REFUNDABLE

A positive amount at **S** is what you owe, while a negative amount is refundable to you.

S\$

(T5 plus G less H less I less K plus L less M plus N)

*This is a mandatory label.

Section E: Losses

14 Losses

If total loss is greater than \$100,000, complete and attach a Losses schedule 2021.

Tax losses carried forward to later income years

Net capital losses carried **V** \$ forward to later income years

Section F: Member information **MEMBER 1** Title: Mr Mrs Miss Ms Other Family name First given name Other given names Member's TFN Date of birth See the Privacy note in the Declaration. OPENING ACCOUNT BALANCE \$ Contributions Proceeds from primary residence disposal Refer to instructions for completing these labels. **H** \$ Employer contributions Receipt date ABN of principal employer Assessable foreign superannuation fund amount Δ1 Personal contributions Non-assessable foreign superannuation fund amount **B** \$ J CGT small business retirement exemption Transfer from reserve: assessable amount K CGT small business 15-year exemption amount Transfer from reserve: non-assessable amount Personal injury election Contributions from non-complying funds and previously non-complying funds Spouse and child contributions Any other contributions (including Super Co-contributions and Low Income Super Amounts) Other third party contributions **G** \$ M \$ TOTAL CONTRIBUTIONS N \$ (Sum of labels A to M) Loss Other transactions Allocated earnings **o** \$ or losses Inward Accumulation phase account balance rollovers and **P**\$ transfers **S1**\$ Outward **Q**\$ Retirement phase account balance rollovers and Non CDBİS transfers Code Lump Sum R1 \$ **S2** \$ Retirement phase account balance Code - CDBIS Income stream R2 \$ **S3**\$ payments

Accumulation phase value X1 \$

CLOSING ACCOUNT BALANCE \$\$

Retirement phase value X2 \$

(**S1** plus **S2** plus **S3**)

Outstanding limited recourse borrowing arrangement amount

TRIS Count

MEMBER 2 Title: Mr Mrs Miss Ms Other Family name First given name Other given names Member's TFN Date of birth See the Privacy note in the Declaration. OPENING ACCOUNT BALANCE \$ Contributions Proceeds from primary residence disposal Refer to instructions for completing these labels. **H** \$ Employer contributions Receipt date ABN of principal employer Assessable foreign superannuation fund amount Α1 Personal contributions Non-assessable foreign superannuation fund amount **B** \$ J CGT small business retirement exemption Transfer from reserve: assessable amount K CGT small business 15-year exemption amount Transfer from reserve: non-assessable amount Personal injury election Contributions from non-complying funds and previously non-complying funds Т Spouse and child contributions Any other contributions \$ (including Super Co-contributions and Low Income Super Amounts) Other third party contributions G \$ M \$ TOTAL CONTRIBUTIONS N \$ (Sum of labels A to M) Loss Allocated earnings Other transactions 0\$ or losses Inward Accumulation phase account balance rollovers and **P**\$ transfers **S1**\$ Outward **Q**\$ Retirement phase account balance rollovers and Non CDBİS transfers Code Lump Sum R1 \$ **S2** \$ Retirement phase account balance Code - CDBIS Income stream R2 \$ **S3**\$ payments CLOSING ACCOUNT BALANCE \$\$ TRIS Count (**S1** plus **S2** plus **S3**)

Accumulation phase value X1 \$

Retirement phase value X2 \$

Outstanding limited recourse borrowing arrangement amount **Y** \$

Section H: Assets and liabilities 15 ASSETS Listed trusts A \$ 15a Australian managed investments Unlisted trusts **B** \$ Insurance policy C\$ Other managed investments **D** \$ 15b Australian direct investments Cash and term deposits **E**\$ Limited recourse borrowing arrangements Debt securities **F**\$ Australian residential real property Loans G\$ **J1**\$ Australian non-residential real property Listed shares **H** \$ **J2**\$ Unlisted shares | | \$ Overseas real property **J3**\$ Limited recourse **J**\$ borrowing arrangements Australian shares Non-residential K \$ **J4**\$ real property Overseas shares Residential **J5**\$ real property Collectables and personal use assets **M** \$ Other **J6**\$ Other assets **O** \$ Property count J7 Crypto-Currency N \$ 15c Other investments 15d Overseas direct investments Overseas shares **P** \$ Overseas non-residential real property Q \$ Overseas residential real property **R** \$ Overseas managed investments **S** \$ Other overseas assets **T** \$ TOTAL AUSTRALIAN AND OVERSEAS ASSETS U\$ (Sum of labels A to T) 15e In-house assets Did the fund have a loan to, lease to A No \$ Yes or investment in, related parties (known as in-house assets)

at the end of the income year?

15f	Limited recourse borrowing arrangements If the fund had an LRBA were the LRBA borrowings from a licensed financial institution?	A NO Tes
	Did the members or related parties of the fund use personal guarantees or other security for the LRBA?	Yes
16	LIABILITIES	
	Borrowings for limited recourse borrowing arrangements	
	V1 \$	
	Permissible temporary borrowings	
	V2\$	
	Other borrowings	
	V3 \$	Borrowings V \$
	Total member clos (total of all CLOSING ACCOUNT BALANCE s fr	osing account balances from Sections F and G) W \$
		Reserve accounts X \$
		Other liabilities Y \$
		TOTAL LIABILITIES Z \$
	ction I: Taxation of financia	
17	Taxation of financial arrangements (TOF	FA) Total TOFA gains H \$
		· ·
		Total TOFA losses \$
Se	ction J: Other information	
Fam	ily trust election status	
	f the trust or fund has made, or is making, a fam	mily trust election, write the four-digit income year xample, for the 2020–21 income year, write 2021).
	If revoking or varying a family trust and complete and attach the <i>I</i>	t election, print R for revoke or print V for variation, Family trust election, revocation or variation 2021.
Inte	posed entity election status	
	or fund is making one or more elect	, write the earliest income year specified. If the trust ctions this year, write the earliest income year being entity election or revocation 2021 for each election.
		an interposed entity election, print R , and complete to the <i>Interposed entity election or revocation 2021</i> .

Section K: **Declarations**



Penalties may be imposed for false or misleading information in addition to penalties relating to any tax shortfalls.

Important

Before making this declaration check to ensure that all income has been disclosed and the annual return, all attached schedules and any additional documents are true and correct in every detail. If you leave labels blank, you will have specified a zero amount or the label was not applicable to you. If you are in doubt about any aspect of the annual return, place all the facts before the ATO.

The ATO is authorised by the Taxation Administration Act 1953 to request the provision of tax file numbers (TFNs). We will use the TFN to identify the entity in our records. It is not an offence not to provide the TFN. However if you do not provide the TFN, the processing of this form may be delayed.

Taxation law authorises the ATO to collect information and disclose it to other government agencies. For information about your privacy go to ato.gov.au/privacy

TRUSTEE'S OR DIRECTOR'S DECLARATION:

I declare that, the current trustees and directors have authorised this annual return and it is documented as such in the SMSF's records. I have received a copy of the audit report and are aware of any matters raised therein. The information on this annual return, including any attached schedules and additional documentation is true and correct.

Authorised trustee's director's or nublic officer's sign

Authorised trus	stees, air	ector	s or public	onicers s	gnature					
						Date	Day	Mont /	h /	Year
Preferred tru	ıstee oı	r dire	ctor cor	ntact deta	ails:					
Title: Mr Family name	Mrs	Miss	Ms	Other						
First given name					Other given names					
Phone number Email address										
Non-individual	trustee n	ame (if applicab	ole)						
ABN of non-inc	dividual tr	ustee r						1		
			Time take	n to prepai	re and complete this annual return		Hrs			
					the Australian Business Register, may egrity of the register. For further inform					hich you
provided by the	ne <i>Self-ma</i> e trustees at the trus	anage s, that	ed superar the truste	es have giv	nd annual return 2021 has been pre ren me a declaration stating that the to lodge this annual return.					
						Date	Day	Mont	h /	Year
Tax agent's	contact	deta	ails							
Title: Mr Family name	Mrs	Miss	Ms	Other						
First given name					Other given names					
Tax agent's pra	ictice									
Tax agent's pho	one numb	oer			Reference number		Tax ac	ent num	ber	

OFFICIAL: Sensitive (when completed) Page 18

Capital gains tax (CGT) schedule

202%

When	comp	letina	thie	form
wileii	COILID	ıeuna	นแจ	101111

- Print clearly, using a black or dark blue pen only.
- Use BLOCK LETTERS and print one character in each box.

 S M / T H S T S
- Do not use correction fluid or covering stickers.
- Sign next to any corrections with your **full signature** (not initials).
- Use in conjunction with company, trust, fund income tax return or the self-managed superannuation fund annual return.
- Refer to the Guide to capital gains tax 202F available on our website at ato.gov.au for instructions on how to complete this schedule.

Tax file number (TFN)

We are authorised by law to request your TFN. You do not have to quote your TFN. However, if you don't it could increase the chance of delay or error in processing your form.

Australian business number (ABN)

Taxpayer's name

1 Current year ca	pital gains and	capital losses	
Shares in companies listed on an Australian securities exchange	A \$	Capital gain	Capital loss
Other shares	В\$		L \$
Units in unit trusts listed on an Australian securities exchange	C \$		M\$
Other units	D\$		N \$
Real estate situated in Australia			o \$
Other real estate	F \$		P \$
Amount of capital gains from a trust (including a managed fund)	G \$		
Collectables	H \$		Q \$
Other CGT assets and any other CGT events			R \$
Amount of capital gain previously deferred under transitional CGT relief for superannuation funds	s \$		Add the amounts at labels K to R and write the total in item 2 label A – Total current year capital losses .
Total current year capital gains	J \$		

2	Total current year capital losses Total current year capital losses applied Total prior year net capital losses applied Total capital losses transferred in applied (only for transfers involving a foreign bank branch or permanent establishment of a foreign financial entity)	B \$ C \$
	Total capital losses applied	E \$
		Add amounts at B, C and D.
3	Unapplied net capital losses carried forward	
	Net capital losses from collectables carried forward to later income years	A \$
	Other net capital losses carried forward to later income years	B \$
		Add amounts at A and B and transfer the total to label V – Net capital losses carried forward to later income years on your tax return.
4	CGT discount	
	Total CGT discount applied	A \$
5	CGT concessions for small business	
	Small business active asset reduction	A \$
	Small business retirement exemption	B \$
	Small business rollover	C \$
	Total small business concessions applied	D \$
6	Net capital gain	
-	Net capital gain	A \$
	. sa sapital gain	1J less 2E less 4A less 5D (cannot be less than zero). Transfer the amount at A to label A – Net capital gain on your tax return.

1	Earnout arrangements		
	Are you a party to an earnout arrangement? \mathbf{A} Yes, as a buyer (Print $\overline{\mathcal{X}}$ in the appropriate box.)	Yes, as a seller	No
	If you are a party to more than one earnout arrangement, copy an details requested here for each additional earnout arrangement.	d attach a separate sheet to this schedule pro	viding the
	How many years does the earnout arrangement run for?	В	
	What year of that arrangement are you in?	C	
	If you are the seller, what is the total estimated capital proceeds from the earnout arrangement?	D \$	
	Amount of any capital gain or loss you made under your non-qualifying arrangement in the income year.	E \$	LOSS
	Request for amendment		
	If you received or provided a financial benefit under a look-through earn to seek an amendment to that earlier income year, complete the follow	,	d you wish
	Income year earnout right created	F	
	Amended net capital gain or capital losses carried forward	G \$	LOSS
8	Other CGT information required (if applicable)		CODE
	Small business 15 year exemption - exempt capital gains	A \$	/
	Capital gains disregarded by a foreign resident	В\$	
	Capital gains disregarded as a result of a scrip for scrip rollover	C \$	
	Capital gains disregarded as a result of an inter-company asset rollover	D \$	
	Capital gains disregarded by a demerging entity	E \$	

Taxpayer's declaration



If the schedule is not lodged with the income tax return you are required to sign and date the schedule.

Important

Before making this declaration check to ensure that all the information required has been provided on this form and any attachments to this form, and that the information provided is true and correct in every detail. If you are in doubt about any aspect of the tax return, place all the facts before the ATO. The income tax law imposes heavy penalties for false or misleading statements.

Privacy

Taxation law authorises the ATO to collect information and disclose it to other government agencies. This includes personal information of the person authorised to sign the declaration. For information about your privacy go to ato.gov.au/privacy

I declare that the information on this form is true and correct.					
Signature					
	Date Day	Montl	n /	Year	
Contact name					

Daytime contact number (include area code)

Losses schedule

202%

Companies and trusts that do not join consolidated groups should complete and attach this schedule to their 202F tax return. Superannuation funds should complete and attach this schedule to their 202F tax return.

Print neatly in BLOCK LETTERS with a black or blue ballpoint pen only. Print one letter or number in each box. Do not use correction fluid or tape.

Place X in all applicable boxes.

Refer to Losses schedule instructions 202F, available on our website ato.gov.au for instructions on how to complete this schedule.

Tax file number (TFN)

Name of entity

Australian business number

Part A - Losses carried forward to the 202%-2& income year - excludes film losses

1 Tax losses carried forward to later income years

Year of loss

20Œ-2F **B**

201J-Œ **C**

201Ì –1J **D**

201Ï –1Ì **E**

201Î –1Ï **F**

201Í -1Î and earlier income years

Total **U**

Transfer the amount at U to the Tax losses carried forward to later income years label on your tax return.

2 Net capital losses carried forward to later income years

Year of loss

2020–21 **H**

2019–20

201ì –19 **J**

201Ï –1Ì **K**

201Î –1Ï **L**

201Í -1Î and earlier income years

Total V

Transfer the amount at V to the Net capital losses carried forward to later income years label on your tax return.

Part B - Ownership and business continuity test - company and listed widely held trust only

Complete item 3 of Part B if a loss is being carried forward to later income years and the business continuity test has to be satis ied in relation to that loss.

Do not complete items 1 or 2 of Part B if, in the 2020–21 income year, no loss has been claimed as a deduction, applied against a net capital gain or, in the case of companies, losses have not been transferred in or out.

 Whether continuity of majority ownership test passed

Note: If the entity has deducted, applied, transferred in or transferred out (as applicable) in the 2020–21 income year a loss incurred in any of the listed years, print **X** in the **Yes** or **No** box to indicate whether the entity has satisfied the continuity of majority ownership test in respect of that loss.

r of loss			
2020–21	Y	'es	No
2019–20 E	3 Y	'es	No
2018–19) Y	'es	No
2017–18) Y	'es	No
2016–17	=	Yes	No
nd earlier me years	= Y	'es	No

2 Amount of losses deducted/applied for which the continuity of majority ownership test is not passed but the business continuity test is satisfied – excludes film losses

Tax losses **G**

Net capital losses H

3 Losses carried forward for which the business continuity test must be satisfied before they can be deducted/ applied in later years – excludes film losses

Tax losses

Net capital losses J

4 Do current year loss provisions apply?

Is the company required to calculate its taxable income or tax loss for the year under Subdivision 165-B or its net capital gain or net capital loss for the year under Subdivision 165-CB of the *Income Tax Assessment Act* 1997 (ITAA 1997)?

K Yes No

Part C - Unrealised losses - company only

Note: These questions relate to the operation of Subdivision 165-CC of ITAA 1997.

Has a changeover time occurred in relation to the company after 1.00pm by legal time in the Australian Capital Territory on 11 November 1999?

. Yes No

If you printed X in the No box at L, do not complete M, N or O.

At the changeover time did the company satisfy the maximum net asset value test under section 152-15 of ITAA 1997?

V Yes No

If you printed ${\bf X}$ in the ${\bf No}$ box at ${\bf M}$, has the company determined it had an unrealised net loss at the changeover time?

N Yes No

If you printed **X** in the **Yes** box at **N**, what was the amount of unrealised net loss calculated under section 165-115E of ITAA 1997?

^

Part D - Life insurance companies

- Complying superannuation class tax losses carried forward to later income years
- Complying superannuation net capital losses carried forward to later income years

Part E - Controlled foreign company losses

- Current year CFC losses M
 - CFC losses deducted N
- CFC losses carried forward O

Part F - Tax losses reconciliation statement

- Balance of tax losses brought forward from the prior income year A
- ADD Uplift of tax losses of designated infrastructure project entities **B**
 - SUBTRACT Net forgiven amount of debt C
 - ADD Tax loss incurred (if any) during current year D
 - ADD Tax loss amount from conversion of excess franking offsets
 - SUBTRACT Net exempt income | |
 - SUBTRACT Tax losses forgone **G**
 - SUBTRACT Tax losses deducted
- **SUBTRACT** Tax losses transferred out under Subdivision 170-A (only for transfers involving a foreign bank branch or a PE of a foreign financial entity)
 - Total tax losses carried forward to later income years **J**

Transfer the amount at **J** to the **Tax losses carried forward to later income years** label on your tax return.

If the schedule is not lodged with the income tax return you are required to sign and date the schedule.

Important

Before making this declaration check to ensure that all the information required has been provided on this form and any attachments to this form, and that the information provided is true and correct in every detail. If you are in doubt about any aspect of the tax return, place all the facts before the ATO. The income tax law imposes heavy penalties for false or misleading statements.

Privacy

Taxation law authorises the ATO to collect information and disclose it to other government agencies. This includes personal information of the person authorised to sign the declaration. For information about your privacy go to ato.gov.au/privacy

Taxpayer's declaration

I declare that the information on this form is true and correct.

Signature						
			Day	Month		Year
		Date	,	/	/	
Contact person	Dayti	me contact	number	(include a	area co	de)

General Ledger - Audit View

Transaction Date	Transaction Source	Processed Date	Last Modified By	Transaction Type	Description	Units	Amount \$	Balance \$
stributions Re	eceived (23800)							
APN AREIT F	und (APN0008AU)							
10/08/2020	Bank Data Service	24/09/2021	michelle@pamilyaacco untants.com.au	Bank Statement	APNFM LTD CLRACC AREIT02240 Distrib 50		(550.53)	(550.53)
10/09/2020	Bank Data Service	24/09/2021	michelle@pamilyaacco untants.com.au	Bank Statement	APNFM LTD CLRACC AREIT02240 Distrib 50		(550.53)	(1,101.06)
12/10/2020	Bank Data Service	24/09/2021	michelle@pamilyaacco untants.com.au	Bank Statement	APNFM LTD CLRACC AREIT02240 Distrib 50		(550.53)	(1,651.59)
10/11/2020	Bank Data Service	24/09/2021	michelle@pamilyaacco untants.com.au	Bank Statement	APNFM LTD CLRACC AREIT02240 Distrib 50		(550.53)	(2,202.12)
10/12/2020	Bank Data Service	24/09/2021	michelle@pamilyaacco untants.com.au	Bank Statement	APNFM LTD CLRACC AREIT02240 Distrib 50		(550.53)	(2,752.65)
11/01/2021	Bank Data Service	24/09/2021	michelle@pamilyaacco untants.com.au	Bank Statement	APNFM LTD CLRACC AREIT02240 Distrib 50		(550.53)	(3,303.18)
10/02/2021	Bank Data Service	24/09/2021	michelle@pamilyaacco untants.com.au	Bank Statement	APNFM LTD CLRACC AREIT02240 Distrib 50		(550.53)	(3,853.71)
10/03/2021	Bank Data Service	24/09/2021	michelle@pamilyaacco untants.com.au	Bank Statement	APNFM LTD CLRACC AREIT02240 Distrib 50 [System Matched Income Data]		(550.53)	(4,404.24)
12/04/2021	Bank Data Service	24/09/2021	michelle@pamilyaacco untants.com.au	Bank Statement	APNFM LTD CLRACC AREIT02240 Distrib 50		(550.53)	(4,954.77)
10/05/2021	Bank Data Service	24/09/2021	michelle@pamilyaacco untants.com.au	Bank Statement	APNFM LTD CLRACC AREIT02240 Distrib 50		(550.53)	(5,505.30)
10/06/2021	Bank Data Service	24/09/2021	michelle@pamilyaacco untants.com.au	Bank Statement	APNFM LTD CLRACC AREIT02240 Distrib 50		(550.53)	(6,055.83)
30/06/2021	michelle@pamilyaacco untants.com.au	24/09/2021	michelle@pamilyaacco untants.com.au	General Journal	APM AREIT Fund Distribution Receivable		(550.53)	(6,606.36)
30/06/2021	michelle@pamilyaacco untants.com.au	24/09/2021		General Journal	APN0008AU - APN AREIT Fund - Custom Tax Data - 30/06/2021		0.00	(6,606.36)
							(6,606.36)	(6,606.36)
Smallco Inves	tment (ASC0001AU)							
30/06/2021	michelle@pamilyaacco untants.com.au	24/09/2021	michelle@pamilyaacco untants.com.au	General Journal	Smallco Investment Fund Distribution Receivable		(3,970.58)	(3,970.58)
30/06/2021	michelle@pamilyaacco untants.com.au	24/09/2021		General Journal	ASC0001AU - Smallco Investment - Custom Tax Data - 30/06/2021		0.00	(3,970.58)
Hyperion Smo	II Growth Companies Fun	d (BNT0101 A	I)				(3,970.58)	(3,970.58)
07/10/2020	Bank Data Service	24/09/2021	michelle@pamilyaacco	Bank Statement	RBC IST Distr aubqB26G00000978 DVND 56		(66.06)	(66.06)

General Ledger - Audit View

Transaction Date	Transaction Source	Processed Date	Last Modified By	Transaction Type	Description	Units	Amount \$	Balance \$
08/04/2021	Bank Data Service	24/09/2021	michelle@pamilyaacco untants.com.au	Bank Statement	RBC IST Distr aubqB26G00000A0A DVND 56		(2.37)	(68.43)
30/06/2021	michelle@pamilyaacco untants.com.au	24/09/2021	michelle@pamilyaacco untants.com.au	General Journal	Hyperion Small Growth Companies Fund Distribution Receivable		(6,119.06)	(6,187.49)
30/06/2021	michelle@pamilyaacco untants.com.au	24/09/2021		General Journal	BNT0101AU - Hyperion Small Growth Companies Fund - Custom Tax Data - 30/06/2021		0.00	(6,187.49)
.							(6,187.49)	(6,187.49)
Bentham Ws (Global Income Fund (CSA	<u>0038AU)</u>						
07/08/2020	Bank Data Service	24/09/2021	michelle@pamilyaacco untants.com.au	Bank Statement	FPSL DISTRIBUTIO FPL DI 400221124 50		(271.22)	(271.22)
04/09/2020	Bank Data Service	24/09/2021	michelle@pamilyaacco untants.com.au	Bank Statement	FPSL DISTRIBUTIO FPL DI 400221124 50		(274.59)	(545.81)
08/10/2020	Bank Data Service	24/09/2021	michelle@pamilyaacco untants.com.au	Bank Statement	FPSL DISTRIBUTIO FPL DI 400221124 50		(277.38)	(823.19)
06/11/2020	Bank Data Service	24/09/2021	michelle@pamilyaacco untants.com.au	Bank Statement	FPSL DISTRIBUTIO FPL DI 400221124 50		(277.79)	(1,100.98)
07/12/2020	Bank Data Service	24/09/2021	michelle@pamilyaacco untants.com.au	Bank Statement	FPSL DISTRIBUTIO FPL DI 400221124 50		(279.42)	(1,380.40)
11/01/2021	Bank Data Service	24/09/2021	michelle@pamilyaacco untants.com.au	Bank Statement	FPSL DISTRIBUTIO FPL DI 400221124 50		(285.07)	(1,665.47)
05/02/2021	Bank Data Service	24/09/2021	michelle@pamilyaacco untants.com.au	Bank Statement	FPSL DISTRIBUTIO FPL DI 400221124 50		(287.76)	(1,953.23)
05/03/2021	Bank Data Service	24/09/2021	michelle@pamilyaacco untants.com.au	Bank Statement	FPSL DISTRIBUTIO FPL DI 400221124 50		(289.66)	(2,242.89)
12/04/2021	Bank Data Service	24/09/2021	michelle@pamilyaacco untants.com.au	Bank Statement	FPSL DISTRIBUTIO FPL DI 400221124 50		(841.04)	(3,083.93)
11/05/2021	Bank Data Service	24/09/2021	michelle@pamilyaacco untants.com.au	Bank Statement	FPSL DISTRIBUTIO FPL DI 400221124 50		(854.20)	(3,938.13)
07/06/2021	Bank Data Service	24/09/2021	michelle@pamilyaacco untants.com.au	Bank Statement	FPSL DISTRIBUTIO FPL DI 400221124 50		(845.89)	(4,784.02)
30/06/2021	michelle@pamilyaacco untants.com.au	24/09/2021	michelle@pamilyaacco untants.com.au	General Journal	Bentham Global Income Fund Distribution Receivable		(1,056.44)	(5,840.46)
30/06/2021	michelle@pamilyaacco untants.com.au	24/09/2021		General Journal	CSA0038AU - Bentham Ws Global Income Fund - Custom Tax Data - 30/06/2021		0.00	(5,840.46)
							(5,840.46)	(5,840.46)
Pimco Aust Bo	ond Fund - Wholesale (ET	<u>L0015AU)</u>						
05/10/2020	Bank Data Service	24/09/2021	michelle@pamilyaacco untants.com.au	Bank Statement	PIMCO Funds 300135605 DVND 56		(1,055.70)	(1,055.70)

General Ledger - Audit View

Transaction Date	Transaction Source	Processed Date	Last Modified By	Transaction Type	Description	Units Am	ount \$	Balance \$
06/01/2021	Bank Data Service	24/09/2021	michelle@pamilyaacco untants.com.au	Bank Statement	PIMCO Funds 300135605 DVND 56	(86	65.17)	(1,920.87)
30/06/2021	michelle@pamilyaacco untants.com.au	24/09/2021	michelle@pamilyaacco untants.com.au	General Journal	Pimco Australian Bond Fund Distribution Receivable	(6	65.66)	(1,986.53)
30/06/2021	michelle@pamilyaacco untants.com.au	24/09/2021		General Journal	ETL0015AU - Pimco Aust Bond Fund - Wholesale - Custom Tax Data - 30/06/2021		0.00	(1,986.53)
Dimas Clabal I	Pond Fund Wholosolo (F	TI 0018AII)				(1,98	86.53)	(1,986.53)
	Bond Fund - Wholesale (E	,						
05/10/2020	Bank Data Service	24/09/2021	michelle@pamilyaacco untants.com.au	Bank Statement	PIMCO Funds 300135605 DVND 56	(88)	82.49)	(882.49)
06/01/2021	Bank Data Service	24/09/2021	michelle@pamilyaacco untants.com.au	Bank Statement	PIMCO Funds 300135605 DVND 56	(1,27	74.99)	(2,157.48)
07/04/2021	Bank Data Service	24/09/2021	michelle@pamilyaacco untants.com.au	Bank Statement	PIMCO Funds 300135605 DVND 56	(4	42.72)	(2,200.20)
30/06/2021	michelle@pamilyaacco untants.com.au	24/09/2021	michelle@pamilyaacco untants.com.au	General Journal	Pimco Global Bond Fund Distribution Receivable	(10	08.49)	(2,308.69)
30/06/2021	michelle@pamilyaacco untants.com.au	24/09/2021		General Journal	ETL0018AU - Pimco Global Bond Fund - Wholesale - Custom Tax Data - 30/06/2021		0.00	(2,308.69)
	unano.com.au				VIII 10 10 10 10 10 10 10 10 10 10 10 10 10	(2,30	08.69)	(2,308.69)
The Montgome	ery Fund (FHT0030AU)							
12/01/2021	Bank Data Service	24/09/2021	michelle@pamilyaacco untants.com.au	Bank Statement	TheMontFundDist 2025610 4515 50	(32	25.52)	(325.52)
30/06/2021	michelle@pamilyaacco untants.com.au	24/09/2021	michelle@pamilyaacco untants.com.au	General Journal	The Montgomery Fund Distribution Receivable	(3,56	60.60)	(3,886.12)
30/06/2021	michelle@pamilyaacco untants.com.au	24/09/2021		General Journal	FHT0030AU - The Montgomery Fund - Custom Tax Data - 30/06/2021		0.00	(3,886.12)
						(3,88	36.12)	(3,886.12)
Fidelity Aust E	Equities Fund (FID0008AU)						
13/11/2020	Bank Data Service	24/09/2021	michelle@pamilyaacco untants.com.au	Bank Statement	FIL RESPONSIBLE FIL0003573895 50 [System Matched Income Data]	(80	09.30)	(809.30)
12/04/2021	Bank Data Service	24/09/2021	michelle@pamilyaacco untants.com.au	Bank Statement	FIL RESPONSIBLE FIL0003690144 50	(16	61.62)	(970.92)
30/06/2021	michelle@pamilyaacco untants.com.au	24/09/2021	michelle@pamilyaacco untants.com.au	General Journal	Fidelity Australian Equities Fund Distribution Receviable	(4,4	10.27)	(5,381.19)
30/06/2021	michelle@pamilyaacco untants.com.au	24/09/2021		General Journal	FID0008AU - Fidelity Aust Equities Fund - Custom Tax Data - 30/06/2021		0.00	(5,381.19)
	umams.com.au				1 ax Daia - 30/00/2021	(5,38	81.19)	(5,381.19)

General Ledger - Audit View

Transaction Date	Transaction Source	Processed Date	Last Modified By	Transaction Type	Description	Units Amount \$	Balance
Investors Mut	ual Australian Share Fund	(IML0002AU)					
07/01/2021	Bank Data Service	24/09/2021	michelle@pamilyaacco untants.com.au	Bank Statement	INVESTORS MUTUAL Distribution IML00 50	(589.10)	(589.10)
30/06/2021	michelle@pamilyaacco untants.com.au	24/09/2021	michelle@pamilyaacco untants.com.au	General Journal	Investors Mutual Australian Share Fund Distribution Receivable	(2,526.47)	(3,115.57)
30/06/2021	michelle@pamilyaacco untants.com.au	24/09/2021		General Journal	IML0002AU - Investors Mutual Australian Share Fund - Custom Tax Data - 30/06/2021	0.00	(3,115.57)
IFP Global Fra	anchise (MAQ0404AU)					(3,115.57)	(3,115.57)
30/06/2021	michelle@pamilyaacco untants.com.au	24/09/2021	michelle@pamilyaacco untants.com.au	General Journal	IFP Global Franchise Fund Distribution Receivable	(4,543.16)	(4,543.16)
30/06/2021	michelle@pamilyaacco untants.com.au	24/09/2021	unanelselmau	General Journal	MAQ0404AU - IFP Global Franchise - Custom Tax Data - 30/06/2021	0.00	(4,543.16)
Walter Seett (Global Equity Fund (MAQ0)440ALI)				(4,543.16)	(4,543.16)
	. , ,	,				(4, 45, 45)	(, , , , , , , , , , , , , , , , , , ,
30/06/2021	michelle@pamilyaacco untants.com.au	24/09/2021	michelle@pamilyaacco untants.com.au	General Journal	Walter Scott Global Equity Fund Distribution Receivable	(1,124.99)	(1,124.99)
30/06/2021	michelle@pamilyaacco untants.com.au	24/09/2021		General Journal	MAQ0410AU - Walter Scott Global Equity Fund - Custom Tax Data - 30/06/2021	0.00	(1,124.99)
						(1,124.99)	(1,124.99)
Arrowstreet G	lobal Equity Fund (MAQ0	<u>464AU)</u>					
12/01/2021	Bank Data Service	24/09/2021	michelle@pamilyaacco untants.com.au	Bank Statement	MIML 1 76066 14077 50	(237.82)	(237.82)
30/06/2021	michelle@pamilyaacco untants.com.au	24/09/2021	michelle@pamilyaacco untants.com.au	General Journal	Arrowstreet Global Equity Fund Distribution Receivable	(18,548.42)	(18,786.24)
30/06/2021	michelle@pamilyaacco untants.com.au	24/09/2021		General Journal	MAQ0464AU - Arrowstreet Global Equity Fund - Custom Tax Data - 30/06/2021	0.00	(18,786.24)
						(18,786.24)	(18,786.24)
Magellan Glob	oal Fund (MGE0001AU)						
19/11/2020	Bank Data Service	24/09/2021	michelle@pamilyaacco untants.com.au		MAGELLAN MAGELLAN0002114509 50 [System Matched Income Data]	(2,180.53)	(2,180.53)
30/06/2021	michelle@pamilyaacco untants.com.au		michelle@pamilyaacco untants.com.au		Magellan Global Fund Distribution Receivable	(2,278.83)	(4,459.36)
30/06/2021	michelle@pamilyaacco untants.com.au	24/09/2021		General Journal	MGE0001AU - Magellan Global Fund - Generate Tax Data - 30/06/2021	0.00	(4,459.36)
						(4,459.36)	(4,459.36)

General Ledger - Audit View

Balan	ts Amount \$	Units	Description	Transaction Type	Last Modified By	Processed Date		Transaction Date
						<u>J)</u>	structure Fd (MGE0002AL	Magellan Infra
(2,067.3	(2,067.33)		MAGELLAN MAGELLAN0002173601 50 [System Matched Income Data]	Bank Statement	michelle@pamilyaacco untants.com.au	24/09/2021	Bank Data Service	15/01/2021
(4,134.6	(2,067.33)		Magellan Infrastructure Fund Distribution Receivable	General Journal	michelle@pamilyaacco untants.com.au	24/09/2021	michelle@pamilyaacco untants.com.au	30/06/2021
(4,134.6	0.00		MGE0002AU - Magellan Infrastructure Fd - Generate Tax Data - 30/06/2021	General Journal		24/09/2021	michelle@pamilyaacco untants.com.au	30/06/2021
(4,134.6	(4,134.66)							
						<u>AU)</u>	rnational Fund (PLA0002/	Platinum - Inte
(3,320.4	(3,320.48)		Platinum International Fund Distribution Receivable	General Journal	michelle@pamilyaacco untants.com.au	24/09/2021	michelle@pamilyaacco untants.com.au	30/06/2021
(3,320.4	0.00		PLA0002AU - Platinum - International Fund - Generate Tax Data - 30/06/2021	General Journal		24/09/2021	michelle@pamilyaacco untants.com.au	30/06/2021
(3,320.4	(3,320.48)							
							a Fund (PLA0004AU)	Platinum - Asia
(11,124.2	(11,124.20)		Platinum Asia Fund Distribution Receivable	General Journal	michelle@pamilyaacco untants.com.au	24/09/2021	michelle@pamilyaacco untants.com.au	30/06/2021
(11,124.2	0.00		PLA0004AU - Platinum - Asia Fund - Generate Tax Data - 30/06/2021	General Journal		24/09/2021	michelle@pamilyaacco untants.com.au	30/06/2021
(11,124.2	(11,124.20)							
						(RFA0819AU)	Smaller Companies Fund	Pendal Wsale
(2,059.3	(2,059.39)		BT SWT C13829133 50	Bank Statement	michelle@pamilyaacco untants.com.au	24/09/2021	Bank Data Service	16/11/2020
(13,013.5	(10,954.20)		Pendal Smaller Companies Fund Distribution Receviable	General Journal	michelle@pamilyaacco untants.com.au	24/09/2021	michelle@pamilyaacco untants.com.au	30/06/2021
(13,013.5	0.00		RFA0819AU - Pendal Wsale Smaller Companies Fund - Custom Tax Data - 30/06/2021	General Journal		24/09/2021	michelle@pamilyaacco untants.com.au	30/06/2021
(13,013.5	(13,013.59)							
						SCH0101AU)	lesale Aust Equity Fund (S	Schroder Who
(1,195.9	(1,195.98)		SCHRODER INVESTM SCH0003615373 50	Bank Statement	michelle@pamilyaacco untants.com.au	24/09/2021	Bank Data Service	07/01/2021
(2,532.2	(1,336.23)		Schroder Wholesale Australian Equity Fund Distribution Receviable	General Journal	michelle@pamilyaacco untants.com.au	24/09/2021	michelle@pamilyaacco untants.com.au	30/06/2021
(2,532.2	0.00		SCH0101AU - Schroder Wholesale Aust Equity Fund - Custom Tax Data - 30/06/2021	General Journal		24/09/2021	michelle@pamilyaacco untants.com.au	30/06/2021

General Ledger - Audit View

Transaction Date	Transaction Source	Processed Date	Last Modified By	Transaction Type	Description	Units	Amount \$	Balance \$
							(2,532.21)	(2,532.21)
Resolution Ca	p Glbl Prop Sec Fund (WI	HT0015AU9)						
15/01/2021	Bank Data Service	24/09/2021	michelle@pamilyaacco untants.com.au	Bank Statement	RBC IST Distr aubqB26G000009CA DVND 56		(1,073.73)	(1,073.73)
16/04/2021	Bank Data Service	24/09/2021	michelle@pamilyaacco untants.com.au	Bank Statement	RBC IST Distr aubqB26G00000A55 DVND 56		(387.60)	(1,461.33)
30/06/2021	michelle@pamilyaacco untants.com.au	24/09/2021	michelle@pamilyaacco untants.com.au	General Journal	bring in dist receivable Resolution capital		(440.91)	(1,902.24)
30/06/2021	michelle@pamilyaacco untants.com.au	24/09/2021		General Journal	WHT0015AU9 - Resolution Cap Glbl Prop Sec Fund - Custom Tax Data - 30/06/2021		0.00	(1,902.24)
							(1,902.24)	(1,902.24)
Plato Australia	an Shares Income Fund (V	<u>VHT0039AU)</u>						
30/09/2020	michelle@pamilyaacco untants.com.au	24/11/2021	michelle@pamilyaacco untants.com.au	General Journal	bring in reinvestment plato 28211800		(1,045.50)	(1,045.50)
31/12/2020	michelle@pamilyaacco untants.com.au	24/11/2021	michelle@pamilyaacco untants.com.au	General Journal	bring in distribution for plato for dec 20		(301.36)	(1,346.86)
31/03/2021	michelle@pamilyaacco untants.com.au	24/11/2021	michelle@pamilyaacco untants.com.au	General Journal	bring in distribution for plato reinvested		(1,166.79)	(2,513.65)
30/06/2021	michelle@pamilyaacco untants.com.au	24/11/2021	michelle@pamilyaacco untants.com.au	General Journal	bring in plato distribution reinvested		(84.00)	(2,597.65)
30/06/2021	michelle@pamilyaacco untants.com.au	24/11/2021		General Journal	WHT0039AU - Plato Australian Shares Income Fund - Custom Tax Data - 30/06/2021		0.00	(2,597.65)
							(2,597.65)	(2,597.65)
Plato Australia	an Shares Income Fund (V	<u>VHT0039AU1)</u>						
07/10/2020	Bank Data Service	24/09/2021	michelle@pamilyaacco untants.com.au	Bank Statement	RBC IST Distr aubqB26G0000094C DVND 56 [System Matched Income Data]		(1,048.70)	(1,048.70)
08/01/2021	Bank Data Service	24/09/2021	michelle@pamilyaacco untants.com.au	Bank Statement	RBC IST Distr aubqB26G00000997 DVND 56		(295.79)	(1,344.49)
09/04/2021	Bank Data Service	24/09/2021	michelle@pamilyaacco untants.com.au	Bank Statement	RBC IST Distr aubqB26G00000A28 DVND 56 [System Matched Income Data]		(1,138.95)	(2,483.44)
30/06/2021	michelle@pamilyaacco untants.com.au	24/09/2021	michelle@pamilyaacco untants.com.au	General Journal	Plato Australian Shares Income Fund Distribution Receivable		(80.30)	(2,563.74)
30/06/2021	michelle@pamilyaacco untants.com.au	24/09/2021		General Journal	WHT0039AU1 - Plato Australian Shares Income Fund - Custom Tax Data - 30/06/2021		0.00	(2,563.74)
							(2,563.74)	(2,563.74)

General Ledger - Audit View

Transaction Date	Transaction Source	Processed Date	Last Modified By	Transaction Type	Description	Units	Amount \$	Balance \$
Contributions (2	24200)							
(Contributions	s) Macphee, Cameron Ale	exander - Accun	nulation (MACCAM00002A	V)				
01/07/2020	Bank Data Service	07/08/2020		Bank Statement	QUICKSUPER QSUPER2725225275 50		(1,071.61)	(1,071.61)
09/10/2020	Bank Data Service	10/10/2020		Bank Statement	QUICKSUPER QSUPER2795919941 50		(804.42)	(1,876.03)
12/11/2020	Bank Data Service	24/09/2021	michelle@pamilyaacco untants.com.au	Bank Statement	ATO ATO002000014120711 50		(59.35)	(1,935.38)
29/01/2021	Bank Data Service	31/01/2021		Bank Statement	QUICKSUPER QSUPER2878190997 50		(804.42)	(2,739.80)
23/04/2021	Bank Data Service	25/04/2021		Bank Statement	QUICKSUPER QSUPER2945383313 50		(702.50)	(3,442.30)
							(3,442.30)	(3,442.30)
(Contributions	s) Macphee, Glynis - Acc	umulation (MAC	GLY00002A)					
24/09/2020	Bank Data Service	06/10/2021	michelle@pamilyaacco untants.com.au	Bank Statement	GM SUPER DF		(190.00)	(190.00)
22/10/2020	Bank Data Service	24/09/2021	michelle@pamilyaacco untants.com.au	Bank Statement	ATO ATO006000013728406 50		(42.75)	(232.75)
12/11/2020	Bank Data Service	24/09/2021	michelle@pamilyaacco untants.com.au	Bank Statement	ATO ATO002000014120711 50		(500.00)	(732.75)
09/06/2021	Bank Data Service	24/11/2021	michelle@pamilyaacco untants.com.au	Bank Statement	G MACPHEE SUPER GT DF		(190.00)	(922.75)
							(922.75)	(922.75)
Changes in Mar	ket Values of Investme	nts (24700)						
Changes in M	arket Values of Investme	ents (24700)						
19/07/2020	Michelle Gargar	22/11/2021		System Journal	Revaluation - 17/07/2020 @ \$1.799800 (Exit) - 51,833.150000 Units on hand (PLA0002AU)		2,223.65	2,223.65
19/07/2020	Michelle Gargar	22/11/2021		System Journal	Revaluation - 17/07/2020 @ \$0.927400 (Exit) - 44,064.510000 Units on hand (FRT0011AU)		88.13	2,311.78
19/07/2020	Michelle Gargar	22/11/2021		System Journal	Revaluation - 17/07/2020 @ \$2.688800 (Exit) - 20,632.080000 Units on hand (PLA0004AU)		2,946.26	5,258.04
19/07/2020	Michelle Gargar	22/11/2021		System Journal	Revaluation - 17/07/2020 @ \$1.151200 (Exit) - 44,111.160100 Units on hand (WHT0039AU)		(1,226.29)	4,031.75
19/07/2020	Michelle Gargar	22/11/2021		System Journal	Revaluation - 17/07/2020 @ \$4.172600 (Exit) - 17,229.210000 Units on hand (ASC0001AU)		5,544.36	9,576.11

General Ledger - Audit View

Balance \$	Amount \$	Units	Description	Transaction Type	Last Modified By	Processed Date	Transaction Source	Transaction Date
9,686.93	110.82		Revaluation - 17/07/2020 @ \$1.275700 (Exit) - 79,155.390000 Units on hand (APN0008AU)	System Journal		22/11/2021	Michelle Gargar	19/07/2020
11,432.10	1,745.17		Revaluation - 17/07/2020 @ \$0.999100 (Exit) - 84,307.786600 Units on hand (ETL0018AU)	System Journal		22/11/2021	Michelle Gargar	19/07/2020
9,627.71	(1,804.39)		Revaluation - 17/07/2020 @ \$2.947500 (Exit) - 41,385.010000 Units on hand (MAQ0410AU)	System Journal		22/11/2021	Michelle Gargar	19/07/2020
15,874.33	6,246.62		Revaluation - 17/07/2020 @ \$4.340800 (Exit) - 14,100.726200 Units on hand (BNT0101AU)	System Journal		22/11/2021	Michelle Gargar	19/07/2020
18,405.77	2,531.44		Revaluation - 17/07/2020 @ \$1.004100 (Exit) - 131,162.567400 Units on hand (ETL0015AU)	System Journal		22/11/2021	Michelle Gargar	19/07/2020
17,831.24	(574.53)		Revaluation - 17/07/2020 @ \$1.191600 (Exit) - 76,604.409000 Units on hand (SCH0101AU)	System Journal		22/11/2021	Michelle Gargar	19/07/2020
23,520.98	5,689.74		Revaluation - 17/07/2020 @ \$1.898700 (Exit) - 62,455.930000 Units on hand (FRT0009AU)	System Journal		22/11/2021	Michelle Gargar	19/07/2020
23,353.45	(167.53)		Revaluation - 17/07/2020 @ \$1.008200 (Exit) - 93,075.204800 Units on hand (CSA0038AU)	System Journal		22/11/2021	Michelle Gargar	19/07/2020
30,971.47	7,618.02		Revaluation - 17/07/2020 @ \$2.149900 (Exit) - 32,513.967500 Units on hand (MAQ0404AU)	System Journal		22/11/2021	Michelle Gargar	19/07/2020
32,799.00	1,827.53		Revaluation - 17/07/2020 @ \$2.582700 (Exit) - 44,682.959800 Units on hand (MGE0001AU)	System Journal		22/11/2021	Michelle Gargar	19/07/2020
31,576.45	(1,222.55)		Revaluation - 17/07/2020 @ \$1.151200 (Exit) - 43,976.772300 Units on hand (WHT0039AU)	System Journal		22/11/2021	Michelle Gargar	19/07/2020
32,265.61	689.16		Revaluation - 17/07/2020 @ \$1.533800 (Exit) - 60,452.846800 Units on hand (WHT0015AU)	System Journal		22/11/2021	Michelle Gargar	19/07/2020
32,117.04	(148.57)		Revaluation - 17/07/2020 @ \$1.298600 (Exit) - 70,746.374200 Units on hand (FHT0030AU)	System Journal		22/11/2021	Michelle Gargar	19/07/2020
39,142.98	7,025.94		Revaluation - 16/07/2020 @ \$1.032000 (Exit) - 86,847.200000 Units on hand (MAQ0464AU)	System Journal		22/11/2021	Michelle Gargar	19/07/2020

General Ledger - Audit View

	ichelle Gargar	00/44/0004			\$	\$
		22/11/2021	System Journal	Revaluation - 17/07/2020 @ \$2.083500 (Exit) - 41,187.850000 Units on hand (RFA0819AU)	(712.55)	38,430.43
19/07/2020 Micl	ichelle Gargar	22/11/2021	System Journal	Revaluation - 17/07/2020 @ \$2.605500 (Exit) - 19,636.720700 Units on hand (IML0002AU)	1,759.45	40,189.88
19/07/2020 Mich	ichelle Gargar	22/11/2021	System Journal	Revaluation - 17/07/2020 @ \$1.277100 (Exit) - 76,285.413800 Units on hand (MGE0002AU)	289.89	40,479.77
19/07/2020 Mich	ichelle Gargar	22/11/2021	System Journal	Revaluation - 17/07/2020 @ \$31.876200 (Exit) - 3,174.550000 Units on hand (FID0008AU)	2,427.90	42,907.67
19/08/2020 Mich	ichelle Gargar	22/11/2021	System Journal	Revaluation - 19/08/2020 @ \$1.803100 (Exit) - 51,833.150000 Units on hand (PLA0002AU)	(171.05)	42,736.62
19/08/2020 Micl	ichelle Gargar	22/11/2021	System Journal	Revaluation - 19/08/2020 @ \$0.924100 (Exit) - 44,064.510000 Units on hand (FRT0011AU)	145.42	42,882.04
19/08/2020 Micl	ichelle Gargar	22/11/2021	System Journal	Revaluation - 19/08/2020 @ \$2.794700 (Exit) - 20,632.080000 Units on hand (PLA0004AU)	(2,184.93)	40,697.11
19/08/2020 Micl	ichelle Gargar	22/11/2021	System Journal	Revaluation - 19/08/2020 @ \$1.179400 (Exit) - 44,111.160100 Units on hand (WHT0039AU)	(1,243.93)	39,453.18
19/08/2020 Micl	ichelle Gargar	22/11/2021	System Journal	Revaluation - 19/08/2020 @ \$4.608700 (Exit) - 17,229.210000 Units on hand (ASC0001AU)	(7,513.66)	31,939.52
19/08/2020 Micl	ichelle Gargar	22/11/2021	System Journal	Revaluation - 19/08/2020 @ \$1.259800 (Exit) - 79,155.390000 Units on hand (APN0008AU)	1,258.57	33,198.09
19/08/2020 Micl	ichelle Gargar	22/11/2021	System Journal	Revaluation - 19/08/2020 @ \$1.011200 (Exit) - 84,307.786600 Units on hand (ETL0018AU)	(1,020.12)	32,177.97
19/08/2020 Micl	ichelle Gargar	22/11/2021	System Journal	Revaluation - 19/08/2020 @ \$2.942400 (Exit) - 41,385.010000 Units on hand (MAQ0410AU)	211.07	32,389.04
19/08/2020 Micl	ichelle Gargar	22/11/2021	System Journal	Revaluation - 19/08/2020 @ \$4.746200 (Exit) - 14,100.726200 Units on hand (BNT0101AU)	(5,716.44)	26,672.60
19/08/2020 Micl	ichelle Gargar	22/11/2021	System Journal	Revaluation - 19/08/2020 @ \$1.011900 (Exit) - 131,162.567400 Units on hand (ETL0015AU)	(1,023.07)	25,649.53

General Ledger - Audit View

Transaction Date	Transaction Source	Processed Date	Last Modified By	Transaction Type	Description	Units	Amount \$	Balance \$
19/08/2020	Michelle Gargar	22/11/2021		System Journal	Revaluation - 19/08/2020 @ \$1.212000 (Exit) - 76,604.409000 Units on hand (SCH0101AU)		(1,562.73)	24,086.80
19/08/2020	Michelle Gargar	22/11/2021		System Journal	Revaluation - 19/08/2020 @ \$1.950300 (Exit) - 62,455.930000 Units on hand (FRT0009AU)		(3,222.73)	20,864.07
19/08/2020	Michelle Gargar	22/11/2021		System Journal	Revaluation - 19/08/2020 @ \$1.022700 (Exit) - 93,075.204800 Units on hand (CSA0038AU)		(1,349.59)	19,514.48
19/08/2020	Michelle Gargar	22/11/2021		System Journal	Revaluation - 19/08/2020 @ \$2.150300 (Exit) - 32,513.967500 Units on hand (MAQ0404AU)		(13.00)	19,501.48
19/08/2020	Michelle Gargar	22/11/2021		System Journal	Revaluation - 19/08/2020 @ \$2.556000 (Exit) - 44,682.959800 Units on hand (MGE0001AU)		1,193.03	20,694.51
19/08/2020	Michelle Gargar	22/11/2021		System Journal	Revaluation - 19/08/2020 @ \$1.179400 (Exit) - 43,976.772300 Units on hand (WHT0039AU)		(1,240.15)	19,454.36
19/08/2020	Michelle Gargar	22/11/2021		System Journal	Revaluation - 19/08/2020 @ \$1.557200 (Exit) - 60,452.846800 Units on hand (WHT0015AU)		(1,414.59)	18,039.77
19/08/2020	Michelle Gargar	22/11/2021		System Journal	Revaluation - 19/08/2020 @ \$1.324800 (Exit) - 70,746.374200 Units on hand (FHT0030AU)		(1,853.56)	16,186.21
19/08/2020	Michelle Gargar	22/11/2021		System Journal	Revaluation - 19/08/2020 @ \$1.052700 (Exit) - 86,847.200000 Units on hand (MAQ0464AU)		(1,797.74)	14,388.47
19/08/2020	Michelle Gargar	22/11/2021		System Journal	Revaluation - 19/08/2020 @ \$2.177000 (Exit) - 41,187.850000 Units on hand (RFA0819AU)		(3,851.06)	10,537.41
19/08/2020	Michelle Gargar	22/11/2021		System Journal	Revaluation - 19/08/2020 @ \$2.642100 (Exit) - 19,636.720700 Units on hand (IML0002AU)		(718.70)	9,818.71
19/08/2020	Michelle Gargar	22/11/2021		System Journal	Revaluation - 19/08/2020 @ \$1.258200 (Exit) - 76,285.413800 Units on hand (MGE0002AU)		1,441.79	11,260.50
19/08/2020	Michelle Gargar	22/11/2021		System Journal	Revaluation - 19/08/2020 @ \$32.912500 (Exit) - 3,174.550000 Units on hand (FID0008AU)		(3,289.79)	7,970.71
17/09/2020	Michelle Gargar	25/11/2021		System Journal	Revaluation - 17/09/2020 @ \$1.831300 (Exit) - 51,833.150000 Units on hand (PLA0002AU)		(1,461.70)	6,509.01

General Ledger - Audit View

Transaction Date	Transaction Source	Processed Date	Last Modified By	Transaction Type	Description	Units	Amount \$	Balance \$
17/09/2020	Michelle Gargar	25/11/2021		System Journal	Revaluation - 17/09/2020 @ \$0.928200 (Exit) - 44,064.510000 Units on hand (FRT0011AU)		(180.67)	6,328.34
17/09/2020	Michelle Gargar	25/11/2021		System Journal	Revaluation - 17/09/2020 @ \$2.810500 (Exit) - 20,632.080000 Units on hand (PLA0004AU)		(325.99)	6,002.35
17/09/2020	Michelle Gargar	25/11/2021		System Journal	Revaluation - 17/09/2020 @ \$1.128300 (Exit) - 44,111.160100 Units on hand (WHT0039AU)		2,254.08	8,256.43
17/09/2020	Michelle Gargar	25/11/2021		System Journal	Revaluation - 17/09/2020 @ \$4.676900 (Exit) - 17,229.210000 Units on hand (ASC0001AU)		(1,175.03)	7,081.40
17/09/2020	Michelle Gargar	25/11/2021		System Journal	Revaluation - 17/09/2020 @ \$1.335400 (Exit) - 79,155.390000 Units on hand (APN0008AU)		(5,984.15)	1,097.25
17/09/2020	Michelle Gargar	25/11/2021		System Journal	Revaluation - 17/09/2020 @ \$1.016100 (Exit) - 84,307.786600 Units on hand (ETL0018AU)		(413.11)	684.14
17/09/2020	Michelle Gargar	25/11/2021		System Journal	Revaluation - 17/09/2020 @ \$2.965200 (Exit) - 41,385.010000 Units on hand (MAQ0410AU)		(943.58)	(259.44)
17/09/2020	Michelle Gargar	25/11/2021		System Journal	Revaluation - 17/09/2020 @ \$4.564500 (Exit) - 14,100.726200 Units on hand (BNT0101AU)		2,562.11	2,302.67
17/09/2020	Michelle Gargar	25/11/2021		System Journal	Revaluation - 17/09/2020 @ \$1.016600 (Exit) - 131,162.567400 Units on hand (ETL0015AU)		(616.47)	1,686.20
17/09/2020	Michelle Gargar	25/11/2021		System Journal	Revaluation - 17/09/2020 @ \$1.172300 (Exit) - 76,604.409000 Units on hand (SCH0101AU)		3,041.19	4,727.39
17/09/2020	Michelle Gargar	25/11/2021		System Journal	Revaluation - 17/09/2020 @ \$1.937900 (Exit) - 62,455.930000 Units on hand (FRT0009AU)		774.45	5,501.84
17/09/2020	Michelle Gargar	25/11/2021		System Journal	Revaluation - 17/09/2020 @ \$1.030700 (Exit) - 93,075.204800 Units on hand (CSA0038AU)		(744.60)	4,757.24
17/09/2020	Michelle Gargar	25/11/2021		System Journal	Revaluation - 17/09/2020 @ \$2.144100 (Exit) - 32,513.967500 Units on hand (MAQ0404AU)		201.58	4,958.82
17/09/2020	Michelle Gargar	25/11/2021		System Journal	Revaluation - 17/09/2020 @ \$2.548600 (Exit) - 44,682.959800 Units on hand (MGE0001AU)		330.66	5,289.48

General Ledger - Audit View

Balance \$	Amount \$	Units	Description	Transaction Type	Last Modified By	Processed Date	Transaction Source	Transaction Date
7,536.70	2,247.22		Revaluation - 17/09/2020 @ \$1.128300 (Exit) - 43,976.772300 Units on hand (WHT0039AU)	System Journal		25/11/2021	Michelle Gargar	17/09/2020
5,445.03	(2,091.67)		Revaluation - 17/09/2020 @ \$1.591800 (Exit) - 60,452.846800 Units on hand (WHT0015AU)	System Journal		25/11/2021	Michelle Gargar	17/09/2020
3,690.52	(1,754.51)		Revaluation - 16/09/2020 @ \$1.349600 (Exit) - 70,746.374200 Units on hand (FHT0030AU)	System Journal		25/11/2021	Michelle Gargar	17/09/2020
4,437.41	746.89		Revaluation - 17/09/2020 @ \$1.044100 (Exit) - 86,847.200000 Units on hand (MAQ0464AU)	System Journal		25/11/2021	Michelle Gargar	17/09/2020
3,354.17	(1,083.24)		Revaluation - 17/09/2020 @ \$2.203300 (Exit) - 41,187.850000 Units on hand (RFA0819AU)	System Journal		25/11/2021	Michelle Gargar	17/09/2020
5,050.78	1,696.61		Revaluation - 17/09/2020 @ \$2.555700 (Exit) - 19,636.720700 Units on hand (IML0002AU)	System Journal		25/11/2021	Michelle Gargar	17/09/2020
5,569.52	518.74		Revaluation - 17/09/2020 @ \$1.251400 (Exit) - 76,285.413800 Units on hand (MGE0002AU)	System Journal		25/11/2021	Michelle Gargar	17/09/2020
9,308.51	3,738.99		Revaluation - 17/09/2020 @ \$31.734700 (Exit) - 3,174.550000 Units on hand (FID0008AU)	System Journal		25/11/2021	Michelle Gargar	17/09/2020
1,549.09	(7,759.42)		Revaluation - 19/11/2020 @ \$1.981000 (Exit) - 51,833.150000 Units on hand (PLA0002AU)	System Journal		25/11/2021	Michelle Gargar	19/11/2020
1,275.89	(273.20)		Revaluation - 19/11/2020 @ \$0.934400 (Exit) - 44,064.510000 Units on hand (FRT0011AU)	System Journal		25/11/2021	Michelle Gargar	19/11/2020
(4,909.61)	(6,185.50)		Revaluation - 19/11/2020 @ \$3.110300 (Exit) - 20,632.080000 Units on hand (PLA0004AU)	System Journal		25/11/2021	Michelle Gargar	19/11/2020
(8,063.56)	(3,153.95)		Revaluation - 19/11/2020 @ \$1.199800 (Exit) - 44,111.160100 Units on hand (WHT0039AU)	System Journal		25/11/2021	Michelle Gargar	19/11/2020
(17,663.68)	(9,600.12)		Revaluation - 19/11/2020 @ \$5.234100 (Exit) - 17,229.210000 Units on hand (ASC0001AU)	System Journal		25/11/2021	Michelle Gargar	19/11/2020
(26,964.44)	(9,300.76)		Revaluation - 19/11/2020 @ \$1.452900 (Exit) - 79,155.390000 Units on hand (APN0008AU)	System Journal		25/11/2021	Michelle Gargar	19/11/2020

General Ledger - Audit View

Balance \$	Amount \$	Units	Description	Transaction Type	Last Modified By	Processed Date	Transaction Source	Transaction Date
(26,998.17)	(33.73)		Revaluation - 19/11/2020 @ \$1.016500 (Exit) - 84,307.786600 Units on hand (ETL0018AU)	System Journal		25/11/2021	Michelle Gargar	19/11/2020
(34,753.72)	(7,755.55)		Revaluation - 19/11/2020 @ \$3.152600 (Exit) - 41,385.010000 Units on hand (MAQ0410AU)	System Journal		25/11/2021	Michelle Gargar	19/11/2020
(41,997.27)	(7,243.55)		Revaluation - 19/11/2020 @ \$5.078200 (Exit) - 14,100.726200 Units on hand (BNT0101AU)	System Journal		25/11/2021	Michelle Gargar	19/11/2020
(42,049.73)	(52.46)		Revaluation - 19/11/2020 @ \$1.017000 (Exit) - 131,162.567400 Units on hand (ETL0015AU)	System Journal		25/11/2021	Michelle Gargar	19/11/2020
(52,567.51)	(10,517.78)		Revaluation - 19/11/2020 @ \$1.309600 (Exit) - 76,604.409000 Units on hand (SCH0101AU)	System Journal		25/11/2021	Michelle Gargar	19/11/2020
(67,332.09)	(14,764.58)		Revaluation - 19/11/2020 @ \$2.174300 (Exit) - 62,455.930000 Units on hand (FRT0009AU)	System Journal		25/11/2021	Michelle Gargar	19/11/2020
(68,960.91)	(1,628.82)		Revaluation - 19/11/2020 @ \$1.048200 (Exit) - 93,075.204800 Units on hand (CSA0038AU)	System Journal		25/11/2021	Michelle Gargar	19/11/2020
(71,363.69)	(2,402.78)		Revaluation - 19/11/2020 @ \$2.218000 (Exit) - 32,513.967500 Units on hand (MAQ0404AU)	System Journal		25/11/2021	Michelle Gargar	19/11/2020
(71,765.84)	(402.15)		Revaluation - 19/11/2020 @ \$2.557600 (Exit) - 44,682.959800 Units on hand (MGE0001AU)	System Journal		25/11/2021	Michelle Gargar	19/11/2020
(75,021.87)	(3,256.03)		Revaluation - 19/11/2020 @ \$1.199800 (Exit) - 44,941.255700 Units on hand (WHT0039AU)	System Journal		25/11/2021	Michelle Gargar	19/11/2020
(77,887.34)	(2,865.47)		Revaluation - 19/11/2020 @ \$1.639200 (Exit) - 60,452.846800 Units on hand (WHT0015AU)	System Journal		25/11/2021	Michelle Gargar	19/11/2020
(85,754.33)	(7,866.99)		Revaluation - 19/11/2020 @ \$1.460800 (Exit) - 70,746.374200 Units on hand (FHT0030AU)	System Journal		25/11/2021	Michelle Gargar	19/11/2020
(92,771.59)	(7,017.26)		Revaluation - 19/11/2020 @ \$1.124900 (Exit) - 86,847.200000 Units on hand (MAQ0464AU)	System Journal		25/11/2021	Michelle Gargar	19/11/2020
(97,063.36)	(4,291.77)		Revaluation - 19/11/2020 @ \$2.307500 (Exit) - 41,187.850000 Units on hand (RFA0819AU)	System Journal		25/11/2021	Michelle Gargar	19/11/2020

General Ledger - Audit View

Balance \$	Amount \$	Units	Description	Transaction Type	Last Modified By	Processed Date	Transaction Source	Transaction Date
(102,418.29)	(5,354.93)		Revaluation - 19/11/2020 @ \$2.828400 (Exit) - 19,636.720700 Units on hand (IML0002AU)	System Journal		25/11/2021	Michelle Gargar	19/11/2020
(106,263.07)	(3,844.78)		Revaluation - 19/11/2020 @ \$1.301800 (Exit) - 76,285.413800 Units on hand (MGE0002AU)	System Journal		25/11/2021	Michelle Gargar	19/11/2020
(114,582.93)	(8,319.86)		Revaluation - 19/11/2020 @ \$34.355500 (Exit) - 3,174.550000 Units on hand (FID0008AU)	System Journal		25/11/2021	Michelle Gargar	19/11/2020
(116,537.04)	(1,954.11)		Revaluation - 17/12/2020 @ \$2.018700 (Exit) - 51,833.150000 Units on hand (PLA0002AU)	System Journal		25/11/2021	Michelle Gargar	17/12/2020
(116,717.70)	(180.66)		Revaluation - 17/12/2020 @ \$0.938500 (Exit) - 44,064.510000 Units on hand (FRT0011AU)	System Journal		25/11/2021	Michelle Gargar	17/12/2020
(115,735.61)	982.09		Revaluation - 17/12/2020 @ \$3.062700 (Exit) - 20,632.080000 Units on hand (PLA0004AU)	System Journal		25/11/2021	Michelle Gargar	17/12/2020
(117,738.26)	(2,002.65)		Revaluation - 17/12/2020 @ \$1.245200 (Exit) - 44,111.160100 Units on hand (WHT0039AU)	System Journal		25/11/2021	Michelle Gargar	17/12/2020
(117,559.07)	179.19		Revaluation - 17/12/2020 @ \$5.223700 (Exit) - 17,229.210000 Units on hand (ASC0001AU)	System Journal		25/11/2021	Michelle Gargar	17/12/2020
(118,223.97)	(664.90)		Revaluation - 17/12/2020 @ \$1.461300 (Exit) - 79,155.390000 Units on hand (APN0008AU)	System Journal		25/11/2021	Michelle Gargar	17/12/2020
(118,805.69)	(581.72)		Revaluation - 17/12/2020 @ \$1.023400 (Exit) - 84,307.786600 Units on hand (ETL0018AU)	System Journal		25/11/2021	Michelle Gargar	17/12/2020
(119,045.73)	(240.04)		Revaluation - 17/12/2020 @ \$3.158400 (Exit) - 41,385.010000 Units on hand (MAQ0410AU)	System Journal		25/11/2021	Michelle Gargar	17/12/2020
(123,089.82)	(4,044.09)		Revaluation - 17/12/2020 @ \$5.365000 (Exit) - 14,100.726200 Units on hand (BNT0101AU)	System Journal		25/11/2021	Michelle Gargar	17/12/2020
(122,919.31)	170.51		Revaluation - 17/12/2020 @ \$1.015700 (Exit) - 131,162.567400 Units on hand (ETL0015AU)	System Journal		25/11/2021	Michelle Gargar	17/12/2020
(125,784.32)	(2,865.01)		Revaluation - 17/12/2020 @ \$1.347000 (Exit) - 76,604.409000 Units on hand (SCH0101AU)	System Journal		25/11/2021	Michelle Gargar	17/12/2020

General Ledger - Audit View

Transaction Date	Transaction Source	Processed Date	Last Modified By	Transaction Type	Description	Units	Amount \$	Balance \$
17/12/2020	Michelle Gargar	25/11/2021		System Journal	Revaluation - 17/12/2020 @ \$2.189500 (Exit) - 62,455.930000 Units on hand (FRT0009AU)		(949.33)	(126,733.65)
17/12/2020	Michelle Gargar	25/11/2021		System Journal	Revaluation - 17/12/2020 @ \$1.062500 (Exit) - 93,075.204800 Units on hand (CSA0038AU)		(1,330.98)	(128,064.63)
17/12/2020	Michelle Gargar	25/11/2021		System Journal	Revaluation - 17/12/2020 @ \$2.257700 (Exit) - 32,513.967500 Units on hand (MAQ0404AU)		(1,290.80)	(129,355.43)
17/12/2020	Michelle Gargar	25/11/2021		System Journal	Revaluation - 17/12/2020 @ \$2.483800 (Exit) - 44,682.959800 Units on hand (MGE0001AU)		3,297.60	(126,057.83)
17/12/2020	Michelle Gargar	25/11/2021		System Journal	Revaluation - 17/12/2020 @ \$1.245200 (Exit) - 44,941.255700 Units on hand (WHT0039AU)		(2,040.33)	(128,098.16)
17/12/2020	Michelle Gargar	25/11/2021		System Journal	Revaluation - 17/12/2020 @ \$1.648600 (Exit) - 60,452.846800 Units on hand (WHT0015AU)		(568.25)	(128,666.41)
17/12/2020	Michelle Gargar	25/11/2021		System Journal	Revaluation - 17/12/2020 @ \$1.467900 (Exit) - 70,746.374200 Units on hand (FHT0030AU)		(502.30)	(129,168.71)
17/12/2020	Michelle Gargar	25/11/2021		System Journal	Revaluation - 17/12/2020 @ \$1.160800 (Exit) - 86,847.200000 Units on hand (MAQ0464AU)		(3,117.81)	(132,286.52)
17/12/2020	Michelle Gargar	25/11/2021		System Journal	Revaluation - 17/12/2020 @ \$2.402700 (Exit) - 41,187.850000 Units on hand (RFA0819AU)		(3,921.09)	(136,207.61)
17/12/2020	Michelle Gargar	25/11/2021		System Journal	Revaluation - 17/12/2020 @ \$2.835800 (Exit) - 19,636.720700 Units on hand (IML0002AU)		(145.31)	(136,352.92)
17/12/2020	Michelle Gargar	25/11/2021		System Journal	Revaluation - 17/12/2020 @ \$1.286400 (Exit) - 76,285.413800 Units on hand (MGE0002AU)		1,174.79	(135,178.13)
17/12/2020	Michelle Gargar	25/11/2021		System Journal	Revaluation - 17/12/2020 @ \$35.916000 (Exit) - 3,174.550000 Units on hand (FID0008AU)		(4,953.89)	(140,132.02)
21/02/2021	Michelle Gargar	25/11/2021		System Journal	Revaluation - 19/02/2021 @ \$2.155900 (Exit) - 51,833.150000 Units on hand (PLA0002AU)		(7,111.51)	(147,243.53)
21/02/2021	Michelle Gargar	25/11/2021		System Journal	Revaluation - 19/02/2021 @ \$0.935900 (Exit) - 44,064.510000 Units on hand (FRT0011AU)		114.57	(147,128.96)

General Ledger - Audit View

Balance \$	Amount \$	Units	Description	Transaction Type	Last Modified By	Processed Date	Transaction Source	Transaction Date
(154,026.27)	(6,897.31)		Revaluation - 19/02/2021 @ \$3.397000 (Exit) - 20,632.080000 Units on hand (PLA0004AU)	System Journal		25/11/2021	Michelle Gargar	21/02/2021
(153,774.83)	251.44		Revaluation - 19/02/2021 @ \$1.239500 (Exit) - 44,111.160100 Units on hand (WHT0039AU)	System Journal		25/11/2021	Michelle Gargar	21/02/2021
(155,897.47)	(2,122.64)		Revaluation - 19/02/2021 @ \$5.346900 (Exit) - 17,229.210000 Units on hand (ASC0001AU)	System Journal		25/11/2021	Michelle Gargar	21/02/2021
(147,063.73)	8,833.74		Revaluation - 19/02/2021 @ \$1.349700 (Exit) - 79,155.390000 Units on hand (APN0008AU)	System Journal		25/11/2021	Michelle Gargar	21/02/2021
(145,360.71)	1,703.02		Revaluation - 19/02/2021 @ \$1.003200 (Exit) - 84,307.786600 Units on hand (ETL0018AU)	System Journal		25/11/2021	Michelle Gargar	21/02/2021
(144,433.68)	927.03		Revaluation - 19/02/2021 @ \$3.136000 (Exit) - 41,385.010000 Units on hand (MAQ0410AU)	System Journal		25/11/2021	Michelle Gargar	21/02/2021
(146,420.47)	(1,986.79)		Revaluation - 19/02/2021 @ \$5.505900 (Exit) - 14,100.726200 Units on hand (BNT0101AU)	System Journal		25/11/2021	Michelle Gargar	21/02/2021
(143,993.96)	2,426.51		Revaluation - 19/02/2021 @ \$0.997200 (Exit) - 131,162.567400 Units on hand (ETL0015AU)	System Journal		25/11/2021	Michelle Gargar	21/02/2021
(144,101.21)	(107.25)		Revaluation - 19/02/2021 @ \$1.348400 (Exit) - 76,604.409000 Units on hand (SCH0101AU)	System Journal		25/11/2021	Michelle Gargar	21/02/2021
(150,646.59)	(6,545.38)		Revaluation - 19/02/2021 @ \$2.294300 (Exit) - 62,455.930000 Units on hand (FRT0009AU)	System Journal		25/11/2021	Michelle Gargar	21/02/2021
(152,489.47)	(1,842.88)		Revaluation - 19/02/2021 @ \$1.082300 (Exit) - 93,075.204800 Units on hand (CSA0038AU)	System Journal		25/11/2021	Michelle Gargar	21/02/2021
(153,130.00)	(640.53)		Revaluation - 19/02/2021 @ \$2.277400 (Exit) - 32,513.967500 Units on hand (MAQ0404AU)	System Journal		25/11/2021	Michelle Gargar	21/02/2021
(151,342.68)	1,787.32		Revaluation - 19/02/2021 @ \$2.443800 (Exit) - 44,682.959800 Units on hand (MGE0001AU)	System Journal		25/11/2021	Michelle Gargar	21/02/2021
(151,092.59)	250.09		Revaluation - 19/02/2021 @ \$1.239500 (Exit) - 45,189.288600 Units on hand (WHT0039AU)	System Journal		25/11/2021	Michelle Gargar	21/02/2021

General Ledger - Audit View

Balance \$	Amount \$	Units	Description	Transaction Type	Last Modified By	Processed Date	Transaction Source	Transaction Date
(151,183.27)	(90.68)		Revaluation - 19/02/2021 @ \$1.650100 (Exit) - 60,452.846800 Units on hand (WHT0015AU)	System Journal		25/11/2021	Michelle Gargar	21/02/2021
(154,572.02)	(3,388.75)		Revaluation - 19/02/2021 @ \$1.515800 (Exit) - 70,746.374200 Units on hand (FHT0030AU)	System Journal		25/11/2021	Michelle Gargar	21/02/2021
(161,459.00)	(6,886.98)		Revaluation - 19/02/2021 @ \$1.240100 (Exit) - 86,847.200000 Units on hand (MAQ0464AU)	System Journal		25/11/2021	Michelle Gargar	21/02/2021
(161,656.70)	(197.70)		Revaluation - 19/02/2021 @ \$2.407500 (Exit) - 41,187.850000 Units on hand (RFA0819AU)	System Journal		25/11/2021	Michelle Gargar	21/02/2021
(161,456.41)	200.29		Revaluation - 19/02/2021 @ \$2.825600 (Exit) - 19,636.720700 Units on hand (IML0002AU)	System Journal		25/11/2021	Michelle Gargar	21/02/2021
(155,979.11)	5,477.30		Revaluation - 19/02/2021 @ \$1.214600 (Exit) - 76,285.413800 Units on hand (MGE0002AU)	System Journal		25/11/2021	Michelle Gargar	21/02/2021
(157,986.69)	(2,007.58)		Revaluation - 19/02/2021 @ \$36.548400 (Exit) - 3,174.550000 Units on hand (FID0008AU)	System Journal		25/11/2021	Michelle Gargar	21/02/2021
(159,904.51)	(1,917.82)		Revaluation - 18/03/2021 @ \$2.192900 (Exit) - 51,833.150000 Units on hand (PLA0002AU)	System Journal		25/11/2021	Michelle Gargar	18/03/2021
(159,256.77)	647.74		Revaluation - 18/03/2021 @ \$0.921200 (Exit) - 44,064.510000 Units on hand (FRT0011AU)	System Journal		25/11/2021	Michelle Gargar	18/03/2021
(156,360.02)	2,896.75		Revaluation - 18/03/2021 @ \$3.256600 (Exit) - 20,632.080000 Units on hand (PLA0004AU)	System Journal		25/11/2021	Michelle Gargar	18/03/2021
(156,461.48)	(101.46)		Revaluation - 18/03/2021 @ \$1.241800 (Exit) - 44,111.160100 Units on hand (WHT0039AU)	System Journal		25/11/2021	Michelle Gargar	18/03/2021
(155,348.48)	1,113.00		Revaluation - 18/03/2021 @ \$5.282300 (Exit) - 17,229.210000 Units on hand (ASC0001AU)	System Journal		25/11/2021	Michelle Gargar	18/03/2021
(158,103.09)	(2,754.61)		Revaluation - 18/03/2021 @ \$1.384500 (Exit) - 79,155.390000 Units on hand (APN0008AU)	System Journal		25/11/2021	Michelle Gargar	18/03/2021
(157,099.83)	1,003.26		Revaluation - 18/03/2021 @ \$0.991300 (Exit) - 84,307.786600 Units on hand (ETL0018AU)	System Journal		25/11/2021	Michelle Gargar	18/03/2021

General Ledger - Audit View

Balance \$	Amount \$	Units	Description	Transaction Type	Last Modified By	Processed Date	Transaction Source	Transaction Date
(156,570.10)	529.73		Revaluation - 18/03/2021 @ \$3.123200 (Exit) - 41,385.010000 Units on hand (MAQ0410AU)	System Journal		25/11/2021	Michelle Gargar	18/03/2021
(152,669.84)	3,900.26		Revaluation - 18/03/2021 @ \$5.229300 (Exit) - 14,100.726200 Units on hand (BNT0101AU)	System Journal		25/11/2021	Michelle Gargar	18/03/2021
(150,295.80)	2,374.04		Revaluation - 18/03/2021 @ \$0.979100 (Exit) - 131,162.567400 Units on hand (ETL0015AU)	System Journal		25/11/2021	Michelle Gargar	18/03/2021
(151,544.45)	(1,248.65)		Revaluation - 18/03/2021 @ \$1.364700 (Exit) - 76,604.409000 Units on hand (SCH0101AU)	System Journal		25/11/2021	Michelle Gargar	18/03/2021
(144,424.47)	7,119.98		Revaluation - 18/03/2021 @ \$2.180300 (Exit) - 62,455.930000 Units on hand (FRT0009AU)	System Journal		25/11/2021	Michelle Gargar	18/03/2021
(144,806.08)	(381.61)		Revaluation - 18/03/2021 @ \$1.086400 (Exit) - 93,075.204800 Units on hand (CSA0038AU)	System Journal		25/11/2021	Michelle Gargar	18/03/2021
(147,664.06)	(2,857.98)		Revaluation - 18/03/2021 @ \$2.365300 (Exit) - 32,513.967500 Units on hand (MAQ0404AU)	System Journal		25/11/2021	Michelle Gargar	18/03/2021
(147,869.60)	(205.54)		Revaluation - 18/03/2021 @ \$2.448400 (Exit) - 44,682.959800 Units on hand (MGE0001AU)	System Journal		25/11/2021	Michelle Gargar	18/03/2021
(147,973.54)	(103.94)		Revaluation - 18/03/2021 @ \$1.241800 (Exit) - 45,189.288600 Units on hand (WHT0039AU)	System Journal		25/11/2021	Michelle Gargar	18/03/2021
(151,183.59)	(3,210.05)		Revaluation - 18/03/2021 @ \$1.703200 (Exit) - 60,452.846800 Units on hand (WHT0015AU)	System Journal		25/11/2021	Michelle Gargar	18/03/2021
(151,516.10)	(332.51)		Revaluation - 18/03/2021 @ \$1.520500 (Exit) - 70,746.374200 Units on hand (FHT0030AU)	System Journal		25/11/2021	Michelle Gargar	18/03/2021
(152,262.99)	(746.89)		Revaluation - 18/03/2021 @ \$1.248700 (Exit) - 86,847.200000 Units on hand (MAQ0464AU)	System Journal		25/11/2021	Michelle Gargar	18/03/2021
(153,078.51)	(815.52)		Revaluation - 18/03/2021 @ \$2.427300 (Exit) - 41,187.850000 Units on hand (RFA0819AU)	System Journal		25/11/2021	Michelle Gargar	18/03/2021
(153,708.85)	(630.34)		Revaluation - 18/03/2021 @ \$2.857700 (Exit) - 19,636.720700 Units on hand (IML0002AU)	System Journal		25/11/2021	Michelle Gargar	18/03/2021

General Ledger - Audit View

Transaction Date	Transaction Source	Processed Date	Last Modified By	Transaction Type	Description	Units	Amount \$	Balance \$
18/03/2021	Michelle Gargar	25/11/2021		System Journal	Revaluation - 18/03/2021 @ \$1.246000 (Exit) - 76,285.413800 Units on hand (MGE0002AU)		(2,395.37)	(156,104.22)
18/03/2021	Michelle Gargar	25/11/2021		System Journal	Revaluation - 18/03/2021 @ \$36.539900 (Exit) - 3,174.550000 Units on hand (FID0008AU)		26.98	(156,077.24)
30/06/2021	Michelle Gargar	25/11/2021		System Journal	Revaluation - 30/06/2021 @ \$2.155300 (Custom) - 51,833.150000 Units on hand (PLA0002AU)		1,948.92	(154,128.32)
30/06/2021	Michelle Gargar	25/11/2021		System Journal	Revaluation - 30/06/2021 @ \$0.927600 (Custom) - 44,064.510000 Units on hand (FRT0011AU)		(282.01)	(154,410.33)
30/06/2021	Michelle Gargar	25/11/2021		System Journal	Revaluation - 30/06/2021 @ \$2.722300 (Custom) - 20,632.080000 Units on hand (PLA0004AU)		11,023.72	(143,386.61)
30/06/2021	Michelle Gargar	25/11/2021		System Journal	Revaluation - 30/06/2021 @ \$1.314300 (Custom) - 44,111.160100 Units on hand (WHT0039AU)		(3,198.06)	(146,584.67)
30/06/2021	Michelle Gargar	25/11/2021		System Journal	Revaluation - 30/06/2021 @ \$5.601900 (Exit) - 17,229.210000 Units on hand (ASC0001AU)		(5,506.45)	(152,091.12)
30/06/2021	Michelle Gargar	25/11/2021		System Journal	Revaluation - 30/06/2021 @ \$1.535200 (Custom) - 79,155.390000 Units on hand (APN0008AU)		(11,928.71)	(164,019.83)
30/06/2021	Michelle Gargar	25/11/2021		System Journal	Revaluation - 30/06/2021 @ \$0.998400 (Custom) - 84,307.786600 Units on hand (ETL0018AU)		(598.58)	(164,618.41)
30/06/2021	Michelle Gargar	25/11/2021		System Journal	Revaluation - 30/06/2021 @ \$3.492300 (Custom) - 41,385.010000 Units on hand (MAQ0410AU)		(15,275.21)	(179,893.62)
30/06/2021	Michelle Gargar	25/11/2021		System Journal	Revaluation - 30/06/2021 @ \$5.428700 (Custom) - 14,100.726200 Units on hand (BNT0101AU)		(2,811.68)	(182,705.30)
30/06/2021	Michelle Gargar	25/11/2021		System Journal	Revaluation - 30/06/2021 @ \$0.994400 (Custom) - 131,162.567400 Units on hand (ETL0015AU)		(2,006.79)	(184,712.09)
30/06/2021	Michelle Gargar	25/11/2021		System Journal	Revaluation - 30/06/2021 @ \$1.451000 (Custom) - 76,604.409000 Units on hand (SCH0101AU)		(6,610.96)	(191,323.05)
30/06/2021	Michelle Gargar	25/11/2021		System Journal	Revaluation - 30/06/2021 @ \$2.421500 (Custom) - 62,455.930000 Units on hand (FRT0009AU)		(15,064.37)	(206,387.42)

General Ledger - Audit View

Balance	Amount \$	Units	Description	Transaction Type	Last Modified By	Processed Date	Transaction Source	Transaction Date
(202,980.87	3,406.55		Revaluation - 30/06/2021 @ \$1.049800 (Custom) - 93,075.204800 Units on hand (CSA0038AU)	System Journal		25/11/2021	Michelle Gargar	30/06/2021
(205,364.14	(2,383.27)		Revaluation - 30/06/2021 @ \$2.438600 (Custom) - 32,513.967500 Units on hand (MAQ0404AU)	System Journal		25/11/2021	Michelle Gargar	30/06/2021
(216,052.30	(10,688.16)		Revaluation - 30/06/2021 @ \$2.687600 (Custom) - 44,682.959800 Units on hand (MGE0001AU)	System Journal		25/11/2021	Michelle Gargar	30/06/2021
(219,414.95	(3,362.65)		Revaluation - 30/06/2021 @ \$1.314300 (Custom) - 46,206.724200 Units on hand (WHT0039AU)	System Journal		25/11/2021	Michelle Gargar	30/06/2021
(228,700.51	(9,285.56)		Revaluation - 30/06/2021 @ \$1.856800 (Custom) - 60,452.846800 Units on hand (WHT0015AU)	System Journal		25/11/2021	Michelle Gargar	30/06/2021
(236,779.75	(8,079.24)		Revaluation - 30/06/2021 @ \$1.634700 (Custom) - 70,746.374200 Units on hand (FHT0030AU)	System Journal		25/11/2021	Michelle Gargar	30/06/2021
(229,493.27	7,286.48		Revaluation - 30/06/2021 @ \$1.164800 (Custom) - 86,847.200000 Units on hand (MAQ0464AU)	System Journal		25/11/2021	Michelle Gargar	30/06/2021
(225,844.02	3,649.25		Revaluation - 30/06/2021 @ \$2.338700 (Custom) - 41,187.850000 Units on hand (RFA0819AU)	System Journal		25/11/2021	Michelle Gargar	30/06/2021
(227,519.03	(1,675.01)		Revaluation - 30/06/2021 @ \$2.943000 (Custom) - 19,636.720700 Units on hand (IML0002AU)	System Journal		25/11/2021	Michelle Gargar	30/06/2021
(231,157.84	(3,638.81)		Revaluation - 30/06/2021 @ \$1.293700 (Custom) - 76,285.413800 Units on hand (MGE0002AU)	System Journal		25/11/2021	Michelle Gargar	30/06/2021
(239,067.55	(7,909.71)		Revaluation - 30/06/2021 @ \$39.031500 (Custom) - 3,174.550000 Units on hand (FID0008AU)	System Journal		25/11/2021	Michelle Gargar	30/06/2021
(239,067.55	(239,067.55)							
							ed (25000)	erest Receive
							(MBL961796497)	Cash at Bank
(14.64	(14.64)		MACQUARIE CMA INTEREST PAID INTR 73	Bank Statement		07/08/2020	Bank Data Service	31/07/2020
(29.97	(15.33)		MACQUARIE CMA INTEREST PAID INTR 73	Bank Statement		02/09/2020	Bank Data Service	31/08/2020
(44.41	(14.44)		MACQUARIE CMA INTEREST PAID INTR 73	Bank Statement		02/10/2020	Bank Data Service	30/09/2020

General Ledger - Audit View

Transaction Date	Transaction Source	Processed Date	Last Modified By	Transaction Type	Description	Units	Amount \$	Balance \$
31/12/2020	Bank Data Service	02/01/2021		Bank Statement	MACQUARIE CMA INTEREST PAID INTR 73		(74.46)	(118.87)
29/01/2021	Bank Data Service	31/01/2021		Bank Statement	MACQUARIE CMA INTEREST PAID INTR 73		(36.94)	(155.81)
26/02/2021	Bank Data Service	28/02/2021		Bank Statement	MACQUARIE CMA INTEREST PAID INTR 73		(28.79)	(184.60)
31/03/2021	Bank Data Service	01/04/2021		Bank Statement	MACQUARIE CMA INTEREST PAID INTR 73		(30.31)	(214.91)
30/04/2021	Bank Data Service	02/05/2021		Bank Statement	MACQUARIE CMA INTEREST PAID INTR 73		(28.60)	(243.51)
31/05/2021	Bank Data Service	02/06/2021		Bank Statement	MACQUARIE CMA INTEREST PAID INTR 73		(28.58)	(272.09)
30/06/2021	Bank Data Service	01/07/2021		Bank Statement	MACQUARIE CMA INTEREST PAID INTR 73		(27.03)	(299.12)
							(299.12)	(299.12)
Accountancy Fe	es (30100)							
Accountancy F	Fees (30100)							
06/10/2020	Bank Data Service	24/10/2021	michelle@pamilyaacccuntants.com.au	Bank Statement	TRANSACT FUNDS TFR TO SUPERANNUATION PRO TD		3,938.00	3,938.00
							3,938.00	3,938.00
Administration (Costs (30200)							
Administration	Costs (30200)							
06/10/2020	Bank Data Service	24/10/2021	michelle@pamilyaacco	Bank Statement	TRANSACT FUNDS TFR TO SUPERANNUATION PRO TD		275.00	275.00
							275.00	275.00
ATO Supervisor	y Levy (30400)							
ATO Superviso	ory Levy (30400)							
12/10/2020	Bank Data Service	21/09/2021	michelle@pamilyaacco	Bank Statement	ATO ATO003000013765172 50		259.00	259.00
			untants.com.au				259.00	259.00
Auditor's Remur	neration (30700)							
Auditor's Remu	uneration (30700)							
06/10/2020	Bank Data Service	24/10/2021	michelle@pamilyaacco	Bank Statement	TRANSACT FUNDS TFR TO		495.00	495.00
			untants.com.au		SUPERANNUATION PRO TD		495.00	495.00
Investment Expe	enses (37500)							

General Ledger - Audit View

Transaction Date	Transaction Source	Processed Date	Last Modified By	Transaction Type	Description	Units	Amount \$	Balance \$
Investment Ex	penses (00016)							
29/07/2020	Bank Data Service	07/08/2020		Bank Statement	TRANSACT FUNDS TFR TO INVESTMENT PROFESS TD		5,690.96	5,690.96
06/11/2020	Bank Data Service	07/11/2020		Bank Statement	TRANSACT FUNDS TFR TO INVESTMENT PROFESS TD		5,778.32	11,469.28
25/01/2021	Bank Data Service	26/01/2021		Bank Statement	TRANSACT FUNDS TFR TO Investment Profess TD		5,934.09	17,403.37
20/04/2021	Bank Data Service	21/04/2021		Bank Statement	TRANSACT FUNDS TFR TO INVESTMENT PROFESS TD		5,941.78	23,345.15
30/06/2021	michelle@pamilyaacco untants.com.au	25/11/2021	michelle@pamilyaaco untants.com.au	co General Journal	allocate GST out of investment expenses for the year		(23,345.15)	0.00
30/06/2021	michelle@pamilyaacco untants.com.au	25/11/2021	michelle@pamilyaaco untants.com.au	co General Journal	allocate GST out of investment expenses for the year		21,753.43	21,753.43
					,		21,753.43	21,753.43
ensions Paid (<u>41600)</u>							
(Pensions Paid	d) Macphee, Cameron Ale	exander - Pens	ion (Pension) (MACCAM	<u>100001P)</u>				
20/10/2020	Bank Data Service	21/10/2020		Bank Statement	MONTHLY PENSION 46		5,600.00	5,600.00
20/01/2021	Bank Data Service	05/10/2021	michelle@pamilyaaco untants.com.au	o Bank Statement	MONTHLY PENSION 46		7,140.00	12,740.00
19/02/2021	Bank Data Service	05/10/2021	michelle@pamilyaaco untants.com.au	o Bank Statement	MONTHLY PENSION 46		5,600.00	18,340.00
19/03/2021	Bank Data Service	22/11/2021	michelle@pamilyaaco untants.com.au	o Bank Statement	MONTHLY PENSION 46		5,600.00	23,940.00
20/04/2021	Bank Data Service	22/11/2021	michelle@pamilyaaco untants.com.au	co Bank Statement	MONTHLY PENSION 46		3,000.00	26,940.00
20/05/2021	Bank Data Service	22/11/2021	michelle@pamilyaaco untants.com.au	co Bank Statement	MONTHLY PENSION 46		6,800.00	33,740.00
18/06/2021	Bank Data Service	05/10/2021	michelle@pamilyaaco untants.com.au	co Bank Statement	MONTHLY PENSION 46		5,600.00	39,340.00
							39,340.00	39,340.00
(Pensions Paid	d) Macphee, Glynis - Pen	sion (Pension)	(MACGLY00001P)					
21/09/2020	Bank Data Service	22/11/2021	michelle@pamilyaaco untants.com.au	co Bank Statement	TRANSACT FUNDS TFR TO Brian Grant Kitche TD		1,673.00	1,673.00
22/09/2020	Bank Data Service	22/11/2021	michelle@pamilyaaco	co Bank Statement	TRANSACT FUNDS TFR TO BRIAN GRANT KITCHE TD		2,578.57	4,251.57
20/10/2020	Bank Data Service	21/10/2020		Bank Statement	MONTHLY PENSION 46		2,400.00	6,651.57

General Ledger - Audit View

Transaction Date	Transaction Source	Processed Date	Last Modified By	Transaction Type	Description	Units	Amount \$	Balance \$
02/11/2020	Bank Data Service	22/11/2021	michelle@pamilyaacco untants.com.au	Bank Statement	TRANSACT TFR TO 966126559 GLENDENING PTY DT		4,251.57	10,903.14
19/02/2021	Bank Data Service	05/10/2021	michelle@pamilyaacco untants.com.au	Bank Statement	MONTHLY PENSION 46		1,200.00	12,103.14
20/04/2021	Bank Data Service	22/11/2021	michelle@pamilyaacco untants.com.au	Bank Statement	MONTHLY PENSION 46		5,000.00	17,103.14
18/06/2021	Bank Data Service	05/10/2021	michelle@pamilyaacco untants.com.au	Bank Statement	MONTHLY PENSION 46		1,200.00	18,303.14
(Pensions Pai	id) Macphee, Glynis - Pei	nsion (Account l	Based Pension 2) (MACGI	<u>-Y00004P)</u>			18,303.14	18,303.14
20/01/2021	Bank Data Service	05/10/2021	michelle@pamilyaacco untants.com.au	Bank Statement	MONTHLY PENSION 46		860.00	860.00
19/02/2021	Bank Data Service	05/10/2021	michelle@pamilyaacco untants.com.au	Bank Statement	MONTHLY PENSION 46		1,200.00	2,060.00
19/03/2021	Bank Data Service	22/11/2021	michelle@pamilyaacco untants.com.au	Bank Statement	MONTHLY PENSION 46		2,400.00	4,460.00
20/05/2021	Bank Data Service	22/11/2021	michelle@pamilyaacco untants.com.au	Bank Statement	MONTHLY PENSION 46		1,200.00	5,660.00
18/06/2021	Bank Data Service	05/10/2021	michelle@pamilyaacco untants.com.au	Bank Statement	MONTHLY PENSION 46		1,200.00	6,860.00
Panafita Baid/T	ransfers Out (46000)						6,860.00	6,860.00
	, ,	e. Cameron Alex	cander - Accumulation (MA	ACCAM00002A)				
20/07/2020	Bank Data Service	22/11/2021	michelle@pamilyaacco		MONTHLY PENSION 46		8,000.00	8,000.00
20/07/2020	SYSTEM	00/44/0004	untants.com.au		Cuetore March on Javanela		(0.000.00)	
20/07/2020 20/08/2020	Bank Data Service	22/11/2021 22/11/2021	michelle@pamilyaacco	System Journal	System Member Journals MONTHLY PENSION 46		(8,000.00) 8,000.00	0.00
20/00/2020	Balik Dala Service	22/11/2021	untants.com.au	Dank Statement	MONTALT PENSION 40		8,000.00	8,000.00
20/08/2020	SYSTEM	22/11/2021		System Journal	System Member Journals		(8,000.00)	0.00
18/09/2020	Bank Data Service	25/11/2021	michelle@pamilyaacco untants.com.au	Bank Statement	MONTHLY PENSION 46		8,000.00	8,000.00
18/09/2020	SYSTEM	25/11/2021		System Journal	System Member Journals		(8,000.00)	0.00
20/11/2020	Bank Data Service	22/11/2021	michelle@pamilyaacco untants.com.au	Bank Statement	MONTHLY PENSION 46		8,000.00	8,000.00
20/11/2020	SYSTEM	22/11/2021		System Journal	System Member Journals		(8,000.00)	0.00
18/12/2020	Bank Data Service	22/11/2021	michelle@pamilyaacco untants.com.au	Bank Statement	MONTHLY PENSION 46		8,000.00	8,000.00

General Ledger - Audit View

Balance	Amount \$	Units	Description	Transaction Type	Last Modified By	Processed Date	Transaction Source	Transaction Date
0.00	(8,000.00)		System Member Journals	System Journal		22/11/2021	SYSTEM	18/12/2020
10,000.00	10,000.00		TRANSACT TFR TO 962507919 CAMERON ALEXAN DT	Bank Statement	michelle@pamilyaacco untants.com.au	22/11/2021	Bank Data Service	22/02/2021
0.00	(10,000.00)		System Member Journals	System Journal		22/11/2021	SYSTEM	22/02/2021
0.00	0.00							
							<u>ense (48500)</u>	ncome Tax Exp
							xpense (48500)	Income Tax Ex
160.74	160.74		Create Entries - Income Tax Expense - 19/07/2020	System Journal		22/11/2021	Michelle Gargar	19/07/2020
163.04	2.30		Create Entries - Income Tax Expense - 17/09/2020	System Journal		25/11/2021	Michelle Gargar	17/09/2020
167.36	4.32		Create Entries - Income Tax Expense - 18/03/2021	System Journal		25/11/2021	Michelle Gargar	18/03/2021
(6,142.44)	(6,309.80)		Create Entries - Franking Credits Adjustment - 30/06/2021	System Journal		25/11/2021	Michelle Gargar	30/06/2021
(6,259.87)	(117.43)		Create Entries - Foreign Credits Adjustment - 30/06/2021	System Journal		25/11/2021	Michelle Gargar	30/06/2021
(5,189.13)	1,070.74		Create Entries - Income Tax Expense - 30/06/2021	System Journal		25/11/2021	Michelle Gargar	30/06/2021
(5,189.13)	(5,189.13)							
							cation Account (49000)	Profit/Loss Alloc
							ocation Account (49000)	Profit/Loss Allo
910.87	910.87		System Member Journals	System Journal		07/08/2020	SYSTEM	01/07/2020
(22,066.19)	(22,977.06)		Create Entries - Profit/Loss Allocation - 19/07/2020	System Journal		22/11/2021	Michelle Gargar	19/07/2020
(25,687.60)	(3,621.41)		Create Entries - Profit/Loss Allocation - 19/07/2020	System Journal		22/11/2021	Michelle Gargar	19/07/2020
(37,071.00)	(11,383.40)		Create Entries - Profit/Loss Allocation - 19/07/2020	System Journal		22/11/2021	Michelle Gargar	19/07/2020
(41,996.80)	(4,925.80)		Create Entries - Profit/Loss Allocation - 19/07/2020	System Journal		22/11/2021	Michelle Gargar	19/07/2020
(25,830.52)	16,166.28		Create Entries - Profit/Loss Allocation - 19/08/2020	System Journal		22/11/2021	Michelle Gargar	19/08/2020
(23,387.83)	2,442.69		Create Entries - Profit/Loss Allocation - 19/08/2020	System Journal		22/11/2021	Michelle Gargar	19/08/2020
(15,379.90)	8,007.93		Create Entries - Profit/Loss Allocation -	System Journal		22/11/2021	Michelle Gargar	19/08/2020

General Ledger - Audit View

Balance	Amount \$	Units	Description	Transaction Type	Last Modified By	Processed Date	Transaction Source	Transaction Date
			19/08/2020					
(11,914.41	3,465.49		Create Entries - Profit/Loss Allocation - 19/08/2020	System Journal		22/11/2021	Michelle Gargar	19/08/2020
(12,182.58	(268.17)		Create Entries - Profit/Loss Allocation - 17/09/2020	System Journal		25/11/2021	Michelle Gargar	17/09/2020
(12,221.43	(38.85)		Create Entries - Profit/Loss Allocation - 17/09/2020	System Journal		25/11/2021	Michelle Gargar	17/09/2020
(12,354.27	(132.84)		Create Entries - Profit/Loss Allocation - 17/09/2020	System Journal		25/11/2021	Michelle Gargar	17/09/2020
(12,411.76	(57.49)		Create Entries - Profit/Loss Allocation - 17/09/2020	System Journal		25/11/2021	Michelle Gargar	17/09/2020
(12,414.06	(2.30)		Create Entries - Income Tax Expense Allocation - 17/09/2020	System Journal		25/11/2021	Michelle Gargar	17/09/2020
(14,087.06	(1,673.00)		System Member Journals	System Journal		22/11/2021	SYSTEM	21/09/2020
(16,665.63)	(2,578.57)		System Member Journals	System Journal		22/11/2021	SYSTEM	22/09/2020
(16,504.13	161.50		System Member Journals	System Journal		06/10/2021	SYSTEM	24/09/2020
(15,820.37	683.76		System Member Journals	System Journal		10/10/2020	SYSTEM	09/10/2020
(18,220.37	(2,400.00)		System Member Journals	System Journal		21/10/2020	SYSTEM	20/10/2020
(23,820.37	(5,600.00)		System Member Journals	System Journal		21/10/2020	SYSTEM	20/10/2020
(23,777.62	42.75		System Member Journals	System Journal		24/09/2021	SYSTEM	22/10/2020
(28,029.19	(4,251.57)		System Member Journals	System Journal		22/11/2021	SYSTEM	02/11/2020
(27,969.84	59.35		System Member Journals	System Journal		24/09/2021	SYSTEM	12/11/2020
(27,469.84	500.00		System Member Journals	System Journal		24/09/2021	SYSTEM	12/11/2020
39,694.10	67,163.94		Create Entries - Profit/Loss Allocation - 19/11/2020	System Journal		25/11/2021	Michelle Gargar	19/11/2020
49,041.02	9,346.92		Create Entries - Profit/Loss Allocation - 19/11/2020	System Journal		25/11/2021	Michelle Gargar	19/11/2020
82,052.76	33,011.74		Create Entries - Profit/Loss Allocation - 19/11/2020	System Journal		25/11/2021	Michelle Gargar	19/11/2020
82,065.16	12.40		Create Entries - Profit/Loss Allocation - 19/11/2020	System Journal		25/11/2021	Michelle Gargar	19/11/2020
96,494.62	14,429.46		Create Entries - Profit/Loss Allocation - 19/11/2020	System Journal		25/11/2021	Michelle Gargar	19/11/2020
96,643.59	148.97		Create Entries - Income Tax Expense Allocation - 19/11/2020	System Journal		25/11/2021	Michelle Gargar	19/11/2020
96,643.78	0.19		Create Entries - Income Tax Expense Allocation - 19/11/2020	System Journal		25/11/2021	Michelle Gargar	19/11/2020

General Ledger - Audit View

Balance	Amount \$	Units	Description	Transaction Type	Last Modified By	Processed Date	Transaction Source	Transaction Date
110,988.7	14,344.93		Create Entries - Profit/Loss Allocation - 17/12/2020	System Journal		25/11/2021	Michelle Gargar	17/12/2020
112,909.10	1,920.39		Create Entries - Profit/Loss Allocation - 17/12/2020	System Journal		25/11/2021	Michelle Gargar	17/12/2020
119,925.92	7,016.82		Create Entries - Profit/Loss Allocation - 17/12/2020	System Journal		25/11/2021	Michelle Gargar	17/12/2020
119,933.8	7.91		Create Entries - Profit/Loss Allocation - 17/12/2020	System Journal		25/11/2021	Michelle Gargar	17/12/2020
123,022.83	3,088.99		Create Entries - Profit/Loss Allocation - 17/12/2020	System Journal		25/11/2021	Michelle Gargar	17/12/2020
122,162.8	(860.00)		System Member Journals	System Journal		05/10/2021	SYSTEM	20/01/2021
115,022.8	(7,140.00)		System Member Journals	System Journal		05/10/2021	SYSTEM	20/01/2021
115,706.5	683.76		System Member Journals	System Journal		31/01/2021	SYSTEM	29/01/2021
114,506.5	(1,200.00)		System Member Journals	System Journal		05/10/2021	SYSTEM	19/02/2021
108,906.5	(5,600.00)		System Member Journals	System Journal		05/10/2021	SYSTEM	19/02/2021
107,706.5	(1,200.00)		System Member Journals	System Journal		05/10/2021	SYSTEM	19/02/2021
119,657.6	11,951.10		Create Entries - Profit/Loss Allocation - 21/02/2021	System Journal		25/11/2021	Michelle Gargar	21/02/2021
121,192.9	1,535.29		Create Entries - Profit/Loss Allocation - 21/02/2021	System Journal		25/11/2021	Michelle Gargar	21/02/2021
127,055.5	5,862.60		Create Entries - Profit/Loss Allocation - 21/02/2021	System Journal		25/11/2021	Michelle Gargar	21/02/2021
127,062.1	6.58		Create Entries - Profit/Loss Allocation - 21/02/2021	System Journal		25/11/2021	Michelle Gargar	21/02/2021
129,639.2	2,577.09		Create Entries - Profit/Loss Allocation - 21/02/2021	System Journal		25/11/2021	Michelle Gargar	21/02/2021
129,759.3	120.15		Create Entries - Income Tax Expense Allocation - 21/02/2021	System Journal		25/11/2021	Michelle Gargar	21/02/2021
129,759.9	0.51		Create Entries - Income Tax Expense Allocation - 21/02/2021	System Journal		25/11/2021	Michelle Gargar	21/02/2021
129,191.8	(568.10)		Create Entries - Profit/Loss Allocation - 18/03/2021	System Journal		25/11/2021	Michelle Gargar	18/03/2021
129,122.3	(69.50)		Create Entries - Profit/Loss Allocation - 18/03/2021	System Journal		25/11/2021	Michelle Gargar	18/03/2021
128,842.3	(279.99)		Create Entries - Profit/Loss Allocation - 18/03/2021	System Journal		25/11/2021	Michelle Gargar	18/03/2021
128,842.10	(0.21)		Create Entries - Profit/Loss Allocation - 18/03/2021	System Journal		25/11/2021	Michelle Gargar	18/03/2021

General Ledger - Audit View

Transaction Date	Transaction Source	Processed Date	Last Modified By	Transaction Type	Description	Units	Amount \$	Balance \$
18/03/2021	Michelle Gargar	25/11/2021		System Journal	Create Entries - Profit/Loss Allocation - 18/03/2021		(122.67)	128,719.43
18/03/2021	Michelle Gargar	25/11/2021		System Journal	Create Entries - Income Tax Expense Allocation - 18/03/2021		(4.30)	128,715.13
18/03/2021	Michelle Gargar	25/11/2021		System Journal	Create Entries - Income Tax Expense Allocation - 18/03/2021		(0.02)	128,715.11
19/03/2021	SYSTEM	22/11/2021		System Journal	System Member Journals		(2,400.00)	126,315.11
19/03/2021	SYSTEM	22/11/2021		System Journal	System Member Journals		(5,600.00)	120,715.11
20/04/2021	SYSTEM	22/11/2021		System Journal	System Member Journals		(5,000.00)	115,715.11
20/04/2021	SYSTEM	22/11/2021		System Journal	System Member Journals		(3,000.00)	112,715.11
23/04/2021	SYSTEM	25/04/2021		System Journal	System Member Journals		597.12	113,312.23
20/05/2021	SYSTEM	22/11/2021		System Journal	System Member Journals		(1,200.00)	112,112.23
20/05/2021	SYSTEM	22/11/2021		System Journal	System Member Journals		(6,800.00)	105,312.23
09/06/2021	SYSTEM	24/11/2021		System Journal	System Member Journals		190.00	105,502.23
18/06/2021	SYSTEM	05/10/2021		System Journal	System Member Journals		(1,200.00)	104,302.23
18/06/2021	SYSTEM	05/10/2021		System Journal	System Member Journals		(5,600.00)	98,702.23
18/06/2021	SYSTEM	05/10/2021		System Journal	System Member Journals		(1,200.00)	97,502.23
30/06/2021	Michelle Gargar	25/11/2021		System Journal	Create Entries - Profit/Loss Allocation - 30/06/2021		92,934.65	190,436.88
30/06/2021	Michelle Gargar	25/11/2021		System Journal	Create Entries - Profit/Loss Allocation - 30/06/2021		11,604.27	202,041.15
30/06/2021	Michelle Gargar	25/11/2021		System Journal	Create Entries - Profit/Loss Allocation - 30/06/2021		45,930.48	247,971.63
30/06/2021	Michelle Gargar	25/11/2021		System Journal	Create Entries - Profit/Loss Allocation - 30/06/2021		51.17	248,022.80
30/06/2021	Michelle Gargar	25/11/2021		System Journal	Create Entries - Profit/Loss Allocation - 30/06/2021		20,025.35	268,048.15
30/06/2021	Michelle Gargar	25/11/2021		System Journal	Create Entries - Income Tax Expense Allocation - 30/06/2021		(960.82)	267,087.33
30/06/2021	Michelle Gargar	25/11/2021		System Journal	Create Entries - Income Tax Expense Allocation - 30/06/2021		(4.54)	267,082.79
							267,082.79	267,082.79
pening Balanc	e (50010)							
(Opening Bala	ance) Macphee, Cameroi	n Alexander - Pe	ension (Pension) (MACC	CAM00001P)				
01/07/2020	Opening Balance				Opening Balance			(1,310,552.90)

General Ledger - Audit View

Balance	Amount \$	Units	Description	Transaction Type	Last Modified By	Processed Date	Transaction Source	Transaction Date
(1,279,849.06)	30,703.84		Close Period Journal	System Journal		21/09/2021	99625	01/07/2020
(1,279,849.06)	30,703.84							
				0002A)	cumulation (MACCAM0	Alexander - Acc	ance) Macphee, Cameron	(Opening Bala
(248,083.50)			Opening Balance				Opening Balance	01/07/2020
(200,669.35)	47,414.15		Close Period Journal	System Journal		21/09/2021	99625	01/07/2020
(200,669.35)	47,414.15							
					n) (MACGLY00001P)	Pension (Pensior	ance) Macphee, Glynis - F	(Opening Bala
(649,470.98)			Opening Balance				Opening Balance	01/07/2020
(634,120.87)	15,350.11		Close Period Journal	System Journal		21/09/2021	99625	01/07/2020
(634,120.87)	15,350.11							
					ACGLY00002A)	Accumulation (Ma	ance) Macphee, Glynis - A	(Opening Bala
(209,125.79)			Opening Balance				Opening Balance	01/07/2020
0.00	209,125.79		Close Period Journal	System Journal		21/09/2021	99625	01/07/2020
0.00	209,125.79							
				ACGLY00004P)	t Based Pension 2) (Ma	Pension (Accoun	ance) Macphee, Glynis - F	(Opening Bala
(274,454.84)	(274,454.84)		Close Period Journal	System Journal		21/09/2021	99625	01/07/2020
(274,454.84)	(274,454.84)							
							<u>52420)</u>	ontributions (5
				2A)	ulation (MACCAM0000	xander - Accumi	s) Macphee, Cameron Ale	(Contributions)
(74,330.39)			Opening Balance	,	`		Opening Balance	01/07/2020
(75,402.00)	(1,071.61)		System Member Journals	System Journal		07/08/2020	SYSTEM	01/07/2020
(1,071.61)	74,330.39		Close Period Journal	System Journal		21/09/2021	99625	01/07/2020
(1,876.03)	(804.42)		System Member Journals	System Journal		10/10/2020	SYSTEM	09/10/2020
(1,935.38)	(59.35)		System Member Journals	System Journal		24/09/2021	SYSTEM	12/11/2020
(2,739.80)	(804.42)		System Member Journals	System Journal		31/01/2021	SYSTEM	29/01/2021
	(702.50)		System Member Journals	System Journal		25/04/2021	SYSTEM	23/04/2021
(3,442.30)								

General Ledger - Audit View

Transaction Date	Transaction Source	Processed Date	Last Modified By	Transaction Type	Description	Units	Amount \$	Balance \$
01/07/2020	Opening Balance				Opening Balance			(70,500.00)
01/07/2020	99625	21/09/2021		System Journal	Close Period Journal		70,500.00	0.00
24/09/2020	SYSTEM	06/10/2021		System Journal	System Member Journals		(190.00)	(190.00)
22/10/2020	SYSTEM	24/09/2021		System Journal	System Member Journals		(42.75)	(232.75)
12/11/2020	SYSTEM	24/09/2021		System Journal	System Member Journals		(500.00)	(732.75)
09/06/2021	SYSTEM	24/11/2021		System Journal	System Member Journals		(190.00)	(922.75)
							69,577.25	(922.75)
Share of Profit/((Loss) (53100)							
(Share of Prof	fit/(Loss)) Macphee, Cam	neron Alexander	- Pension (Pension) (M	ACCAM00001P)				
01/07/2020	Opening Balance				Opening Balance			(2,896.16)
01/07/2020	99625	21/09/2021		System Journal	Close Period Journal		2,896.16	0.00
19/07/2020	Michelle Gargar	22/11/2021		System Journal	Create Entries - Profit/Loss Allocation - 19/07/2020		22,977.06	22,977.06
19/08/2020	Michelle Gargar	22/11/2021		System Journal	Create Entries - Profit/Loss Allocation - 19/08/2020		(16,166.28)	6,810.78
17/09/2020	Michelle Gargar	25/11/2021		System Journal	Create Entries - Profit/Loss Allocation - 17/09/2020		268.17	7,078.95
19/11/2020	Michelle Gargar	25/11/2021		System Journal	Create Entries - Profit/Loss Allocation - 19/11/2020		(67,163.94)	(60,084.99)
17/12/2020	Michelle Gargar	25/11/2021		System Journal	Create Entries - Profit/Loss Allocation - 17/12/2020		(14,344.93)	(74,429.92)
21/02/2021	Michelle Gargar	25/11/2021		System Journal	Create Entries - Profit/Loss Allocation - 21/02/2021		(11,951.10)	(86,381.02)
18/03/2021	Michelle Gargar	25/11/2021		System Journal	Create Entries - Profit/Loss Allocation - 18/03/2021		568.10	(85,812.92)
30/06/2021	Michelle Gargar	25/11/2021		System Journal	Create Entries - Profit/Loss Allocation - 30/06/2021		(92,934.65)	(178,747.57)
							(175,851.41)	(178,747.57)
(Share of Prof	fit/(Loss)) Macphee, Cam	neron Alexander	- Accumulation (MACC	<u>AM00002A)</u>				
01/07/2020	Opening Balance				Opening Balance			1,075.43
01/07/2020	99625	21/09/2021		System Journal	Close Period Journal		(1,075.43)	0.00
19/07/2020	Michelle Gargar	22/11/2021		System Journal	Create Entries - Profit/Loss Allocation - 19/07/2020		3,621.41	3,621.41
19/08/2020	Michelle Gargar	22/11/2021		System Journal	Create Entries - Profit/Loss Allocation -		(2,442.69)	1,178.72

General Ledger - Audit View

Balance	Amount \$	Units	Description	Transaction Type	Last Modified By	Processed Date	Transaction Source	Transaction Date
			19/08/2020					
1,217.5	38.85		Create Entries - Profit/Loss Allocation - 17/09/2020	System Journal		25/11/2021	Michelle Gargar	17/09/2020
(8,129.35	(9,346.92)		Create Entries - Profit/Loss Allocation - 19/11/2020	System Journal		25/11/2021	Michelle Gargar	19/11/2020
(10,049.74	(1,920.39)		Create Entries - Profit/Loss Allocation - 17/12/2020	System Journal		25/11/2021	Michelle Gargar	17/12/2020
(11,585.03	(1,535.29)		Create Entries - Profit/Loss Allocation - 21/02/2021	System Journal		25/11/2021	Michelle Gargar	21/02/2021
(11,515.53	69.50		Create Entries - Profit/Loss Allocation - 18/03/2021	System Journal		25/11/2021	Michelle Gargar	18/03/2021
(23,119.80	(11,604.27)		Create Entries - Profit/Loss Allocation - 30/06/2021	System Journal		25/11/2021	Michelle Gargar	30/06/2021
(23,119.80	(24,195.23)							
				<u>P)</u>	nsion) (MACGLY00001F	s - Pension (Pen	fit/(Loss)) Macphee, Glyni	(Share of Profi
(1,449.89			Opening Balance				Opening Balance	01/07/2020
0.00	1,449.89		Close Period Journal	System Journal		21/09/2021	99625	01/07/2020
11,383.40	11,383.40		Create Entries - Profit/Loss Allocation - 19/07/2020	System Journal		22/11/2021	Michelle Gargar	19/07/2020
3,375.47	(8,007.93)		Create Entries - Profit/Loss Allocation - 19/08/2020	System Journal		22/11/2021	Michelle Gargar	19/08/2020
3,508.3	132.84		Create Entries - Profit/Loss Allocation - 17/09/2020	System Journal		25/11/2021	Michelle Gargar	17/09/2020
(29,503.43	(33,011.74)		Create Entries - Profit/Loss Allocation - 19/11/2020	System Journal		25/11/2021	Michelle Gargar	19/11/2020
(36,520.25	(7,016.82)		Create Entries - Profit/Loss Allocation - 17/12/2020	System Journal		25/11/2021	Michelle Gargar	17/12/2020
(42,382.85	(5,862.60)		Create Entries - Profit/Loss Allocation - 21/02/2021	System Journal		25/11/2021	Michelle Gargar	21/02/2021
(42,102.86	279.99		Create Entries - Profit/Loss Allocation - 18/03/2021	System Journal		25/11/2021	Michelle Gargar	18/03/2021
(88,033.34	(45,930.48)		Create Entries - Profit/Loss Allocation - 30/06/2021	System Journal		25/11/2021	Michelle Gargar	30/06/2021
(88,033.34	(86,583.45)							
					n (MACGLY00002A)	s - Accumulation	fit/(Loss)) Macphee, Glyni	(Share of Profi
(14,064.65			Opening Balance				Opening Balance	01/07/2020
0.00	14,064.65		Close Period Journal	System Journal		21/09/2021	99625	01/07/2020

General Ledger - Audit View

Transaction Date	Transaction Source	Processed Date	Last Modified By	Transaction Type	Description	Units	Amount \$	Balance \$
19/11/2020	Michelle Gargar	25/11/2021		System Journal	Create Entries - Profit/Loss Allocation - 19/11/2020		(12.40)	(12.40)
17/12/2020	Michelle Gargar	25/11/2021		System Journal	Create Entries - Profit/Loss Allocation - 17/12/2020		(7.91)	(20.31)
21/02/2021	Michelle Gargar	25/11/2021		System Journal	Create Entries - Profit/Loss Allocation - 21/02/2021		(6.58)	(26.89)
18/03/2021	Michelle Gargar	25/11/2021		System Journal	Create Entries - Profit/Loss Allocation - 18/03/2021		0.21	(26.68)
30/06/2021	Michelle Gargar	25/11/2021		System Journal	Create Entries - Profit/Loss Allocation - 30/06/2021		(51.17)	(77.85)
							13,986.80	(77.85)
(Share of Prof	fit/(Loss)) Macphee, Glyn	is - Pension (Ac	count Based Pension 2)	(MACGLY00004P)				
01/07/2020	Opening Balance				Opening Balance			17,978.05
01/07/2020	99625	21/09/2021		System Journal	Close Period Journal		(17,978.05)	0.00
19/07/2020	Michelle Gargar	22/11/2021		System Journal	Create Entries - Profit/Loss Allocation - 19/07/2020		4,925.80	4,925.80
19/08/2020	Michelle Gargar	22/11/2021		System Journal	Create Entries - Profit/Loss Allocation - 19/08/2020		(3,465.49)	1,460.31
17/09/2020	Michelle Gargar	25/11/2021		System Journal	Create Entries - Profit/Loss Allocation - 17/09/2020		57.49	1,517.80
19/11/2020	Michelle Gargar	25/11/2021		System Journal	Create Entries - Profit/Loss Allocation - 19/11/2020		(14,429.46)	(12,911.66)
17/12/2020	Michelle Gargar	25/11/2021		System Journal	Create Entries - Profit/Loss Allocation - 17/12/2020		(3,088.99)	(16,000.65)
21/02/2021	Michelle Gargar	25/11/2021		System Journal	Create Entries - Profit/Loss Allocation - 21/02/2021		(2,577.09)	(18,577.74)
18/03/2021	Michelle Gargar	25/11/2021		System Journal	Create Entries - Profit/Loss Allocation - 18/03/2021		122.67	(18,455.07)
30/06/2021	Michelle Gargar	25/11/2021		System Journal	Create Entries - Profit/Loss Allocation - 30/06/2021		(20,025.35)	(38,480.42)
							(56,458.47)	(38,480.42)
ncome Tax (53	<u>330)</u>							
(Income Tax)	Macphee, Cameron Alex	ander - Accumu	lation (MACCAM00002	<u>A)</u>				
01/07/2020	Opening Balance				Opening Balance			2,628.44
01/07/2020	99625	21/09/2021		System Journal	Close Period Journal		(2,628.44)	0.00
17/09/2020	Michelle Gargar	25/11/2021		System Journal	Create Entries - Income Tax Expense Allocation - 17/09/2020		2.30	2.30

General Ledger - Audit View

Balance	Amount \$	Units	Description	Transaction Type	Last Modified By	Processed Date	Transaction Source	Transaction Date
(146.67)	(148.97)		Create Entries - Income Tax Expense Allocation - 19/11/2020	System Journal		25/11/2021	Michelle Gargar	19/11/2020
(266.82)	(120.15)		Create Entries - Income Tax Expense Allocation - 21/02/2021	System Journal		25/11/2021	Michelle Gargar	21/02/2021
(262.52)	4.30		Create Entries - Income Tax Expense Allocation - 18/03/2021	System Journal		25/11/2021	Michelle Gargar	18/03/2021
698.30	960.82		Create Entries - Income Tax Expense Allocation - 30/06/2021	System Journal		25/11/2021	Michelle Gargar	30/06/2021
698.30	(1,930.14)							
					LY00002A)	nulation (MACGL	Macphee, Glynis - Accun	(Income Tax) I
(1,605.20)			Opening Balance				Opening Balance	01/07/2020
0.00	1,605.20		Close Period Journal	System Journal		21/09/2021	99625	01/07/2020
(0.19)	(0.19)		Create Entries - Income Tax Expense Allocation - 19/11/2020	System Journal		25/11/2021	Michelle Gargar	19/11/2020
(0.70)	(0.51)		Create Entries - Income Tax Expense Allocation - 21/02/2021	System Journal		25/11/2021	Michelle Gargar	21/02/2021
(0.68)	0.02		Create Entries - Income Tax Expense Allocation - 18/03/2021	System Journal		25/11/2021	Michelle Gargar	18/03/2021
3.86	4.54		Create Entries - Income Tax Expense Allocation - 30/06/2021	System Journal		25/11/2021	Michelle Gargar	30/06/2021
3.86	1,609.06							
							ax (53800)	ontributions Ta
				0002A)	cumulation (MACCAM0	n Alexander - Ac	Tax) Macphee, Cameror	(Contributions
3,749.91			Opening Balance				Opening Balance	01/07/2020
3,910.65	160.74		System Member Journals	System Journal		07/08/2020	SYSTEM	01/07/2020
160.74	(3,749.91)		Close Period Journal	System Journal		21/09/2021	99625	01/07/2020
281.40	120.66		System Member Journals	System Journal		10/10/2020	SYSTEM	09/10/2020
402.06	120.66		System Member Journals	System Journal		31/01/2021	SYSTEM	29/01/2021
507.44	105.38		System Member Journals	System Journal		25/04/2021	SYSTEM	23/04/2021
507.44	(3,242.47)							
					MACGLY00002A)	Accumulation (M	Tax) Macphee, Glynis -	(Contributions
42.75			Opening Balance				Opening Balance	01/07/2020
0.00	(42.75)		Close Period Journal	System Journal		21/09/2021	99625	01/07/2020

General Ledger - Audit View

Transaction Date	Transaction Source	Processed Date	Last Modified By	Transaction Type	Description	Units Amount \$	Balance \$
24/09/2020	SYSTEM	06/10/2021		System Journal	System Member Journals	28.50	28.50
						(14.25)	28.50
ensions Paid (<u>(54160)</u>						
(Pensions Pai	id) Macphee, Cameron A	<u>llexander - Pens</u>	ion (Pension) (MACCAN	M00001P)			
01/07/2020	Opening Balance				Opening Balance		33,600.00
01/07/2020	99625	21/09/2021		System Journal	Close Period Journal	(33,600.00)	0.00
20/10/2020	SYSTEM	21/10/2020		System Journal	System Member Journals	5,600.00	5,600.00
20/01/2021	SYSTEM	05/10/2021		System Journal	System Member Journals	7,140.00	12,740.00
19/02/2021	SYSTEM	05/10/2021		System Journal	System Member Journals	5,600.00	18,340.00
19/03/2021	SYSTEM	22/11/2021		System Journal	System Member Journals	5,600.00	23,940.00
20/04/2021	SYSTEM	22/11/2021		System Journal	System Member Journals	3,000.00	26,940.00
20/05/2021	SYSTEM	22/11/2021		System Journal	System Member Journals	6,800.00	33,740.00
18/06/2021	SYSTEM	05/10/2021		System Journal	System Member Journals	5,600.00	39,340.00
						5,740.00	39,340.00
(Pensions Pai	<u>id) Macphee, Glynis - Pe</u>	nsion (Pension)	(MACGLY00001P)				
01/07/2020	Opening Balance				Opening Balance		16,800.00
01/07/2020	99625	21/09/2021		System Journal	Close Period Journal	(16,800.00)	0.00
21/09/2020	SYSTEM	22/11/2021		System Journal	System Member Journals	1,673.00	1,673.00
22/09/2020	SYSTEM	22/11/2021		System Journal	System Member Journals	2,578.57	4,251.57
20/10/2020	SYSTEM	21/10/2020		System Journal	System Member Journals	2,400.00	6,651.57
02/11/2020	SYSTEM	22/11/2021		System Journal	System Member Journals	4,251.57	10,903.14
19/02/2021	SYSTEM	05/10/2021		System Journal	System Member Journals	1,200.00	12,103.14
20/04/2021	SYSTEM	22/11/2021		System Journal	System Member Journals	5,000.00	17,103.14
18/06/2021	SYSTEM	05/10/2021		System Journal	System Member Journals	1,200.00	18,303.14
						1,503.14	18,303.14
(Pensions Pai	<u>id) Macphee, Glynis - Pe</u>	nsion (Account E	Based Pension 2) (MAC	GLY00004P)			
01/07/2020	Opening Balance				Opening Balance		2,820.00
01/07/2020	99625	21/09/2021		System Journal	Close Period Journal	(2,820.00)	0.00

General Ledger - Audit View

Transaction Date	Transaction Source	Processed Date	Last Modified By	Transaction Type	Description	Units Amour	t Balance
20/01/2021	SYSTEM	05/10/2021		System Journal	System Member Journals	860.	00 860.00
19/02/2021	SYSTEM	05/10/2021		System Journal	System Member Journals	1,200.	2,060.00
19/03/2021	SYSTEM	22/11/2021		System Journal	System Member Journals	2,400.	00 4,460.00
20/05/2021	SYSTEM	22/11/2021		System Journal	System Member Journals	1,200.	5,660.00
18/06/2021	SYSTEM	05/10/2021		System Journal	System Member Journals	1,200.	00 6,860.00
						4,040.	6,860.00
Benefits Paid/Tr	ransfers Out (54500)						
(Benefits Paid	/Transfers Out) Macphee	e, Cameron Alex	ander - Accumulation (I	MACCAM00002A)			
01/07/2020	Opening Balance				Opening Balance		114,290.76
01/07/2020	99625	21/09/2021		System Journal	Close Period Journal	(114,290.7	6) 0.00
20/07/2020	SYSTEM	22/11/2021		System Journal	System Member Journals	8,000.	00 8,000.00
20/08/2020	SYSTEM	22/11/2021		System Journal	System Member Journals	8,000.	00 16,000.00
18/09/2020	SYSTEM	25/11/2021		System Journal	System Member Journals	8,000.	24,000.00
20/11/2020	SYSTEM	22/11/2021		System Journal	System Member Journals	8,000.	32,000.00
18/12/2020	SYSTEM	22/11/2021		System Journal	System Member Journals	8,000.	00 40,000.00
22/02/2021	SYSTEM	22/11/2021		System Journal	System Member Journals	10,000.	50,000.00
						(64,290.7	6) 50,000.00
Internal Transfe	ers In (56100)						
(Internal Trans	sfers In) Macphee, Glynis	s - Pension (Acc	ount Based Pension 2)	(MACGLY00004P)			
01/07/2020	Opening Balance				Opening Balance		(295,252.89)
01/07/2020	99625	21/09/2021		System Journal	Close Period Journal	295,252.	39 0.00
						295,252.	0.00
Internal Transfe	ers Out (57100)						
(Internal Trans	sfers Out) Macphee, Glyi	nis - Accumulatio	on (MACGLY00002A)				
01/07/2020	Opening Balance				Opening Balance		295,252.89
01/07/2020	99625	21/09/2021		System Journal	Close Period Journal	(295,252.8	9) 0.00
						(295,252.8	9) 0.00
Bank Accounts	(60400)						

General Ledger - Audit View

Transaction Date	Transaction Source	Processed Date	Last Modified By	Transaction Type	Description	Units	Amount \$	Balance \$
Cash at Bank	(MBL961796497)							
01/07/2020	Opening Balance				Opening Balance			294,729.71
01/07/2020	Bank Data Service	07/08/2020		Bank Statement	QUICKSUPER QSUPER2725225275 50		1,071.61	295,801.32
06/07/2020	Bank Data Service	07/08/2020		Bank Statement	ATO ATO001000012839595 50		7,011.00	302,812.32
07/07/2020	Bank Data Service	21/09/2021	michelle@pamilyaacco untants.com.au	Bank Statement	FRANKLIN TEMPLET FT0003473631 50		7,489.08	310,301.40
07/07/2020	Bank Data Service	21/09/2021	michelle@pamilyaacco untants.com.au	Bank Statement	SCHRODER INVESTM SCH0003471136 50		1,409.52	311,710.92
09/07/2020	Bank Data Service	07/08/2020		Bank Statement	MIML 1 76066 13693 50		8,921.03	320,631.95
09/07/2020	Bank Data Service	07/08/2020		Bank Statement	MIML 1 76066 13694 50		8,251.32	328,883.27
09/07/2020	Bank Data Service	07/08/2020		Bank Statement	MIML 1 76066 13696 50		1,599.43	330,482.70
09/07/2020	Bank Data Service	24/09/2021	michelle@pamilyaacco untants.com.au	Bank Statement	TheMontgomeryFun 2025610 3935 50		60.65	330,543.35
10/07/2020	Bank Data Service	21/09/2021	michelle@pamilyaacco untants.com.au	Bank Statement	PIMCO Funds 300135605 DVND 56		2,741.37	333,284.72
10/07/2020	Bank Data Service	21/09/2021	michelle@pamilyaacco untants.com.au	Bank Statement	PIMCO Funds 300135605 DVND 56		2,282.07	335,566.79
10/07/2020	Bank Data Service	07/08/2020		Bank Statement	RBC IST Distr aubqB26G00000879 DVND 56		863.02	336,429.81
10/07/2020	Bank Data Service	07/08/2020		Bank Statement	RBC IST Distr aubqB26G000008FB DVND 56		370.29	336,800.10
10/07/2020	Bank Data Service	07/08/2020		Bank Statement	RBC IST Distr aubqB26G000008C4 DVND 56		2,518.27	339,318.37
10/07/2020	Bank Data Service	21/09/2021	michelle@pamilyaacco untants.com.au	Bank Statement	APNFM LTD CLRACC AREIT02240 Distrib 50		550.53	339,868.90
14/07/2020	Bank Data Service	07/08/2020		Bank Statement	PLATINUM INVEST PIF 66841CPAMdis20 50		4,368.14	344,237.04
14/07/2020	Bank Data Service	07/08/2020		Bank Statement	PLATINUM INVEST PAF 66841CPAMdis20 50		5,125.66	349,362.70
14/07/2020	Bank Data Service	21/09/2021	michelle@pamilyaacco untants.com.au	Bank Statement	MAGELLAN MAGELLAN0000986630 50 [System Matched Income Data]		4,691.72	354,054.42
14/07/2020	Bank Data Service	21/09/2021	michelle@pamilyaacco untants.com.au	Bank Statement	MAGELLAN MAGELLAN0000991659 50 [System Matched Income Data]		2,288.56	356,342.98
14/07/2020	Bank Data Service	21/09/2021	michelle@pamilyaacco untants.com.au	Bank Statement	FPSL DISTRIBUTIO FPL DI 400221124 50		686.51	357,029.49
15/07/2020	Bank Data Service	07/08/2020		Bank Statement	SIF ANZ Payments Smallco -Dist 50		6,755.05	363,784.54
15/07/2020	Bank Data Service	07/08/2020		Bank Statement	RBC IST Distr aubqB26G00000927 DVND 56		7,711.45	371,495.99
16/07/2020	Bank Data Service	21/09/2021	michelle@pamilyaacco untants.com.au	Bank Statement	FIL RESPONSIBLE FIL0003480336 50 [System Matched Income Data]		5,093.86	376,589.85
20/07/2020	Bank Data Service	22/11/2021	michelle@pamilyaac	Bank Statement	MONTHLY PENSION 46		(8,000.00)	368,589.85

General Ledger - Audit View

Balance	Amount \$	Units	Description	Transaction Type	Last Modified By	Processed Date	Transaction Source	Transaction Date
					countants.com.au			
369,163.8	574.00		ATO ATO001100012289546 50	Bank Statement		07/08/2020	Bank Data Service	21/07/2020
363,472.89	(5,690.96)		TRANSACT FUNDS TFR TO INVESTMENT PROFESS TD	Bank Statement		07/08/2020	Bank Data Service	29/07/2020
363,487.5	14.64		MACQUARIE CMA INTEREST PAID INTR 73	Bank Statement		07/08/2020	Bank Data Service	31/07/2020
363,758.7	271.22		FPSL DISTRIBUTIO FPL DI 400221124 50	Bank Statement	michelle@pamilyaacco untants.com.au	24/09/2021	Bank Data Service	07/08/2020
364,309.2	550.53		APNFM LTD CLRACC AREIT02240 Distrib 50	Bank Statement	michelle@pamilyaacco untants.com.au	24/09/2021	Bank Data Service	10/08/2020
356,309.2	(8,000.00)		MONTHLY PENSION 46	Bank Statement	michelle@pamilyaacco untants.com.au	22/11/2021	Bank Data Service	20/08/2020
356,324.6	15.33		MACQUARIE CMA INTEREST PAID INTR 73	Bank Statement		02/09/2020	Bank Data Service	31/08/2020
356,599.20	274.59		FPSL DISTRIBUTIO FPL DI 400221124 50	Bank Statement	michelle@pamilyaacco untants.com.au	24/09/2021	Bank Data Service	04/09/2020
357,149.7	550.53		APNFM LTD CLRACC AREIT02240 Distrib 50	Bank Statement	michelle@pamilyaacco untants.com.au	24/09/2021	Bank Data Service	10/09/2020
349,149.7	(8,000.00)		MONTHLY PENSION 46	Bank Statement	michelle@pamilyaacco untants.com.au	25/11/2021	Bank Data Service	18/09/2020
347,476.73	(1,673.00)		TRANSACT FUNDS TFR TO Brian Grant Kitche TD	Bank Statement	michelle@pamilyaacco untants.com.au	22/11/2021	Bank Data Service	21/09/2020
344,898.10	(2,578.57)		TRANSACT FUNDS TFR TO BRIAN GRANT KITCHE TD	Bank Statement	michelle@pamilyaacco untants.com.au	22/11/2021	Bank Data Service	22/09/2020
345,088.10	190.00		GM SUPER DF	Bank Statement	michelle@pamilyaacco untants.com.au	06/10/2021	Bank Data Service	24/09/2020
345,102.6	14.44		MACQUARIE CMA INTEREST PAID INTR 73	Bank Statement		02/10/2020	Bank Data Service	30/09/2020
346,158.3	1,055.70		PIMCO Funds 300135605 DVND 56	Bank Statement	michelle@pamilyaacco untants.com.au	24/09/2021	Bank Data Service	05/10/2020
347,040.79	882.49		PIMCO Funds 300135605 DVND 56	Bank Statement	michelle@pamilyaacco untants.com.au	24/09/2021	Bank Data Service	05/10/2020
342,332.7	(4,708.00)		TRANSACT FUNDS TFR TO SUPERANNUATION PRO TD	Bank Statement	michelle@pamilyaacco untants.com.au	24/10/2021	Bank Data Service	06/10/2020
343,381.49	1,048.70		RBC IST Distr aubqB26G0000094C DVND 56 [System Matched Income Data]	Bank Statement	michelle@pamilyaacco untants.com.au	24/09/2021	Bank Data Service	07/10/2020
343,447.5	66.06		RBC IST Distr aubqB26G00000978 DVND 56	Bank Statement	michelle@pamilyaacco untants.com.au	24/09/2021	Bank Data Service	07/10/2020
343,724.9	277.38		FPSL DISTRIBUTIO FPL DI 400221124 50	Bank Statement	michelle@pamilyaacco untants.com.au	24/09/2021	Bank Data Service	08/10/2020
344,529.3	804.42		QUICKSUPER QSUPER2795919941 50	Bank Statement		10/10/2020	Bank Data Service	09/10/2020
347,632.5	3,103.20		ATO ATO003000013765172 50	Bank Statement	michelle@pamilyaac	21/09/2021	Bank Data Service	12/10/2020

General Ledger - Audit View

Transaction Date	Transaction Source	Processed Date	Last Modified By	Transaction Type	Description	Units	Amount \$	Balance \$
			countants.com.au					
12/10/2020	Bank Data Service	24/09/2021	michelle@pamilyaacco untants.com.au	Bank Statement	APNFM LTD CLRACC AREIT02240 Distrib 50		550.53	348,183.08
20/10/2020	Bank Data Service	21/10/2020		Bank Statement	MONTHLY PENSION 46		(8,000.00)	340,183.08
22/10/2020	Bank Data Service	24/09/2021	michelle@pamilyaacco untants.com.au	Bank Statement	ATO ATO006000013728406 50		42.75	340,225.83
02/11/2020	Bank Data Service	22/11/2021	michelle@pamilyaacco untants.com.au	Bank Statement	TRANSACT TFR TO 966126559 GLENDENING PTY DT		(4,251.57)	335,974.26
06/11/2020	Bank Data Service	07/11/2020		Bank Statement	TRANSACT FUNDS TFR TO INVESTMENT PROFESS TD		(5,778.32)	330,195.94
06/11/2020	Bank Data Service	24/09/2021	michelle@pamilyaacco untants.com.au	Bank Statement	FPSL DISTRIBUTIO FPL DI 400221124 50		277.79	330,473.73
10/11/2020	Bank Data Service	24/09/2021	michelle@pamilyaacco untants.com.au	Bank Statement	APNFM LTD CLRACC AREIT02240 Distrib 50		550.53	331,024.26
12/11/2020	Bank Data Service	24/09/2021	michelle@pamilyaacco untants.com.au	Bank Statement	ATO ATO002000014120711 50		559.35	331,583.61
13/11/2020	Bank Data Service	24/09/2021	michelle@pamilyaacco untants.com.au	Bank Statement	FIL RESPONSIBLE FIL0003573895 50 [System Matched Income Data]		809.30	332,392.91
16/11/2020	Bank Data Service	24/09/2021	michelle@pamilyaacco untants.com.au	Bank Statement	BT SWT C13829133 50		2,059.39	334,452.30
19/11/2020	Bank Data Service	24/09/2021	michelle@pamilyaacco untants.com.au	Bank Statement	MAGELLAN MAGELLAN0002114509 50 [System Matched Income Data]		2,180.53	336,632.83
20/11/2020	Bank Data Service	22/11/2021	michelle@pamilyaacco untants.com.au	Bank Statement	MONTHLY PENSION 46		(8,000.00)	328,632.83
07/12/2020	Bank Data Service	24/09/2021	michelle@pamilyaacco untants.com.au	Bank Statement	FPSL DISTRIBUTIO FPL DI 400221124 50		279.42	328,912.25
10/12/2020	Bank Data Service	24/09/2021	michelle@pamilyaacco untants.com.au	Bank Statement	APNFM LTD CLRACC AREIT02240 Distrib 50		550.53	329,462.78
18/12/2020	Bank Data Service	22/11/2021	michelle@pamilyaacco untants.com.au	Bank Statement	MONTHLY PENSION 46		(8,000.00)	321,462.78
31/12/2020	Bank Data Service	02/01/2021		Bank Statement	MACQUARIE CMA INTEREST PAID INTR 73		74.46	321,537.24
06/01/2021	Bank Data Service	24/09/2021	michelle@pamilyaacco untants.com.au	Bank Statement	PIMCO Funds 300135605 DVND 56		865.17	322,402.41
06/01/2021	Bank Data Service	24/09/2021	michelle@pamilyaacco untants.com.au	Bank Statement	PIMCO Funds 300135605 DVND 56		1,274.99	323,677.40
07/01/2021	Bank Data Service	24/09/2021	michelle@pamilyaacco untants.com.au	Bank Statement	INVESTORS MUTUAL Distribution IML00 50		589.10	324,266.50
07/01/2021	Bank Data Service	24/09/2021	michelle@pamilyaacco untants.com.au	Bank Statement	SCHRODER INVESTM SCH0003615373 50		1,195.98	325,462.48
08/01/2021	Bank Data Service	24/09/2021	michelle@pamilyaac	Bank Statement	RBC IST Distr aubqB26G00000997 DVND 56		295.79	325,758.27

General Ledger - Audit View

Balanc	Units Amount \$	Description	Transaction Type	Last Modified By	Processed Date	Transaction Source	Transaction Date
				countants.com.au			
326,308.8	550.53	APNFM LTD CLRACC AREIT02240 Distrib 50	Bank Statement	michelle@pamilyaacco untants.com.au	24/09/2021	Bank Data Service	11/01/2021
326,593.8	285.07	FPSL DISTRIBUTIO FPL DI 400221124 50	Bank Statement	michelle@pamilyaacco untants.com.au	24/09/2021	Bank Data Service	11/01/2021
326,831.6	237.82	MIML 1 76066 14077 50	Bank Statement	michelle@pamilyaacco untants.com.au	24/09/2021	Bank Data Service	12/01/2021
327,157.2	325.52	TheMontFundDist 2025610 4515 50	Bank Statement	michelle@pamilyaacco untants.com.au	24/09/2021	Bank Data Service	12/01/2021
329,224.5	2,067.33	MAGELLAN MAGELLAN0002173601 50 [System Matched Income Data]	Bank Statement	michelle@pamilyaacco untants.com.au	24/09/2021	Bank Data Service	15/01/2021
330,298.2	1,073.73	RBC IST Distr aubqB26G000009CA DVND 56	Bank Statement	michelle@pamilyaacco untants.com.au	24/09/2021	Bank Data Service	15/01/2021
322,298.2	(8,000.00)	MONTHLY PENSION 46	Bank Statement	michelle@pamilyaacco untants.com.au	05/10/2021	Bank Data Service	20/01/2021
316,364.1	(5,934.09)	TRANSACT FUNDS TFR TO Investment Profess TD	Bank Statement		26/01/2021	Bank Data Service	25/01/2021
316,401.1	36.94	MACQUARIE CMA INTEREST PAID INTR 73	Bank Statement		31/01/2021	Bank Data Service	29/01/2021
317,205.5	804.42	QUICKSUPER QSUPER2878190997 50	Bank Statement		31/01/2021	Bank Data Service	29/01/2021
317,493.3	287.76	FPSL DISTRIBUTIO FPL DI 400221124 50	Bank Statement	michelle@pamilyaacco untants.com.au	24/09/2021	Bank Data Service	05/02/2021
318,043.8	550.53	APNFM LTD CLRACC AREIT02240 Distrib 50	Bank Statement	michelle@pamilyaacco untants.com.au	24/09/2021	Bank Data Service	10/02/2021
310,043.8	(8,000.00)	MONTHLY PENSION 46	Bank Statement	michelle@pamilyaacco untants.com.au	05/10/2021	Bank Data Service	19/02/2021
300,043.8	(10,000.00)	TRANSACT TFR TO 962507919 CAMERON ALEXAN DT	Bank Statement	michelle@pamilyaacco untants.com.au	22/11/2021	Bank Data Service	22/02/2021
300,072.6	28.79	MACQUARIE CMA INTEREST PAID INTR 73	Bank Statement		28/02/2021	Bank Data Service	26/02/2021
300,362.2	289.66	FPSL DISTRIBUTIO FPL DI 400221124 50	Bank Statement	michelle@pamilyaacco untants.com.au	24/09/2021	Bank Data Service	05/03/2021
300,912.8	550.53	APNFM LTD CLRACC AREIT02240 Distrib 50 [System Matched Income Data]	Bank Statement	michelle@pamilyaacco untants.com.au	24/09/2021	Bank Data Service	10/03/2021
292,912.8	(8,000.00)	MONTHLY PENSION 46	Bank Statement	michelle@pamilyaacco untants.com.au	22/11/2021	Bank Data Service	19/03/2021
292,943.1	30.31	MACQUARIE CMA INTEREST PAID INTR 73	Bank Statement		01/04/2021	Bank Data Service	31/03/2021
292,985.8	42.72	PIMCO Funds 300135605 DVND 56	Bank Statement	michelle@pamilyaacco untants.com.au	24/09/2021	Bank Data Service	07/04/2021
292,988.2	2.37	RBC IST Distr aubqB26G00000A0A DVND 56	Bank Statement	michelle@pamilyaacco untants.com.au	24/09/2021	Bank Data Service	08/04/2021

General Ledger - Audit View

Balance	Amount \$	Units	Description	Transaction Type	Last Modified By	Processed Date	Transaction Source	Transaction Date
294,127.16	1,138.95		RBC IST Distr aubqB26G00000A28 DVND 56 [System Matched Income Data]	Bank Statement	michelle@pamilyaacco untants.com.au	24/09/2021	Bank Data Service	09/04/2021
294,288.78	161.62		FIL RESPONSIBLE FIL0003690144 50	Bank Statement	michelle@pamilyaacco untants.com.au	24/09/2021	Bank Data Service	12/04/2021
294,839.31	550.53		APNFM LTD CLRACC AREIT02240 Distrib 50	Bank Statement	michelle@pamilyaacco untants.com.au	24/09/2021	Bank Data Service	12/04/2021
295,680.35	841.04		FPSL DISTRIBUTIO FPL DI 400221124 50	Bank Statement	michelle@pamilyaacco untants.com.au	24/09/2021	Bank Data Service	12/04/2021
296,067.95	387.60		RBC IST Distr aubqB26G00000A55 DVND 56	Bank Statement	michelle@pamilyaacco untants.com.au	24/09/2021	Bank Data Service	16/04/2021
288,067.95	(8,000.00)		MONTHLY PENSION 46	Bank Statement	michelle@pamilyaacco untants.com.au	22/11/2021	Bank Data Service	20/04/2021
282,126.17	(5,941.78)		TRANSACT FUNDS TFR TO INVESTMENT PROFESS TD	Bank Statement		21/04/2021	Bank Data Service	20/04/2021
282,828.67	702.50		QUICKSUPER QSUPER2945383313 50	Bank Statement		25/04/2021	Bank Data Service	23/04/2021
282,857.27	28.60		MACQUARIE CMA INTEREST PAID INTR 73	Bank Statement		02/05/2021	Bank Data Service	30/04/2021
283,407.80	550.53		APNFM LTD CLRACC AREIT02240 Distrib 50	Bank Statement	michelle@pamilyaacco untants.com.au	24/09/2021	Bank Data Service	10/05/2021
284,262.00	854.20		FPSL DISTRIBUTIO FPL DI 400221124 50	Bank Statement	michelle@pamilyaacco untants.com.au	24/09/2021	Bank Data Service	11/05/2021
276,262.00	(8,000.00)		MONTHLY PENSION 46	Bank Statement	michelle@pamilyaacco untants.com.au	22/11/2021	Bank Data Service	20/05/2021
276,290.58	28.58		MACQUARIE CMA INTEREST PAID INTR 73	Bank Statement		02/06/2021	Bank Data Service	31/05/2021
277,136.47	845.89		FPSL DISTRIBUTIO FPL DI 400221124 50	Bank Statement	michelle@pamilyaacco untants.com.au	24/09/2021	Bank Data Service	07/06/2021
277,326.47	190.00		G MACPHEE SUPER GT DF	Bank Statement	michelle@pamilyaacco untants.com.au	24/11/2021	Bank Data Service	09/06/2021
277,877.00	550.53		APNFM LTD CLRACC AREIT02240 Distrib 50	Bank Statement	michelle@pamilyaacco untants.com.au	24/09/2021	Bank Data Service	10/06/2021
269,877.00	(8,000.00)		MONTHLY PENSION 46	Bank Statement	michelle@pamilyaacco untants.com.au	05/10/2021	Bank Data Service	18/06/2021
269,904.03	27.03		MACQUARIE CMA INTEREST PAID INTR 73	Bank Statement		01/07/2021	Bank Data Service	30/06/2021
269,904.03	(24,825.68)							
							<u>cceivable (61800)</u>	stributions Re
							und (APN0008AU)	APN AREIT FU
550.53			Opening Balance				Opening Balance	01/07/2020
0.00	(550.53)		APNFM LTD CLRACC AREIT02240 Distrib 50	Bank Statement	michelle@pamilyaac	21/09/2021	Bank Data Service	10/07/2020

General Ledger - Audit View

Transaction Date	Transaction Source	Processed Date	Last Modified By	Transaction Type	Description	Units	Amount \$	Balance \$
			countants.com.au					
30/06/2021	michelle@pamilyaacco untants.com.au	24/09/2021	michelle@pamilyaacco untants.com.au	General Journal	APM AREIT Fund Distribution Receivable		550.53 0.00	550.53 550.53
Smallco Inves	stment (ASC0001AU)						0.00	550.55
01/07/2020	Opening Balance				Opening Balance			6,755.05
15/07/2020	Bank Data Service	07/08/2020		Bank Statement	SIF ANZ Payments Smallco -Dist 50		(6,755.05)	0.00
30/06/2021	michelle@pamilyaacco untants.com.au	24/09/2021	michelle@pamilyaacco untants.com.au	General Journal	Smallco Investment Fund Distribution Receivable		3,970.58	3,970.58
							(2,784.47)	3,970.58
Hyperion Sma	all Growth Companies Fur	nd (BNT0101AL	<u>I)</u>					
01/07/2020	Opening Balance				Opening Balance			7,711.44
15/07/2020	Bank Data Service	07/08/2020		Bank Statement	RBC IST Distr aubqB26G00000927 DVND 56		(7,711.45)	(0.01)
30/06/2021	michelle@pamilyaacco untants.com.au	24/09/2021	michelle@pamilyaacco untants.com.au	General Journal	Hyperion Small Growth Companies Fund Distribution Receivable		6,119.06	6,119.05
							(1,592.39)	6,119.05
Bentham Ws	Global Income Fund (CSA	(0038AU)						
01/07/2020	Opening Balance				Opening Balance			686.51
14/07/2020	Bank Data Service	21/09/2021	michelle@pamilyaacco untants.com.au	Bank Statement	FPSL DISTRIBUTIO FPL DI 400221124 50		(686.51)	0.00
30/06/2021	michelle@pamilyaacco untants.com.au	24/09/2021	michelle@pamilyaacco untants.com.au	General Journal	Bentham Global Income Fund Distribution Receivable		1,056.44	1,056.44
							369.93	1,056.44
Pimco Aust B	ond Fund - Wholesale (ET	<u>L0015AU)</u>						
01/07/2020	Opening Balance				Opening Balance			2,741.37
10/07/2020	Bank Data Service	21/09/2021	michelle@pamilyaacco untants.com.au	Bank Statement	PIMCO Funds 300135605 DVND 56		(2,741.37)	0.00
30/06/2021	michelle@pamilyaacco untants.com.au	24/09/2021	michelle@pamilyaacco untants.com.au	General Journal	Pimco Australian Bond Fund Distribution Receivable		65.66	65.66
							(2,675.71)	65.66
Pimco Global	Bond Fund - Wholesale (I	ETL0018AU)						
01/07/2020	Opening Balance				Opening Balance			2,282.07

General Ledger - Audit View

cription	Units Amount Balanc \$
ICO Funds 300135605 DVND 56	(2,282.07) 0.0
nco Global Bond Fund Distribution Re	ceivable 108.49 108.4
	(2,173.58) 108.4
ening Balance	4,928.8
eMontgomeryFun 2025610 3935	(60.65) 4,868.1
e Montgomery Fund Distribution Rece	ivable 3,560.60 8,428.7
	3,499.95 8,428.7
ening Balance	5,093.8
RESPONSIBLE FIL0003480336 50 tched Income Data]	System (5,093.86) 0.0
elity Australian Equities Fund Distribu ceviable	tion 4,410.27 4,410.2
	(683.59) 4,410.2
ening Balance	7,489.0
ANKLIN TEMPLET FT0003473631 5	0 (7,489.08) 0.0
	(7,489.08) 0.0
ening Balance	2,518.2
C IST Distr aubqB26G000008C4 DV	ND 56 (2,518.27) (0.0°
estors Mutual Australian Share Fund tribution Receivable	2,526.47 2,526.4
	8.20 2,526.4
ening Balance	8,251.3
ML 1 76066 13694 50	(8,251.32) 0.0

General Ledger - Audit View

Transaction Date	Transaction Source	Processed Date	Last Modified By	Transaction Type	Description	Units	Amount \$	Balance \$
30/06/2021	michelle@pamilyaacco	24/09/2021	michelle@pamilyaacc	o General Journal	IFP Global Franchise Fund Distribution Receivable		4,543.16	4,543.16
	untants.com.au		untants.com.au				(3,708.16)	4,543.16
Walter Scott C	Global Equity Fund (MAQC	<u>0410AU)</u>						
01/07/2020	Opening Balance				Opening Balance			1,599.43
09/07/2020	Bank Data Service	07/08/2020		Bank Statement	MIML 1 76066 13696 50		(1,599.43)	0.00
30/06/2021	michelle@pamilyaacco untants.com.au	24/09/2021	michelle@pamilyaaccountants.com.au	o General Journal	Walter Scott Global Equity Fund Distribution Receivable		1,124.99	1,124.99
							(474.44)	1,124.99
Arrowstreet G	lobal Equity Fund (MAQ0-	<u>464AU)</u>						
01/07/2020	Opening Balance				Opening Balance			8,921.03
09/07/2020	Bank Data Service	07/08/2020		Bank Statement	MIML 1 76066 13693 50		(8,921.03)	0.00
30/06/2021	michelle@pamilyaacco untants.com.au	24/09/2021	michelle@pamilyaaccountants.com.au	o General Journal	Arrowstreet Global Equity Fund Distribution Receivable		18,548.42	18,548.42
							9,627.39	18,548.42
Magellan Glob	oal Fund (MGE0001AU)							
01/07/2020	Opening Balance				Opening Balance			4,691.72
14/07/2020	Bank Data Service	21/09/2021	michelle@pamilyaaccountants.com.au		MAGELLAN MAGELLAN0000986630 50 [System Matched Income Data]		(4,691.72)	0.00
30/06/2021	michelle@pamilyaacco untants.com.au	24/09/2021	michelle@pamilyaaccountants.com.au	o General Journal	Magellan Global Fund Distribution Receivable		2,278.83	2,278.83
							(2,412.89)	2,278.83
Magellan Infra	astructure Fd (MGE0002A	<u>U)</u>						
01/07/2020	Opening Balance				Opening Balance			2,288.56
14/07/2020	Bank Data Service	21/09/2021	michelle@pamilyaaccountants.com.au	Bank Statement	MAGELLAN MAGELLAN0000991659 50 [System Matched Income Data]		(2,288.56)	0.00
30/06/2021	michelle@pamilyaacco untants.com.au	24/09/2021	michelle@pamilyaaccountants.com.au	o General Journal	Magellan Infrastructure Fund Distribution Receivable		2,067.33	2,067.33
							(221.23)	2,067.33
Platinum - Inte	ernational Fund (PLA0002	<u>(AU)</u>						
01/07/2020	Opening Balance				Opening Balance			4,368.14
14/07/2020	Bank Data Service	07/08/2020		Bank Statement	PLATINUM INVEST PIF 66841CPAMdis20 50		(4,368.14)	0.00

General Ledger - Audit View

Transaction Date	Transaction Source	Processed Date	Last Modified By	Transaction Type	Description	Units	Amount \$	Balance
30/06/2021	michelle@pamilyaacco untants.com.au	24/09/2021	michelle@pamilyaacco untants.com.au	General Journal	Platinum International Fund Distribution Receivable		3,320.48	3,320.48
	untants.com.au		untants.com.au		Neceivable		(1,047.66)	3,320.48
Platinum - Asi	a Fund (PLA0004AU)							
01/07/2020	Opening Balance				Opening Balance			5,125.66
14/07/2020	Bank Data Service	07/08/2020		Bank Statement	PLATINUM INVEST PAF 66841CPAMdis20 50		(5,125.66)	0.00
30/06/2021	michelle@pamilyaacco untants.com.au	24/09/2021	michelle@pamilyaacco untants.com.au	General Journal	Platinum Asia Fund Distribution Receivable		11,124.20	11,124.20
							5,998.54	11,124.20
Pendal Wsale	Smaller Companies Fund	I (RFA0819AU)	1					
30/06/2021	michelle@pamilyaacco untants.com.au	24/09/2021	michelle@pamilyaacco untants.com.au	General Journal	Pendal Smaller Companies Fund Distribution Receviable		10,954.20	10,954.20
	untants.com.au		untants.com.au		Receviable		10,954.20	10,954.20
Schroder Who	olesale Aust Equity Fund (SCH0101AU)						
01/07/2020	Opening Balance				Opening Balance			1,409.52
07/07/2020	Bank Data Service	21/09/2021	michelle@pamilyaacco untants.com.au	Bank Statement	SCHRODER INVESTM SCH0003471136 50		(1,409.52)	0.00
30/06/2021	michelle@pamilyaacco untants.com.au	24/09/2021	michelle@pamilyaacco untants.com.au	General Journal	Schroder Wholesale Australian Equity Fund Distribution Receviable		1,336.23	1,336.23
							(73.29)	1,336.23
Resolution Ca	ap Glbl Prop Sec Fund (W	HT0015AU9)						
01/07/2020	Opening Balance				Opening Balance			863.01
10/07/2020	Bank Data Service	07/08/2020		Bank Statement	RBC IST Distr aubqB26G00000879 DVND 56		(863.02)	(0.01)
30/06/2021	michelle@pamilyaacco untants.com.au	24/09/2021	michelle@pamilyaacco untants.com.au	General Journal	bring in dist receivable Resolution capital		440.91	440.90
	a.na.ne.eeaa		a.na.noroomaa				(422.11)	440.90
Plato Australia	an Shares Income Fund (\	<u>VHT0039AU1)</u>						
01/07/2020	Opening Balance				Opening Balance			370.26
10/07/2020	Bank Data Service	07/08/2020		Bank Statement	RBC IST Distr aubqB26G000008FB DVND 56		(370.29)	(0.03)
30/06/2021	michelle@pamilyaacco untants.com.au	24/09/2021	michelle@pamilyaacco untants.com.au	General Journal	Plato Australian Shares Income Fund Distribution Receivable		80.30	80.27
							(289.99)	80.27

General Ledger - Audit View

Transaction Date	Transaction Source	Processed Date	Last Modified By	Transaction Type	Description	Units	Amount \$	Balance \$
lanaged Invest	tments (Australian) (747	700)						
APN AREIT F	und (APN0008AU)							
01/07/2020	Opening Balance				Opening Balance	79,155.39		101,089.35
19/07/2020	Michelle Gargar	22/11/2021		System Journal	Revaluation - 17/07/2020 @ \$1.275700 (Exit) - 79,155.390000 Units on hand		(110.82)	100,978.53
19/08/2020	Michelle Gargar	22/11/2021		System Journal	Revaluation - 19/08/2020 @ \$1.259800 (Exit) - 79,155.390000 Units on hand		(1,258.57)	99,719.96
17/09/2020	Michelle Gargar	25/11/2021		System Journal	Revaluation - 17/09/2020 @ \$1.335400 (Exit) - 79,155.390000 Units on hand		5,984.15	105,704.11
19/11/2020	Michelle Gargar	25/11/2021		System Journal	Revaluation - 19/11/2020 @ \$1.452900 (Exit) - 79,155.390000 Units on hand		9,300.76	115,004.87
17/12/2020	Michelle Gargar	25/11/2021		System Journal	Revaluation - 17/12/2020 @ \$1.461300 (Exit) - 79,155.390000 Units on hand		664.90	115,669.77
21/02/2021	Michelle Gargar	25/11/2021		System Journal	Revaluation - 19/02/2021 @ \$1.349700 (Exit) - 79,155.390000 Units on hand		(8,833.74)	106,836.03
18/03/2021	Michelle Gargar	25/11/2021		System Journal	Revaluation - 18/03/2021 @ \$1.384500 (Exit) - 79,155.390000 Units on hand		2,754.61	109,590.64
30/06/2021	Michelle Gargar	25/11/2021		System Journal	Revaluation - 30/06/2021 @ \$1.535200 (Custom) - 79,155.390000 Units on hand		11,928.71	121,519.35
						79,155.39	20,430.00	121,519.35
Smallco Inves	stment (ASC0001AU)							
01/07/2020	Opening Balance				Opening Balance	17,229.21		77,434.96
19/07/2020	Michelle Gargar	22/11/2021		System Journal	Revaluation - 17/07/2020 @ \$4.172600 (Exit) - 17,229.210000 Units on hand		(5,544.36)	71,890.60
19/08/2020	Michelle Gargar	22/11/2021		System Journal	Revaluation - 19/08/2020 @ \$4.608700 (Exit) - 17,229.210000 Units on hand		7,513.66	79,404.26
17/09/2020	Michelle Gargar	25/11/2021		System Journal	Revaluation - 17/09/2020 @ \$4.676900 (Exit) - 17,229.210000 Units on hand		1,175.03	80,579.29
19/11/2020	Michelle Gargar	25/11/2021		System Journal	Revaluation - 19/11/2020 @ \$5.234100 (Exit) - 17,229.210000 Units on hand		9,600.12	90,179.41
17/12/2020	Michelle Gargar	25/11/2021		System Journal	Revaluation - 17/12/2020 @ \$5.223700 (Exit) - 17,229.210000 Units on hand		(179.19)	90,000.22
21/02/2021	Michelle Gargar	25/11/2021		System Journal	Revaluation - 19/02/2021 @ \$5.346900 (Exit) - 17,229.210000 Units on hand		2,122.64	92,122.86
18/03/2021	Michelle Gargar	25/11/2021		System Journal	Revaluation - 18/03/2021 @ \$5.282300 (Exit) - 17,229.210000 Units on hand		(1,113.00)	91,009.86
30/06/2021	Michelle Gargar	25/11/2021		System Journal	Revaluation - 30/06/2021 @ \$5.601900 (Exit) - 17,229.210000 Units on hand		5,506.45	96,516.31

General Ledger - Audit View

Transaction Date	Transaction Source	Processed Date	Last Modified By	Transaction Type	Description	Units	Amount \$	Balance \$
						17,229.21	19,081.35	96,516.31
Hyperion Sma	all Growth Companies Fu	nd (BNT0101AL	<u>1)</u>					
01/07/2020	Opening Balance				Opening Balance	14,100.73		67,455.05
19/07/2020	Michelle Gargar	22/11/2021		System Journal	Revaluation - 17/07/2020 @ \$4.340800 (Exit) - 14,100.726200 Units on hand		(6,246.62)	61,208.43
19/08/2020	Michelle Gargar	22/11/2021		System Journal	Revaluation - 19/08/2020 @ \$4.746200 (Exit) - 14,100.726200 Units on hand		5,716.44	66,924.87
17/09/2020	Michelle Gargar	25/11/2021		System Journal	Revaluation - 17/09/2020 @ \$4.564500 (Exit) - 14,100.726200 Units on hand		(2,562.11)	64,362.76
19/11/2020	Michelle Gargar	25/11/2021		System Journal	Revaluation - 19/11/2020 @ \$5.078200 (Exit) - 14,100.726200 Units on hand		7,243.55	71,606.31
17/12/2020	Michelle Gargar	25/11/2021		System Journal	Revaluation - 17/12/2020 @ \$5.365000 (Exit) - 14,100.726200 Units on hand		4,044.09	75,650.40
21/02/2021	Michelle Gargar	25/11/2021		System Journal	Revaluation - 19/02/2021 @ \$5.505900 (Exit) - 14,100.726200 Units on hand		1,986.79	77,637.19
18/03/2021	Michelle Gargar	25/11/2021		System Journal	Revaluation - 18/03/2021 @ \$5.229300 (Exit) - 14,100.726200 Units on hand		(3,900.26)	73,736.93
30/06/2021	Michelle Gargar	25/11/2021		System Journal	Revaluation - 30/06/2021 @ \$5.428700 (Custom) - 14,100.726200 Units on hand		2,811.68	76,548.61
						14,100.73	9,093.56	76,548.61
Bentham Ws	Global Income Fund (CS	<u>A0038AU)</u>						
01/07/2020	Opening Balance				Opening Balance	93,075.20		93,670.89
19/07/2020	Michelle Gargar	22/11/2021		System Journal	Revaluation - 17/07/2020 @ \$1.008200 (Exit) - 93,075.204800 Units on hand		167.53	93,838.42
19/08/2020	Michelle Gargar	22/11/2021		System Journal	Revaluation - 19/08/2020 @ \$1.022700 (Exit) - 93,075.204800 Units on hand		1,349.59	95,188.01
17/09/2020	Michelle Gargar	25/11/2021		System Journal	Revaluation - 17/09/2020 @ \$1.030700 (Exit) - 93,075.204800 Units on hand		744.60	95,932.61
19/11/2020	Michelle Gargar	25/11/2021		System Journal	Revaluation - 19/11/2020 @ \$1.048200 (Exit) - 93,075.204800 Units on hand		1,628.82	97,561.43
17/12/2020	Michelle Gargar	25/11/2021		System Journal	Revaluation - 17/12/2020 @ \$1.062500 (Exit) - 93,075.204800 Units on hand		1,330.98	98,892.41
21/02/2021	Michelle Gargar	25/11/2021		System Journal	Revaluation - 19/02/2021 @ \$1.082300 (Exit) - 93,075.204800 Units on hand		1,842.88	100,735.29
18/03/2021	Michelle Gargar	25/11/2021		System Journal	Revaluation - 18/03/2021 @ \$1.086400 (Exit) - 93,075.204800 Units on hand		381.61	101,116.90
30/06/2021	Michelle Gargar	25/11/2021		System Journal	Revaluation - 30/06/2021 @ \$1.049800 (Custom) - 93,075.204800 Units on hand		(3,406.55)	97,710.35

General Ledger - Audit View

Transaction Date	Transaction Source	Processed Date	Last Modified By	Transaction Type	Description	Units	Amount \$	Balance \$
						93,075.20	4,039.46	97,710.35
Pimco Aust Bo	ond Fund - Wholesale (E	TL0015AU)						
01/07/2020	Opening Balance				Opening Balance	131,162.57		134,231.77
19/07/2020	Michelle Gargar	22/11/2021		System Journal	Revaluation - 17/07/2020 @ \$1.004100 (Exit) - 131,162.567400 Units on hand		(2,531.44)	131,700.33
19/08/2020	Michelle Gargar	22/11/2021		System Journal	Revaluation - 19/08/2020 @ \$1.011900 (Exit) - 131,162.567400 Units on hand		1,023.07	132,723.40
17/09/2020	Michelle Gargar	25/11/2021		System Journal	Revaluation - 17/09/2020 @ \$1.016600 (Exit) - 131,162.567400 Units on hand		616.47	133,339.87
19/11/2020	Michelle Gargar	25/11/2021		System Journal	Revaluation - 19/11/2020 @ \$1.017000 (Exit) - 131,162.567400 Units on hand		52.46	133,392.33
17/12/2020	Michelle Gargar	25/11/2021		System Journal	Revaluation - 17/12/2020 @ \$1.015700 (Exit) - 131,162.567400 Units on hand		(170.51)	133,221.82
21/02/2021	Michelle Gargar	25/11/2021		System Journal	Revaluation - 19/02/2021 @ \$0.997200 (Exit) - 131.162.567400 Units on hand		(2,426.51)	130,795.31
18/03/2021	Michelle Gargar	25/11/2021		System Journal	Revaluation - 18/03/2021 @ \$0.979100 (Exit) - 131,162.567400 Units on hand		(2,374.04)	128,421.27
30/06/2021	Michelle Gargar	25/11/2021		System Journal	Revaluation - 30/06/2021 @ \$0.994400 (Custom) - 131,162.567400 Units on hand		2,006.79	130,428.06
						131,162.57	(3,803.71)	130,428.06
Pimco Global	Bond Fund - Wholesale	(ETL0018AU)						
01/07/2020	Opening Balance				Opening Balance	84,307.79		85,977.08
19/07/2020	Michelle Gargar	22/11/2021		System Journal	Revaluation - 17/07/2020 @ \$0.999100 (Exit) - 84,307.786600 Units on hand		(1,745.17)	84,231.91
19/08/2020	Michelle Gargar	22/11/2021		System Journal	Revaluation - 19/08/2020 @ \$1.011200 (Exit) - 84,307.786600 Units on hand		1,020.12	85,252.03
17/09/2020	Michelle Gargar	25/11/2021		System Journal	Revaluation - 17/09/2020 @ \$1.016100 (Exit) - 84,307.786600 Units on hand		413.11	85,665.14
19/11/2020	Michelle Gargar	25/11/2021		System Journal	Revaluation - 19/11/2020 @ \$1.016500 (Exit) - 84,307.786600 Units on hand		33.73	85,698.87
17/12/2020	Michelle Gargar	25/11/2021		System Journal	Revaluation - 17/12/2020 @ \$1.023400 (Exit) - 84.307.786600 Units on hand		581.72	86,280.59
21/02/2021	Michelle Gargar	25/11/2021		System Journal	Revaluation - 19/02/2021 @ \$1.003200 (Exit) - 84,307.786600 Units on hand		(1,703.02)	84,577.57
18/03/2021	Michelle Gargar	25/11/2021		System Journal	Revaluation - 18/03/2021 @ \$0.991300 (Exit) - 84,307.786600 Units on hand		(1,003.26)	83,574.31
30/06/2021	Michelle Gargar	25/11/2021		System Journal	Revaluation - 30/06/2021 @ \$0.998400 (Custom) - 84,307.786600 Units on hand		598.58	84,172.89

General Ledger - Audit View

Transaction Date	Transaction Source	Processed Date	Last Modified By	Transaction Type	Description	Units	Amount \$	Balance \$
						84,307.79	(1,804.19)	84,172.89
The Montgom	ery Fund (FHT0030AU)							
01/07/2020	Opening Balance				Opening Balance	70,746.37		91,722.67
19/07/2020	Michelle Gargar	22/11/2021		System Journal	Revaluation - 17/07/2020 @ \$1.298600 (Exit) - 70,746.374200 Units on hand		148.57	91,871.24
19/08/2020	Michelle Gargar	22/11/2021		System Journal	Revaluation - 19/08/2020 @ \$1.324800 (Exit) - 70,746.374200 Units on hand		1,853.56	93,724.80
17/09/2020	Michelle Gargar	25/11/2021		System Journal	Revaluation - 16/09/2020 @ \$1.349600 (Exit) - 70,746.374200 Units on hand		1,754.51	95,479.31
19/11/2020	Michelle Gargar	25/11/2021		System Journal	Revaluation - 19/11/2020 @ \$1.460800 (Exit) - 70,746.374200 Units on hand		7,866.99	103,346.30
17/12/2020	Michelle Gargar	25/11/2021		System Journal	Revaluation - 17/12/2020 @ \$1.467900 (Exit) - 70,746.374200 Units on hand		502.30	103,848.60
21/02/2021	Michelle Gargar	25/11/2021		System Journal	Revaluation - 19/02/2021 @ \$1.515800 (Exit) - 70,746.374200 Units on hand		3,388.75	107,237.35
18/03/2021	Michelle Gargar	25/11/2021		System Journal	Revaluation - 18/03/2021 @ \$1.520500 (Exit) - 70,746.374200 Units on hand		332.51	107,569.86
30/06/2021	Michelle Gargar	25/11/2021		System Journal	Revaluation - 30/06/2021 @ \$1.634700 (Custom) - 70,746.374200 Units on hand		8,079.24	115,649.10
						70,746.37	23,926.43	115,649.10
Fidelity Aust E	Equities Fund (FID0008A	<u>U)</u>						
01/07/2020	Opening Balance				Opening Balance	3,174.55		103,620.49
19/07/2020	Michelle Gargar	22/11/2021		System Journal	Revaluation - 17/07/2020 @ \$31.876200 (Exit) - 3,174.550000 Units on hand		(2,427.90)	101,192.59
19/08/2020	Michelle Gargar	22/11/2021		System Journal	Revaluation - 19/08/2020 @ \$32.912500 (Exit) - 3,174.550000 Units on hand		3,289.79	104,482.38
17/09/2020	Michelle Gargar	25/11/2021		System Journal	Revaluation - 17/09/2020 @ \$31.734700 (Exit) - 3,174.550000 Units on hand		(3,738.99)	100,743.39
19/11/2020	Michelle Gargar	25/11/2021		System Journal	Revaluation - 19/11/2020 @ \$34.355500 (Exit) - 3,174.550000 Units on hand		8,319.86	109,063.25
17/12/2020	Michelle Gargar	25/11/2021		System Journal	Revaluation - 17/12/2020 @ \$35.916000 (Exit) - 3.174.550000 Units on hand		4,953.89	114,017.14
21/02/2021	Michelle Gargar	25/11/2021		System Journal	Revaluation - 19/02/2021 @ \$36.548400 (Exit) - 3,174.550000 Units on hand		2,007.58	116,024.72
18/03/2021	Michelle Gargar	25/11/2021		System Journal	Revaluation - 18/03/2021 @ \$36.539900 (Exit) - 3,174.550000 Units on hand		(26.98)	115,997.74
30/06/2021	Michelle Gargar	25/11/2021		System Journal	Revaluation - 30/06/2021 @ \$39.031500 (Custom) - 3,174.550000 Units on hand		7,909.71	123,907.45

General Ledger - Audit View

Transaction Date	Transaction Source	Processed Date	Last Modified By	Transaction Type	Description	Units	Amount \$	Balance \$
						3,174.55	20,286.96	123,907.45
Franklin Globa	al Growth Fund-Cl W (FR	RT0009AU)						
01/07/2020	Opening Balance				Opening Balance	62,455.93		124,274.81
19/07/2020	Michelle Gargar	22/11/2021		System Journal	Revaluation - 17/07/2020 @ \$1.898700 (Exit) - 62,455.930000 Units on hand		(5,689.74)	118,585.07
19/08/2020	Michelle Gargar	22/11/2021		System Journal	Revaluation - 19/08/2020 @ \$1.950300 (Exit) - 62,455.930000 Units on hand		3,222.73	121,807.80
17/09/2020	Michelle Gargar	25/11/2021		System Journal	Revaluation - 17/09/2020 @ \$1.937900 (Exit) - 62,455.930000 Units on hand		(774.45)	121,033.35
19/11/2020	Michelle Gargar	25/11/2021		System Journal	Revaluation - 19/11/2020 @ \$2.174300 (Exit) - 62,455.930000 Units on hand		14,764.58	135,797.93
17/12/2020	Michelle Gargar	25/11/2021		System Journal	Revaluation - 17/12/2020 @ \$2.189500 (Exit) - 62,455.930000 Units on hand		949.33	136,747.26
21/02/2021	Michelle Gargar	25/11/2021		System Journal	Revaluation - 19/02/2021 @ \$2.294300 (Exit) - 62,455.930000 Units on hand		6,545.38	143,292.64
18/03/2021	Michelle Gargar	25/11/2021		System Journal	Revaluation - 18/03/2021 @ \$2.180300 (Exit) - 62,455.930000 Units on hand		(7,119.98)	136,172.66
30/06/2021	Michelle Gargar	25/11/2021		System Journal	Revaluation - 30/06/2021 @ \$2.421500 (Custom) - 62,455.930000 Units on hand		15,064.37	151,237.03
Franklis Tassa	latar Multipas Dud Ed W	(EDT0044 ALIO)				62,455.93	26,962.22	151,237.03
·	Opening Release	(FR10011AUZ)			Opening Release	44.064.54		40.052.56
01/07/2020	Opening Balance	00/44/0004		Contain lavimal	Opening Balance	44,064.51	(00.42)	40,953.56
19/07/2020	Michelle Gargar	22/11/2021		System Journal	Revaluation - 17/07/2020 @ \$0.927400 (Exit) - 44,064.510000 Units on hand		(88.13)	40,865.43
19/08/2020	Michelle Gargar	22/11/2021		System Journal	Revaluation - 19/08/2020 @ \$0.924100 (Exit) - 44,064.510000 Units on hand		(145.42)	40,720.01
17/09/2020	Michelle Gargar	25/11/2021		System Journal	Revaluation - 17/09/2020 @ \$0.928200 (Exit) - 44,064.510000 Units on hand		180.67	40,900.68
19/11/2020	Michelle Gargar	25/11/2021		System Journal	Revaluation - 19/11/2020 @ \$0.934400 (Exit) - 44,064.510000 Units on hand		273.20	41,173.88
17/12/2020	Michelle Gargar	25/11/2021		System Journal	Revaluation - 17/12/2020 @ \$0.938500 (Exit) - 44,064.510000 Units on hand		180.66	41,354.54
21/02/2021	Michelle Gargar	25/11/2021		System Journal	Revaluation - 19/02/2021 @ \$0.935900 (Exit) - 44,064.510000 Units on hand		(114.57)	41,239.97
18/03/2021	Michelle Gargar	25/11/2021		System Journal	Revaluation - 18/03/2021 @ \$0.921200 (Exit) - 44,064.510000 Units on hand		(647.74)	40,592.23
30/06/2021	Michelle Gargar	25/11/2021		System Journal	Revaluation - 30/06/2021 @ \$0.927600 (Custom) - 44.064.510000 Units on hand		282.01	40,874.24

General Ledger - Audit View

Transaction Date	Transaction Source	Processed Date	Last Modified By	Transaction Type	Description	Units	Amount \$	Balance \$
						44,064.51	(79.32)	40,874.24
Investors Muti	ual Australian Share Fun	d (IML0002AU)						
01/07/2020	Opening Balance				Opening Balance	19,636.72		52,922.93
19/07/2020	Michelle Gargar	22/11/2021		System Journal	Revaluation - 17/07/2020 @ \$2.605500 (Exit) - 19,636.720700 Units on hand		(1,759.45)	51,163.48
19/08/2020	Michelle Gargar	22/11/2021		System Journal	Revaluation - 19/08/2020 @ \$2.642100 (Exit) - 19,636.720700 Units on hand		718.70	51,882.18
17/09/2020	Michelle Gargar	25/11/2021		System Journal	Revaluation - 17/09/2020 @ \$2.555700 (Exit) - 19,636.720700 Units on hand		(1,696.61)	50,185.57
19/11/2020	Michelle Gargar	25/11/2021		System Journal	Revaluation - 19/11/2020 @ \$2.828400 (Exit) - 19,636.720700 Units on hand		5,354.93	55,540.50
17/12/2020	Michelle Gargar	25/11/2021		System Journal	Revaluation - 17/12/2020 @ \$2.835800 (Exit) - 19,636.720700 Units on hand		145.31	55,685.81
21/02/2021	Michelle Gargar	25/11/2021		System Journal	Revaluation - 19/02/2021 @ \$2.825600 (Exit) - 19,636.720700 Units on hand		(200.29)	55,485.52
18/03/2021	Michelle Gargar	25/11/2021		System Journal	Revaluation - 18/03/2021 @ \$2.857700 (Exit) - 19,636.720700 Units on hand		630.34	56,115.86
30/06/2021	Michelle Gargar	25/11/2021		System Journal	Revaluation - 30/06/2021 @ \$2.943000 (Custom) - 19,636.720700 Units on hand		1,675.01	57,790.87
						19,636.72	4,867.94	57,790.87
IFP Global Fra	anchise (MAQ0404AU)							
01/07/2020	Opening Balance				Opening Balance	32,513.97		77,519.80
19/07/2020	Michelle Gargar	22/11/2021		System Journal	Revaluation - 17/07/2020 @ \$2.149900 (Exit) - 32,513.967500 Units on hand		(7,618.02)	69,901.78
19/08/2020	Michelle Gargar	22/11/2021		System Journal	Revaluation - 19/08/2020 @ \$2.150300 (Exit) - 32,513.967500 Units on hand		13.00	69,914.78
17/09/2020	Michelle Gargar	25/11/2021		System Journal	Revaluation - 17/09/2020 @ \$2.144100 (Exit) - 32,513.967500 Units on hand		(201.58)	69,713.20
19/11/2020	Michelle Gargar	25/11/2021		System Journal	Revaluation - 19/11/2020 @ \$2.218000 (Exit) - 32,513.967500 Units on hand		2,402.78	72,115.98
17/12/2020	Michelle Gargar	25/11/2021		System Journal	Revaluation - 17/12/2020 @ \$2.257700 (Exit) - 32,513.967500 Units on hand		1,290.80	73,406.78
21/02/2021	Michelle Gargar	25/11/2021		System Journal	Revaluation - 19/02/2021 @ \$2.277400 (Exit) - 32,513.967500 Units on hand		640.53	74,047.31
18/03/2021	Michelle Gargar	25/11/2021		System Journal	Revaluation - 18/03/2021 @ \$2.365300 (Exit) - 32,513.967500 Units on hand		2,857.98	76,905.29
30/06/2021	Michelle Gargar	25/11/2021		System Journal	Revaluation - 30/06/2021 @ \$2.438600 (Custom) - 32,513.967500 Units on hand		2,383.27	79,288.56

General Ledger - Audit View

Transaction Date	Transaction Source	Processed Date	Last Modified By	Transaction Type	Description	Units	Amount \$	Balance \$
						32,513.97	1,768.76	79,288.56
Walter Scott G	Blobal Equity Fund (MAQ	<u>0410AU)</u>						
01/07/2020	Opening Balance				Opening Balance	41,385.01		120,177.93
19/07/2020	Michelle Gargar	22/11/2021		System Journal	Revaluation - 17/07/2020 @ \$2.947500 (Exit) - 41,385.010000 Units on hand		1,804.39	121,982.32
19/08/2020	Michelle Gargar	22/11/2021		System Journal	Revaluation - 19/08/2020 @ \$2.942400 (Exit) - 41,385.010000 Units on hand		(211.07)	121,771.25
17/09/2020	Michelle Gargar	25/11/2021		System Journal	Revaluation - 17/09/2020 @ \$2.965200 (Exit) - 41,385.010000 Units on hand		943.58	122,714.83
19/11/2020	Michelle Gargar	25/11/2021		System Journal	Revaluation - 19/11/2020 @ \$3.152600 (Exit) - 41,385.010000 Units on hand		7,755.55	130,470.38
17/12/2020	Michelle Gargar	25/11/2021		System Journal	Revaluation - 17/12/2020 @ \$3.158400 (Exit) - 41,385.010000 Units on hand		240.04	130,710.42
21/02/2021	Michelle Gargar	25/11/2021		System Journal	Revaluation - 19/02/2021 @ \$3.136000 (Exit) - 41,385.010000 Units on hand		(927.03)	129,783.39
18/03/2021	Michelle Gargar	25/11/2021		System Journal	Revaluation - 18/03/2021 @ \$3.123200 (Exit) - 41,385.010000 Units on hand		(529.73)	129,253.66
30/06/2021	Michelle Gargar	25/11/2021		System Journal	Revaluation - 30/06/2021 @ \$3.492300 (Custom) - 41,385.010000 Units on hand		15,275.21	144,528.87
						41,385.01	24,350.94	144,528.87
Arrowstreet G	lobal Equity Fund (MAQ(<u>)464AU)</u>						
01/07/2020	Opening Balance				Opening Balance	86,847.20		96,652.25
19/07/2020	Michelle Gargar	22/11/2021		System Journal	Revaluation - 16/07/2020 @ \$1.032000 (Exit) - 86,847.200000 Units on hand		(7,025.94)	89,626.31
19/08/2020	Michelle Gargar	22/11/2021		System Journal	Revaluation - 19/08/2020 @ \$1.052700 (Exit) - 86,847.200000 Units on hand		1,797.74	91,424.05
17/09/2020	Michelle Gargar	25/11/2021		System Journal	Revaluation - 17/09/2020 @ \$1.044100 (Exit) - 86,847.200000 Units on hand		(746.89)	90,677.16
19/11/2020	Michelle Gargar	25/11/2021		System Journal	Revaluation - 19/11/2020 @ \$1.124900 (Exit) - 86,847.200000 Units on hand		7,017.26	97,694.42
17/12/2020	Michelle Gargar	25/11/2021		System Journal	Revaluation - 17/12/2020 @ \$1.160800 (Exit) - 86,847.200000 Units on hand		3,117.81	100,812.23
21/02/2021	Michelle Gargar	25/11/2021		System Journal	Revaluation - 19/02/2021 @ \$1.240100 (Exit) - 86,847.200000 Units on hand		6,886.98	107,699.21
18/03/2021	Michelle Gargar	25/11/2021		System Journal	Revaluation - 18/03/2021 @ \$1.248700 (Exit) - 86,847.200000 Units on hand		746.89	108,446.10
30/06/2021	Michelle Gargar	25/11/2021		System Journal	Revaluation - 30/06/2021 @ \$1.164800 (Custom) - 86,847.200000 Units on hand		(7,286.48)	101,159.62

General Ledger - Audit View

Transaction Date	Transaction Source	Processed Date	Last Modified By	Transaction Type	Description	Units	Amount \$	Balance \$
						86,847.20	4,507.37	101,159.62
Magellan Glob	oal Fund (MGE0001AU)							
01/07/2020	Opening Balance				Opening Balance	44,682.96		117,230.21
19/07/2020	Michelle Gargar	22/11/2021		System Journal	Revaluation - 17/07/2020 @ \$2.582700 (Exit) - 44,682.959800 Units on hand		(1,827.53)	115,402.68
19/08/2020	Michelle Gargar	22/11/2021		System Journal	Revaluation - 19/08/2020 @ \$2.556000 (Exit) - 44,682.959800 Units on hand		(1,193.03)	114,209.65
17/09/2020	Michelle Gargar	25/11/2021		System Journal	Revaluation - 17/09/2020 @ \$2.548600 (Exit) - 44,682.959800 Units on hand		(330.66)	113,878.99
19/11/2020	Michelle Gargar	25/11/2021		System Journal	Revaluation - 19/11/2020 @ \$2.557600 (Exit) - 44,682.959800 Units on hand		402.15	114,281.14
17/12/2020	Michelle Gargar	25/11/2021		System Journal	Revaluation - 17/12/2020 @ \$2.483800 (Exit) - 44,682.959800 Units on hand		(3,297.60)	110,983.54
21/02/2021	Michelle Gargar	25/11/2021		System Journal	Revaluation - 19/02/2021 @ \$2.443800 (Exit) - 44.682.959800 Units on hand		(1,787.32)	109,196.22
18/03/2021	Michelle Gargar	25/11/2021		System Journal	Revaluation - 18/03/2021 @ \$2.448400 (Exit) - 44.682.959800 Units on hand		205.54	109,401.76
30/06/2021	Michelle Gargar	25/11/2021		System Journal	Revaluation - 30/06/2021 @ \$2.687600 (Custom) - 44,682.959800 Units on hand		10,688.16	120,089.92
						44,682.96	2,859.71	120,089.92
Magellan Infra	astructure Fd (MGE0002/	<u>AU)</u>						
01/07/2020	Opening Balance				Opening Balance	76,285.41		97,713.99
19/07/2020	Michelle Gargar	22/11/2021		System Journal	Revaluation - 17/07/2020 @ \$1.277100 (Exit) - 76,285.413800 Units on hand		(289.89)	97,424.10
19/08/2020	Michelle Gargar	22/11/2021		System Journal	Revaluation - 19/08/2020 @ \$1.258200 (Exit) - 76,285.413800 Units on hand		(1,441.79)	95,982.31
17/09/2020	Michelle Gargar	25/11/2021		System Journal	Revaluation - 17/09/2020 @ \$1.251400 (Exit) - 76,285.413800 Units on hand		(518.74)	95,463.57
19/11/2020	Michelle Gargar	25/11/2021		System Journal	Revaluation - 19/11/2020 @ \$1.301800 (Exit) - 76,285.413800 Units on hand		3,844.78	99,308.35
17/12/2020	Michelle Gargar	25/11/2021		System Journal	Revaluation - 17/12/2020 @ \$1.286400 (Exit) - 76.285.413800 Units on hand		(1,174.79)	98,133.56
21/02/2021	Michelle Gargar	25/11/2021		System Journal	Revaluation - 19/02/2021 @ \$1.214600 (Exit) - 76,285.413800 Units on hand		(5,477.30)	92,656.26
18/03/2021	Michelle Gargar	25/11/2021		System Journal	Revaluation - 18/03/2021 @ \$1.246000 (Exit) - 76,285.413800 Units on hand		2,395.37	95,051.63
30/06/2021	Michelle Gargar	25/11/2021		System Journal	Revaluation - 30/06/2021 @ \$1.293700 (Custom) - 76,285.413800 Units on hand		3,638.81	98,690.44

General Ledger - Audit View

Transaction Date	Transaction Source	Processed Date	Last Modified By	Transaction Type	Description	Units	Amount \$	Balance \$
						76,285.41	976.45	98,690.44
Platinum - Inte	ernational Fund (PLA000	2AU)						
01/07/2020	Opening Balance				Opening Balance	51,833.15		95,512.95
19/07/2020	Michelle Gargar	22/11/2021		System Journal	Revaluation - 17/07/2020 @ \$1.799800 (Exit) - 51,833.150000 Units on hand		(2,223.65)	93,289.30
19/08/2020	Michelle Gargar	22/11/2021		System Journal	Revaluation - 19/08/2020 @ \$1.803100 (Exit) - 51,833.150000 Units on hand		171.05	93,460.35
17/09/2020	Michelle Gargar	25/11/2021		System Journal	Revaluation - 17/09/2020 @ \$1.831300 (Exit) - 51,833.150000 Units on hand		1,461.70	94,922.05
19/11/2020	Michelle Gargar	25/11/2021		System Journal	Revaluation - 19/11/2020 @ \$1.981000 (Exit) - 51,833.150000 Units on hand		7,759.42	102,681.47
17/12/2020	Michelle Gargar	25/11/2021		System Journal	Revaluation - 17/12/2020 @ \$2.018700 (Exit) - 51,833.150000 Units on hand		1,954.11	104,635.58
21/02/2021	Michelle Gargar	25/11/2021		System Journal	Revaluation - 19/02/2021 @ \$2.155900 (Exit) - 51,833.150000 Units on hand		7,111.51	111,747.09
18/03/2021	Michelle Gargar	25/11/2021		System Journal	Revaluation - 18/03/2021 @ \$2.192900 (Exit) - 51,833.150000 Units on hand		1,917.82	113,664.91
30/06/2021	Michelle Gargar	25/11/2021		System Journal	Revaluation - 30/06/2021 @ \$2.155300 (Custom) - 51,833.150000 Units on hand		(1,948.92)	111,715.99
						51,833.15	16,203.04	111,715.99
Platinum - Asi	a Fund (PLA0004AU)							
01/07/2020	Opening Balance				Opening Balance	20,632.08		58,421.80
19/07/2020	Michelle Gargar	22/11/2021		System Journal	Revaluation - 17/07/2020 @ \$2.688800 (Exit) - 20,632.080000 Units on hand		(2,946.26)	55,475.54
19/08/2020	Michelle Gargar	22/11/2021		System Journal	Revaluation - 19/08/2020 @ \$2.794700 (Exit) - 20,632.080000 Units on hand		2,184.93	57,660.47
17/09/2020	Michelle Gargar	25/11/2021		System Journal	Revaluation - 17/09/2020 @ \$2.810500 (Exit) - 20,632.080000 Units on hand		325.99	57,986.46
19/11/2020	Michelle Gargar	25/11/2021		System Journal	Revaluation - 19/11/2020 @ \$3.110300 (Exit) - 20,632.080000 Units on hand		6,185.50	64,171.96
17/12/2020	Michelle Gargar	25/11/2021		System Journal	Revaluation - 17/12/2020 @ \$3.062700 (Exit) - 20,632.080000 Units on hand		(982.09)	63,189.87
21/02/2021	Michelle Gargar	25/11/2021		System Journal	Revaluation - 19/02/2021 @ \$3.397000 (Exit) - 20,632.080000 Units on hand		6,897.31	70,087.18
18/03/2021	Michelle Gargar	25/11/2021		System Journal	Revaluation - 18/03/2021 @ \$3.256600 (Exit) - 20,632.080000 Units on hand		(2,896.75)	67,190.43
30/06/2021	Michelle Gargar	25/11/2021		System Journal	Revaluation - 30/06/2021 @ \$2.722300 (Custom) - 20,632,080000 Units on hand		(11,023.72)	56,166.71

General Ledger - Audit View

Transaction Date	Transaction Source	Processed Date	Last Modified By	Transaction Type	Description	Units	Amount \$	Balance \$
						20,632.08	(2,255.09)	56,166.71
Pendal Wsale	Smaller Companies Fur	nd (RFA0819AU)	1					
01/07/2020	Opening Balance				Opening Balance	41,187.85		85,102.34
19/07/2020	Michelle Gargar	22/11/2021		System Journal	Revaluation - 17/07/2020 @ \$2.083500 (Exit) - 41,187.850000 Units on hand		712.55	85,814.89
19/08/2020	Michelle Gargar	22/11/2021		System Journal	Revaluation - 19/08/2020 @ \$2.177000 (Exit) - 41,187.850000 Units on hand		3,851.06	89,665.95
17/09/2020	Michelle Gargar	25/11/2021		System Journal	Revaluation - 17/09/2020 @ \$2.203300 (Exit) - 41,187.850000 Units on hand		1,083.24	90,749.19
19/11/2020	Michelle Gargar	25/11/2021		System Journal	Revaluation - 19/11/2020 @ \$2.307500 (Exit) - 41,187.850000 Units on hand		4,291.77	95,040.96
17/12/2020	Michelle Gargar	25/11/2021		System Journal	Revaluation - 17/12/2020 @ \$2.402700 (Exit) - 41,187.850000 Units on hand		3,921.09	98,962.05
21/02/2021	Michelle Gargar	25/11/2021		System Journal	Revaluation - 19/02/2021 @ \$2.407500 (Exit) - 41,187.850000 Units on hand		197.70	99,159.75
18/03/2021	Michelle Gargar	25/11/2021		System Journal	Revaluation - 18/03/2021 @ \$2.427300 (Exit) - 41,187.850000 Units on hand		815.52	99,975.27
30/06/2021	Michelle Gargar	25/11/2021		System Journal	Revaluation - 30/06/2021 @ \$2.338700 (Custom) - 41,187.850000 Units on hand		(3,649.25)	96,326.02
						41,187.85	11,223.68	96,326.02
Schroder Who	olesale Aust Equity Fund	(SCH0101AU)						
01/07/2020	Opening Balance				Opening Balance	76,604.41		90,707.28
19/07/2020	Michelle Gargar	22/11/2021		System Journal	Revaluation - 17/07/2020 @ \$1.191600 (Exit) - 76,604.409000 Units on hand		574.53	91,281.81
19/08/2020	Michelle Gargar	22/11/2021		System Journal	Revaluation - 19/08/2020 @ \$1.212000 (Exit) - 76,604.409000 Units on hand		1,562.73	92,844.54
17/09/2020	Michelle Gargar	25/11/2021		System Journal	Revaluation - 17/09/2020 @ \$1.172300 (Exit) - 76,604.409000 Units on hand		(3,041.19)	89,803.35
19/11/2020	Michelle Gargar	25/11/2021		System Journal	Revaluation - 19/11/2020 @ \$1.309600 (Exit) - 76,604.409000 Units on hand		10,517.78	100,321.13
17/12/2020	Michelle Gargar	25/11/2021		System Journal	Revaluation - 17/12/2020 @ \$1.347000 (Exit) - 76.604.409000 Units on hand		2,865.01	103,186.14
21/02/2021	Michelle Gargar	25/11/2021		System Journal	Revaluation - 19/02/2021 @ \$1.348400 (Exit) - 76,604.409000 Units on hand		107.25	103,293.39
18/03/2021	Michelle Gargar	25/11/2021		System Journal	Revaluation - 18/03/2021 @ \$1.364700 (Exit) - 76,604.409000 Units on hand		1,248.65	104,542.04
30/06/2021	Michelle Gargar	25/11/2021		System Journal	Revaluation - 30/06/2021 @ \$1.451000 (Custom) - 76.604.409000 Units on hand		6,610.96	111,153.00

General Ledger - Audit View

Transaction Date	Transaction Source	Processed Date	Last Modified By	Transaction Type	Description	Units	Amount \$	Balance \$
						76,604.41	20,445.72	111,153.00
Resolution Ca	ap Glbl Prop Sec Fund (W	HT0015AU9)						
01/07/2020	Opening Balance				Opening Balance	60,452.85		93,411.74
19/07/2020	Michelle Gargar	22/11/2021		System Journal	Revaluation - 17/07/2020 @ \$1.533800 (Exit) - 60,452.846800 Units on hand		(689.16)	92,722.58
19/08/2020	Michelle Gargar	22/11/2021		System Journal	Revaluation - 19/08/2020 @ \$1.557200 (Exit) - 60,452.846800 Units on hand		1,414.59	94,137.17
17/09/2020	Michelle Gargar	25/11/2021		System Journal	Revaluation - 17/09/2020 @ \$1.591800 (Exit) - 60,452.846800 Units on hand		2,091.67	96,228.84
19/11/2020	Michelle Gargar	25/11/2021		System Journal	Revaluation - 19/11/2020 @ \$1.639200 (Exit) - 60,452.846800 Units on hand		2,865.47	99,094.31
17/12/2020	Michelle Gargar	25/11/2021		System Journal	Revaluation - 17/12/2020 @ \$1.648600 (Exit) - 60,452.846800 Units on hand		568.25	99,662.56
21/02/2021	Michelle Gargar	25/11/2021		System Journal	Revaluation - 19/02/2021 @ \$1.650100 (Exit) - 60,452.846800 Units on hand		90.68	99,753.24
18/03/2021	Michelle Gargar	25/11/2021		System Journal	Revaluation - 18/03/2021 @ \$1.703200 (Exit) - 60,452.846800 Units on hand		3,210.05	102,963.29
30/06/2021	Michelle Gargar	25/11/2021		System Journal	Revaluation - 30/06/2021 @ \$1.856800 (Custom) - 60,452.846800 Units on hand		9,285.56	112,248.85
						60,452.85	18,837.11	112,248.85
Plato Australia	an Shares Income Fund (\	<u> </u>						
01/07/2020	Opening Balance				Opening Balance	43,976.77		49,403.51
19/07/2020	Michelle Gargar	22/11/2021		System Journal	Revaluation - 17/07/2020 @ \$1.151200 (Exit) - 43,976.772300 Units on hand		1,222.55	50,626.06
19/08/2020	Michelle Gargar	22/11/2021		System Journal	Revaluation - 19/08/2020 @ \$1.179400 (Exit) - 43,976.772300 Units on hand		1,240.15	51,866.21
17/09/2020	Michelle Gargar	25/11/2021		System Journal	Revaluation - 17/09/2020 @ \$1.128300 (Exit) - 43,976.772300 Units on hand		(2,247.22)	49,618.99
30/09/2020	michelle@pamilyaacco untants.com.au	24/11/2021	michelle@pamilyaacco untants.com.au	General Journal	bring in reinvestment plato 28211800	964.48	1,045.50	50,664.49
19/11/2020	Michelle Gargar	25/11/2021		System Journal	Revaluation - 19/11/2020 @ \$1.199800 (Exit) - 44,941.255700 Units on hand		3,256.03	53,920.52
17/12/2020	Michelle Gargar	25/11/2021		System Journal	Revaluation - 17/12/2020 @ \$1.245200 (Exit) - 44,941.255700 Units on hand		2,040.33	55,960.85
31/12/2020	michelle@pamilyaacco untants.com.au	24/11/2021	michelle@pamilyaacco untants.com.au	General Journal	bring in distribution for plato for dec 20	248.03	301.36	56,262.21
21/02/2021	Michelle Gargar	25/11/2021		System Journal	Revaluation - 19/02/2021 @ \$1.239500 (Exit) - 45,189.288600 Units on hand		(250.09)	56,012.12

General Ledger - Audit View

Transaction Date	Transaction Source	Processed Date	Last Modified By	Transaction Type	Description	Units	Amount \$	Balance \$
18/03/2021	Michelle Gargar	25/11/2021		System Journal	Revaluation - 18/03/2021 @ \$1.241800 (Exit) - 45,189.288600 Units on hand		103.94	56,116.06
31/03/2021	michelle@pamilyaacco untants.com.au	24/11/2021	michelle@pamilyaacco untants.com.au	General Journal	bring in distribution for plato reinvested	953.65	1,166.79	57,282.85
30/06/2021	michelle@pamilyaacco untants.com.au	24/11/2021	michelle@pamilyaacco untants.com.au	General Journal	bring in plato distribution reinvested	63.79	84.00	57,366.85
30/06/2021	Michelle Gargar	25/11/2021		System Journal	Revaluation - 30/06/2021 @ \$1.314300 (Custom) - 46,206.724200 Units on hand		3,362.65	60,729.50
						46,206.72	11,325.99	60,729.50
Plato Australia	an Shares Income Fund (V	<u> WHT0039AU1)</u>						
01/07/2020	Opening Balance				Opening Balance	44,111.16		49,554.48
19/07/2020	Michelle Gargar	22/11/2021		System Journal	Revaluation - 17/07/2020 @ \$1.151200 (Exit) - 44,111.160100 Units on hand		1,226.29	50,780.77
19/08/2020	Michelle Gargar	22/11/2021		System Journal	Revaluation - 19/08/2020 @ \$1.179400 (Exit) - 44,111.160100 Units on hand		1,243.93	52,024.70
17/09/2020	Michelle Gargar	25/11/2021		System Journal	Revaluation - 17/09/2020 @ \$1.128300 (Exit) - 44,111.160100 Units on hand		(2,254.08)	49,770.62
19/11/2020	Michelle Gargar	25/11/2021		System Journal	Revaluation - 19/11/2020 @ \$1.199800 (Exit) - 44,111.160100 Units on hand		3,153.95	52,924.57
17/12/2020	Michelle Gargar	25/11/2021		System Journal	Revaluation - 17/12/2020 @ \$1.245200 (Exit) - 44,111.160100 Units on hand		2,002.65	54,927.22
21/02/2021	Michelle Gargar	25/11/2021		System Journal	Revaluation - 19/02/2021 @ \$1.239500 (Exit) - 44,111.160100 Units on hand		(251.44)	54,675.78
18/03/2021	Michelle Gargar	25/11/2021		System Journal	Revaluation - 18/03/2021 @ \$1.241800 (Exit) - 44,111.160100 Units on hand		101.46	54,777.24
30/06/2021	Michelle Gargar	25/11/2021		System Journal	Revaluation - 30/06/2021 @ \$1.314300 (Custom) - 44,111.160100 Units on hand		3,198.06	57,975.30
						44,111.16	8,420.82	57,975.30
GST Payable/Re	efundable (84000)							
GST Payable/	Refundable (84000)							
01/07/2020	Opening Balance				Opening Balance			7,594.74
06/07/2020	Bank Data Service	07/08/2020		Bank Statement	ATO ATO001000012839595 50		(7,011.00)	583.74
21/07/2020	Bank Data Service	07/08/2020		Bank Statement	ATO ATO001100012289546 50		(574.00)	9.74
30/06/2021	michelle@pamilyaacco untants.com.au	25/11/2021	michelle@pamilyaacco untants.com.au	General Journal	allocate GST out of investment expenses for the year		1,591.72	1,601.46
							(5,993.28)	1,601.46

General Ledger - Audit View

Transaction Date	Transaction Source	Processed Date	Last Modified By	Transaction Type	Description	Units	Amount \$	Balance \$
Income Tax Pay	able/Refundable (85000	1)						
Income Tax Pa	ayable/Refundable (8500	00)						
01/07/2020	Opening Balance				Opening Balance			3,362.20
19/07/2020	Michelle Gargar	22/11/2021		System Journal	Create Entries - Income Tax Expense - 19/07/2020		(160.74)	3,201.46
17/09/2020	Michelle Gargar	25/11/2021		System Journal	Create Entries - Income Tax Expense - 17/09/2020		(2.30)	3,199.16
12/10/2020	Bank Data Service	21/09/2021	michelle@pamilyaacco untants.com.au	Bank Statement	ATO ATO003000013765172 50		(3,362.20)	(163.04)
18/03/2021	Michelle Gargar	25/11/2021		System Journal	Create Entries - Income Tax Expense - 18/03/2021		(4.32)	(167.36)
30/06/2021	Michelle Gargar	25/11/2021		System Journal	Create Entries - Franking Credits Adjustment - 30/06/2021		6,309.80	6,142.44
30/06/2021	Michelle Gargar	25/11/2021		System Journal	Create Entries - Foreign Credits Adjustment - 30/06/2021		117.43	6,259.87
30/06/2021	Michelle Gargar	25/11/2021		System Journal	Create Entries - Income Tax Expense - 30/06/2021		(1,070.74)	5,189.13
							1,826.93	5,189.13

Trial Balance

Credits	Debits	Units	Account Name	Code	st Year
*	\$		Distributions Received	23800	
0,000,00					(7.070.67)
6,606.36			APN AREIT Fund	23800/APN0008AU	(7,270.57)
3,970.58			Smallco Investment	23800/ASC0001AU	(6,755.05)
6,187.49			Hyperion Small Growth Companies Fund	23800/BNT0101AU	(7,911.68)
5,840.46			Bentham Ws Global Income Fund	23800/CSA0038AU	(3,870.14)
1,986.53			Pimco Aust Bond Fund - Wholesale	23800/ETL0015AU	(3,849.11)
2,308.69			Pimco Global Bond Fund - Wholesale	23800/ETL0018AU	(2,942.81)
3,886.12			The Montgomery Fund	23800/FHT0030AU	(6,058.92)
5,381.19			Fidelity Aust Equities Fund	23800/FID0008AU	(7,072.50)
			Franklin Global Growth Fund-Cl W	23800/FRT0009AU	(7,489.08)
			FranklinTempleton Multisec Bnd Fd W	23800/FRT0011AU2	(40.77)
3,115.57			Investors Mutual Australian Share Fund	23800/IML0002AU	(3,696.46)
4,543.16			IFP Global Franchise	23800/MAQ0404AU	(8,251.32)
1,124.99			Walter Scott Global Equity Fund	23800/MAQ0410AU	(1,599.43)
18,786.24			Arrowstreet Global Equity Fund	23800/MAQ0464AU	(9,323.48)
4,459.36			Magellan Global Fund	23800/MGE0001AU	(4,691.72)
4,134.66			Magellan Infrastructure Fd	23800/MGE0002AU	(3,966.84)
			Antares Prof Select Listed Property Trust	23800/NFS0209AU	(311.25)
3,320.48			Platinum - International Fund	23800/PLA0002AU	(4,368.14)
11,124.20			Platinum - Asia Fund	23800/PLA0004AU	(5,125.66)
13,013.59			Pendal Wsale Smaller Companies Fund	23800/RFA0819AU	(1,626.92)
2,532.21			Schroder Wholesale Aust Equity Fund	23800/SCH0101AU	(3,062.57)
1,902.24			Resolution Cap Glbl Prop Sec Fund	23800/WHT0015AU9	(1,930.35)
2,597.65			Plato Australian Shares Income Fund	23800/WHT0039AU	(2,925.68)
2,563.74			Plato Australian Shares Income Fund	23800/WHT0039AU1	(3,051.09)
			Contributions	24200	
3,442.30			(Contributions) Macphee, Cameron Alexander - Accumulation	24200/MACCAM00002 A	(74,330.39)
922.75			(Contributions) Macphee, Glynis - Accumulation	24200/MACGLY00002 A	(70,500.00)

Trial Balance

Credit	Units Debits	Account Name	Code	ast Year
239,067.5	\$	Changes in Market Values of Investments	24700	94,003.48
		Interest Received	25000	
299.12		Cash at Bank	25000/MBL961796497	(1,165.43)
	3,938.00	Accountancy Fees	30100	6,385.75
	275.00	Administration Costs	30200	275.00
	259.00	ATO Supervisory Levy	30400	259.00
	495.00	Auditor's Remuneration	30700	495.00
		Investment Expenses	37500	
	21,753.43	Investment Expenses	37500/00016	15,759.62
		Pensions Paid	41600	
	39,340.00	(Pensions Paid) Macphee, Cameron Alexander - Pension (Pension)	41600/MACCAM00001 P	33,600.00
	18,303.14	(Pensions Paid) Macphee, Glynis - Pension (Pension)	41600/MACGLY00001 P	16,800.00
	6,860.00	(Pensions Paid) Macphee, Glynis - Pension (Account Based Pension 2)	41600/MACGLY00004 P	2,820.00
5,189.13		Income Tax Expense	48500	(3,362.20)
	267,082.79	Profit/Loss Allocation Account	49000	86,151.71
		Opening Balance	50010	
1,279,849.00		(Opening Balance) Macphee, Cameron Alexander - Pension (Pension)	50010/MACCAM00001 P	(1,310,552.90)
200,669.3		(Opening Balance) Macphee, Cameron Alexander - Accumulation	50010/MACCAM00002 A	(248,083.50)
634,120.8		(Opening Balance) Macphee, Glynis - Pension (Pension)	50010/MACGLY00001 P	(649,470.98)
0.00		(Opening Balance) Macphee, Glynis - Accumulation	50010/MACGLY00002 A	(209,125.79)
274,454.84		(Opening Balance) Macphee, Glynis - Pension (Account Based Pension 2)	50010/MACGLY00004 P	
		Contributions	52420	
3,442.30		(Contributions) Macphee, Cameron Alexander - Accumulation	52420/MACCAM00002 A	(74,330.39)
922.7		(Contributions) Macphee, Glynis - Accumulation	52420/MACGLY00002 A	(70,500.00)
		Share of Profit/(Loss)	53100	
178,747.5		(Share of Profit/(Loss)) Macphee, Cameron Alexander - Pension (Pension)	53100/MACCAM00001 P	(2,896.16)

Trial Balance

Units Debits	Account Name		
\$			
	(Share of Profit/(Loss)) Macphee, Cameron Alexander - Accumulation	53100/MACCAM00002 A	1,075.43
	(Share of Profit/(Loss)) Macphee, Glynis - Pension (Pension)	53100/MACGLY00001 P	(1,449.89)
	(Share of Profit/(Loss)) Macphee, Glynis - Accumulation	53100/MACGLY00002 A	(14,064.65)
	(Share of Profit/(Loss)) Macphee, Glynis - Pension (Account Based Pension 2)	53100/MACGLY00004 P	17,978.05
	Income Tax	53330	
698.30	(Income Tax) Macphee, Cameron Alexander - Accumulation	53330/MACCAM00002 A	2,628.44
3.86	(Income Tax) Macphee, Glynis - Accumulation	53330/MACGLY00002 A	(1,605.20)
	Contributions Tax	53800	
507.44	(Contributions Tax) Macphee, Cameron Alexander - Accumulation	53800/MACCAM00002 A	3,749.91
28.50	(Contributions Tax) Macphee, Glynis - Accumulation	53800/MACGLY00002 A	42.75
	Pensions Paid	54160	
39,340.00	(Pensions Paid) Macphee, Cameron Alexander - Pension (Pension)	54160/MACCAM00001 P	33,600.00
18,303.14	(Pensions Paid) Macphee, Glynis - Pension (Pension)	54160/MACGLY00001 P	16,800.00
6,860.00	(Pensions Paid) Macphee, Glynis - Pension (Account Based Pension 2)	54160/MACGLY00004 P	2,820.00
	Benefits Paid/Transfers Out	54500	
50,000.00	(Benefits Paid/Transfers Out) Macphee, Cameron Alexander - Accumulation	54500/MACCAM00002 A	114,290.76
	Internal Transfers In	56100	
	(Internal Transfers In) Macphee, Glynis - Pension (Account Based Pension 2)	56100/MACGLY00004 P	(295,252.89)
	Internal Transfers Out	57100	
	(Internal Transfers Out) Macphee, Glynis - Accumulation	57100/MACGLY00002 A	295,252.89
	Bank Accounts	60400	
269,904.03	Cash at Bank	60400/MBL961796497	294,729.71
	Distributions Receivable	61800	
550.53	APN AREIT Fund	61800/APN0008AU	550.53
3,970.58	Smallco Investment	61800/ASC0001AU	6,755.05
	698.30 3.86 507.44 28.50 39,340.00 18,303.14 6,860.00 50,000.00	(Share of Profit/(Loss)) Macphee, Cameron Alexander - Accumulation (Share of Profit/(Loss)) Macphee, Glynis - Pension (Pension) (Share of Profit/(Loss)) Macphee, Glynis - Accumulation (Share of Profit/(Loss)) Macphee, Glynis - Pension (Account Based Pension 2) Income Tax (Income Tax) Macphee, Cameron Alexander - Accumulation (Income Tax) Macphee, Glynis - Accumulation (Contributions Tax) Macphee, Cameron Alexander - Accumulation (Contributions Tax) Macphee, Glynis - Accumulation (Contributions Tax) Macphee, Glynis - Accumulation (Pensions Paid) Macphee, Cameron Alexander - Pension (Pension) (Pensions Paid) Macphee, Glynis - Pension (Pension) (Pensions Paid) Macphee, Glynis - Pension (Pension) (Pensions Paid) Macphee, Glynis - Pension (Pension) (Pensions Paid) Macphee, Glynis - Pension (Account Based Pension 2) Benefits Paid/Transfers Out (Benefits Paid/Transfers Out) (Benefits Paid/Transfers Out) (Internal Transfers In) Macphee, Cameron Alexander - Accumulation Internal Transfers Out) (Internal Transfers Out) (Internal Transfers Out) Macphee, Glynis - Accumulation Bank Accounts Cash at Bank 269,904.03 Distributions Receivable APN AREIT Fund 550.53	53100/MACCAM00002 (Ameron Alexander - Accumulation (Share of Profit/(Loss)) Macphee, Cameron Alexander - Accumulation 53100/MACGLY00001 (Share of Profit/(Loss)) Macphee, Glynis - Pension (Pension) (Share of Profit/(Loss)) Macphee, Glynis - Pension (Pension) 53100/MACGLY00002 (Share of Profit/(Loss)) Macphee, Glynis - Pension (Account Based Pension 2) (Share of Profit/(Loss)) Macphee, Glynis - Pension (Account Based Pension 2) 53330/MACCAM00002 (Income Tax) Macphee, Cameron Alexander - Accumulation 698.30 53330/MACGLY00002 (Income Tax) Macphee, Glynis - Accumulation 50.00 53800/MACCAM00002 (Contributions Tax) Macphee, Cameron Alexander - Accumulation 50.00 53800/MACGLY00002 (Contributions Tax) Macphee, Glynis - Accumulation 28.50 54160/MACGLY00001 (Pensions Paid) Macphee, Cameron Alexander - Pension (Pension) 39,340.00 54160/MACGLY00001 (Pensions Paid) Macphee, Cameron Alexander - Pension (Pension) 39,340.00 54160/MACGLY00001 (Pensions Paid) Macphee, Glynis - Pension (Pension) 6,860.00 54160/MACGLY00001 (Pensions Paid) Macphee, Glynis - Pension (Account Based Pension 2) 5,000.00 54500/MACGLY00001 (Pensions Paid) Macphee, Glynis - Pension (Account Based Pension 2) 5,000.00 56100 Internal Transfers Out Internal Transfers Out 57100/MACGLY000004 (Internal Transfers Out) Macphee, Glynis - Pension (Account Based Pension

Trial Balance

Credits	Debits	Units	Account Name	ast Year Code
\$	\$			
	6,119.05		Hyperion Small Growth Companies Fund	7,711.44 61800/B
	1,056.44		Bentham Ws Global Income Fund	686.51 61800/C
	65.66		Pimco Aust Bond Fund - Wholesale	2,741.37 61800/E
	108.49		Pimco Global Bond Fund - Wholesale	2,282.07 61800/E
	8,428.76		The Montgomery Fund	4,928.81 61800/F
	4,410.27		Fidelity Aust Equities Fund	5,093.86 61800/F
0.00			Franklin Global Growth Fund-Cl W	7,489.08 61800/F
	2,526.46		Investors Mutual Australian Share Fund	2,518.26 61800/II
	4,543.16		IFP Global Franchise	8,251.32 61800/N
	1,124.99		Walter Scott Global Equity Fund	1,599.43 61800/N
	18,548.42		Arrowstreet Global Equity Fund	8,921.03 61800/N
	2,278.83		Magellan Global Fund	4,691.72 61800/N
	2,067.33		Magellan Infrastructure Fd	2,288.56 61800/N
	3,320.48		Platinum - International Fund	4,368.14 61800/F
	11,124.20		Platinum - Asia Fund	5,125.66 61800/F
	10,954.20		Pendal Wsale Smaller Companies Fund	0.00 61800/R
	1,336.23		Schroder Wholesale Aust Equity Fund	1,409.52 61800/S
	440.90		Resolution Cap Glbl Prop Sec Fund	863.01 61800/V
	80.27		Plato Australian Shares Income Fund	370.26 61800/V
			Managed Investments (Australian)	74700
	121,519.35	79,155.3900	APN AREIT Fund	101,089.35 74700/A
	96,516.31	17,229.2100	Smallco Investment	77,434.96 74700/A
	76,548.61	14,100.7262	Hyperion Small Growth Companies Fund	67,455.05 74700/B
	97,710.35	93,075.2048	Bentham Ws Global Income Fund	93,670.89 74700/C
	130,428.06	131,162.5674	Pimco Aust Bond Fund - Wholesale	134,231.77 74700/E
	84,172.89	84,307.7866	Pimco Global Bond Fund - Wholesale	85,977.08 74700/E
	115,649.10	70,746.3742	The Montgomery Fund	91,722.67 74700/F
	123,907.45	3,174.5500	Fidelity Aust Equities Fund	103,620.49 74700/F
	151,237.03	62,455.9300	Franklin Global Growth Fund-Cl W	124,274.81 74700/F

Trial Balance

As at 30 June 2021

Credits	Debits	Units	Account Name	Code	Last Year
\$	\$				
	40,874.24	44,064.5100	FranklinTempleton Multisec Bnd Fd W	74700/FRT0011AU2	40,953.56
	57,790.87	19,636.7207	Investors Mutual Australian Share Fund	74700/IML0002AU	52,922.93
	79,288.56	32,513.9675	IFP Global Franchise	74700/MAQ0404AU	77,519.80
	144,528.87	41,385.0100	Walter Scott Global Equity Fund	74700/MAQ0410AU	120,177.93
	101,159.62	86,847.2000	Arrowstreet Global Equity Fund	74700/MAQ0464AU	96,652.25
	120,089.92	44,682.9598	Magellan Global Fund	74700/MGE0001AU	117,230.21
	98,690.44	76,285.4138	Magellan Infrastructure Fd	74700/MGE0002AU	97,713.99
	111,715.99	51,833.1500	Platinum - International Fund	74700/PLA0002AU	95,512.95
	56,166.71	20,632.0800	Platinum - Asia Fund	74700/PLA0004AU	58,421.80
	96,326.02	41,187.8500	Pendal Wsale Smaller Companies Fund	74700/RFA0819AU	85,102.34
	111,153.00	76,604.4090	Schroder Wholesale Aust Equity Fund	74700/SCH0101AU	90,707.28
	112,248.85	60,452.8468	Resolution Cap Glbl Prop Sec Fund	74700/WHT0015AU9	93,411.74
	60,729.50	46,206.7242	Plato Australian Shares Income Fund	74700/WHT0039AU	49,403.51
	57,975.30	44,111.1601	Plato Australian Shares Income Fund	74700/WHT0039AU1	49,554.48
	1,601.46		GST Payable/Refundable	84000	7,594.74
	5,189.13		Income Tax Payable/Refundable	85000	3,362.20
3,080,224.51	3,080,224.51				

Current Year Profit/(Loss): 261,893.66