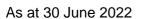
## **Reports Index**



Statement of Financial Position
Operating Statement
Notes to the Financial Statements
Trustees Declaration
Compilation Report
Members Statement
Trustee Minute / Resolution
Statement of Taxable Income
Investment Summary
Investment Income
Realised Capital Gains
SMSF Annual Return
Capital Gains Schedule
Losses Schedule
General Ledger - Audit View
Trial Balance

## **Statement of Financial Position**





	Note	2022	2021
		\$	\$
Assets			
Investments			
Managed Investments (Australian)		1,112,989.05	1,452,142.60
Total Investments	-	1,112,989.05	1,452,142.60
Other Assets			
Distributions Receivable		64,434.12	56,848.35
Macquarie - CMA		230,636.41	111,693.72
GST Refundable		1,321.46	301.36
Income Tax Refundable		6,073.14	2,531.68
Total Other Assets	- -	302,465.13	171,375.11
Total Assets	-	1,415,454.18	1,623,517.71
Net assets available to pay benefits	- -	1,415,454.18	1,623,517.71
Represented by:			
Liability for accrued benefits allocated to members' accounts	2, 3		
Story, Fay - Pension (Reversionary Death Benefit Pension)		442,527.65	517,063.78
Story, Fay - Pension (Pension)		439,110.55	513,300.26
Story, Lisa Jane - Accumulation		533,815.98	593,153.67
Total Liability for accrued benefits allocated to members' accounts	=	1,415,454.18	1,623,517.71

## **Operating Statement**

For the year ended 30 June 2022



	Note	2022	2021
		\$	\$
Income			
Investment Income			
Trust Distributions		88,342.75	81,190.80
Interest Received		142.32	126.47
Total Income	_	88,485.07	81,317.27
	_	· .	·
Expenses			
Accountancy Fees		3,542.00	3,267.00
Administration Costs		275.00	275.00
ATO Supervisory Levy		259.00	259.00
Auditor's Remuneration		495.00	495.00
Investment Expenses		18,054.84	17,965.76
	_	22,625.84	22,261.76
Member Payments			
Pensions Paid		54,000.00	45,000.00
Investment Losses			
Changes in Market Values		225,995.90	(122,456.13)
Total Expenses	_	302,621.74	(55,194.37)
	_		
Benefits accrued as a result of operations before income tax	_	(214,136.67)	136,511.64
Income Tax Expense	_	(6,073.14)	(2,531.68)
Benefits accrued as a result of operations	_	(208,063.53)	139,043.32

### **Notes to the Financial Statements**

For the year ended 30 June 2022



#### Note 1: Summary of Significant Accounting Policies

The trustees have prepared the financial statements on the basis that the Superannuation Fund is not a reporting entity because it is not publicly accountable and is not required by law or governing document to prepare financial statements that comply with Australian Accounting Standards. The financial statements are therefore special purpose financial statements that have been prepared in order to meet the requirements of the Superannuation Industry (Supervision) Act 1993 and associated Regulations, the trust deed of the Fund and the needs of members.

The financial statements have been prepared on a cash basis and are based on historical costs, except for investments which have been measured at market value.

The following significant accounting policies, which are consistent with the policies applied in the previous period unless otherwise stated, have been adopted in the preparation of the financial statements.

The financial statements were authorised for issue by the Trustee(s).

#### a. Measurement of Investments

The Fund initially recognises:

- (i) an investment when it controls the future economic benefits expected to flow from the asset. For financial assets, the trade date is considered to be the date on which control of the future economic benefits attributable to the asset passes to the Fund; and
- (ii) a financial liability on the date it becomes a party to the contractual provisions of the instrument.

Investments of the Fund have been measured at market value, which refers to the amount that a willing buyer could reasonably be expected to pay to acquire an asset from a willing seller if the following assumptions were made:

- that the buyer and the seller deal with each other at arm's length in relation to the sale;
- that the sale occurred after proper marketing of the asset; and
- that the buyer and the seller acted knowledgeably and prudentially in relation to the sale.

Market value has been determined as follows:

- (i) shares and other securities listed on the Australian Securities Exchange by reference to the relevant market quotations at the end of the reporting period;
- (ii) units in managed funds by reference to the unit redemption price at the end of the reporting period;
- (iii) fixed-interest securities by reference to the redemption price at the end of the reporting period;
- (iv) unlisted investments are stated at trustees' assessment based on estimated market value at balance date or where necessary, an external valuer's opinion; and
- (v) investment properties at the trustees' assessment of the market value or where necessary a qualified independent valuer's opinion at the end of reporting period.

Financial liabilities, such as trade creditors and other payables, are measured at the gross value of the outstanding balance at the end of the reporting period. The trustees have determined that the gross values of the Fund's financial liabilities is equivalent to their market values. Any remeasurement changes in the gross values of non-current financial liabilities (including liabilities for members' accrued benefits) are recognised in the operating statement in the periods in which they occur.

#### b. Cash and Cash Equivalents

Cash and cash equivalents include cash on hand and at call, deposits with banks and short-term, highly liquid investments that are readily convertible to cash and subject to an insignificant risk of change in value.

#### c. Revenue

Revenue is recognised to the extent that it is probable that the economic benefits will flow to the Fund and the revenue can be reliably measured. Revenue is recognised at the fair value of the consideration received or receivable.

### **Notes to the Financial Statements**

For the year ended 30 June 2022



#### Interest revenue

Interest revenue is recognised in respect of fixed-interest securities, and cash and cash equivalent balances. Interest revenue is recognised upon receipt.

#### **Dividend revenue**

Dividend revenue is recognised when the dividend has been paid or, in the case of dividend reinvestment schemes, when the dividend is credited to the benefit of the fund.

#### Rental revenue

Rental revenue arising from operating leases on investment properties is recognised upon receipt.

#### Distribution revenue

Distributions from unit trusts and managed funds are recognised as at the date the unit value is quoted ex-distribution and if not received at the end of the reporting period, are reflected in the statement of financial position as a receivable at market value.

#### Remeasurement changes in market values

Remeasurement changes in the market values of assets are recognised as income and determined as the difference between the market value at year-end or consideration received (if sold during the year) and the market value as at the prior year-end or cost (if acquired during the period).

#### **Contributions**

Contributions and transfers in are recognised when the control and the benefits from the revenue have been attained and are recorded by the Fund, gross of any taxes, in the period to which they relate.

#### d. Liability for Accrued Benefits

The liability for accrued benefits represents the Fund's present obligation to pay benefits to members and beneficiaries, and has been calculated as the difference between the carrying amount of the assets and the carrying amount of the other payables and income tax liabilities as at the end of the reporting period.

#### e. Goods and Services Tax (GST)

Revenues, expenses and assets are recognised net of the amount of GST, except where the amount of GST incurred is not recoverable from the Australian Taxation Office (ATO).

The net amount of GST recoverable from, or payable to, the ATO is included with other receivables or other payables in the statement of financial position.

#### f. Critical Accounting Estimates and Judgements

The preparation of financial statements requires the trustees to make judgements, estimates and assumptions that affect the application of accounting policies and the reported amounts of assets and liabilities, income and expenses. Actual results may differ from these estimates.

Estimates and underlying assumptions are reviewed on an ongoing basis. Revisions to accounting estimates are recognised in the period in which the estimate is revised and in any future period affected.

#### Note 2: Liability for Accrued Benefits

the 2. Liability for Accided Belletins	<b>2022</b> \$	2021 \$
Liability for accrued benefits at beginning of year	1,623,517.71	1,484,474.39
Benefits accrued as a result of operations	(208,063.53)	139,043.32

## **Notes to the Financial Statements**





Current year member movements	0.00	0.00
Liability for accrued benefits at end of year	1,415,454.18	1,623,517.71

#### **Note 3: Vested Benefits**

Vested benefits are benefits that are not conditional upon continued membership of the fund (or any factor other than resignation from the plan) and include benefits which members were entitled to receive had they terminated their fund membership as at the end of the reporting period.

	2022 \$	2021 \$
Vested Benefits	1,415,454.18	1,623,517.71

# Mambo Superannuation Fund **Trustees Declaration**



The trustees have determined that the Fund is not a reporting entity and that these special purpose financial statements should be prepared in accordance with the accounting policies described in Note 1 to the financial statements.

The trustees declare that:

13 February 2023

- (i) the financial statements and notes to the financial statements for the year ended 30 June 2022 present fairly, in all material respects, the financial position of the Superannuation Fund at 30 June 2022 and the results of its operations for the year ended on that date in accordance with the accounting policies described in Note 1 to the financial statements;
- (ii) the financial statements and notes to the financial statements have been prepared in accordance with the requirements of the trust deed; and
- (iii) the operation of the superannuation fund has been carried out in accordance with its trust deed and in compliance with the requirements of the Superannuation Industry (Supervision) Act 1993 and associated Regulations during the year ended 30 June 2022.

Fay Story
Trustee
Lisa Jane Story
Trustee

Signed in accordance with a resolution of the trustees by:

**Compilation Report** 

We have compiled the accompanying special purpose financial statements of the Mambo Superannuation Fund which comprise the

statement of financial position as at 30 June 2022, the operating statement for the year then ended, a summary of significant

accounting policies and other explanatory notes. The specific purpose for which the special purpose financial statements have been

prepared is set out in Note 1 to the financial statements.

The Responsibility of the Trustee(s)

The Trustee(s) of Mambo Superannuation Fund are solely responsible for the information contained in the special purpose financial

statements, the reliability, accuracy and completeness of the information and for the determination that the financial reporting

framework used is appropriate to meet their needs and for the purpose that the financial statements were prepared.

**Our Responsibility** 

On the basis of information provided by the Trustee(s), we have compiled the accompanying special purpose financial statements in

accordance with the financial reporting framework as described in Note 1 to the financial statements and APES 315: Compilation of

Financial Information.

We have applied our expertise in accounting and financial reporting to compile these financial statements in accordance with the

financial reporting framework described in Note 1 to the financial statements. We have complied with the relevant ethical

requirements of APES 110: Code of Ethics for Professional Accountants.

**Assurance Disclaimer** 

Since a compilation engagement is not an assurance engagement, we are not required to verify the reliability, accuracy or

completeness of the information provided to us by management to compile these financial statements. Accordingly, we do not

express an audit opinion or a review conclusion on these financial statements.

The special purpose financial statements were compiled exclusively for the benefit of the trustees who are responsible for the

reliability, accuracy and completeness of the information used to compile them. We do not accept responsibility for the contents of

the special purpose financial statements.

CONNECTUS TAX PTY LTD

of

144 Church Street, Brighton, Victoria 3186

Signed:

Dated: 13/02/2023

### **Members Statement**



Fay Story PO Box 7790

Gold Coast Mc, Queensland, 9726, Australia

Your Details

13/05/1940

05/01/2018

Date of Birth:

N/A

Age:

82

Nominated Beneficiaries: Nomination Type: N/A

Tax File Number:

Provided

Vested Benefits:

Date of Death:

442,527.65

Date Joined Fund:

08/11/2004

Service Period Start Date:

08/11/2004

Date Left Fund:

Member Code:

STOFAY00006P

Account Start Date:

05/01/2019

Account Phase:

Retirement Phase

Account Description:

Reversionary Death Benefit

Pension

Your Balance

**Total Benefits** 442,527.65

**Preservation Components** 

Preserved

Unrestricted Non Preserved 442,527.65

Restricted Non Preserved

Tax Components

Tax Free (90.87%) 402,109.75

Taxable 40,417.90 Your Detailed Account Summary

01/07/2021

This Year Last Year 517,063.78 479,917.93

59,645.85

Increases to Member account during the period

Opening balance at

**Employer Contributions** 

Personal Contributions (Concessional) Personal Contributions (Non Concessional)

**Government Co-Contributions** 

Other Contributions

Proceeds of Insurance Policies

Transfers In

**Net Earnings** (47,536.13)

Internal Transfer In

Decreases to Member account during the period

Pensions Paid 27,000.00 22,500.00

Contributions Tax

Income Tax

No TFN Excess Contributions Tax

**Excess Contributions Tax** 

Refund Excess Contributions

Division 293 Tax

Insurance Policy Premiums Paid

Management Fees

Member Expenses

Benefits Paid/Transfers Out Superannuation Surcharge Tax

Internal Transfer Out

Closing balance at 30/06/2022 442,527.65 517,063.78

## **Members Statement**



#### **Trustee's Disclaimer**

This statement has been prepared by the Trustee for the member whose name appears at the top of this statement. Every effort has been made by the Trustee to ensure the accuracy and completeness of this Statement. The Trustee does not accept any liability for any error, omission or misprint. All amounts shown in relation to benefits do not take into account any amounts which may be withheld to satisfy the requirements imposed by the Income Tax Assessment Act 1936.

Signed by all the trustees of the fund	
Fay Story	
Trustee	
Lisa Jane Story	
Trustee	

### **Members Statement**



Fay Story PO Box 7790

Gold Coast Mc, Queensland, 9726, Australia

Your Details

13/05/1940

05/01/2018

439,110.55

Date of Birth:

N/A

Age:

82

Nominated Beneficiaries: Nomination Type: N/A

Date of Death:

Vested Benefits:

Tax File Number:

Provided

Date Joined Fund:

08/11/2004

Service Period Start Date:

24/03/1980

Date Left Fund: Member Code:

STOFAY00001P

Account Start Date:

01/07/2015

Account Phase:

Retirement Phase

Account Description:

Pension

Your Detailed Account Summary

Your Balance **Total Benefits** 

439,110.55

**Preservation Components** 

Preserved

Unrestricted Non Preserved

439,110.55

Restricted Non Preserved

Tax Components

Tax Free (93.29%)

404,186.16

Taxable

34,924.39

Increases to Member account during the period

01/07/2021

**Employer Contributions** 

Opening balance at

Personal Contributions (Concessional)

Personal Contributions (Non Concessional)

**Government Co-Contributions** 

Other Contributions

Proceeds of Insurance Policies

Transfers In

**Net Earnings** 

Internal Transfer In

Decreases to Member account during the period

Pensions Paid 27,000.00 22,500.00

This Year

513,300.26

(47,189.71)

Last Year

476,562.95

59,237.31

513,300.26

Contributions Tax

Income Tax

No TFN Excess Contributions Tax

**Excess Contributions Tax** 

Refund Excess Contributions

Division 293 Tax

Insurance Policy Premiums Paid

Management Fees

Member Expenses

Benefits Paid/Transfers Out Superannuation Surcharge Tax

Internal Transfer Out

Closing balance at 30/06/2022 439,110.55

## **Members Statement**



#### **Trustee's Disclaimer**

This statement has been prepared by the Trustee for the member whose name appears at the top of this statement. Every effort has been made by the Trustee to ensure the accuracy and completeness of this Statement. The Trustee does not accept any liability for any error, omission or misprint. All amounts shown in relation to benefits do not take into account any amounts which may be withheld to satisfy the requirements imposed by the Income Tax Assessment Act 1936.

Signed by all the trustees of the fund	
Fay Story	
Trustee	
Lisa Jane Story	
Trustee	

### **Members Statement**



Lisa Jane Story 2101/3 Northcliffe Terrace SURFERS PARADISE, Queensland, 4217, Australia

Your Details

Date of Birth:

10/04/1967

Age: Tax File Number: 55

Date Joined Fund:

Provided

01/08/2007

Service Period Start Date:

Date Left Fund:

Member Code:

STOLIS00001A

Account Start Date:

01/08/2007

Account Phase:

Accumulation Phase

Account Description:

Your Balance

Accumulation

**Excess Contributions Tax** Refund Excess Contributions

Insurance Policy Premiums Paid

Closing balance at 30/06/2022

Benefits Paid/Transfers Out Superannuation Surcharge Tax

Division 293 Tax

Management Fees Member Expenses

Internal Transfer Out

Nominated Beneficiaries: Nomination Type:

Vested Benefits:

**Total Benefits** 533,815.98

**Preservation Components** 

Preserved

533,815.98

Unrestricted Non Preserved

Restricted Non Preserved

Tax Components

Tax Free 225,114.64 Taxable 308,701.34

Your Detailed Account Summary This Year Last Year Opening balance at 01/07/2021 593,153.67 527,993.51 Increases to Member account during the period **Employer Contributions** Personal Contributions (Concessional) Personal Contributions (Non Concessional) **Government Co-Contributions** Other Contributions Proceeds of Insurance Policies Transfers In **Net Earnings** (55,582.59)67,142.26 Internal Transfer In Decreases to Member account during the period Pensions Paid Contributions Tax Income Tax 3,755.10 1,982.10 No TFN Excess Contributions Tax

533,815.98

593,153.67

N/A

N/A

533,815.98

## **Members Statement**



#### **Trustee's Disclaimer**

This statement has been prepared by the Trustee for the member whose name appears at the top of this statement. Every effort has been made by the Trustee to ensure the accuracy and completeness of this Statement. The Trustee does not accept any liability for any error, omission or misprint. All amounts shown in relation to benefits do not take into account any amounts which may be withheld to satisfy the requirements imposed by the Income Tax Assessment Act 1936.

Signed by all the trustees of the fund	
Fay Story	
Trustee	
Lisa Jane Story	
Trustee	

### Memorandum of Resolutions of

Fay Story and Lisa Jane Story ATF Mambo Superannuation Fund



FINANCIAL STATEMENTS OF SUPERANNUATION FUND:

It was resolved that the financial statements would be prepared as special purpose financial statements as, in the opinion of the trustee(s), the Superannuation Fund is not a reporting entity and therefore is not required to comply with all Australian Accounting Standards.

It was further resolved that the financial statements and notes to the financial statements of the Superannuation Fund in respect of the year ended 30 June 2022 thereon be adopted.

TRUSTEE'S DECLARATION: It was resolved that the trustee's declaration of the Superannuation Fund be

signed.

**ANNUAL RETURN:** Being satisfied that the Fund had complied with the requirements of the

Superannuation Industry (Supervision) Act 1993 (SISA) and Regulations during the year ended 30 June 2022, it was resolved that the annual return be

approved, signed and lodged with the Australian Taxation Office.

TRUST DEED: It was resolved that the advice received from the Fund's legal adviser confirming

that the fund's trust deed is consistent with all relevant superannuation and trust

law.

**INVESTMENT STRATEGY:** The allocation of the Fund's assets and the Fund's investment performance over

the financial year were reviewed and found to be within the acceptable ranges outlined in the investment strategy. After considering the risk, rate of return, diversification and liquidity of the investments and the ability of the Fund to discharge its existing liabilities, it was resolved that the investment strategy continues to reflect the purposes and circumstances of the Fund and its members. Accordingly, no changes in the investment strategy were required.

**INSURANCE COVER:** The trustee(s) reviewed the current life and total and permanent disability

insurance coverage on offer to the members and resolved that the current

insurance arrangements were appropriate for the Fund.

**ALLOCATION OF INCOME:** It was resolved that the income of the Fund would be allocated to the members

based on their average daily balance (an alternative allocation basis may be

percentage of opening balance).

**INVESTMENT ACQUISITIONS:** It was resolved to ratify the investment acquisitions throughout the financial year

ended 30 June 2022.

**INVESTMENT DISPOSALS:** It was resolved to ratify the investment disposals throughout the financial year

ended 30 June 2022.

AUDITORS: It was resolved that

Tony Boys

of

GPO box 3376, Rundle mall, South Australia 5000

act as auditors of the Fund for the next financial year.

TAX AGENTS: It was resolved that

CONNECTUS TAX PTY LTD

act as tax agents of the Fund for the next financial year.

TRUSTEE STATUS: Each of the trustee(s) confirmed that they are qualified to act as trustee(s) of the

### **Memorandum of Resolutions of**

Fay Story and Lisa Jane Story ATF Mambo Superannuation Fund



Fund and that they are not disqualified persons as defined by s 120 of the SISA.

#### **PAYMENT OF BENEFITS:**

The trustee has ensured that any payment of benefits made from the Fund, meets the requirements of the Fund's deed and does not breach the superannuation laws in relation to:

- 1. making payments to members; and,
- 2. breaching the Fund or the member investment strategy.

The trustee has reviewed the payment of the benefit and received advice that the transfer is in accordance with the Deed and the superannuation laws. As such the trustee has resolved to allow the payment of the benefits on behalf of the member.

#### **CONTRIBUTIONS RECEIVED**

It was resolved that the contributions during the year be allocated to members on the basis of the tabled Contribution & Benefit Payment Confirmation. The trustee noted that all members contributing to the Fund had indicated that they met all necessary age based requirements.

It was noted that where any member indicated their intent to claim a tax deduction for contributions made to the Fund during the year on the tabled Contribution & Benefit Payment Confirmation, that the Trustee has taken action to deduct the appropriate level of tax from the contributions claimed.

Where a Contribution & Benefit Payment Confirmation was accepted as a Notice of Intent to Claim a Tax Deduction for the financial year ended 30 June 2022, in accordance with the requirements of s290-170 of ITAA97, the contributions covered by this Contribution & Benefit Payment Confirmation have not been included in an earlier notice.

Where member contributions or employer contributions (except mandated contributions) have been accepted by the Fund during the year, and the member was not under the relevant age (65 before 30 June 2020 and 67 from 01 July 2020) but is under 75, the trustee confirms that they are satisfied that the member has been gainfully employed at least on a part-time basis during the financial year in which the contribution is made. Further, the trustee confirms the member has made a declaration to this effect.

The basic work test for accepting contributions is to work for remuneration for at least 40 hours in a continual 30 day period within the year the contribution was made.

LOSURE:	Signed as a true record –
	Fay Story
	13 February 2023
	Lisa Jane Story
	13 February 2023

## **Statement of Taxable Income**





	2022 \$
Benefits accrued as a result of operations	(214,136.67)
Less	,
Exempt current pension income	56,919.00
Realised Accounting Capital Gains	20,781.17
Accounting Trust Distributions	88,342.75
	166,042.92
Add	
Decrease in MV of investments	246,777.07
SMSF non deductible expenses	14,064.00
Pension Payments	54,000.00
Franking Credits	9,515.21
Foreign Credits	828.49
Net Capital Gains	47,185.00
Taxable Trust Distributions	22,638.52
Distributed Foreign income	10,202.73
	405,211.02
SMSF Annual Return Rounding	2.57
Taxable Income or Loss	25,034.00
Income Tax on Taxable Income or Loss	3,755.10
Less	
Franking Credits	9,515.21
Foreign Credits	313.03
CURRENT TAX OR REFUND	(6,073.14)
Supervisory Levy	259.00
AMOUNT DUE OR REFUNDABLE	(5,814.14)

## **Investment Summary Report**

As at 30 June 2022

Investment	Units	Market Price	Market Value	Average Cost	Accounting Cost	Unrealised Gain/(Loss)	Gain/ (Loss)%	Portfolio Weight%
Cash/Bank Accounts								
Macquarie - CMA		230,636.410000	230,636.41	230,636.41	230,636.41			17.17 %
			230,636.41		230,636.41			17.17 %
Managed Investments (Australian)								
APN0008AU APN AREIT Fund	25,972.57	1.290300	33,512.41	1.47	38,069.69	(4,557.28)	(11.97) %	2.49 %
HOW0098AU Ardea Real Outcome Fund	32,047.86	0.872300	27,955.35	0.94	30,000.00	(2,044.65)	(6.82) %	2.08 %
CSA0038AU Bentham Ws Global Income Fund	45,351.47	1.005600	45,605.44	1.10	50,000.00	(4,394.56)	(8.79) %	3.39 %
FID0008AU Fidelity Aust Equities Fund	3,095.91	32.190900	99,660.13	29.63	91,732.05	7,928.08	8.64 %	7.42 %
FRT0009AU Franklin Global Growth Fund-Cl	51,620.75	1.957200	101,032.13	1.45	75,000.00	26,032.13	34.71 %	7.52 %
HOW0034AU Greencape Broadcap Fund	61,466.59	1.443200	88,708.59	1.63	100,000.00	(11,291.41)	(11.29) %	6.60 %
BNT0101AU Hyperion Small Growth Companies Fund	20,199.74	3.349700	67,663.07	4.24	85,693.92	(18,030.85)	(21.04) %	5.04 %
MAQ0404AU IFP Global Franchise	50,424.36	2.149100	108,366.99	2.01	101,360.84	7,006.15	6.91 %	8.07 %
IML0002AU Investors Mutual Australian Share Fund	19,927.60	2.687300	53,551.43	3.01	60,000.00	(6,448.57)	(10.75) %	3.99 %
LAZ0014AU Lazard Global Listed Infrastructure	20,967.29	1.403300	29,423.40	1.43	30,000.00	(576.60)	(1.92) %	2.19 %
SSB0014AU LeggMsn Bndywn GlbOpp FxdInc T A Cl	28,426.40	1.049330	29,828.67	1.23	35,000.00	(5,171.33)	(14.78) %	2.22 %
MGE0002AU Magellan Infrastructure Fd	39,839.69	1.326400	52,843.37	1.38	55,000.00	(2,156.63)	(3.92) %	3.93 %
BTA0061AU Pendal Wholesale Property Securities	56,335.52	0.506800	28,550.84	0.66	36,973.00	(8,422.16)	(22.78) %	2.12 %
ETL0015AU PIMCO Aust Bond Fd -Ws Class	89,667.42	0.876600	78,602.46	1.00	90,000.00	(11,397.54)	(12.66) %	5.85 %
ETL0018AU PIMCO Global Bond Fd - Ws Class	89,671.43	0.892100	79,995.88	1.00	90,000.00	(10,004.12)	(11.12) %	5.95 %
PLA0002AU Platinum - International Fund	18,523.98	1.801200	33,365.39	1.56	28,967.80	4,397.59	15.18 %	2.48 %
WHT0039AU Plato Australian Shares Income Fund	77,769.60	1.082900	84,216.70	1.32	102,617.29	(18,400.59)	(17.93) %	6.27 %
WHT0015AU Resolution Cap Glbl Prop Sec Fund	42,268.66	1.658600	70,106.80	1.89	80,000.00	(9,893.20)	(12.37) %	5.22 %



## **Investment Summary Report**

As at 30 June 2022

Investment	Units	Market Price	Market Value	Average Cost	Accounting Cost	Unrealised Gain/(Loss)	Gain/ (Loss)%	Portfolio Weight%
		,	1,112,989.05		1,180,414.59	(67,425.54)	(5.71) %	82.83 %
		•	1,343,625.46		1,411,051.00	(67,425.54)	(4.78) %	100.00 %



## **Investment Income Report**

As at 30 June 2022



Investment	Total Income	Franked	Unfranked	Interest/ Other	Franking Credits	Foreign Income	A Foreign Credits * 1	ssessable Income (Excl. Capital Gains) * 2		Other Deductions	Distributed Capital Gains	Non- Assessable Payments
Bank Accounts												
Macquarie - Cash Management Account	142.32			142.32	0.00	0.00	0.00	142.32			0.00	0.00
	142.32			142.32	0.00	0.00	0.00	142.32			0.00	0.00
Managed Investments (Australian)												
APN0008AU APN AREIT Fund	2,167.68	11.77	1.99	773.18	13.20	31.12	2.00	833.26	0.00	0.00	1,789.12	(439.50)
HOW0098AUArdea Real Outcome Fund	2,099.88	0.00	0.00	1,867.63	0.00	232.25	0.00	2,099.88	0.00	0.00	0.00	0.00
CSA0038AU Bentham Ws Global Income Fund	1,487.28	0.57		123.73	0.61	808.41	0.87	934.19		0.00	0.00	554.57
FID0008AU Fidelity Aust Equities Fund	13,668.70	4,539.19	329.97	11.96	2,364.29	38.81	3.64	7,287.86	0.00	0.00	8,748.78	(0.01)
FRT0009AU Franklin Global Growth Fund-Cl	213.28				0.00	0.00	0.00	0.00		0.00	213.28	0.00
HOW0034AUGreencape Broadcap Fund	10,464.33	2,879.59	204.34	9.96	1,743.11	104.14	16.58	4,957.72		0.00	7,266.30	0.00
BNT0101AU Hyperion Small Growth Companies Fund	7,225.95	0.00	0.00	0.00	234.61	0.00	29.31	0.00	0.00	263.92	7,225.96	263.91
MAQ0404AU IFP Global Franchise	15,147.76	0.00	0.00	0.52	0.00	2,545.16	255.25	2,800.93	0.00	0.00	12,602.08	0.00
IML0002AU Investors Mutual Australian Share Fund	6,283.95	1,432.63	275.84	94.24	811.85	160.98	22.28	2,797.82		0.00	4,063.16	257.10
LAZ0014AU Lazard Global Listed Infrastructure	2,289.48	20.80		10.93	15.43	946.99	116.12	1,110.27		0.00	1,310.76	0.00
SSB0014AU LeggMsn Bndywn GlbOpp FxdInc T A Cl	522.25				0.00	0.00	0.00	0.00		0.00	0.00	522.25
MGE0001AU Magellan Global Fund	2,731.73	0.00	0.00	0.00	0.00	149.69	65.37	215.06	0.00	0.00	2,582.04	0.00
MGE0002AU Magellan Infrastructure Fd	2,095.55	5.02	0.01	9.91	2.53	0.81	0.00	18.28	0.00	0.00	0.00	2,079.80
BTA0061AU Pendal Wholesale Property Securities	4,255.59	18.25	33.91	385.04	17.07	11.55	0.25	466.07		0.00	7,010.66	(3,203.82)
ETL0015AU PIMCO Aust Bond Fd -Ws Class	533.92				0.00	0.00	0.00	0.00		0.00	0.00	533.92
ETL0018AU PIMCO Global Bond Fd - Ws Class	456.94	0.00	0.00	0.00	0.00	0.00	0.00	0.00	0.00	0.00	0.00	456.94
PLA0002AU Platinum - International Fund	4,214.93	2.17	0.00	32.95	1.04	3,233.36	91.09	3,345.62	0.00	0.00	961.44	0.00
WHT0039AU Plato Australian Shares Income Fund	10,160.41	9,313.11	373.07	64.78	4,311.43	108.87	6.66	14,177.92		0.00	0.00	300.58

## **Investment Income Report**





							Α	ssessable Income			Distributed	Non-
	Total			Interest/	Franking	Foreign	Foreign	(Excl. Capital		Other Deductions	Capital	Assessable
Investment	Income	Franked	Unfranked	Other	Credits	Income	Credits * 1	Gains) * 2	Credits		Gains	Payments
WHT0015AU Resolution Cap Glbl Prop S Fund	ec 2,323.14	0.08		75.30	0.04	1,830.59	234.06	2,140.07		0.00	410.34	6.83
	88,342.75	18,223.18	1,219.13	3,460.13	9,515.21	10,202.73	843.48	43,184.95	0.00	263.92	54,183.92	1,332.57
_	88,485.07	18,223.18	1,219.13	3,602.45	9,515.21	10,202.73	843.48	43,327.27	0.00	263.92	54,183.92	1,332.57

Total Assessable Income	79,476.80
Net Capital Gain	36,149.53
Assessable Income (Excl. Capital Gains)	43,327.27

<sup>\*
1</sup> Includes foreign credits from foreign capital gains.

<sup>\*2</sup> Assessable Income in the SMSF Annual Return will be different as capital gains and losses from disposals of assets have not been included. For a breakdown of Distributed Capital Gains and Non-Assessable Payments refer to Distributions Reconciliation Report.

## **Realised Capital Gains Report**

For The Period 01 July 2021 - 30 June 2022



nvestment		Accou	inting Treatme	nt					Tax Treatme	ent		
Purchase Contract Date	Disposal Contract Date	Units	Cost	Proceeds	Accounting Profit/(Loss)	Adjusted Cost Base	Reduced Cost Base	Indexed Cost Base	Indexed Gains	Discounted Gains (Gross)	Other Gains	Capita Los
Managed Inve	estments (Austral	ian)										
APN0008A	U - APN AREIT Fu	nd										
		0.00	0.00	0.00	0.00	0.00	0.00	0.00	0.00	1,785.13	3.98	0.0
		0.00	0.00	0.00	0.00	0.00	0.00	0.00	0.00	1,785.13	3.98	0.0
BNT0101AI	U - Hyperion Small	Growth Compa	anies Fund									
		0.00	0.00	0.00	0.00	0.00	0.00	0.00	0.00	7,225.96	0.00	0.0
		0.00	0.00	0.00	0.00	0.00	0.00	0.00	0.00	7,225.96	0.00	0.0
BTA0061Al	U - Pendal Wholes	ale Property Se	curities									
		0.00	0.00	0.00	0.00	0.00	0.00	0.00	0.00	7,010.66	0.00	0.0
		0.00	0.00	0.00	0.00	0.00	0.00	0.00	0.00	7,010.66	0.00	0.0
FID0008AU	J112 - Fidelity Aust	Equities Fund										
		0.00	0.00	0.00	0.00	0.00	0.00	0.00	0.00	8,748.78	0.00	0.0
		0.00	0.00	0.00	0.00	0.00	0.00	0.00	0.00	8,748.78	0.00	0.0
FRT0009Al	U1 - Franklin Globa	al Growth Fund	-CI W									
		0.00	0.00	0.00	0.00	0.00	0.00	0.00	0.00	213.28	0.00	0.0
		0.00	0.00	0.00	0.00	0.00	0.00	0.00	0.00	213.28	0.00	0.0
HOW0034A	AU6 - Greencape B	roadcap Fund										
		0.00	0.00	0.00	0.00	0.00	0.00	0.00	0.00	7,266.30	0.00	0.0
		0.00	0.00	0.00	0.00	0.00	0.00	0.00	0.00	7,266.30	0.00	0.0
IML0002AL	J4 - Investors Mutu	al Australian SI	nare Fund									
		0.00	0.00	0.00	0.00	0.00	0.00	0.00	0.00	4,063.16	0.00	0.0

## **Realised Capital Gains Report**

For The Period 01 July 2021 - 30 June 2022



vestment			counting Treatme	ent		Tax Treatment								
rchase ontract Date	Disposal Contract Date	Units	Cost	Proceeds	Accounting Profit/(Loss)	Adjusted Cost Base	Reduced Cost Base	Indexed Cost Base	Indexed Gains	Discounted Gains (Gross)	Other Gains	Capit Los		
anaged Inve	estments (Austr	alian)												
		0.00	0.00	0.00	0.00	0.00	0.00	0.00	0.00	4,063.16	0.00	0.0		
LAZ0014AU	J12 - Lazard Glo	bal Listed Infra	astructure											
		0.00	0.00	0.00	0.00	0.00	0.00	0.00	0.00	1,233.96	76.80	0.0		
		0.00	0.00	0.00	0.00	0.00	0.00	0.00	0.00	1,233.96	76.80	0.0		
MAQ0404A	.U - IFP Global F	ranchise												
		0.00	0.00	0.00	0.00	0.00	0.00	0.00	0.00	12,602.08	0.00	0.0		
		0.00	0.00	0.00	0.00	0.00	0.00	0.00	0.00	12,602.08	0.00	0.0		
MGE0001A	ιU - Magellan Glo	bal Fund												
12/10/2021	07/03/2022	11,088.52	30,000.00	27,518.39	(2,481.61)	30,000.00	30,000.00	0.00	0.00	0.00	0.00	(2,481.6		
13/10/2020	07/03/2022	7,384.43	20,000.00	18,325.95	(1,674.05)	19,609.29	19,609.29	0.00	0.00	0.00	0.00	(1,283.3		
05/09/2014	07/03/2022	11,701.38	20,000.00	29,039.32	9,039.32	21,960.42	21,960.42	0.00	0.00	7,078.90	0.00	0.0		
13/03/2014	07/03/2022	23,389.08	40,000.00	58,044.67	18,044.67	43,918.55	43,918.55	0.00	0.00	14,126.12	0.00	0.0		
		0.00	0.00	0.00	0.00	0.00	0.00	0.00	0.00	2,582.04	0.00	0.0		
		53,563.42	110,000.00	132,928.33	22,928.33	115,488.26	115,488.26	0.00	0.00	23,787.06	0.00	(3,764.9		
PLA0002AU	J115 - Platinum -	International	Fund											
		0.00	0.00	0.00	0.00	0.00	0.00	0.00	0.00	961.43	0.00	0.0		
		0.00	0.00	0.00	0.00	0.00	0.00	0.00	0.00	961.43	0.00	0.0		
PLA0004AU	J - Platinum - As	ia Fund												
10/07/2015	08/10/2021	6,501.11	20,000.00	16,380.85	(3,619.15)	20,000.00	19,947.78	0.00	0.00	0.00	0.00	(3,566.9		
01/07/2010	08/10/2021	17,550.79	40,000.00	44,222.72	4,222.72	40,000.00	40,000.00	0.00	0.00	4,222.72	0.00	0.0		

## **Realised Capital Gains Report**

For The Period 01 July 2021 - 30 June 2022



Investment		Acc	counting Treatme	ent					Tax Treatme	ent		
Purchase Contract Date	Disposal Contract Date	Units	Cost	Proceeds	Accounting Profit/(Loss)	Adjusted Cost Base	Reduced Cost Base	Indexed Cost Base	Indexed Gains	Discounted Gains (Gross)	Other Gains	Capita Los
Managed Inve	estments (Austr	alian)										
		24,051.90	60,000.00	60,603.57	603.57	60,000.00	59,947.78	0.00	0.00	4,222.72	0.00	(3,566.94
RFA0819A	U - Pendal Wsale	e Smaller Com	panies Fund									
05/09/2014	08/10/2021	25,143.69	62,376.48	59,625.75	(2,750.73)	61,127.90	61,127.90	0.00	0.00	0.00	0.00	(1,502.15
		25,143.69	62,376.48	59,625.75	(2,750.73)	61,127.90	61,127.90	0.00	0.00	0.00	0.00	(1,502.15
WHT0015A	U25 - Resolution	n Cap Glbl Pro	p Sec Fund									
		0.00	0.00	0.00	0.00	0.00	0.00	0.00	0.00	410.34	0.00	0.0
		0.00	0.00	0.00	0.00	0.00	0.00	0.00	0.00	410.34	0.00	0.0
		102,759.01	232,376.48	253,157.65	20,781.17	236,616.16	236,563.94	0.00	0.00	79,530.86	80.78	(8,834.04
		102,759.01	232,376.48	253,157.65	20,781.17	236,616.16	236,563.94	0.00	0.00	79,530.86	80.78	(8,834.04

# Self-managed superannuation fund annual return 2022

To complete this annual return

■ Print clearly, using a BLACK pen only.

	ome tax return 2022 (NAT 71287).	■ Use BLOCK LETTERS and print one character per box.
0	The Self-managed superannuation fund annual return instructions 2022 (NAT 71606) (the instructions) can assist you to complete this annual return.	■ Place X in ALL applicable boxes.
•	The SMSF annual return cannot be used to notify us of a change in fund membership. You must update fund details via ABR.gov.au or complete the Change of details for superannuation entities form (NAT 3036).	Postal address for annual returns:  Australian Taxation Office GPO Box 9845 [insert the name and postcode of your capital city]  For example;  Australian Taxation Office GPO Box 9845 SYDNEY NSW 2001
Se	ection A: Fund information	To assist processing, write the fund's TFN at
1	Tax file number (TFN) Provided	the top of pages 3, 5, 7, 9 and 11.
	The ATO is authorised by law to request your TFN. You are the chance of delay or error in processing your annual returns.	e not obliged to quote your TFN but not quoting it could increase irn. See the Privacy note in the Declaration.
2	Name of self-managed superannuation fund (SMSF	7)
Ma	ambo Superannuation Fund	
3	Australian business number (ABN) (if applicable) 875	99423058
4	Current postal address	
Ро	Box 5535	
Sub	urb/town	State/territory Postcode
Go	old Coast Mail Centre	QLD 9726
5	Annual return status Is this an amendment to the SMSF's 2022 return?	A No X Yes
	Is this the first required return for a newly registered SMSF?	<b>B</b> No X Yes

Who should complete this annual return?

Only self-managed superannuation funds (SMSFs) can complete

6 SM	ISE auditor
<b>6 SN</b> Auditor's	SF auditor name
Title: M	r Mrs X Miss Ms Other
Family nar	ne
Boys	
First given	name Other given names
Tony	
	uditor Number Auditor's phone number
100014	0410712708
Postal a	ddress
GPO b	ох 3376
L Suburb/to	wn State/territory Postcode
Rundle	mall SA 5000
	Day Month Year
Date aud	dit was completed A /
Was Par	t A of the audit report qualified?
vvao i ai	Tes
Was Par	t B of the audit report qualified? C No X Yes
If Part B	of the audit report was qualified,
have the	reported issues been rectified?  D No  Yes
	ctronic funds transfer (EFT)
We	need your self-managed super fund's financial institution details to pay any super payments and tax refunds owing to you.
Α	Fund's financial institution account details
	This account is used for super contributions and rollovers. Do not provide a tax agent account here.
	Fund BSB number 861202850 Fund account number 961202850
	Fund account name
	CashatBank/BankOverd
	Oddini Barikovora
	Lucaded Blog and the control and a second to the second to
	I would like my tax refunds made to this account. X Go to C.
В	Financial institution account details for tax refunds
_	This account is used for tax refunds. You can provide a tax agent account here.
	BSB number Account number
	Account name
	Account name
С	Electronic service address alias
	Provide the electronic service address alias (ESA) issued by your SMSF messaging provider.
	(For example, SMSFdataESAAlias). See instructions for more information.
	BGLSF360

Tax File Number Provided

				Tax	File Number	Provided		
8	Status of SMSF	Australian superannuation fund	A No	Yes X	Fund bene	fit structure	BA	Code
		fund trust deed allow acceptance of rnment's Super Co-contribution and Low Income Super Amounts?	C No	Yes X				
9	Was the fund wou	nd up during the income year?	•					
	No X Yes ) If y	ves, provide the date on hich the fund was wound up //	Month /	Year	Have all tax lo and p obligations be	payment	Ye	s
10	Exempt current pe	ension income						
	Did the fund pay retire	ement phase superannuation income	stream benefi	ts to one or	more members	in the incom	e year?	
		xemption for current pension income, current pension income at Label A.	you must pay	at least the	e minimum bene	fit payment u	nder the	law.
	No Go to Section	on B: Income.						
	Yes X Exempt curr	rent pension income amount A\$	56	5,919				
	Which meth	od did you use to calculate your exer	npt current pe	ension incon	ne?			
		Segregated assets method <b>B</b>						
	U	Insegregated assets method CX	) Was an actu	arial certifica	ate obtained?	D Yes X		
	Did the fund have any	other income that was assessable?						
	E Yes X Go to Se	ection B: Income.						
	No Choosin Go to Se	g 'No' means that you do not have a ection C: Deductions and non-deduct	ny assessable tible expenses	income, inc s. (Do <b>not</b> co	cluding no-TFN omplete Section	quoted contr B: Income.)	ibutions.	
		d to claim any tax offsets, you can list						

Tax File Number	Provided
	i Toviaca

## Section B: Income

Do not complete this section if all superant the retirement phase for the entire year, ther notional gain. If you are entitled to claim any	e was <b>no</b> other incom	e that was assessable,	and you have not realised a deferred
11 Income  Did you have a capital gains tax  (CGT) event during the year?	No Yes X	\$10,000 or you elected 2017 and the deferred r	r total capital gain is greater than to use the transitional CGT relief in notional gain has been realised, Capital gains tax (CGT) schedule 2022.
Have you applied an exemption or rollover?	No X Yes	Code	
	Net capital gain	A \$	47,185
Gross rent and other leasi	ng and hiring income	В\$	
	Gross interest	<b>c</b> \$	142
Forestry	managed investment scheme income	<b>X</b> \$	
Gross foreign income			Loss
<b>D1</b> \$ 11,031	Net foreign income	D \$	11,031
Australian franking credits from a No	ew Zealand company	<b>E</b> \$	Number
	Transfers from foreign funds	F \$	
G	ross payments where  ABN not quoted	н \$	
Calculation of assessable contributions Assessable employer contributions	Gross distribution	1\$	Loss
R1 \$	from partnerships *Unfranked dividend	J \$	
plus Assessable personal contributions	amount *Franked dividend		
R2 \$	amount	K \$	
plus **No-TFN-quoted contributions  R3 \$ 0	*Dividend franking credit	L \$	Code
(an amount must be included even if it is zero)	*Gross trust distributions	М \$	32,153 P
less Transfer of liability to life insurance company or PST  R6 \$	Assessable contributions (R1 plus R2 plus R3 less R6)	R \$	
Calculation of non-arm's length income *Net non-arm's length private company dividends U1 \$	*Other income	<b>s</b> \$	Code
plus *Net non-arm's length trust distributions U2 \$	*Assessable income due to changed tax status of fund	<b>T</b> \$	
plus *Net other non-arm's length income  U3 \$	Net non-arm's length income (subject to 45% tax rate) (U1 plus U2 plus U3)	U \$	
*This is a mandatory label.	GROSS INCOME (Sum of labels <b>A</b> to <b>U</b> )	<b>w</b> \$	90,511 Loss
entered at this laber,	rrent pension income	<b>Y</b> \$	56,919
	SSESSABLE ME (W less Y) V \$		33,592 Loss

Tax File Number Provided
--------------------------

## Section C: Deductions and non-deductible expenses

#### 12 Deductions and non-deductible expenses

	DEDUCTIONS	NON-DEDUCTIBLE EXPENS	SES
Interest expenses within Australia	I \$	A2 \$	
Interest expenses overseas <b>B1</b>	\$	B2 \$	
Capital works expenditure	\$	D2 \$	
Decline in value of depreciating assets	\$	E2 \$	
surance premiums – members F1	\$	F2 \$	
SMSF auditor fee H1	183	3 <b>H2</b> \$	311
nvestment expenses	6,700	D 12 \$ 11	,353
Management and ninistration expenses <b>J1</b>	1,675	5 <b>J2</b> \$ 2	,400
Forestry managed investment scheme expense U1	I \$	U2 \$	
Other amounts <b>L1</b>	\$	L2 \$	
Tax losses deducted M1	I \$	7	

#This is a mandatory label.

N \$ 8,558

(Total A1 to M1)

#TAXABLE INCOME OR LOSS

25,034

(TOTAL ASSESSABLE INCOME /ess
TOTAL DEDUCTIONS)

(Total <b>A2</b> to <b>L2</b> )							
TOTA	L SMSF EXPENSES						
<b>z</b> \$		22,622					
	(N plus Y)						

14,064

<b>.</b>		: _1	_		
7r(	ov	ıa	e	п	

### Section D: Income tax calculation statement

#### #Important:

Section B label **R3**, Section C label **O** and Section D labels **A,T1**, **J**, **T5** and **I** are mandatory. If you leave these labels blank, you will have specified a zero amount.

3 Ca	lculation statement				
		#Taxable income	<b>A</b> \$		25,034
	refer to the anaged superannuation	# <del></del>		(an amount must be included even if it is zer	·o)
fund ar	nnual return instructions	#Tax on taxable income	T1 \$		3,755.10
	on how to complete the lation statement.	#Tax on		(an amount must be included even if it is zer	ro)
Calculo	dion statement.	no-TFN-quoted	J \$		0.00
		contributions		(an amount must be included even if it is zer	0)
		Gross tax	В\$		3,755.10
		G., 666 142.	σ	(T1 plus J)	0,700.10
	Foreign income tax offset				
C1\$		313.03			
	Rebates and tax offsets		Non-re	efundable non-carry forward tax offs	ets
C2\$			<b>C</b> \$		313.03
				(C1 plus C2)	
			SUBT	OTAL 1	
			T2 \$		3,442.07
				( <b>B</b> less <b>C</b> – cannot be less than zero)	
	Early stage venture capital	limited			
1	partnership tax offset				
<b>D1</b> \$		0.00			
	Early stage venture capital tax offset carried forward fi		Non r	ofundable corn, forward toy offects	
<b>D2</b> \$	tax onset carried forward in		D \$	efundable carry forward tax offsets	0.00
- 1	Early ataga investor tay off	0.00	Ψ	( <b>D1</b> plus <b>D2</b> plus <b>D3</b> plus <b>D4</b> )	0.00
<b>D3</b> \$	Early stage investor tax offs			(DI place DI place De place DI)	
- 1	Early ataga investor tay off	0.00			
	Early stage investor tax offs carried forward from previous		SUBT	OTAL 2	
<b>D</b> 4\$		0.00	T3 \$		3,442.07
				(T2 less D – cannot be less than zero)	
	Complying fund's franking of	credits tax offset			
E1\$		9,515.21			
	No-TFN tax offset				
<b>E2</b> \$					
	National rental affordability so	cheme tax offset			
<b>E3</b> \$					
	Exploration credit tax offset			dable tax offsets	
<b>E4</b> \$		0.00	E\$		9,515.21
				(E1 plus E2 plus E3 plus E4)	
		#TAX PAYABLE	TE ¢		0.00
		"IAA PATABLE	199	(T3 less E – cannot be less than zero)	0.00
			Section	on 102AAM interest charge	
			G \$		
			uφ	I	

Tax File Number	Provided				

If total loss is greater than \$100,000, complete and attach a Losses schedule 2022.	Net capital losses carried forward to later income years  V \$
Section E: <b>Losses</b> 4 Losses	Tax losses carried forward to later income years
This is a mandatory label.	
while a negative amount is ref	fundable to you. (T5 plus G less H less I less K plus L less M plus N)
AMOUNT DUE OR RI A positive amount at <b>S</b> is	s what you owe, -5,814.14
	N \$
	Supervisory levy adjustment for new funds
	M \$
	L \$ 259.00 Supervisory levy adjustment for wound up funds
	Supervisory levy
	K\$
	PAYG instalments raised
(Remainder of refund	dable tax offsets)  (unused amount from label <b>E</b> –  an amount must be included even if it is zero)
	ffset refunds lable tay offsets 6,073.14
	(H1 plus H2 plus H3 plus H5 plus H6 plus H8)
H8\$	0.00 <b>H</b> \$
Credit for foreign resident capital gawithholding amounts	ins Eligible credits
H6\$	
H5\$  Credit for interest on no-TFN tax off.	
payments from closely held trusts	
H3\$  Credit for TFN amounts withheld fro	om
Credit for tax withheld – where ABN or TFN not quoted (non-individual)	<u>'</u>
H2\$	
Credit for tax withheld – foreign residual withholding (excluding capital gains)	
H1\$	

Section F: <b>Member inform</b>	ation	
MEMBER 1		
Title: Mr Mrs Miss Ms X Other		
Family name		
Story	Othor give	on names
First given name Lisa Jane	Other give	ritiaries
		Day Month Year
Member's TFN See the Privacy note in the Declaration.  Provided		Date of birth Provided
Contributions OPENING ACCOUNT BALA	ANCE \$	593,153.67
Refer to instructions for completing these labels	s	Proceeds from primary residence disposal
Employer contributions	_ "	Day Month Year
A \$	Н	11 Receipt date / / / /
ABN of principal employer		Assessable foreign superannuation fund amount
A1	I	1\$
Personal contributions <b>B</b> \$		Non-assessable foreign superannuation fund amount
CGT small business retirement exemption	•	Transfer from reserve: assessable amount
C \$	K	X \$
CGT small business 15-year exemption amo		Transfer from reserve: non-assessable amount
D \$	L	. \$
Personal injury election		Contributions from non-complying funds
E \$	_	and previously non-complying funds
Spouse and child contributions	Т	\$
F \$		Any other contributions (including Super Co-contributions
Other third party contributions		(including Super Co-contributions and Low Income Super Amounts)
<b>G</b> \$	M	l \$[
TOTAL CONTRIBUT	TIONS N	1.6
TOTAL CONTRIBUT	IIONS N	(Sum of labels <b>A</b> to <b>M</b> )
		Allo acted aggrees or leader
Other transactions	0	
	O	
Accumulation phase account balance	D	Inward rollovers and transfers  S
<b>S1</b> \$ 533,815.98	F	
Retirement phase account balance  - Non CDBIS	Q	Outward rollovers and transfers
S2 \$ 0.00		Lump Sum payments Code
Retirement phase account balance	R1	\$
- CDBIS		Income stream payments Code
<b>S3</b> \$ 0.00	R2	
	ANCE C	
0 TRIS Count CLOSING ACCOUNT BAL	ANCE 5	5 \$ 533,815.98
		( <b>S1</b> plus <b>S2</b> plus <b>S3</b> )
Accumulation phase	value X1	\$
Retirement phase	value <b>Y</b> 2	
		- Ψ
Outstanding limited red	course <b>Y</b>	<b>'</b> \$

Tax File Number Provided

Section G: Supplementary	y member	informat	ion	
MEMBER 7				Code
Fitle: Mr X Mrs Miss Ms Other			Account status	0
Story				
First given name	Other given name	es		
Fay				
Member's TFN See the Privacy note in the Declaration.  Date of Day	birth Month	Year	If deceased, date of c	death Year
Provided	Provided	Total	05 / 01 /	2018
Contributions OPENING ACCOUNT E	BALANCE \$		1,030,364.04	
Refer to instructions for completing these labels	s. <b>H \$</b>		orimary residence disposal	
Employer contributions	— пъ		Day Month Year	
A \$	H1	Receipt date		
ABN of principal employer  A1			gn superannuation fund amou	nt
Personal contributions	I \$			
B \$			foreign superannuation fund	amount
CGT small business retirement exemption	J\$			
C \$	K \$		serve: assessable amount	
CGT small business 15-year exemption amo				<b>n</b> t
D \$	L\$		serve. Horr-assessable arriodri	L
Personal injury election	•	Contributions fro	om non-complying funds	
E \$	Т\$		on-complying funds	
Spouse and child contributions  F \$	ıφ		hutiana (in aludina Cunas	
Other third party contributions		Co-contributions	butions (including Super s and Low Income Super Amo	ounts)
G \$	М \$			
TOTAL CONTRI	BUTIONS N \$		bels A to M)	
		Allocated earnin	gs or losses	Loss
Other transactions	<b>o</b> \$	6	94,725.84	
A source dation whose account halones		Inward rollovers	and transfers	_
Accumulation phase account balance  \$1 \$ 0.00	Р\$			
· •		Outward rollover	rs and transfers	
Retirement phase account balance  - Non CDBIS	Q \$			
<b>S2</b> \$ 881,638.20		Lump Sum payr	nents	Code
Retirement phase account balance	R1 \$			
- CDBIS		Income stream p	payments	Code
<b>S3</b> \$ 0.00	R2 \$		54,000.00	М
0 TRIS Count CLOSING ACCOUNT I	BALANCE <b>S</b> \$		881,638.20	
			<b>S2</b> plus <b>S3</b> )	
Accumulation pl	hase value <b>X1</b> \$			
Retirement pl	hase value <b>X2</b> \$			
Outstanding limited	d recourse 🔻 🕏			
borrowing arrangeme	in amount +			

Tax File Number Provided

					Tax File Number	Provided	
5	Section H: <b>Assets and liab</b> ASSETS	ilities					
5a	Australian managed investments	Listed trusts	A	\$			
		Unlisted trusts	В	\$			
		Insurance policy	C	\$			
	Other	managed investments		. 1		1,112,989	
5b	Australian direct investments	Cash and term deposits	E	\$		230,636	
	Limited recourse borrowing arrangements  Australian residential real property	Debt securities	F	\$			
	J1\$	Loans	G	\$			
	Australian non-residential real property	Listed shares	н	\$			
	J2 \$						
	Overseas real property	Unlisted shares	ı	\$			_
	J3 \$	Limited recourse orrowing arrangements	J	\$			
	Australian shares b						
	Overseas shares	Non-residential real property	K	\$			
	J5 \$	Residential real property	L	\$			
	Other	Collectables and personal use assets	RЛ	¢			
	J6 \$	·					
	Property count  J7	Other assets	0	\$		71,828	
5с	Other investments	Crypto-Currency	N	\$			
5d	Overseas direct investments	Overseas shares	P	\$			
	Overseas non-	residential real property	Q	\$			
	Overseas	residential real property	R	\$			
	Overseas	managed investments	S	\$			
		Other overseas assets	T	\$			
	TOTAL AUSTRALIAN AND (Sum of labels		U	\$		1,415,453	
5e	In-house assets  Did the fund have a loan to, lease to or investment in, related parties (known as in-house assets) at the end of the income year?	No X Yes ☐		\$			

				T. FU. M		
				Tax File Number	Provided	
15f	Limited recourse borrowing arrangements  If the fund had an LRBA were the LRBA					
	borrowings from a licensed financial institution?	A No	Yes			
	Did the members or related parties of the fund use personal guarantees or other security for the LRBA?	<b>B</b> No	Yes			
16	LIABILITIES	-				
	Borrowings for limited recourse					
	borrowing arrangements					
	V1 \$					
	Permissible temporary borrowings					
	V2 \$					
	Other borrowings					
	V3 \$	Bori	rowings <b>V</b>	\$		
	Total member clos (total of all <b>CLOSING ACCOUNT BALANCE</b> s fro			\$	1,415,453	
		Reserve ad	counts X	\$		
		Other li	iabilities <b>Y</b>	\$		
		TOTAL LIA	BILITIES Z	\$	1,415,453	
	alian I. Tarradian addinanai					
	Ction I: <b>Taxation of financia</b> Taxation of financial arrangements (TOF	_	jements	5		
	·	Total TOFA	gains <b>H</b> \$[			
		Total TOFA lo	sses I\$			
Se	ction J: <b>Other information</b>					
Fam	illy trust election status					
	If the trust or fund has made, or is making, a fam specified of the election (for example)				A	
	If revoking or varying a family trust and complete and attach the F				з 🗌	
Inte	rposed entity election status  If the trust or fund has an existing election, vor fund is making one or more elect	ions this year,	write the earlie	est income year being		
	specified and complete an Interposed en	•				
				orint <b>R</b> , and complete n or revocation 2022.		

Tax Fi	e Number	Provided
Section K: <b>Declarations</b>		
Penalties may be imposed for false or misleading information in addition to penal	ties relating to	any tax shortfalls.
Important Before making this declaration check to ensure that all income has been disclosed and the annual return, all attached schedules and any additional documents are true and correct in every detail. If you leave labels blank, you will have specified a zero amount or the label was not applicable to you. If you are in doubt about any aspect of the annual return, place all the facts before the ATO.  Privacy		
The ATO is authorised by the <i>Taxation Administration Act 1953</i> to request the provision of tax file n identify the entity in our records. It is not an offence not to provide the TFN. However if you do not form may be delayed.	provide the TF	N, the processing of this
Taxation law authorises the ATO to collect information and disclose it to other government agencie go to ato.gov.au/privacy	s. For informa	tion about your privacy
TRUSTEE'S OR DIRECTOR'S DECLARATION:  I declare that, the current trustees and directors have authorised this annual return and it is decreased. I have received a copy of the audit report and are aware of any matters raised therein return, including any attached schedules and additional documentation is true and correct.  Authorised trustee's, director's or public officer's signature		
Da	ate/	′
Preferred trustee or director contact details:		
Title: Mr Mrs X Miss Ms Other		
Family name		
Story		
First given name Other given names		
Fay		
Phone number 0249843333 Email address		
Non-individual trustee name (if applicable)		
ABN of non-individual trustee		
Time taken to prepare and complete this annual return	Hrs	
The Commissioner of Taxation, as Registrar of the Australian Business Register, may use the provide on this annual return to maintain the integrity of the register. For further information, re		
<b>TAX AGENT'S DECLARATION:</b> I declare that the <i>Self-managed superannuation fund annual return 2022</i> has been prepared in provided by the trustees, that the trustees have given me a declaration stating that the information correct, and that the trustees have authorised me to lodge this annual return.		
Tax agent's signature		
Da	Day	Month Year /
Tax agent's contact details	···· [] /	/
Title: Mr Mrs Miss Ms X Other		
Family name		
Felicity		
First given name Other given names		

Tax agent's practice

1300229178

CONNECTUS TAX PTY LTD Tax agent's phone number

White

Tax agent number 26071945

Reference number

MAMBOSU31600

### Capital gains tax (CGT) schedule

2022

■ Use BLOCK LETTERS  S M / T #   Do not use correction	nis form lack or dark blue pen only. Sand print one character in each If I fluid or covering stickers. ctions with your full signature (no	income tax returnus.  superannuation to available on our instructions on h	<ul> <li>Use in conjunction with company, trust, fund income tax return or the self-managed superannuation fund annual return.</li> <li>Refer to the Guide to capital gains tax 2022 available on our website at ato.gov.au for instructions on how to complete this schedule.</li> </ul>					
Tax file number (TFN	N) Provided							
	by law to request your TFN. You on't it could increase the chance of							
Australian business	number (ABN) 875994230	58						
Taxpayer's name								
Mambo Superannua	ition Fund							
Shares in companies listed on an Australian securities exchange Other shares	A \$ B \$		Capital loss					
Units in unit trusts listed on an Australian securities exchange	C \$	M\$	8,834					
Other units	D \$	N \$						
Real estate situated in Australia		<b>O</b> \$						
Other real estate		P\$						
Amount of capital gains from a trust (including a managed fund)	G \$	79,611						
Collectables	н\$	Q \$						
Other CGT assets and any other CGT events		R \$						
Amount of capital gain previously deferred under transitional CGT relief for superannuation funds	S \$	the to	the amounts at labels <b>K</b> to <b>R</b> and write otal in item <b>2</b> label <b>A – Total current year al losses</b> .					
Total current year capital gains	J \$	79,611						

			Ta	ax File Number	Provided
2	Capital losses				
	Total current year capital losses	A	\$		8,834
	Total current year capital losses applied	В	\$		8,834
	Total prior year net capital losses applied	С	\$		
	Total capital losses transferred in applied (only for transfers involving a foreign bank branch or permanent establishment of a foreign financial entity)	D	\$		
	Total capital losses applied	E	\$		8,834
		Ad	dd a	amounts at <b>B</b> , <b>C</b> an	ud <b>D</b> .
3	Unapplied net capital losses carried forward				
	Net capital losses from collectables carried forward to later income years	A	\$		
	Other net capital losses carried forward to later income years	В	\$		
		to	lab		and transfer the total losses carried forward on your tax return.
4	CGT discount				
	Total CGT discount applied	A	\$		23,592
 5	CGT concessions for small business				
	Small business active asset reduction	A	\$		
	Small business retirement exemption	В	\$		
	Small business rollover	С	\$		
	Total small business concessions applied	D	\$		
6	Net capital gain				
	Net capital gain	A	\$		47,185
		1J	l les	ss 2E less 4A less 5	5D (cannot be less than

zero). Transfer the amount at **A** to label **A** – **Net capital gain** on your tax return.

	Tax File Number Provided
7	Earnout arrangements
	Are you a party to an earnout arrangement? A Yes, as a buyer Yes, as a seller No (Print X in the appropriate box.)
	If you are a party to more than one earnout arrangement, copy and attach a separate sheet to this schedule providing the details requested here for each additional earnout arrangement.
	How many years does the earnout arrangement run for? <b>B</b>
	What year of that arrangement are you in? C
	If you are the seller, what is the total estimated capital proceeds from the earnout arrangement?
	Amount of any capital gain or loss you made under your non-qualifying arrangement in the income year.
	Request for amendment
	If you received or provided a financial benefit under a look-through earnout right created in an earlier income year and you wish to seek an amendment to that earlier income year, complete the following:
	Income year earnout right created <b>F</b>
	Amended net capital gain or capital losses carried forward <b>G</b> \$
8	Other CGT information required (if applicable)
	Small business 15 year exemption – exempt capital gains A\$
	Capital gains disregarded by a foreign resident <b>B</b> \$
	Capital gains disregarded as a result of a scrip for scrip rollover C\$
	Capital gains disregarded as a result of an inter-company asset rollover D\$
	Capital gains disregarded by a demerging entity <b>E</b> \$

Tax File Number	Provided
-----------------	----------

### Taxpayer's declaration

If the schedule is not lodged with the income tax return you are required to sign and date the schedule.

#### Important

Before making this declaration check to ensure that all the information required has been provided on this form and any attachments to this form, and that the information provided is true and correct in every detail. If you are in doubt about any aspect of the tax return, place all the facts before the ATO. The income tax law imposes heavy penalties for false or misleading statements.

#### **Privacy**

Taxation law authorises the ATO to collect information and disclose it to other government agencies. This includes personal information of the person authorised to sign the declaration. For information about your privacy go to ato.gov.au/privacy

The manufacture and person additionable to digit the designation of the manufacture asset ye	an pilitary go to allerge man pilitary
I declare that the information on this form is true and correct.	
Signature	
	Date
	Day Month Year
Contact name	
Fay Story	
Daytime contact number (include area code)	
0249843333	

# 2022

#### Losses schedule

Companies and trusts that do not join consolidated groups should complete and attach this schedule to their 2022 tax return. Superannuation funds should complete and attach this schedule to their 2022 tax return.

Print neatly in BLOCK LETTERS with a black or blue ballpoint pen only. Print one letter or number in each box. Do not use correction fluid or tape.

Place $\overline{X}$ in all applicable boxes.
Refer to Losses schedule instructions 2022, available on our website ato.gov.au for instructions on how to complete this schedule.
Tax file number (TFN)
Provided
Name of entity
Mambo Superannuation Fund

Australian business number

87599423058

#### Part A - Losses carried forward to the 2022-23 income year - excludes film losses

1 Tax losses carried forward to later income years

В	
С	
D	
E	
F	
G	
U	
	B C D E F G

 $Transfer \ the \ amount \ at \ \textbf{U} \ to \ the \ \textbf{Tax losses carried forward to later income years} \ label \ on \ your \ tax \ return.$ 

2 Net capital losses carried forward to later income years

Year of loss		
2021–22	Н	
2020–21	1	
2019–20	J	
2018–19	K	
2017–18	L	
2016–17 and earlier income years	M	
Total	V	

Transfer the amount at V to the Net capital losses carried forward to later income years label on your tax return.

Tax File Number Provided

1 22	omplete item <b>3</b> of <b>Part B</b> if a loss is being atis ied in relation to that loss.	carried forward to later income ye	ears	and the business continuity test has to be
D	o not complete items 1 or 2 of Part B if, in			
a	gainst a net capital gain or, in the case of c	ompanies, losses have not been	tran	sferred in or out.
4	Whether continuity of majority	Year of loss		
١	ownership test passed		^	Yes No
	Note: If the entity has deducted, applied,	2021–22	^	
	transferred in or transferred out (as applicable)	2020–21	В	Yes No
	in the 2021–22 income year a loss incurred in any of the listed years, print <b>X</b> in the <b>Yes</b> or <b>No</b>	2019–20	_	Yes No
	box to indicate whether the entity has satis ied the continuity of majority ownership test in	2013-20	J	
	respect of that loss.	2018–19	D	Yes No No
		2017–18	Ε	Yes No
		2016–17 and earlier	_	🗆 🗆
		income years	۲	Yes No
2	Amount of losses deducted/applied f business continuity test is satisfied -		orit	y ownership test is not passed but the
		Tax losses	G	
		Net capital losses		
		Net Capital losses	н	
3	Losses carried forward for which the applied in later years – excludes film loss		be	satisfied before they can be deducted/
		Tax losses	ı	
		Net capital losses	أر	
		Net Capital 1055e5	١	
4	Do current year loss provisions apply Is the company required to calculate its tax the year under Subdivision 165-B or its net ca for the year under Subdivision 165-CB of the 1997 (ITAA 1997)?	able income or tax loss for upital gain or net capital loss	K	Yes No
P	art C – Unrealised losses - o	ompany only		
P	art C - Unrealised losses - c  Note: These questions relate to the operation of			
P		f Subdivision 165-CC of ITAA 1997. the company	L	Yes No
P	Note: These questions relate to the operation of the distribution	f Subdivision 165-CC of ITAA 1997. the company apital Territory on	L	Yes No
P	Note: These questions relate to the operation of Has a changeover time occurred in relation to after 1.00pm by legal time in the Australian Ca 11 November 1999?	f Subdivision 165-CC of ITAA 1997.  I the company apital Territory on Solete M, N or O.  Sfy the maximum	L	Yes No
P	Note: These questions relate to the operation of Has a changeover time occurred in relation to after 1.00pm by legal time in the Australian Ca 11 November 1999?  If you printed <b>X</b> in the <b>No</b> box at <b>L</b> , do not company satisfies the changeover time did the company satisfies.	f Subdivision 165-CC of ITAA 1997.  the company apital Territory on sity the maximum TAA 1997?  Impany determined	L M N	

		x File Number	Provided		
Part D – Life insurance companies					
Complying superannuation class tax losses carried forward to later income years	P				
Complying superannuation net capital losses carried forward to later income years	Q				
Part E – Controlled foreign company losses					
Current year CFC losses	M				
CFC losses deducted	N				
CFC losses carried forward	0				
Part F – Tax losses reconciliation statement					
Balance of tax losses brought forward from the prior income year	A				
ADD Uplift of tax losses of designated infrastructure project entities	В				
SUBTRACT Net forgiven amount of debt	С				
ADD Tax loss incurred (if any) during current year	D				
ADD Tax loss amount from conversion of excess franking offsets	E				
SUBTRACT Net exempt income	F				
SUBTRACT Tax losses forgone	G				
SUBTRACT Tax losses deducted	н				
SUBTRACT Tax losses transferred out under Subdivision 170-A (only for transfers involving a foreign bank branch or a PE of a foreign financial entity)	ı				
Total tax losses carried forward to later income years	J				
Transfer the amount at .I to the Tax losses carried for	rwar	d to later income ve	ears label on your tax return		

Tax File Number	Provided

If the schedule is not lodged with the income tax return you are required to sign and date the schedule.

#### Important

Before making this declaration check to ensure that all the information required has been provided on this form and any attachments to this form, and that the information provided is true and correct in every detail. If you are in doubt about any aspect of the tax return, place all the facts before the ATO. The income tax law imposes heavy penalties for false or misleading statements.

#### Privacy

Taxation law authorises the ATO to collect information and disclose it to other government agencies. This includes personal information of the person authorised to sign the declaration. For information about your privacy go to **ato.gov.au/privacy** 

#### Taxpayer's declaration

I declare that the information on this form is true and correct.

Signature					
		Data	Day	Month /	Year
Contact person	Dayti	Date me contact	number	/ L / L (include area	code)
Fay Story	1 <u> </u>	9843333		-	

# **General Ledger - Audit View**



Transaction Date	Transaction Source	Processed Date	Last Modified By	Transaction Type	Description	Units	Amount \$	Balance \$
istributions Re	eceived (23800)							
APN AREIT F	und (APN0008AU)							
10/08/2021	Bank Data Service	13/02/2023	michelle@pamilyaacco untants.com.au	Bank Statement	APNFM LTD CLRACC AREIT02387 Distrib 50		(180.64)	(180.64)
10/09/2021	Bank Data Service	13/02/2023	michelle@pamilyaacco untants.com.au	Bank Statement	APNFM LTD CLRACC AREIT02387 Distrib 50 [System Matched Income Data]		(180.64)	(361.28)
11/10/2021	Bank Data Service	13/02/2023	michelle@pamilyaacco untants.com.au	Bank Statement	APNFM LTD CLRACC AREIT02387 Distrib 50		(180.64)	(541.92)
10/11/2021	Bank Data Service	13/02/2023	michelle@pamilyaacco untants.com.au	Bank Statement	APNFM LTD CLRACC AREIT02387 Distrib 50 [System Matched Income Data]		(180.64)	(722.56)
10/12/2021	Bank Data Service	13/02/2023	michelle@pamilyaacco untants.com.au	Bank Statement	APNFM LTD CLRACC AREIT02387 Distrib 50		(180.64)	(903.20)
10/01/2022	Bank Data Service	13/02/2023	michelle@pamilyaacco untants.com.au	Bank Statement	APNFM LTD CLRACC AREIT02387 Distrib 50		(180.64)	(1,083.84)
10/02/2022	Bank Data Service	13/02/2023	michelle@pamilyaacco untants.com.au	Bank Statement	APNFM LTD CLRACC AREIT02387 Distrib 50		(180.64)	(1,264.48)
10/03/2022	Bank Data Service	13/02/2023	michelle@pamilyaacco untants.com.au	Bank Statement	APNFM LTD CLRACC AREIT02387 Distrib 50 [System Matched Income Data]		(180.64)	(1,445.12)
11/04/2022	Bank Data Service	13/02/2023	michelle@pamilyaacco untants.com.au	Bank Statement	APNFM LTD CLRACC AREIT02387 Distrib 50 [System Matched Income Data]		(180.64)	(1,625.76)
10/05/2022	Bank Data Service	13/02/2023	michelle@pamilyaacco untants.com.au	Bank Statement	APNFM LTD CLRACC AREIT02387 Distrib 50 [System Matched Income Data]		(180.64)	(1,806.40)
10/06/2022	Bank Data Service	13/02/2023	michelle@pamilyaacco untants.com.au	Bank Statement	APNFM LTD CLRACC AREIT02387 Distrib 50		(180.64)	(1,987.04)
30/06/2022	michelle@pamilyaacco untants.com.au	13/02/2023	michelle@pamilyaacco untants.com.au	General Journal	APN0008AU Year End Accrual		(180.64)	(2,167.68)
30/06/2022	michelle@pamilyaacco untants.com.au	13/02/2023		General Journal	APN0008AU - APN AREIT Fund - Generate Tax Data - 30/06/2022		0.00	(2,167.68)
							(2,167.68)	(2,167.68)
Hyperion Sma	II Growth Companies Fun	<u>d (BNT0101AL</u>	<u>)</u> )					
30/06/2022	michelle@pamilyaacco untants.com.au	13/02/2023	michelle@pamilyaacco untants.com.au	General Journal	BNT0101AU Year End Accrual		(7,225.95)	(7,225.95)
30/06/2022	michelle@pamilyaacco untants.com.au	13/02/2023		General Journal	BNT0101AU - Hyperion Small Growth Companies Fund - Generate Tax Data - 30/06/2022		0.00	(7,225.95)
							(7,225.95)	(7,225.95)
Pendal Wholes	sale Property Securities (E	BTA0061AU)						

# **General Ledger - Audit View**



Transaction Date	Transaction Source	Processed Date	Last Modified By	Transaction Type	Description	Units	Amount \$	Balance \$
07/10/2021	Bank Data Service	13/02/2023	michelle@pamilyaacco untants.com.au	Bank Statement	PENDAL PENDAL0002567396 50		(112.66)	(112.66)
07/01/2022	Bank Data Service	13/02/2023	michelle@pamilyaacco untants.com.au	Bank Statement	PENDAL PENDAL0002657416 50		(281.67)	(394.33)
06/04/2022	Bank Data Service	13/02/2023	michelle@pamilyaacco untants.com.au	Bank Statement	PENDAL PENDAL0002919496 50		(276.04)	(670.37)
30/06/2022	michelle@pamilyaacco untants.com.au	13/02/2023	michelle@pamilyaacco untants.com.au	General Journal	BTA0061AU Year End Accrual		(3,585.22)	(4,255.59)
30/06/2022	michelle@pamilyaacco untants.com.au	13/02/2023		General Journal	BTA0061AU - Pendal Wholesale Property Securities - Custom Tax Data - 30/06/2022		0.00	(4,255.59)
							(4,255.59)	(4,255.59)
Bentham Ws 0	Global Income Fund (CSA	<u>0038AU)</u>						
10/08/2021	Bank Data Service	13/02/2023	michelle@pamilyaacco untants.com.au	Bank Statement	FPSL DISTRIBUTIO FPL DI 400259793 50		(119.02)	(119.02)
08/09/2021	Bank Data Service	13/02/2023	michelle@pamilyaacco untants.com.au	Bank Statement	FPSL DISTRIBUTIO FPL DI 400259793 50		(118.44)	(237.46)
13/10/2021	Bank Data Service	13/02/2023	michelle@pamilyaacco untants.com.au	Bank Statement	FPSL DISTRIBUTIO FPL DI 400259793 50		(118.57)	(356.03)
08/11/2021	Bank Data Service	13/02/2023	michelle@pamilyaacco untants.com.au	Bank Statement	FPSL DISTRIBUTIO FPL DI 400259793 50		(118.88)	(474.91)
08/12/2021	Bank Data Service	13/02/2023	michelle@pamilyaacco untants.com.au	Bank Statement	FPSL DISTRIBUTIO FPL DI 400259793 50		(118.75)	(593.66)
11/01/2022	Bank Data Service	13/02/2023	michelle@pamilyaacco untants.com.au	Bank Statement	FPSL DISTRIBUTIO FPL DI 400259793 50		(118.22)	(711.88)
08/02/2022	Bank Data Service	13/02/2023	michelle@pamilyaacco untants.com.au	Bank Statement	FPSL DISTRIBUTIO FPL DI 400259793 50		(118.74)	(830.62)
08/03/2022	Bank Data Service	13/02/2023	michelle@pamilyaacco untants.com.au	Bank Statement	FPSL DISTRIBUTIO FPL DI 400259793 50		(119.24)	(949.86)
12/04/2022	Bank Data Service	13/02/2023	michelle@pamilyaacco untants.com.au	Bank Statement	FPSL DISTRIBUTIO FPL DI 400259793 50		(119.02)	(1,068.88)
09/05/2022	Bank Data Service	13/02/2023	michelle@pamilyaacco untants.com.au	Bank Statement	FPSL DISTRIBUTIO FPL DI 400259793 50		(119.77)	(1,188.65)
08/06/2022	Bank Data Service	13/02/2023	michelle@pamilyaacco untants.com.au	Bank Statement	FPSL DISTRIBUTIO FPL DI 400259793 50		(119.12)	(1,307.77)
30/06/2022	michelle@pamilyaacco untants.com.au	13/02/2023	michelle@pamilyaacco untants.com.au	General Journal	CSA0038AU Year End Accrual		(179.51)	(1,487.28)
30/06/2022	michelle@pamilyaacco untants.com.au	13/02/2023		General Journal	CSA0038AU - Bentham Ws Global Income Fund - Custom Tax Data - 30/06/2022		0.00	(1,487.28)
							(1,487.28)	(1,487.28)

# **General Ledger - Audit View**

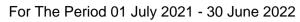


Transaction Date	Transaction Source	Processed Date	Last Modified By	Transaction Type	Description	Units	Amount \$	Balance
PIMCO Aust	Bond Fd -Ws Class (ETL0	015AU1 <u>)</u>						
05/10/2021	Bank Data Service	13/02/2023	michelle@pamilyaacco untants.com.au	Bank Statement	PIMCO Funds 800111403 DVND 56		(241.11)	(241.11)
30/06/2022	michelle@pamilyaacco untants.com.au	13/02/2023	michelle@pamilyaacco untants.com.au	General Journal	ETL0015AU1 Year End Accrual		(292.81)	(533.92)
30/06/2022	michelle@pamilyaacco untants.com.au	13/02/2023		General Journal	ETL0015AU1 - PIMCO Aust Bond Fd -Ws Class - Custom Tax Data - 30/06/2022		0.00	(533.92)
							(533.92)	(533.92)
PIMCO Globa	al Bond Fd - Ws Class (ET	<u>L0018AU1)</u>						
05/10/2021	Bank Data Service	13/02/2023	michelle@pamilyaacco untants.com.au	Bank Statement	PIMCO Funds 800111403 DVND 56		(172.39)	(172.39)
06/01/2022	Bank Data Service	13/02/2023	michelle@pamilyaacco untants.com.au	Bank Statement	PIMCO Funds 800111403 DVND 56		(44.56)	(216.95)
30/06/2022	michelle@pamilyaacco untants.com.au	13/02/2023	michelle@pamilyaacco untants.com.au	General Journal	ETL0018AU1 Year End Accrual		(239.99)	(456.94)
30/06/2022	michelle@pamilyaacco untants.com.au	13/02/2023		General Journal	ETL0018AU1 - PIMCO Global Bond Fd - Ws Class - Generate Tax Data - 30/06/2022		0.00	(456.94)
Fidelity Aust I	Equities Fund (FID0008AU  Bank Data Service	112 <u>)</u> 13/02/2023	michelle@pamilyaacco	Bank Statement	FIL RESPONSIBLE FIL0004598292 50		(456.94) (67.61)	(456.94) (67.61)
11/10/2021	Dank Data Octolec	13/02/2023	untants.com.au	Dank Glatement	TIE NEOF CHOIDEE FIEUUU4030202 30		(07.01)	(07.01)
11/01/2022	Bank Data Service	13/02/2023	michelle@pamilyaacco untants.com.au	Bank Statement	FIL RESPONSIBLE FIL0004779303 50 [System Matched Income Data]		(1,704.06)	(1,771.67)
08/04/2022	Bank Data Service	13/02/2023	michelle@pamilyaacco untants.com.au	Bank Statement	FIL RESPONSIBLE FIL0004876708 50 [System Matched Income Data]		(1,491.16)	(3,262.83)
30/06/2022	michelle@pamilyaacco untants.com.au	13/02/2023	michelle@pamilyaacco untants.com.au	General Journal	FID0008AU112 Year End Accrual		(10,405.87)	(13,668.70)
30/06/2022	michelle@pamilyaacco untants.com.au	13/02/2023		General Journal	FID0008AU112 - Fidelity Aust Equities Fund - Generate Tax Data - 30/06/2022		0.00	(13,668.70)
							(13,668.70)	(13,668.70)
							(13,000.70)	, ,
Franklin Glob	al Growth Fund-Cl W (FR]	<u>[0009AU1]</u>					(13,000.70)	,
<u>Franklin Glob</u> 30/06/2022	nal Growth Fund-Cl W (FR1 michelle@pamilyaacco untants.com.au	,	michelle@pamilyaacco untants.com.au	General Journal	FRT0009AU1 Year End Accrual		(213.28)	(213.28)
	michelle@pamilyaacco	13/02/2023		General Journal General Journal	FRT0009AU1 Year End Accrual  FRT0009AU1 - Franklin Global Growth Fund-Cl W - Custom Tax Data - 30/06/2022		,	

# **General Ledger - Audit View**



Transaction Date	Transaction Source	Processed Date	Last Modified By	Transaction Type	Description	Units	Amount \$	Balance \$
Greencape Br	padcap Fund (HOW0034A	<u>AU6)</u>						
13/10/2021	Bank Data Service	13/02/2023	michelle@pamilyaacco untants.com.au	Bank Statement	FPL DISTRIBUTION FPL DI 400319746 50		(1,003.55)	(1,003.55)
13/01/2022	Bank Data Service	13/02/2023	michelle@pamilyaacco untants.com.au	Bank Statement	FPL DISTRIBUTION FPL DI 400319746 50		(492.81)	(1,496.36)
12/04/2022	Bank Data Service	13/02/2023	michelle@pamilyaacco untants.com.au	Bank Statement	FPL DISTRIBUTION FPL DI 400319746 50		(396.26)	(1,892.62)
30/06/2022	michelle@pamilyaacco untants.com.au	13/02/2023	michelle@pamilyaacco untants.com.au	General Journal	HOW0034AU6 Year End Accrual		(8,571.71)	(10,464.33)
30/06/2022	michelle@pamilyaacco untants.com.au	13/02/2023		General Journal	HOW0034AU6 - Greencape Broadcap Fund - Custom Tax Data - 30/06/2022		0.00	(10,464.33)
							(10,464.33)	(10,464.33)
Ardea Real Ou	tcome Fund (HOW0098A	<u>(U31)</u>						
12/01/2022	Bank Data Service	13/02/2023	michelle@pamilyaacco untants.com.au	Bank Statement	FPL DISTRIBUTION FPL DI 400347390 50		(145.79)	(145.79)
12/04/2022	Bank Data Service	13/02/2023	michelle@pamilyaacco untants.com.au	Bank Statement	FPL DISTRIBUTION FPL DI 400347390 50		(144.36)	(290.15)
30/06/2022	michelle@pamilyaacco untants.com.au	13/02/2023	michelle@pamilyaacco untants.com.au	General Journal	HOW0098AU31 Year End Accrual		(1,809.73)	(2,099.88)
30/06/2022	michelle@pamilyaacco untants.com.au	13/02/2023		General Journal	HOW0098AU31 - Ardea Real Outcome Fund - Generate Tax Data - 30/06/2022		0.00	(2,099.88)
							(2,099.88)	(2,099.88)
Investors Mutu	ıal Australian Share Fund	(IML0002AU4)						
07/01/2022	Bank Data Service	13/02/2023	michelle@pamilyaacco untants.com.au	Bank Statement	INVESTORS MUTUAL Distribution IML00 50		(1,195.66)	(1,195.66)
30/06/2022	michelle@pamilyaacco untants.com.au	13/02/2023	michelle@pamilyaacco untants.com.au	General Journal	IML0002AU4 Year End Accrual		(5,088.29)	(6,283.95)
30/06/2022	michelle@pamilyaacco untants.com.au	13/02/2023		General Journal	IML0002AU4 - Investors Mutual Australian Share Fund - Custom Tax Data - 30/06/2022		0.00	(6,283.95)
							(6,283.95)	(6,283.95)
Lazard Global	Listed Infrastructure (LAZ	<u>(0014AU12)</u>						
06/10/2021	Bank Data Service	13/02/2023	michelle@pamilyaacco untants.com.au	Bank Statement	LAZARD DD025 DDMAMBOSF-00 50		(503.49)	(503.49)
10/01/2022	Bank Data Service	13/02/2023	michelle@pamilyaacco untants.com.au	Bank Statement	LAZARD DD025 DDMAMBOSF-00 50		(74.25)	(577.74)
07/04/2022	Bank Data Service	13/02/2023	michelle@pamilyaacco untants.com.au	Bank Statement	LAZARD DD025 DDMAMBOSF-00 50		(89.89)	(667.63)





Transaction Date	Transaction Source	Processed Date	Last Modified By	Transaction Type	Description	Units /	Amount \$	Balance \$
30/06/2022	michelle@pamilyaacco untants.com.au	13/02/2023	michelle@pamilyaacco untants.com.au	General Journal	LAZ0014AU12 Year End Accrual	(	1,621.85)	(2,289.48)
30/06/2022	michelle@pamilyaacco untants.com.au	13/02/2023		General Journal	LAZ0014AU12 - Lazard Global Listed Infrastructure - Custom Tax Data - 30/06/2022		0.00	(2,289.48)
						(2	2,289.48)	(2,289.48)
IFP Global Fra	anchise (MAQ0404AU)							
30/06/2022	michelle@pamilyaacco untants.com.au	13/02/2023	michelle@pamilyaacco untants.com.au	General Journal	MAQ0404AU Year End Accrual	(19	5,147.76)	(15,147.76)
30/06/2022	michelle@pamilyaacco untants.com.au	13/02/2023		General Journal	MAQ0404AU - IFP Global Franchise - Generate Tax Data - 30/06/2022		0.00	(15,147.76)
Manalla a Olal	hal Ford (MOF0004 AU)					(1	5,147.76)	(15,147.76)
•	bal Fund (MGE0001AU)							
19/01/2022	Bank Data Service	13/02/2023	michelle@pamilyaacco untants.com.au	Bank Statement	MAGELLAN MAGELLAN0002666729 50	(2	2,731.73)	(2,731.73)
30/06/2022	michelle@pamilyaacco untants.com.au	13/02/2023		General Journal	MGE0001AU - Magellan Global Fund - Generate Tax Data - 30/06/2022		0.00	(2,731.73)
Magallan Infra	astructure Fd (MGE0002A	1110)				(2	2,731.73)	(2,731.73)
•	·	,				,		(( 0.00 -0)
19/01/2022	Bank Data Service	13/02/2023	michelle@pamilyaacco untants.com.au		MAGELLAN MAGELLAN0002649306 50	(*	1,059.72)	(1,059.72)
30/06/2022	michelle@pamilyaacco untants.com.au	13/02/2023	michelle@pamilyaacco untants.com.au	General Journal	MGE0002AU10 Year End Accrual	(1	1,035.83)	(2,095.55)
30/06/2022	michelle@pamilyaacco untants.com.au	13/02/2023		General Journal	MGE0002AU10 - Magellan Infrastructure Fd - Generate Tax Data - 30/06/2022		0.00	(2,095.55)
						(2	2,095.55)	(2,095.55)
Platinum - Inte	ernational Fund (PLA0002	<u>AU115)</u>						
30/06/2022	michelle@pamilyaacco untants.com.au	13/02/2023	michelle@pamilyaacco untants.com.au	General Journal	PLA0002AU115 Year End Accrual	(4	4,214.93)	(4,214.93)
30/06/2022	michelle@pamilyaacco untants.com.au	13/02/2023		General Journal	PLA0002AU115 - Platinum - International Fund - Generate Tax Data - 30/06/2022		0.00	(4,214.93)
						(4	4,214.93)	(4,214.93)
LeggMsn Bnd	lywn GlbOpp FxdInc T A C	CI (SSB0014AU)	1					
10/01/2022	Bank Data Service	13/02/2023	michelle@pamilyaacco untants.com.au	Bank Statement	LEGG 10029643/DISTRIB DVND 56		(522.25)	(522.25)

# **General Ledger - Audit View**

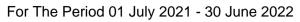


Transaction Date	Transaction Source	Processed Date	Last Modified By	Transaction Type	Description	Units	Amount \$	Balance \$
30/06/2022	michelle@pamilyaacco untants.com.au	13/02/2023		General Journal	SSB0014AU - LeggMsn Bndywn GlbOpp FxdInc T A CI - Custom Tax Data - 30/06/2022		0.00	(522.25)
							(522.25)	(522.25)
Resolution Ca	p Glbl Prop Sec Fund (Wh	HT0015AU25)						
15/10/2021	Bank Data Service	13/02/2023	michelle@pamilyaacco untants.com.au	Bank Statement	PINNACLE FUND SE Distribution WHT00 50 [System Matched Income Data]		(255.07)	(255.07)
17/01/2022	Bank Data Service	13/02/2023	michelle@pamilyaacco untants.com.au	Bank Statement	PINNACLE FUND SE Distribution WHT00 50		(230.06)	(485.13)
14/04/2022	Bank Data Service	13/02/2023	michelle@pamilyaacco untants.com.au	Bank Statement	RESCAP RED/DIST REF: 2359248 50		(198.41)	(683.54)
30/06/2022	michelle@pamilyaacco untants.com.au	13/02/2023	michelle@pamilyaacco untants.com.au	General Journal	WHT0015AU25 Year End Accrual		(1,639.60)	(2,323.14)
30/06/2022	michelle@pamilyaacco untants.com.au	13/02/2023		General Journal	WHT0015AU25 - Resolution Cap Glbl Prop Sec Fund - Custom Tax Data - 30/06/2022		0.00	(2,323.14)
							(2,323.14)	(2,323.14)
Plato Australia	in Shares Income Fund (V	<u>VHT0039AU)</u>						
07/10/2021	Bank Data Service	13/02/2023	michelle@pamilyaacco untants.com.au	Bank Statement	PINNACLE FUND SE Distribution WHT00 50 [System Matched Income Data]		(2,248.67)	(2,248.67)
11/01/2022	Bank Data Service	13/02/2023	michelle@pamilyaacco untants.com.au	Bank Statement	PINNACLE FUND SE Distribution WHT00 50		(1,765.37)	(4,014.04)
08/04/2022	Bank Data Service	13/02/2023	michelle@pamilyaacco untants.com.au	Bank Statement	PINNACLE FUND SE Distribution WHT00 50		(3,165.22)	(7,179.26)
30/06/2022	michelle@pamilyaacco untants.com.au	13/02/2023	michelle@pamilyaacco untants.com.au	General Journal	WHT0039AU Year End Accrual		(2,981.15)	(10,160.41)
30/06/2022	michelle@pamilyaacco untants.com.au	13/02/2023		General Journal	WHT0039AU - Plato Australian Shares Income Fund - Custom Tax Data - 30/06/2022		0.00	(10,160.41)
							(10,160.41)	(10,160.41)
hanges in Mar	ket Values of Investmen	ts (24700)						
Changes in Ma	arket Values of Investmen	ts (24700)						
08/10/2021	Bank Data Service	13/02/2023	michelle@pamilyaacco untants.com.au	Bank Statement	PLATINUM INVEST PLAT62759PAF CWDL 50 (PLA0004AU)		(603.57)	(603.57)
08/10/2021	SYSTEM	13/02/2023		System Journal	Unrealised Gain writeback as at 08/10/2021 (PLA0004AU)		5,476.49	4,872.92
08/10/2021	Bank Data Service	13/02/2023	michelle@pamilyaacco untants.com.au	Bank Statement	pendal pendal000002574763 50 (RFA0819AU)		2,750.73	7,623.65

# **General Ledger - Audit View**



Transaction Date	Transaction Source	Processed Date	Last Modified By	Transaction Type	Description	Units	Amount \$	Balance \$
08/10/2021	SYSTEM	13/02/2023		System Journal	Unrealised Gain writeback as at 08/10/2021 (RFA0819AU)		(3,572.93)	4,050.72
31/01/2022	j.catacutan@connectus accountants.com.au	09/11/2022	j.catacutan@connectu saccountants.com.au	System Journal	Revaluation - 27/01/2022 @ \$2.221000 (Exit) - 18,523.980000 Units on hand (PLA0002AU)		(1,217.03)	2,833.69
31/01/2022	j.catacutan@connectus accountants.com.au	09/11/2022	j.catacutan@connectu saccountants.com.au	System Journal	Revaluation - 27/01/2022 @ \$2.279900 (Exit) - 41,914.660000 Units on hand (FRT0009AU)		5,935.12	8,768.81
31/01/2022	j.catacutan@connectus accountants.com.au	09/11/2022	j.catacutan@connectu saccountants.com.au	System Journal	Revaluation - 27/01/2022 @ \$2.572500 (Exit) - 24,051.900000 Units on hand (PLA0004AU)		3,602.98	12,371.79
31/01/2022	j.catacutan@connectus accountants.com.au	09/11/2022	j.catacutan@connectu saccountants.com.au	System Journal	Revaluation - 27/01/2022 @ \$1.326900 (Exit) - 39,839.693900 Units on hand (MGE0002AU)		(1,322.68)	11,049.11
31/01/2022	j.catacutan@connectus accountants.com.au	09/11/2022	j.catacutan@connectu saccountants.com.au	System Journal	Revaluation - 27/01/2022 @ \$0.659800 (Exit) - 56,335.520000 Units on hand (BTA0061AU)		5,712.42	16,761.53
31/01/2022	j.catacutan@connectus accountants.com.au	09/11/2022	j.catacutan@connectu saccountants.com.au	System Journal	Revaluation - 27/01/2022 @ \$1.149620 (Exit) - 28,426.396000 Units on hand (SSB0014AU)		2,331.54	19,093.07
31/01/2022	j.catacutan@connectus accountants.com.au	09/11/2022	j.catacutan@connectu saccountants.com.au	System Journal	Revaluation - 27/01/2022 @ \$0.960300 (Exit) - 89,667.419800 Units on hand (ETL0015AU)		3,057.66	22,150.73
31/01/2022	j.catacutan@connectus accountants.com.au	09/11/2022	j.catacutan@connectu saccountants.com.au	System Journal	Revaluation - 27/01/2022 @ \$1.704300 (Exit) - 61,466.592900 Units on hand (HOW0034AU)		5,292.28	27,443.01
31/01/2022	j.catacutan@connectus accountants.com.au	09/11/2022	j.catacutan@connectu saccountants.com.au	System Journal	Revaluation - 27/01/2022 @ \$1.498000 (Exit) - 25,972.570000 Units on hand (APN0008AU)		966.18	28,409.19
31/01/2022	j.catacutan@connectus accountants.com.au	09/11/2022	j.catacutan@connectu saccountants.com.au	System Journal	Revaluation - 27/01/2022 @ \$2.849200 (Exit) - 19,927.596400 Units on hand (IML0002AU)		1,869.21	30,278.40



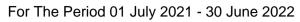


Transaction Date	Transaction Source Processed Date	Last Modified By	Transaction Type	Description	Units	Amount \$	Balance \$
31/01/2022	j.catacutan@connectus 09/11/2022 accountants.com.au	j.catacutan@connectu saccountants.com.au	System Journal	Revaluation - 27/01/2022 @ \$0.981200 (Exit) - 89,671.431400 Units on hand (ETL0018AU)		1,542.35	31,820.75
31/01/2022	j.catacutan@connectus 09/11/2022 accountants.com.au	j.catacutan@connectu saccountants.com.au	System Journal	Revaluation - 27/01/2022 @ \$1.911100 (Exit) - 31,886.060500 Units on hand (WHT0015AU)		(1,731.41)	30,089.34
31/01/2022	j.catacutan@connectus 09/11/2022 accountants.com.au	j.catacutan@connectu saccountants.com.au	System Journal	Revaluation - 25/01/2022 @ \$5.024100 (Exit) - 18,473.936200 Units on hand (BNT0101AU)		7,474.56	37,563.90
31/01/2022	j.catacutan@connectus 09/11/2022 accountants.com.au	j.catacutan@connectu saccountants.com.au	System Journal	Revaluation - 25/01/2022 @ \$1.054000 (Exit) - 45,351.473900 Units on hand (CSA0038AU)		(190.47)	37,373.43
31/01/2022	j.catacutan@connectus 09/11/2022 accountants.com.au	j.catacutan@connectu saccountants.com.au	System Journal	Revaluation - 27/01/2022 @ \$2.623900 (Exit) - 50,424.360000 Units on hand (MAQ0404AU)		(9,343.64)	28,029.79
31/01/2022	j.catacutan@connectus 09/11/2022 accountants.com.au	j.catacutan@connectu saccountants.com.au	System Journal	Revaluation - 27/01/2022 @ \$2.639200 (Exit) - 42,474.891700 Units on hand (MGE0001AU)		2,055.79	30,085.58
31/01/2022	j.catacutan@connectus 09/11/2022 accountants.com.au	j.catacutan@connectu saccountants.com.au	System Journal	Revaluation - 27/01/2022 @ \$1.182300 (Exit) - 58,170.982400 Units on hand (WHT0039AU)		7,678.57	37,764.15
31/01/2022	j.catacutan@connectus 09/11/2022 accountants.com.au	j.catacutan@connectu saccountants.com.au	System Journal	Revaluation - 27/01/2022 @ \$1.390400 (Exit) - 20,967.291000 Units on hand (LAZ0014AU)		(926.75)	36,837.40
31/01/2022	j.catacutan@connectus 09/11/2022 accountants.com.au	j.catacutan@connectu saccountants.com.au	System Journal	Revaluation - 27/01/2022 @ \$2.229500 (Exit) - 25,143.690000 Units on hand (RFA0819AU)		2,745.69	39,583.09
31/01/2022	j.catacutan@connectus 09/11/2022 accountants.com.au	j.catacutan@connectu saccountants.com.au	System Journal	Revaluation - 27/01/2022 @ \$37.764000 (Exit) - 3,095.910000 Units on hand (FID0008AU)		3,924.06	43,507.15
28/02/2022	j.catacutan@connect 09/11/2022	j.catacutan@connect	System Journal	Revaluation - 24/02/2022 @ \$2.134000 (Exit) - 18,523.980000 Units on hand		1,611.59	45,118.74

# **General Ledger - Audit View**

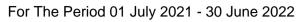


Transaction Date	Transaction Source	Processed Date	Last Modified By	Transaction Type	Description	Units	Amount \$	Balance \$
	usaccountants.com.au		usaccountants.com.au		(PLA0002AU)			
28/02/2022	j.catacutan@connectus accountants.com.au	3 09/11/2022	j.catacutan@connectu saccountants.com.au	System Journal	Revaluation - 24/02/2022 @ \$2.287200 (Exit) - 41,914.660000 Units on hand (FRT0009AU)		(305.98)	44,812.76
28/02/2022	j.catacutan@connectus accountants.com.au	3 09/11/2022	j.catacutan@connectu saccountants.com.au	System Journal	Revaluation - 24/02/2022 @ \$2.489400 (Exit) - 24,051.900000 Units on hand (PLA0004AU)		1,998.71	46,811.47
28/02/2022	j.catacutan@connectus accountants.com.au	3 09/11/2022	j.catacutan@connectu saccountants.com.au	System Journal	Revaluation - 24/02/2022 @ \$1.289300 (Exit) - 39,839.693900 Units on hand (MGE0002AU)		1,497.97	48,309.44
28/02/2022	j.catacutan@connectus accountants.com.au	3 09/11/2022	j.catacutan@connectu saccountants.com.au	System Journal	Revaluation - 24/02/2022 @ \$0.671400 (Exit) - 56,335.520000 Units on hand (BTA0061AU)		(653.49)	47,655.95
28/02/2022	j.catacutan@connectus accountants.com.au	3 09/11/2022	j.catacutan@connectu saccountants.com.au	System Journal	Revaluation - 24/02/2022 @ \$1.130290 (Exit) - 28,426.396000 Units on hand (SSB0014AU)		549.48	48,205.43
28/02/2022	j.catacutan@connectus accountants.com.au	3 09/11/2022	j.catacutan@connectu saccountants.com.au	System Journal	Revaluation - 24/02/2022 @ \$0.952700 (Exit) - 89,667.419800 Units on hand (ETL0015AU)		681.47	48,886.90
28/02/2022	j.catacutan@connectus accountants.com.au	3 09/11/2022	j.catacutan@connectu saccountants.com.au	System Journal	Revaluation - 24/02/2022 @ \$1.724400 (Exit) - 61,466.592900 Units on hand (HOW0034AU)		(1,235.48)	47,651.42
28/02/2022	j.catacutan@connectus accountants.com.au	s 09/11/2022	j.catacutan@connectu saccountants.com.au	System Journal	Revaluation - 24/02/2022 @ \$1.539000 (Exit) - 25,972.570000 Units on hand (APN0008AU)		(1,064.88)	46,586.54
28/02/2022	j.catacutan@connectus accountants.com.au	3 09/11/2022	j.catacutan@connectu saccountants.com.au	System Journal	Revaluation - 24/02/2022 @ \$2.978900 (Exit) - 19,927.596400 Units on hand (IML0002AU)		(2,584.61)	44,001.93
28/02/2022	j.catacutan@connectus accountants.com.au	3 09/11/2022	j.catacutan@connectu saccountants.com.au	System Journal	Revaluation - 24/02/2022 @ \$0.961100 (Exit) - 89,671.431400 Units on hand (ETL0018AU)		1,802.40	45,804.33



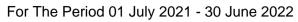


Transaction Date	Transaction Source Processed Date	Last Modified By Tr	ransaction Type	Description	Units	Amount \$	Balance \$
28/02/2022	j.catacutan@connectus 09/11/2022 accountants.com.au	j.catacutan@connectu Sy saccountants.com.au	ystem Journal	Revaluation - 24/02/2022 @ \$1.888100 (Exit) - 31,886.060500 Units on hand (WHT0015AU)		733.38	46,537.71
28/02/2022	j.catacutan@connectus 09/11/2022 accountants.com.au	j.catacutan@connectu Sy saccountants.com.au	ystem Journal	Revaluation - 24/02/2022 @ \$4.495000 (Exit) - 18,473.936200 Units on hand (BNT0101AU)		9,774.56	56,312.27
28/02/2022	j.catacutan@connectus 09/11/2022 accountants.com.au	j.catacutan@connectu Sy saccountants.com.au	ystem Journal	Revaluation - 23/02/2022 @ \$1.057400 (Exit) - 45,351.473900 Units on hand (CSA0038AU)		(154.20)	56,158.07
28/02/2022	j.catacutan@connectus 09/11/2022 accountants.com.au	j.catacutan@connectu Sy saccountants.com.au	ystem Journal	Revaluation - 24/02/2022 @ \$2.629800 (Exit) - 50,424.360000 Units on hand (MAQ0404AU)		(297.50)	55,860.57
28/02/2022	j.catacutan@connectus 09/11/2022 accountants.com.au	j.catacutan@connectu Sy saccountants.com.au	ystem Journal	Revaluation - 24/02/2022 @ \$2.562400 (Exit) - 42,474.891700 Units on hand (MGE0001AU)		3,262.07	59,122.64
28/02/2022	j.catacutan@connectus 09/11/2022 accountants.com.au	j.catacutan@connectu Sy saccountants.com.au	ystem Journal	Revaluation - 24/02/2022 @ \$1.235000 (Exit) - 58,170.982400 Units on hand (WHT0039AU)		(3,065.61)	56,057.03
28/02/2022	j.catacutan@connectus 09/11/2022 accountants.com.au	j.catacutan@connectu Sy saccountants.com.au	ystem Journal	Revaluation - 24/02/2022 @ \$1.340600 (Exit) - 20,967.291000 Units on hand (LAZ0014AU)		1,044.17	57,101.20
28/02/2022	j.catacutan@connectus 09/11/2022 accountants.com.au	j.catacutan@connectu Sy saccountants.com.au	ystem Journal	Revaluation - 24/02/2022 @ \$2.240200 (Exit) - 25,143.690000 Units on hand (RFA0819AU)		(269.03)	56,832.17
28/02/2022	j.catacutan@connectus 09/11/2022 accountants.com.au	j.catacutan@connectu Sy saccountants.com.au	ystem Journal	Revaluation - 24/02/2022 @ \$38.350200 (Exit) - 3,095.910000 Units on hand (FID0008AU)		(1,814.82)	55,017.35
07/03/2022	Bank Data Service 13/02/2023	michelle@pamilyaacco Ba untants.com.au	ank Statement	MAGELLAN MAGELLAN0002890376 50 (Auto reprocessed due to distribution entered / deleted on 30/06/2022) (MGE0001AU)		(22,928.33)	32,089.02
07/03/2022	SYSTEM 13/02/2023	Sy	ystem Journal	Unrealised Gain writeback as at 07/03/2022 (MGE0001AU)		28,837.66	60,926.68
31/03/2022	j. 09/11/2022	j. Sy	ystem Journal	Revaluation - 29/03/2022 @ \$1.974000		2,963.83	63,890.51






Transaction Date	Transaction Source Processed Date	Last Modified By	Transaction Type	Description	Units	Amount \$	Balance \$
	catacutan@connectusa ccountants.com.au	catacutan@connectus accountants.com.au		(Exit) - 18,523.980000 Units on hand (PLA0002AU)			
31/03/2022	j.catacutan@connectus 09/11/2022 accountants.com.au	j.catacutan@connectu saccountants.com.au	System Journal	Revaluation - 29/03/2022 @ \$2.291600 (Exit) - 41,914.660000 Units on hand (FRT0009AU)		(184.42)	63,706.09
31/03/2022	j.catacutan@connectus 09/11/2022 accountants.com.au	j.catacutan@connectu saccountants.com.au	System Journal	Revaluation - 29/03/2022 @ \$2.226500 (Exit) - 24,051.900000 Units on hand (PLA0004AU)		6,323.24	70,029.33
31/03/2022	j.catacutan@connectus 09/11/2022 accountants.com.au	j.catacutan@connectu saccountants.com.au	System Journal	Revaluation - 29/03/2022 @ \$1.408500 (Exit) - 39,839.693900 Units on hand (MGE0002AU)		(4,748.89)	65,280.44
31/03/2022	j.catacutan@connectus 09/11/2022 accountants.com.au	j.catacutan@connectu saccountants.com.au	System Journal	Revaluation - 29/03/2022 @ \$0.693500 (Exit) - 56,335.520000 Units on hand (BTA0061AU)		(1,245.01)	64,035.43
31/03/2022	j.catacutan@connectus 09/11/2022 accountants.com.au	j.catacutan@connectu saccountants.com.au	System Journal	Revaluation - 29/03/2022 @ \$1.142680 (Exit) - 28,426.396000 Units on hand (SSB0014AU)		(352.20)	63,683.23
31/03/2022	j.catacutan@connectus 09/11/2022 accountants.com.au	j.catacutan@connectu saccountants.com.au	System Journal	Revaluation - 29/03/2022 @ \$0.913200 (Exit) - 89,667.419800 Units on hand (ETL0015AU)		3,541.86	67,225.09
31/03/2022	j.catacutan@connectus 09/11/2022 accountants.com.au	j.catacutan@connectu saccountants.com.au	System Journal	Revaluation - 29/03/2022 @ \$1.823300 (Exit) - 61,466.592900 Units on hand (HOW0034AU)		(6,079.05)	61,146.04
31/03/2022	j.catacutan@connectus 09/11/2022 accountants.com.au	j.catacutan@connectu saccountants.com.au	System Journal	Revaluation - 28/03/2022 @ \$1.577700 (Exit) - 25,972.570000 Units on hand (APN0008AU)		(1,005.13)	60,140.91
31/03/2022	j.catacutan@connectus 09/11/2022 accountants.com.au	j.catacutan@connectu saccountants.com.au	System Journal	Revaluation - 29/03/2022 @ \$3.087100 (Exit) - 19,927.596400 Units on hand (IML0002AU)		(2,156.16)	57,984.75
31/03/2022	j.catacutan@connectus 09/11/2022 accountants.com.	j.catacutan@connectu saccountants.com.	System Journal	Revaluation - 29/03/2022 @ \$0.943100 (Exit) - 89,671.431400 Units on hand (ETL0018AU)		1,614.08	59,598.83





Transaction Date		Processed Date	Last Modified By	Transaction Type	Description	Units	Amount \$	Balance \$
	au		au					
31/03/2022	j.catacutan@connectus accountants.com.au	09/11/2022	j.catacutan@connectu saccountants.com.au	System Journal	Revaluation - 29/03/2022 @ \$2.059500 (Exit) - 31,886.060500 Units on hand (WHT0015AU)		(5,465.27)	54,133.56
31/03/2022	j.catacutan@connectus accountants.com.au	09/11/2022	j.catacutan@connectu saccountants.com.au	System Journal	Revaluation - 29/03/2022 @ \$4.675500 (Exit) - 18,473.936200 Units on hand (BNT0101AU)		(3,334.55)	50,799.01
31/03/2022	j.catacutan@connectus accountants.com.au	09/11/2022	j.catacutan@connectu saccountants.com.au	System Journal	Revaluation - 28/03/2022 @ \$1.056300 (Exit) - 45,351.473900 Units on hand (CSA0038AU)		49.89	50,848.90
31/03/2022	j.catacutan@connectus accountants.com.au	09/11/2022	j.catacutan@connectu saccountants.com.au	System Journal	Revaluation - 29/03/2022 @ \$2.615500 (Exit) - 50,424.360000 Units on hand (MAQ0404AU)		721.07	51,569.97
31/03/2022	j.catacutan@connectus accountants.com.au	09/11/2022	j.catacutan@connectu saccountants.com.au	System Journal	Revaluation - 29/03/2022 @ \$2.514900 (Exit) - 42,474.891700 Units on hand (MGE0001AU)		2,017.55	53,587.52
31/03/2022	j.catacutan@connectus accountants.com.au	09/11/2022	j.catacutan@connectu saccountants.com.au	System Journal	Revaluation - 29/03/2022 @ \$1.326600 (Exit) - 58,170.982400 Units on hand (WHT0039AU)		(5,328.47)	48,259.05
31/03/2022	j.catacutan@connectus accountants.com.au	09/11/2022	j.catacutan@connectu saccountants.com.au	System Journal	Revaluation - 29/03/2022 @ \$1.443600 (Exit) - 20,967.291000 Units on hand (LAZ0014AU)		(2,159.63)	46,099.42
31/03/2022	j.catacutan@connectus accountants.com.au	09/11/2022	j.catacutan@connectu saccountants.com.au	System Journal	Revaluation - 29/03/2022 @ \$2.379800 (Exit) - 25,143.690000 Units on hand (RFA0819AU)		(3,510.06)	42,589.36
31/03/2022	j.catacutan@connectus accountants.com.au	09/11/2022	j.catacutan@connectu saccountants.com.au	System Journal	Revaluation - 29/03/2022 @ \$41.058800 (Exit) - 3,095.910000 Units on hand (FID0008AU)		(8,385.58)	34,203.78
30/04/2022	j.catacutan@connectus accountants.com.au	09/11/2022	j.catacutan@connectu saccountants.com.au	System Journal	Revaluation - 28/04/2022 @ \$2.010800 (Exit) - 18,523.980000 Units on hand (PLA0002AU)		(681.68)	33,522.10
30/04/2022	j.	09/11/2022	j.	System Journal	Revaluation - 28/04/2022 @ \$2.184500		4,489.06	38,011.16






Transaction Date	Transaction Source Processed Date	Last Modified By	Transaction Type	Description	Units	Amount \$	Balance \$
	catacutan@connectusa ccountants.com.au	catacutan@connectus accountants.com.au		(Exit) - 41,914.660000 Units on hand (FRT0009AU)			
30/04/2022	j.catacutan@connectus 09/11/2022 accountants.com.au	j.catacutan@connectu saccountants.com.au	System Journal	Revaluation - 28/04/2022 @ \$2.214500 (Exit) - 24,051.900000 Units on hand (PLA0004AU)		288.63	38,299.79
30/04/2022	j.catacutan@connectus 09/11/2022 accountants.com.au	j.catacutan@connectu saccountants.com.au	System Journal	Revaluation - 28/04/2022 @ \$1.435900 (Exit) - 39,839.693900 Units on hand (MGE0002AU)		(1,091.61)	37,208.18
30/04/2022	j.catacutan@connectus 09/11/2022 accountants.com.au	j.catacutan@connectu saccountants.com.au	System Journal	Revaluation - 28/04/2022 @ \$0.692800 (Exit) - 56,335.520000 Units on hand (BTA0061AU)		39.43	37,247.61
30/04/2022	j.catacutan@connectus 09/11/2022 accountants.com.au	j.catacutan@connectu saccountants.com.au	System Journal	Revaluation - 28/04/2022 @ \$1.094300 (Exit) - 28,426.396000 Units on hand (SSB0014AU)		1,375.26	38,622.87
30/04/2022	j.catacutan@connectus 09/11/2022 accountants.com.au	j.catacutan@connectu saccountants.com.au	System Journal	Revaluation - 28/04/2022 @ \$0.904000 (Exit) - 89,667.419800 Units on hand (ETL0015AU)		824.94	39,447.81
30/04/2022	j.catacutan@connectus 09/11/2022 accountants.com.au	j.catacutan@connectu saccountants.com.au	System Journal	Revaluation - 28/04/2022 @ \$1.755000 (Exit) - 61,466.592900 Units on hand (HOW0034AU)		4,198.17	43,645.98
30/04/2022	j.catacutan@connectus 09/11/2022 accountants.com.au	j.catacutan@connectu saccountants.com.au	System Journal	Revaluation - 28/04/2022 @ \$1.584800 (Exit) - 25,972.570000 Units on hand (APN0008AU)		(184.41)	43,461.57
30/04/2022	j.catacutan@connectus 09/11/2022 accountants.com.au	j.catacutan@connectu saccountants.com.au	System Journal	Revaluation - 28/04/2022 @ \$3.119500 (Exit) - 19,927.596400 Units on hand (IML0002AU)		(645.66)	42,815.91
30/04/2022	j.catacutan@connectus 09/11/2022 accountants.com.au	j.catacutan@connectu saccountants.com.au	System Journal	Revaluation - 28/04/2022 @ \$0.920100 (Exit) - 89,671.431400 Units on hand (ETL0018AU)		2,062.45	44,878.36
30/04/2022	j.catacutan@connectus 09/11/2022 accountants.com.	j.catacutan@connectu saccountants.com.	System Journal	Revaluation - 28/04/2022 @ \$2.035300 (Exit) - 31,886.060500 Units on hand (WHT0015AU)		771.64	45,650.00

# **General Ledger - Audit View**



Transaction Date	Transaction Source Pro		Last Modified By	Transaction Type	Description	Units	Amount \$	Balance \$
	au		au					
30/04/2022	j.catacutan@connectus 09/ accountants.com.au		j.catacutan@connectu saccountants.com.au	System Journal	Revaluation - 28/04/2022 @ \$4.278300 (Exit) - 18,473.936200 Units on hand (BNT0101AU)		7,337.85	52,987.85
30/04/2022	j.catacutan@connectus 09/ accountants.com.au		j.catacutan@connectu saccountants.com.au	System Journal	Revaluation - 27/04/2022 @ \$1.052100 (Exit) - 45,351.473900 Units on hand (CSA0038AU)		190.47	53,178.32
30/04/2022	j.catacutan@connectus 09/ accountants.com.au		j.catacutan@connectu saccountants.com.au	System Journal	Revaluation - 28/04/2022 @ \$2.624300 (Exit) - 50,424.360000 Units on hand (MAQ0404AU)		(443.74)	52,734.58
30/04/2022	j.catacutan@connectus 09/ accountants.com.au		j.catacutan@connectu saccountants.com.au	System Journal	Revaluation - 28/04/2022 @ \$2.525900 (Exit) - 42,474.891700 Units on hand (MGE0001AU)		(467.22)	52,267.36
30/04/2022	j.catacutan@connectus 09/ accountants.com.au		j.catacutan@connectu saccountants.com.au	System Journal	Revaluation - 28/04/2022 @ \$1.251300 (Exit) - 58,170.982400 Units on hand (WHT0039AU)		4,380.28	56,647.64
30/04/2022	j.catacutan@connectus 09/ accountants.com.au		j.catacutan@connectu saccountants.com.au	System Journal	Revaluation - 28/04/2022 @ \$1.494900 (Exit) - 20,967.291000 Units on hand (LAZ0014AU)		(1,075.62)	55,572.02
30/04/2022	j.catacutan@connectus 09/ accountants.com.au		j.catacutan@connectu saccountants.com.au	System Journal	Revaluation - 28/04/2022 @ \$2.326200 (Exit) - 25,143.690000 Units on hand (RFA0819AU)		1,347.70	56,919.72
30/04/2022	j.catacutan@connectus 09/ accountants.com.au		j.catacutan@connectu saccountants.com.au	System Journal	Revaluation - 28/04/2022 @ \$40.167500 (Exit) - 3,095.910000 Units on hand (FID0008AU)		2,759.39	59,679.11
31/05/2022	j.catacutan@connectus 09/ accountants.com.au		j.catacutan@connectu saccountants.com.au	System Journal	Revaluation - 27/05/2022 @ \$2.074200 (Exit) - 18,523.980000 Units on hand (PLA0002AU)		(1,174.42)	58,504.69
31/05/2022	j.catacutan@connectus 09/ accountants.com.au		j.catacutan@connectu saccountants.com.au	System Journal	Revaluation - 27/05/2022 @ \$2.037400 (Exit) - 41,914.660000 Units on hand (FRT0009AU)		6,165.64	64,670.33
31/05/2022	j. 09/	/11/2022	j.	System Journal	Revaluation - 27/05/2022 @ \$2.169900		1,072.71	65,743.04





Balance \$	Amount \$	Units	Description	Transaction Type	Last Modified By	Processed Date	Transaction Source	Transaction Date
			(Exit) - 24,051.900000 Units on hand (PLA0004AU)		catacutan@connectus accountants.com.au	a	catacutan@connectusa ccountants.com.au	
66,440.24	697.20		Revaluation - 26/05/2022 @ \$1.418400 (Exit) - 39,839.693900 Units on hand (MGE0002AU)	System Journal	j.catacutan@connectu saccountants.com.au	s 09/11/2022	j.catacutan@connectus accountants.com.au	31/05/2022
69,938.68	3,498.44		Revaluation - 27/05/2022 @ \$0.630700 (Exit) - 56,335.520000 Units on hand (BTA0061AU)	System Journal	j.catacutan@connectu saccountants.com.au	s 09/11/2022	j.catacutan@connectus accountants.com.au	31/05/2022
69,878.71	(59.97)		Revaluation - 27/05/2022 @ \$1.096410 (Exit) - 28,426.396000 Units on hand (SSB0014AU)	System Journal	j.catacutan@connectu saccountants.com.au	s 09/11/2022	j.catacutan@connectus accountants.com.au	31/05/2022
70,443.62	564.91		Revaluation - 27/05/2022 @ \$0.897700 (Exit) - 89,667.419800 Units on hand (ETL0015AU)	System Journal	j.catacutan@connectu saccountants.com.au	s 09/11/2022	j.catacutan@connectus accountants.com.au	31/05/2022
73,092.83	2,649.21		Revaluation - 27/05/2022 @ \$1.711900 (Exit) - 61,466.592900 Units on hand (HOW0034AU)	System Journal	j.catacutan@connectu saccountants.com.au	s 09/11/2022	j.catacutan@connectus accountants.com.au	31/05/2022
76,975.73	3,882.90		Revaluation - 27/05/2022 @ \$1.435300 (Exit) - 25,972.570000 Units on hand (APN0008AU)	System Journal	j.catacutan@connectu saccountants.com.au	s 09/11/2022	j.catacutan@connectus accountants.com.au	31/05/2022
77,360.34	384.61		Revaluation - 27/05/2022 @ \$3.100200 (Exit) - 19,927.596400 Units on hand (IML0002AU)	System Journal	j.catacutan@connectu saccountants.com.au	s 09/11/2022	j.catacutan@connectus accountants.com.au	31/05/2022
77,530.71	170.37		Revaluation - 27/05/2022 @ \$0.918200 (Exit) - 89,671.431400 Units on hand (ETL0018AU)	System Journal	j.catacutan@connectu saccountants.com.au	s 09/11/2022	j.catacutan@connectus accountants.com.au	31/05/2022
83,085.26	5,554.55		Revaluation - 27/05/2022 @ \$1.861100 (Exit) - 31,886.060500 Units on hand (WHT0015AU)	System Journal	j.catacutan@connectu saccountants.com.au	s 09/11/2022	j.catacutan@connectus accountants.com.au	31/05/2022
89,261.10	6,175.84		Revaluation - 27/05/2022 @ \$3.944000 (Exit) - 18,473.936200 Units on hand (BNT0101AU)	System Journal	j.catacutan@connectu saccountants.com.	s 09/11/2022	j.catacutan@connectus accountants.com.	31/05/2022

# **General Ledger - Audit View**



Transaction Date	Transaction Source	Processed Date	Last Modified By	Transaction Type	Description	Units	Amount \$	Balance \$
	au		au					
31/05/2022	j.catacutan@connectus accountants.com.au	09/11/2022	j.catacutan@connectu saccountants.com.au	System Journal	Revaluation - 26/05/2022 @ \$1.038400 (Exit) - 45,351.473900 Units on hand (CSA0038AU)		621.32	89,882.42
31/05/2022	j.catacutan@connectus accountants.com.au	09/11/2022	j.catacutan@connectu saccountants.com.au	System Journal	Revaluation - 27/05/2022 @ \$2.536300 (Exit) - 50,424.360000 Units on hand (MAQ0404AU)		4,437.35	94,319.77
31/05/2022	j.catacutan@connectus accountants.com.au	09/11/2022	j.catacutan@connectu saccountants.com.au	System Journal	Revaluation - 27/05/2022 @ \$2.417000 (Exit) - 42,474.891700 Units on hand (MGE0001AU)		4,625.52	98,945.29
31/05/2022	j.catacutan@connectus accountants.com.au	09/11/2022	j.catacutan@connectu saccountants.com.au	System Journal	Revaluation - 27/05/2022 @ \$1.223100 (Exit) - 58,170.982400 Units on hand (WHT0039AU)		1,640.42	100,585.71
31/05/2022	j.catacutan@connectus accountants.com.au	09/11/2022	j.catacutan@connectu saccountants.com.au	System Journal	Revaluation - 27/05/2022 @ \$1.475700 (Exit) - 20,967.291000 Units on hand (LAZ0014AU)		402.57	100,988.28
31/05/2022	j.catacutan@connectus accountants.com.au	09/11/2022	j.catacutan@connectu saccountants.com.au	System Journal	Revaluation - 27/05/2022 @ \$2.139100 (Exit) - 25,143.690000 Units on hand (RFA0819AU)		4,704.38	105,692.66
31/05/2022	j.catacutan@connectus accountants.com.au	09/11/2022	j.catacutan@connectu saccountants.com.au	System Journal	Revaluation - 27/05/2022 @ \$39.365000 (Exit) - 3,095.910000 Units on hand (FID0008AU)		2,484.46	108,177.12
30/06/2022	j.catacutan@connectus accountants.com.au	09/11/2022	j.catacutan@connectu saccountants.com.au	System Journal	Revaluation - 28/06/2022 @ \$2.055200 (Exit) - 18,523.980000 Units on hand (PLA0002AU)		351.96	108,529.08
30/06/2022	j.catacutan@connectus accountants.com.au	09/11/2022	j.catacutan@connectu saccountants.com.au	System Journal	Revaluation - 28/06/2022 @ \$1.982300 (Exit) - 41,914.660000 Units on hand (FRT0009AU)		2,309.50	110,838.58
30/06/2022	j.catacutan@connectus accountants.com.au	09/11/2022	j.catacutan@connectu saccountants.com.au	System Journal	Revaluation - 28/06/2022 @ \$2.344300 (Exit) - 24,051.900000 Units on hand (PLA0004AU)		(4,194.65)	106,643.93
30/06/2022	j.	09/11/2022	j.	System Journal	Revaluation - 24/06/2022 @ \$1.352600		2,621.45	109,265.38

# **General Ledger - Audit View**



Transaction Date	Transaction Source Processed Date	Last Modified By	Transaction Type	Description	Units	Amount \$	Balance \$
	catacutan@connectusa ccountants.com.au	catacutan@connectus accountants.com.au		(Exit) - 39,839.693900 Units on hand (MGE0002AU)			
30/06/2022	j.catacutan@connectus 09/11/2022 accountants.com.au	j.catacutan@connectu saccountants.com.au	System Journal	Revaluation - 28/06/2022 @ \$0.601400 (Exit) - 56,335.520000 Units on hand (BTA0061AU)		1,650.63	110,916.01
30/06/2022	j.catacutan@connectus 09/11/2022 accountants.com.au	j.catacutan@connectu saccountants.com.au	System Journal	Revaluation - 28/06/2022 @ \$1.047150 (Exit) - 28,426.396000 Units on hand (SSB0014AU)		1,400.28	112,316.29
30/06/2022	j.catacutan@connectus 09/11/2022 accountants.com.au	j.catacutan@connectu saccountants.com.au	System Journal	Revaluation - 28/06/2022 @ \$0.873600 (Exit) - 89,667.419800 Units on hand (ETL0015AU)		2,160.98	114,477.27
30/06/2022	j.catacutan@connectus 09/11/2022 accountants.com.au	j.catacutan@connectu saccountants.com.au	System Journal	Revaluation - 28/06/2022 @ \$1.620200 (Exit) - 61,466.592900 Units on hand (HOW0034AU)		5,636.49	120,113.76
30/06/2022	j.catacutan@connectus 09/11/2022 accountants.com.au	j.catacutan@connectu saccountants.com.au	System Journal	Revaluation - 28/06/2022 @ \$1.360800 (Exit) - 25,972.570000 Units on hand (APN0008AU)		1,934.96	122,048.72
30/06/2022	j.catacutan@connectus 09/11/2022 accountants.com.au	j.catacutan@connectu saccountants.com.au	System Journal	Revaluation - 28/06/2022 @ \$2.996100 (Exit) - 19,927.596400 Units on hand (IML0002AU)		2,074.46	124,123.18
30/06/2022	j.catacutan@connectus 09/11/2022 accountants.com.au	j.catacutan@connectu saccountants.com.au	System Journal	Revaluation - 28/06/2022 @ \$0.886700 (Exit) - 89,671.431400 Units on hand (ETL0018AU)		2,824.65	126,947.83
30/06/2022	j.catacutan@connectus 09/11/2022 accountants.com.au	j.catacutan@connectu saccountants.com.au	System Journal	Revaluation - 28/06/2022 @ \$1.729300 (Exit) - 31,886.060500 Units on hand (WHT0015AU)		4,202.59	131,150.42
30/06/2022	j.catacutan@connectus 09/11/2022 accountants.com.au	j.catacutan@connectu saccountants.com.au	System Journal	Revaluation - 28/06/2022 @ \$3.868900 (Exit) - 18,473.936200 Units on hand (BNT0101AU)		1,387.39	132,537.81
30/06/2022	j.catacutan@connectus 09/11/2022 accountants.com.	j.catacutan@connectu saccountants.com.	System Journal	Revaluation - 27/06/2022 @ \$1.011000 (Exit) - 45,351.473900 Units on hand (CSA0038AU)		1,242.63	133,780.44

# **General Ledger - Audit View**

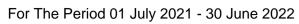


Transaction Date	Transaction Source	Processed Date	Last Modified By	Transaction Type	Description	Units	Amount \$	Balance \$
	au		au					
30/06/2022	j.catacutan@connectus accountants.com.au	3 09/11/2022	j.catacutan@connectu saccountants.com.au	System Journal	Revaluation - 28/06/2022 @ \$2.467400 (Exit) - 50,424.360000 Units on hand (MAQ0404AU)		3,474.23	137,254.67
30/06/2022	j.catacutan@connectus accountants.com.au	3 09/11/2022	j.catacutan@connectu saccountants.com.au	System Journal	Revaluation - 28/06/2022 @ \$2.332900 (Exit) - 42,474.891700 Units on hand (MGE0001AU)		3,572.14	140,826.81
30/06/2022	j.catacutan@connectus accountants.com.au	09/11/2022	j.catacutan@connectu saccountants.com.au	System Journal	Revaluation - 28/06/2022 @ \$1.166600 (Exit) - 58,170.982400 Units on hand (WHT0039AU)		3,286.66	144,113.47
30/06/2022	j.catacutan@connectus accountants.com.au	s 09/11/2022	j.catacutan@connectu saccountants.com.au	System Journal	Revaluation - 28/06/2022 @ \$1.415900 (Exit) - 20,967.291000 Units on hand (LAZ0014AU)		1,253.84	145,367.31
30/06/2022	j.catacutan@connectus accountants.com.au	s 09/11/2022	j.catacutan@connectu saccountants.com.au	System Journal	Revaluation - 28/06/2022 @ \$1.997400 (Exit) - 25,143.690000 Units on hand (RFA0819AU)		3,562.86	148,930.17
30/06/2022	j.catacutan@connectus accountants.com.au	s 09/11/2022	j.catacutan@connectu saccountants.com.au	System Journal	Revaluation - 28/06/2022 @ \$36.482600 (Exit) - 3,095.910000 Units on hand (FID0008AU)		8,923.65	157,853.82
30/06/2022	Michelle Gargar	13/02/2023		System Journal	Revaluation - 30/06/2022 @ \$1.443200 (Custom) - 61,466.592900 Units on hand (HOW0034AU)		10,879.58	168,733.40
30/06/2022	Michelle Gargar	13/02/2023		System Journal	Revaluation - 30/06/2022 @ \$1.957200 (Custom) - 51,620.750000 Units on hand (FRT0009AU)		7,055.30	175,788.70
30/06/2022	Michelle Gargar	13/02/2023		System Journal	Revaluation - 30/06/2022 @ \$0.000000 -		(8,581.54)	167,207.16
30/06/2022	Michelle Gargar	13/02/2023		System Journal	0.000000 Units on hand (RFA0819AU) Revaluation - 30/06/2022 @ \$0.872300 (Custom) - 32,047.858100 Units on hand (HOW0098AU)		2,044.65	169,251.81
30/06/2022	Michelle Gargar	13/02/2023		System Journal	Revaluation - 30/06/2022 @ \$1.403300 (Custom) - 20,967.291000 Units on hand (LAZ0014AU)		264.19	169,516.00
30/06/2022	Michelle Gargar	13/02/2023		System Journal	Revaluation - 30/06/2022 @ \$0.506800 (Custom) - 56,335.520000 Units on hand (BTA0061AU)		5,329.34	174,845.34

# **General Ledger - Audit View**

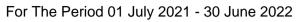


Transaction Date	Transaction Source	Processed Date	Last Modified By	Transaction Type	Description	Units	Amount \$	Balance \$
30/06/2022	Michelle Gargar	13/02/2023		System Journal	Revaluation - 30/06/2022 @ \$32.190900 (Custom) - 3,095.910000 Units on hand (FID0008AU)		13,286.72	188,132.06
30/06/2022	Michelle Gargar	13/02/2023		System Journal	Revaluation - 30/06/2022 @ \$1.049330 (Exit) - 28,426.396000 Units on hand (SSB0014AU)		(61.97)	188,070.09
30/06/2022	Michelle Gargar	13/02/2023		System Journal	Revaluation - 30/06/2022 @ \$1.082900 (Custom) - 77,769.602700 Units on hand (WHT0039AU)		8,645.57	196,715.66
30/06/2022	Michelle Gargar	13/02/2023		System Journal	Revaluation - 30/06/2022 @ \$1.326400 (Custom) - 39,839.693900 Units on hand (MGE0002AU)		1,043.80	197,759.46
30/06/2022	Michelle Gargar	13/02/2023		System Journal	Revaluation - 30/06/2022 @ \$0.876600 (Custom) - 89,667.419800 Units on hand (ETL0015AU)		(269.00)	197,490.46
30/06/2022	Michelle Gargar	13/02/2023		System Journal	Revaluation - 30/06/2022 @ \$2.149100 (Custom) - 50,424.360000 Units on hand (MAQ0404AU)		16,050.08	213,540.54
30/06/2022	Michelle Gargar	13/02/2023		System Journal	Revaluation - 30/06/2022 @ \$0.000000 - 0.000000 Units on hand (MGE0001AU)		(9,747.99)	203,792.55
30/06/2022	Michelle Gargar	13/02/2023		System Journal	Revaluation - 30/06/2022 @ \$0.000000 - 0.000000 Units on hand (PLA0004AU)		(9,091.62)	194,700.93
30/06/2022	Michelle Gargar	13/02/2023		System Journal	Revaluation - 30/06/2022 @ \$1.658600 (Custom) - 42,268.659300 Units on hand (WHT0015AU)		5,033.76	199,734.69
30/06/2022	Michelle Gargar	13/02/2023		System Journal	Revaluation - 30/06/2022 @ \$3.349700 (Custom) - 20,199.740400 Units on hand (BNT0101AU)		13,810.74	213,545.43
30/06/2022	Michelle Gargar	13/02/2023		System Journal	Revaluation - 30/06/2022 @ \$0.892100 (Custom) - 89,671.431400 Units on hand (ETL0018AU)		(484.22)	213,061.21
30/06/2022	Michelle Gargar	13/02/2023		System Journal	Revaluation - 30/06/2022 @ \$1.005600 (Custom) - 45,351.473900 Units on hand (CSA0038AU)		244.90	213,306.11
30/06/2022	Michelle Gargar	13/02/2023		System Journal	Revaluation - 30/06/2022 @ \$1.801200 (Custom) - 18,523.980000 Units on hand (PLA0002AU)		4,705.09	218,011.20
30/06/2022	Michelle Gargar	13/02/2023		System Journal	Revaluation - 30/06/2022 @ \$2.687300 (Custom) - 19,927.596400 Units on hand (IML0002AU)		6,153.64	224,164.84
30/06/2022	Michelle Gargar	13/02/2023		System Journal	Revaluation - 30/06/2022 @ \$1.290300 (Custom) - 25,972.570000 Units on hand		1,831.06	225,995.90





Units Amount	Description	Transaction Type	Last Modified By	Processed Date	Transaction Source	Transaction Date
005.005.00	(APN0008AU)					
225,995.90					ed (25000)	iterest Receive
			Cash Man)	ınt (Macquarie -	Sash Management Accou	
CMA INTEREST PAID INTR 73 (14.57)	MACQUARIE CMA INTERE	Bank Statement	j.catacutan@connectu saccountants.com.au	09/11/2022	Bank Data Service	30/07/2021
CMA INTEREST PAID INTR 73 (16.10)	MACQUARIE CMA INTERE	Bank Statement	j.catacutan@connectu saccountants.com.au	09/11/2022	Bank Data Service	31/08/2021
CMA INTEREST PAID INTR 73 (15.27)	MACQUARIE CMA INTERE	Bank Statement	j.catacutan@connectu saccountants.com.au	09/11/2022	Bank Data Service	30/09/2021
CMA INTEREST PAID INTR 73 (15.89)	MACQUARIE CMA INTERE	Bank Statement	j.catacutan@connectu saccountants.com.au	09/11/2022	Bank Data Service	29/10/2021
CMA INTEREST PAID INTR 73 (8.58)	MACQUARIE CMA INTERE	Bank Statement	j.catacutan@connectu saccountants.com.au	09/11/2022	Bank Data Service	30/11/2021
CMA INTEREST PAID INTR 73 (5.17)	MACQUARIE CMA INTERE	Bank Statement	j.catacutan@connectu saccountants.com.au	09/11/2022	Bank Data Service	31/12/2021
CMA INTEREST PAID INTR 73 (5.12)	MACQUARIE CMA INTERE	Bank Statement	j.catacutan@connectu saccountants.com.au	09/11/2022	Bank Data Service	31/01/2022
CMA INTEREST PAID INTR 73 (4.49)	MACQUARIE CMA INTERE	Bank Statement	j.catacutan@connectu saccountants.com.au	09/11/2022	Bank Data Service	28/02/2022
CMA INTEREST PAID INTR 73 (9.42)	MACQUARIE CMA INTERE	Bank Statement	j.catacutan@connectu saccountants.com.au	09/11/2022	Bank Data Service	31/03/2022





Transaction Date	Transaction Source	Processed Date	Last Modified By	Transaction Type	Description	Units	Amount \$	Balance \$
29/04/2022	Bank Data Service	09/11/2022	j.catacutan@connectu saccountants.com.au	Bank Statement	MACQUARIE CMA INTEREST PAID INTR 73		(9.63)	(104.24)
31/05/2022	Bank Data Service	09/11/2022	j.catacutan@connectu saccountants.com.au	Bank Statement	MACQUARIE CMA INTEREST PAID INTR 73		(10.51)	(114.75)
30/06/2022	Bank Data Service	09/11/2022	j.catacutan@connectu saccountants.com.au	Bank Statement	MACQUARIE CMA INTEREST PAID INTR 73		(27.57)	(142.32)
							(142.32)	(142.32)
Accountancy Fo	ees (30100)							
Accountancy	Fees (30100)							
18/02/2022	Bank Data Service	13/02/2023	michelle@pamilyaacco untants.com.au	Bank Statement	SP TAX & ACC INV 2969 DT		3,542.00	3,542.00
			untants.com.au				3,542.00	3,542.00
Administration	Costs (30200)							
Administration	Costs (30200)							
18/02/2022	Bank Data Service	13/02/2023	michelle@pamilyaacco untants.com.au	Bank Statement	SP TAX & ACC INV 2969 DT		275.00	275.00
ATO Superviso	ry Levy (30400)						275.00	275.00
-	sory Levy (30400)							
23/02/2022	Bank Data Service	13/02/2023	michelle@pamilyaacco	Bank Statement	ATO ATO002000016233683 50		259.00	259.00
			untants.com.au				259.00	259.00
Auditor's Remu	neration (30700)							
Auditor's Rem	nuneration (30700)							
18/02/2022	Bank Data Service	13/02/2023	michelle@pamilyaacco untants.com.au	Bank Statement	SP TAX & ACC INV 2969 DT		495.00	495.00
			untanto.com.au				495.00	495.00

# **General Ledger - Audit View**

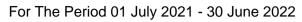


Transaction Date	Transaction Source	Processed Date	Last Modified By	Transaction Type	Description	Units Amo	unt \$	Balance \$
Investment Exp	enses (37500)							
Investment Ex	<u> xpenses (00017)</u>							
16/07/2021	Bank Data Service	13/02/2023	michelle@pamilyaacco untants.com.au	Bank Statement	JUNE 2021 IMS FEE DT	4,43	36.57	4,436.57
14/10/2021	Bank Data Service	13/02/2023	michelle@pamilyaacco untants.com.au	Bank Statement	SEPT 2021 IMS FEE DT	4,45	51.96	8,888.53
22/10/2021	Bank Data Service	13/02/2023	michelle@pamilyaacco untants.com.au	Bank Statement	IP PLACEMENT INV 10516 DT	30	9.36	9,197.89
14/01/2022	Bank Data Service	13/02/2023	michelle@pamilyaacco untants.com.au	Bank Statement	DECEMBER 2021 IMS FEE DT	4,48	35.86	13,683.75
14/04/2022	Bank Data Service	13/02/2023	michelle@pamilyaacco untants.com.au	Bank Statement	30 MARCH 2022 IMS FEE DT	4,37	1.09	18,054.84
						18,05	4.84	18,054.84
Pensions Paid (	<u>41600)</u>							
(Pensions Pai	d) Story, Fay - Pension (	Pension) (STOF	FAY00001P)					
28/07/2021	Bank Data Service	13/02/2023	michelle@pamilyaacco untants.com.au	Bank Statement	PENSION PAYMENTS 46	2,25	50.00	2,250.00
27/08/2021	Bank Data Service	13/02/2023	michelle@pamilyaacco untants.com.au	Bank Statement	PENSION PAYMENTS 46	2,25	50.00	4,500.00
28/09/2021	Bank Data Service	13/02/2023	michelle@pamilyaacco untants.com.au	Bank Statement	PENSION PAYMENTS 46	2,25	50.00	6,750.00
28/10/2021	Bank Data Service	13/02/2023	michelle@pamilyaacco untants.com.au	Bank Statement	PENSION PAYMENTS 46	2,25	50.00	9,000.00
26/11/2021	Bank Data Service	13/02/2023	michelle@pamilyaacco untants.com.au	Bank Statement	PENSION PAYMENTS 46	2,25	50.00	11,250.00
24/12/2021	Bank Data Service	13/02/2023	michelle@pamilyaacco untants.com.au	Bank Statement	PENSION PAYMENTS 46	2,25	50.00	13,500.00
28/01/2022	Bank Data Service	13/02/2023	michelle@pamilyaacco untants.com.au	Bank Statement	PENSION PAYMENTS 46	2,25	50.00	15,750.00
28/02/2022	Bank Data Service	13/02/2023	michelle@pamilyaacco untants.com.au	Bank Statement	PENSION PAYMENTS 46	2,25	50.00	18,000.00
28/03/2022	Bank Data Service	13/02/2023	michelle@pamilyaacco untants.com.au	Bank Statement	PENSION PAYMENTS 46	2,25	50.00	20,250.00
28/04/2022	Bank Data Service	13/02/2023	michelle@pamilyaacco untants.com.au	Bank Statement	PENSION PAYMENTS 46	2,25	50.00	22,500.00
27/05/2022	Bank Data Service	13/02/2023	michelle@pamilyaacco untants.com.au	Bank Statement	PENSION PAYMENTS 46	2,25	50.00	24,750.00
28/06/2022	Bank Data Service	13/02/2023	michelle@pamilyaac	Bank Statement	PENSION PAYMENTS 46	2,25	50.00	27,000.00

# **General Ledger - Audit View**

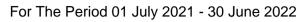


Transaction Date	Transaction Source	Processed Date	Last Modified By	Transaction Type	Description	Units	Amount \$	Balance \$
			countants.com.au				07.000.00	07.000.00
(Pensions Pai	id) Story Fay - Pension (	Peversionary D	eath Benefit Pension) (STO	)FAY00006P)			27,000.00	27,000.00
,	,	•	, ,	•	PENOLON PANALENTO 10			
28/07/2021	Bank Data Service	13/02/2023	michelle@pamilyaacco untants.com.au	Bank Statement	PENSION PAYMENTS 46		2,250.00	2,250.00
27/08/2021	Bank Data Service	13/02/2023	michelle@pamilyaacco untants.com.au	Bank Statement	PENSION PAYMENTS 46		2,250.00	4,500.00
28/09/2021	Bank Data Service	13/02/2023	michelle@pamilyaacco untants.com.au	Bank Statement	PENSION PAYMENTS 46		2,250.00	6,750.00
28/10/2021	Bank Data Service	13/02/2023	michelle@pamilyaacco untants.com.au	Bank Statement	PENSION PAYMENTS 46		2,250.00	9,000.00
26/11/2021	Bank Data Service	13/02/2023	michelle@pamilyaacco untants.com.au	Bank Statement	PENSION PAYMENTS 46		2,250.00	11,250.00
24/12/2021	Bank Data Service	13/02/2023	michelle@pamilyaacco untants.com.au	Bank Statement	PENSION PAYMENTS 46		2,250.00	13,500.00
28/01/2022	Bank Data Service	13/02/2023	michelle@pamilyaacco untants.com.au	Bank Statement	PENSION PAYMENTS 46		2,250.00	15,750.00
28/02/2022	Bank Data Service	13/02/2023	michelle@pamilyaacco untants.com.au	Bank Statement	PENSION PAYMENTS 46		2,250.00	18,000.00
28/03/2022	Bank Data Service	13/02/2023	michelle@pamilyaacco untants.com.au	Bank Statement	PENSION PAYMENTS 46		2,250.00	20,250.00
28/04/2022	Bank Data Service	13/02/2023	michelle@pamilyaacco untants.com.au	Bank Statement	PENSION PAYMENTS 46		2,250.00	22,500.00
27/05/2022	Bank Data Service	13/02/2023	michelle@pamilyaacco untants.com.au	Bank Statement	PENSION PAYMENTS 46		2,250.00	24,750.00
28/06/2022	Bank Data Service	13/02/2023	michelle@pamilyaacco untants.com.au	Bank Statement	PENSION PAYMENTS 46		2,250.00	27,000.00
			unamo.com.au				27,000.00	27,000.00
Income Tax Exp	<u>oense (48500)</u>							
Income Tax E	xpense (48500)							
30/06/2022	Michelle Gargar	13/02/2023		System Journal	Create Entries - Franking Credits Adjustment - 30/06/2022		(9,515.21)	(9,515.21)
30/06/2022	Michelle Gargar	13/02/2023		System Journal	Create Entries - Foreign Credits Adjustment - 30/06/2022		(313.03)	(9,828.24)
30/06/2022	Michelle Gargar	13/02/2023		System Journal	Create Entries - Income Tax Expense - 30/06/2022		3,755.10	(6,073.14)
							(6,073.14)	(6,073.14)





Transaction Date	Transaction Source	Processed Date	Last Modified By	Transaction Type	Description	Units	Amount \$	Balance \$
Profit/Loss Alloc	ation Account (49000)							
Profit/Loss Allo	cation Account (49000)							
28/07/2021	SYSTEM	13/02/2023		System Journal	System Member Journals		(2,250.00)	(2,250.00)
28/07/2021	SYSTEM	13/02/2023		System Journal	System Member Journals		(2,250.00)	(4,500.00)
27/08/2021	SYSTEM	13/02/2023		System Journal	System Member Journals		(2,250.00)	(6,750.00)
27/08/2021	SYSTEM	13/02/2023		System Journal	System Member Journals		(2,250.00)	(9,000.00)
28/09/2021	SYSTEM	13/02/2023		System Journal	System Member Journals		(2,250.00)	(11,250.00)
28/09/2021	SYSTEM	13/02/2023		System Journal	System Member Journals		(2,250.00)	(13,500.00)
28/10/2021	SYSTEM	13/02/2023		System Journal	System Member Journals		(2,250.00)	(15,750.00)
28/10/2021	SYSTEM	13/02/2023		System Journal	System Member Journals		(2,250.00)	(18,000.00)
26/11/2021	SYSTEM	13/02/2023		System Journal	System Member Journals		(2,250.00)	(20,250.00)
26/11/2021	SYSTEM	13/02/2023		System Journal	System Member Journals		(2,250.00)	(22,500.00)
24/12/2021	SYSTEM	13/02/2023		System Journal	System Member Journals		(2,250.00)	(24,750.00)
24/12/2021	SYSTEM	13/02/2023		System Journal	System Member Journals		(2,250.00)	(27,000.00)
28/01/2022	SYSTEM	13/02/2023		System Journal	System Member Journals		(2,250.00)	(29,250.00)
28/01/2022	SYSTEM	13/02/2023		System Journal	System Member Journals		(2,250.00)	(31,500.00)
	j.catacutan@connectus accountants.com.au	3 09/11/2022	j.catacutan@connectu saccountants.com.au	System Journal	Profit/Loss Allocation - 31/01/2022		(22,647.44)	(54,147.44)
	j.catacutan@connectus accountants.com.au	3 09/11/2022	j.catacutan@connectu saccountants.com.au	System Journal	Profit/Loss Allocation - 31/01/2022		(26,879.25)	(81,026.69)
	j.catacutan@connectus accountants.com.au	3 09/11/2022	j.catacutan@connectu saccountants.com.au	System Journal	Profit/Loss Allocation - 31/01/2022		(23,435.43)	(104,462.12)
	j.catacutan@connectus accountants.com.au	3 09/11/2022	j.catacutan@connectu saccountants.com.au	System Journal	Profit/Loss Allocation - 28/02/2022		(3,478.26)	(107,940.38)
	j.catacutan@connectus accountants.com.	s 09/11/2022	j.catacutan@connectu saccountants.com.	System Journal	Profit/Loss Allocation - 28/02/2022		(4,128.17)	(112,068.55)





Transaction Date	Transaction Source	Processed Date	Last Modified By	Transaction Type	Description	Units	Amount \$	Balance \$
	au		au					
28/02/2022	j.catacutan@connectus accountants.com.au	3 09/11/2022	j.catacutan@connectu saccountants.com.au	System Journal	Profit/Loss Allocation - 28/02/2022		(3,599.27)	(115,667.82)
28/02/2022	SYSTEM	13/02/2023		System Journal	System Member Journals		(2,250.00)	(117,917.82)
28/02/2022	SYSTEM	13/02/2023		System Journal	System Member Journals		(2,250.00)	(120,167.82)
28/03/2022	SYSTEM	13/02/2023		System Journal	System Member Journals		(2,250.00)	(122,417.82)
28/03/2022	SYSTEM	13/02/2023		System Journal	System Member Journals		(2,250.00)	(124,667.82)
31/03/2022	j.catacutan@connectus accountants.com.au	5 09/11/2022	j.catacutan@connectu saccountants.com.au	System Journal	Profit/Loss Allocation - 31/03/2022		8,446.41	(116,221.41)
31/03/2022	j.catacutan@connectus accountants.com.au	s 09/11/2022	j.catacutan@connectu saccountants.com.au	System Journal	Profit/Loss Allocation - 31/03/2022		9,922.56	(106,298.85)
31/03/2022	j.catacutan@connectus accountants.com.au	s 09/11/2022	j.catacutan@connectu saccountants.com.au	System Journal	Profit/Loss Allocation - 31/03/2022		8,658.30	(97,640.55)
28/04/2022	SYSTEM	13/02/2023		System Journal	System Member Journals		(2,250.00)	(99,890.55)
28/04/2022	SYSTEM	13/02/2023		System Journal	System Member Journals		(2,250.00)	(102,140.55)
30/04/2022	j.catacutan@connectus accountants.com.au	5 09/11/2022	j.catacutan@connectu saccountants.com.au	System Journal	Profit/Loss Allocation - 30/04/2022		(8,690.93)	(110,831.48)
30/04/2022	j.catacutan@connectus accountants.com.au	s 09/11/2022	j.catacutan@connectu saccountants.com.au	System Journal	Profit/Loss Allocation - 30/04/2022		(10,509.82)	(121,341.30)
30/04/2022	j.catacutan@connectus accountants.com.au	s 09/11/2022	j.catacutan@connectu saccountants.com.au	System Journal	Profit/Loss Allocation - 30/04/2022		(9,165.27)	(130,506.57)
27/05/2022	SYSTEM	13/02/2023		System Journal	System Member Journals		(2,250.00)	(132,756.57)
27/05/2022	SYSTEM	13/02/2023		System Journal	System Member Journals		(2,250.00)	(135,006.57)
31/05/2022	j.	09/11/2022	j.	System Journal	Profit/Loss Allocation - 31/05/2022		(14,740.85)	(149,747.42)

# **General Ledger - Audit View**




Transaction Date	Transaction Source	Processed Date	Last Modified By	Transaction Type	Description	Units Amount	Balance \$
	catacutan@connectusa ccountants.com.au		catacutan@connectus accountants.com.au				
31/05/2022	j.catacutan@connectus accountants.com.au	09/11/2022	j.catacutan@connectu saccountants.com.au	System Journal	Profit/Loss Allocation - 31/05/2022	(17,872.30	(167,619.72)
31/05/2022	j.catacutan@connectus accountants.com.au	09/11/2022	j.catacutan@connectu saccountants.com.au	System Journal	Profit/Loss Allocation - 31/05/2022	(15,574.82	(183,194.54)
28/06/2022	SYSTEM	13/02/2023		System Journal	System Member Journals	(2,250.00	(185,444.54)
28/06/2022	SYSTEM	13/02/2023		System Journal	System Member Journals	(2,250.00	(187,694.54)
30/06/2022	j.catacutan@connectus accountants.com.au	09/11/2022	j.catacutan@connectu saccountants.com.au	System Journal	Profit/Loss Allocation - 30/06/2022	(14,997.12	(202,691.66)
30/06/2022	j.catacutan@connectus accountants.com.au	09/11/2022	j.catacutan@connectu saccountants.com.au	System Journal	Profit/Loss Allocation - 30/06/2022	(18,357.11	(221,048.77)
30/06/2022	j.catacutan@connectus accountants.com.au	09/11/2022	j.catacutan@connectu saccountants.com.au	System Journal	Profit/Loss Allocation - 30/06/2022	(16,012.20	(237,060.97)
30/06/2022	Michelle Gargar	13/02/2023		System Journal	Create Entries - Profit/Loss Allocation - 30/06/2022	11,592.56	(225,468.41)
30/06/2022	Michelle Gargar	13/02/2023		System Journal	Create Entries - Profit/Loss Allocation - 30/06/2022	8,918.48	(216,549.93)
30/06/2022	Michelle Gargar	13/02/2023		System Journal	Create Entries - Profit/Loss Allocation - 30/06/2022	12,241.50	(204,308.43)
30/06/2022	Michelle Gargar	13/02/2023		System Journal	Create Entries - Income Tax Expense Allocation - 30/06/2022	(3,755.10	(208,063.53)
						(208,063.53	(208,063.53)
pening Balanc		(D : ) (OT	OFA\(00004B\				
	ance) Story, Fay - Pension	(Pension) (ST	<u> </u>				(4=0=0=====
01/07/2021 01/07/2021	Opening Balance 99625	13/02/2023		System Journal	Opening Balance Close Period Journal	(36,737.31	(476,562.95) (513,300.26)

# **General Ledger - Audit View**



Balance \$	Amount \$	Units	Description	Transaction Type	Last Modified By	Processed Date	Transaction Source	Transaction Date
(513,300.26)	(36,737.31)							
				STOFAY00006P)	Death Benefit Pension) (S	(Reversionary	ince) Story, Fay - Pension	(Opening Balar
(479,917.93)			Opening Balance				Opening Balance	01/07/2021
(517,063.78)	(37,145.85)		Close Period Journal	System Journal		13/02/2023	99625	01/07/2021
(517,063.78)	(37,145.85)							
					OLIS00001A)	ccumulation (ST	ince) Story, Lisa Jane - Ad	(Opening Balar
(527,993.51)			Opening Balance				Opening Balance	01/07/2021
(593,153.67)	(65,160.16)		Close Period Journal	System Journal		13/02/2023	99625	01/07/2021
(593,153.67)	(65,160.16)							
							<u>Loss) (53100)</u>	Share of Profit/(I
					(STOFAY00001P)	sion (Pension) (	it/(Loss)) Story, Fay - Pen	(Share of Profi
(59,237.31)			Opening Balance				Opening Balance	01/07/2021
0.00	59,237.31		Close Period Journal	System Journal		13/02/2023	99625	01/07/2021
22,647.44	22,647.44		Profit/Loss Allocation - 31/01/2022	System Journal	j.catacutan@connectu saccountants.com.au	09/11/2022	j.catacutan@connectus accountants.com.au	31/01/2022
26,125.70	3,478.26		Profit/Loss Allocation - 28/02/2022	System Journal	j.catacutan@connectu saccountants.com.au	09/11/2022	j.catacutan@connectus accountants.com.au	28/02/2022
17,679.29	(8,446.41)		Profit/Loss Allocation - 31/03/2022	System Journal	j.catacutan@connectu saccountants.com.au	09/11/2022	j.catacutan@connectus accountants.com.au	31/03/2022
26,370.22	8,690.93		Profit/Loss Allocation - 30/04/2022	System Journal	j.catacutan@connectu saccountants.com.au	09/11/2022	j.catacutan@connectus accountants.com.au	30/04/2022
41,111.07	14,740.85		Profit/Loss Allocation - 31/05/2022	System Journal	j.catacutan@connectu saccountants.com.au	09/11/2022	j.catacutan@connectus accountants.com.au	31/05/2022
56,108.19	14,997.12		Profit/Loss Allocation - 30/06/2022	System Journal	j.catacutan@connect	09/11/2022	j.catacutan@connect	30/06/2022





ransaction ate	Transaction Source	Processed Date	Last Modified By	Transaction Type	Description	Units Amo	unt \$	Balance
	usaccountants.com.au		usaccountants.com.au					
0/06/2022	Michelle Gargar	13/02/2023		System Journal	Create Entries - Profit/Loss Allocation - 30/06/2022	(8,918	3.48)	47,189.71
						106,42	7.02	47,189.71
Share of Prof	it/(Loss)) Story, Fay - Pen	sion (Reversio	nary Death Benefit Pensic	on) (STOFAY00006P)				
1/07/2021	Opening Balance				Opening Balance			(59,645.85)
1/07/2021	99625	13/02/2023		System Journal	Close Period Journal	59,64	5.85	0.00
1/01/2022	j.catacutan@connectus accountants.com.au	09/11/2022	j.catacutan@connectu saccountants.com.au	System Journal	Profit/Loss Allocation - 31/01/2022	23,43	5.43	23,435.43
8/02/2022	j.catacutan@connectus accountants.com.au	09/11/2022	j.catacutan@connectu saccountants.com.au	System Journal	Profit/Loss Allocation - 28/02/2022	3,59	9.27	27,034.70
1/03/2022	j.catacutan@connectus accountants.com.au	09/11/2022	j.catacutan@connectu saccountants.com.au	System Journal	Profit/Loss Allocation - 31/03/2022	(8,658	3.30)	18,376.40
0/04/2022	j.catacutan@connectus accountants.com.au	09/11/2022	j.catacutan@connectu saccountants.com.au	System Journal	Profit/Loss Allocation - 30/04/2022	9,16	5.27	27,541.67
1/05/2022	j.catacutan@connectus accountants.com.au	09/11/2022	j.catacutan@connectu saccountants.com.au	System Journal	Profit/Loss Allocation - 31/05/2022	15,57	4.82	43,116.49
0/06/2022	j.catacutan@connectus accountants.com.au	09/11/2022	j.catacutan@connectu saccountants.com.au	System Journal	Profit/Loss Allocation - 30/06/2022	16,01	2.20	59,128.69
0/06/2022	Michelle Gargar	13/02/2023		System Journal	Create Entries - Profit/Loss Allocation - 30/06/2022	(11,592	2.56)	47,536.13
					00/00/2022	107,18	1.98	47,536.13
Share of Profi	it/(Loss)) Story, Lisa Jane	- Accumulation	n (STOLIS00001A)					
1/07/2021	Opening Balance				Opening Balance			(67,142.26)
1/07/2021	99625	13/02/2023		System Journal	Close Period Journal	67,14	2.26	0.00

# **General Ledger - Audit View**



Transaction Date	Transaction Source	Processed Date	Last Modified By	Transaction Type	Description	Units Amou	nt Balance \$ \$
31/01/2022	j.catacutan@connectus accountants.com.au	09/11/2022	j.catacutan@connectu saccountants.com.au	System Journal	Profit/Loss Allocation - 31/01/2022	26,879	.25 26,879.25
28/02/2022	j.catacutan@connectus accountants.com.au	09/11/2022	j.catacutan@connectu saccountants.com.au	System Journal	Profit/Loss Allocation - 28/02/2022	4,128	.17 31,007.42
31/03/2022	j.catacutan@connectus accountants.com.au	09/11/2022	j.catacutan@connectu saccountants.com.au	System Journal	Profit/Loss Allocation - 31/03/2022	(9,922.	56) 21,084.86
30/04/2022	j.catacutan@connectus accountants.com.au	09/11/2022	j.catacutan@connectu saccountants.com.au	System Journal	Profit/Loss Allocation - 30/04/2022	10,509	.82 31,594.68
31/05/2022	j.catacutan@connectus accountants.com.au	09/11/2022	j.catacutan@connectu saccountants.com.au	System Journal	Profit/Loss Allocation - 31/05/2022	17,872	.30 49,466.98
30/06/2022	j.catacutan@connectus accountants.com.au	09/11/2022	j.catacutan@connectu saccountants.com.au	System Journal	Profit/Loss Allocation - 30/06/2022	18,357	.11 67,824.09
30/06/2022	Michelle Gargar	13/02/2023		System Journal	Create Entries - Profit/Loss Allocation - 30/06/2022	(12,241.s	,
ncome Tax (533	<u>330)</u>						
(Income Tax)	Story, Lisa Jane - Accumi	ulation (STOLIS	600001A)				
01/07/2021	Opening Balance				Opening Balance		1,982.10
01/07/2021	99625	13/02/2023		System Journal	Close Period Journal	(1,982.	
30/06/2022	Michelle Gargar	13/02/2023		System Journal	Create Entries - Income Tax Expense Allocation - 30/06/2022	3,755	.10 3,755.10
						1,773	.00 3,755.10
Pensions Paid (	·						
(Pensions Pai	d) Story, Fay - Pension (F	Pension) (STOF	AY00001P)				
01/07/2021	Opening Balance				Opening Balance		22,500.00

# **General Ledger - Audit View**

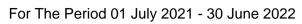


Date	Transaction Source	Processed Date	Last Modified By	Transaction Type	Description	Units Amount \$	Balance (
01/07/2021	99625	13/02/2023		System Journal	Close Period Journal	(22,500.00)	0.00
28/07/2021	SYSTEM	13/02/2023		System Journal	System Member Journals	2,250.00	2,250.00
27/08/2021	SYSTEM	13/02/2023		System Journal	System Member Journals	2,250.00	4,500.00
28/09/2021	SYSTEM	13/02/2023		System Journal	System Member Journals	2,250.00	6,750.00
28/10/2021	SYSTEM	13/02/2023		System Journal	System Member Journals	2,250.00	9,000.00
26/11/2021	SYSTEM	13/02/2023		System Journal	System Member Journals	2,250.00	11,250.00
24/12/2021	SYSTEM	13/02/2023		System Journal	System Member Journals	2,250.00	13,500.00
28/01/2022	SYSTEM	13/02/2023		System Journal	System Member Journals	2,250.00	15,750.00
28/02/2022	SYSTEM	13/02/2023		System Journal	System Member Journals	2,250.00	18,000.00
28/03/2022	SYSTEM	13/02/2023		System Journal	System Member Journals	2,250.00	20,250.00
28/04/2022	SYSTEM	13/02/2023		System Journal	System Member Journals	2,250.00	22,500.00
27/05/2022	SYSTEM	13/02/2023		System Journal	System Member Journals	2,250.00	24,750.00
28/06/2022	SYSTEM	13/02/2023		System Journal	System Member Journals	2,250.00	27,000.00
						4,500.00	27,000.00
(Pensions Pa	id) Story, Fay - Pension (	Reversionary De	eath Benefit Pension) (S	STOFAY00006P)			
	O D . I						
01/07/2021	Opening Balance				Opening Balance		22,500.00
	99625	13/02/2023		System Journal	Opening Balance Close Period Journal	(22,500.00)	22,500.00 0.00
01/07/2021	-	13/02/2023 13/02/2023		System Journal System Journal		(22,500.00) 2,250.00	
01/07/2021 28/07/2021	99625			•	Close Period Journal	, ,	0.00
01/07/2021 28/07/2021 27/08/2021	99625 SYSTEM	13/02/2023		System Journal	Close Period Journal System Member Journals	2,250.00	0.00 2,250.00
01/07/2021 28/07/2021 27/08/2021 28/09/2021	99625 SYSTEM SYSTEM	13/02/2023 13/02/2023		System Journal System Journal	Close Period Journal System Member Journals System Member Journals	2,250.00 2,250.00	0.00 2,250.00 4,500.00
01/07/2021 28/07/2021 27/08/2021 28/09/2021 28/10/2021	99625 SYSTEM SYSTEM SYSTEM	13/02/2023 13/02/2023 13/02/2023		System Journal System Journal System Journal	Close Period Journal System Member Journals System Member Journals System Member Journals	2,250.00 2,250.00 2,250.00	0.00 2,250.00 4,500.00 6,750.00
01/07/2021 28/07/2021 27/08/2021 28/09/2021 28/10/2021 26/11/2021	99625 SYSTEM SYSTEM SYSTEM SYSTEM	13/02/2023 13/02/2023 13/02/2023 13/02/2023		System Journal System Journal System Journal System Journal	Close Period Journal System Member Journals System Member Journals System Member Journals System Member Journals	2,250.00 2,250.00 2,250.00 2,250.00	0.00 2,250.00 4,500.00 6,750.00 9,000.00
01/07/2021 28/07/2021 27/08/2021 28/09/2021 28/10/2021 26/11/2021 24/12/2021	99625 SYSTEM SYSTEM SYSTEM SYSTEM SYSTEM SYSTEM	13/02/2023 13/02/2023 13/02/2023 13/02/2023 13/02/2023		System Journal System Journal System Journal System Journal System Journal	Close Period Journal System Member Journals	2,250.00 2,250.00 2,250.00 2,250.00 2,250.00	0.00 2,250.00 4,500.00 6,750.00 9,000.00 11,250.00
01/07/2021 28/07/2021 27/08/2021 28/09/2021 28/10/2021 26/11/2021 24/12/2021 28/01/2022	99625 SYSTEM SYSTEM SYSTEM SYSTEM SYSTEM SYSTEM SYSTEM	13/02/2023 13/02/2023 13/02/2023 13/02/2023 13/02/2023 13/02/2023		System Journal System Journal System Journal System Journal System Journal System Journal	Close Period Journal System Member Journals	2,250.00 2,250.00 2,250.00 2,250.00 2,250.00 2,250.00	0.00 2,250.00 4,500.00 6,750.00 9,000.00 11,250.00 13,500.00
01/07/2021 28/07/2021 27/08/2021 28/09/2021 28/10/2021 26/11/2021 24/12/2021 28/01/2022 28/02/2022	99625 SYSTEM SYSTEM SYSTEM SYSTEM SYSTEM SYSTEM SYSTEM SYSTEM SYSTEM	13/02/2023 13/02/2023 13/02/2023 13/02/2023 13/02/2023 13/02/2023		System Journal	Close Period Journal System Member Journals	2,250.00 2,250.00 2,250.00 2,250.00 2,250.00 2,250.00 2,250.00	0.00 2,250.00 4,500.00 6,750.00 9,000.00 11,250.00 13,500.00
01/07/2021 28/07/2021 27/08/2021 28/09/2021 28/10/2021 26/11/2021 24/12/2021 28/01/2022 28/02/2022 28/03/2022	99625 SYSTEM	13/02/2023 13/02/2023 13/02/2023 13/02/2023 13/02/2023 13/02/2023 13/02/2023		System Journal	Close Period Journal System Member Journals	2,250.00 2,250.00 2,250.00 2,250.00 2,250.00 2,250.00 2,250.00 2,250.00	0.00 2,250.00 4,500.00 6,750.00 9,000.00 11,250.00 13,500.00 15,750.00 18,000.00
01/07/2021 01/07/2021 28/07/2021 27/08/2021 28/09/2021 28/10/2021 26/11/2021 24/12/2021 28/01/2022 28/02/2022 28/03/2022 28/04/2022 27/05/2022	99625 SYSTEM	13/02/2023 13/02/2023 13/02/2023 13/02/2023 13/02/2023 13/02/2023 13/02/2023 13/02/2023		System Journal	Close Period Journal System Member Journals	2,250.00 2,250.00 2,250.00 2,250.00 2,250.00 2,250.00 2,250.00 2,250.00 2,250.00	0.00 2,250.00 4,500.00 6,750.00 9,000.00 11,250.00 13,500.00 15,750.00 18,000.00 20,250.00

# **General Ledger - Audit View**



Transaction Date	Transaction Source	Processed Date	Last Modified By	Transaction Type	Description	Units	Amount \$	Balance \$
							4,500.00	27,000.00
Bank Accounts	<u>(60400)</u>							
Macquarie - C	CMA (MBL961202850)							
01/07/2021	Opening Balance				Opening Balance			111,693.72
07/07/2021	Bank Data Service	09/11/2022	j.catacutan@connectu saccountants.com.au	Bank Statement	PIMCO Funds 800111403 DVND 56		44.89	111,738.61
07/07/2021	Bank Data Service	09/11/2022	j.catacutan@connectu saccountants.com.au	Bank Statement	PIMCO Funds 800111403 DVND 56		115.39	111,854.00
09/07/2021	Bank Data Service	09/11/2022	j.catacutan@connectu saccountants.com.au	Bank Statement	MIML 1 86734 14378 50		7,045.77	118,899.77
09/07/2021	Bank Data Service	13/02/2023	michelle@pamilyaacco	Bank Statement	PINNACLE FUND SE Distribution WHT00 50		105.89	119,005.66
09/07/2021	Bank Data Service	09/11/2022	j.catacutan@connectu saccountants.com.au	Bank Statement	PENDAL PENDAL0002318218 50		6,687.15	125,692.81
12/07/2021	Bank Data Service	09/11/2022	j.catacutan@connectu saccountants.com.au	Bank Statement	INVESTORS MUTUAL Distribution IML00 50		2,563.89	128,256.70
12/07/2021	Bank Data Service	09/11/2022	j.catacutan@connectu saccountants.com.au	Bank Statement	PENDAL PENDAL0002316157 50		5,279.79	133,536.49
12/07/2021	Bank Data Service	09/11/2022	j.catacutan@connectu saccountants.com.au	Bank Statement	APNFM LTD CLRACC AREIT02387 Distrib 50		180.64	133,717.13
13/07/2021	Bank Data Service	09/11/2022	j.catacutan@connectu saccountants.com.au	Bank Statement	LEGG 10029643/DISTRIB DVND 56		1,072.94	134,790.07
14/07/2021	Bank Data Service	09/11/2022	j.catacutan@connect	Bank Statement	PLATINUM INVEST PAF 62759CPAMdis21 50		12,968.06	147,758.13
14/07/2021	Bank Data Service	09/11/2022	j.catacutan@connect	Bank Statement	PLATINUM INVEST PAF 62759CPAMdis21 50		12,968.06	





Transaction Date	Transaction Source	Processed Date	Last Modified By	Transaction Type	Description	Units Amou	nt Balance \$
			usaccountants.com.au				
14/07/2021	Bank Data Service	09/11/2022	j.catacutan@connectu saccountants.com.au	Bank Statement	PLATINUM INVEST PIF 62759CPAMdis21 50	1,186	.67 148,944.80
14/07/2021	Bank Data Service	13/02/2023	michelle@pamilyaacco untants.com.au	Bank Statement	PINNACLE FUND SE Distribution WHT00 50	232	.56 149,177.36
14/07/2021	Bank Data Service	09/11/2022	j.catacutan@connectu saccountants.com.au	Bank Statement	FPSL DISTRIBUTIO FPL DI 400259793 50	514	.76 149,692.12
15/07/2021	Bank Data Service	09/11/2022	j.catacutan@connectu saccountants.com.au	Bank Statement	LAZARD DD025 DDMAMBOSF-00 50 [Amount Receivable ref 187146970]	596	.52 150,288.64
15/07/2021	Bank Data Service	09/11/2022	j.catacutan@connectu saccountants.com.au	Bank Statement	FPL DISTRIBUTION FPL DI 400319746 50	2,689	.70 152,978.34
16/07/2021	Bank Data Service	13/02/2023	michelle@pamilyaacco untants.com.au	Bank Statement	JUNE 2021 IMS FEE DT	(4,761.	20) 148,217.14
16/07/2021	Bank Data Service	09/11/2022	j.catacutan@connectu saccountants.com.au	Bank Statement	PINNACLE FUND SE Distribution BNT01 50	8,016	.84 156,233.98
16/07/2021	Bank Data Service	09/11/2022	j.catacutan@connectu saccountants.com.au	Bank Statement	FIL RESPONSIBLE FIL0004484474 50	4,301	.02 160,535.00
21/07/2021	Bank Data Service	09/11/2022	j.catacutan@connectu saccountants.com.au	Bank Statement	MAGELLAN MAGELLAN0002312989 50 [Amount Receivable ref 187355603]	1,079	.65 161,614.65
21/07/2021	Bank Data Service	09/11/2022	j.catacutan@connectu saccountants.com.au	Bank Statement	MAGELLAN MAGELLAN0002521527 50	2,166	.22 163,780.87
28/07/2021	Bank Data Service	13/02/2023	michelle@pamilyaacco untants.com.au	Bank Statement	PENSION PAYMENTS 46	(4,500.	00) 159,280.87
30/07/2021	Bank Data Service	09/11/2022	j.catacutan@connect	Bank Statement	MACQUARIE CMA INTEREST PAID INTR 73	14	.57 159,295.44

# **General Ledger - Audit View**



Transaction Date	Transaction Source	Processed Date	Last Modified By	Transaction Type	Description	Units	Amount \$	Balance
			usaccountants.com.au					
10/08/2021	Bank Data Service	13/02/2023	michelle@pamilyaacco untants.com.au	Bank Statement	FPSL DISTRIBUTIO FPL DI 400259793 50		119.02	159,414.46
10/08/2021	Bank Data Service	13/02/2023	michelle@pamilyaacco untants.com.au	Bank Statement	APNFM LTD CLRACC AREIT02387 Distrib 50		180.64	159,595.10
27/08/2021	Bank Data Service	13/02/2023	michelle@pamilyaacco untants.com.au	Bank Statement	PENSION PAYMENTS 46		(4,500.00)	155,095.10
31/08/2021	Bank Data Service	09/11/2022	j.catacutan@connectu saccountants.com.au	Bank Statement	MACQUARIE CMA INTEREST PAID INTR 73		16.10	155,111.20
08/09/2021	Bank Data Service	13/02/2023	michelle@pamilyaacco untants.com.au	Bank Statement	FPSL DISTRIBUTIO FPL DI 400259793 50		118.44	155,229.64
10/09/2021	Bank Data Service	13/02/2023	michelle@pamilyaacco untants.com.au	Bank Statement	APNFM LTD CLRACC AREIT02387 Distrib 50 [System Matched Income Data]		180.64	155,410.28
28/09/2021	Bank Data Service	13/02/2023	michelle@pamilyaacco untants.com.au	Bank Statement	PENSION PAYMENTS 46		(4,500.00)	150,910.28
30/09/2021	Bank Data Service	09/11/2022	j.catacutan@connectu saccountants.com.au	Bank Statement	MACQUARIE CMA INTEREST PAID INTR 73		15.27	150,925.55
05/10/2021	Bank Data Service	13/02/2023	michelle@pamilyaacco untants.com.au	Bank Statement	PIMCO Funds 800111403 DVND 56		241.11	151,166.66
05/10/2021	Bank Data Service	13/02/2023	michelle@pamilyaacco untants.com.au	Bank Statement	PIMCO Funds 800111403 DVND 56		172.39	151,339.05
06/10/2021	Bank Data Service	13/02/2023	michelle@pamilyaacco untants.com.au	Bank Statement	LAZARD DD025 DDMAMBOSF-00 50		503.49	151,842.54
07/10/2021	Bank Data Service	13/02/2023	michelle@pamilyaacco untants.com.au	Bank Statement	PINNACLE FUND SE Distribution WHT00 50 [System Matched Income Data]		2,248.67	154,091.21
07/10/2021	Bank Data Service	13/02/2023	michelle@pamilyaacco untants.com.au	Bank Statement	PÉNDAL PENDAL0002567396 50		112.66	154,203.87
08/10/2021	Bank Data Service	13/02/2023	michelle@pamilyaacco untants.com.au	Bank Statement	PLATINUM INVEST PLAT62759PAF CWDL 50		60,603.57	214,807.44
08/10/2021	Bank Data Service	13/02/2023	michelle@pamilyaacco untants.com.au	Bank Statement	pendal pendal000002574763 50		59,625.75	274,433.19
11/10/2021	Bank Data Service	13/02/2023	michelle@pamilyaacco untants.com.au	Bank Statement	FIL RESPONSIBLE FIL0004598292 50		67.61	274,500.80
11/10/2021	Bank Data Service	13/02/2023	michelle@pamilyaacco untants.com.au	Bank Statement	APNFM LTD CLRACC AREIT02387 Distrib 50		180.64	274,681.44
12/10/2021	Bank Data Service	13/02/2023	michelle@pamilyaacco untants.com.au	Bank Statement	FUNDS TFR TO PINNACLE APPLICATION DD		(10,000.00)	264,681.44

# **General Ledger - Audit View**



Balance \$	Amount \$	Units	Description	Transaction Type	Last Modified By	Processed Date	Transaction Source	Transaction Date
244,681.44	(20,000.00)		FUNDS TFR TO PINNACLE APPLICATION DD	Bank Statement	michelle@pamilyaacco untants.com.au	13/02/2023	Bank Data Service	12/10/2021
219,681.44	(25,000.00)		FUNDS TFR TO PINNACLE APPLICATION DD	Bank Statement	michelle@pamilyaacco untants.com.au	13/02/2023	Bank Data Service	12/10/2021
194,681.44	(25,000.00)		FUNDS TFR TO FRANKLIN INVESTMENTS AUSTRA DD	Bank Statement	michelle@pamilyaacco untants.com.au	13/02/2023	Bank Data Service	12/10/2021
164,681.44	(30,000.00)		FUNDS TFR TO MAGELLAN ASSET MANAGEMENT L DD	Bank Statement	michelle@pamilyaacco untants.com.au	13/02/2023	Bank Data Service	12/10/2021
165,684.99	1,003.55		FPL DISTRIBUTION FPL DI 400319746 50	Bank Statement	michelle@pamilyaacco untants.com.au	13/02/2023	Bank Data Service	13/10/2021
165,803.56	118.57		FPSL DISTRIBUTIO FPL DI 400259793 50	Bank Statement	michelle@pamilyaacco untants.com.au	13/02/2023	Bank Data Service	13/10/2021
161,025.84	(4,777.72)		SEPT 2021 IMS FEE DT	Bank Statement	michelle@pamilyaacco untants.com.au	13/02/2023	Bank Data Service	14/10/2021
131,025.84	(30,000.00)		FPL WHOLESALE AP FPL DD 400347390 13	Bank Statement	michelle@pamilyaacco untants.com.au	13/02/2023	Bank Data Service	14/10/2021
131,280.91	255.07		PINNACLE FUND SE Distribution WHT00 50 [System Matched Income Data]	Bank Statement	michelle@pamilyaacco untants.com.au	13/02/2023	Bank Data Service	15/10/2021
130,948.91	(332.00)		IP PLACEMENT INV 10516 DT	Bank Statement	michelle@pamilyaacco untants.com.au	13/02/2023	Bank Data Service	22/10/2021
126,448.91	(4,500.00)		PENSION PAYMENTS 46	Bank Statement	michelle@pamilyaacco untants.com.au	13/02/2023	Bank Data Service	28/10/2021
126,464.80	15.89		MACQUARIE CMA INTEREST PAID INTR 73	Bank Statement	j.catacutan@connectu saccountants.com.au	09/11/2022	Bank Data Service	29/10/2021
126,583.68	118.88		FPSL DISTRIBUTIO FPL DI 400259793 50	Bank Statement	michelle@pamilyaacco untants.com.au	13/02/2023	Bank Data Service	08/11/2021
126,764.32	180.64		APNFM LTD CLRACC AREIT02387 Distrib 50 [System Matched Income Data]	Bank Statement	michelle@pamilyaacco untants.com.au	13/02/2023	Bank Data Service	10/11/2021
122,264.32	(4,500.00)		PENSION PAYMENTS 46	Bank Statement	michelle@pamilyaacco untants.com.au	13/02/2023	Bank Data Service	26/11/2021
122,272.90	8.58		MACQUARIE CMA INTEREST PAID INTR 73	Bank Statement	j.catacutan@connectu saccountants.com.au	09/11/2022	Bank Data Service	30/11/2021
122,391.65	118.75		FPSL DISTRIBUTIO FPL DI 400259793 50	Bank Statement	michelle@pamilyaacco untants.com.au	13/02/2023	Bank Data Service	08/12/2021
122,572.29	180.64		APNFM LTD CLRACC AREIT02387 Distrib 50	Bank Statement	michelle@pamilyaacco untants.com.au	13/02/2023	Bank Data Service	10/12/2021
118,072.29	(4,500.00)		PENSION PAYMENTS 46	Bank Statement		13/02/2023	Bank Data Service	24/12/2021

# **General Ledger - Audit View**



Balance	Amount \$	Units	Description	Transaction Type	Last Modified By	Processed Date	Transaction Source	Transaction Date
					countants.com.au			
118,077.46	5.17		MACQUARIE CMA INTEREST PAID INTR 73	Bank Statement	j.catacutan@connectu saccountants.com.au	09/11/2022	Bank Data Service	31/12/2021
118,122.02	44.56		PIMCO Funds 800111403 DVND 56	Bank Statement	michelle@pamilyaacco untants.com.au	13/02/2023	Bank Data Service	06/01/2022
118,403.69	281.67		PENDAL PENDAL0002657416 50	Bank Statement	michelle@pamilyaacco untants.com.au	13/02/2023	Bank Data Service	07/01/2022
119,599.3	1,195.66		INVESTORS MUTUAL Distribution IML00 50	Bank Statement	michelle@pamilyaacco untants.com.au	13/02/2023	Bank Data Service	07/01/2022
119,673.60	74.25		LAZARD DD025 DDMAMBOSF-00 50	Bank Statement	michelle@pamilyaacco untants.com.au	13/02/2023	Bank Data Service	10/01/2022
119,854.24	180.64		APNFM LTD CLRACC AREIT02387 Distrib 50	Bank Statement	michelle@pamilyaacco untants.com.au	13/02/2023	Bank Data Service	10/01/2022
120,376.49	522.25		LEGG 10029643/DISTRIB DVND 56	Bank Statement	michelle@pamilyaacco untants.com.au	13/02/2023	Bank Data Service	10/01/2022
122,080.5	1,704.06		FIL RESPONSIBLE FIL0004779303 50 [System Matched Income Data]	Bank Statement	michelle@pamilyaacco untants.com.au	13/02/2023	Bank Data Service	11/01/2022
122,198.77	118.22		FPSL DISTRIBUTIO FPL DI 400259793 50	Bank Statement	michelle@pamilyaacco untants.com.au	13/02/2023	Bank Data Service	11/01/2022
123,964.14	1,765.37		PINNACLE FUND SE Distribution WHT00 50	Bank Statement	michelle@pamilyaacco untants.com.au	13/02/2023	Bank Data Service	11/01/2022
124,109.93	145.79		FPL DISTRIBUTION FPL DI 400347390 50	Bank Statement	michelle@pamilyaacco untants.com.au	13/02/2023	Bank Data Service	12/01/2022
124,602.74	492.81		FPL DISTRIBUTION FPL DI 400319746 50	Bank Statement	michelle@pamilyaacco untants.com.au	13/02/2023	Bank Data Service	13/01/2022
119,788.6	(4,814.09)		DECEMBER 2021 IMS FEE DT	Bank Statement	michelle@pamilyaacco untants.com.au	13/02/2023	Bank Data Service	14/01/2022
120,018.7	230.06		PINNACLE FUND SE Distribution WHT00 50	Bank Statement	michelle@pamilyaacco untants.com.au	13/02/2023	Bank Data Service	17/01/2022
122,750.44	2,731.73		MAGELLAN MAGELLAN0002666729 50	Bank Statement	michelle@pamilyaacco untants.com.au	13/02/2023	Bank Data Service	19/01/2022
123,810.16	1,059.72		MAGELLAN MAGELLAN0002649306 50	Bank Statement	michelle@pamilyaacco untants.com.au	13/02/2023	Bank Data Service	19/01/2022
119,310.16	(4,500.00)		PENSION PAYMENTS 46	Bank Statement	michelle@pamilyaacco untants.com.au	13/02/2023	Bank Data Service	28/01/2022
119,315.28	5.12		MACQUARIE CMA INTEREST PAID INTR 73	Bank Statement	j.catacutan@connectu saccountants.com.au	09/11/2022	Bank Data Service	31/01/2022

# **General Ledger - Audit View**



Transaction Date	Transaction Source	Processed Date	Last Modified By	Transaction Type	Description	Units	Amount \$	Balance \$
08/02/2022	Bank Data Service	13/02/2023	michelle@pamilyaacco untants.com.au	Bank Statement	FPSL DISTRIBUTIO FPL DI 400259793 50		118.74	119,434.02
10/02/2022	Bank Data Service	13/02/2023	michelle@pamilyaacco untants.com.au	Bank Statement	APNFM LTD CLRACC AREIT02387 Distrib 50		180.64	119,614.66
18/02/2022	Bank Data Service	13/02/2023	michelle@pamilyaacco untants.com.au	Bank Statement	SP TAX & ACC INV 2969 DT		(4,312.00)	115,302.66
23/02/2022	Bank Data Service	13/02/2023	michelle@pamilyaacco untants.com.au	Bank Statement	ATO ATO875994230581001 50		301.00	115,603.66
23/02/2022	Bank Data Service	13/02/2023	michelle@pamilyaacco untants.com.au	Bank Statement	ATO ATO002000016233683 50		2,272.68	117,876.34
28/02/2022	Bank Data Service	13/02/2023	michelle@pamilyaacco untants.com.au	Bank Statement	PENSION PAYMENTS 46		(4,500.00)	113,376.34
28/02/2022	Bank Data Service	09/11/2022	j.catacutan@connectu saccountants.com.au	Bank Statement	MACQUARIE CMA INTEREST PAID INTR 73		4.49	113,380.83
07/03/2022	Bank Data Service	13/02/2023	michelle@pamilyaacco untants.com.au	Bank Statement	MAGELLAN MAGELLAN0002890376 50 (Auto reprocessed due to distribution entered / deleted on 30/06/2022)		132,928.33	246,309.16
08/03/2022	Bank Data Service	13/02/2023	michelle@pamilyaacco untants.com.au	Bank Statement	FPSL DISTRIBUTIO FPL DI 400259793 50		119.24	246,428.40
10/03/2022	Bank Data Service	13/02/2023	michelle@pamilyaacco untants.com.au		APNFM LTD CLRACC AREIT02387 Distrib 50 [System Matched Income Data]		180.64	246,609.04
28/03/2022	Bank Data Service	13/02/2023	michelle@pamilyaacco untants.com.au	Bank Statement	PENSION PAYMENTS 46		(4,500.00)	242,109.04
31/03/2022	Bank Data Service	09/11/2022	j.catacutan@connectu saccountants.com.au	Bank Statement	MACQUARIE CMA INTEREST PAID INTR 73		9.42	242,118.46
06/04/2022	Bank Data Service	13/02/2023	michelle@pamilyaacco untants.com.au	Bank Statement	PENDAL PENDAL0002919496 50		276.04	242,394.50
07/04/2022	Bank Data Service	13/02/2023	michelle@pamilyaacco untants.com.au	Bank Statement	LAZARD DD025 DDMAMBOSF-00 50		89.89	242,484.39
08/04/2022	Bank Data Service	13/02/2023	michelle@pamilyaacco untants.com.au	Bank Statement	PINNACLE FUND SE Distribution WHT00 50		3,165.22	245,649.61
08/04/2022	Bank Data Service	13/02/2023	michelle@pamilyaacco untants.com.au	Bank Statement	FIL RESPONSIBLE FIL0004876708 50 [System Matched Income Data]		1,491.16	247,140.77
11/04/2022	Bank Data Service	13/02/2023	michelle@pamilyaacco untants.com.au	Bank Statement	APNFM LTD CLRACC AREIT02387 Distrib 50 [System Matched Income Data]		180.64	247,321.41
12/04/2022	Bank Data Service	13/02/2023	michelle@pamilyaacco untants.com.au	Bank Statement	FPL DISTRIBUTION FPL DI 400319746 50		396.26	247,717.67

# **General Ledger - Audit View**



Balance	Amount \$	Units	Description	Transaction Type	Last Modified By	Processed Date	Transaction Source	Transaction Date
247,862.03	144.36		FPL DISTRIBUTION FPL DI 400347390 50	Bank Statement	michelle@pamilyaacco untants.com.au	13/02/2023	Bank Data Service	12/04/2022
247,981.05	119.02		FPSL DISTRIBUTIO FPL DI 400259793 50	Bank Statement	michelle@pamilyaacco untants.com.au	13/02/2023	Bank Data Service	12/04/2022
243,290.12	(4,690.93)		30 MARCH 2022 IMS FEE DT	Bank Statement	michelle@pamilyaacco untants.com.au	13/02/2023	Bank Data Service	14/04/2022
243,488.53	198.41		RESCAP RED/DIST REF: 2359248 50	Bank Statement	michelle@pamilyaacco untants.com.au	13/02/2023	Bank Data Service	14/04/2022
238,988.53	(4,500.00)		PENSION PAYMENTS 46	Bank Statement	michelle@pamilyaacco untants.com.au	13/02/2023	Bank Data Service	28/04/2022
238,998.16	9.63		MACQUARIE CMA INTEREST PAID INTR 73	Bank Statement	j.catacutan@connectu saccountants.com.au	09/11/2022	Bank Data Service	29/04/2022
239,117.93	119.77		FPSL DISTRIBUTIO FPL DI 400259793 50	Bank Statement	michelle@pamilyaacco untants.com.au	13/02/2023	Bank Data Service	09/05/2022
239,298.57	180.64		APNFM LTD CLRACC AREIT02387 Distrib 50 [System Matched Income Data]	Bank Statement	michelle@pamilyaacco untants.com.au	13/02/2023	Bank Data Service	10/05/2022
234,798.57	(4,500.00)		PENSION PAYMENTS 46	Bank Statement	michelle@pamilyaacco untants.com.au	13/02/2023	Bank Data Service	27/05/2022
234,809.08	10.51		MACQUARIE CMA INTEREST PAID INTR 73	Bank Statement	j.catacutan@connectu saccountants.com.au	09/11/2022	Bank Data Service	31/05/2022
234,928.20	119.12		FPSL DISTRIBUTIO FPL DI 400259793 50	Bank Statement	michelle@pamilyaacco untants.com.au	13/02/2023	Bank Data Service	08/06/2022
235,108.84	180.64		APNFM LTD CLRACC AREIT02387 Distrib 50	Bank Statement	michelle@pamilyaacco untants.com.au	13/02/2023	Bank Data Service	10/06/2022
230,608.84	(4,500.00)		PENSION PAYMENTS 46	Bank Statement	michelle@pamilyaacco untants.com.au	13/02/2023	Bank Data Service	28/06/2022
230,636.41	27.57		MACQUARIE CMA INTEREST PAID INTR 73	Bank Statement	j.catacutan@connectu saccountants.com.au	09/11/2022	Bank Data Service	30/06/2022
230,636.41	118,942.69							
							eceivable (61800)	
180.64			Opening Polance				und (APN0008AU)	01/07/2021
0.00	(180.64)		Opening Balance APNFM LTD CLRACC AREIT02387 Distrib 50	Bank Statement	j.	09/11/2022	Opening Balance Bank Data Service	12/07/2021

# **General Ledger - Audit View**



ansaction ite	Transaction Source	Processed Date	Last Modified By	Transaction Type	Description	Units	Amount \$	Balance
			catacutan@connectus accountants.com.au					
/06/2022	michelle@pamilyaacco	13/02/2023	michelle@pamilyaacco	General Journal	APN0008AU Year End Accrual		180.64	180.64
	untants.com.au		untants.com.au				0.00	180.64
perion Small	I Growth Companies Fun	d (BNT0101AL	<u>J)</u>					
/07/2021	Opening Balance				Opening Balance			8,016.83
/07/2021	Bank Data Service	09/11/2022	j.catacutan@connectu saccountants.com.au	Bank Statement	PINNACLE FUND SE Distribution BNT01 50		(8,016.84)	(0.01)
/06/2022	michelle@pamilyaacco untants.com.au	13/02/2023	michelle@pamilyaacco untants.com.au	General Journal	BNT0101AU Year End Accrual		7,225.95	7,225.94
	untants.com.au		untants.com.au				(790.89)	7,225.94
ndal Wholes	sale Property Securities (I	BTA0061AU)						
/07/2021	Opening Balance				Opening Balance			5,279.79
/07/2021	Bank Data Service	09/11/2022	j.catacutan@connectu saccountants.com.au	Bank Statement	PENDAL PENDAL0002316157 50		(5,279.79)	0.00
/06/2022	michelle@pamilyaacco untants.com.au	13/02/2023	michelle@pamilyaacco untants.com.au	General Journal	BTA0061AU Year End Accrual		3,585.22	3,585.22
			a.na.no.oo.maa				(1,694.57)	3,585.22
entham Ws G	Blobal Income Fund (CSA	.0038AU)						
/07/2021	Opening Balance				Opening Balance			514.76
/07/2021	Bank Data Service	09/11/2022	j.catacutan@connectu saccountants.com.au	Bank Statement	FPSL DISTRIBUTIO FPL DI 400259793 50		(514.76)	0.00
/06/2022	michelle@pamilyaacco untants.com.au	13/02/2023	michelle@pamilyaacco untants.com.au	General Journal	CSA0038AU Year End Accrual		179.51	179.51
							(335.25)	179.51
MCO Aust Bo	ond Fd -Ws Class (ETL0	<u>015AU1)</u>						
/07/2021	Opening Balance				Opening Balance			44.89

# **General Ledger - Audit View**



Transaction Date	Transaction Source	Processed Date	Last Modified By	Transaction Type	Description	Units	Amount \$	Balance
07/07/2021	Bank Data Service	09/11/2022	j.catacutan@connectu saccountants.com.au	Bank Statement	PIMCO Funds 800111403 DVND 56		(44.89)	0.00
30/06/2022	michelle@pamilyaacco untants.com.au	13/02/2023	michelle@pamilyaacco untants.com.au	General Journal	ETL0015AU1 Year End Accrual		292.81	292.81
							247.92	292.81
PIMCO Globa	al Bond Fd - Ws Class (ET	<u>L0018AU1)</u>						
01/07/2021	Opening Balance				Opening Balance			115.39
07/07/2021	Bank Data Service	09/11/2022	j.catacutan@connectu saccountants.com.au	Bank Statement	PIMCO Funds 800111403 DVND 56		(115.39)	0.00
30/06/2022	michelle@pamilyaacco untants.com.au	13/02/2023	michelle@pamilyaacco untants.com.au	General Journal	ETL0018AU1 Year End Accrual		239.99	239.99
	untants.com.au		untants.com.au				124.60	239.99
Fidelity Aust E	Equities Fund (FID0008AL	<u>J112)</u>						
01/07/2021	Opening Balance				Opening Balance			4,301.02
16/07/2021	Bank Data Service	09/11/2022	j.catacutan@connectu saccountants.com.au	Bank Statement	FIL RESPONSIBLE FIL0004484474 50		(4,301.02)	0.00
30/06/2022	michelle@pamilyaacco untants.com.au	13/02/2023	michelle@pamilyaacco untants.com.au	General Journal	FID0008AU112 Year End Accrual		10,405.87	10,405.87
							6,104.85	10,405.87
Franklin Globa	al Growth Fund-Cl W (FR	T0009AU1)						
30/06/2022	michelle@pamilyaacco untants.com.au	13/02/2023	michelle@pamilyaacco untants.com.au	General Journal	FRT0009AU1 Year End Accrual		213.28	213.28
	untants.com.au		untants.com.au				213.28	213.28
Greencape Br	roadcap Fund (HOW0034	<u>AU6)</u>						
01/07/2021	Opening Balance				Opening Balance			2,689.70
15/07/2021	Bank Data Service	09/11/2022	j.catacutan@connectu saccountants.com.au	Bank Statement	FPL DISTRIBUTION FPL DI 400319746 50		(2,689.70)	0.00
30/06/2022	michelle@pamilyaac	13/02/2023	michelle@pamilyaac	General Journal	HOW0034AU6 Year End Accrual		8,571.71	8,571.71

# **General Ledger - Audit View**

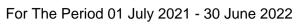


Transaction Date	Transaction Source	Processed Date	Last Modified By	Transaction Type	Description	Units	Amount \$	Balance
	countants.com.au		countants.com.au					
							5,882.01	8,571.7°
Ardea Real O	utcome Fund (HOW0098)	<u>AU31)</u>						
30/06/2022	michelle@pamilyaacco untants.com.au	13/02/2023	michelle@pamilyaacco untants.com.au	General Journal	HOW0098AU31 Year End Accrual		1,809.73	1,809.73
	ditanto.com.ad		anano.com.aa				1,809.73	1,809.73
Investors Mut	ual Australian Share Fund	d (IML0002AU4	)					
01/07/2021	Opening Balance				Opening Balance			2,563.90
12/07/2021	Bank Data Service	09/11/2022	j.catacutan@connectu saccountants.com.au	Bank Statement	INVESTORS MUTUAL Distribution IML00 50		(2,563.89)	0.01
30/06/2022	michelle@pamilyaacco	13/02/2023	michelle@pamilyaacco	General Journal	IML0002AU4 Year End Accrual		5,088.29	5,088.30
	untants.com.au		untants.com.au				2,524.40	5,088.30
Lazard Globa	I Listed Infrastructure (LA	Z0014AU12)						
01/07/2021	Opening Balance				Opening Balance			596.52
15/07/2021	Bank Data Service	09/11/2022	j.catacutan@connectu saccountants.com.au	Bank Statement	LAZARD DD025 DDMAMBOSF-00 50 [Amount Receivable ref 187146970]		(596.52)	0.00
30/06/2022	michelle@pamilyaacco untants.com.au	13/02/2023	michelle@pamilyaacco untants.com.au	General Journal	LAZ0014AU12 Year End Accrual		1,621.85	1,621.85
	untants.com.au		untants.com.au				1,025.33	1,621.85
IFP Global Fra	anchise (MAQ0404AU)							
01/07/2021	Opening Balance				Opening Balance			7,045.77
09/07/2021	Bank Data Service	09/11/2022	j.catacutan@connectu saccountants.com.au	Bank Statement	MIML 1 86734 14378 50		(7,045.77)	0.00
30/06/2022	michelle@pamilyaacco untants.com.au	13/02/2023	michelle@pamilyaacco untants.com.au	General Journal	MAQ0404AU Year End Accrual		15,147.76	15,147.76
	anamo.com.aa		anano.com.aa				8,101.99	15,147.76
Magellan Glol	bal Fund (MGE0001AU)							

# **General Ledger - Audit View**



Transaction Date	Transaction Source	Processed Date	Last Modified By	Transaction Type	Description	Units	Amount \$	Balance
01/07/2021	Opening Balance				Opening Balance			2,166.22
21/07/2021	Bank Data Service	09/11/2022	j.catacutan@connectu saccountants.com.au	Bank Statement	MAGELLAN MAGELLAN0002521527 50		(2,166.22)	0.00
							(2,166.22)	0.00
-	astructure Fd (MGE0002A)	<u>U10)</u>						
01/07/2021	Opening Balance				Opening Balance			1,079.65
21/07/2021	Bank Data Service	09/11/2022	j.catacutan@connectu saccountants.com.au	Bank Statement	MAGELLAN MAGELLAN0002312989 50 [Amount Receivable ref 187355603]		(1,079.65)	0.00
30/06/2022	michelle@pamilyaacco untants.com.au	13/02/2023	michelle@pamilyaacco untants.com.au	General Journal	MGE0002AU10 Year End Accrual		1,035.83	1,035.83
							(43.82)	1,035.83
Platinum - Inte	ernational Fund (PLA0002	<u>AU115)</u>						
01/07/2021	Opening Balance				Opening Balance			1,186.67
14/07/2021	Bank Data Service	09/11/2022	j.catacutan@connectu saccountants.com.au	Bank Statement	PLATINUM INVEST PIF 62759CPAMdis21 50		(1,186.67)	0.00
30/06/2022	michelle@pamilyaacco untants.com.au	13/02/2023	michelle@pamilyaacco	General Journal	PLA0002AU115 Year End Accrual		4,214.93	4,214.93
	untants.com.au		umants.com.au				3,028.26	4,214.93
Platinum - Asi	a Fund (PLA0004AU)							
01/07/2021	Opening Balance				Opening Balance			12,968.06
14/07/2021	Bank Data Service	09/11/2022	j.catacutan@connectu saccountants.com.au	Bank Statement	PLATINUM INVEST PAF 62759CPAMdis21 50		(12,968.06)	0.00
							(12,968.06)	0.00
	Smaller Companies Fund	I (RFA0819AU)	)					
01/07/2021	Opening Balance				Opening Balance			6,687.15
09/07/2021	Bank Data Service	09/11/2022	j.catacutan@connect	Bank Statement	PENDAL PENDAL0002318218 50		(6,687.15)	0.00





Balance	Amount \$	Units	Description	Transaction Type	Last Modified By	Processed Date	Transaction Source	Transaction Date
				ı	usaccountants.com.au			
0.00	(6,687.15)							
					1	I (SSB0014AU)	ywn GlbOpp FxdInc T A C	LeggMsn Bndy
1,072.94			Opening Balance				Opening Balance	01/07/2021
0.00	(1,072.94)		LEGG 10029643/DISTRIB DVND 56	Bank Statement	j.catacutan@connectu saccountants.com.au	09/11/2022	Bank Data Service	13/07/2021
0.00	(1,072.94)							
						HT0015AU25)	p Glbl Prop Sec Fund (Wh	Resolution Ca
232.56			Opening Balance				Opening Balance	01/07/2021
0.00	(232.56)		PINNACLE FUND SE Distribution WHT00 50	Bank Statement	michelle@pamilyaacco	13/02/2023	Bank Data Service	14/07/2021
1,639.60	1,639.60		WHT0015AU25 Year End Accrual	General Journal	michelle@pamilyaaccountants.com.au	13/02/2023	michelle@pamilyaacco untants.com.au	30/06/2022
1,639.60	1,407.04							
						<u>VHT0039AU)</u>	an Shares Income Fund (V	
105.89			Opening Balance				Opening Balance	01/07/2021
0.00	(105.89)		PINNACLE FUND SE Distribution WHT00 50	Bank Statement	michelle@pamilyaaccountants.com.au	13/02/2023	Bank Data Service	09/07/2021
2,981.15	2,981.15		WHT0039AU Year End Accrual	General Journal	michelle@pamilyaacc	13/02/2023	michelle@pamilyaacco	30/06/2022
2,981.15	2,875.26				untants.com.au		untants.com.au	
						<u>)0)</u>	ments (Australian) (7470	anaged Invest
							und (APN0008AU)	APN AREIT F
39,873.09		25,972.57	Opening Balance				Opening Balance	01/07/2021
38,906.91	(966.18)		Revaluation - 27/01/2022 @ \$1.498000 (Exit) - 25,972.570000 Units on hand	System Journal	j.catacutan@connectu saccountants.com.au	09/11/2022	j.catacutan@connectus accountants.com.au	31/01/2022
39,971.79	1,064.88		Revaluation - 24/02/2022 @ \$1.539000 (Exit) - 25,972.570000 Units on hand	System Journal	j.catacutan@connectu saccountants.com.au	09/11/2022	j.catacutan@connectus accountants.com.au	28/02/2022

# **General Ledger - Audit View**




Transaction Date	Transaction Source	Processed Date	Last Modified By	Transaction Type	Description	Units	Amount \$	Balance \$
31/03/2022	j.catacutan@connectus accountants.com.au	09/11/2022	j.catacutan@connectu saccountants.com.au	System Journal	Revaluation - 28/03/2022 @ \$1.577700 (Exit) - 25,972.570000 Units on hand		1,005.13	40,976.92
30/04/2022	j.catacutan@connectus accountants.com.au	09/11/2022	j.catacutan@connectu saccountants.com.au	System Journal	Revaluation - 28/04/2022 @ \$1.584800 (Exit) - 25,972.570000 Units on hand		184.41	41,161.33
31/05/2022	j.catacutan@connectus accountants.com.au	09/11/2022	j.catacutan@connectu saccountants.com.au	System Journal	Revaluation - 27/05/2022 @ \$1.435300 (Exit) - 25,972.570000 Units on hand		(3,882.90)	37,278.43
30/06/2022	j.catacutan@connectus accountants.com.au	09/11/2022	j.catacutan@connectu saccountants.com.au	System Journal	Revaluation - 28/06/2022 @ \$1.360800 (Exit) - 25,972.570000 Units on hand		(1,934.96)	35,343.47
30/06/2022	Michelle Gargar	13/02/2023		System Journal	Revaluation - 30/06/2022 @ \$1.290300 (Custom) - 25,972.570000 Units on hand		(1,831.06)	33,512.41
					20,00 2.00 00000 0000000	25,972.57	(6,360.68)	33,512.41
Hyperion Sma	Il Growth Companies Fur	d (BNT0101AU)	1					
01/07/2021	Opening Balance				Opening Balance	18,473.94		100,289.46
12/10/2021	Bank Data Service	13/02/2023	michelle@pamilyaacco untants.com.au	Bank Statement	FUNDS TFR TO PINNACLE APPLICATION DD	1,725.80	10,000.00	110,289.46
31/01/2022	j.catacutan@connectus accountants.com.au	09/11/2022	j.catacutan@connectu saccountants.com.au	System Journal	Revaluation - 25/01/2022 @ \$5.024100 (Exit) - 18,473.936200 Units on hand		(7,474.56)	102,814.90
28/02/2022	j.catacutan@connectus accountants.com.au	09/11/2022	j.catacutan@connectu saccountants.com.au	System Journal	Revaluation - 24/02/2022 @ \$4.495000 (Exit) - 18,473.936200 Units on hand		(9,774.56)	93,040.34
31/03/2022	j.catacutan@connectus accountants.com.au	09/11/2022	j.catacutan@connectu saccountants.com.au	System Journal	Revaluation - 29/03/2022 @ \$4.675500 (Exit) - 18,473.936200 Units on hand		3,334.55	96,374.89
30/04/2022	j.catacutan@connectus accountants.com.au	09/11/2022	j.catacutan@connectu saccountants.com.au	System Journal	Revaluation - 28/04/2022 @ \$4.278300 (Exit) - 18,473.936200 Units on hand		(7,337.85)	89,037.04
31/05/2022	j.	09/11/2022	j.	System Journal	Revaluation - 27/05/2022 @ \$3.944000		(6,175.84)	82,861.20

# **General Ledger - Audit View**




Transaction Date	Transaction Source	Processed Date	Last Modified By	Transaction Type	Description	Units	Amount \$	Balance
	catacutan@connectusa ccountants.com.au	a	catacutan@connectus accountants.com.au		(Exit) - 18,473.936200 Units on hand			
30/06/2022	j.catacutan@connectus accountants.com.au	s 09/11/2022	j.catacutan@connectu saccountants.com.au	System Journal	Revaluation - 28/06/2022 @ \$3.868900 (Exit) - 18,473.936200 Units on hand		(1,387.39)	81,473.8
30/06/2022	Michelle Gargar	13/02/2023		System Journal	Revaluation - 30/06/2022 @ \$3.349700 (Custom) - 20,199.740400 Units on hand		(13,810.74)	67,663.07
					·	20,199.74	(32,626.39)	67,663.07
Pendal Whole	sale Property Securities	(BTA0061AU)						
01/07/2021	Opening Balance				Opening Balance	56,335.52		42,882.60
31/01/2022	j.catacutan@connectus accountants.com.au	s 09/11/2022	j.catacutan@connectu saccountants.com.au	System Journal	Revaluation - 27/01/2022 @ \$0.659800 (Exit) - 56,335.520000 Units on hand		(5,712.42)	37,170.18
28/02/2022	j.catacutan@connectus accountants.com.au	s 09/11/2022	j.catacutan@connectu saccountants.com.au	System Journal	Revaluation - 24/02/2022 @ \$0.671400 (Exit) - 56,335.520000 Units on hand		653.49	37,823.67
31/03/2022	j.catacutan@connectus accountants.com.au	s 09/11/2022	j.catacutan@connectu saccountants.com.au	System Journal	Revaluation - 29/03/2022 @ \$0.693500 (Exit) - 56,335.520000 Units on hand		1,245.01	39,068.68
30/04/2022	j.catacutan@connectus accountants.com.au	s 09/11/2022	j.catacutan@connectu saccountants.com.au	System Journal	Revaluation - 28/04/2022 @ \$0.692800 (Exit) - 56,335.520000 Units on hand		(39.43)	39,029.25
31/05/2022	j.catacutan@connectus accountants.com.au	s 09/11/2022	j.catacutan@connectu saccountants.com.au	System Journal	Revaluation - 27/05/2022 @ \$0.630700 (Exit) - 56,335.520000 Units on hand		(3,498.44)	35,530.81
30/06/2022	j.catacutan@connectus accountants.com.au	s 09/11/2022	j.catacutan@connectu saccountants.com.au	System Journal	Revaluation - 28/06/2022 @ \$0.601400 (Exit) - 56,335.520000 Units on hand		(1,650.63)	33,880.18
30/06/2022	Michelle Gargar	13/02/2023		System Journal	Revaluation - 30/06/2022 @ \$0.506800 (Custom) - 56,335.520000 Units on hand		(5,329.34)	28,550.84
					50,555.525000 Stille Stilliana	56,335.52	(14,331.76)	28,550.84
Bentham Ws (	Global Income Fund (CS/	A0038AU)						





Transaction Date	Transaction Source	Processed Date	Last Modified By	Transaction Type	Description	Units	Amount \$	Balance \$
01/07/2021	Opening Balance				Opening Balance	45,351.47		47,609.98
31/01/2022	j.catacutan@connectus accountants.com.au	09/11/2022	j.catacutan@connectu saccountants.com.au	System Journal	Revaluation - 25/01/2022 @ \$1.054000 (Exit) - 45,351.473900 Units on hand		190.47	47,800.45
28/02/2022	j.catacutan@connectus accountants.com.au	09/11/2022	j.catacutan@connectu saccountants.com.au	System Journal	Revaluation - 23/02/2022 @ \$1.057400 (Exit) - 45,351.473900 Units on hand		154.20	47,954.65
31/03/2022	j.catacutan@connectus accountants.com.au	09/11/2022	j.catacutan@connectu saccountants.com.au	System Journal	Revaluation - 28/03/2022 @ \$1.056300 (Exit) - 45,351.473900 Units on hand		(49.89)	47,904.76
30/04/2022	j.catacutan@connectus accountants.com.au	09/11/2022	j.catacutan@connectu saccountants.com.au	System Journal	Revaluation - 27/04/2022 @ \$1.052100 (Exit) - 45,351.473900 Units on hand		(190.47)	47,714.29
31/05/2022	j.catacutan@connectus accountants.com.au	09/11/2022	j.catacutan@connectu saccountants.com.au	System Journal	Revaluation - 26/05/2022 @ \$1.038400 (Exit) - 45,351.473900 Units on hand		(621.32)	47,092.97
30/06/2022	j.catacutan@connectus accountants.com.au	09/11/2022	j.catacutan@connectu saccountants.com.au	System Journal	Revaluation - 27/06/2022 @ \$1.011000 (Exit) - 45,351.473900 Units on hand		(1,242.63)	45,850.34
30/06/2022	Michelle Gargar	13/02/2023		System Journal	Revaluation - 30/06/2022 @ \$1.005600 (Custom) - 45,351.473900 Units on hand		(244.90)	45,605.44
					45,551.475500 Offits Off Harid	45,351.47	(2,004.54)	45,605.44
PIMCO Aust E	Bond Fd -Ws Class (ETL00	)15AU1)						
01/07/2021	Opening Balance				Opening Balance	89,667.42		89,165.28
31/01/2022	j.catacutan@connectus accountants.com.au	09/11/2022	j.catacutan@connectu saccountants.com.au	System Journal	Revaluation - 27/01/2022 @ \$0.960300 (Exit) - 89,667.419800 Units on hand		(3,057.66)	86,107.62
28/02/2022	j.catacutan@connectus accountants.com.au	09/11/2022	j.catacutan@connectu saccountants.com.au	System Journal	Revaluation - 24/02/2022 @ \$0.952700 (Exit) - 89,667.419800 Units on hand		(681.47)	85,426.15
31/03/2022	j.catacutan@connect	09/11/2022	j.catacutan@connect	System Journal	Revaluation - 29/03/2022 @ \$0.913200 (Exit) - 89,667.419800 Units on hand		(3,541.86)	81,884.29






Transaction Date	Transaction Source	Processed Date	Last Modified By	Transaction Type	Description	Units	Amount \$	Balance \$
	usaccountants.com.au		usaccountants.com.au					
30/04/2022	j.catacutan@connectus accountants.com.au	09/11/2022	j.catacutan@connectu saccountants.com.au	System Journal	Revaluation - 28/04/2022 @ \$0.904000 (Exit) - 89,667.419800 Units on hand		(824.94)	81,059.35
31/05/2022	j.catacutan@connectus accountants.com.au	09/11/2022	j.catacutan@connectu saccountants.com.au	System Journal	Revaluation - 27/05/2022 @ \$0.897700 (Exit) - 89,667.419800 Units on hand		(564.91)	80,494.44
30/06/2022	j.catacutan@connectus accountants.com.au	09/11/2022	j.catacutan@connectu saccountants.com.au	System Journal	Revaluation - 28/06/2022 @ \$0.873600 (Exit) - 89,667.419800 Units on hand		(2,160.98)	78,333.46
30/06/2022	Michelle Gargar	13/02/2023		System Journal	Revaluation - 30/06/2022 @ \$0.876600 (Custom) - 89.667.419800 Units on hand		269.00	78,602.46
					09,007.419000 Offics off Harid	89,667.42	(10,562.82)	78,602.46
PIMCO Global	Bond Fd - Ws Class (ET	L0018AU1)						
01/07/2021	Opening Balance				Opening Balance	89,671.43		89,527.96
31/01/2022	j.catacutan@connectus accountants.com.au	09/11/2022	j.catacutan@connectu saccountants.com.au	System Journal	Revaluation - 27/01/2022 @ \$0.981200 (Exit) - 89,671.431400 Units on hand		(1,542.35)	87,985.61
28/02/2022	j.catacutan@connectus accountants.com.au	09/11/2022	j.catacutan@connectu saccountants.com.au	System Journal	Revaluation - 24/02/2022 @ \$0.961100 (Exit) - 89,671.431400 Units on hand		(1,802.40)	86,183.21
31/03/2022	j.catacutan@connectus accountants.com.au	09/11/2022	j.catacutan@connectu saccountants.com.au	System Journal	Revaluation - 29/03/2022 @ \$0.943100 (Exit) - 89,671.431400 Units on hand		(1,614.08)	84,569.13
30/04/2022	j.catacutan@connectus accountants.com.au	09/11/2022	j.catacutan@connectu saccountants.com.au	System Journal	Revaluation - 28/04/2022 @ \$0.920100 (Exit) - 89,671.431400 Units on hand		(2,062.45)	82,506.68
31/05/2022	j.catacutan@connectus accountants.com.au	09/11/2022	j.catacutan@connectu saccountants.com.au	System Journal	Revaluation - 27/05/2022 @ \$0.918200 (Exit) - 89,671.431400 Units on hand		(170.37)	82,336.31
30/06/2022	j.catacutan@connect	09/11/2022	j.catacutan@connect	System Journal	Revaluation - 28/06/2022 @ \$0.886700 (Exit) - 89,671.431400 Units on hand		(2,824.65)	79,511.66

# **General Ledger - Audit View**



Transaction Date	Transaction Source	Processed Date	Last Modified By	Transaction Type	Description	Units	Amount \$	Balance \$
	usaccountants.com.au		usaccountants.com.au					
30/06/2022	Michelle Gargar	13/02/2023		System Journal	Revaluation - 30/06/2022 @ \$0.892100 (Custom) - 89.671.431400 Units on hand		484.22	79,995.88
					69,671.431400 Offits off fland	89,671.43	(9,532.08)	79,995.88
Fidelity Aust E	Equities Fund (FID0008A	<u>U112)</u>						
01/07/2021	Opening Balance				Opening Balance	3,095.91		120,838.01
31/01/2022	j.catacutan@connectua accountants.com.au	s 09/11/2022	j.catacutan@connectu saccountants.com.au	System Journal	Revaluation - 27/01/2022 @ \$37.764000 (Exit) - 3,095.910000 Units on hand		(3,924.06)	116,913.95
28/02/2022	j.catacutan@connectua accountants.com.au	s 09/11/2022	j.catacutan@connectu saccountants.com.au	System Journal	Revaluation - 24/02/2022 @ \$38.350200 (Exit) - 3,095.910000 Units on hand		1,814.82	118,728.77
31/03/2022	j.catacutan@connectua accountants.com.au	s 09/11/2022	j.catacutan@connectu saccountants.com.au	System Journal	Revaluation - 29/03/2022 @ \$41.058800 (Exit) - 3,095.910000 Units on hand		8,385.58	127,114.35
30/04/2022	j.catacutan@connectus accountants.com.au	s 09/11/2022	j.catacutan@connectu saccountants.com.au	System Journal	Revaluation - 28/04/2022 @ \$40.167500 (Exit) - 3,095.910000 Units on hand		(2,759.39)	124,354.96
31/05/2022	j.catacutan@connectua accountants.com.au	s 09/11/2022	j.catacutan@connectu saccountants.com.au	System Journal	Revaluation - 27/05/2022 @ \$39.365000 (Exit) - 3,095.910000 Units on hand		(2,484.46)	121,870.50
30/06/2022	j.catacutan@connectus accountants.com.au	s 09/11/2022	j.catacutan@connectu saccountants.com.au	System Journal	Revaluation - 28/06/2022 @ \$36.482600 (Exit) - 3,095.910000 Units on hand		(8,923.65)	112,946.85
30/06/2022	Michelle Gargar	13/02/2023		System Journal	Revaluation - 30/06/2022 @ \$32.190900 (Custom) - 3.095.910000 Units on hand		(13,286.72)	99,660.13
					c,coo.crossc cinic on hand	3,095.91	(21,177.88)	99,660.13
Franklin Globa	al Growth Fund-Cl W (FR	RT0009AU1)						
01/07/2021	Opening Balance				Opening Balance	41,914.66		101,496.35
12/10/2021	Bank Data Service	13/02/2023	michelle@pamilyaacco untants.com.au	Bank Statement	FUNDS TFR TO FRANKLIN INVESTMENTS AUSTRA DD	9,706.09	25,000.00	126,496.35
31/01/2022	j.	09/11/2022	j.	System Journal	Revaluation - 27/01/2022 @ \$2.279900		(5,935.12)	120,561.23





Balance \$	Amount \$	Units	Description	Transaction Type	Last Modified By	Processed Date	Transaction Source	Transaction Date
			(Exit) - 41,914.660000 Units on hand		catacutan@connectus accountants.com.au		catacutan@connectusa ccountants.com.au	
120,867.21	305.98		Revaluation - 24/02/2022 @ \$2.287200 (Exit) - 41,914.660000 Units on hand	System Journal	j.catacutan@connectu saccountants.com.au	09/11/2022	j.catacutan@connectus accountants.com.au	28/02/2022
121,051.63	184.42		Revaluation - 29/03/2022 @ \$2.291600 (Exit) - 41,914.660000 Units on hand	System Journal	j.catacutan@connectu saccountants.com.au	09/11/2022	j.catacutan@connectus accountants.com.au	31/03/2022
116,562.57	(4,489.06)		Revaluation - 28/04/2022 @ \$2.184500 (Exit) - 41,914.660000 Units on hand	System Journal	j.catacutan@connectu saccountants.com.au	09/11/2022	j.catacutan@connectus accountants.com.au	30/04/2022
110,396.93	(6,165.64)		Revaluation - 27/05/2022 @ \$2.037400 (Exit) - 41,914.660000 Units on hand	System Journal	j.catacutan@connectu saccountants.com.au	09/11/2022	j.catacutan@connectus accountants.com.au	31/05/2022
108,087.43	(2,309.50)		Revaluation - 28/06/2022 @ \$1.982300 (Exit) - 41,914.660000 Units on hand	System Journal	j.catacutan@connectu saccountants.com.au	09/11/2022	j.catacutan@connectus accountants.com.au	30/06/2022
101,032.13	(7,055.30)		Revaluation - 30/06/2022 @ \$1.957200 (Custom) - 51,620.750000 Units on hand	System Journal		13/02/2023	Michelle Gargar	30/06/2022
101,032.13	(464.22)	51,620.75	51,020.750000 Offics off Harid					
						<u>AU6)</u>	oadcap Fund (HOW0034)	Greencape Bro
110,049.79		61,466.59	Opening Balance				Opening Balance	01/07/2021
104,757.51	(5,292.28)		Revaluation - 27/01/2022 @ \$1.704300 (Exit) - 61,466.592900 Units on hand	System Journal	j.catacutan@connectu saccountants.com.au	09/11/2022	j.catacutan@connectus accountants.com.au	31/01/2022
105,992.99	1,235.48		Revaluation - 24/02/2022 @ \$1.724400 (Exit) - 61,466.592900 Units on hand	System Journal	j.catacutan@connectu saccountants.com.au	09/11/2022	j.catacutan@connectus accountants.com.au	28/02/2022
112,072.04	6,079.05		Revaluation - 29/03/2022 @ \$1.823300 (Exit) - 61,466.592900 Units on hand	System Journal	j.catacutan@connectu saccountants.com.au	09/11/2022	j.catacutan@connectus accountants.com.au	31/03/2022

# **General Ledger - Audit View**



Transaction Date	Transaction Source	Processed Date	Last Modified By	Transaction Type	Description	Units	Amount \$	Balance \$
30/04/2022	j.catacutan@connectus accountants.com.au	09/11/2022	j.catacutan@connectu saccountants.com.au	System Journal	Revaluation - 28/04/2022 @ \$1.755000 (Exit) - 61,466.592900 Units on hand		(4,198.17)	107,873.87
31/05/2022	j.catacutan@connectus accountants.com.au	09/11/2022	j.catacutan@connectu saccountants.com.au	System Journal	Revaluation - 27/05/2022 @ \$1.711900 (Exit) - 61,466.592900 Units on hand		(2,649.21)	105,224.66
30/06/2022	j.catacutan@connectus accountants.com.au	09/11/2022	j.catacutan@connectu saccountants.com.au	System Journal	Revaluation - 28/06/2022 @ \$1.620200 (Exit) - 61,466.592900 Units on hand		(5,636.49)	99,588.17
30/06/2022	Michelle Gargar	13/02/2023		System Journal	Revaluation - 30/06/2022 @ \$1.443200 (Custom) -		(10,879.58)	88,708.59
					61,466.592900 Units on hand	61,466.59	(21,341.20)	88,708.59
Ardea Real O	utcome Fund (HOW0098)	<u>AU31)</u>						
14/10/2021	Bank Data Service	13/02/2023	michelle@pamilyaacco	Bank Statement	FPL WHOLESALE AP FPL DD 400347390 13	32,047.86	30,000.00	30,000.00
30/06/2022	Michelle Gargar	13/02/2023	untants.com.au	System Journal	Revaluation - 30/06/2022 @ \$0.872300 (Custom) - 32,047.858100 Units on hand		(2,044.65)	27,955.35
						32,047.86	27,955.35	27,955.35
Investors Mut	ual Australian Share Fund	I (IML0002AU4)	1					
01/07/2021	Opening Balance				Opening Balance	19,927.60		58,646.92
31/01/2022	j.catacutan@connectus accountants.com.au	09/11/2022	j.catacutan@connectu saccountants.com.au	System Journal	Revaluation - 27/01/2022 @ \$2.849200 (Exit) - 19,927.596400 Units on hand		(1,869.21)	56,777.71
28/02/2022	j.catacutan@connectus accountants.com.au	09/11/2022	j.catacutan@connectu saccountants.com.au	System Journal	Revaluation - 24/02/2022 @ \$2.978900 (Exit) - 19,927.596400 Units on hand		2,584.61	59,362.32
31/03/2022	j.catacutan@connectus accountants.com.au	09/11/2022	j.catacutan@connectu saccountants.com.au	System Journal	Revaluation - 29/03/2022 @ \$3.087100 (Exit) - 19,927.596400 Units on hand		2,156.16	61,518.48
30/04/2022	j.catacutan@connectus accountants.com.au	09/11/2022	j.catacutan@connectu saccountants.com.au	System Journal	Revaluation - 28/04/2022 @ \$3.119500 (Exit) - 19,927.596400 Units on hand		645.66	62,164.14

# **General Ledger - Audit View**




Transaction Date	Transaction Source	Processed Date	Last Modified By	Transaction Type	Description	Units	Amount \$	Balance \$
31/05/2022	j.catacutan@connectus accountants.com.au	09/11/2022	j.catacutan@connectu saccountants.com.au	System Journal	Revaluation - 27/05/2022 @ \$3.100200 (Exit) - 19,927.596400 Units on hand		(384.61)	61,779.53
30/06/2022	j.catacutan@connectus accountants.com.au	09/11/2022	j.catacutan@connectu saccountants.com.au	System Journal	Revaluation - 28/06/2022 @ \$2.996100 (Exit) - 19,927.596400 Units on hand		(2,074.46)	59,705.07
30/06/2022	Michelle Gargar	13/02/2023		System Journal	Revaluation - 30/06/2022 @ \$2.687300 (Custom) - 19,927.596400 Units on hand		(6,153.64)	53,551.43
						19,927.60	(5,095.49)	53,551.43
	Listed Infrastructure (LA	<u> 20014AU12)</u>			Occasion Polonos	00 007 00		00 000 47
01/07/2021	Opening Balance	00/44/0000		Overtone January	Opening Balance	20,967.29	200 75	28,226.17
31/01/2022	j.catacutan@connectus accountants.com.au	5 09/11/2022	j.catacutan@connectu saccountants.com.au	System Journal	Revaluation - 27/01/2022 @ \$1.390400 (Exit) - 20,967.291000 Units on hand		926.75	29,152.92
28/02/2022	j.catacutan@connectus accountants.com.au	3 09/11/2022	j.catacutan@connectu saccountants.com.au	System Journal	Revaluation - 24/02/2022 @ \$1.340600 (Exit) - 20,967.291000 Units on hand		(1,044.17)	28,108.75
31/03/2022	j.catacutan@connectus accountants.com.au	3 09/11/2022	j.catacutan@connectu saccountants.com.au	System Journal	Revaluation - 29/03/2022 @ \$1.443600 (Exit) - 20,967.291000 Units on hand		2,159.63	30,268.38
30/04/2022	j.catacutan@connectus accountants.com.au	s 09/11/2022	j.catacutan@connectu saccountants.com.au	System Journal	Revaluation - 28/04/2022 @ \$1.494900 (Exit) - 20,967.291000 Units on hand		1,075.62	31,344.00
31/05/2022	j.catacutan@connectus accountants.com.au	3 09/11/2022	j.catacutan@connectu saccountants.com.au	System Journal	Revaluation - 27/05/2022 @ \$1.475700 (Exit) - 20,967.291000 Units on hand		(402.57)	30,941.43
30/06/2022	j.catacutan@connectus accountants.com.au	s 09/11/2022	j.catacutan@connectu saccountants.com.au	System Journal	Revaluation - 28/06/2022 @ \$1.415900 (Exit) - 20,967.291000 Units on hand		(1,253.84)	29,687.59
30/06/2022	Michelle Gargar	13/02/2023		System Journal	Revaluation - 30/06/2022 @ \$1.403300 (Custom) - 20.967.291000 Units on hand		(264.19)	29,423.40
					20,307.231000 Offits Off flatio	20,967.29	1,197.23	29,423.40

# **General Ledger - Audit View**




Transaction Date	Transaction Source	Processed Date	Last Modified By	Transaction Type	Description	Units	Amount \$	Balance \$
IFP Global Fra	anchise (MAQ0404AU)							
01/07/2021	Opening Balance				Opening Balance	50,424.36		122,964.84
31/01/2022	j.catacutan@connectus accountants.com.au	s 09/11/2022	j.catacutan@connectu saccountants.com.au	System Journal	Revaluation - 27/01/2022 @ \$2.623900 (Exit) - 50,424.360000 Units on hand		9,343.64	132,308.48
28/02/2022	j.catacutan@connectus accountants.com.au	s 09/11/2022	j.catacutan@connectu saccountants.com.au	System Journal	Revaluation - 24/02/2022 @ \$2.629800 (Exit) - 50,424.360000 Units on hand		297.50	132,605.98
31/03/2022	j.catacutan@connectus accountants.com.au	s 09/11/2022	j.catacutan@connectu saccountants.com.au	System Journal	Revaluation - 29/03/2022 @ \$2.615500 (Exit) - 50,424.360000 Units on hand		(721.07)	131,884.91
30/04/2022	j.catacutan@connectus accountants.com.au	s 09/11/2022	j.catacutan@connectu saccountants.com.au	System Journal	Revaluation - 28/04/2022 @ \$2.624300 (Exit) - 50,424.360000 Units on hand		443.74	132,328.65
31/05/2022	j.catacutan@connectus accountants.com.au	s 09/11/2022	j.catacutan@connectu saccountants.com.au	System Journal	Revaluation - 27/05/2022 @ \$2.536300 (Exit) - 50,424.360000 Units on hand		(4,437.35)	127,891.30
30/06/2022	j.catacutan@connectus accountants.com.au	s 09/11/2022	j.catacutan@connectu saccountants.com.au	System Journal	Revaluation - 28/06/2022 @ \$2.467400 (Exit) - 50,424.360000 Units on hand		(3,474.23)	124,417.07
30/06/2022	Michelle Gargar	13/02/2023		System Journal	Revaluation - 30/06/2022 @ \$2.149100 (Custom) - 50,424.360000 Units on hand		(16,050.08)	108,366.99
					,	50,424.36	(14,597.85)	108,366.99
Magellan Glob	oal Fund (MGE0001AU)							
01/07/2021	Opening Balance				Opening Balance	42,474.89		114,155.52
12/10/2021	Bank Data Service	13/02/2023	michelle@pamilyaacco untants.com.au	Bank Statement	FUNDS TFR TO MAGELLAN ASSET MANAGEMENT L DD	11,088.52	30,000.00	144,155.52
31/01/2022	j.catacutan@connectus accountants.com.au	s 09/11/2022	j.catacutan@connectu saccountants.com.au	System Journal	Revaluation - 27/01/2022 @ \$2.639200 (Exit) - 42,474.891700 Units on hand		(2,055.79)	142,099.73
28/02/2022	j.catacutan@connect	09/11/2022	j.catacutan@connect	System Journal	Revaluation - 24/02/2022 @ \$2.562400 (Exit) - 42,474.891700 Units on hand		(3,262.07)	138,837.66





Transaction Date	Transaction Source	Processed Date	Last Modified By	Transaction Type	Description	Units	Amount \$	Balance \$
	usaccountants.com.au		usaccountants.com.au					
07/03/2022	Bank Data Service	13/02/2023	michelle@pamilyaacco untants.com.au	Bank Statement	MAGELLAN MAGELLAN0002890376 50 (Auto reprocessed due to distribution entered / deleted on 30/06/2022)	(53,563.42)	(110,000.00)	28,837.66
07/03/2022	SYSTEM	13/02/2023		System Journal	Unrealised Gain writeback as at 07/03/2022		(28,837.66)	0.00
31/03/2022	j.catacutan@connectus accountants.com.au	3 09/11/2022	j.catacutan@connectu saccountants.com.au	System Journal	Revaluation - 29/03/2022 @ \$2.514900 (Exit) - 42,474.891700 Units on hand		(2,017.55)	(2,017.55)
30/04/2022	j.catacutan@connectus accountants.com.au	s 09/11/2022	j.catacutan@connectu saccountants.com.au	System Journal	Revaluation - 28/04/2022 @ \$2.525900 (Exit) - 42,474.891700 Units on hand		467.22	(1,550.33)
31/05/2022	j.catacutan@connectus accountants.com.au	s 09/11/2022	j.catacutan@connectu saccountants.com.au	System Journal	Revaluation - 27/05/2022 @ \$2.417000 (Exit) - 42,474.891700 Units on hand		(4,625.52)	(6,175.85)
30/06/2022	j.catacutan@connectus accountants.com.au	s 09/11/2022	j.catacutan@connectu saccountants.com.au	System Journal	Revaluation - 28/06/2022 @ \$2.332900 (Exit) - 42,474.891700 Units on hand		(3,572.14)	(9,747.99)
30/06/2022	Michelle Gargar	13/02/2023		System Journal	Revaluation - 30/06/2022 @ \$0.000000 - 0.000000 Units on hand		9,747.99	0.00
						0.00	(114,155.52)	0.00
Magellan Infra	astructure Fd (MGE0002/	<u>\U10)</u>						
01/07/2021	Opening Balance				Opening Balance	39,839.69		51,540.61
31/01/2022	j.catacutan@connectus accountants.com.au	s 09/11/2022	j.catacutan@connectu saccountants.com.au	System Journal	Revaluation - 27/01/2022 @ \$1.326900 (Exit) - 39,839.693900 Units on hand		1,322.68	52,863.29
28/02/2022	j.catacutan@connectus accountants.com.au	s 09/11/2022	j.catacutan@connectu saccountants.com.au	System Journal	Revaluation - 24/02/2022 @ \$1.289300 (Exit) - 39,839.693900 Units on hand		(1,497.97)	51,365.32
31/03/2022	j.catacutan@connectus accountants.com.au	s 09/11/2022	j.catacutan@connectu saccountants.com.au	System Journal	Revaluation - 29/03/2022 @ \$1.408500 (Exit) - 39,839.693900 Units on hand		4,748.89	56,114.21
30/04/2022	j.	09/11/2022	j.	System Journal	Revaluation - 28/04/2022 @ \$1.435900		1,091.61	57,205.82



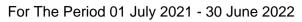


Balance \$	Amount \$	Units	Description	Transaction Type	Last Modified By	Processed Date	Transaction Source	Transaction Date
			(Exit) - 39,839.693900 Units on hand		catacutan@connectus accountants.com.au		catacutan@connectusa ccountants.com.au	
56,508.62	(697.20)		Revaluation - 26/05/2022 @ \$1.418400 (Exit) - 39,839.693900 Units on hand	System Journal	j.catacutan@connectu saccountants.com.au	09/11/2022	j.catacutan@connectus accountants.com.au	31/05/2022
53,887.17	(2,621.45)		Revaluation - 24/06/2022 @ \$1.352600 (Exit) - 39,839.693900 Units on hand	System Journal	j.catacutan@connectu saccountants.com.au	09/11/2022	j.catacutan@connectus accountants.com.au	30/06/2022
52,843.37	(1,043.80)		Revaluation - 30/06/2022 @ \$1.326400 (Custom) - 39.839.693900 Units on hand	System Journal		13/02/2023	Michelle Gargar	30/06/2022
52,843.37	1,302.76	39,839.69	55,555.555555 Crinto Ori Maria					
						<u>AU115)</u>	ernational Fund (PLA0002	Platinum - Inte
39,924.73		18,523.98	Opening Balance				Opening Balance	01/07/2021
41,141.76	1,217.03		Revaluation - 27/01/2022 @ \$2.221000 (Exit) - 18,523.980000 Units on hand	System Journal	j.catacutan@connectu saccountants.com.au	09/11/2022	j.catacutan@connectus accountants.com.au	31/01/2022
39,530.17	(1,611.59)		Revaluation - 24/02/2022 @ \$2.134000 (Exit) - 18,523.980000 Units on hand	System Journal	j.catacutan@connectu saccountants.com.au	09/11/2022	j.catacutan@connectus accountants.com.au	28/02/2022
36,566.34	(2,963.83)		Revaluation - 29/03/2022 @ \$1.974000 (Exit) - 18,523.980000 Units on hand	System Journal	j.catacutan@connectu saccountants.com.au	09/11/2022	j.catacutan@connectus accountants.com.au	31/03/2022
37,248.02	681.68		Revaluation - 28/04/2022 @ \$2.010800 (Exit) - 18,523.980000 Units on hand	System Journal	j.catacutan@connectu saccountants.com.au	09/11/2022	j.catacutan@connectus accountants.com.au	30/04/2022
38,422.44	1,174.42		Revaluation - 27/05/2022 @ \$2.074200 (Exit) - 18,523.980000 Units on hand	System Journal	j.catacutan@connectu saccountants.com.au	09/11/2022	j.catacutan@connectus accountants.com.au	31/05/2022
38,070.48	(351.96)		Revaluation - 28/06/2022 @ \$2.055200 (Exit) - 18,523.980000 Units on hand	System Journal	j.catacutan@connectu saccountants.com.au	09/11/2022	j.catacutan@connectus accountants.com.au	30/06/2022

# **General Ledger - Audit View**



Transaction Date	Transaction Source	Processed Date	Last Modified By	Transaction Type	Description	Units	Amount \$	Balance \$
30/06/2022	Michelle Gargar	13/02/2023		System Journal	Revaluation - 30/06/2022 @ \$1.801200 (Custom) - 18,523.980000 Units on hand		(4,705.09)	33,365.39
						18,523.98	(6,559.34)	33,365.39
Platinum - Asi	a Fund (PLA0004AU)							
01/07/2021	Opening Balance				Opening Balance	24,051.90		65,476.49
08/10/2021	Bank Data Service	13/02/2023	michelle@pamilyaacco untants.com.au	Bank Statement	PLATINUM INVEST PLAT62759PAF CWDL 50	(24,051.90)	(60,000.00)	5,476.49
08/10/2021	SYSTEM	13/02/2023		System Journal	Unrealised Gain writeback as at 08/10/2021		(5,476.49)	0.00
31/01/2022	j.catacutan@connectus accountants.com.au	s 09/11/2022	j.catacutan@connectu saccountants.com.au	System Journal	Revaluation - 27/01/2022 @ \$2.572500 (Exit) - 24,051.900000 Units on hand		(3,602.98)	(3,602.98)
28/02/2022	j.catacutan@connectus accountants.com.au	s 09/11/2022	j.catacutan@connectu saccountants.com.au	System Journal	Revaluation - 24/02/2022 @ \$2.489400 (Exit) - 24,051.900000 Units on hand		(1,998.71)	(5,601.69)
31/03/2022	j.catacutan@connectus accountants.com.au	s 09/11/2022	j.catacutan@connectu saccountants.com.au	System Journal	Revaluation - 29/03/2022 @ \$2.226500 (Exit) - 24,051.900000 Units on hand		(6,323.24)	(11,924.93)
30/04/2022	j.catacutan@connectus accountants.com.au	s 09/11/2022	j.catacutan@connectu saccountants.com.au	System Journal	Revaluation - 28/04/2022 @ \$2.214500 (Exit) - 24,051.900000 Units on hand		(288.63)	(12,213.56)
31/05/2022	j.catacutan@connectus accountants.com.au	s 09/11/2022	j.catacutan@connectu saccountants.com.au	System Journal	Revaluation - 27/05/2022 @ \$2.169900 (Exit) - 24,051.900000 Units on hand		(1,072.71)	(13,286.27)
30/06/2022	j.catacutan@connectus accountants.com.au	s 09/11/2022	j.catacutan@connectu saccountants.com.au	System Journal	Revaluation - 28/06/2022 @ \$2.344300 (Exit) - 24,051.900000 Units on hand		4,194.65	(9,091.62)
30/06/2022	Michelle Gargar	13/02/2023		System Journal	Revaluation - 30/06/2022 @ \$0.000000 - 0.000000 Units on hand		9,091.62	0.00
						0.00	(65,476.49)	0.00
Pendal Wsale	Smaller Companies Fun	d (RFA0819AU	)					
01/07/2021	Opening Balance				Opening Balance	25,143.69		58,803.55
08/10/2021	Bank Data Service	13/02/2023	michelle@pamilyaac	Bank Statement	pendal pendal000002574763 50	(25,143.69)	(62,376.48)	(3,572.93)






Transaction Date	Transaction Source	Processed Date	Last Modified By	Transaction Type	Description	Units	Amount \$	Balance \$
			countants.com.au					
08/10/2021	SYSTEM	13/02/2023		System Journal	Unrealised Gain writeback as at 08/10/2021		3,572.93	0.00
31/01/2022	j.catacutan@connectus accountants.com.au	09/11/2022	j.catacutan@connectu saccountants.com.au	System Journal	Revaluation - 27/01/2022 @ \$2.229500 (Exit) - 25,143.690000 Units on hand		(2,745.69)	(2,745.69)
28/02/2022	j.catacutan@connectus accountants.com.au	09/11/2022	j.catacutan@connectu saccountants.com.au	System Journal	Revaluation - 24/02/2022 @ \$2.240200 (Exit) - 25,143.690000 Units on hand		269.03	(2,476.66)
31/03/2022	j.catacutan@connectus accountants.com.au	09/11/2022	j.catacutan@connectu saccountants.com.au	System Journal	Revaluation - 29/03/2022 @ \$2.379800 (Exit) - 25,143.690000 Units on hand		3,510.06	1,033.40
30/04/2022	j.catacutan@connectus accountants.com.au	09/11/2022	j.catacutan@connectu saccountants.com.au	System Journal	Revaluation - 28/04/2022 @ \$2.326200 (Exit) - 25,143.690000 Units on hand		(1,347.70)	(314.30)
31/05/2022	j.catacutan@connectus accountants.com.au	09/11/2022	j.catacutan@connectu saccountants.com.au	System Journal	Revaluation - 27/05/2022 @ \$2.139100 (Exit) - 25,143.690000 Units on hand		(4,704.38)	(5,018.68)
30/06/2022	j.catacutan@connectus accountants.com.au	09/11/2022	j.catacutan@connectu saccountants.com.au	System Journal	Revaluation - 28/06/2022 @ \$1.997400 (Exit) - 25,143.690000 Units on hand		(3,562.86)	(8,581.54)
30/06/2022	Michelle Gargar	13/02/2023		System Journal	Revaluation - 30/06/2022 @ \$0.000000 - 0.000000 Units on hand		8,581.54	0.00
						0.00	(58,803.55)	0.00
LeggMsn Bnd	ywn GlbOpp FxdInc T A (	CI (SSB0014AU	)					
01/07/2021	Opening Balance				Opening Balance	28,426.40		35,011.09
31/01/2022	j.catacutan@connectus accountants.com.au	09/11/2022	j.catacutan@connectu saccountants.com.au	System Journal	Revaluation - 27/01/2022 @ \$1.149620 (Exit) - 28,426.396000 Units on hand		(2,331.54)	32,679.55
28/02/2022	j.catacutan@connectus accountants.com.au	09/11/2022	j.catacutan@connectu saccountants.com.au	System Journal	Revaluation - 24/02/2022 @ \$1.130290 (Exit) - 28,426.396000 Units on hand		(549.48)	32,130.07
31/03/2022	j.	09/11/2022	j.	System Journal	Revaluation - 29/03/2022 @ \$1.142680		352.20	32,482.27

# **General Ledger - Audit View**



Transaction Date	Transaction Source	Processed Date	Last Modified By	Transaction Type	Description	Units	Amount \$	Balance \$
	catacutan@connectusa ccountants.com.au	a	catacutan@connectus accountants.com.au		(Exit) - 28,426.396000 Units on hand			
30/04/2022	j.catacutan@connectus accountants.com.au	3 09/11/2022	j.catacutan@connectu saccountants.com.au	System Journal	Revaluation - 28/04/2022 @ \$1.094300 (Exit) - 28,426.396000 Units on hand		(1,375.26)	31,107.01
31/05/2022	j.catacutan@connectus accountants.com.au	s 09/11/2022	j.catacutan@connectu saccountants.com.au	System Journal	Revaluation - 27/05/2022 @ \$1.096410 (Exit) - 28,426.396000 Units on hand		59.97	31,166.98
30/06/2022	j.catacutan@connectus accountants.com.au	s 09/11/2022	j.catacutan@connectu saccountants.com.au	System Journal	Revaluation - 28/06/2022 @ \$1.047150 (Exit) - 28,426.396000 Units on hand		(1,400.28)	29,766.70
30/06/2022	Michelle Gargar	13/02/2023		System Journal	Revaluation - 30/06/2022 @ \$1.049330 (Exit) -		61.97	29,828.67
					28,426.396000 Units on hand	28,426.40	(5,182.42)	29,828.67
Resolution Ca	p Glbl Prop Sec Fund (W	/HT0015AU25)						
01/07/2021	Opening Balance				Opening Balance	31,886.06		59,206.04
12/10/2021	Bank Data Service	13/02/2023	michelle@pamilyaacco untants.com.au	Bank Statement	FUNDS TFR TO PINNACLE APPLICATION DD	10,382.60	20,000.00	79,206.04
31/01/2022	j.catacutan@connectus accountants.com.au	3 09/11/2022	j.catacutan@connectu saccountants.com.au	System Journal	Revaluation - 27/01/2022 @ \$1.911100 (Exit) - 31,886.060500 Units on hand		1,731.41	80,937.45
28/02/2022	j.catacutan@connectus accountants.com.au	s 09/11/2022	j.catacutan@connectu saccountants.com.au	System Journal	Revaluation - 24/02/2022 @ \$1.888100 (Exit) - 31,886.060500 Units on hand		(733.38)	80,204.07
31/03/2022	j.catacutan@connectus accountants.com.au	s 09/11/2022	j.catacutan@connectu saccountants.com.au	System Journal	Revaluation - 29/03/2022 @ \$2.059500 (Exit) - 31,886.060500 Units on hand		5,465.27	85,669.34
30/04/2022	j.catacutan@connectus accountants.com.au	s 09/11/2022	j.catacutan@connectu saccountants.com.au	System Journal	Revaluation - 28/04/2022 @ \$2.035300 (Exit) - 31,886.060500 Units on hand		(771.64)	84,897.70
31/05/2022	j.catacutan@connectus accountants.com.	s 09/11/2022	j.catacutan@connectu saccountants.com.	System Journal	Revaluation - 27/05/2022 @ \$1.861100 (Exit) - 31,886.060500 Units on hand		(5,554.55)	79,343.15





Transaction Date	Transaction Source	Processed Date	Last Modified By	Transaction Type	Description	Units	Amount \$	Balance
	au		au					
30/06/2022	j.catacutan@connectus accountants.com.au	09/11/2022	j.catacutan@connectu saccountants.com.au	System Journal	Revaluation - 28/06/2022 @ \$1.729300 (Exit) - 31,886.060500 Units on hand		(4,202.59)	75,140.56
30/06/2022	Michelle Gargar	13/02/2023		System Journal	Revaluation - 30/06/2022 @ \$1.658600 (Custom) - 42,268.659300 Units on hand		(5,033.76)	70,106.80
						42,268.66	10,900.76	70,106.80
Plato Australia	an Shares Income Fund (\	<u> </u>						
01/07/2021	Opening Balance				Opening Balance	58,170.98		76,454.12
12/10/2021	Bank Data Service	13/02/2023	michelle@pamilyaacco untants.com.au	Bank Statement	FUNDS TFR TO PINNACLE APPLICATION DD	19,598.62	25,000.00	101,454.12
31/01/2022	j.catacutan@connectus accountants.com.au	09/11/2022	j.catacutan@connectu saccountants.com.au	System Journal	Revaluation - 27/01/2022 @ \$1.182300 (Exit) - 58,170.982400 Units on hand		(7,678.57)	93,775.55
28/02/2022	j.catacutan@connectus accountants.com.au	09/11/2022	j.catacutan@connectu saccountants.com.au	System Journal	Revaluation - 24/02/2022 @ \$1.235000 (Exit) - 58,170.982400 Units on hand		3,065.61	96,841.16
31/03/2022	j.catacutan@connectus accountants.com.au	09/11/2022	j.catacutan@connectu saccountants.com.au	System Journal	Revaluation - 29/03/2022 @ \$1.326600 (Exit) - 58,170.982400 Units on hand		5,328.47	102,169.63
30/04/2022	j.catacutan@connectus accountants.com.au	09/11/2022	j.catacutan@connectu saccountants.com.au	System Journal	Revaluation - 28/04/2022 @ \$1.251300 (Exit) - 58,170.982400 Units on hand		(4,380.28)	97,789.35
31/05/2022	j.catacutan@connectus accountants.com.au	09/11/2022	j.catacutan@connectu saccountants.com.au	System Journal	Revaluation - 27/05/2022 @ \$1.223100 (Exit) - 58,170.982400 Units on hand		(1,640.42)	96,148.93
30/06/2022	j.catacutan@connectus accountants.com.au	09/11/2022	j.catacutan@connectu saccountants.com.au	System Journal	Revaluation - 28/06/2022 @ \$1.166600 (Exit) - 58,170.982400 Units on hand		(3,286.66)	92,862.27
30/06/2022	Michelle Gargar	13/02/2023		System Journal	Revaluation - 30/06/2022 @ \$1.082900 (Custom) - 77,769.602700 Units on hand		(8,645.57)	84,216.70
					77,703.002700 Offits Off Hariu	77,769.60	7,762.58	84,216.70

# **General Ledger - Audit View**



Transaction Date	Transaction Source	Processed Date	Last Modified By	Transaction Type	Description	Units	Amount \$	Balance \$
GST Payable/Re	fundable (84000)							
GST Payable/l	Refundable (84000)							
01/07/2021	Opening Balance				Opening Balance			301.36
16/07/2021	Bank Data Service	13/02/2023	michelle@pamilyaacco untants.com.au	Bank Statement	JUNE 2021 IMS FEE DT		324.63	625.99
14/10/2021	Bank Data Service	13/02/2023	michelle@pamilyaacco untants.com.au	Bank Statement	SEPT 2021 IMS FEE DT		325.76	951.75
22/10/2021	Bank Data Service	13/02/2023	michelle@pamilyaacco untants.com.au	Bank Statement	IP PLACEMENT INV 10516 DT		22.64	974.39
14/01/2022	Bank Data Service	13/02/2023	michelle@pamilyaacco untants.com.au	Bank Statement	DECEMBER 2021 IMS FEE DT		328.23	1,302.62
23/02/2022	Bank Data Service	13/02/2023	michelle@pamilyaacco untants.com.au	Bank Statement	ATO ATO87599423058I001 50		(301.00)	1,001.62
14/04/2022	Bank Data Service	13/02/2023	michelle@pamilyaacco untants.com.au	Bank Statement	30 MARCH 2022 IMS FEE DT		319.84	1,321.46
							1,020.10	1,321.46
Income Tax Pay	able/Refundable (85000	<u>0)</u>						
Income Tax Pa	ayable/Refundable (8500	00)						
01/07/2021	Opening Balance				Opening Balance			2,531.68
23/02/2022	Bank Data Service	13/02/2023	michelle@pamilyaacco untants.com.au	Bank Statement	ATO ATO002000016233683 50		(2,531.68)	0.00
30/06/2022	Michelle Gargar	13/02/2023		System Journal	Create Entries - Franking Credits Adjustment - 30/06/2022		9,515.21	9,515.21
30/06/2022	Michelle Gargar	13/02/2023		System Journal	Create Entries - Foreign Credits Adjustment - 30/06/2022		313.03	9,828.24
30/06/2022	Michelle Gargar	13/02/2023		System Journal	Create Entries - Income Tax Expense - 30/06/2022		(3,755.10)	6,073.14
							3,541.46	6,073.14

### **Trial Balance**

As at 30 June 2022

Last Year



Credits

**Debits** 

Units

	23800	Distributions Received	\$	\$
(0.407.00)				0.407.00
(2,167.68)	23800/APN0008AU	APN AREIT Fund		2,167.68
(8,106.50)	23800/BNT0101AU	Hyperion Small Growth Companies Fund		7,225.95
(5,854.41)	23800/BTA0061AU	Pendal Wholesale Property Securities		4,255.59
(2,845.80)	23800/CSA0038AU	Bentham Ws Global Income Fund		1,487.28
(1,358.07)	23800/ETL0015AU1	PIMCO Aust Bond Fd -Ws Class		533.92
(2,196.88)	23800/ETL0018AU1	PIMCO Global Bond Fd - Ws Class		456.94
(5,247.89)	23800/FID0008AU112	Fidelity Aust Equities Fund		13,668.70
	23800/FRT0009AU1	Franklin Global Growth Fund-Cl W		213.28
(6,879.87)	23800/HOW0034AU6	Greencape Broadcap Fund		10,464.33
	23800/HOW0098AU31	Ardea Real Outcome Fund		2,099.88
(3,161.72)	23800/IML0002AU4	Investors Mutual Australian Share Fund		6,283.95
(882.88)	23800/LAZ0014AU12	Lazard Global Listed Infrastructure		2,289.48
(7,045.77)	23800/MAQ0404AU	IFP Global Franchise		15,147.76
(4,238.99)	23800/MGE0001AU	Magellan Global Fund		2,731.73
(2,159.30)	23800/MGE0002AU10	Magellan Infrastructure Fd		2,095.55
(1,186.67)	23800/PLA0002AU115	Platinum - International Fund		4,214.93
(12,968.06)	23800/PLA0004AU	Platinum - Asia Fund		
(7,944.33)	23800/RFA0819AU	Pendal Wsale Smaller Companies Fund		
(2,561.74)	23800/SSB0014AU	LeggMsn Bndywn GlbOpp FxdInc T A		522.25
(1,003.34)	23800/WHT0015AU25	Resolution Cap Glbl Prop Sec Fund		2,323.14
(3,380.90)	23800/WHT0039AU	Plato Australian Shares Income Fund		10,160.41
(122,456.13)	24700	Changes in Market Values of Investments	225,995.90	
	25000	Interest Received		
(126.47)	25000/Macquarie - Cash Man	Macquarie - Cash Management Account		142.32
3,267.00	30100	Accountancy Fees	3,542.00	
275.00	30200	Administration Costs	275.00	
259.00	30400	ATO Supervisory Levy	259.00	

**Account Name** 

### **Trial Balance**

As at 30 June 2022



Credits	Units Debits	Account Name	Code	ast Year
•	<b>\$</b> 495.00	Auditor's Remuneration	30700	495.00
	493.00			495.00
		nvestment Expenses		
	18,054.84	nvestment Expenses	37500/00017	17,965.76
		Pensions Paid	41600	
	27,000.00	Pensions Paid) Story, Fay - Pension Pension)	41600/STOFAY00001P	22,500.00
	27,000.00	Pensions Paid) Story, Fay - Pension Reversionary Death Benefit Pension)	41600/STOFAY00006P	22,500.00
6,073.14		ncome Tax Expense	48500	(2,531.68)
208,063.53		Profit/Loss Allocation Account	49000	139,043.32
		Opening Balance	50010	
513,300.26		Opening Balance) Story, Fay - Pension (Pension)	50010/STOFAY00001P	(476,562.95)
517,063.78		Opening Balance) Story, Fay - Pension (Reversionary Death Benefit Pension)	50010/STOFAY00006P	(479,917.93)
593,153.6		Opening Balance) Story, Lisa Jane - Accumulation	50010/STOLIS00001A	(527,993.51)
		Share of Profit/(Loss)	53100	
	47,189.71	Share of Profit/(Loss)) Story, Fay - Pension (Pension)	53100/STOFAY00001P	(59,237.31)
	47,536.13	Share of Profit/(Loss)) Story, Fay - Pension (Reversionary Death Benefit Pension)	53100/STOFAY00006P	(59,645.85)
	55,582.59	Share of Profit/(Loss)) Story, Lisa Jane Accumulation	53100/STOLIS00001A	(67,142.26)
		ncome Tax	53330	
	3,755.10	Income Tax) Story, Lisa Jane - Accumulation	53330/STOLIS00001A	1,982.10
		Pensions Paid	54160	
	27,000.00	Pensions Paid) Story, Fay - Pension Pension)	54160/STOFAY00001P	22,500.00
	27,000.00	Pensions Paid) Story, Fay - Pension Reversionary Death Benefit Pension)	54160/STOFAY00006P	22,500.00
		Bank Accounts	60400	
	230,636.41	Macquarie - CMA	60400/MBL961202850	111,693.72
		Distributions Receivable	61800	
	180.64	APN AREIT Fund	61800/APN0008AU	180.64
	7,225.94	Hyperion Small Growth Companies Fund	61800/BNT0101AU	8,016.83

### **Trial Balance**

As at 30 June 2022



_				
\$				
3,585.22		Pendal Wholesale Property Securities	61800/BTA0061AU	5,279.79
179.51		Bentham Ws Global Income Fund	61800/CSA0038AU	514.76
292.81		PIMCO Aust Bond Fd -Ws Class	61800/ETL0015AU1	44.89
239.99		PIMCO Global Bond Fd - Ws Class	61800/ETL0018AU1	115.39
10,405.87		Fidelity Aust Equities Fund	61800/FID0008AU112	4,301.02
213.28		Franklin Global Growth Fund-Cl W	61800/FRT0009AU1	0.00
8,571.71		Greencape Broadcap Fund	61800/HOW0034AU6	2,689.70
1,809.73		Ardea Real Outcome Fund	61800/HOW0098AU31	
5,088.30		Investors Mutual Australian Share Fund	61800/IML0002AU4	2,563.90
1,621.85		Lazard Global Listed Infrastructure	61800/LAZ0014AU12	596.52
15,147.76		IFP Global Franchise	61800/MAQ0404AU	7,045.77
		Magellan Global Fund	61800/MGE0001AU	2,166.22
1,035.83		Magellan Infrastructure Fd	61800/MGE0002AU10	1,079.65
4,214.93		Platinum - International Fund	61800/PLA0002AU115	1,186.67
		Platinum - Asia Fund	61800/PLA0004AU	12,968.06
		Pendal Wsale Smaller Companies	61800/RFA0819AU	6,687.15
		LeggMsn Bndywn GlbOpp FxdInc T A	61800/SSB0014AU	1,072.94
1,639.60		Resolution Cap Glbl Prop Sec Fund	61800/WHT0015AU25	232.56
2,981.15		Plato Australian Shares Income Fund	61800/WHT0039AU	105.89
		Managed Investments (Australian)	74700	
33,512.41	25,972.5700	APN AREIT Fund	74700/APN0008AU	39,873.09
67,663.07	20,199.7404	Hyperion Small Growth Companies	74700/BNT0101AU	100,289.46
28,550.84	56,335.5200	Pendal Wholesale Property Securities	74700/BTA0061AU	42,882.60
45,605.44	45,351.4739	Bentham Ws Global Income Fund	74700/CSA0038AU	47,609.98
78,602.46	89,667.4198	PIMCO Aust Bond Fd -Ws Class	74700/ETL0015AU1	89,165.28
79,995.88	89,671.4314	PIMCO Global Bond Fd - Ws Class	74700/ETL0018AU1	89,527.96
99,660.13	3,095.9100	Fidelity Aust Equities Fund	74700/FID0008AU112	120,838.01
101,032.13	51,620.7500	Franklin Global Growth Fund-Cl W	74700/FRT0009AU1	101,496.35
	292.81 239.99 10,405.87 213.28 8,571.71 1,809.73 5,088.30 1,621.85 15,147.76 1,035.83 4,214.93 1,639.60 2,981.15 33,512.41 67,663.07 28,550.84 45,605.44 78,602.46 79,995.88 99,660.13	292.81 239.99 10,405.87 213.28 8,571.71 1,809.73 5,088.30 1,621.85 15,147.76  1,035.83 4,214.93  1,639.60 2,981.15  25,972.5700 33,512.41 20,199.7404 67,663.07 56,335.5200 28,550.84 45,351.4739 45,605.44 89,667.4198 78,602.46 89,671.4314 79,995.88 3,095.9100 99,660.13	PIMCO Aust Bond Fd - Ws Class         292.81           PIMCO Global Bond Fd - Ws Class         239.99           Fidelity Aust Equities Fund         10,405.87           Franklin Global Growth Fund-Cl W         213.28           Greencape Broadcap Fund         8,571.71           Ardea Real Outcome Fund         1,809.73           Investors Mutual Australian Share Fund         5,088.30           Lazard Global Listed Infrastructure         1,621.85           IFP Global Franchise         15,147.76           Magellan Global Fund         4,214.93           Magellan Infrastructure Fd         1,035.83           Platinum - International Fund         4,214.93           Platinum - Asia Fund         4,214.93           Platinum - Bndywn GlbOpp FxdInc T A CI         1           Resolution Cap GlbI Prop Sec Fund         1,639.60           Plato Australian Shares Income Fund         2,981.15           Managed Investments (Australian)         25,972.5700         33,512.41           Hyperion Small Growth Companies Fund         20,199.7404         67,663.07           Fund         26,335.5200         28,550.84           Bentham Ws Global Income Fund         45,351.4739         45,605.44           PIMCO Aust Bond Fd - Ws Class         89,677.14314         79,995.88	61800/ETL0015AU1         PIMCO Aust Bond Fd -Ws Class         292.81           61800/ETL0018AU1         PIMCO Global Bond Fd -Ws Class         239.99           61800/FID0008AU112         Fidelity Aust Equities Fund         10,405.87           61800/FRT0009AU1         Franklin Global Growth Fund-Cl W         213.28           61800/HOW0034AU6         Greencape Broadcap Fund         8,571.71           61800/HOW0098AU31         Ardea Real Outcome Fund         1,809.73           61800/IML0002AU4         Investors Mutual Australian Share Fund         5,088.30           61800/IML0002AU4         Investors Mutual Australian Share Fund         1,621.85           61800/MAQ0404AU         IFP Global Franchise         15,147.76           61800/MGE0001AU         Magellan Global Fund         11,035.83           61800/MGE0002AU10         Magellan Infrastructure Fd         1,035.83           61800/PLA0002AU15         Platinum - International Fund         4,214.93           61800/PLA0004AU         Platinum - Asia Fund         4,214.93           61800/RFA0819AU         Pendal Wsale Smaller Companies Fund         1,639.60           61800/WHT0015AU25         Resolution Cap Glib Prop Sec Fund         1,639.60           61800/WHT0039AU         Plato Australian Shares Income Fund         25,972.5700         33,512.41 <tr< td=""></tr<>

### **Trial Balance**

As at 30 June 2022



Last Year	Code	Account Name	Units	Debits	Credits
				\$	\$
110,049.79	74700/HOW0034AU6	Greencape Broadcap Fund	61,466.5929	88,708.59	
	74700/HOW0098AU31	Ardea Real Outcome Fund	32,047.8581	27,955.35	
58,646.92	74700/IML0002AU4	Investors Mutual Australian Share Fund	19,927.5964	53,551.43	
28,226.17	74700/LAZ0014AU12	Lazard Global Listed Infrastructure	20,967.2910	29,423.40	
122,964.84	74700/MAQ0404AU	IFP Global Franchise	50,424.3600	108,366.99	
114,155.52	74700/MGE0001AU	Magellan Global Fund	0.0000		0.00
51,540.61	74700/MGE0002AU10	Magellan Infrastructure Fd	39,839.6939	52,843.37	
39,924.73	74700/PLA0002AU115	Platinum - International Fund	18,523.9800	33,365.39	
65,476.49	74700/PLA0004AU	Platinum - Asia Fund	0.0000		0.00
58,803.55	74700/RFA0819AU	Pendal Wsale Smaller Companies Fund	0.0000		0.00
0.00	74700/SCH0101AU	Schroder Wholesale Aust Equity Fund	0.0010		0.00
35,011.09	74700/SSB0014AU	LeggMsn Bndywn GlbOpp FxdInc T A Cl	28,426.3960	29,828.67	
59,206.04	74700/WHT0015AU25	Resolution Cap Glbl Prop Sec Fund	42,268.6593	70,106.80	
76,454.12	74700/WHT0039AU	Plato Australian Shares Income Fund	77,769.6027	84,216.70	
301.36	84000	GST Payable/Refundable		1,321.46	
2,531.68	85000	Income Tax Payable/Refundable		6,073.14	
				1,926,139.45	1,926,139.45
				1,920,139.43	1,920,139.45

Current Year Profit/(Loss): (214,136.67)