Trial Balance

Last Year	Code	Account Name	Units	Debits	Credits
				\$	\$
	24200	Contributions			
(27,500.00)	24200/KHAARI00001A	(Contributions) Khan, Arifa - Accumulation			27,500.00
(27,500.00)	24200/KHAHAR00001A	(Contributions) Khan, Harrison - Accumulation			27,510.28
(27,500.00)	24200/KHAMAZ00001A	(Contributions) Khan, Mazahir - Accumulation			27,500.00
(27,500.00)	24200/KHAOMA00001A	(Contributions) Khan, Omar - Accumulation			27,500.00
(17,144.09)	24700	Changes in Market Values of Investments			373,612.90
	25000	Interest Received			
(1.92)	25000/CBA10187728	CBA 1018 7728			30.59
(1.00)	26600	Other Income Non-Taxable			
	28000	Property Income			
(248,070.31)	28000/KHAN0001	80-82 Appin Road, Appin NSW			258,830.14
	30100	Accountancy Fees		2,750.00	
259.00	30400	ATO Supervisory Levy		259.00	
385.00	30700	Auditor's Remuneration			
	33400	Depreciation			
48,879.47	33400/KHAN0002	80-82 Appin Road, Appin NSW - Building Construction Cost		48,879.47	
948.16	33400/KHAN0003_AIRCO NDITIO	Airconditioning - Split Systems - Appin Road		758.53	
42.96	33400/KHAN0003_BATH ROOMEXH	Bathroom Exhaust Fans - Appin Road		34.36	
58.72	33400/KHAN0003_BOILI NG/CHI	Boiling / Chilled Water Unit - Appin Road		46.98	
880.56	33400/KHAN0003_CARP	Carpet - Appin Road		704.44	
160.93		Emergency System (Communication) -		133.58	
174.87		Appin Road Extinguishers - Appin Road		152.14	
105.69	_	Fire Hoses and Nozzles - Appin Road		84.56	
438.84		Fire Indicator Panel - Appin Road		364.24	
1,035.13	NDICAT 33400/KHAN0003_GENE	Generator - Appin Road		931.61	
191.23	RATOR-A 33400/KHAN0003_LIGHT	Light Fittings - Appin Road		114.74	
46.97		Motor to Auto Door/Gate - Appin Road		37.58	
325.43	RTOAUTO 33400/KHAN0003_PUMP	Pumps - Appin Road		299.39	
1,725.29	S-APPIN 33400/KHAN0003_SWITC	Switchboard - Appin Road		1,552.76	
578.77	_	Ventillation Fans - Appin Road		520.89	
880.56	LLATIO 33400/KHAN0003_VINYL-	Vinyl - Appin Road		704.44	
383.41	APPIN 33400/KHAN0003_WATE RPUMPS-	Water Pumps - Appin Road		345.06	

Trial Balance

st Year	Code	Account Name	Units Debits	Credits
			\$	\$
287.10	33400/KHAN0003_WATE RTANK-G	Water Tank - Galvanised - Appin Road	264.13	
	41600	Pensions Paid		
213,520.00	41600/KHAMAZ00002P	(Pensions Paid) Khan, Mazahir - Pension (Account Based Pension)	100,900.00	
13,160.00	41600/KHAMAZ00003P	(Pensions Paid) Khan, Mazahir - Pension (Account Based Pension 2)	155,800.00	
	41930	Property Expenses - Agents Management Fees		
5,445.96	41930/KHAN0001	80-82 Appin Road, Appin NSW	5,682.76	
	41960	Property Expenses - Council Rates & Taxes		
8,576.10	41960/KHAN0001	80-82 Appin Road, Appin NSW	8,658.61	
	41980	Property Expenses - Insurance Premium		
13,144.91	41980/KHAN0001	80-82 Appin Road, Appin NSW	16,424.71	
	42020	Property Expenses - Land Tax		
9,348.00	42020/KHAN0001	80-82 Appin Road, Appin NSW	7,369.30	
	42060	Property Expenses - Repairs		
6,742.00	42060/KHAN0001	Maintenance 80-82 Appin Road, Appin NSW	15,024.57	
	42150	Property Expenses - Water Rates		
3,100.85	42150/KHAN0001	80-82 Appin Road, Appin NSW	4,170.92	
	44000	Excess Contributions Tax		
	44000/KHAARI00001A	(Excess Contributions Tax) Khan, Arifa -	1,006.50	
30,627.30	48500	Income Tax Expense	31,499.25	
13,764.11	49000	Profit/Loss Allocation Account	337,009.39	
	50010	Opening Balance		
(1,850,186.92)	50010/KHAARI00001A	(Opening Balance) Khan, Arifa - Accumulation		1,934,621.58
(134,235.49)	50010/KHAHAR00001A	(Opening Balance) Khan, Harrison - Accumulation		162,073.9
(369,169.47)	50010/KHAMAZ00001A	(Opening Balance) Khan, Mazahir - Accumulation		404,989.3
(1,051,894.63)	50010/KHAMAZ00002P	(Opening Balance) Khan, Mazahir - Pension (Account Based Pension)		874,003.6
(526,206.95)	50010/KHAMAZ00003P	(Opening Balance) Khan, Mazahir - Pension (Account Based Pension 2)		532,987.59
(404,080.35)	50010/KHAOMA00001A	(Opening Balance) Khan, Omar - Accumulation		440,861.8
	52420	Contributions		
(27,500.00)	52420/KHAARI00001A	(Contributions) Khan, Arifa - Accumulation		27,500.00
(27,500.00)	52420/KHAHAR00001A	(Contributions) Khan, Harrison - Accumulation		27,510.28
(27,500.00)	52420/KHAMAZ00001A	(Contributions) Khan, Mazahir - Accumulation		27,500.00
(27.500.00)	52420/KHAOMA00001A	(Contributions) Khan, Omar - Accumulation		27,500.00

Trial Balance

Credits	Debits	Units	Account Name	Code	Last Year
\$	\$				
			Share of Profit/(Loss)	53100	
237,505.86			(Share of Profit/(Loss)) Khan, Arifa - Accumulation	53100/KHAARI00001A	(70,500.95)
20,028.75			(Share of Profit/(Loss)) Khan, Harrison - Accumulation	53100/KHAHAR00001A	(5,154.29)
50,329.97			(Share of Profit/(Loss)) Khan, Mazahir - Accumulation	53100/KHAMAZ00001A	(14,367.57)
96,685.17			(Share of Profit/(Loss)) Khan, Mazahir - Pension (Account Based Pension)	53100/KHAMAZ00002P	(35,629.00)
57,247.12			(Share of Profit/(Loss)) Khan, Mazahir - Pension (Account Based Pension 2)	53100/KHAMAZ00003P	(19,940.64)
54,407.99			(Share of Profit/(Loss)) Khan, Omar - Accumulation	53100/KHAOMA00001A	(15,478.96)
			Income Tax	53330	
	9,832.00		(Income Tax) Khan, Arifa - Accumulation	53330/KHAARI00001A	9,441.29
	829.46		(Income Tax) Khan, Harrison - Accumulation	53330/KHAHAR00001A	690.83
	2,083.40		(Income Tax) Khan, Mazahir - Accumulation	53330/KHAMAZ00001A	1,922.73
	2,254.39		(Income Tax) Khan, Omar - Accumulation	53330/KHAOMA00001A	2,072.48
			Contributions Tax	53800	
	4,125.00		(Contributions Tax) Khan, Arifa - Accumulation	53800/KHAARI00001A	4,125.00
	4,124.99		(Contributions Tax) Khan, Harrison - Accumulation	53800/KHAHAR00001A	4,125.00
	4,124.99		(Contributions Tax) Khan, Mazahir - Accumulation	53800/KHAMAZ00001A	4,125.01
	4,125.02		(Contributions Tax) Khan, Omar - Accumulation	53800/KHAOMA00001A	4,124.96
			Pensions Paid	54160	
	100,900.00		(Pensions Paid) Khan, Mazahir - Pension (Account Based Pension)	54160/KHAMAZ00002P	213,520.00
	155,800.00		(Pensions Paid) Khan, Mazahir - Pension (Account Based Pension 2)	54160/KHAMAZ00003P	13,160.00
			Excess Contributions Tax	55100	
	1,006.50		(Excess Contributions Tax) Khan, Arifa - Accumulation	55100/KHAARI00001A	
			Bank Accounts	60400	
	76,899.46		CBA 1018 7728	60400/CBA10187728	68,920.12
	385.00		Formation Expenses	64000	385.00
			Plant and Equipment (at written down value) - Unitised	76550	
	3,034.13	1.0000	Airconditioning - Split Systems - Appin Road	76550/KHAN0003_AIRCO NDITIO	5,926.03
	137.46	1.0000	Bathroom Exhaust Fans - Appin Road	76550/KHAN0003_BATH ROOMEXH	268.48
	187.92	1.0000	Boiling / Chilled Water Unit - Appin Road	76550/KHAN0003_BOILI NG/CHI	367.02
	2,817.78	1.0000	Carpet - Appin Road	76550/KHAN0003_CARP ET-APPI	5,503.47
	652.16	1.0000	Emergency System (Communication) - Appin Road		1,140.57
	1,018.15	1.0000	Extinguishers - Appin Road		1,546.16

Trial Balance

As at 30 June 2023

Credits	Debits	Units	Account Name	Code	Last Year
\$	\$				
	338.22	1.0000	Fire Hoses and Nozzles - Appin Road	76550/KHAN0003_FIREH OSESAN	660.59
	1,778.36	1.0000	Fire Indicator Panel - Appin Road	76550/KHAN0003_FIREI NDICAT	3,110.17
	8,384.53	1.0000	Generator - Appin Road	76550/KHAN0003_GENE RATOR-A	11,501.41
	172.10	1.0000	Light Fittings - Appin Road	76550/KHAN0003_LIGHT FITTIN	796.78
	150.31	1.0000	Motor to Auto Door/Gate - Appin Road	76550/KHAN0003_MOTO RTOAUTO	293.58
	3,443.00	1.0000	Pumps - Appin Road	76550/KHAN0003_PUMP S-APPIN	4,421.54
	13,974.80	1.0000	Switchboard - Appin Road	76550/KHAN0003_SWITC HBOARD	·
	4,688.02	1.0000	Ventillation Fans - Appin Road	76550/KHAN0003_VENTI LLATIO	6,430.76
	2,817.78	1.0000	Vinyl - Appin Road	76550/KHAN0003_VINYL- APPIN	5,503.47
	3,105.58	1.0000	Water Pumps - Appin Road	76550/KHAN0003_WATE RPUMPS-	4,260.06
	3,037.53	1.0000	Water Tank - Galvanised - Appin Road	76550/KHAN0003_WATE RTANK-G	3,900.83
			Real Estate Properties (Australian - Non Residential)	77250	
	3,068,799.65	1.0000	80-82 Appin Road, Appin NSW	77250/KHAN0001	2,579,414.32
	1,509,146.52	1.0000	80-82 Appin Road, Appin NSW - Building Construction Cost	77250/KHAN0002	1,655,784.93
	1,030.32		GST Payable/Refundable	84000	1,022.10
209.22			Income in Advance	84500	
3,743.25			Income Tax Payable/Refundable	85000	(3,414.30)
6,939.00			PAYG Instalment Payable	86000	0.00
2,750.00			Sundry Creditors	88000	(21,400.00)
5,810.00			Activity Statement Account	88005	(5,975.00)
5,737,688.44	5,737,688.44	•			

Current Year Profit/(Loss): 368,508.64

Khan Family Superannuation Fund Interest Reconciliation Report

For The Period 01 July 2022 - 30 June 2023

Date	Payment Amount	Gross Interest	TFN Withheld	Foreign Income	Foreign Credits	
Bank Accounts						
CBA10187728 CBA 1018 7728						
01/07/2022	1.25	1.25				
01/08/2022	5.04	5.04				
01/09/2022	0.86	0.86				
01/12/2022	1.19	1.19				
01/01/2023	1.20	1.20				
01/02/2023	5.05	5.05				
01/03/2023	11.37	11.37				
01/04/2023	0.28	0.28				
01/05/2023	1.97	1.97				
01/06/2023	2.38	2.38				
	30.59	30.59				
	30.59	30.59				
TOTAL	30.59	30.59				

Tax Return Reconciliation

	Totals	Tax Return Label
Gross Interest	30.59	11C

Depreciation Schedule

For The Period 01 July 2022 - 30 June 2023

	Purchase Date	Cost									
Plant and Equipme	Date		Opening Written Down Value	Disposals/ Decrease	Additions/ Increase	Total Value For Depreciation ¹	Method	Rate	Calculated Depreciation ²	Posted Depreciation ³	Closing Written Down Value
iant and Equipm	nent (at written o	down value) - U	Jnitised								
Airconditioning	g - Split Systems	- Appin Road									
	19/09/2014	21,431.70	3,792.66			3,792.66	Diminishing Value	20.00 %	758.53	758.53	3,034.13
Bathroom Exha	aust Fans - Appir	n Road									
	19/09/2014	970.95	171.82			171.82	Diminishing Value	20.00 %	34.36	34.36	137.46
Boiling / Chilled	d Water Unit - Ap	ppin Road									
	19/09/2014	1,327.31	234.90			234.90	Diminishing Value	20.00 %	46.98	46.98	187.92
Carpet - Appin	Road										
	19/09/2014	19,903.49	3,522.22			3,522.22	Diminishing Value	20.00 %	704.44	704.44	2,817.78
Emergency Sy	stem (Communic	cation) - Appin I	Road								
	19/09/2014	3,338.73	785.74			785.74	Diminishing Value	17.00 %	133.58	133.58	652.16
Extinguishers -	- Appin Road										
	19/09/2014	3,452.59	1,170.29			1,170.29	Diminishing Value	13.00 %	152.14	152.14	1,018.15
Fire Hoses and	d Nozzles - Appir	n Road									
	19/09/2014	2,389.04	422.78			422.78	Diminishing Value	20.00 %	84.56	84.56	338.22
Fire Indicator F	Panel - Appin Roa	ad									
	19/09/2014	9,104.26	2,142.60			2,142.60	Diminishing Value	17.00 %	364.24	364.24	1,778.36
Generator - Ap	opin Road										
	19/09/2014	21,127.44	9,316.14			9,316.14	Diminishing Value	10.00 %	931.61	931.61	8,384.53
Light Fittings -	Appin Road										
	19/09/2014	14,900.44	286.84			286.84	Diminishing Value	40.00 %	114.74	114.74	172.10

					Adjustments			Deprecia	tion		
Investment	Purchase Date	Cost	Opening Written Down Value	Disposals/ Decrease	Additions/ Increase	Total Value For Depreciation ¹	Method	Rate	Calculated Depreciation ²	Posted Depreciation ³	Closing Written Down Value
Motor to A	uto Door/Gate - Ap	pin Road									
	19/09/2014	1,061.73	187.89			187.89	Diminishing Value	20.00 %	37.58	37.58	150.31
Pumps - A	ppin Road										
	19/09/2014	7,155.62	3,742.39			3,742.39	Diminishing Value	8.00 %	299.39	299.39	3,443.00
Switchboa	rd - Appin Road										
	19/09/2014	35,213.87	15,527.56			15,527.56	Diminishing Value	10.00 %	1,552.76	1,552.76	13,974.80
Ventillation	n Fans - Appin Roa	d									
	19/09/2014	11,812.92	5,208.91			5,208.91	Diminishing Value	10.00 %	520.89	520.89	4,688.02
Vinyl - App	in Road										
	19/09/2014	19,903.49	3,522.22			3,522.22	Diminishing Value	20.00 %	704.44	704.44	2,817.78
Water Pum	nps - Appin Road										
	19/09/2014	7,825.47	3,450.64			3,450.64	Diminishing Value	10.00 %	345.06	345.06	3,105.58
Water Tan	k - Galvanised - Ap	pin Road									
	19/09/2014	6,312.93	3,301.66			3,301.66	Diminishing Value	8.00 %	264.13	264.13	3,037.53
		187,231.98	56,787.26			56,787.26				7,049.43	49,737.83
Real Estate Pr	roperties (Australi	an - Non Reside	ential)								
80-82 Appi	in Road, Appin NS	W - Building Con	struction Cost								
	19/09/2014	1,955,178.87	1,558,025.99			1,955,178.87	Prime Cost	2.50 %	48,879.47	48,879.47	1,509,146.52
		1,955,178.87	1,558,025.99			1,955,178.87				48,879.47	1,509,146.52
		2,142,410.85	1,614,813.25			2,011,966.13				55,928.90	1,558,884.35

¹ Amounts have been pro rated based on number of days in the year

Depreciation/Capital Works calculated as per depreciation method
 Depreciation amounts posted to the ledger

Contributions Breakdown Report

For The Period 01 July 2022 - 30 June 2023

Summary

Member	D.O.B	Age (at 30/06/2022)	Total Super Balance (at 30/06/2022) *1	Concessional	Non-Concessional	Other	Reserves	Total
Khan, Arifa	12/08/1963	58	1,934,621.58	27,500.00	0.00	0.00	0.00	27,500.00
Khan, Harrison	25/10/1998	23	162,073.95	27,500.00	10.28	0.00	0.00	27,510.28
Khan, Mazahir	03/07/1953	68	1,811,980.52	27,500.00	0.00	0.00	0.00	27,500.00
Khan, Omar	04/02/1991	31	440,861.87	27,500.00	0.00	0.00	0.00	27,500.00
All Members			_	110,000.00	10.28	0.00	0.00	110,010.28

^{*1} TSB can include information external to current fund's transaction records. The amount is per individual across all funds.

Contribution Caps

Member	Contribution Type	Contributions	Сар	Current Position
Khan, Arifa	Concessional	27,500.00	27,500.00	At Limit
	Non-Concessional	0.00	0.00	Total Super Balance Over TBC
Khan, Harrison	Concessional	27,500.00	27,500.00	At Limit
	Non-Concessional	10.28	110,000.00	109,989.72 Below Cap
Khan, Mazahir	Concessional	27,500.00	27,500.00	At Limit
	Non-Concessional	0.00	0.00	Total Super Balance Over TBC
Khan, Omar	Concessional	27,500.00	27,500.00	At Limit
	Non-Concessional	0.00	110,000.00	110,000.00 Below Cap

Carry Forward Unused Concessional Contribution Cap

Member	2018	2019	2020	2021	2022	2023	Current Position
Khan, Arifa							
Concessional Contribution Cap	25,000.00	25,000.00	25,000.00	25,000.00	27,500.00	27,500.00	
Concessional Contribution	25,000.00	25,000.00	24,500.00	25,000.00	27,500.00	27,500.00	
Unused Concessional Contribution	0.00	0.00	500.00	0.00	0.00	0.00	
Cumulative Carry Forward Unused	N/A	0.00	0.00	0.00	0.00	0.00	
Maximum Cap Available	25,000.00	25,000.00	25,000.00	25,000.00	27,500.00	27,500.00	At Limit
Total Super Balance	1,344,710.64	1,437,708.16	1,582,574.00	1,753,499.72	1,850,186.92	1,934,621.58	

Khan, Harrison							
Concessional Contribution Cap	25,000.00	25,000.00	25,000.00	25,000.00	27,500.00	27,500.00	
Concessional Contribution	25,000.00	25,000.00	25,000.00	25,000.00	27,500.00	27,500.00	
Unused Concessional Contribution	0.00	0.00	0.00	0.00	0.00	0.00	
Cumulative Carry Forward Unused	N/A	0.00	0.00	0.00	0.00	0.00	
Maximum Cap Available	25,000.00	25,000.00	25,000.00	25,000.00	27,500.00	27,500.00	At Limit
Total Super Balance	29,720.19	52,587.49	78,701.30	108,535.91	134,235.49	162,073.95	
Khan, Mazahir							
Concessional Contribution Cap	25,000.00	25,000.00	25,000.00	25,000.00	27,500.00	27,500.00	
Concessional Contribution	25,000.00	25,000.00	25,000.00	25,000.00	27,500.00	27,500.00	
Unused Concessional Contribution	0.00	0.00	0.00	0.00	0.00	0.00	
Cumulative Carry Forward Unused	N/A	0.00	0.00	0.00	0.00	0.00	
Maximum Cap Available	25,000.00	25,000.00	25,000.00	25,000.00	27,500.00	27,500.00	At Limit
Total Super Balance	2,186,907.37	2,234,241.81	2,171,099.44	2,124,675.80	1,947,271.05	1,811,980.52	
Khan, Omar							
Concessional Contribution Cap	25,000.00	25,000.00	25,000.00	25,000.00	27,500.00	27,500.00	
Concessional Contribution	25,000.00	25,000.00	24,509.34	25,490.66	27,500.00	27,500.00	
Unused Concessional Contribution	0.00	0.00	490.66	0.00	0.00	0.00	
Cumulative Carry Forward Unused	N/A	0.00	0.00	490.66	0.00	0.00	
Maximum Cap Available	25,000.00	25,000.00	25,000.00	25,490.66	27,500.00	27,500.00	At Limit
Total Super Balance	237,015.32	270,940.92	315,649.33	367,336.92	404,080.35	440,861.87	

NCC Bring Forward Caps

Member	Bring Forward Cap	2020	2021	2022	2023	Total	Current Position
Khan, Arifa	N/A	0.00	0.00	0.00	0.00	N/A	Bring Forward Not Triggered
Khan, Harrison	N/A	0.00	0.00	0.00	10.28	N/A	Bring Forward Not Triggered
Khan, Mazahir	N/A	0.00	0.00	0.00	0.00	N/A	Bring Forward Not Triggered
Khan, Omar	N/A	0.00	0.00	0.00	0.00	N/A	Bring Forward Not Triggered

Khan, Arifa

			Ledger I	Data			SuperStream Data				
Date	Transaction Description	Contribution Type	Concessional	Non- Concession	Other	Reserves	Contribution	Employer	Concessional	Non- Concess	Other
28/10/2022	AK Super NETBANK TFR	Personal - Concessional	4,800.00								
28/02/2023	AK Super NETBANK TFR	Personal - Concessional	500.00								
13/06/2023	AK Super NETBANK TFR	Personal - Concessional	3,600.00								
30/06/2023	AK Super NETBANK TFR	Personal - Concessional	18,600.00								
Total - Khan,	Arifa		27,500.00	0.00	0.00	0.00			0.00	0.00	0.00

Khan, Harrison

			Ledger I	Data		SuperStream Data			n Data		
Date	Transaction Description	Contribution Type	Concessional	Non- Concession	Other	Reserves	Contribution	Employer	Concessional	Non- Concess	Other
29/07/2022	ATO0010000170917 07 ATO	Employer	302.82				Employer	THE TRUSTEE FOR KHAN FAMILY TRUST	302.82		
28/09/2022	ATO0090000170810 87 ATO	Employer	302.82				Employer	THE TRUSTEE FOR KHAN FAMILY TRUST	302.82		
09/10/2022	ATO0020000174429 68 ATO	Employer	302.82								
10/10/2022							Employer	THE TRUSTEE FOR KHAN FAMILY TRUST	302.82		
06/11/2022	ATO0011000169692 50 ATO	Employer	454.23								
07/11/2022							Employer	THE TRUSTEE FOR KHAN FAMILY TRUST	454.23		
18/01/2023	ATO0010000180031 74 ATO	Employer	605.64				Employer	THE TRUSTEE FOR KHAN FAMILY TRUST	605.64		
25/01/2023	2023012510100541 61 TOP QUARTILE MAN	Employer	15.08				Employer	The Trustee for Pittwater Pharmacy Service Unit Trust	15.08		
02/02/2023	ATO00700001734	Employer	43.20				Employer	M CHEN & X	43.20		

Total - Khan	, Harrison		27,500.00	10.28	0.00	0.00			4,097.75	0.00	0.00
30/06/2023	HK Super NETBANK TFR	Personal - Non- Concessional		10.28							
30/06/2023	HK Super NETBANK TFR	Personal - Concessional	23,391.97								
30/06/2023	ATO0090000179418 46 ATO	Employer	605.64				Employer	THE TRUSTEE FOR KHAN FAMILY TRUST	605.64		
12/05/2023	QUICKSPR3475098 123 QUICKSUPER	Employer	30.84				Employer	THE UNIVERSITY OF NEWCASTLE	30.84		
05/05/2023	ATO0011000173978 88 ATO	Employer	454.23				Employer	THE TRUSTEE FOR KHAN FAMILY TRUST	454.23		
03/05/2023	ATO0070000175679 56 ATO	Employer	20.57				Employer	M CHEN & X ZHANG	20.57		
28/04/2023	QUICKSPR3463990 563 QUICKSUPER	Employer	10.28								
14/04/2023	QUICKSPR3453730 882 QUICKSUPER	Employer	20.56				Employer	THE UNIVERSITY OF NEWCASTLE	20.56		
14/04/2023	ATO0011000173469 51 ATO	Employer	302.82				Employer	THE TRUSTEE FOR KHAN FAMILY TRUST	302.82		
31/03/2023	QUICKSPR3443469 520 QUICKSUPER	Employer	30.84				Employer	THE UNIVERSITY OF NEWCASTLE	30.84		
10/03/2023	ATO0011000172578 97 ATO	Employer	302.82				Employer	THE TRUSTEE FOR KHAN FAMILY TRUST	302.82		
10/02/2023	ATO0011000172030 08 ATO	Employer	302.82				Employer	THE TRUSTEE FOR KHAN FAMILY TRUST	302.82		
	4728 ATO							ZHANG			

Khan, Mazahir

			Ledger D	ata			SuperStream Data				
Date	Transaction Description	Contribution Type	Concessional	Non- Concession	Other	Reserves	Contribution	Employer	Concessional	Non- Concess	Other
29/07/2022	ATO0010000170917 06 ATO	Employer	1,211.49				Employer	THE TRUSTEE FOR KHAN FAMILY TRUST	1,211.49		
28/09/2022	ATO0090000170810 86 ATO	Employer	1,211.49				Employer	THE TRUSTEE FOR KHAN FAMILY TRUST	1,211.49		
09/10/2022	ATO00200001744	Employer	1,211.49								

	2967 ATO										
10/10/2022							Employer	THE TRUSTEE FOR KHAN FAMILY TRUST	1,211.49		
06/11/2022	ATO0011000169692 49 ATO	Employer	1,817.24								
07/11/2022							Employer	THE TRUSTEE FOR KHAN FAMILY TRUST	1,817.24		
18/01/2023	ATO0010000180031 73 ATO	Employer	2,422.98				Employer	THE TRUSTEE FOR KHAN FAMILY TRUST	2,422.98		
10/02/2023	ATO0011000172030 07 ATO	Employer	1,211.49				Employer	THE TRUSTEE FOR KHAN FAMILY TRUST	1,211.49		
10/03/2023	ATO0011000172578 96 ATO	Employer	1,211.49				Employer	THE TRUSTEE FOR KHAN FAMILY TRUST	1,211.49		
14/04/2023	ATO0011000173469 50 ATO	Employer	1,211.49				Employer	THE TRUSTEE FOR KHAN FAMILY TRUST	1,211.49		
05/05/2023	ATO0011000173978 87 ATO	Employer	1,817.24				Employer	THE TRUSTEE FOR KHAN FAMILY TRUST	1,817.24		
30/06/2023	ATO0090000179418 45 ATO	Employer	2,422.98				Employer	THE TRUSTEE FOR KHAN FAMILY TRUST	2,422.98		
30/06/2023	MK Super NETBANK TFR	Personal - Concessional	11,750.62								
Total - Khan	, Mazahir		27,500.00	0.00	0.00	0.00			15,749.38	0.00	0.00

Khan, Omar

		Ledger Data					SuperStream Data				
Date	Transaction Description	Contribution Type	Concessional	Non- Concession	Other	Reserves	Contribution	Employer	Concessional	Non- Concess	Other
16/08/2022	QUICKSPR3276431 942 QUICKSUPER	Employer	743.75				Employer	DEVICE TECHNOLOGIES AUSTRALIA PTY LTD	743.75		
02/09/2022	QUICKSPR3289613 012 QUICKSUPER	Employer	918.78				Employer	DEVICE TECHNOLOGIES AUSTRALIA PTY LTD	918.78		

Total - Khan,	Omar		27,500.00	0.00	0.00	0.00			8,236.68	0.00	0.00
30/06/2023	OK Super NETBANK TFR	Personal - Concessional	19,263.32								
15/06/2023	QUICKSPR3500523 027 QUICKSUPER	Employer	787.50				Employer	PROOFPOINT PTY LTD	787.50		
11/05/2023	QUICKSPR3473934 836 QUICKSUPER	Employer	787.50				Employer	PROOFPOINT PTY LTD	787.50		
02/05/2023	QUICKSPR3466879 974 QUICKSUPER	Employer	787.50				Employer	PROOFPOINT PTY LTD	787.50		
21/03/2023	QUICKSPR3435831 530 QUICKSUPER	Employer	787.50				Employer	PROOFPOINT PTY LTD	787.50		
16/02/2023	QUICKSPR3411756 197 QUICKSUPER	Employer	787.50				Employer	PROOFPOINT PTY LTD	787.50		
16/01/2023	QUICKSPR3388925 530 QUICKSUPER	Employer	771.55				Employer	PROOFPOINT PTY LTD	771.55		
04/01/2023	QUICKSPR3380901 570 QUICKSUPER	Employer	377.60				Employer	DEVICE TECHNOLOGIES AUSTRALIA PTY LTD	377.60		
31/10/2022	QUICKSPR3334884 902 QUICKSUPER	Employer	743.75				Employer	DEVICE TECHNOLOGIES AUSTRALIA PTY LTD	743.75		
10/10/2022	QUICKSPR3317865 422 QUICKSUPER	Employer	743.75				Employer	DEVICE TECHNOLOGIES AUSTRALIA PTY LTD	743.75		

10.28

0.00

0.00

110,000.00

Total for All Members

Contributions Summary Report

For The Period 01 July 2022 - 30 June 2023

Α	rifa	K	ha	n

 Date of Birth:
 12/08/1963

 Age:
 59 (at year end)

 Member Code:
 KHAARI00001A

 Total Super Balance*1 as at 30/06/2022:
 1,934,621.58

Contributions Summary 2023
Concessional Contribution

Personal - Concessional 27,500.00

27,500.00

Total Contributions 27,500.00

^{*1} TSB can include information external to current fund's transaction records. The amount is per individual across all funds.

Contributions Summary Report

For The Period 01 July 2022 - 30 June 2023

Н	arı	·ie	۸r	١K	ha	n
п	aı ı	13	OI.	ın	Пa	ш

 Date of Birth:
 25/10/1998

 Age:
 24 (at year end)

 Member Code:
 KHAHAR00001A

 Total Super Balance*1 as at 30/06/2022:
 162.073.95

Concessional Contribution Employer 4,100 Personal - Concessional 23,39 Non-Concessional Contribution Personal - Non-Concessional 10 10	Member Code: Total Super Balance*1 as at 30/06/2022:	KHAHAR00001A 162,073.95	
Personal - Concessional 23,39 27,500 Non-Concessional Contribution Personal - Non-Concessional 10	-		2023
Non-Concessional Contribution Personal - Non-Concessional 10	Employer		4,108.03
Non-Concessional Contribution Personal - Non-Concessional 10	Personal - Concessional		23,391.97
Personal - Non-Concessional			27,500.00
	Non-Concessional Contribution		
	Personal - Non-Concessional		10.28
Total Contributions 27,510			10.28
	Total Contributions		27,510.28

^{*1} TSB can include information external to current fund's transaction records. The amount is per individual across all funds.

Contributions Summary Report

For The Period 01 July 2022 - 30 June 2023

М	aza	h	ir	K	h	an
141						а

 Date of Birth:
 03/07/1953

 Age:
 69 (at year end)

 Member Code:
 KHAMAZ00001A

 Total Super Balance*1 as at 30/06/2022:
 1,811,980.52

Total Super Balance*1 as at 30/06/2022:	1,811,980.52	
Contributions Summary Concessional Contribution	,,,	2023
Employer		15,749.38
Personal - Concessional		11,750.62
		27,500.00
Total Contributions		27,500.00

^{*1} TSB can include information external to current fund's transaction records. The amount is per individual across all funds.

Contributions Summary Report

For The Period 01 July 2022 - 30 June 2023

Omar Khar	(han	K	ar	m	0
-----------	------	---	----	---	---

Total Contributions

 Date of Birth:
 04/02/1991

 Age:
 32 (at year end)

 Member Code:
 KHAOMA00001A

 Total Super Balance*1 as at 30/06/2022:
 440,861.87

Contributions Summary Concessional Contribution	2023
Employer	8,236.68
Personal - Concessional	19,263.32
	27,500.00

27,500.00

^{*1} TSB can include information external to current fund's transaction records. The amount is per individual across all funds.

Investment Summary Report

Investment	Units	Market Price	Market Value	Average Cost	Accounting Cost	Unrealised Gain/(Loss)	Gain/ (Loss)%	Portfolio Weight%
Cash/Bank Accounts								
CBA 1018 7728		76,899.460000	76,899.46	76,899.46	76,899.46			1.63 %
			76,899.46		76,899.46			1.63 %
Plant and Equipment (at written down va	lue) - Unitised							
KHAN0003_ Airconditioning - Split Systems - AIRCONDITI Appin Road O	1.00	3,034.130000	3,034.13	21,431.70	21,431.70	(18,397.57)	(85.84) %	0.06 %
KHAN0003_ Bathroom Exhaust Fans - BATHROOM Appin Road EXH	1.00	137.460000	137.46	970.95	970.95	(833.49)	(85.84) %	0.00 %
KHAN0003_ Boiling / Chilled Water Unit - BOILING/CHI Appin Road	1.00	187.920000	187.92	1,327.31	1,327.31	(1,139.39)	(85.84) %	0.00 %
KHAN0003_ Carpet - Appin Road CARPET- APPI	1.00	2,817.780000	2,817.78	19,903.49	19,903.49	(17,085.71)	(85.84) %	0.06 %
KHAN0003_ Emergency System EMERGENC (Communication) - Appin Road YSY	1.00	652.160000	652.16	3,338.73	3,338.73	(2,686.57)	(80.47) %	0.01 %
KHAN0003_ Extinguishers - Appin Road EXTINGUISH E	1.00	1,018.150000	1,018.15	3,452.59	3,452.59	(2,434.44)	(70.51) %	0.02 %
KHAN0003_ Fire Hoses and Nozzles - Appin FIREHOSES Road AN	1.00	338.220000	338.22	2,389.04	2,389.04	(2,050.82)	(85.84) %	0.01 %
KHAN0003_ Fire Indicator Panel - Appin FIREINDICA Road T	1.00	1,778.360000	1,778.36	9,104.26	9,104.26	(7,325.90)	(80.47) %	0.04 %
KHAN0003_ Generator - Appin Road GENERATO R-A	1.00	8,384.530000	8,384.53	21,127.44	21,127.44	(12,742.91)	(60.31) %	0.18 %
KHAN0003_L Light Fittings - Appin Road IGHTFITTIN	1.00	172.100000	172.10	14,900.44	14,900.44	(14,728.34)	(98.85) %	0.00 %
KHAN0003_ Motor to Auto Door/Gate - MOTORTOA Appin Road UTO	1.00	150.310000	150.31	1,061.73	1,061.73	(911.42)	(85.84) %	0.00 %
KHAN0003_ Pumps - Appin Road PUMPS- APPIN	1.00	3,443.000000	3,443.00	7,155.62	7,155.62	(3,712.62)	(51.88) %	0.07 %

Khan Family Superannuation Fund Investment Summary Report

Investment	Units	Market Price	Market Value	Average Cost	Accounting Cost	Unrealised Gain/(Loss)	Gain/ (Loss)%	Portfolio Weight%
KHAN0003_ Switchboard - Appin Road SWITCHBOA RD	1.00	13,974.800000	13,974.80	35,213.87	35,213.87	(21,239.07)	(60.31) %	0.30 %
KHAN0003_ Ventillation Fans - Appin Road VENTILLATI O	1.00	4,688.020000	4,688.02	11,812.92	11,812.92	(7,124.90)	(60.31) %	0.10 %
KHAN0003_ Vinyl - Appin Road VINYL- APPIN	1.00	2,817.780000	2,817.78	19,903.49	19,903.49	(17,085.71)	(85.84) %	0.06 %
KHAN0003_ Water Pumps - Appin Road WATERPUM PS-	1.00	3,105.580000	3,105.58	7,825.47	7,825.47	(4,719.89)	(60.31) %	0.07 %
KHAN0003_ Water Tank - Galvanised - WATERTAN Appin Road K-G	1.00	3,037.530000	3,037.53	6,312.93	6,312.93	(3,275.40)	(51.88) %	0.06 %
			49,737.83		187,231.98	(137,494.15)	(73.44) %	1.06 %
Real Estate Properties (Australian - Non	Residential)							
KHAN0001 80-82 Appin Road, Appin NSW	1.00	3,068,799.650000	3,068,799.65	2,026,051.39	2,026,051.39	1,042,748.26	51.47 %	65.23 %
KHAN0002 80-82 Appin Road, Appin NSW - Building Construction Cost	1.00	1,509,146.520000	1,509,146.52	1,955,178.87	1,955,178.87	(446,032.35)	(22.81) %	32.08 %
			4,577,946.17		3,981,230.26	596,715.91	14.99 %	97.31 %
			4,704,583.46		4,245,361.70	459,221.76	10.82 %	100.00 %

Investment Summary with Market Movement

Investment	Units	Market	Market	Average	Accounting		Unrealised	Realised
		Price	Value	Cost	Cost	Overall	Current Year	Movement
Cash/Bank Accounts								
CBA 1018 7728		76,899.460000	76,899.46	76,899.46	76,899.46			
			76,899.46		76,899.46			
Plant and Equipment (at written down value) - Unitised							
KHAN0003_ Airconditioning - Split Systems - Appin AIRCONDITI Road O	1.00	3,034.130000	3,034.13	21,431.70	21,431.70	(18,397.57)	(2,133.37)	0.00
KHAN0003_ Bathroom Exhaust Fans - Appin Road BATHROOM EXH	1.00	137.460000	137.46	970.95	970.95	(833.49)	(96.66)	0.00
KHAN0003_ Boiling / Chilled Water Unit - Appin BOILING/CHI Road	1.00	187.920000	187.92	1,327.31	1,327.31	(1,139.39)	(132.12)	0.00
KHAN0003_ Carpet - Appin Road CARPET- APPI	1.00	2,817.780000	2,817.78	19,903.49	19,903.49	(17,085.71)	(1,981.25)	0.00
KHAN0003_ Emergency System (Communication) EMERGENC - Appin Road YSY	1.00	652.160000	652.16	3,338.73	3,338.73	(2,686.57)	(354.83)	0.00
KHAN0003_ Extinguishers - Appin Road EXTINGUISH E	1.00	1,018.150000	1,018.15	3,452.59	3,452.59	(2,434.44)	(375.87)	0.00
KHAN0003_ Fire Hoses and Nozzles - Appin Road FIREHOSES AN	1.00	338.220000	338.22	2,389.04	2,389.04	(2,050.82)	(237.81)	0.00
KHAN0003_ Fire Indicator Panel - Appin Road FIREINDICA	1.00	1,778.360000	1,778.36	9,104.26	9,104.26	(7,325.90)	(967.57)	0.00
KHAN0003_ Generator - Appin Road GENERATO R-A	1.00	8,384.530000	8,384.53	21,127.44	21,127.44	(12,742.91)	(2,185.27)	0.00
KHAN0003_L Light Fittings - Appin Road IGHTFITTIN	1.00	172.100000	172.10	14,900.44	14,900.44	(14,728.34)	(509.94)	0.00
KHAN0003_ Motor to Auto Door/Gate - Appin Road MOTORTOA UTO	1.00	150.310000	150.31	1,061.73	1,061.73	(911.42)	(105.69)	0.00
KHAN0003_ Pumps - Appin Road PUMPS- APPIN	1.00	3,443.000000	3,443.00	7,155.62	7,155.62	(3,712.62)	(679.15)	0.00
KHAN0003_ Switchboard - Appin Road SWITCHBO	1.00	13,974.800000	13,974.80	35,213.87	35,213.87	(21,239.07)	(3,642.27)	0.00

Investment Summary with Market Movement

Investment	Units	Market	Market	Average	Accounting		Unrealised	Realised
		Price	Value	Cost	Cost	Overall	Current Year	Movement
ARD								
KHAN0003_ Ventillation Fans - Appin Road VENTILLATI O	1.00	4,688.020000	4,688.02	11,812.92	11,812.92	(7,124.90)	(1,221.85)	0.00
KHAN0003_ Vinyl - Appin Road VINYL- APPIN	1.00	2,817.780000	2,817.78	19,903.49	19,903.49	(17,085.71)	(1,981.25)	0.00
KHAN0003_ Water Pumps - Appin Road WATERPUM PS-	1.00	3,105.580000	3,105.58	7,825.47	7,825.47	(4,719.89)	(809.42)	0.00
KHAN0003_ Water Tank - Galvanised - Appin WATERTAN Road K-G	1.00	3,037.530000	3,037.53	6,312.93	6,312.93	(3,275.40)	(599.17)	0.00
			49,737.83		187,231.98	(137,494.15)	(18,013.49)	0.00
Real Estate Properties (Australian - Non Re	sidential)							
KHAN0001 80-82 Appin Road, Appin NSW	1.00	3,068,799.650000	3,068,799.65	2,026,051.39	2,026,051.39	1,042,748.26	489,385.33	0.00
KHAN0002 80-82 Appin Road, Appin NSW - Building Construction Cost	1.00	1,509,146.520000	1,509,146.52	1,955,178.87	1,955,178.87	(446,032.35)	(97,758.94)	0.00
			4,577,946.17		3,981,230.26	596,715.91	391,626.39	0.00
			4,704,583.46		4,245,361.70	459,221.76	373,612.90	0.00

Investment Movement Report

		lance	Additio	113		Disposals		J	losing Balance	
	Units	Cost	Units	Cost	Units	Cost	Accounting Profit/(Loss)	Units	Cost	Market Value
Bank Accounts										
CBA 1018 7728	3									
		68,920.12		352,007.02		(344,027.68)			76,899.46	76,899.46
	-	68,920.12		352,007.02		(344,027.68)			76,899.46	76,899.46
Plant and Equipme	ent (at written	down value) - Unitis	sed							
KHAN0003_AIR	RCONDITIO - A	irconditioning - Split	Systems - Appin	Road						
	1.00	21,431.70						1.00	21,431.70	3,034.13
KHAN0003_BA	THROOMEXH	- Bathroom Exhaust	Fans - Appin Roa	ad						
	1.00	970.95						1.00	970.95	137.46
KHAN0003_BO	ILING/CHI - Bo	oiling / Chilled Water I	Jnit - Appin Road	I						
	1.00	1,327.31						1.00	1,327.31	187.92
KHAN0003_CA	RPET-APPI - C	Carpet - Appin Road								
	1.00	19,903.49						1.00	19,903.49	2,817.78
KHAN0003_EM	IERGENCYSY	- Emergency System	(Communication	ı) - Appin Road						
	1.00	3,338.73						1.00	3,338.73	652.16
KHAN0003_EX	TINGUISHE - E	Extinguishers - Appin	Road							
	1.00	3,452.59						1.00	3,452.59	1,018.15
KHAN0003_FIR	REHOSESAN -	Fire Hoses and Nozz	les - Appin Road							
	1.00	2,389.04						1.00	2,389.04	338.22
KHAN0003_FIR	REINDICAT - Fi	re Indicator Panel - A	ppin Road							
	1.00	9,104.26						1.00	9,104.26	1,778.36
KHAN0003_GE	NERATOR-A -	Generator - Appin Ro	oad							
_	1.00	21,127.44						1.00	21,127.44	8,384.53
KHAN0003 LIG	SHTFITTIN - Lic	ght Fittings - Appin Ro	oad							

Investment Movement Report

Investment	Opening E	Balance	Additions		I	Disposals			Closing Balance	
	Units	Cost	Units	Cost	Units	Cost	Accounting Profit/(Loss)	Units	Cost	Market Value
	1.00	14,900.44						1.00	14,900.44	172.10
KHAN0003_M	MOTORTOAUTO	O - Motor to Auto Door	/Gate - Appin Road							
	1.00	1,061.73						1.00	1,061.73	150.31
KHAN0003_F	PUMPS-APPIN -	Pumps - Appin Road								
	1.00	7,155.62						1.00	7,155.62	3,443.00
KHAN0003_8	SWITCHBOARD	- Switchboard - Appin	Road							
	1.00	35,213.87						1.00	35,213.87	13,974.80
KHAN0003_\	/ENTILLATIO - \	Ventillation Fans - App	in Road							
	1.00	11,812.92						1.00	11,812.92	4,688.02
KHAN0003_\	/INYL-APPIN - \	√inyl - Appin Road								
	1.00	19,903.49						1.00	19,903.49	2,817.78
KHAN0003_\	WATERPUMPS-	Water Pumps - App	in Road							
	1.00	7,825.47						1.00	7,825.47	3,105.58
KHAN0003_\	WATERTANK-G	- Water Tank - Galvar	nised - Appin Road							
	1.00	6,312.93						1.00	6,312.93	3,037.53
		187,231.98							187,231.98	49,737.83
Real Estate Prop	perties (Austral	ian - Non Residentia	1)							
KHAN0001 -	80-82 Appin Roa	ad, Appin NSW								
	1.00	2,026,051.39						1.00	2,026,051.39	3,068,799.65
KHAN0002 -	80-82 Appin Roa	ad, Appin NSW - Build	ing Construction Cost							
	1.00	1,955,178.87						1.00	1,955,178.87	1,509,146.52
		3,981,230.26							3,981,230.26	4,577,946.17

Capital Gains Reconciliation Report

For The Period 01 July 2022 - 30 June 2023

	Total	Discounted	Indexed	Other	Notiona
Losses available to offset					
Carried forward from prior losses	10,532.10				
Carried forward from prior losses - Collectables	0.00				
Current year capital losses	0.00				
Current year capital losses - Collectables	0.00				
Total Losses Available	10,532.10				
Total Losses Available - Collectables	0.00				
Capital Gains					
Capital gains from disposal of assets	0.00	0.00	0.00	0.00	0.00
Capital gains from disposal of assets - Collectables	0.00	0.00	0.00	0.00	0.00
Capital gains from trust distributions	0.00	0.00	0.00	0.00	0.00
Capital Gains Before Losses applied	0.00	0.00	0.00	0.00	0.00
Losses and discount applied					
Losses applied	0.00	0.00	0.00	0.00	0.00
Losses applied - Collectables	0.00	0.00	0.00	0.00	0.00
Capital gains after losses applied	0.00	0.00	0.00	0.00	0.00
Capital gains after losses applied - Collectables	0.00	0.00	0.00	0.00	0.00
CGT Discount applied	0.00				
CGT Discount applied - Collectables	0.00				

Capital Gains Reconciliation Report

For The Period 01 July 2022 - 30 June 2023

	Total	Discounted	Indexed	Other	
et Capital Gain					
Net capital gain	0.00				
Net capital gain - Collectables	0.00				
Total Net Capital Gain (11A)	0.00				
et Capital Losses Carried Forward to later income					
Net Capital Losses Carried Forward to later income years	10,532.10				
Net Capital Losses Carried Forward to later income years - Collectables	0.00				
Total Net Capital Losses Carried Forward to later income years (14V)	10,532.10				

<u>Note</u>

Refer to Realised Gains Report for details of Disposals at a Security level

Refer to Distribution Reconciliation Report for Trust Distribution details at a Security level

Members Summary Report As at 30 June 2023

		Increas	ses				Decre	eases			
Opening Balance	Contributions	Transfers In	Net Earnings	Insurance Proceeds	Pensions Paid	Contributions Tax	Taxes Paid	Benefits Paid/ Transfers Out	Insurance Premiums	Member Expenses	Closing Balance
Mazahir Khan (A	ge: 69)										
KHAMAZ00001A	- Accumulation										
404,989.30	27,500.00		50,329.97			4,124.99	2,083.40				476,610.88
KHAMAZ00002P	- Account Based Pe	nsion - Tax Free: 2	2.39%								
874,003.63			96,685.17		100,900.00						869,788.80
KHAMAZ00003P	- Account Based Pe	nsion 2 - Tax Free	: 49.00%								
532,987.59			57,247.12		155,800.00						434,434.7
1,811,980.52	27,500.00		204,262.26		256,700.00	4,124.99	2,083.40				1,780,834.39
Arifa Khan (Age:	59)										
KHAARI00001A	Accumulation										
1,934,621.58	27,500.00		237,505.86			5,131.50	9,832.00				2,184,663.94
1,934,621.58	27,500.00		237,505.86			5,131.50	9,832.00				2,184,663.94
Omar Khan (Age	9: 32)										
KHAOMA00001A	- Accumulation										
440,861.87	27,500.00		54,407.99			4,125.02	2,254.39				516,390.45
440,861.87	27,500.00		54,407.99			4,125.02	2,254.39				516,390.45

Harrison Khan (Age: 24)

KHAHAR00001A - Accumulation

Members Summary Report As at 30 June 2023

		Increas	es		Decreases							
Opening Balance	Contributions	Transfers In	Net Earnings	Insurance Proceeds	Pensions Paid	Contributions Tax	Taxes Paid	Benefits Paid/ Transfers Out	Insurance Premiums	Member Expenses	Closing Balance	
162,073.95	27,510.28		20,028.75			4,124.99	829.46				204,658.53	
162,073.95	27,510.28		20,028.75			4,124.99	829.46				204,658.53	
4,349,537.92	110,010.28		516,204.86		256,700.00	17,506.50	14,999.25				4,686,547.31	

Members Statement

Mazahir Khan 21a Lynwood Avenue Killara, New South Wales, 2071, Australia

Your Details

Date of Birth : 03/07/1953

Age: 69

 Tax File Number:
 491375669

 Date Joined Fund:
 26/03/2009

 Service Period Start Date:
 01/12/1992

Date Left Fund:

Member Code: KHAMAZ00001A

Account Start Date: 26/03/2009

Account Phase: Accumulation Phase

Account Description: Accumulation

Nominated Beneficiaries:

Nomination Type: N/A

Vested Benefits: 476,610.88

N/A

Total Death Benefit: 476,610.88

Current Salary: 0.00
Previous Salary: 0.00

Disability Benefit: 0.00

Your Balance

Total Benefits 476,610.88

Preservation Components

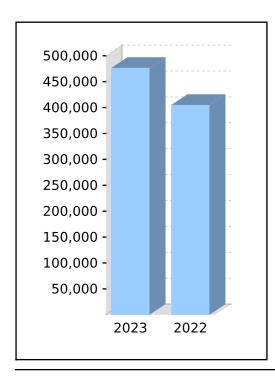
Preserved

Unrestricted Non Preserved 476,610.88

Restricted Non Preserved

Tax Components

Tax Free 125,812.46 Taxable 350,798.42



Your Detailed Account Summary

This Year
Opening balance at 01/07/2022 404,989.30

Increases to Member account during the period

Employer Contributions 15,749.38
Personal Contributions (Concessional) 11,750.62

Personal Contributions (Non Concessional)

Government Co-Contributions

Other Contributions

Proceeds of Insurance Policies

Transfers In

Net Earnings 50,329.97

Internal Transfer In

Decreases to Member account during the period

Pensions Paid

Contributions Tax 4,124.99
Income Tax 2,083.40

No TFN Excess Contributions Tax

Excess Contributions Tax

Refund Excess Contributions

Division 293 Tax

Insurance Policy Premiums Paid

Management Fees

Member Expenses

Benefits Paid/Transfers Out Superannuation Surcharge Tax

Internal Transfer Out

Closing balance at 30/06/2023 476,610.88

Members Statement

Mazahir Khan

21a Lynwood Avenue

Killara, New South Wales, 2071, Australia

Your Details

Date of Birth : 03/07/1953

Age: 69

 Tax File Number:
 491375669

 Date Joined Fund:
 26/03/2009

 Service Period Start Date:
 01/12/1992

Date Left Fund:

Member Code: KHAMAZ00002P

Account Start Date: 03/07/2018

Account Phase: Retirement Phase

Account Description: Account Based Pension

Nominated Beneficiaries: Arifa Khan

Nomination Type: N/A

Vested Benefits: 869,788.80

Total Death Benefit: 869,788.80

Current Salary: 0.00
Previous Salary: 0.00

Disability Benefit: 0.00

Your Balance

Total Benefits 869,788.80

Preservation Components

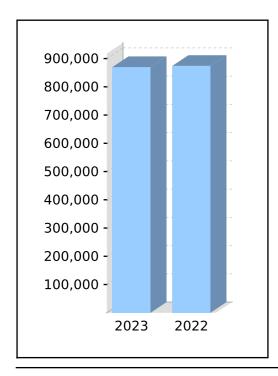
Preserved

Unrestricted Non Preserved 869,788.80

Restricted Non Preserved

Tax Components

Tax Free (2.39%) 20,756.75 Taxable 849,032.05



Your Detailed Account Summary

This Year 874,003.63

Opening balance at 01/07/2022 874

Increases to Member account during the period

Employer Contributions

Personal Contributions (Concessional)

Personal Contributions (Non Concessional)

Government Co-Contributions

Other Contributions

Proceeds of Insurance Policies

Transfers In

Net Earnings 96,685.17

Internal Transfer In

Decreases to Member account during the period

Pensions Paid 100,900.00

Contributions Tax

Income Tax

No TFN Excess Contributions Tax

Excess Contributions Tax

Refund Excess Contributions

Division 293 Tax

Insurance Policy Premiums Paid

Management Fees

Member Expenses

Benefits Paid/Transfers Out

Superannuation Surcharge Tax

Internal Transfer Out

Closing balance at 30/06/2023 869,788.80

Members Statement

Mazahir Khan 21a Lvnwood Avenue

Killara, New South Wales, 2071, Australia

Your Details

Date of Birth : 03/07/1953

Age: 69

 Tax File Number:
 491375669

 Date Joined Fund:
 26/03/2009

 Service Period Start Date:
 01/12/1992

Date Left Fund:

Member Code: KHAMAZ00003P

Account Start Date: 03/07/2018

Account Phase: Retirement Phase

Account Description: Account Based Pension 2

Nominated Beneficiaries:

Arifa Khan

Nomination Type:

434,434.71

N/A

Total Death Benefit:

434,434.71

Current Salary: Previous Salary:

Vested Benefits:

0.00

Disability Benefit:

0.00

Your Balance

Total Benefits 434,434.71

Preservation Components

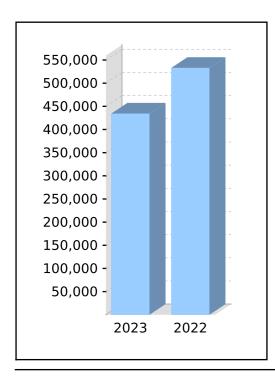
Preserved

Unrestricted Non Preserved 434,434.71

Restricted Non Preserved

Tax Components

Tax Free (49.00%) 212,892.19 Taxable 221,542.52



Your Detailed Account Summary

This Year 532,987.59

Opening balance at 01/07/2022

Increases to Member account during the period

Employer Contributions

Personal Contributions (Concessional)

Personal Contributions (Non Concessional)

Government Co-Contributions

Other Contributions

Proceeds of Insurance Policies

Transfers In

Net Earnings 57,247.12

Internal Transfer In

Decreases to Member account during the period

Pensions Paid 155,800.00

Contributions Tax

Income Tax

No TFN Excess Contributions Tax

Excess Contributions Tax

Refund Excess Contributions

Division 293 Tax

Insurance Policy Premiums Paid

Management Fees

Member Expenses

Benefits Paid/Transfers Out

Superannuation Surcharge Tax

Internal Transfer Out

Closing balance at 30/06/2023 434,434.71

Members Statement

Arifa Khan

21a Lynwood Avenue

Killara, New South Wales, 2071, Australia

Your Details

Date of Birth : 12/08/1963

Age: 59

 Tax File Number:
 188864917

 Date Joined Fund:
 26/03/2009

Service Period Start Date: 29/07/1992

Date Left Fund:

Member Code: KHAARI00001A
Account Start Date: 26/03/2009

Account Phase: Accumulation Phase

Account Description: Accumulation

Nominated Beneficiaries:

N/A N/A

Nomination Type:

Vested Benefits: 2,184,663.94

Total Death Benefit: 2,184,663.94

Current Salary: 0.00
Previous Salary: 0.00

Disability Benefit: 0.00

Your Balance

Total Benefits 2,184,663.94

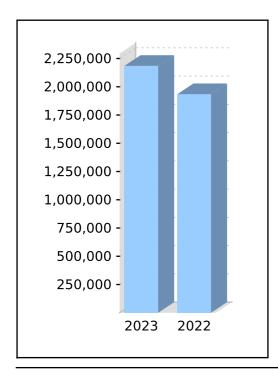
Preservation Components

Preserved 2,184,663.94

Unrestricted Non Preserved Restricted Non Preserved

Tax Components

Tax Free 544,670.82 Taxable 1,639,993.12



Your Detailed Account Summary

This Year

Opening balance at 01/07/2022 1,934,621.58

Increases to Member account during the period

Employer Contributions

Personal Contributions (Concessional) 27,500.00

Personal Contributions (Non Concessional)

Government Co-Contributions

Other Contributions

Proceeds of Insurance Policies

Transfers In

Net Earnings 237,505.86

Internal Transfer In

Decreases to Member account during the period

Pensions Paid

Contributions Tax 4,125.00 Income Tax 9,832.00

No TFN Excess Contributions Tax

Excess Contributions Tax 1,006.50

Refund Excess Contributions

Division 293 Tax

Insurance Policy Premiums Paid

Management Fees

Member Expenses

Benefits Paid/Transfers Out

Superannuation Surcharge Tax

Internal Transfer Out

Closing balance at 30/06/2023 2,184,663.94

Members Statement

Omar Khan

21a Lynwood Avenue

Killara, New South Wales, 2071, Australia

Your Details

Date of Birth: 04/02/1991

Age: 32

Tax File Number: 434961627

Date Joined Fund: 26/03/2009

Service Period Start Date:

Date Left Fund:

Member Code: KHAOMA00001A

Account Start Date: 26/03/2009

Account Phase: Accumulation Phase

Account Description: Accumulation

Nominated Beneficiaries:

Nomination Type: N/A

Vested Benefits: 516,390.45

N/A

Total Death Benefit: 516,390.45

Current Salary: 0.00

Previous Salary: 0.00

Disability Benefit: 0.00

Your Balance

Total Benefits 516,390.45

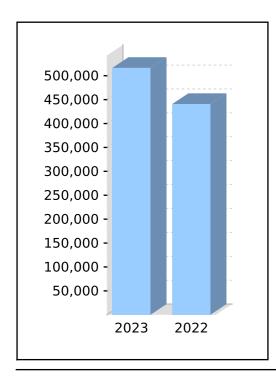
Preservation Components

Preserved 516,390.45

Unrestricted Non Preserved Restricted Non Preserved

Tax Components

Tax Free 63.67
Taxable 516,326.78



Your Detailed Account Summary

This Year

Opening balance at 01/07/2022 440,861.87

Increases to Member account during the period

Employer Contributions 8,236.68
Personal Contributions (Concessional) 19,263.32

Personal Contributions (Non Concessional)

Government Co-Contributions

Other Contributions

Proceeds of Insurance Policies

Transfers In

Net Earnings 54,407.99

Internal Transfer In

Decreases to Member account during the period

Pensions Paid

Contributions Tax 4,125.02 Income Tax 2,254.39

No TFN Excess Contributions Tax

Excess Contributions Tax

Refund Excess Contributions

Division 293 Tax

Insurance Policy Premiums Paid

Management Fees

Member Expenses

Benefits Paid/Transfers Out

Superannuation Surcharge Tax

Internal Transfer Out

Closing balance at 30/06/2023 516,390.45

Members Statement

Harrison Khan 21a Lynwood Avenue Killara, New South Wales, 2071, Australia

Your Details

Date of Birth: 25/10/1998

Age: 24

Tax File Number: 992996041 Date Joined Fund: 20/06/2017

Service Period Start Date:

Date Left Fund:

Member Code: KHAHAR00001A Account Start Date: 20/06/2017

Accumulation Phase Account Phase:

Accumulation Account Description:

N/A Nominated Beneficiaries: Nomination Type: N/A

Vested Benefits: 204,658.53 Total Death Benefit:

204,658.53

Your Balance

Total Benefits 204,658.53

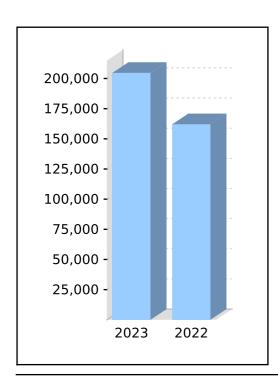
Preservation Components

Preserved 204,658.53

Unrestricted Non Preserved Restricted Non Preserved

Tax Components

Tax Free 10.28 Taxable 204,648.25



Your Detailed Account Summary

This Year Opening balance at 01/07/2022 162,073.95

Increases to Member account during the period

Employer Contributions 4,108.03 Personal Contributions (Concessional) 23,391.97 Personal Contributions (Non Concessional) 10.28

Government Co-Contributions

Other Contributions

Proceeds of Insurance Policies

Transfers In

Net Earnings 20,028.75

Internal Transfer In

Decreases to Member account during the period

Pensions Paid

Contributions Tax 4,124.99 Income Tax 829.46

No TFN Excess Contributions Tax

Excess Contributions Tax Refund Excess Contributions

Division 293 Tax

Insurance Policy Premiums Paid

Management Fees

Member Expenses

Benefits Paid/Transfers Out Superannuation Surcharge Tax

Internal Transfer Out

Closing balance at 30/06/2023 204,658.53

Pension Summary

As at 30 June 2023

Member Name: Khan, Mazahir

Member Age: 68* (Date of Birth: 03/07/1953)

Member Code	Pension Type	Pension Start Date	Tax Free	Min / PF	Minimum	Maximum	Gross Pension Payments	PAYG	Net Pension Payment	Amount to reach Minimum
KHAMAZ 00002P	Account Based Pension	01/07/2016	2.39%	2.50%	\$21,850.00*	N/A	\$100,900.00	\$0.00	\$100,900.00	NIL

^{*}COVID-19 50% reduction has been applied to the minimum pension amount.

KHAMAZ	Account	03/07/2018	49.00%	2.50%	\$13,320.00*	N/A	\$155,800.00	\$0.00	\$155,800.00	NIL
00003P	Based									
	Pension									

^{*}COVID-19 50% reduction has been applied to the minimum pension amount.

			\$35,170.00	\$0.00	\$256,700.00	\$0.00	\$256,700.00	\$0.00
T - 4 - 1								

Total ·

i Ulai .										
				\$35,170.00	\$0.00	\$256,700.00	\$0.00	\$256,700.00	\$0.00	
 	· ·	 		•	•			•		

^{*}Age as at 01/07/2022 or pension start date for new pensions.

Statement of Taxable Income

For the year ended 30 June 2023

	2023
	\$
Benefits accrued as a result of operations	368,508.64
Less	
Increase in MV of investments	373,612.90
Exempt current pension income	77,192.00
Non Taxable Contributions	10.28
	450,815.18
Add	
Other Non Deductible Expenses	1,006.50
SMSF non deductible expenses	34,594.00
Pension Payments	256,700.00
	292,300.50
SMSF Annual Return Rounding	1.04
Taxable Income or Loss	209,995.00
Income Tax on Taxable Income or Loss	31,499.25
CURRENT TAX OR REFUND	31,499.25
Supervisory Levy	259.00
Income Tax Instalments Raised	(34,692.00)
AMOUNT DUE OR REFUNDABLE	(2,933.75)

Create Entries Report

For the period 01 July 2022 to 30 June 2023

Less Expense 3	Amount 42,483.91 73,975.27 68,508.64 Amount
Less Expense 3 Total Profit 3 Tax Summary	73,975.27 68,508.64 Amount
Total Profit 3 Tax Summary	68,508.64 Amount
Tax Summary	Amount
·	
Fund Tax Rate	
Tana Tax Nate	15.00 %
Total Profit 3	68,508.64
Less Permanent Differences 3	73,612.90
Less Timing Differences	0.00
Less Exempt Pension Income	77,192.00
Less Other Non Taxable Income (25)	66,689.72)
Less LIC Deductions	0.00
Add SMSF Non Deductible Expenses	34,594.00
Add Other Non Deductible Expenses	1,006.50
Add Total Franking/Foreign/TFN/FRW Credits	0.00
Less Realised Accounting Capital Gains	0.00
Less Tax Losses Deducted	0.00
Add SMSF Annual Return Rounding	1.04
Taxable Income 2	09,995.00
Income Tax on Taxable Income or Loss	31,499.25
Profit/(Loss) Available for Allocation	Amount
Total Available Profit 5	16,204.86
Franking Credits	0.00
TFN Credits	0.00
Foreign Credits	0.00
FRW Credits	0.00
Total 5	16,204.86
Income Tax Expense Available for Allocation	Amount
Income Tax on Taxable Income or Loss	31,499.25
Member Specific Income Tax (1	6,500.00)
Total Income Tax Expense Allocation	14,999.25
Calculation of Non Deductible Expense Percentage(s)	Amount

Calculation of Non Deductible Expense Percentage(s)	Amount
Investment Expense Calculation	
Gross Rent	258,830.00
Gross Interest	30.00
Total Investment Income (B)	258,860.00
Less Non-Assessable Investment Income	77,192.00
Total Investment Assessable Income (A)	181,668.00
Non Deductible Inv Exp% = $1-(A/B)$	
Non-Deductible Investment Expense Percentage	29.820%

Final Segment 1 from 01 July 2022 to 30 June 2023

Pool Name Unsegregated Pool

Total Profit		Amou
Income		742,483.9
Less Expense		373,975.2
Total Profit		368,508.6
Create Entries Summary		Amou
Fund Tax Rate		15.00
Total Profit		368,508.6
Less Permanent Differences		373,612.9
Less Timing Differences		0.0
Less Exempt Pension Income		77,192.2
Less Other Non Taxable Income		(256,689.7
Add SMSF Non Deductible Expenses		34,594.
Add Other Non Deductible Expenses		1,006.5
Add Total Franking/Foreign/TFN/FRW Cre	edits	0.0
Less Realised Accounting Capital Gains		0.0
Less Tax Losses Deducted		0.0
Add Taxable Income Adjustment		1.4
Taxable Income		209,995.0
Income Tax on Taxable Income or Loss		31,499.2
Member Weighted Balance Summary	Weighting%	Amou
Mazahir Khan(KHAMAZ00001A)	9.75	410,605.0
Mazahir Khan(KHAMAZ00002P)	18.73	788,873.7
Mazahir Khan(KHAMAZ00003P)	11.09	467,119.7
Arifa Khan(KHAARI00001A)	46.01	1,937,427.5
Omar Khan(KHAOMA00001A)	10.54	444,105.8
Harrison Khan(KHAHAR00001A)	3.88	163,564.2
Profit/(Loss) Available for Allocation		
Total Available Profit		516,204.8
Franking Credits		0.0
TFN Credits		0.0
FRW Credits		0.0
Total		516,204.8
Allocation to Members	Weighting%	Amou
Mazahir Khan(KHAMAZ00001A)	9.75	50,329.
Mazahir Khan(KHAMAZ00002P)	18.73	96,685.
Mazahir Khan(KHAMAZ00003P)	11.09	57,247.
Arifa Khan(KHAARI00001A)	46.01	237,505.8
Omar Khan(KHAOMA00001A)	10.54	54,407.9
Harrison Khan(KHAHAR00001A)	3.88	20,028.
Accumulation Weighted Balance Summary	Weighting%	Amou
,	11019.11.11970	

Accumulation Weighted Bala	ance Summary	Weighting%		Amount
Mazahir Khan(KHA	-	0.00		788,873.77
Mazahir Khan(KHA		0.00		467,119.10
Arifa Khan(KHAAR	.l00001A)	65.55		1,937,427.56
Omar Khan(KHAOI	MA00001A)	15.03		444,105.88
Harrison Khan(KHA		5.53		163,564.24
Income Tax Expense Availab	,			Amount
•	cable Income or Loss			31,499.25
Member Specific In				(16,500.00)
	Expense Allocation			
Total income Tax	Expense Anocation			14,999.25
Allocation to Members		Weighting%		Amount
Mazahir Khan(KHA	MAZ00001A)	13.89		2,083.40
Mazahir Khan(KHA	MAZ00002P)	0.00		0.00
Mazahir Khan(KHA	MAZ00003P)	0.00		0.00
Arifa Khan(KHAAR	I00001A)	65.55		9,832.00
Omar Khan(KHAOI	MA00001A)	15.03		2,254.39
Harrison Khan(KHA	AHAR00001A)	5.53		829.46
Calculation of daily member	weighted balances			
Mazahir Khan (KHAMAZ0000	01A)			
Member Balance				
01/07/2022 50010	Opening Balance		404,989.30	404,989.30
29/07/2022 52420	Contributions		1,211.49	1,118.55
29/07/2022 53800	Contributions Tax		(181.72)	(167.78)
28/09/2022 52420	Contributions		1,211.49	916.09
28/09/2022 53800	Contributions Tax		(181.72)	(137.41)
09/10/2022 52420	Contributions		1,211.49	879.57
09/10/2022 53800	Contributions Tax		(181.72)	(131.93)
06/11/2022 52420	Contributions		1,817.24	1,179.96
06/11/2022 53800	Contributions Tax		(272.59)	(177.00)
18/01/2023 52420	Contributions		2,422.98	1,088.68
18/01/2023 53800	Contributions Tax		(363.45)	(163.30)
10/02/2023 52420	Contributions		1,211.49	468.00
10/02/2023 53800	Contributions Tax		(181.72)	(70.20)
10/03/2023 52420	Contributions		1,211.49	375.06
10/03/2023 53800	Contributions Tax		(181.72)	(56.26)
14/04/2023 52420	Contributions		1,211.49	258.89
14/04/2023 53800	Contributions Tax		(181.72)	(38.83)
05/05/2023 52420	Contributions		1,817.24	283.79
05/05/2023 53800	Contributions Tax		(272.59)	(42.57)
30/06/2023 52420	Contributions		2,422.98	6.64
30/06/2023 52420	Contributions		11,750.62	32.19
30/06/2023 53800	Contributions Tax		(363.45)	(1.00)
30/06/2023 53800	Contributions Tax		(1,762.59)	(4.83)
	Total Amount (Weig	ghted)		410,605.61

Calculation of daily member weighted balances

Mazahir Khan (KHAMAZ00002P)

Me	ember Balance					
01	/07/2022	50010	Opening Balance	874,003.63	874,003.63	
10	/07/2022	54160	Pensions Paid	(66,900.00)	(65,250.41)	
09	/11/2022	54160	Pensions Paid	(24,000.00)	(15,386.30)	
18	/01/2023	54160	Pensions Paid	(10,000.00)	(4,493.15)	
			Total Amount (Weighted)		788,873.77	
Ma	azahir Khan (Kl	HAMAZ00003	P)			
Me	ember Balance					
01.	/07/2022	50010	Opening Balance	532,987.59	532,987.59	
11.	/08/2022	54160	Pensions Paid	(10,000.00)	(8,876.71)	
08	/09/2022	54160	Pensions Paid	(26,000.00)	(21,084.93)	
09	/12/2022	54160	Pensions Paid	(16,000.00)	(8,942.47)	
10	/01/2023	54160	Pensions Paid	(12,000.00)	(5,654.79)	
16	/01/2023	54160	Pensions Paid	(4,500.00)	(2,046.58)	
08	/02/2023	54160	Pensions Paid	(10,000.00)	(3,917.81)	
08	/03/2023	54160	Pensions Paid	(20,800.00)	(6,553.42)	
12	/04/2023	54160	Pensions Paid	(20,000.00)	(4,383.56)	
09	/05/2023	54160	Pensions Paid	(26,000.00)	(3,775.34)	
09	/06/2023	54160	Pensions Paid	(10,500.00)	(632.88)	
			Total Amount (Weighted)		467,119.10	
Ar	ifa Khan (KHA	ARI00001A)				
Me	ember Balance					
01.	/07/2022	50010	Opening Balance	1,934,621.58	1,934,621.58	
	/10/2022	52420	Contributions	4,800.00	3,235.07	
28	/10/2022	53800	Contributions Tax	(720.00)	(485.26)	
28	/02/2023	52420	Contributions	500.00	168.49	
28	/02/2023	53800	Contributions Tax	(75.00)	(25.27)	
21	/03/2023	55100	Excess Contributions Tax	(1,006.50)	(281.27)	
13	/06/2023	52420	Contributions	3,600.00	177.53	
13	/06/2023	53800	Contributions Tax	(540.00)	(26.63)	
	/06/2023	52420	Contributions	18,600.00	50.96	
30	/06/2023	53800	Contributions Tax	(2,790.00)	(7.64)	
			Total Amount (Weighted)		1,937,427.56	
	nar Khan (KHA	(OMA00001A)				
	ember Balance	50040		440.004.07	440.004.07	
	/07/2022	50010	Opening Balance	440,861.87	440,861.87	
	/08/2022	52420	Contributions	743.75	650.02	
	/08/2022	53800	Contributions Tax	(111.56)	(97.50)	
	/09/2022	52420	Contributions	918.78	760.20	
	/09/2022	53800	Contributions Tax	(137.82)	(114.03)	
	/10/2022	52420	Contributions	743.75	537.95	
10	/10/2022	53800	Contributions Tax	(111.56)	(80.69)	

Calculation of	daily member	r weighted balances		
31/10/2022	52420	Contributions	743.75	495.15
31/10/2022	53800	Contributions Tax	(111.56)	(74.27)
04/01/2023	52420	Contributions	377.60	184.14
04/01/2023	53800	Contributions Tax	(56.64)	(27.62)
16/01/2023	52420	Contributions	771.55	350.90
16/01/2023	53800	Contributions Tax	(115.73)	(52.63)
16/02/2023	52420	Contributions	787.50	291.27
16/02/2023	53800	Contributions Tax	(118.13)	(43.69)
21/03/2023	52420	Contributions	787.50	220.07
21/03/2023	53800	Contributions Tax	(118.13)	(33.01)
02/05/2023	52420	Contributions	787.50	129.45
02/05/2023	53800	Contributions Tax	(118.13)	(19.42)
11/05/2023	52420	Contributions	787.50	110.03
11/05/2023	53800	Contributions Tax	(118.13)	(16.51)
15/06/2023	52420	Contributions	787.50	34.52
15/06/2023	53800	Contributions Tax	(118.13)	(5.18)
30/06/2023	52420	Contributions	19,263.32	52.78
30/06/2023	53800	Contributions Tax	(2,889.50)	(7.92)
		Total Amount (Weighted)		444,105.88
Harrison Khan	(KHAHAR000	001A)		
Member Balanc				
01/07/2022	50010	Opening Balance	162,073.95	162,073.95
29/07/2022	52420	Contributions	302.82	279.59
29/07/2022	53800	Contributions Tax	(45.42)	(41.94)
28/09/2022	52420	Contributions	302.82	228.98
28/09/2022	53800	Contributions Tax	(45.42)	(34.34)
09/10/2022	52420	Contributions	302.82	219.86
09/10/2022	53800	Contributions Tax	(45.42)	(32.98)
06/11/2022 06/11/2022	52420 53800	Contributions Contributions Tax	454.23	294.94
18/01/2023	52420	Contributions	(68.13) 605.64	(44.24) 272.12
18/01/2023	53800	Contributions Contributions Tax	(90.85)	(40.82)
25/01/2023	52420	Contributions	15.08	6.49
25/01/2023	53800	Contributions Tax	(2.26)	(0.97)
02/02/2023	52420	Contributions	43.20	17.64
02/02/2023	53800	Contributions Tax	(6.48)	(2.65)
10/02/2023	52420	Contributions	302.82	116.98
10/02/2023	53800	Contributions Tax	(45.42)	(17.55)
10/03/2023	52420	Contributions	302.82	93.75
10/03/2023	53800	Contributions Tax	(45.42)	(14.06)
31/03/2023	52420	Contributions	30.84	7.77
31/03/2023	53800	Contributions Tax	(4.63)	(1.17)
14/04/2023	52420	Contributions	302.82	64.71
14/04/2023	52420	Contributions	20.56	4.39
14/04/2023	53800	Contributions Tax	(45.42)	(9.71)

Calculation	of daily member	weighted balances		
14/04/2023	53800	Contributions Tax	(3.08)	(0.66)
28/04/2023	52420	Contributions	10.28	1.80
28/04/2023	53800	Contributions Tax	(1.54)	(0.27)
03/05/2023	52420	Contributions	20.57	3.33
03/05/2023	53800	Contributions Tax	(3.09)	(0.50)
05/05/2023	52420	Contributions	454.23	70.93
05/05/2023	53800	Contributions Tax	(68.13)	(10.64)
12/05/2023	52420	Contributions	30.84	4.22
12/05/2023	53800	Contributions Tax	(4.63)	(0.63)
30/06/2023	52420	Contributions	605.64	1.66
30/06/2023	52420	Contributions	23,402.25	64.12
30/06/2023	53800	Contributions Tax	(90.85)	(0.25)
30/06/2023	53800	Contributions Tax	(3,508.80)	(9.61)
		Total Amount (Weighted)		163,564.24
Calculation	of Net Capital Ga	nine		
	-	Unsegregated Pool		0.00
	, ,	Unsegregated Pool - Collectables		0.00
	. •	tment from prior segments		0.00
	Realised Notional g			0.00
		ses from prior years		10,532.10
		Il losses from Unsegregated Pool		0.00
		Il losses from Unsegregated Pool - Collectables		0.00
	otal CGT Discoun			0.00
		ses carried forward)		0.00
	CGT allocated in p			0.00
	•	t Capital Gains to Pools		0.00
		ortion - Unsegregated Pool (0/0)=100.00%		0.00
	·			
Foreign Tax	COffset Calculation	ons		
Segmer	nt 01 July 2022	to 30 June 2023		
C	Claimable FTO - U	nsegregated Pool		0.00
C	Claimable FTO			0.00
Total Cl	laimable Foreign	Credits for the Year		0.00
Foreign	Tax Offset (Labe	el C1)		0.00
Applied	//Claimed FTO			0.00
Allocati	ions of Foreign Ta	ax Offset to Members		
N	//azahir Khan(KHA	MAZ00001A) - 100.00 %		0.00
N	Mazahir Khan(KHA	MAZ00002P) - 0.00 %		0.00
N	Mazahir Khan(KHA	MAZ00003P) - 0.00 %		0.00
A	Arifa Khan(KHAAR	I00001A) - 0.00 %		0.00
C	Omar Khan(KHAOI	MA00001A) - 0.00 %		0.00

Total Foreign Tax Offset Allocated to Members

Self-managed superannuation fund annual return 2023

To complete this annual return

this	lly self-managed superannuation funds (SMSFs) can complete s annual return. All other funds must complete the Fund ome tax return 2023 (NAT 71287). The Self-managed superannuation fund annual return instructions 2023 (NAT 71606) (the instructions) can assist you to complete this annual return. The SMSF annual return cannot be used to notify us of a change in fund membership. You must update fund details via ABR.gov.au or complete the Change of details for superannuation entities form (NAT 3036).	■ Print clearly, using a BLACK pen only. ■ Use BLOCK LETTERS and print one character per box. ③ M / T # ⑤ T □ □ □ □ ■ Place X in ALL applicable boxes. ■ Postal address for annual returns: Australian Taxation Office GPO Box 9845 [insert the name and postcode of your capital city] For example; Australian Taxation Office
	action A. Fund information	GPO Box 9845 SYDNEY NSW 2001
	ection A: Fund information Tax file number (TFN) Provided	To assist processing, write the fund's TFN at
1	-	the top of pages 3, 5, 7, 9 and 11. e not obliged to quote your TFN but not quoting it could increase urn. See the Privacy note in the Declaration.
2	Name of self-managed superannuation fund (SMSF	7)
Kł	nan Family Superannuation Fund	
_		
3	Australian business number (ABN) (if applicable) 585	576423183
4	Current postal address	
Le	evel 1 Mitcham House	
13	355 Gympie Road	
	purb/town	State/territory Postcode
As	spley	QLD 4034
5	Annual return status Is this an amendment to the SMSF's 2023 return? Is this the first required return for a newly registered SMSF?	A No X Yes B No X Yes

Who should complete this annual return?

-	MSF auditor					
	r's name					
	Mr Mrs Miss Ms X Other					
Family r						
Nitsch	en name Other given names					
Kym	officer given names					
	Auditor Number Auditor's phone number					
	30760					
	address					
Supe	r Audits Pty Ltd					
РО В	OX 3376, Rundle Mall					
Suburb/						
Adela						
Doto o	udit was completed A Day Month / Year					
Dale a	udit was completed A /					
Was P	art A of the audit report qualified? B No X Yes					
Was P	art B of the audit report qualified?					
	B of the audit report was qualified					
	ne reported issues been rectified? D No Yes					
7 E	Electronic funds transfer (EFT)					
	We need your self-managed super fund's financial institution details to pay any super payments and tax refunds owing to you.					
Α	A Fund's financial institution account details					
	This account is used for super contributions and rollovers. Do not provide a tax agent account here.					
	Fund BSB number Fund account number					
	Fund account name					
	I would like my tax refunds made to this account. X Go to C.					
В	Financial institution account details for tax refunds					
ь	This account is used for tax refunds. You can provide a tax agent account here.					
	BSB number Account number					
	Account name					
С	Electronic service address alias					
	Provide the electronic service address alias (ESA) issued by your SMSF messaging provider.					
	(For example, SMSFdataESAAlias). See instructions for more information.					
	BGLSF360					

Tax File Number Provided

				Tax	File Number	Provided		
8	Status of SMSF	Australian superannuation fund	A No	Yes X	Fund benefi	t structure	B A Coo	le
		und trust deed allow acceptance of nment's Super Co-contribution and Low Income Super Amounts?	C No	Yes X				
9	. V . Dify	nd up during the income year? es, provide the date on ich the fund was wound up	Month /	Year	Have all tax loc and pa obligations bee	avment	Yes	_
10		ension income ment phase superannuation income	stream benefi	its to one or	more members i	n the incom	e year?	_
		emption for current pension income, current pension income at Label A.	you must pay	y at least the	e minimum benefi	t payment u	nder the law	
	No Go to Sectio	n B: Income.						
	Yes X Exempt curre	ent pension income amount A\$	77	7,192				
	Which metho	od did you use to calculate your exer	npt current pe	ension incon	ne?			
		Segregated assets method B						
	Uı	nsegregated assets method $\mathbf{c}[\mathbf{x}]$	Was an actu	arial certifica	ate obtained?	Yes X		
	Did the fund have any	other income that was assessable?						
	E Yes X Go to Se	ction B: Income.						
	No Choosing Go to Se	g 'No' means that you do not have a ction C: Deductions and non-deduc	ny assessable tible expenses	e income, inc s. (Do not co	cluding no-TFN q omplete Section I	uoted contr 3: Income.)	ibutions.	
	· ·	to claim any tax offsets, you can lis						

Tax File Number	Provided

Section B: Income

Do not complete this section if all superannuation interests in the SMSF were supporting superannuation income streams in the retirement phase for the entire year, there was no other income that was assessable, and you have not realised a deferred notional gain. If you are entitled to claim any tax offsets, you can record these at Section D: Income tax calculation statement. If the total capital loss or total capital gain is greater than 11 Income \$10,000 or you elected to use the transitional CGT relief in Did you have a capital gains tax Yes 2017 and the deferred notional gain has been realised, (CGT) event during the year? complete and attach a Capital gains tax (CGT) schedule 2023. Code Have you applied an exemption or rollover? Net capital gain Gross rent and other leasing and hiring income 258.830 Gross interest 30 Forestry managed investment **X**\$ scheme income Gross foreign income Loss D1 \$ Net foreign income **D** \$ **E** \$ Australian franking credits from a New Zealand company Number Transfers from **F**\$ 0 foreign funds Gross payments where **H**\$ ABN not quoted Calculation of assessable contributions Loss Gross distribution I \$ Assessable employer contributions from partnerships **R1**\$ 28,094 Unfranked dividend J \$ amount plus Assessable personal contributions *Franked dividend **K**\$ **R2** \$ amount plus **No-TFN-quoted contributions *Dividend franking L\$ credit **R3**\$ 0 *Gross trust (an amount must be included even if it is zero) M \$ distributions Transfer of liability to life insurance less company or PST Assessable contributions **R6**\$ **R**\$ 109,999 (R1 plus R2 plus R3 less R6) Calculation of non-arm's length income 'Net non-arm's length private company dividends *Other income **U1**\$ Assessable income plus *Net non-arm's length trust distributions due to changed tax **T** \$ status of fund **U2** \$ Net non-arm's plus *Net other non-arm's length income length income U\$ bject to 45% tax rate) **U3**\$ #This is a mandatory **GROSS INCOME W**\$ 368,859 label. (Sum of labels A to U) *If an amount is Exempt current pension income Y\$ 77,192 entered at this label, check the instructions TOTAL ASSESSABLE to ensure the correct **V** \$ 291,667 INCOME (W less Y) tax treatment has

been applied.

	Tax File Number	Provided
--	-----------------	----------

Section C: Deductions and non-deductible expenses

12 Deductions and non-deductible expenses

Under 'Deductions' list all expenses and allowances you are entitled to claim a deduction for. Under 'Non-deductible expenses', list all other expenses or normally allowable deductions that you cannot claim as a deduction (for example, all expenses related to exempt current pension income should be recorded in the 'Non-deductible expenses' column).

	DEDUCTIONS		NON-DEDUCTIBLE EXPENSES	
Interest expenses within Australia	A1 \$] A2 \$		
Interest expenses overseas	B1 \$] B2 \$		
Capital works expenditure	D1 \$] D2 \$		
Decline in value of depreciating assets	E1 \$ 39,250	E2 \$	16,678	
Insurance premiums – members	F1 \$] F2 \$		
SMSF auditor fee	H1 \$] H2\$		
Investment expenses	I1 \$ 40,234] 12 \$	17,096	
Management and administration expenses	J1 \$ 2,188] J2\$	820	
Forestry managed investment scheme expense	U1 \$	U2 \$		Code
Other amounts	L1 \$]	3,414	0
Tax losses deducted	M1 \$]		
	TOTAL DEDUCTIONS	ТОТ/	AL NON-DEDUCTIBLE EXPENSES	
	N \$ 81,672] Y\$	38,008	
	(Total A1 to M1)		(Total A2 to L2)	
	*TAXABLE INCOME OR LOSS	Loss TOTA	AL SMSF EXPENSES	
	O \$ 209,995	[]	119,680	
#This is a mandatory label.	(TOTAL ASSESSABLE INCOME less TOTAL DEDUCTIONS)		(N plus Y)	

label.

Tax File Number	Provided

Section D: Income tax calculation statement

#Important:

Section B label **R3**, Section C label **O** and Section D labels **A,T1**, **J**, **T5** and **I** are mandatory. If you leave these labels blank, you will have specified a zero amount.

13 Ca	Iculation statement				
Please	refer to the	#Taxable income	A \$		209,995
	anaged superannuation	#Tax on taxable		(an amount must be included even if it is ze	
	nnual return instructions	income			31,499.25
	n how to complete the tion statement.	#Tax on		(an amount must be included even if it is ze	ero)
		no-TFN-quoted contributions			0.00
		COLITIDATIONS		(an amount must be included even if it is ze	ero)
		Gross tax	В\$		31,499.25
				(T1 plus J)	
	Foreign income tax offset				
C1\$					
	Rebates and tax offsets		Non-re	efundable non-carry forward tax off	sets
C2\$			C \$		
				(C1 plus C2)	
			SUBT	OTAL 1	
			T2 \$		31,499.25
				(B less C – cannot be less than zero)	
	Early stage venture capital	limited			
	partnership tax offset				
D1 \$		0.00			
	Early stage venture capital tax offset carried forward for	limited partnership	Non r	efundable carry forward tax offsets	
D2 \$	tax onset carried forward in	0.00	D \$	Fundable carry forward tax offsets	0.00
	Early stage investor tax off:		Ψ	(D1 plus D2 plus D3 plus D4)	0.00
D3 \$	Larry stage investor tax on	0.00		(2 1 pias 2 2 pias 2 3 pias 2 4)	
	Early stage investor tax off				
	carried forward from previo	ous year	SUBT	OTAL 2	
D 4\$		0.00	T3 \$		31,499.25
				(T2 less D – cannot be less than zero)	
	O				
	Complying fund's franking o	credits tax offset			
E1\$	No-TFN tax offset				
E2 \$	INO-TEN LAX OIISEL				
+	National raptal offordability a	shama tay affact			
E3 \$	National rental affordability s	cheme tax onset			
	Exploration credit tax offset		Rofun	dable tax offsets	
E4 \$	Exploration credit tax onset	0.00	E\$	dable tax offsets	
- -τψ		0.00	- Ψ	(E1 plus E2 plus E3 plus E4)	
				(
		#TAX PAYABLE	T5 \$		31,499.25
				(T3 less E – cannot be less than zero)	, ,
			Sectio	n 102AAM interest charge	
			G \$		

Tax File Number	Provided

10,532

	lit for tax withheld – foreign resident		
	nolding (excluding capital gains)		
H2\$			
	it for tax withheld – where ABN FN not guoted (non-individual)		
нз\$, and the same states, and the		
	it for TFN amounts withheld from		
	nents from closely held trusts		
H5\$	0.00		
Cred	it for interest on no-TFN tax offset		
H6\$			
Cred	lit for foreign resident capital gains nolding amounts	Fligible	e credits
нв\$	0.00	H \$	e credits
ΠΟΨ	0.00	пφլ	(H2 plus H3 plus H5 plus H6 plus H8)
	#Tax offset refunds	ام.	ا ده د
	(Remainder of refundable tax offsets)	1\$	0.00
			(unused amount from label E – an amount must be included even if it is zero)
		PAYG	instalments raised
		K \$	34,692.00
		٠ ١	visory levy
		L\$	259.00
		٠ ١	visory levy adjustment for wound up funds
		M \$	visory levy adjustification would up fullus
		٠.	/isory levy adjustment for new funds
		N \$	visory levy adjustifient for flew fullus
		ИΦ	
	AMOUNT DUE OR REFUNDABLE	ا م م	
	A positive amount at S is what you owe,	၁ ၁ ၂	-2,933.75
	while a negative amount is refundable to you.		(T5 plus G less H less I less K plus L less M plus N)
#This is a	an datau Jahal		
" i nis is a ma	andatory label.		
ection	E: Losses		

14 Losses

schedule 2023.

If total loss is greater than \$100,000, complete and attach a *Losses*

OFFICIAL: Sensitive (when completed) Page 7

Tax losses carried forward to later income years **U** \$

Net capital losses carried forward to later income years ${\bf V}$

Section F: Member inform	nation					
MEMBER 1						
Title: Mr X Mrs Miss Ms Other						
Family name						
Khan	Otherweiter					
First given name Mazahir	Other giver	names				
IVIdZal III				Day M	lonth Year	
Member's TFN See the Privacy note in the Declaration. Provided			Date of birth		Provided	
Contributions OPENING ACCOUNT BAL	ANCE \$		1	,811,980.52		
Refer to instructions for completing these labels	s		s from primary resid	ence disposal		
	_ н	\$				
Employer contributions A \$ 15,749.38	E.	I ■ Doggint	Day Mon	th Yea	r	
ABN of principal employer	П	1 Receipt		/		
A1	– .	\$ Assessa	ble foreign superann	uation tund am	iount	
Personal contributions						
B \$ 11,750.62		\$ Non-ass	essable foreign supe	erannuation tu	na amount	
CGT small business retirement exemption	J	·	£			
C \$	V	\$ Transier	from reserve: asses	sable amount		
CGT small business 15-year exemption amo		· <u> </u>	£			
D \$		\$	from reserve: non-a	ssessable am	Juni	
Personal injury election	-		itions from non-com	nhina funda		
E \$			itions from from-complying			
Spouse and child contributions	Т	\$				
F \$		Any other	er contributions			
Other third party contributions		(including and Low	g Super Co-contribu Income Super Amo	utions ounts)		
G \$	М					
					1	
TOTAL CONTRIBU	TIONS N	· <u> </u>		27,500.00		
		(5	Sum of labels A to M)			
Otherstvenesations			d earnings or losses		Loss	
Other transactions	0	\$		198,053.87		
Accumulation phase account balance			ollovers and transfer	S		
S1 \$ 476,610.88	P	\$				
		Outward	d rollovers and transf	ers		
Retirement phase account balance - Non CDBIS	Q	\$				
S2 \$ 1,304,223.51		Lump Si	um payments		Code	
,,,,,,,,,,,,,,,,,,,,,,,,,,,,,,,,,,,,,,,	R1	\$				
Retirement phase account balance – CDBIS		Income	stream payments		Code	
S3 \$ 0.00	R2		otrodin paymonto	256,700.00	M	
5.55		Ψ		200,700.00		
0 TRIS Count CLOSING ACCOUNT BAL	ANCE S	\$	1	,780,834.39		
	•	*	(S1 plus S2 plus S3)	,. 55,554.55		
Accumulation phase	e value X1	\$				
Retirement phase	e value X2	\$				
Outstanding limited rea						
borrowing arrangement a	mount Y	\$				

Tax File Number Provided

				Tax File Number	r Provided	
MEMBER 2						
	oo O Ma O Othay					
Title: Mr Mrs X Mis	ss Ms Other					
Family name						
Khan First given name	Ot	her given	namee			
Arifa		ilei giveri	Thairies			
				Day	Month	Year
Member's TFN See the Privacy note in the	Provided Provided			Date of birth	Provided	
	2 Decidiation:					
Contributions	OPENING ACCOUNT BALANC	- ¢ [1 024 6	24 50	
Contributions	OPENING ACCOUNT BALANC	<u>~</u> ⊅∟		1,934,62	21.56	
Refer to instructions	for completing these labels.		Proceeds	from primary residence dis	sposal	
		Н	\$			
Employer contrib	utions		45	Day Month /	Year	
A \$ L	omployer	Н	1 Receipt d			
ABN of principal	employer	1 .		le foreign superannuation fu	and amount	
Personal contribu	itions		\$			
B\$	27,500.00	J		ssable foreign superannuat	tion fund amount	
	ess retirement exemption	J	· <u> </u>	rom reserve: assessable an		
C \$	oco rotirornoni oxomption	K		OTT reserve. assessable an		
	ess 15-year exemption amount	1	· <u> </u>	rom reserve: non-assessab	l	
D \$		L		01111030110.11011 03303300		
Personal injury el	ection	_		ions from non-complying fu	 unds	
E \$			and previo	ously non-complying funds		
Spouse and child	I contributions	Т	\$			
F \$			Any other	contributions Super Co-contributions		
Other third party	contributions		and Low I	Income Super Amounts)		
G \$		M	\$			
			_			
	TOTAL CONTRIBUTION	NS N	• ——	·	00.00	
			,	um of labels A to M)		
Other transactions		_		earnings or losses	Loss	
		0		223,54	18.86	
Accumulation ph	ase account balance	D		llovers and transfers		
S1 \$	2,184,663.94	Р	· <u> </u>			
Retirement phase	e account balance	^		rollovers and transfers		
– Non CDBİS		Q				
S2 \$	0.00	R1		m payments	Code	
	e account balance	ΝI		·	06.50 G	
- CDBIS				tream payments	Code	
S3 \$	0.00	R2	\$			
TDIO O	AND THE DOCUMENT THE COLUMN	_ C	ф [0.404.04	20.04	
0 TRIS Count	CLOSING ACCOUNT BALANC	E S		2,184,66 S1 plus S2 plus S3)	53.94]	
	Accumulation phase value	ue X1	\$			
	Retirement phase valu	le Y 2	\$		$\overline{}$	
					<u> </u>	
	Outstanding limited recours borrowing arrangement amou		\$			

				Tax File Number Provided	
MEMBER 3					
Title: Mr X Mrs	Miss Ms Other				
Family name					
Khan					
First given name		Other give	n na	ames	
Omar					
Member's TFN				Day Month	Year
See the Privacy note i	in the Declaration. Provided			Date of birth Provided	I
Contributions		ANCE & F		440,004,07	
Contributions	OPENING ACCOUNT BAL	ANCE DE		440,861.87	
A D () ()				Proceeds from primary residence disposal	
Refer to instruct	tions for completing these label	s. H	I \$		
Employer co	ntributions		·	Day Month Year	
A \$	8,236.68	H	11	Receipt date / / /	
ABN of princ	ipal employer			Assessable foreign superannuation fund amount	
A1			\$		
Personal cor	ntributions			Non-assessable foreign superannuation fund amour	nt
B \$	19,263.32	_1	J \$	Their assessable foreign superannuation fund arrival	ıt
· <u> </u>	usiness retirement exemption	•		Transfer from reconses accessable amount	
C \$	dalliess retirement exemption	V	\$	Transfer from reserve: assessable amount	
	usings 15 year exemption on		,		
D \$	usiness 15-year exemption amo			Transfer from reserve: non-assessable amount	
· <u></u>		L	. \$		
Personal inju	ry election			Contributions from non-complying funds and previously non-complying funds	
E \$		-	\$	and previously flori-complying funds	
	child contributions	•			
F \$				Any other contributions (including Super Co-contributions	
	arty contributions			and Low Income Super Amounts)	
G \$		M	\$		
	TOTAL CONTRIBU	TIONS N	I \$	27,500.00	
				(Sum of labels A to M)	
				Allocated earnings or losses Loss	
Other transactions	>	0	\$	48,028.58	
		1		Inward rollovers and transfers	
	n phase account balance	Р	\$		
S1 \$	516,390.45		•	Outward rollovers and transfers	
Retirement p	hase account balance		\$	Cutward followers and transfers	
– Non CDBIS	3	"			
S2 \$	0.00			Lump Sum payments Code	
Retirement p	hase account balance	R1	\$		
- CDBIS				Income stream payments Code	
S3 \$	0.00	R2	\$		
0 TRIS Count	CLOSING ACCOUNT BAL	ANCE S	\$	516,390.45	
			*	(S1 plus S2 plus S3)	
	Accumulation phase	e value X1	\$		
	Retirement phase	a valua V a	Ф.		
			. φ		
	Outstanding limited re borrowing arrangement a	course Y	\$		
	J	-			

			Tax File Number Provided
MEMBER 4			
Title: Mr X Mrs Miss Ms Other			
Family name			
Khan			
	er give	n na	ames
Harrison			Day Month Year
Member's TFN See the Privacy note in the Declaration.			Date of birth Provided
Contributions OPENING ACCOUNT BALANCE	<u> </u>		162,073.95
	<u> </u>		
Refer to instructions for completing these labels.	н	\$	Proceeds from primary residence disposal
Employer contributions	-	Ψ	Day Month Year
A \$ 4,108.03	H	11	Receipt date / / /
ABN of principal employer			Assessable foreign superannuation fund amount
A1	ı	\$	
Personal contributions			Non-assessable foreign superannuation fund amount
B \$ 23,402.25 CGT small business retirement exemption	J	\$	
C\$	K	\$	Transfer from reserve: assessable amount
CGT small business 15-year exemption amount	,	Ψ	Transfer from reserve: non-assessable amount
D\$	L	\$	
Personal injury election		Ψ	Contributions from non-complying funds
E \$			and previously non-complying funds
Spouse and child contributions	Т	\$	
F \$			Any other contributions (including Super Co-contributions
Other third party contributions			(including Super Co-contributions and Low Income Super Amounts)
G \$	M	\$	
TOTAL CONTRIBUTIONS	5 N	\$	27,510.28
			(Sum of labels A to M)
			Allocated earnings or losses
Other transactions	0	\$	15,074.30
Accumulation phase account balance			Inward rollovers and transfers
S1 \$ 204,658.53	P	\$	
Retirement phase account balance			Outward rollovers and transfers
– Non CDBIS	Q	\$	
S2 \$ 0.00			Lump Sum payments Code
Retirement phase account balance	R1	\$	
- CDBIS			Income stream payments Code
S3 \$	R2	\$	
TOWN OF THE CONTROL ACCOUNT DATABASE	- 6	<u>_</u>	004.050.50
0 TRIS Count CLOSING ACCOUNT BALANCE	- 3	\$	204,658.53 (S1 plus S2 plus S3)
			(3. pas 22 pas 22)
Accumulation phase value	∍ X1	\$	
Retirement phase value	. X2	\$	
Outstanding limited recourse	e v	\$	
borrowing arrangement amoun	τ	Ψ	

					Provided
Section H: A	Assets and liab	ilities			
ASSETS Australian managed	d investments	Listed trusts	A	\$[
, Adotralian managet	a invocanionio				
		Unlisted trusts	В	٦ [
		Insurance policy	C	\$	
	Other	managed investments	D	\$[
Australian direct in	vestments C	Cash and term deposits	Ε	\$[76,899
Limited recourse I Australian residentia	borrowing arrangements	Debt securities	F	\$[
J1\$	arroar property	Loans	G	\$	
· -	dential real property	Listed shares			
J2 \$	4,627,684	Listed Stidles			
Overseas real prop	erty	Unlisted shares	I	\$	
J3 \$		Limited recourse	.1	\$[4,627,684
Australian shares	bo	orrowing arrangements	_	Ψ۱	4,027,004
J4 \$		Non-residential real property	K	\$	
Overseas shares		Residential		\$	
J5 \$		real property		į	
Other J6 \$		Collectables and personal use assets	M	\$[
Property count		Other assets	0	\$	385
J7				•	
Other investments		Crypto-Currency	N	\$[
Overseas direct inv	estments	Overseas shares	Ρ	\$[
	Overseas non-r	residential real property	Q	\$[
	Overseas r	residential real property	R	\$[
	Overseas	managed investments	S	\$[
		Other overseas assets	T	\$[
-	TOTAL AUSTRALIAN AND (Sum of labels		U	\$[4,704,968

(known as in-house assets) at the end of the income year?

				Tax File Number	Provided	
15f	Limited recourse borrowing arrangements If the fund had an LRBA were the LRBA borrowings from a licensed financial institution? Did the members or related parties of the	A No .	Yes 🗌			
	fund use personal guarantees or other security for the LRBA?	B No .	Yes			
16	LIABILITIES					
	Borrowings for limited recourse borrowing arrangements					
	V1 \$					
	Permissible temporary borrowings					
	V2 \$					
	Other borrowings			<u></u>		٦
	V3 \$	Borrov	vings V	\$		
	Total member clos (total of all CLOSING ACCOUNT BALANCEs for	0	1/1	\$	4,686,547	_
		Reserve acco	ounts X	\$		
		Other liab	ilities Y	\$	18,421	
		TOTAL LIABI	LITIES Z	\$	4,704,968	
	ection I: Taxation of financia Taxation of financial arrangements (TOF	_	ements	3		
		Total TOFA gai	ns H \$			
		Total TOFA loss	es I\$			
Se	ection J: Other information					
	nily trust election status If the trust or fund has made, or is making, a fam specified of the election (for ex-				\	
	If revoking or varying a family trust and complete and attach the <i>I</i>				3 🗌	
Inte	rposed entity election status If the trust or fund has an existing election, or fund is making one or more elect specified and complete an Interposed e	write the earliest i ions this year, wr	ncome year ite the earlie	r specified. If the trust set income year being		
				orint R , and complete or revocation 2023.) [

	Tax File Number	Provided
Section K: Declarations		
Penalties may be imposed for false or misleading information in addition to	o penalties relating to	any tax shortfalls.
Important Before making this declaration check to ensure that all income has been disclosed and the any additional documents are true and correct in every detail. If you leave labels blank, you label was not applicable to you. If you are in doubt about any aspect of the annual return, privacy The ATO is authorised by the Taxation Administration Act 1953 to request the provision of tidentify the entity in our records. It is not an offence not to provide the TFN. However if you	will have specified a zolace all the facts before ax file numbers (TFNs	zero amount or the ore the ATO. s). We will use the TFN to
form may be delayed. Taxation law authorises the ATO to collect information and disclose it to other government.		
go to ato.gov.au/privacy		
TRUSTEE'S OR DIRECTOR'S DECLARATION: I declare that, the current trustees and directors have authorised this annual return and records. I have received a copy of the audit report and are aware of any matters raised return, including any attached schedules and additional documentation is true and con Authorised trustee's, director's or public officer's signature	d therein. The informa	
Authorised trustees, directors or public officers signature	7	
	Date Day	Month Year
Preferred trustee or director contact details:	- '	
Title: Mr X Mrs Miss Ms Other		
Family name		
Khan		
First given name Other given names		
Mazahir		
Phone number 040004009 Email address		
maz.khan@frost.com		
Non-individual trustee name (if applicable)		
Hoam Pty Ltd		
ABN of non-individual trustee 75103605992		
Time taken to prepare and complete this annual return	Hrs	
The Commissioner of Taxation, as Registrar of the Australian Business Register, may provide on this annual return to maintain the integrity of the register. For further inform		
TAX AGENT'S DECLARATION: I declare that the Self-managed superannuation fund annual return 2023 has been preprovided by the trustees, that the trustees have given me a declaration stating that the correct, and that the trustees have authorised me to lodge this annual return. Tax agent's signature	pared in accordance information provided	with information to me is true and
Tax agont o digitation	٦ .	
	Date Day	/ Month Year
Tax agent's contact details Title: Mr X Mrs Miss Ms Other		
Family name		
Greco		
First given name Other given names		

Tax agent's practice Sam Greco & Co Tax agent's phone number

07 32635200

Sam

Tax agent number

74856004

Reference number

KHAN0003

Capital gains tax (CGT) schedule

2023

When completing this form ■ Print clearly, using a black or dark blue pen only. ■ Use BLOCK LETTERS and print one character in eac ■ M / T # S T ■ Do not use correction fluid or covering stickers. ■ Sign next to any corrections with your full signature (not be signature)	Refer to the Guide to capital gains tax 2023 available on our website at ato.gov.au for instructions on how to complete this schedule.					
Tax file number (TFN) Provided						
We are authorised by law to request your TFN. You do not have to quote your TFN. However, if you don't it could increase the chance of delay or error in processing your form.						
Australian business number (ABN) 58576423	183					
Taxpayer's name						
Khan Family Superannuation Fund						
Current year capital gains and capital loss						
Shares in companies listed on an Australian securities exchange Capital ga	in Capital loss K \$					
Other shares B \$	L \$					
Units in unit trusts listed on an Australian c \$	M\$					
Other units D\$	N \$					
Real estate situated in Australia E \$	O \$					
Other real estate F \$	P \$					
Amount of capital gains from a trust (including a managed fund)						
Collectables H \$	Q \$					
Other CGT assets and any other CGT events \$	R \$					
Amount of capital gain previously deferred under transitional CGT relief for superannuation funds	Add the amounts at labels K to R and write the total in item 2 label A – Total current year capital losses .					
Total current year capital gains						

			Ta	ax File Number Provided
2	Capital losses			
	Total current year capital losses	A	\$	
	Total current year capital losses applied	В	\$	
	Total prior year net capital losses applied	С	\$	
	Total capital losses transferred in applied (only for transfers involving a foreign bank branch or permanent establishment of a foreign financial entity)	D	\$	
	Total capital losses applied	E	\$	
		Ad	ld a	amounts at B, C and D.
3	Unapplied net capital losses carried forward			
	Net capital losses from collectables carried forward to later income years	A	\$	
	Other net capital losses carried forward to later income years	В	\$	10,532
		to	lab	amounts at A and B and transfer the total pel V – Net capital losses carried forward ter income years on your tax return.
4	CGT discount			
	Total CGT discount applied	A	\$	
5	CGT concessions for small business			
	Small business active asset reduction	A	\$	
	Small business retirement exemption	В	\$	
	Small business rollover	С	\$	
	Total small business concessions applied	D	\$	
6	Net capital gain			
	Net capital gain	A	\$	
		zer	ro).	ss 2E less 4A less 5D (cannot be less than . Transfer the amount at A to label A – Net tal gain on your tax return.

d
No 🗌
e providing the
/ LOSS
e year and you
/ Loss
CODE
/

Tax File Number	Provided
-----------------	----------

Taxpayer's declaration

If the schedule is not lodged with the income tax return you are required to sign and date the schedule.

Important

Before making this declaration check to ensure that all the information required has been provided on this form and any attachments to this form, and that the information provided is true and correct in every detail. If you are in doubt about any aspect of the tax return, place all the facts before the ATO. The income tax law imposes heavy penalties for false or misleading statements.

Privacy

Taxation law authorises the ATO to collect information and disclose it to other government agencies. This includes personal information of the person authorised to sign the declaration. For information about your privacy go to ato.gov.au/privacy

<u> </u>	
I declare that the information on this form is true and correct.	
Signature	
	Date
	Day Month Year
Contact name	
Mazahir Khan	
Daytime contact number (include area code)	
040004009	

2023

Losses schedule

Companies and trusts that do not join consolidated groups should complete and attach this schedule to their 2023 tax return. Superannuation funds should complete and attach this schedule to their 2023 tax return.

Print neatly in BLOCK LETTERS with a black or blue ballpoint pen only. Print one letter or number in each box. Do not use correction fluid or tape.

correction fluid or tape.
Place X in all applicable boxes.
Refer to Losses schedule instructions 2023, available on our website ato.gov.ar for instructions on how to complete this schedule.
Tax file number (TFN)
Provided
Name of entity

Khan Family Superannuation Fund

58576423183

Australian business number

Part A - Losses carried forward to the 2023-24 income year - excludes film losses

1 Tax losses carried forward to later income years

Year of loss		
G022-23	В	
2021-G2	C	
2020–21	D	
2019–20	E	
2018–19	F	
2017–18 and earlier income years	G	
Total	U	

Transfer the amount at **U** to the **Tax losses carried forward to later income years** label on your tax return.

2	Net capita	l losses	carried	forward	to I	ater	income	years
---	------------	----------	---------	---------	------	------	--------	-------

/ears		
Year of loss		
2022–23	Н	
2021–22	I	
2020–21	J	
2019–20	K	10,532
2018–19	L	
2017–18 and earlier income years	M	
Total	V	10,532

Transfer the amount at V to the Net capital losses carried forward to later income years label on your tax return.

Tax File Number Provided

P	Part B – Ownership and b	ousiness continuity	/ to	est – company and listed widely held trust only
s	Complete item 3 of Part B if a loss is being of atis ied in relation to that loss.	·		•
a	o not complete items 1 or 2 of Part B if, in gainst a net capital gain or, in the case of co	the 2022–23 income year, no los ompanies, losses have not been	s ha tran	as been claimed as a deduction, applied asferred in or out.
1	Whether continuity of majority	Year of loss		
	ownership test passed	2022–23	A	Yes No
	Note: If the entity has deducted, applied, transferred in or transferred out (as applicable) in the 2022–23 income year a loss incurred in	2021–22	В	Yes No
	any of the listed years, print X in the Yes or No box to indicate whether the entity has satisfied the continuity of majority ownership test in	2020–21	С	Yes No
	respect of that loss.	2019–20	D	Yes No
		2018–19	Ε	Yes No
		2017–18 and earlier income years	F	Yes No
2	Amount of losses deducted/applied for business continuity test is satisfied - e		orit	y ownership test is not passed but the
		Tax losses	G	
		Net capital losses	Н	
3	Losses carried forward for which the applied in later years – excludes film losse		be	satisfied before they can be deducted/
		Tax losses	I	
		Net capital losses	J	
4	Do current year loss provisions apply' Is the company required to calculate its taxa the year under Subdivision 165-B or its net cap for the year under Subdivision 165-CB of the In 1997 (ITAA 1997)?	able income or tax loss for pital gain or net capital loss	K	Yes No
P	art C - Unrealised losses - a	ompany only		
	Note: These questions relate to the operation of	Subdivision 165-CC of ITAA 1997.		
	Has a changeover time occurred in relation to after 1.00pm by legal time in the Australian Ca 11 November 1999?		L	Yes No
	If you printed ${\bf X}$ in the ${\bf No}$ box at ${\bf L}$, do not compl	ete M, N or O.		
	At the changeover time did the company satismet asset value test under section 152-15 of IT		M	Yes No
	If you printed ${\bf X}$ in the ${\bf No}$ box at ${\bf M}$, has the continuous that an unrealised net loss at the changeover		N	Yes No
	If you printed X in the Yes box at N , what was unrealised net loss calculated under section 16		0	

	Ta	x File Number	Provided
Part D – Life insurance companies			
Complying superannuation class tax losses carried forward to later income years	P		
Complying superannuation net capital losses carried forward to later income years	Q		
Part E – Controlled foreign company losses			
Current year CFC losses	M		
CFC losses deducted	N		
CFC losses carried forward	0		
Part F – Tax losses reconciliation statement			
Balance of tax losses brought forward from the prior income year	A		
ADD Uplift of tax losses of designated infrastructure project entities	В		
SUBTRACT Net forgiven amount of debt	С		
ADD Tax loss incurred (if any) during current year	D		
ADD Tax loss amount from conversion of excess franking offsets	E		
SUBTRACT Net exempt income	F		
SUBTRACT Tax losses forgone	G		
SUBTRACT Tax losses deducted	н		
SUBTRACT Tax losses transferred out under Subdivision 170-A (only for transfers involving a foreign bank branch or a PE of a foreign financial entity)	ı		
Total tax losses carried forward to later income years	J		
Transfer the amount at .I to the Tax losses carried for	rwar	d to later income ve	ears label on your tax return

Tax File Number	Provided

If the schedule is not lodged with the income tax return you are required to sign and date the schedule.

Important

Before making this declaration check to ensure that all the information required has been provided on this form and any attachments to this form, and that the information provided is true and correct in every detail. If you are in doubt about any aspect of the tax return, place all the facts before the ATO. The income tax law imposes heavy penalties for false or misleading statements.

Privacy

Taxation law authorises the ATO to collect information and disclose it to other government agencies. This includes personal information of the person authorised to sign the declaration. For information about your privacy go to **ato.gov.au/privacy**

Taxpayer's declaration

I declare that the information on this form is true and correct.

Signature		_			
			Day	Month /	Year
		Date	Ш.	/	
Contact person	Dayt	ime contact	number	(include area	code)
Mazahir Khan	040	004009			

General Ledger

Transaction Date	Description	Units	Debit	Credit	Balance \$
Contributions (2	24200)				
(Contributions) Khan, Arifa - Accumulation (KHAARI00001A)				
28/10/2022	AK Super NETBANK TFR			4,800.00	4,800.00 CR
28/02/2023	AK Super NETBANK TFR			500.00	5,300.00 CR
13/06/2023	AK Super NETBANK TFR			3,600.00	8,900.00 CR
30/06/2023	AK Super NETBANK TFR			18,600.00	27,500.00 CR
				27,500.00	27,500.00 CR
(Contributions) Khan, Harrison - Accumulation (KHAHAR00001A)				
29/07/2022	ATO001000017091707 ATO			302.82	302.82 CR
28/09/2022	ATO009000017081087 ATO			302.82	605.64 CR
09/10/2022	ATO002000017442968 ATO			302.82	908.46 CR
06/11/2022	ATO001100016969250 ATO			454.23	1,362.69 CR
18/01/2023	ATO001000018003174 ATO			605.64	1,968.33 CR
25/01/2023	202301251010054161 TOP QUARTILE MAN			15.08	1,983.41 CR
02/02/2023	ATO007000017344728 ATO			43.20	2,026.61 CR
10/02/2023	ATO001100017203008 ATO			302.82	2,329.43 CR
10/03/2023	ATO001100017257897 ATO			302.82	2,632.25 CR
31/03/2023	QUICKSPR3443469520 QUICKSUPER			30.84	2,663.09 CR
14/04/2023	ATO001100017346951 ATO			302.82	2,965.91 CR
14/04/2023	QUICKSPR3453730882 QUICKSUPER			20.56	2,986.47 CR
28/04/2023	QUICKSPR3463990563 QUICKSUPER			10.28	2,996.75 CR
03/05/2023	ATO007000017567956 ATO			20.57	3,017.32 CR
05/05/2023	ATO001100017397888 ATO			454.23	3,471.55 CR
12/05/2023	QUICKSPR3475098123 QUICKSUPER			30.84	3,502.39 CR
30/06/2023	HK Super NETBANK TFR			23,402.25	26,904.64 CR
30/06/2023	ATO009000017941846 ATO			605.64	27,510.28 CR
				27,510.28	27,510.28 CR
(Contributions) Khan, Mazahir - Accumulation (KHAMAZ00001A)				
29/07/2022	ATO001000017091706 ATO			1,211.49	1,211.49 CR
28/09/2022	ATO009000017081086 ATO			1,211.49	2,422.98 CR
09/10/2022	ATO002000017442967 ATO			1,211.49	3,634.47 CR
06/11/2022	ATO001100016969249 ATO			1,817.24	5,451.71 CR
18/01/2023	ATO001000018003173 ATO			2,422.98	7,874.69 CR
10/02/2023	ATO001100017203007 ATO			1,211.49	9,086.18 CR
10/03/2023	ATO001100017257896 ATO			1,211.49	10,297.67 CR
14/04/2023	ATO001100017346950 ATO			1,211.49	11,509.16 CR
05/05/2023	ATO001100017397887 ATO			1,817.24	13,326.40 CR
30/06/2023	MK Super NETBANK TFR			11,750.62	25,077.02 CR
30/06/2023	ATO009000017941845 ATO			2,422.98	27,500.00 CR
				27,500.00	27,500.00 CR
(Contributions) Khan, Omar - Accumulation (KHAOMA00001A)				
16/08/2022	QUICKSPR3276431942 QUICKSUPER			743.75	743.75 CR
02/09/2022	QUICKSPR3289613012 QUICKSUPER			918.78	1,662.53 CR
10/10/2022	QUICKSPR3317865422 QUICKSUPER			743.75	2,406.28 CR
31/10/2022	QUICKSPR3334884902 QUICKSUPER			743.75	3,150.03 CR
04/01/2023	QUICKSPR3380901570 QUICKSUPER			377.60	3,527.63 CR

General Ledger

Balance	Credit	Debit	Units	Description	Transaction Date
4,299.18 C	771.55			QUICKSPR3388925530 QUICKSUPER	16/01/2023
5,086.68 C	787.50			QUICKSPR3411756197 QUICKSUPER	16/02/2023
5,874.18 C	787.50			QUICKSPR3435831530 QUICKSUPER	21/03/2023
6,661.68 C	787.50			QUICKSPR3466879974 QUICKSUPER	02/05/2023
7,449.18 C	787.50			QUICKSPR3473934836 QUICKSUPER	11/05/2023
8,236.68 C	787.50			QUICKSPR3500523027 QUICKSUPER	15/06/2023
27,500.00 C	19,263.32			OK Super NETBANK TFR	30/06/2023
27,500.00 C	27,500.00				
				ket Values of Investments (24700)	hanges in Mar
				arket Values of Investments (24700)	Changes in Ma
364.24 C	364.24			Revaluation - 30/06/2020 @ \$3,110.170000 (Custom Firm (NAV)) - 1.000000 Units on hand (KHAN0003_FIREINDICAT)	30/06/2023
1,122.77 C	758.53			Revaluation - 30/06/2020 @ \$5,926.030000 (Custom Firm (NAV)) - 1.000000 Units on hand (KHAN0003_AIRCONDITIO)	30/06/2023
1,169.75 C	46.98			Revaluation - 30/06/2020 @ \$367.020000 (Custom Firm (NAV)) - 1.000000 Units on hand (KHAN0003_BOILING/CHI)	30/06/2023
1,207.33 C	37.58			Revaluation - 30/06/2020 @ \$293.580000 (Custom Firm (NAV)) - 1.000000 Units on hand (KHAN0003_MOTORTOAUTO)	30/06/2023
1,322.07 C	114.74			Revaluation - 30/06/2020 @ \$796.780000 (Custom Firm (NAV)) - 1.000000 Units on hand (KHAN0003_LIGHTFITTIN)	30/06/2023
2,253.68 C	931.61			Revaluation - 30/06/2020 @ \$11,501.410000 (Custom Firm (NAV)) - 1.000000 Units on hand (KHAN0003_GENERATOR-A)	30/06/2023
2,553.07 C	299.39			Revaluation - 30/06/2020 @ \$4,421.540000 (Custom Firm (NAV)) - 1.000000 Units on hand (KHAN0003_PUMPS-APPIN)	30/06/2023
2,686.65 C	133.58			Revaluation - 30/06/2020 @ \$1,140.570000 (Custom Firm (NAV)) - 1.000000 Units on hand (KHAN0003_EMERGENCYSY)	30/06/2023
3,391.09 C	704.44			Revaluation - 30/06/2020 @ \$5,503.470000 (Custom Firm (Exit)) - 1.000000 Units on hand (KHAN0003_VINYL-APPIN)	30/06/2023
3,655.22 C	264.13			Revaluation - 30/06/2020 @ \$3,900.830000 (Custom Firm (NAV)) - 1.000000 Units on hand (KHAN0003_WATERTANK-G)	30/06/2023
5,207.98 C	1,552.76			Revaluation - 30/06/2020 @ \$19,169.830000 (Custom Firm (NAV)) - 1.000000 Units on hand (KHAN0003_SWITCHBOARD)	30/06/2023
5,292.54 C	84.56			Revaluation - 30/06/2020 @ \$660.590000 (Custom Firm (NAV)) - 1.000000 Units on hand (KHAN0003_FIREHOSESAN)	30/06/2023
5,326.90 C	34.36			Revaluation - 30/06/2020 @ \$268.480000 (Custom Firm (NAV)) - 1.000000 Units on hand (KHAN0003_BATHROOMEXH)	30/06/2023
6,031.34 C	704.44			Revaluation - 30/06/2020 @ \$5,503.470000 (Custom Firm (Exit)) -	30/06/2023

General Ledger

Balance	Credit	Debit	Units	Description	Transaction Date
6,376.40 C	345.06			1.000000 Units on hand (KHAN0003_CARPET-APPI) Revaluation - 30/06/2020 @ \$4,260.060000 (Custom Firm (Exit)) - 1.000000 Units on hand (KHAN0003_WATERPUMPS-)	30/06/2023
6,528.54 C	152.14			Revaluation - 30/06/2020 @ \$1,546.160000 (Custom Firm (NAV)) - 1.000000 Units on hand (KHAN0003_EXTINGUISHE)	30/06/2023
7,049.43 C	520.89			Revaluation - 30/06/2020 @ \$6,430.760000 (Custom Firm (NAV)) - 1.000000 Units on hand (KHAN0003_VENTILLATIO)	30/06/2023
55,928.90 C	48,879.47			Revaluation - 30/06/2020 @ \$1,655,784.930000 (Custom Firm (NAV)) -	30/06/2023
54,597.09 C		1,331.81		1.000000 Units on hand (KHAN0002) Revaluation - 30/06/2023 @ \$1,778.360000 (Custom Firm (NAV)) - 1.000000 Units on hand (KHAN0003_FIREINDICAT)	30/06/2023
51,705.19 C		2,891.90		Revaluation - 30/06/2023 @ \$3,034.130000 (Custom Firm (NAV)) - 1.000000 Units on hand (KHAN0003_AIRCONDITIO)	30/06/2023
51,526.09 C		179.10		Revaluation - 30/06/2023 @ \$187.920000 (Custom Firm (NAV)) - 1.000000 Units on hand (KHAN0003_BOILING/CHI)	30/06/2023
51,382.82 C		143.27		Revaluation - 30/06/2023 @ \$150.310000 (Custom Firm (NAV)) - 1.000000 Units on hand (KHAN0003_MOTORTOAUTO)	30/06/2023
50,758.14 C		624.68		Revaluation - 30/06/2023 @ \$172.100000 (Custom Firm (NAV)) - 1.000000 Units on hand (KHAN0003_LIGHTFITTIN)	30/06/2023
47,641.26 C		3,116.88		Revaluation - 30/06/2023 @ \$8,384.530000 (Custom Firm (NAV)) - 1.000000 Units on hand (KHAN0003_GENERATOR-A)	30/06/2023
46,662.72 C		978.54		Revaluation - 30/06/2023 @ \$3,443.000000 (Custom Firm (NAV)) - 1.000000 Units on hand (KHAN0003_PUMPS-APPIN)	30/06/2023
46,174.31 C		488.41		Revaluation - 30/06/2023 @ \$652.160000 (Custom Firm (NAV)) - 1.000000 Units on hand (KHAN0003_EMERGENCYSY)	30/06/2023
43,488.62 C		2,685.69		Revaluation - 30/06/2023 @ \$2,817.780000 (Custom Firm (NAV)) - 1.000000 Units on hand (KHAN0003_VINYL-APPIN)	30/06/2023
42,625.32 C		863.30		Revaluation - 30/06/2023 @ \$3,037.530000 (Custom Firm (NAV)) - 1.000000 Units on hand (KHAN0003_WATERTANK-G)	30/06/2023
37,430.29 C		5,195.03		Revaluation - 30/06/2023 @ \$13,974.800000 (Custom Firm (NAV)) - 1.000000 Units on hand (KHAN0003_SWITCHBOARD)	30/06/2023
37,107.92 C		322.37		Revaluation - 30/06/2023 @ \$338.220000 (Custom Firm (NAV)) - 1.000000 Units on hand (KHAN0003_FIREHOSESAN)	30/06/2023
36,976.90 C		131.02		Revaluation - 30/06/2023 @ \$137.460000 (Custom Firm (NAV)) - 1.000000 Units on hand (KHAN0003_BATHROOMEXH)	30/06/2023
34,291.21 C		2,685.69		Revaluation - 30/06/2023 @	30/06/2023

General Ledger

As at 30 June 2023

Balance	Credit	Debit	Units	Description	Transaction Date
				\$2,817.780000 (Custom Firm (NAV)) - 1.000000 Units on hand (KHAN0003_CARPET-APPI)	
33,136.73 CF		1,154.48		Revaluation - 30/06/2023 @ \$3,105.580000 (Custom Firm (NAV)) - 1.000000 Units on hand (KHAN0003_WATERPUMPS-)	30/06/2023
32,608.72 CF		528.01		Revaluation - 30/06/2023 @ \$1,018.150000 (Custom Firm (NAV)) - 1.000000 Units on hand (KHAN0003_EXTINGUISHE)	30/06/2023
30,865.98 CF		1,742.74		Revaluation - 30/06/2023 @ \$4,688.020000 (Custom Firm (NAV)) - 1.000000 Units on hand (KHAN0003_VENTILLATIO)	30/06/2023
115,772.43 DF		146,638.41		Revaluation - 30/06/2023 @ \$1,509,146.520000 (Custom Firm (NAV)) -	30/06/2023
373,612.90 CF	489,385.33			1.000000 Units on hand (KHAN0002) Revaluation - 30/06/2023 @ \$3,068,799.650000 (Custom Firm (NAV)) - 1.000000 Units on hand (KHAN0001)	30/06/2023
373,612.90 CF	545,314.23	171,701.33			
				<u>ed (25000)</u>	nterest Receive
				28 (CBA10187728)	CBA 1018 772
1.25 CF	1.25			DEPOSIT INTEREST	01/07/2022
6.29 CF	5.04			DEPOSIT INTEREST	01/08/2022
7.15 CF	0.86			DEPOSIT INTEREST	01/09/2022
8.34 CF	1.19			DEPOSIT INTEREST	01/12/2022
9.54 CF	1.20			DEPOSIT INTEREST	01/01/2023
14.59 CF	5.05			DEPOSIT INTEREST	01/02/2023
25.96 CF	11.37			DEPOSIT INTEREST	01/03/2023
26.24 CF	0.28			DEPOSIT INTEREST	01/04/2023
28.21 CF	1.97			DEPOSIT INTEREST	01/05/2023
30.59 CF	2.38			DEPOSIT INTEREST	01/06/2023
30.59 CF	30.59				
				<u>e (28000)</u>	roperty Incom
				oad, Appin NSW (KHAN0001)	80-82 Appin R
21,569.15 CF	21,569.15			OR- le00034- nswp0 Macquarie Bank	08/07/2022
43,138.30 CF	21,569.15			OR- le00034- nswp0 Macquarie Bank	08/08/2022
64,707.45 CF	21,569.15			OR- le00034- nswp0 Macquarie Bank	08/09/2022
86,276.60 CF	21,569.15			OR- le00034- nswp0 Macquarie Bank	10/10/2022
107,845.75 CF	21,569.15			OR- le00034- nswp0 Macquarie Bank	08/11/2022
129,414.90 CF	21,569.15			OR- le00034- nswp0 Macquarie Bank	08/12/2022
150,984.07 CF	21,569.17			OR- le00034- nswp0 Macquarie Bank	09/01/2023
172,553.22 CF	21,569.15			OR- le00034- nswp0 Macquarie Bank	08/02/2023
194,122.37 CF	21,569.15			OR- le00034- nswp0 Macquarie Bank	08/03/2023
215,691.52 CF	21,569.15			OR- le00034- nswp0 Macquarie Bank	11/04/2023
237,260.67 CF	21,569.15			OR- le00034- nswp0 Macquarie Bank	08/05/2023
258,829.84 CF	21,569.17			OR- le00034- nswp0 Macquarie Bank	08/06/2023
258,830.14 CF	0.30			clearing account	30/06/2023
258,830.14 CF	258,830.14			-	

Accountancy Fees (30100)

Accountancy Fees (30100)

General Ledger

Transaction Date	Description	Units De	bit Cre	edit Balance S
30/06/2023	accountancy fees paid after end of year	2,750	.00	2,750.00 DF
	<u> </u>	2,750	.00	2,750.00 DR
TO Supervisor	ry Levy (30400)			
ATO Supervis	ory Levy (30400)			
01/07/2022	2022 Income Tax	259	.00	259.00 DR
	-	259	.00	259.00 DR
epreciation (33				
80-82 Appin R	Road, Appin NSW - Building Construction Cost (KH,	AN0002)		
30/06/2023	Depreciation for the period {2023}	48,879	.47	48,879.47 DR
		48,879	.47	48,879.47 DR
Airconditioning	 g - Split Systems - Appin Road (KHAN0003_AIRCC	ONDITIO)		
30/06/2023	Depreciation for the period {2023}	758	.53	758.53 DR
		758		758.53 DR
Rathroom Evh	— naust Fans - Appin Road (KHAN0003_BATHROON			
30/06/2023	Depreciation for the period {2023}	34	36	34.36 DR
30/00/2023	— — — — — — — — — — — — — — — — — — —		.36	34.36 DR
Poiling / Chille				04.00 51
30/06/2023	ed Water Unit - Appin Road (KHAN0003_BOILING/ Depreciation for the period (2023)	<u>опі)</u> 46	00	46.98 DR
30/00/2023	Depreciation for the period (2023)	46		46.98 DR
O	(KILANIOOOO OARRET ARRI)	40.	.50	40.30 DN
	Road (KHAN0003 CARPET-APPI)	704	4.4	704.44.00
30/06/2023	Depreciation for the period {2023}	704 704		704.44 DR
			.44	704.44 DR
	ystem (Communication) - Appin Road (KHAN0003			
30/06/2023	Depreciation for the period {2023}	133		133.58 DR
	_	133	.58	133.58 DR
Extinguishers	- Appin Road (KHAN0003_EXTINGUISHE)			
30/06/2023	Depreciation for the period {2023}	152		152.14 DR
	-	152	.14	152.14 DR
Fire Hoses an	d Nozzles - Appin Road (KHAN0003 FIREHOSES	<u>AN)</u>		
30/06/2023	Depreciation for the period {2023}	84	.56	84.56 DR
		84	.56	84.56 DR
Fire Indicator	Panel - Appin Road (KHAN0003_FIREINDICAT)			
30/06/2023	Depreciation for the period {2023}	364	.24	364.24 DR
		364	.24	364.24 DR
Generator - A	ppin Road (KHAN0003_GENERATOR-A)			
30/06/2023	Depreciation for the period {2023}	931	.61	931.61 DR
	_	931	.61	931.61 DR
<u>Light Fittings</u> -	Appin Road (KHAN0003_LIGHTFITTIN)			
30/06/2023	Depreciation for the period {2023}	114	.74	114.74 DR
	-	114	.74	114.74 DR
Motor to Auto		AUTO)		
30/06/2023	Depreciation for the period {2023}	37	.58	37.58 DR
	<u> </u>	37	.58	37.58 DR

General Ledger

Transaction Date	Description	Units Debit	Credit	Balance \$
30/06/2023	Depreciation for the period {2023}	299.39		299.39 DR
		299.39		299.39 DR
Switchboard -	Appin Road (KHAN0003_SWITCHBOARD)			
30/06/2023	Depreciation for the period {2023}	1,552.76		1,552.76 DR
		1,552.76		1,552.76 DR
Ventillation Fa	ans - Appin Road (KHAN0003_VENTILLATIO)			
30/06/2023	Depreciation for the period {2023}	520.89		520.89 DR
	_	520.89		520.89 DR
Vinyl - Appin I	Road (KHAN0003_VINYL-APPIN)			
30/06/2023	Depreciation for the period {2023}	704.44		704.44 DR
		704.44		704.44 DR
Water Pumps	- Appin Road (KHAN0003_WATERPUMPS-)			
30/06/2023	Depreciation for the period {2023}	345.06		345.06 DR
		345.06		345.06 DR
Water Tank -	— <u>Galvanised - Appin Road (KHAN0003_WATERTAN</u>	K-G)		
30/06/2023	Depreciation for the period (2023)	264.13		264.13 DR
00/00/2020		264.13		264.13 DR
Danaiana Daid (
Pensions Paid (\ ((())		
•	d) Khan, Mazahir - Pension (Account Based Pensio	,		
10/07/2022	Everyday Offset 2 Transfer to xx481	66,900.00		66,900.00 DR
09/11/2022	Everyday Offset 2 Transfer to xx481	24,000.00		90,900.00 DR
18/01/2023	Everyday Offset Transfer to xx4815 —	10,000.00		100,900.00 DR
		100,900.00		100,900.00 DR
,	d) Khan, Mazahir - Pension (Account Based Pensio	,		
11/08/2022	Everyday Offset 2 Transfer to xx481	10,000.00		10,000.00 DR
08/09/2022	Everyday Offset 2 Transfer to xx481	26,000.00		36,000.00 DR
09/12/2022	Everyday Offset 2 Transfer to xx481	16,000.00		52,000.00 DR
10/01/2023	Everyday Offset 2 Transfer to xx481	12,000.00		64,000.00 DR
16/01/2023	Everyday Offset 2 Transfer to xx481	4,500.00		68,500.00 DR
08/02/2023	Everyday Offset 2 Transfer to xx481	10,000.00		78,500.00 DR
08/03/2023	Everyday Offset 2 Transfer to xx481	20,800.00		99,300.00 DR
12/04/2023	Everyday Offset 2 Transfer to xx481	20,000.00		119,300.00 DR
09/05/2023	Everyday Offset 2 Transfer to xx481	26,000.00 10,500.00		145,300.00 DR
09/06/2023	Everyday Offset 2 Transfer to xx481	155,800.00		155,800.00 DR
		133,800.00		133,000.00 DK
Property Expen	ses - Agents Management Fees (41930)			
80-82 Appin F	Road, Appin NSW (KHAN0001)			
08/07/2022	OR- le00034- nswp0 Macquarie Bank	448.83		448.83 DR
08/07/2022	OR- le00034- nswp0 Macquarie Bank	5.00		453.83 DR
08/08/2022	OR- le00034- nswp0 Macquarie Bank	448.83		902.66 DR
08/08/2022	OR- le00034- nswp0 Macquarie Bank	5.00		907.66 DR
08/09/2022	OR- le00034- nswp0 Macquarie Bank	477.51		1,385.17 DR
10/10/2022	OR- le00034- nswp0 Macquarie Bank	472.51		1,857.68 DR
10/10/2022	OR- le00034- nswp0 Macquarie Bank	5.00		1,862.68 DR
08/11/2022	OR- le00034- nswp0 Macquarie Bank	472.51		2,335.19 DR

General Ledger

Transaction Date	Description	Units Debit	Credit	Balance \$
08/11/2022	OR- le00034- nswp0 Macquarie Bank	5.00		2,340.19 DR
08/12/2022	OR- le00034- nswp0 Macquarie Bank	472.51		2,812.70 DR
08/12/2022	OR- le00034- nswp0 Macquarie Bank	5.00		2,817.70 DR
09/01/2023	OR- le00034- nswp0 Macquarie Bank	472.51		3,290.21 DR
09/01/2023	OR- le00034- nswp0 Macquarie Bank	5.00		3,295.21 DR
08/02/2023	OR- le00034- nswp0 Macquarie Bank	472.51		3,767.72 DR
08/02/2023	OR- le00034- nswp0 Macquarie Bank	5.00		3,772.72 DR
08/03/2023	OR- le00034- nswp0 Macquarie Bank	472.51		4,245.23 DR
08/03/2023	OR- le00034- nswp0 Macquarie Bank	5.00		4,250.23 DR
11/04/2023	OR- le00034- nswp0 Macquarie Bank	472.51		4,722.74 DR
11/04/2023	OR- le00034- nswp0 Macquarie Bank	5.00		4,727.74 DR
08/05/2023	OR- le00034- nswp0 Macquarie Bank	472.51		5,200.25 DR
08/05/2023	OR- le00034- nswp0 Macquarie Bank	5.00		5,205.25 DR
08/06/2023	OR- le00034- nswp0 Macquarie Bank	472.51		5,677.76 DR
08/06/2023	OR- le00034- nswp0 Macquarie Bank	5.00		5,682.76 DR
		5,682.76		5,682.76 DR
	nses - Council Rates & Taxes (41960)			
• • • • • • • • • • • • • • • • • • • •	Road, Appin NSW (KHAN0001)			
08/08/2022	OR- le00034- nswp0 Macquarie Bank	2,166.61		2,166.61 DR
08/11/2022	OR- le00034- nswp0 Macquarie Bank	2,164.00		4,330.61 DR
08/02/2023	OR- le00034- nswp0 Macquarie Bank	2,164.00		6,494.61 DR
08/05/2023	OR- le00034- nswp0 Macquarie Bank —	2,164.00 8,658.61		8,658.61 DR 8,658.61 DR
Property Expen	nses - Insurance Premium (41980)	2,2222		5,55555
80-82 Appin F	Road, Appin NSW (KHAN0001)			
10/10/2022	NETBANK BPAY DEFT INSURANCE	2,571.98		2,571.98 DR
10/10/2022	NETBANK BPAY DEFT INSURANCE	13,852.73		16,424.71 DR
10/10/2022		16,424.71		16,424.71 DR
Property Expen	nses - Land Tax (42020)			
80-82 Appin F	Road, Appin NSW (KHAN0001)			
08/02/2023	OR- le00034- nswp0 Macquarie Bank	2,456.50		2,456.50 DR
08/03/2023	OR- le00034- nswp0 Macquarie Bank	2,456.40		4,912.90 DR
11/04/2023	OR- le00034- nswp0 Macquarie Bank	2,456.40		7,369.30 DR
	_	7,369.30		7,369.30 DR
Property Expen	nses - Repairs Maintenance (42060)			
80-82 Appin F	Road, Appin NSW (KHAN0001)			
08/07/2022	OR- le00034- nswp0 Macquarie Bank	987.50		987.50 DR
08/07/2022	OR- le00034- nswp0 Macquarie Bank	1,595.00		2,582.50 DR
08/08/2022	OR- le00034- nswp0 Macquarie Bank	2,800.00		5,382.50 DR
08/08/2022	OR- le00034- nswp0 Macquarie Bank	1,885.00		7,267.50 DR
10/10/2022	OR- le00034- nswp0 Macquarie Bank	987.50		8,255.00 DR
10/10/2022	OR- le00034- nswp0 Macquarie Bank	4,400.00		12,655.00 DR
08/12/2022	OR- le00034- nswp0 Macquarie Bank	315.00		12,970.00 DR
09/01/2023	OR- le00034- nswp0 Macquarie Bank	987.52		13,957.52 DR
11/04/2023	OR- le00034- nswp0 Macquarie Bank	79.55		14,037.07 DR

General Ledger

Transaction Date	Description	Units	Debit	Credit	Balance \$
			15,024.57		15,024.57 DR
Property Expen	ses - Water Rates (42150)				
80-82 Appin R	Road, Appin NSW (KHAN0001)				
08/07/2022	OR- le00034- nswp0 Macquarie Bank		998.81		998.81 DR
10/10/2022	OR- le00034- nswp0 Macquarie Bank		1,078.60		2,077.41 DR
08/12/2022	OR- le00034- nswp0 Macquarie Bank		1,061.15		3,138.56 DR
11/04/2023	OR- le00034- nswp0 Macquarie Bank		1,032.36		4,170.92 DR
	· · · —		4,170.92		4,170.92 DR
Excess Contrib	utions Tax (44000)				
(Excess Contr	ributions Tax) Khan, Arifa - Accumulation (KHAARI0000	<u>01A)</u>			
21/03/2023	NETBANK BPAY TAX OFFICE PAYMENTS		1,006.50		1,006.50 DR
			1,006.50		1,006.50 DR
Income Tax Exp	pense (48500)				
-	xpense (48500)				
30/06/2023	Create Entries - Income Tax Expense -		31,499.25		31,499.25 DR
	30/06/2023		31,499.25		31,499.25 DR
Drofit/Loca Alla	cation Account (49000)		31,433.23		51, 1 33.23 DN
	ocation Account (49000)				
10/07/2022	,			66,900.00	66,900.00 CR
29/07/2022	System Member Journals		1,029.77	66,900.00	65,870.23 CR
	System Member Journals		·		
29/07/2022	System Member Journals		257.40	10 000 00	65,612.83 CR
11/08/2022	System Member Journals		622.40	10,000.00	75,612.83 CR
16/08/2022	System Member Journals		632.19		74,980.64 CR
02/09/2022	System Member Journals		780.96	20,000,00	74,199.68 CR
08/09/2022	System Member Journals		4 000 77	26,000.00	100,199.68 CR
28/09/2022	System Member Journals		1,029.77		99,169.91 CR
28/09/2022	System Member Journals		257.40		98,912.51 CR
09/10/2022	System Member Journals		1,029.77		97,882.74 CR
09/10/2022	System Member Journals		257.40		97,625.34 CR
10/10/2022	System Member Journals		632.19		96,993.15 CR
28/10/2022	System Member Journals		4,080.00		92,913.15 CR
31/10/2022	System Member Journals		632.19		92,280.96 CR
06/11/2022	System Member Journals		1,544.65		90,736.31 CR
06/11/2022	System Member Journals		386.10		90,350.21 CR
09/11/2022	System Member Journals			24,000.00	114,350.21 CR
09/12/2022	System Member Journals			16,000.00	130,350.21 CR
04/01/2023	System Member Journals		320.96		130,029.25 CR
10/01/2023	System Member Journals			12,000.00	142,029.25 CR
16/01/2023	System Member Journals		655.82		141,373.43 CR
16/01/2023	System Member Journals			4,500.00	145,873.43 CR
18/01/2023	System Member Journals		514.79		145,358.64 CR
18/01/2023	System Member Journals		2,059.53		143,299.11 CR
18/01/2023	System Member Journals			10,000.00	153,299.11 CR
25/01/2023	System Member Journals		12.82		153,286.29 CR
02/02/2023	System Member Journals		36.72		153,249.57 CR

General Ledger

ransaction ate	Description	Units Debit	Credit	Balance
3/02/2023	System Member Journals		10,000.00	163,249.57 C
0/02/2023	System Member Journals	1,029.77		162,219.80 C
0/02/2023	System Member Journals	257.40		161,962.40 C
6/02/2023	System Member Journals	669.37		161,293.03 C
3/02/2023	System Member Journals	425.00		160,868.03 C
3/03/2023	System Member Journals		20,800.00	181,668.03 C
0/03/2023	System Member Journals	257.40		181,410.63 C
0/03/2023	System Member Journals	1,029.77		180,380.86 C
1/03/2023	System Member Journals	669.37		179,711.49 (
1/03/2023	System Member Journals		1,006.50	180,717.99 C
1/03/2023	System Member Journals	26.21		180,691.78 C
2/04/2023	System Member Journals		20,000.00	200,691.78
4/04/2023	System Member Journals	257.40		200,434.38 C
4/04/2023	System Member Journals	1,029.77		199,404.61 C
4/04/2023	System Member Journals	17.48		199,387.13 C
3/04/2023	System Member Journals	8.74		199,378.39
0/04/2023	Profit/Loss Allocation - 30/04/2023	8,762.25		190,616.14 (
0/04/2023	Profit/Loss Allocation - 30/04/2023	40,953.02		149,663.12
0/04/2023	Profit/Loss Allocation - 30/04/2023	9,423.21		140,239.91
0/04/2023	Profit/Loss Allocation - 30/04/2023	16,541.98		123,697.93
0/04/2023	Profit/Loss Allocation - 30/04/2023	3,474.53		120,223.40 (
0/04/2023	Profit/Loss Allocation - 30/04/2023	10,164.57		110,058.83
2/05/2023	System Member Journals	669.37		109,389.46 (
3/05/2023	System Member Journals	17.48		109,371.98 (
5/05/2023	System Member Journals	1,544.65		107,827.33
5/05/2023	System Member Journals	386.10		107,441.23
9/05/2023	System Member Journals		26,000.00	133,441.23 (
1/05/2023	System Member Journals	669.37		132,771.86(
2/05/2023	System Member Journals	26.21		132,745.65 (
1/05/2023	Profit/Loss Allocation - 31/05/2023	26.99		132,718.66 (
1/05/2023	Profit/Loss Allocation - 31/05/2023		34.84	132,753.50 (
1/05/2023	Profit/Loss Allocation - 31/05/2023	18.08		132,735.42 C
1/05/2023	Profit/Loss Allocation - 31/05/2023		8.56	132,743.98 (
1/05/2023	Profit/Loss Allocation - 31/05/2023	9.01		132,734.97
1/05/2023	Profit/Loss Allocation - 31/05/2023		8.71	132,743.68 (
9/06/2023	System Member Journals		10,500.00	143,243.68 (
3/06/2023	System Member Journals	3,060.00	,	140,183.68 (
5/06/2023	System Member Journals	669.37		139,514.31 (
0/06/2023	Profit/Loss Allocation - 30/06/2023	5,432.95		134,081.36(
0/06/2023	Profit/Loss Allocation - 30/06/2023	25,307.50		108,773.86 (
0/06/2023	Profit/Loss Allocation - 30/06/2023	5,850.45		102,923.41 (
0/06/2023	Profit/Loss Allocation - 30/06/2023	10,205.45		92,717.96 (
0/06/2023	Profit/Loss Allocation - 30/06/2023	2,153.30		90,564.66
0/06/2023	Profit/Loss Allocation - 30/06/2023	6,263.25		84,301.41 (
0/06/2023	System Member Journals	2,059.53		82,241.88 (
0/06/2023	System Member Journals	514.79		81,727.09
0/06/2023	System Member Journals	16,373.82		65,353.27 C

General Ledger

	Credit	Debit	Units	Description	Transaction Date
49,543.27 CF		15,810.00		System Member Journals	30/06/2023
29,649.82 CF		19,893.45		System Member Journals	30/06/2023
19,661.79 CF		9,988.03		System Member Journals	30/06/2023
16,445.99 DI		36,107.78		Create Entries - Profit/Loss Allocation - 30/06/2023	30/06/2023
86,392.29 DI		69,946.30		Create Entries - Profit/Loss Allocation - 30/06/2023	30/06/2023
127,220.30 DF		40,828.01		Create Entries - Profit/Loss Allocation - 30/06/2023	30/06/2023
298,500.48 DF		171,280.18		Create Entries - Profit/Loss Allocation - 30/06/2023	30/06/2023
337,616.73 DF		39,116.25		Create Entries - Profit/Loss Allocation - 30/06/2023	30/06/2023
352,008.64 DF		14,391.91		Create Entries - Profit/Loss Allocation - 30/06/2023	30/06/2023
349,925.24 DF	2,083.40			Create Entries - Income Tax Expense	30/06/2023
340,093.24 DF	9,832.00			Allocation - 30/06/2023 Create Entries - Income Tax Expense Allocation - 30/06/2023	30/06/2023
337,838.85 DF	2,254.39			Create Entries - Income Tax Expense Allocation - 30/06/2023	30/06/2023
337,009.39 DF	829.46			Create Entries - Income Tax Expense	30/06/2023
337,009.39 DI	272,757.86	609,767.25		Allocation - 30/06/2023	
				e <u> (50010)</u>	pening Balanc
			(<u>A)</u>	nce) Khan, Arifa - Accumulation (KHAARI0000	(Opening Bala
1,850,186.92 CF				Opening Balance	01/07/2022
1,934,621.58 CF	84,434.66 84,434.66			Close Period Journal	01/07/2022
1,934,021.30 Ci	04,434.00			unce) Khan, Harrison - Accumulation (KHAHAR0	(Opening Bala
			,,,,,,		01/07/2022
134 235 49 CI					
134,235.49 CF	27 838 46			Opening Balance Close Period Journal	
134,235.49 CF 162,073.95 CF 162,073.95 CF	27,838.46 27,838.46			Close Period Journal	01/07/2022
162,073.95 CF	<u> </u>				01/07/2022
162,073.95 CF	<u> </u>			Close Period Journal	01/07/2022
162,073.95 CI	<u> </u>		 0001A)	Close Period Journal unce) Khan, Mazahir - Accumulation (KHAMAZO	01/07/2022 (Opening Bala
162,073.95 CI 162,073.95 CI 369,169.47 CI	27,838.46			Close Period Journal Ince) Khan, Mazahir - Accumulation (KHAMAZO Opening Balance Close Period Journal Create Entries - Member preservation	01/07/2022 (Opening Bala 01/07/2022
162,073.95 CI 162,073.95 CI 369,169.47 CI 404,989.30 CI	27,838.46	0.00		Close Period Journal Ince) Khan, Mazahir - Accumulation (KHAMAZO Opening Balance Close Period Journal	01/07/2022 (Opening Bala 01/07/2022 01/07/2022
162,073.95 CI 162,073.95 CI 369,169.47 CI 404,989.30 CI 404,989.30 CI	27,838.46 35,819.83			Close Period Journal Ince) Khan, Mazahir - Accumulation (KHAMAZO Opening Balance Close Period Journal Create Entries - Member preservation	01/07/2022 (Opening Bala 01/07/2022 01/07/2022 30/06/2023
162,073.95 CI 162,073.95 CI 369,169.47 CI 404,989.30 CI 404,989.30 CI	27,838.46 35,819.83			Close Period Journal Ince) Khan, Mazahir - Accumulation (KHAMAZO Opening Balance Close Period Journal Create Entries - Member preservation component transfer at age 65	01/07/2022 (Opening Bala 01/07/2022 01/07/2022 30/06/2023
162,073.95 CI 162,073.95 CI 369,169.47 CI 404,989.30 CI 404,989.30 CI 404,989.30 CI	27,838.46 35,819.83			Close Period Journal Ince) Khan, Mazahir - Accumulation (KHAMAZO Opening Balance Close Period Journal Create Entries - Member preservation component transfer at age 65 Ince) Khan, Mazahir - Pension (Account Based	01/07/2022 (Opening Bala 01/07/2022 01/07/2022 30/06/2023
162,073.95 CI 162,073.95 CI 369,169.47 CI 404,989.30 CI 404,989.30 CI 404,989.30 CI	27,838.46 35,819.83	<u>P)</u>		Close Period Journal Ince) Khan, Mazahir - Accumulation (KHAMAZO Opening Balance Close Period Journal Create Entries - Member preservation component transfer at age 65 Ince) Khan, Mazahir - Pension (Account Based Opening Balance	01/07/2022 (Opening Bala 01/07/2022 01/07/2022 30/06/2023 (Opening Bala 01/07/2022
162,073.95 CI 162,073.95 CI 369,169.47 CI 404,989.30 CI 404,989.30 CI 1,051,894.63 CI 874,003.63 CI	27,838.46 35,819.83	177,891.00 177,891.00	Pension) (KHAMAZ00002P)	Close Period Journal Ince) Khan, Mazahir - Accumulation (KHAMAZO Opening Balance Close Period Journal Create Entries - Member preservation component transfer at age 65 Ince) Khan, Mazahir - Pension (Account Based Opening Balance	01/07/2022 (Opening Bala 01/07/2022 01/07/2022 30/06/2023 (Opening Bala 01/07/2022 01/07/2022
162,073.95 CI 162,073.95 CI 369,169.47 CI 404,989.30 CI 404,989.30 CI 1,051,894.63 CI 874,003.63 CI	27,838.46 35,819.83	177,891.00 177,891.00	Pension) (KHAMAZ00002P)	Close Period Journal Ince) Khan, Mazahir - Accumulation (KHAMAZO Opening Balance Close Period Journal Create Entries - Member preservation component transfer at age 65 Ince) Khan, Mazahir - Pension (Account Based Opening Balance Close Period Journal	01/07/2022 (Opening Bala 01/07/2022 01/07/2022 30/06/2023 (Opening Bala 01/07/2022 01/07/2022
162,073.95 CI 162,073.95 CI 369,169.47 CI 404,989.30 CI 404,989.30 CI 404,989.30 CI 1,051,894.63 CI 874,003.63 CI	27,838.46 35,819.83	177,891.00 177,891.00	Pension) (KHAMAZ00002P)	Close Period Journal Ince) Khan, Mazahir - Accumulation (KHAMAZO Opening Balance Close Period Journal Create Entries - Member preservation component transfer at age 65 Ince) Khan, Mazahir - Pension (Account Based Opening Balance Close Period Journal Ince) Khan, Mazahir - Pension (Account Based	01/07/2022 (Opening Bala 01/07/2022 01/07/2022 30/06/2023 (Opening Bala 01/07/2022 01/07/2022 01/07/2022 01/07/2022
162,073.95 CI 162,073.95 CI 369,169.47 CI 404,989.30 CI 404,989.30 CI 404,989.30 CI 1,051,894.63 CI 874,003.63 CI 526,206.95 CI	27,838.46 35,819.83 35,819.83	177,891.00 177,891.00	Pension) (KHAMAZ00002P)	Close Period Journal Ince) Khan, Mazahir - Accumulation (KHAMAZO Opening Balance Close Period Journal Create Entries - Member preservation component transfer at age 65 Ince) Khan, Mazahir - Pension (Account Based Opening Balance Close Period Journal Ince) Khan, Mazahir - Pension (Account Based Opening Balance Close Period Journal Create Entries - Member preservation	01/07/2022 (Opening Bala 01/07/2022 01/07/2023 (Opening Bala 01/07/2022 01/07/2022 01/07/2022 01/07/2022 01/07/2022
162,073.95 CI 162,073.95 CI 369,169.47 CI 404,989.30 CI 404,989.30 CI 1,051,894.63 CI 874,003.63 CI 526,206.95 CI 532,987.59 CI	27,838.46 35,819.83 35,819.83	177,891.00 177,891.00	Pension) (KHAMAZ00002P)	Close Period Journal Ince) Khan, Mazahir - Accumulation (KHAMAZO Opening Balance Close Period Journal Create Entries - Member preservation component transfer at age 65 Ince) Khan, Mazahir - Pension (Account Based Opening Balance Close Period Journal Ince) Khan, Mazahir - Pension (Account Based Opening Balance Close Period Journal	01/07/2022 (Opening Bala 01/07/2022 01/07/2023 (Opening Bala 01/07/2022 01/07/2022 01/07/2022 01/07/2022 01/07/2022 01/07/2022 01/07/2022 01/07/2022
162,073.95 CI 162,073.95 CI 162,073.95 CI 369,169.47 CI 404,989.30 CI 404,989.30 CI 1,051,894.63 CI 874,003.63 CI 526,206.95 CI 532,987.59 CI 532,987.59 CI	27,838.46 35,819.83 35,819.83 6,780.64	2) 177,891.00 177,891.00 3P)	Pension) (KHAMAZ00002P) Pension 2) (KHAMAZ00003I	Close Period Journal Ince) Khan, Mazahir - Accumulation (KHAMAZO Opening Balance Close Period Journal Create Entries - Member preservation component transfer at age 65 Ince) Khan, Mazahir - Pension (Account Based Opening Balance Close Period Journal Ince) Khan, Mazahir - Pension (Account Based Opening Balance Close Period Journal Create Entries - Member preservation	01/07/2022 (Opening Bala 01/07/2022 01/07/2022 30/06/2023 (Opening Bala 01/07/2022 01/07/2022 01/07/2022 01/07/2022 01/07/2022 30/06/2023
162,073.95 CI 162,073.95 CI 162,073.95 CI 369,169.47 CI 404,989.30 CI 404,989.30 CI 1,051,894.63 CI 874,003.63 CI 526,206.95 CI 532,987.59 CI 532,987.59 CI	27,838.46 35,819.83 35,819.83 6,780.64	2) 177,891.00 177,891.00 3P)	Pension) (KHAMAZ00002P) Pension 2) (KHAMAZ00003I	Close Period Journal Ince) Khan, Mazahir - Accumulation (KHAMAZO Opening Balance Close Period Journal Create Entries - Member preservation component transfer at age 65 Ince) Khan, Mazahir - Pension (Account Based Opening Balance Close Period Journal Ince) Khan, Mazahir - Pension (Account Based Opening Balance Close Period Journal Create Entries - Member preservation component transfer at age 65	01/07/2022 (Opening Bala 01/07/2022 01/07/2022 30/06/2023 (Opening Bala 01/07/2022 01/07/2022 01/07/2022 01/07/2022 01/07/2022 30/06/2023
162,073.95 CI 162,073.95 CI 162,073.95 CI 369,169.47 CI 404,989.30 CI 404,989.30 CI 1,051,894.63 CI 874,003.63 CI 526,206.95 CI 532,987.59 CI 532,987.59 CI	27,838.46 35,819.83 35,819.83 6,780.64	2) 177,891.00 177,891.00 3P)	Pension) (KHAMAZ00002P) Pension 2) (KHAMAZ00003I	Close Period Journal Ince) Khan, Mazahir - Accumulation (KHAMAZO Opening Balance Close Period Journal Create Entries - Member preservation component transfer at age 65 Ince) Khan, Mazahir - Pension (Account Based Opening Balance Close Period Journal Ince) Khan, Mazahir - Pension (Account Based Opening Balance Close Period Journal Create Entries - Member preservation component transfer at age 65 Ince) Khan, Omar - Accumulation (KHAOMAOO)	01/07/2022 (Opening Bala 01/07/2022 01/07/2022 30/06/2023 (Opening Bala 01/07/2022 01/07/2022 01/07/2022 01/07/2022 30/06/2023 (Opening Bala 01/07/2022 01/07/2022 01/07/2022 30/06/2023

General Ledger

Transaction Date	Description	Units	Debit	Credit	Balance \$
Contributions (52420)				
(Contributions) Khan, Arifa - Accumulation (KHAARI00001A)				
01/07/2022	Opening Balance				27,500.00 CF
01/07/2022	Close Period Journal		27,500.00		0.00 DR
28/10/2022	System Member Journals			4,800.00	4,800.00 CF
28/02/2023	System Member Journals			500.00	5,300.00 CF
13/06/2023	System Member Journals			3,600.00	8,900.00 CF
30/06/2023	System Member Journals			18,600.00	27,500.00 CF
			27,500.00	27,500.00	27,500.00 CR
(Contributions) Khan, Harrison - Accumulation (KHAHAR00001A)				
01/07/2022	Opening Balance				27,500.00 CR
01/07/2022	Close Period Journal		27,500.00		0.00 DR
29/07/2022	System Member Journals		,	302.82	302.82 CR
28/09/2022	System Member Journals			302.82	605.64 CR
09/10/2022	System Member Journals			302.82	908.46 CR
06/11/2022	System Member Journals			454.23	1,362.69 CR
18/01/2023	System Member Journals			605.64	1,968.33 CR
25/01/2023	System Member Journals			15.08	1,983.41 CR
02/02/2023	System Member Journals			43.20	2,026.61 CR
10/02/2023	System Member Journals			302.82	2,329.43 CR
10/03/2023	System Member Journals			302.82	2,632.25 CR
31/03/2023	System Member Journals			30.84	2,663.09 CR
14/04/2023	System Member Journals			302.82	2,965.91 CR
14/04/2023	System Member Journals			20.56	2,986.47 CR
28/04/2023	System Member Journals			10.28	2,996.75 CR
03/05/2023	System Member Journals			20.57	3,017.32 CR
05/05/2023	System Member Journals			454.23	3,471.55 CR
12/05/2023	System Member Journals			30.84	3,502.39 CR
30/06/2023	System Member Journals			605.64	4,108.03 CR
30/06/2023	System Member Journals			23,402.25	27,510.28 CR
00,00,2020			27,500.00	27,510.28	27,510.28 CR
(Contributions			,	,	,
01/07/2022					27 500 00 CB
01/07/2022	Opening Balance Close Period Journal		27,500.00		27,500.00 CR 0.00 DR
29/07/2022			27,500.00	1 211 40	
	System Member Journals			1,211.49	1,211.49 CR
28/09/2022	System Member Journals			1,211.49	2,422.98 CR
09/10/2022	System Member Journals			1,211.49	3,634.47 CR
06/11/2022	System Member Journals			1,817.24	5,451.71 CF
18/01/2023	System Member Journals			2,422.98	7,874.69 CF
10/02/2023	System Member Journals			1,211.49	9,086.18 CF
10/03/2023	System Member Journals			1,211.49	10,297.67 CR
14/04/2023	System Member Journals			1,211.49	11,509.16 CF
05/05/2023	System Member Journals			1,817.24	13,326.40 CF
30/06/2023	System Member Journals			2,422.98	15,749.38 CF
30/06/2023	System Member Journals		AT 700	11,750.62	27,500.00 CR
			27,500.00	27,500.00	27,500.00 CR

General Ledger

Balance	Credit	Debit	Units	Description	Transaction Date
				s) Khan, Omar - Accumulation (KHAOMA00001A)	(Contributions
27,500.00 CF				Opening Balance	01/07/2022
0.00 DF		27,500.00		Close Period Journal	01/07/2022
743.75 CF	743.75			System Member Journals	16/08/2022
1,662.53 CF	918.78			System Member Journals	02/09/2022
2,406.28 CF	743.75			System Member Journals	10/10/2022
3,150.03 CF	743.75			System Member Journals	31/10/2022
3,527.63 CF	377.60			System Member Journals	04/01/2023
4,299.18 CF	771.55			System Member Journals	16/01/2023
5,086.68 CF	787.50			System Member Journals	16/02/2023
5,874.18 CF	787.50			System Member Journals	21/03/2023
6,661.68 CF	787.50			System Member Journals	02/05/2023
7,449.18 CF	787.50			System Member Journals	11/05/2023
8,236.68 CF	787.50			System Member Journals	15/06/2023
27,500.00 CR	19,263.32			System Member Journals	30/06/2023
27,500.00 CF	27,500.00	27,500.00			
				(Loss) (53100)	hare of Profit/(
			<u>1A)</u>	fit/(Loss)) Khan, Arifa - Accumulation (KHAARI00001A	(Share of Prof
70,500.95 CF				Opening Balance	01/07/2022
0.00 DF		70,500.95		Close Period Journal	01/07/2022
40,953.02 CR	40,953.02			Profit/Loss Allocation - 30/04/2023	30/04/2023
40,918.18 CF		34.84		Profit/Loss Allocation - 31/05/2023	31/05/2023
66,225.68 CF	25,307.50			Profit/Loss Allocation - 30/06/2023	30/06/2023
237,505.86 CF	171,280.18			Create Entries - Profit/Loss Allocation -	30/06/2023
237,505.86 CR	237,540.70	70,535.79		30/06/2023	
			00001A)	fit/(Loss)) Khan, Harrison - Accumulation (KHAHAR000	(Share of Prof
5,154.29 CR				Opening Balance	01/07/2022
0.00 DF		5,154.29		Close Period Journal	01/07/2022
3,474.53 CF	3,474.53			Profit/Loss Allocation - 30/04/2023	30/04/2023
3,483.54 CF	9.01			Profit/Loss Allocation - 31/05/2023	31/05/2023
5,636.84 CF	2,153.30			Profit/Loss Allocation - 30/06/2023	30/06/2023
20,028.75 CF	14,391.91			Create Entries - Profit/Loss Allocation -	30/06/2023
20,028.75 CR	20,028.75	5,154.29		30/06/2023	
			00001A)	 fit/(Loss)) Khan, Mazahir - Accumulation (KHAMAZ000	(Share of Prof
14,367.57 CF				Opening Balance	01/07/2022
0.00 DF		14,367.57		Close Period Journal	01/07/2022
8,762.25 CF	8,762.25	,		Profit/Loss Allocation - 30/04/2023	30/04/2023
8,789.24 CF	26.99			Profit/Loss Allocation - 31/05/2023	31/05/2023
14,222.19 CF	5,432.95			Profit/Loss Allocation - 30/06/2023	30/06/2023
50,329.97 CF	36,107.78			Create Entries - Profit/Loss Allocation -	30/06/2023
		14,367.57		30/06/2023	
50,329.97 CR	50,329.97				
50,329.97 CF	50,329.97		Pension) (KHAMAZ0000	fit/(Loss)) Khan, Mazahir - Pension (Account Based Pe	(Share of Prof
50,329.97 CF 35,629.00 CF	50,329.97		Pension) (KHAMAZ0000		(Share of Prof 01/07/2022
<u>`</u>	50,329.97		Pension) (KHAMAZ0000	fit/(Loss)) Khan, Mazahir - Pension (Account Based Pe Opening Balance Close Period Journal	

General Ledger

As at 30 June 2023

Transaction Date	Description	Units Debit	Credit	Balance \$
31/05/2023	Profit/Loss Allocation - 31/05/2023	8.56		16,533.42 CR
30/06/2023	Profit/Loss Allocation - 30/06/2023		10,205.45	26,738.87 CR
30/06/2023	Create Entries - Profit/Loss Allocation - 30/06/2023		69,946.30	96,685.17 CR
		35,637.56	96,693.73	96,685.17 CR
(Share of Pro	fit/(Loss)) Khan, Mazahir - Pension (Account Base	ed Pension 2) (KHAMAZ00003P)		
01/07/2022	Opening Balance			19,940.64 CR
01/07/2022	Close Period Journal	19,940.64		0.00 DR
30/04/2023	Profit/Loss Allocation - 30/04/2023		10,164.57	10,164.57 CR
31/05/2023	Profit/Loss Allocation - 31/05/2023	8.71		10,155.86 CR
30/06/2023	Profit/Loss Allocation - 30/06/2023		6,263.25	16,419.11 CR
30/06/2023	Create Entries - Profit/Loss Allocation - 30/06/2023		40,828.01	57,247.12 CR
		19,949.35	57,255.83	57,247.12 CR
(Share of Pro	fit/(Loss)) Khan, Omar - Accumulation (KHAOMA	00001A)		
01/07/2022	Opening Balance			15,478.96 CR
01/07/2022	Close Period Journal	15,478.96		0.00 DR
30/04/2023	Profit/Loss Allocation - 30/04/2023		9,423.21	9,423.21 CR
31/05/2023	Profit/Loss Allocation - 31/05/2023		18.08	9,441.29 CR
30/06/2023	Profit/Loss Allocation - 30/06/2023		5,850.45	15,291.74 CR
30/06/2023	Create Entries - Profit/Loss Allocation - 30/06/2023		39,116.25	54,407.99 CR
		15,478.96	54,407.99	54,407.99 CR
Income Tax (53	330)			
(Income Tax)	Khan, Arifa - Accumulation (KHAARI00001A)			
01/07/2022	Opening Balance			9,441.29 DR
01/07/2022	Close Period Journal		9,441.29	0.00 DR
30/06/2023	Create Entries - Income Tax Expense Allocation - 30/06/2023	9,832.00		9,832.00 DR
	Anocation - 30/00/2023	9,832.00	9,441.29	9,832.00 DR
(Income Tax)	Khan, Harrison - Accumulation (KHAHAR00001A	<u>)</u>		
01/07/2022	Opening Balance			690.83 DR
01/07/2022	Close Period Journal		690.83	0.00 DR
30/06/2023	Create Entries - Income Tax Expense Allocation - 30/06/2023	829.46		829.46 DR
		829.46	690.83	829.46 DR
(Income Tax)	Khan, Mazahir - Accumulation (KHAMAZ00001A)		
01/07/2022	Opening Balance			1,922.73 DR
01/07/2022	Close Period Journal		1,922.73	0.00 DR
30/06/2023	Create Entries - Income Tax Expense	2,083.40		2,083.40 DR
	Allocation - 30/06/2023	2,083.40	1,922.73	2,083.40 DR
(Income Tax)	Khan, Omar - Accumulation (KHAOMA00001A)	2,063.40	1,922.73	2,003.40 DK
01/07/2022	,			2,072.48 DR
	Opening Balance		2.072.40	
01/07/2022	Close Period Journal	0.054.00	2,072.48	0.00 DR
30/06/2023	Create Entries - Income Tax Expense Allocation - 30/06/2023	2,254.39	0.070.40	2,254.39 DR
		2,254.39	2,072.48	2,254.39 DR

Contributions Tax (53800)

(Contributions Tax) Khan, Arifa - Accumulation (KHAARI00001A)

General Ledger

Transaction Date	Description	Units	Debit	Credit	Balance \$
01/07/2022	Opening Balance				4,125.00 DR
01/07/2022	Close Period Journal			4,125.00	0.00 DR
28/10/2022	System Member Journals		720.00		720.00 DR
28/02/2023	System Member Journals		75.00		795.00 DR
13/06/2023	System Member Journals		540.00		1,335.00 DR
30/06/2023	System Member Journals		2,790.00	4.425.00	4,125.00 DF
(Contributions	Tax) Khan, Harrison - Accumulation (KHAHAR00001A)		4,125.00	4,125.00	4,125.00 DR
01/07/2022	Opening Balance				4,125.00 DR
01/07/2022	Close Period Journal			4,125.00	0.00 DF
29/07/2022	System Member Journals		45.42	1,120.00	45.42 DF
28/09/2022	System Member Journals		45.42		90.84 DF
09/10/2022	System Member Journals		45.42		136.26 DR
06/11/2022	•		68.13		204.39 DR
	System Member Journals		90.85		204.39 DF 295.24 DF
18/01/2023	System Member Journals				
25/01/2023	System Member Journals		2.26		297.50 DF
02/02/2023	System Member Journals		6.48		303.98 DF
10/02/2023	System Member Journals		45.42		349.40 DF
10/03/2023	System Member Journals		45.42		394.82 DF
31/03/2023	System Member Journals		4.63		399.45 DF
14/04/2023	System Member Journals		45.42		444.87 DF
14/04/2023	System Member Journals		3.08		447.95 DF
28/04/2023	System Member Journals		1.54		449.49 DF
03/05/2023	System Member Journals		3.09		452.58 DF
05/05/2023	System Member Journals		68.13		520.71 DF
12/05/2023	System Member Journals		4.63		525.34 DF
30/06/2023	System Member Journals		90.85		616.19 DF
30/06/2023	System Member Journals		3,508.80		4,124.99 DR
			4,124.99	4,125.00	4,124.99 DR
•	S Tax) Khan, Mazahir - Accumulation (KHAMAZ00001A)				
01/07/2022	Opening Balance				4,125.01 DR
01/07/2022	Close Period Journal			4,125.01	0.00 DF
29/07/2022	System Member Journals		181.72		181.72 DF
28/09/2022	System Member Journals		181.72		363.44 DR
09/10/2022	System Member Journals		181.72		545.16 DR
06/11/2022	System Member Journals		272.59		817.75 DF
18/01/2023	System Member Journals		363.45		1,181.20 DF
10/02/2023	System Member Journals		181.72		1,362.92 DF
10/03/2023	System Member Journals		181.72		1,544.64 DF
14/04/2023	System Member Journals		181.72		1,726.36 DF
05/05/2023	System Member Journals		272.59		1,998.95 DF
30/06/2023	System Member Journals		363.45		2,362.40 DF
30/06/2023	System Member Journals		1,762.59		4,124.99 DR
			4,124.99	4,125.01	4,124.99 DR
•	S Tax) Khan, Omar - Accumulation (KHAOMA00001A)				
01/07/2022	Opening Balance				4,124.96 DR
01/07/2022	Close Period Journal			4,124.96	0.00 DR

General Ledger

Transaction Date	Description	Units Debit	Credit	Balance \$
16/08/2022	System Member Journals	111.56		111.56 DF
02/09/2022	System Member Journals	137.82		249.38 DF
10/10/2022	System Member Journals	111.56		360.94 DF
31/10/2022	System Member Journals	111.56		472.50 DF
04/01/2023	System Member Journals	56.64		529.14 DF
16/01/2023	System Member Journals	115.73		644.87 DF
16/02/2023	System Member Journals	118.13		763.00 DF
21/03/2023	System Member Journals	118.13		881.13 DF
02/05/2023	System Member Journals	118.13		999.26 DF
11/05/2023	System Member Journals	118.13		1,117.39 DF
15/06/2023	System Member Journals	118.13		1,235.52 DF
30/06/2023	System Member Journals	2,889.50	4.404.00	4,125.02 DF
ensions Paid (4,125.02	4,124.96	4,125.02 DF
	d) Khan, Mazahir - Pension (Account Based Pension	n) (KHAMAZ00002P)		
01/07/2022	Opening Balance	, (213,520.00 DF
01/07/2022	Close Period Journal		213,520.00	0.00 DF
10/07/2022	System Member Journals	66,900.00	210,020.00	66,900.00 DF
09/11/2022	System Member Journals	24,000.00		90,900.00 DF
18/01/2023	System Member Journals	10,000.00		100,900.00 DF
10/01/2020		100,900.00	213,520.00	100,900.00 DF
(Pensions Pai	d) Khan, Mazahir - Pension (Account Based Pension	n 2) (KHAMAZ00003P)		
01/07/2022	Opening Balance			13,160.00 DF
01/07/2022	Close Period Journal		13,160.00	0.00 DF
11/08/2022	System Member Journals	10,000.00		10,000.00 DF
08/09/2022	System Member Journals	26,000.00		36,000.00 DF
09/12/2022	System Member Journals	16,000.00		52,000.00 DF
10/01/2023	System Member Journals	12,000.00		64,000.00 DF
16/01/2023	System Member Journals	4,500.00		68,500.00 DF
08/02/2023	System Member Journals	10,000.00		78,500.00 DF
08/03/2023	System Member Journals	20,800.00		99,300.00 DF
12/04/2023	System Member Journals	20,000.00		119,300.00 DF
09/05/2023	System Member Journals	26,000.00		145,300.00 DF
09/06/2023	System Member Journals	10,500.00		155,800.00 DF
	_	155,800.00	13,160.00	155,800.00 DF
	utions Tax (55100)			
•	ibutions Tax) Khan, Arifa - Accumulation (KHAARIO	0001A)		
21/03/2023	System Member Journals			1,006.50 DF
ank Accounts	(60400)	1,000.50		1,000.50 DF
	•			
01/07/2022				69 020 12 0
		4.05		
06/07/2022		1.25	11 500 00	
	·	40.207.20	11,500.00	
08/07/2022		19,387.30	0.000.00	76,808.67 DF
ccounts 1018 772 7/2022 7/2022	utions Tax (55100) ributions Tax) Khan, Arifa - Accumulation (KHAARI0 System Member Journals ————————————————————————————————————	155,800.00	13,160.00 11,500.00 9,900.00	1,006.5 1,006.5 68,920.1 68,921.3 57,421.3

General Ledger

Balance \$	Credit	Debit	Units	Description	Transaction Date
8.67 DR	66,900.00			Everyday Offset 2 Transfer to xx481	10/07/2022
1,220.16 DR		1,211.49		ATO001000017091706 ATO	29/07/2022
1,522.98 DR		302.82		ATO001000017091707 ATO	29/07/2022
1,528.02 DR		5.04		DEPOSIT INTEREST	01/08/2022
17,434.77 DR		15,906.75		OR- le00034- nswp0 Macquarie Bank	08/08/2022
7,434.77 DR	10,000.00			Everyday Offset 2 Transfer to xx481	11/08/2022
8,178.52 DR		743.75		QUICKSPR3276431942 QUICKSUPER	16/08/2022
8,179.38 DR		0.86		DEPOSIT INTEREST	01/09/2022
9,098.16 DR		918.78		QUICKSPR3289613012 QUICKSUPER	02/09/2022
3,123.16 DR	5,975.00			NETBANK BPAY TAX OFFICE PAYMENTS	02/09/2022
26,323.97 DR		23,200.81		OR- le00034- nswp0 Macquarie Bank	08/09/2022
323.97 DR	26,000.00			Everyday Offset 2 Transfer to xx481	08/09/2022
1,535.46 DR		1,211.49		ATO009000017081086 ATO	28/09/2022
1,838.28 DR		302.82		ATO009000017081087 ATO	28/09/2022
3,049.77 DR		1,211.49		ATO002000017442967 ATO	09/10/2022
3,352.59 DR		302.82		ATO002000017442968 ATO	09/10/2022
19,548.55 DR		16,195.96		OR- le00034- nswp0 Macquarie Bank	10/10/2022
20,292.30 DR		743.75		QUICKSPR3317865422 QUICKSUPER	10/10/2022
17,463.12 DR	2,829.18			NETBANK BPAY DEFT INSURANCE	10/10/2022
2,225.12 DR	15,238.00			NETBANK BPAY DEFT INSURANCE	10/10/2022
7,025.12 DR		4,800.00		AK Super NETBANK TFR	28/10/2022
86.12 DR	6,939.00			NETBANK BPAY TAX OFFICE PAYMENTS	28/10/2022
829.87 DR		743.75		QUICKSPR3334884902 QUICKSUPER	31/10/2022
2,647.11 DR		1,817.24		ATO001100016969249 ATO	06/11/2022
3,101.34 DR		454.23		ATO001100016969250 ATO	06/11/2022
24,138.15 DR		21,036.81		OR- le00034- nswp0 Macquarie Bank	08/11/2022
138.15 DR	24,000.00			Everyday Offset 2 Transfer to xx481	09/11/2022
139.34 DR		1.19		DEPOSIT INTEREST	01/12/2022
21,932.50 DR		21,793.16		OR- le00034- nswp0 Macquarie Bank	08/12/2022
5,932.50 DR	16,000.00			Everyday Offset 2 Transfer to xx481	09/12/2022
326.50 DR	5,606.00			NETBANK BPAY TAX OFFICE PAYMENT	12/12/2022
327.70 DR		1.20		DEPOSIT INTEREST	01/01/2023
705.30 DR		377.60		QUICKSPR3380901570 QUICKSUPER	04/01/2023
22,819.86 DR		22,114.56		OR- le00034- nswp0 Macquarie Bank	09/01/2023
10,819.86 DR	12,000.00			Everyday Offset 2 Transfer to xx481	10/01/2023
11,591.41 DR		771.55		QUICKSPR3388925530 QUICKSUPER	16/01/2023
7,091.41 DR	4,500.00			Everyday Offset 2 Transfer to xx481	16/01/2023
9,514.39 DR		2,422.98		ATO001000018003173 ATO	18/01/2023
10,120.03 DR		605.64		ATO001000018003174 ATO	18/01/2023
120.03 DR	10,000.00			Everyday Offset Transfer to xx4815	18/01/2023
135.11 DR		15.08		202301251010054161 TOP QUARTILE MAN	25/01/2023
140.16 DR		5.05		DEPOSIT INTEREST	01/02/2023
183.36 DR		43.20		ATO007000017344728 ATO	02/02/2023
18,763.67 DR		18,580.31		OR- le00034- nswp0 Macquarie Bank	08/02/2023
8,763.67 DR	10,000.00			Everyday Offset 2 Transfer to xx481	08/02/2023
9,975.16 DR		1,211.49		ATO001100017203007 ATO	10/02/2023
10,277.98 DR		302.82		ATO001100017203008 ATO	10/02/2023

General Ledger

Transaction Date	Description	Units Debit	Credit	Balance
16/02/2023	QUICKSPR3411756197 QUICKSUPER	787.50		11,065.48 DF
28/02/2023	AK Super NETBANK TFR	500.00		11,565.48 DI
28/02/2023	NETBANK BPAY TAX OFFICE PAYMENTS		11,493.00	72.48 DI
01/03/2023	DEPOSIT INTEREST	11.37		83.85 D
08/03/2023	OR- le00034- nswp0 Macquarie Bank	20,744.41		20,828.26 DI
08/03/2023	Everyday Offset 2 Transfer to xx481		20,800.00	28.26 DI
10/03/2023	ATO001100017257896 ATO	1,211.49		1,239.75 DI
10/03/2023	ATO001100017257897 ATO	302.82		1,542.57 DI
21/03/2023	QUICKSPR3435831530 QUICKSUPER	787.50		2,330.07 DI
21/03/2023	NETBANK BPAY TAX OFFICE PAYMENTS		1,006.50	1,323.57 DF
31/03/2023	QUICKSPR3443469520 QUICKSUPER	30.84		1,354.41 DI
01/04/2023	DEPOSIT INTEREST	0.28		1,354.69 DF
11/04/2023	OR- le00034- nswp0 Macquarie Bank	19,624.55		20,979.24 DF
12/04/2023	Everyday Offset 2 Transfer to xx481		20,000.00	979.24 DI
14/04/2023	ATO001100017346950 ATO	1,211.49		2,190.73 DI
14/04/2023	ATO001100017346951 ATO	302.82		2,493.55 DI
14/04/2023	QUICKSPR3453730882 QUICKSUPER	20.56		2,514.11 DI
28/04/2023	QUICKSPR3463990563 QUICKSUPER	10.28		2,524.39 DI
01/05/2023	DEPOSIT INTEREST	1.97		2,526.36 DI
02/05/2023	QUICKSPR3466879974 QUICKSUPER	787.50		3,313.86 DI
03/05/2023	ATO007000017567956 ATO	20.57		3,334.43 DI
05/05/2023	ATO001100017397887 ATO	1,817.24		5,151.67 DI
05/05/2023	ATO001100017397888 ATO	454.23		5,605.90 DI
08/05/2023	OR- le00034- nswp0 Macquarie Bank	21,036.81		26,642.71 DI
09/05/2023	Everyday Offset 2 Transfer to xx481		26,000.00	642.71 DF
11/05/2023	QUICKSPR3473934836 QUICKSUPER	787.50		1,430.21 DF
12/05/2023	QUICKSPR3475098123 QUICKSUPER	30.84		1,461.05 DF
01/06/2023	DEPOSIT INTEREST	2.38		1,463.43 DI
08/06/2023	OR- le00034- nswp0 Macquarie Bank	22,344.72		23,808.15 DI
09/06/2023	Everyday Offset 2 Transfer to xx481		10,500.00	13,308.15 DI
09/06/2023	NETBANK BPAY TAX OFFICE PAYMENTS		13,168.00	140.15 DI
13/06/2023	AK Super NETBANK TFR	3,600.00	•	3,740.15 DI
13/06/2023	NETBANK BPAY TAX OFFICE PAYMENTS		3,673.00	67.15 DI
15/06/2023	QUICKSPR3500523027 QUICKSUPER	787.50	,	854.65 DI
30/06/2023	HK Super NETBANK TFR	23,402.25		24,256.90 DI
30/06/2023	OK Super NETBANK TFR	19,263.32		43,520.22 DI
30/06/2023	AK Super NETBANK TFR	18,600.00		62,120.22 DI
30/06/2023	MK Super NETBANK TFR	11,750.62		73,870.84 DI
30/06/2023	ATO009000017941845 ATO	2,422.98		76,293.82 DI
30/06/2023	ATO009000017941846 ATO	605.64		76,899.46 DI
		352,007.02	344,027.68	76,899.46 DI
rmation Expe	enses (64000)			
	penses (64000)			
01/07/2022	Opening Balance			385.00 DF
				385.00 DF

General Ledger

Transaction Date	Description	Units	Debit	Credit	Balance \$
Airconditioning	g - Split Systems - Appin Road (KHAN0003_AIRCO	ONDITIO)			
01/07/2022	Opening Balance	1.00			5,926.03 DF
30/06/2023	Depreciation for the period {2023}			758.53	5,167.50 DR
30/06/2023	Revaluation - 30/06/2020 @ \$5,926.030000 (Custom Firm (NAV)) - 1.000000 Units on		758.53		5,926.03 DF
30/06/2023	hand Revaluation - 30/06/2023 @ \$3,034.130000 (Custom Firm (NAV)) - 1.000000 Units on hand			2,891.90	3,034.13 DR
		1.00	758.53	3,650.43	3,034.13 DR
Bathroom Exh	aust Fans - Appin Road (KHAN0003_BATHROOM	<u>MEXH)</u>			
01/07/2022	Opening Balance	1.00			268.48 DR
30/06/2023	Depreciation for the period {2023}			34.36	234.12 DR
30/06/2023	Revaluation - 30/06/2020 @ \$268.480000 (Custom Firm (NAV)) - 1.000000 Units on hand		34.36		268.48 DR
30/06/2023	Revaluation - 30/06/2023 @ \$137.460000 (Custom Firm (NAV)) - 1.000000 Units on hand			131.02	137.46 DR
		1.00	34.36	165.38	137.46 DR
Boiling / Chille	 ed Water Unit - Appin Road (KHAN0003_BOILING/	CHI)			
01/07/2022	Opening Balance	1.00			367.02 DR
30/06/2023	Depreciation for the period {2023}			46.98	320.04 DR
30/06/2023	Revaluation - 30/06/2020 @ \$367.020000 (Custom Firm (NAV)) - 1.000000 Units on		46.98		367.02 DR
30/06/2023	hand Revaluation - 30/06/2023 @ \$187.920000 (Custom Firm (NAV)) - 1.000000 Units on			179.10	187.92 DR
	hand	1.00	46.98	226.08	187.92 DR
Carpet - Appir	n Road (KHAN0003 CARPET-APPI)				
01/07/2022	Opening Balance	1.00			5,503.47 DR
30/06/2023	Depreciation for the period {2023}			704.44	4,799.03 DR
30/06/2023	Revaluation - 30/06/2020 @ \$5,503.470000 (Custom Firm (Exit)) - 1.000000 Units on hand		704.44		5,503.47 DR
30/06/2023	Revaluation - 30/06/2023 @ \$2,817.780000 (Custom Firm (NAV)) - 1.000000 Units on			2,685.69	2,817.78 DR
	hand	1.00	704.44	3,390.13	2,817.78 DR
Emergency Sy	 stem (Communication) - Appin Road (KHAN0003)	FMFRGENCYSY)		·	<u> </u>
01/07/2022	Opening Balance	1.00			1,140.57 DR
30/06/2023	Depreciation for the period {2023}	1.00		133.58	1,006.99 DR
30/06/2023	Revaluation - 30/06/2020 @ \$1,140.570000 (Custom Firm (NAV)) - 1.000000 Units on		133.58	.00.00	1,140.57 DR
30/06/2023	hand Revaluation - 30/06/2023 @ \$652.160000 (Custom Firm (NAV)) - 1.000000 Units on hand			488.41	652.16 DR
		1.00	133.58	621.99	652.16 DR
Extinguishers	- Appin Road (KHAN0003_EXTINGUISHE)				
01/07/2022	Opening Balance	1.00			1,546.16 DR
30/06/2023	Depreciation for the period {2023}			152.14	1,394.02 DR
30/06/2023	Revaluation - 30/06/2020 @ \$1,546.160000 (Custom Firm (NAV)) - 1.000000 Units on hand		152.14		1,546.16 DR
30/06/2023	Revaluation - 30/06/2023 @ \$1,018.150000 (Custom Firm (NAV)) -			528.01	1,018.15 DR

General Ledger

Transaction Date	Description	Units	Debit	Credit	Balance S
	1.000000 Units on hand				
		1.00	152.14	680.15	1,018.15 DF
Fire Hoses an	d Nozzles - Appin Road (KHAN0003_FIREHOSE	SAN)			
01/07/2022	Opening Balance	1.00			660.59 DF
30/06/2023	Depreciation for the period {2023}			84.56	576.03 DF
30/06/2023	Revaluation - 30/06/2020 @ \$660.590000 (Custom Firm (NAV)) - 1.000000 Units on hand		84.56		660.59 DF
30/06/2023	Revaluation - 30/06/2023 @ \$338.220000 (Custom Firm (NAV)) - 1.000000 Units on hand			322.37	338.22 DF
	_	1.00	84.56	406.93	338.22 DF
Fire Indicator	Panel - Appin Road (KHAN0003_FIREINDICAT)				
01/07/2022	Opening Balance	1.00			3,110.17 DF
30/06/2023	Depreciation for the period {2023}			364.24	2,745.93 DF
30/06/2023	Revaluation - 30/06/2020 @ \$3,110.170000 (Custom Firm (NAV)) - 1.000000 Units on hand		364.24		3,110.17 DF
30/06/2023	Revaluation - 30/06/2023 @ \$1,778.360000 (Custom Firm (NAV)) - 1.000000 Units on hand			1,331.81	1,778.36 DF
	_	1.00	364.24	1,696.05	1,778.36 DF
Generator - A	ppin Road (KHAN0003_GENERATOR-A)				
01/07/2022	Opening Balance	1.00			11,501.41 DF
30/06/2023	Depreciation for the period {2023}			931.61	10,569.80 DF
30/06/2023	Revaluation - 30/06/2020 @ \$11,501.410000 (Custom Firm (NAV)) - 1.000000 Units on		931.61		11,501.41 DF
30/06/2023	hand Revaluation - 30/06/2023 @ \$8,384.530000 (Custom Firm (NAV)) - 1.000000 Units on hand			3,116.88	8,384.53 DF
	nanu _	1.00	931.61	4,048.49	8,384.53 DR
Light Fittings -	- Appin Road (KHAN0003 LIGHTFITTIN)				
01/07/2022	Opening Balance	1.00			796.78 DF
30/06/2023	Depreciation for the period {2023}			114.74	682.04 DF
30/06/2023	Revaluation - 30/06/2020 @ \$796.780000 (Custom Firm (NAV)) - 1.000000 Units on		114.74		796.78 DF
30/06/2023	hand Revaluation - 30/06/2023 @ \$172.100000 (Custom Firm (NAV)) - 1.000000 Units on			624.68	172.10 DF
	hand _	1.00	114.74	739.42	172.10 DF
Motor to Auto	- Door/Gate - Appin Road (KHAN0003 MOTORTO	AUTO)			
01/07/2022	Opening Balance	1.00			293.58 DR
30/06/2023	Depreciation for the period {2023}	1.00		37.58	256.00 DF
30/06/2023	Revaluation - 30/06/2020 @ \$293.580000 (Custom Firm (NAV)) - 1.000000 Units on		37.58	0.100	293.58 DR
30/06/2023	hand Revaluation - 30/06/2023 @ \$150.310000 (Custom Firm (NAV)) - 1.000000 Units on hand			143.27	150.31 DR
		1.00	37.58	180.85	150.31 DF
Pumps - Appir	n Road (KHAN0003_PUMPS-APPIN)				
01/07/2022	Opening Balance	1.00			4,421.54 DR
30/06/2023	Depreciation for the period {2023}			299.39	4,122.15 DR
30/06/2023	Revaluation - 30/06/2020 @ \$4,421.540000 (Custom Firm (NAV)) -		299.39		4,421.54 DR

General Ledger

As at 30 June 2023

Balance	Credit	Debit	Units	Description	Transaction Date	
				1.000000 Units on hand		
3,443.00 DF	978.54			Revaluation - 30/06/2023 @ \$3,443.000000 (Custom Firm (NAV)) - 1.000000 Units on		
3,443.00 DI	1,277.93	299.39	1.00			
				Appin Road (KHAN0003_SWITCHBOARD)	Switchboard -	
19,169.83 DF			1.00	Opening Balance	01/07/2022	
17,617.07 DF	1,552.76			Depreciation for the period {2023}	30/06/2023	
19,169.83 DI		1,552.76		Revaluation - 30/06/2020 @ \$19,169.830000 (Custom Firm (NAV)) - 1.000000 Units on hand	30/06/2023	
13,974.80 DF	5,195.03			Revaluation - 30/06/2023 @ \$13,974.800000 (Custom Firm (NAV)) - 1.000000 Units on	30/06/2023	
13,974.80 DI	6,747.79	1,552.76	1.00	hand		
·	i	·		ns - Appin Road (KHAN0003_VENTILLATIO)	Ventillation Fa	
6,430.76 DI			1.00	Opening Balance	01/07/2022	
5,909.87 DI	520.89			Depreciation for the period {2023}	30/06/2023	
6,430.76 DI	020100	520.89		Revaluation - 30/06/2020 @ \$6,430.760000 (Custom Firm (NAV)) - 1.000000 Units on	30/06/2023	
4,688.02 DI	1,742.74			hand Revaluation - 30/06/2023 @ \$4,688.020000 (Custom Firm (NAV)) - 1.000000 Units on hand	(Custom Firm	
4,688.02 DI	2,263.63	520.89	1.00			
				Road (KHAN0003_VINYL-APPIN)	Vinyl - Appin F	
5,503.47 DI			1.00	Opening Balance	01/07/2022	
4,799.03 DI	704.44			Depreciation for the period {2023}	30/06/2023	
5,503.47 DI		704.44		Revaluation - 30/06/2020 @ \$5,503.470000 (Custom Firm (Exit)) - 1.000000 Units on hand	30/06/2023	
2,817.78 DI	2,685.69			Revaluation - 30/06/2023 @ \$2,817.780000 (Custom Firm (NAV)) - 1.000000 Units on hand	30/06/2023	
2,817.78 DI	3,390.13	704.44	1.00		Hai	
				- Appin Road (KHAN0003_WATERPUMPS-)	Water Pumps	
4,260.06 DF			1.00	Opening Balance	01/07/2022	
3,915.00 DF	345.06			Depreciation for the period {2023}	30/06/2023	
4,260.06 DI		345.06		Revaluation - 30/06/2020 @ \$4,260.060000 (Custom Firm (Exit)) - 1.000000 Units on hand	30/06/2023	
3,105.58 DI	1,154.48			Revaluation - 30/06/2023 @ \$3,105.580000 (Custom Firm (NAV)) - 1.000000 Units on hand	30/06/2023	
3,105.58 DI	1,499.54	345.06	1.00			
				 Galvanised - Appin Road (KHAN0003_WATERTANK	Water Tank - 0	
3,900.83 DF			1.00	Opening Balance	01/07/2022	
3,636.70 DF	264.13			Depreciation for the period {2023}	30/06/2023	
3,900.83 DI		264.13		Revaluation - 30/06/2020 @ \$3,900.830000 (Custom Firm (NAV)) - 1.000000 Units on	30/06/2023	
3,037.53 DF	863.30			hand Revaluation - 30/06/2023 @ \$3,037.530000 (Custom Firm (NAV)) - 1.000000 Units on	30/06/2023	
3,037.53 DI	1,127.43	264.13	1.00	hand		

Real Estate Properties (Australian - Non Residential) (77250)

80-82 Appin Road, Appin NSW (KHAN0001)

General Ledger

Balance	Credit	Debit	Units	Description	Transaction Date	
2,579,414.32 D			1.00	Opening Balance	01/07/2022	
3,068,799.65 D		489,385.33		Revaluation - 30/06/2023 @ \$3,068,799.650000 (Custom Firm (NAV)) - 1.000000 Units on hand	\$3,068,799.65	
3,068,799.65 D		489,385.33	1.00			
			002)	oad, Appin NSW - Building Construction Cost (KHA	80-82 Appin R	
1,655,784.93 D			1.00	Opening Balance	01/07/2022	
1,606,905.46 D	48,879.47			Depreciation for the period {2023}	30/06/2023	
1,655,784.93		48,879.47		Revaluation - 30/06/2020 @	30/06/2023	
1,509,146.52 D	146,638.41			\$1,655,784.930000 (Custom Firm (NAV)) - 1.000000 Units on hand Revaluation - 30/06/2023 @ \$1,509,146.520000 (Custom Firm (NAV)) -	\$1,65 1.000 30/06/2023 Reva	
1,509,146.52 D	195,517.88	48,879.47	1.00	1.000000 Units on hand		
					ST Payable/Re	
				Refundable (84000)	GST Payable/	
1,022.10				Opening Balance	01/07/2022	
831.19 C	1,853.29			OR- le00034- nswp0 Macquarie Bank	08/07/2022	
2,474.23 C	1,643.04			OR- le00034- nswp0 Macquarie Bank	08/08/2022	
4,583.40 C	2,109.17			OR- le00034- nswp0 Macquarie Bank	08/09/2022	
1,887.60 E		6,471.00		September 2022 BAS Allocated	30/09/2022	
1,022.60 E	865.00			September 2022 BAS Allocated	30/09/2022	
547.82 C	1,570.42			OR- le00034- nswp0 Macquarie Bank	10/10/2022	
290.62 C		257.20		NETBANK BPAY DEFT INSURANCE	10/10/2022	
1,094.65 D		1,385.27		NETBANK BPAY DEFT INSURANCE	10/10/2022	
1,014.52 C	2,109.17			OR- le00034- nswp0 Macquarie Bank	08/11/2022	
3,092.19 C	2,077.67			OR- le00034- nswp0 Macquarie Bank	08/12/2022	
3,377.81		6,470.00		December 2022 BAS Allocated	31/12/2022	
1,461.81 🗅	1,916.00			December 2022 BAS Allocated	31/12/2022	
548.61 C	2,010.42			OR- le00034- nswp0 Macquarie Bank	09/01/2023	
2,705.53 C	2,156.92			OR- le00034- nswp0 Macquarie Bank	08/02/2023	
2,658.28 C		47.25		OR- le00034- nswp0 Macquarie Bank	08/02/2023	
2,657.78 C		0.50		OR- le00034- nswp0 Macquarie Bank	08/02/2023	
4,814.70 C	2,156.92			OR- le00034- nswp0 Macquarie Bank	08/03/2023	
4,767.45 C		47.25		OR- le00034- nswp0 Macquarie Bank	08/03/2023	
4,766.95 C		0.50		OR- le00034- nswp0 Macquarie Bank	08/03/2023	
1,704.05 D		6,471.00		March 2023 Allocated	31/03/2023	
1,462.05 D	242.00			March 2023 Allocated	31/03/2023	
639.17 C	2,101.22			OR- le00034- nswp0 Macquarie Bank	11/04/2023	
2,748.34 C	2,109.17			OR- le00034- nswp0 Macquarie Bank	08/05/2023	
4,779.68 C	2,031.34			OR- le00034- nswp0 Macquarie Bank	08/06/2023	
1,030.32 D		5,810.00		June 2023 BAS Allocated	30/06/2023	
1,030.32 🗅	26,951.75	26,959.97				
				nce (84500)	come in Adva	
				ance (84500)	Income in Adv	
209.22 0	209.22			OR- le00034- nswp0 Macquarie Bank	08/06/2023	
209.22 0	209.22					

General Ledger

Balance	Credit	Debit	Units	Description	Transaction Date
				ayable/Refundable (85000)	Income Tax P
3,414.30				Opening Balance	01/07/2022
0.00		3,414.30		2022 Income Tax	01/07/2022
6,939.00 □		6,939.00		NETBANK BPAY TAX OFFICE PAYMENTS	28/10/2022
13,878.00 E		6,939.00		NETBANK BPAY TAX OFFICE PAYMENTS	28/02/2023
20,817.00		6,939.00		NETBANK BPAY TAX OFFICE PAYMENTS	09/06/2023
27,756.00 [6,939.00		June 2023 PAYG Instalment	30/06/2023
3,743.25 (31,499.25			Create Entries - Income Tax Expense - 30/06/2023	30/06/2023
3,743.25 (31,499.25	31,170.30			AVC Instalmen
				nt Payable (86000)	
				ent Payable (86000)	
6,939.00 C	6,939.00 6,939.00			June 2023 PAYG Instalment —	30/06/2023
-,	.,			<u> </u>	undry Creditor
				ors (88000)	Sundry Credite
21,400.00				Opening Balance	01/07/2022
9,900.00		11,500.00		Error Deposit 0522 Transfer to xx48	06/07/2022
0.00 [9,900.00		Transfer to CBA A- SupDepostError10	10/07/2022
2,750.00 (2,750.00	,,,,,,,,,,,,,,,,,,,,,,,,,,,,,,,,,,,,,,,		accountancy fees paid after end of year	30/06/2023
2,750.00 (2,750.00	21,400.00			
				ent Account (88005)	ctivity Stateme
				nent Account (88005)	Activity Staten
5,975.00 (Opening Balance	01/07/2022
0.00 [5,975.00		NETBANK BPAY TAX OFFICE PAYMENTS	02/09/2022
5,606.00 (5,606.00			September 2022 BAS Allocated	30/09/2022
0.00		5,606.00		NETBANK BPAY TAX OFFICE PAYMENT	12/12/2022
4,554.00 C	4,554.00			December 2022 BAS Allocated	31/12/2022
0.00		4,554.00		NETBANK BPAY TAX OFFICE PAYMENTS	28/02/2023
6,229.00 0	6,229.00			March 2023 Allocated	31/03/2023
0.00	·	6,229.00		NETBANK BPAY TAX OFFICE PAYMENTS	09/06/2023
5,810.00 C	5,810.00			June 2023 BAS Allocated	30/06/2023
5,810.00 (22,199.00	22,364.00		_	
				<u>(88010)</u>	reditors - ATO
				O (88010)	Creditors - AT
3,673.30 (3,673.30			2022 Income Tax	01/07/2022
0.30 (3,673.00		NETBANK BPAY TAX OFFICE PAYMENTS	13/06/2023
0.00		0.30		clearing account	30/06/2023
0.00 [3,673.30	3,673.30		_	
				earing Account (94920)	ember Data CI
				Clearing Account (94920)	Member Data
0.00 [Create Entries - Member preservation	30/06/2023
0.00				component transfer at age 65 Create Entries - Member preservation component transfer at age 65	30/06/2023
0.00 [0.00			

Total Debits: 2,928,052.19
Total Credits: 2,928,052.19

Statement of Financial Position

As at 30 June 2023

	Note	2023	2022
		\$	\$
Assets			
Investments			
Plant and Equipment (at written down value) - Unitised	2	49,737.83	74,800.75
Real Estate Properties (Australian - Non Residential)	3	4,577,946.17	4,235,199.25
Total Investments		4,627,684.00	4,310,000.00
Other Assets			
Formation Expenses		385.00	385.00
CBA 1018 7728		76,899.46	68,920.12
GST Refundable		1,030.32	1,022.10
Total Other Assets		78,314.78	70,327.22
Total Assets		4,705,998.78	4,380,327.22
Less:			
Liabilities			
Income in Advance		209.22	0.00
Income Tax Payable		3,743.25	3,414.30
PAYG Instalment Payable		6,939.00	0.00
Sundry Creditors		2,750.00	21,400.00
Activity Statement Account		5,810.00	5,975.00
Total Liabilities	•	19,451.47	30,789.30
Net assets available to pay benefits		4,686,547.31	4,349,537.92
Represented by:			
Liability for accrued benefits allocated to members' accounts	5, 6		
Khan, Mazahir - Accumulation		476,610.88	404,989.30
Khan, Mazahir - Pension (Account Based Pension)		869,788.80	874,003.63
Khan, Mazahir - Pension (Account Based Pension 2)		434,434.71	532,987.59
Khan, Arifa - Accumulation		2,184,663.94	1,934,621.58
Khan, Omar - Accumulation		516,390.45	440,861.87
Khan, Harrison - Accumulation		204,658.53	162,073.95
Total Liability for accrued benefits allocated to members' accounts	•	4,686,547.31	4,349,537.92

The accompanying notes form part of these financial statements.

Operating Statement

For the year ended 30 June 2023

	Note	2023	2022
		\$	\$
Income			
Investment Income			
Interest Received		30.59	1.92
Property Income	8	258,830.14	248,070.31
Investment Gains			
Changes in Market Values	9	373,612.90	17,144.09
Contribution Income			
Employer Contributions		28,094.09	28,167.67
Personal Concessional		81,905.91	81,832.33
Personal Non Concessional		10.28	0.00
Other Income			
Other Income Non-Taxable		0.00	1.00
Total Income		742,483.91	375,217.32
Expenses			
Accountancy Fees		2,750.00	0.00
ATO Supervisory Levy		259.00	259.00
Auditor's Remuneration		0.00	385.00
Depreciation		55,928.90	57,144.09
Property Expenses - Agents Management Fees		5,682.76	5,445.96
Property Expenses - Council Rates & Taxes		8,658.61	8,576.10
Property Expenses - Insurance Premium		16,424.71	13,144.91
Property Expenses - Land Tax		7,369.30	9,348.00
Property Expenses - Repairs Maintenance		15,024.57	6,742.00
Property Expenses - Water Rates		4,170.92	3,100.85
	•	116,268.77	104,145.91
Member Payments			
Pensions Paid		256,700.00	226,680.00
Excess Contributions Tax		1,006.50	0.00
Total Expenses		373,975.27	330,825.91
Benefits accrued as a result of operations before income tax	-	368,508.64	44,391.41
	10	31,499.25	30,627.30
Income Tax Expense	10	01,100.20	00,027.00

The accompanying notes form part of these financial statements.

Fund Summary Report

As at 30/06/2023

Fund Details

Postal Address:

Date Formed: 26/03/2009 Tax File Number: 898602064

ABN: 58576423183 Fund Type: SMSF

21a Lynwood Avenue 21a Lynwood Avenue

Killara, New South Wales 2071 Killara, New South Wales 2071

Members

Number of Members: 4

Name	Age	Member Accounts	Pension Accounts	Tax File Number	Beneficiary Details
Khan, Mazahir	69	3	2	491375669	Provided
Khan, Arifa	59	1	0	188864917	Not Provided
Khan, Omar	32	1	0	434961627	Not Provided
Khan, Harrison	24	1	0	992996041	Not Provided

Period: 01/07/2022 - 30/06/2023

Physical Address:

Fund Relationships

Relationship Type	Contact
Error -	Error - «item_RelationShips.RelationShipTypeContact» - Variable does
«item_RelationShips.RelationShipType»	not exist
- Variable does not exist	
Error -	Error - «item_RelationShips.RelationShipTypeContact» - Variable does
«item_RelationShips.RelationShipType»	not exist
- Variable does not exist	
Error -	Error - «item_RelationShips.RelationShipTypeContact» - Variable does
«item_RelationShips.RelationShipType»	not exist
- Variable does not exist	
Error -	Error - «item_RelationShips.RelationShipTypeContact» - Variable does
«item_RelationShips.RelationShipType»	not exist
- Variable does not exist	
Error -	Error - «item_RelationShips.RelationShipTypeContact» - Variable does
«item_RelationShips.RelationShipType»	not exist
- Variable does not exist	
Error -	Error - «item_RelationShips.RelationShipTypeContact» - Variable does
«item_RelationShips.RelationShipType»	not exist

Fund Summary Report As at 30/06/2023

- Variable does not exist	
Error -	Error - «item_RelationShips.RelationShipTypeContact» - Variable does
«item_RelationShips.RelationShipType»	not exist
- Variable does not exist	
Error -	Error - «item_RelationShips.RelationShipTypeContact» - Variable does
«item_RelationShips.RelationShipType»	not exist
- Variable does not exist	
Error -	Error - «item_RelationShips.RelationShipTypeContact» - Variable does
«item_RelationShips.RelationShipType»	not exist
- Variable does not exist	
Error -	Error - «item_RelationShips.RelationShipTypeContact» - Variable does
«item_RelationShips.RelationShipType»	not exist
- Variable does not exist	
Error -	Error - «item_RelationShips.RelationShipTypeContact» - Variable does
«item_RelationShips.RelationShipType»	not exist
- Variable does not exist	

Cannot generate Dividend Reconciliation report. ERROR - There is no data. Dividend Reconciliation Report cannot be displayed.

Cannot generate Distribution Reconciliation report. ERROR - There is no data. Distribution Reconciliation Report cannot be displayed.

Cannot generate Realised Capital Gains report. Realised Capital Gains has no data to prepare Cannot generate Investment Income Comparison report. ERROR - There is no data. Investment Income Comparison cannot be displayed.