

Prepared for: Jaymoss Nominees Pty Ltd

Reports Index

Trustees Declaration

Statement of Taxable Income
Operating Statement
Detailed Operating Statement
Statement of Financial Position
Detailed Statement of Financial Position
Notes to the Financial Statements
Members Statement
Investment Summary
Investment Performance
Investment Movement
Detailed Schedule of Fund Assets

The Nelson Family Pension Fund Trustees Declaration

Jaymoss Nominees Pty Ltd ACN: 073690276

The directors of the trustee company have determined that the Fund is not a reporting entity and that these special purpose financial statements should be prepared in accordance with the accounting policies described in Note 1 to the financial statements.

The directors of the trustee company declare that:

- (i) the financial statements and notes to the financial statements for the year ended 30 June 2020 present fairly, in all material respects, the financial position of the Superannuation Fund at 30 June 2020 and the results of its operations for the year ended on that date in accordance with the accounting policies described in Note 1 to the financial statements;
- (ii) the financial statements and notes to the financial statements have been prepared in accordance with the requirements of the trust deed; and
- (iii) the operation of the superannuation fund has been carried out in accordance with its trust deed and in compliance with the requirements of the Superannuation Industry (Supervision) Act 1993 and associated Regulations during the year ended 30 June 2020.

Specifically, the directors of the trustee company declare that:

- in accordance with s120 of the Superannuation Industry (Supervision) Act 1993, no individual trustee has been or is a disqualified person;
- the Fund has satisfactory title to all assets, all assets are unencumbered and free from charge as prescribed by s50 of the Superannuation Industry (Supervision) Act 1993 and reg13.14 of the Superannuation Industry (Supervision) Regulations 1994; and
- to the knowledge of the directors of the trustee company, there have been no events or transactions subsequent to the balance date which could have a material impact on the Fund. Where such events have occurred, the effect of such events has been accounted and noted in the Fund's financial statements.

Signed in accordance with a resolution of the directors of the trustee company by:

Leslie Nelson
Jaymoss Nominees Pty Ltd
Director

24 August 2021

Statement of Taxable Income

	2020
	\$
Benefits accrued as a result of operations	(48,868.24)
Less	
Exempt current pension income	20,022.00
Realised Accounting Capital Gains	(19,782.04)
	239.96
Add	
Decrease in MV of investments	153.37
SMSF non deductible expenses	13,914.00
Pension Payments	34,660.00
Franking Credits	381.54
	49,108.91
SMSF Annual Return Rounding	(0.71)
Taxable Income or Loss	0.00
Income Tax on Taxable Income or Loss	0.00
Less	
Franking Credits	381.54
CURRENT TAX OR REFUND	(381.54)
Supervisory Levy	259.00
Income Tax Instalments Paid	(2,944.00)
AMOUNT DUE OR REFUNDABLE	(3,066.54)

Operating Statement

	Note	2020	2019
		\$	\$
Income			
Investment Income			
Dividends Received	9	890.32	0.00
Interest Received		0.80	0.00
Other Investment Income		1.41	0.00
Property Income	10	18,750.00	0.00
Total Income	-	19,642.53	0.00
Expenses			
Accountancy Fees		5,995.00	0.00
ATO Supervisory Levy		259.00	0.00
Auditor's Remuneration		1,980.00	0.00
Bank Charges		54.90	0.00
Depreciation		888.33	0.00
Property Expenses - Council Rates		1,951.98	0.00
Property Expenses - Insurance Premium		825.53	0.00
Property Expenses - Repairs Maintenance		400.00	0.00
Property Expenses - Water Rates		1,560.62	0.00
	-	13,915.36	0.00
Member Payments			
Pensions Paid		34,660.00	0.00
Investment Losses			
Changes in Market Values	11	19,935.41	0.00
Total Expenses	- -	68,510.77	0.00
Benefits accrued as a result of operations before income tax	-	(48,868.24)	0.00
Income Tax Expense	12	490.69	0.00
Benefits accrued as a result of operations	- -	(49,358.93)	0.00

Detailed Operating Statement

	2020 \$	2019 \$
Income	•	Ψ
Investment Income		
Dividends Received		
Flexigroup Limited	39.46	0.00
G8 Education Limited	166.25	0.00
South32 Limited	372.61	0.00
Telstra Corporation Limited.	312.00	0.00
	890.32	0.00
Interest Received		
BWACompleteAcc598	0.80	0.00
	0.80	0.00
Property Income		
71 Lakemba Way, Waikiki WA, Australia	18,750.00	0.00
	18,750.00	0.00
Other Investment Income	-,	
Brokerage	1.41	0.00
Dioketage	1.41	0.00
	1.41	0.00
Total Income	19,642.53	0.00
Expenses		
Accountancy Fees	5,995.00	0.00
ATO Supervisory Levy	259.00	0.00
Auditor's Remuneration	1,980.00	0.00
Bank Charges	54.90	0.00
	8,288.90	0.00
Depreciation		
Air Conditioning - 71 Lakemba	888.33	0.00
	888.33	0.00
Property Expenses - Council Rates		
71 Lakemba Way, Waikiki WA, Australia	1,951.98	0.00
	1,951.98	0.00
Property Expenses - Insurance Premium		
71 Lakemba Way, Waikiki WA, Australia	825.53	0.00
,	825.53	0.00
Property Expenses - Repairs Maintenance		
	400.00	0.00
71 Lakemba Way, Waikiki WA, Australia	400.00	0.00
	400.00	0.00
Property Expenses - Water Rates		
71 Lakemba Way, Waikiki WA, Australia	1,560.62	0.00
	1,560.62	0.00
Member Payments		
Pensions Paid		
Nelson, Leslie - Pension (Account Based Pension 2)	21,900.00	0.00

Detailed Operating Statement

•		
	2020	2019
	\$	\$
Nelson, Leslie - Pension (Account Based Pension 3)	2,760.00	0.00
Nelson, Leslie - Pension (Account Based Pension 4)	2,500.00	0.00
Nelson, Leslie - Pension (Account Based Pension)	7,500.00	0.00
	34,660.00	0.00
Investment Losses		
Realised Movements in Market Value		
Shares in Listed Companies (Australian)		
Fairstar Resources Limited	24.80	0.00
Flexigroup Limited	742.32	0.00
G8 Education Limited	7,712.45	0.00
Kingsrose Mining Limited	(22.25)	0.00
Kogi Iron Limited	1,116.55	0.00
Lithium Australia NI	1.67	0.00
Pilbara Minerals Limited	3,962.45	0.00
Resolute Mining Limited	(933.80)	0.00
Retail Food Group Limited	197.95	0.00
South32 Limited	6,754.95	0.00
Telstra Corporation Limited.	224.95	0.00
	19,782.04	0.00
Unrealised Movements in Market Value		
Shares in Listed Companies (Australian)		
Cipherpoint Limited	34.37	0.00
Kairos Minerals Limited	(875.00)	0.00
Lithium Australia NI	130.00	0.00
Telstra Corporation Limited.	864.00	0.00
	153.37	0.00
Changes in Market Values	19,935.41	0.00
Total Expenses	68,510.77	0.00
Benefits accrued as a result of operations before income tax	(48,868.24)	0.00
Income Tax Expense		_
Income Tax Expense	(381.54)	0.00
Prior Years Under/Over Provision for Income Tax	872.23	0.00
Total Income Tax	490.69	0.00
Benefits accrued as a result of operations	(49,358.93)	0.00
- -		

Statement of Financial Position

	Note	2020	2019
		\$	\$
Assets			
Investments			
Plant and Equipment (at written down value)	2	5,775.79	6,664.12
Real Estate Properties (Australian - Residential)	3	312,500.00	312,500.00
Shares in Listed Companies (Australian)	4	5,562.88	52,630.57
Total Investments	_	323,838.67	371,794.69
Other Assets			
Sundry Debtors		0.00	2,330.77
BWACompleteAcc598		15,787.08	14,609.09
BWABusinessTelenet817		0.00	(5.10)
Total Other Assets	_	15,787.08	16,934.76
Total Assets	-	339,625.75	388,729.45
Less:			
Liabilities			
Income Tax Payable		1,691.78	2,792.09
PAYG Payable		1,850.00	0.00
Banking Error		(494.46)	0.00
Total Liabilities	_	3,047.32	2,792.09
Net assets available to pay benefits	- =	336,578.43	385,937.36
Represented by:			
Liability for accrued benefits allocated to members' accounts	6, 7		
Nelson, Leslie - Pension (Account Based Pension)		69,000.03	79,420.71
Nelson, Leslie - Pension (Account Based Pension 2)		214,384.96	245,674.64
Nelson, Leslie - Pension (Account Based Pension 3)		35,928.53	40,286.30
Nelson, Leslie - Accumulation		0.00	20,555.71
Nelson, Leslie - Pension (Account Based Pension 4)		17,264.91	0.00
Total Liability for accrued benefits allocated to members' accounts	_	336,578.43	385,937.36

Detailed Statement of Financial Position

	Note	2020	2019
		\$	\$
Assets			
nvestments			
Plant and Equipment (at written down value)	2		
Air Conditioning - 71 Lakemba		5,775.79	6,664.12
Real Estate Properties (Australian - Residential)	3		
71 Lakemba Way, Waikiki WA, Australia		312,500.00	312,500.00
Shares in Listed Companies (Australian)	4		
Cipherpoint Limited		3.13	0.00
Covata Limited		0.00	37.50
Fairstar Resources Limited		0.00	24.80
Flexigroup Limited		0.00	1,670.75
G8 Education Limited		0.00	10,605.00
Kairos Minerals Limited		1,343.75	468.75
Kingsrose Mining Limited		0.00	760.00
Kogi Iron Limited		0.00	2,699.60
Lithium Australia NI		460.00	590.00
Lithium Australia NI		0.00	1.67
Pilbara Minerals Limited		0.00	7,085.00
Resolute Mining Limited		0.00	2,002.50
Retail Food Group Limited		0.00	390.00
South32 Limited		0.00	15,900.00
Telstra Corporation Limited.		3,756.00	10,395.00
Total Investments		323,838.67	371,794.69
Other Assets			
Bank Accounts	5		
BWABusinessTelenet817		0.00	(5.10)
BWACompleteAcc598		15,787.08	14,609.09
Sundry Debtors		0.00	2,330.77
Total Other Assets		15,787.08	16,934.76
Total Assets		339,625.75	388,729.45
Less:			
Liabilities			
Banking Error			
Banking Error		(494.46)	0.00
ncome Tax Payable		1,691.78	2,792.09
PAYG Payable		1,850.00	0.00
Total Liabilities		3,047.32	2,792.09

Detailed Statement of Financial Position

	Note	2020	2019
		\$	\$
Net assets available to pay benefits		336,578.43	385,937.36
Represented By :			
Liability for accrued benefits allocated to members' accounts	6, 7		
Nelson, Leslie - Pension (Account Based Pension)		69,000.03	79,420.71
Nelson, Leslie - Pension (Account Based Pension 2)		214,384.96	245,674.64
Nelson, Leslie - Pension (Account Based Pension 3)		35,928.53	40,286.30
Nelson, Leslie - Accumulation		0.00	20,555.71
Nelson, Leslie - Pension (Account Based Pension 4)		17,264.91	0.00
Total Liability for accrued benefits allocated to members' accounts		336,578.43	385,937.36

Notes to the Financial Statements

For the year ended 30 June 2020

Note 1: Summary of Significant Accounting Policies

The trustees have prepared the financial statements on the basis that the Superannuation Fund is a non-reporting entity because there are no users dependent on general purpose financial statements. The financial statements are therefore special purpose financial statements that have been prepared in order to meet the requirements of the Superannuation Industry (Supervision) Act 1993 and associated Regulations, the trust deed of the Fund and the needs of members.

The financial statements have been prepared on a cash basis and are based on historical costs, except for investments which have been measured at market value.

The following significant accounting policies, which are consistent with the policies applied in the previous period unless otherwise stated, have been adopted in the preparation of the financial statements.

The financial statements were authorised for issue by the Director(s).

a. Measurement of Investments

The Fund initially recognises:

- (i) an investment when it controls the future economic benefits expected to flow from the asset. For financial assets, the trade date is considered to be the date on which control of the future economic benefits attributable to the asset passes to the Fund; and
- (ii) a financial liability on the date it becomes a party to the contractual provisions of the instrument.

Investments of the Fund have been measured at market value, which refers to the amount that a willing buyer could reasonably be expected to pay to acquire an asset from a willing seller if the following assumptions were made:

- that the buyer and the seller deal with each other at arm's length in relation to the sale;
- that the sale occurred after proper marketing of the asset; and
- that the buyer and the seller acted knowledgeably and prudentially in relation to the sale.

Market value has been determined as follows:

- shares and other securities listed on the Australian Securities Exchange by reference to the relevant market quotations at the end of the reporting period;
- (ii) units in managed funds by reference to the unit redemption price at the end of the reporting period;
- (iii) fixed-interest securities by reference to the redemption price at the end of the reporting period;
- (iv) unlisted investments are stated at trustees' assessment based on estimated market value at balance date or where necessary, an external valuer's opinion; and
- (v) investment properties at the trustees' assessment of the market value or where necessary a qualified independent valuer's opinion at the end of reporting period.

Financial liabilities, such as trade creditors and other payables, are measured at the gross value of the outstanding balance at the end of the reporting period. The trustees have determined that the gross values of the Fund's financial liabilities is equivalent to their market values. Any remeasurement changes in the gross values of non-current financial liabilities (including liabilities for members' accrued benefits) are recognised in the operating statement in the periods in which they occur.

b. Cash and Cash Equivalents

Cash and cash equivalents include cash on hand and at call, deposits with banks and short-term, highly liquid investments that are readily convertible to cash and subject to an insignificant risk of change in value.

c. Revenue

Revenue is recognised to the extent that it is probable that the economic benefits will flow to the Fund and the revenue can be reliably measured. Revenue is recognised at the fair value of the consideration received or receivable.

Notes to the Financial Statements

For the year ended 30 June 2020

Interest revenue

Interest revenue is recognised in respect of fixed-interest securities, and cash and cash equivalent balances. Interest revenue is recognised upon receipt.

Dividend revenue

Dividend revenue is recognised when the dividend has been paid or, in the case of dividend reinvestment schemes, when the dividend is credited to the benefit of the fund.

Rental revenue

Rental revenue arising from operating leases on investment properties is recognised upon receipt.

Distribution revenue

Distributions from unit trusts and managed funds are recognised as at the date the unit value is quoted ex-distribution and if not received at the end of the reporting period, are reflected in the statement of financial position as a receivable at market value.

Remeasurement changes in market values

Remeasurement changes in the market values of assets are recognised as income and determined as the difference between the market value at year-end or consideration received (if sold during the year) and the market value as at the prior year-end or cost (if acquired during the period).

Contributions

Contributions and transfers in are recognised when the control and the benefits from the revenue have been attained and are recorded by the Fund, gross of any taxes, in the period to which they relate.

d. Liability for Accrued Benefits

The liability for accrued benefits represents the Fund's present obligation to pay benefits to members and beneficiaries, and has been calculated as the difference between the carrying amount of the assets and the carrying amount of the other payables and income tax liabilities as at the end of the reporting period.

e. Critical Accounting Estimates and Judgements

The preparation of financial statements requires the trustees to make judgements, estimates and assumptions that affect the application of accounting policies and the reported amounts of assets and liabilities, income and expenses. Actual results may differ from these estimates.

Estimates and underlying assumptions are reviewed on an ongoing basis. Revisions to accounting estimates are recognised in the period in which the estimate is revised and in any future period affected.

Note 2: Plant and Ed	quipment (at	t written down value)
----------------------	--------------	----------------------	---

Note 2. Flant and Equipment (at written down value)	2020 \$	2019 \$
Air Conditioning - 71 Lakemba	5,775.79	6,664.12
	5,775.79	6,664.12
Note 3: Real Estate Properties (Australian - Residential)	2020 \$	2019 \$
71 Lakemba Way, Waikiki WA, Australia	312,500.00	312,500.00

Notes to the Financial Statements

	312,500.00	312,500.00
Note 4: Shares in Listed Companies (Australian)		
,	2020 \$	2019 \$
Cipherpoint Limited	3.13	0.00
Covata Limited	0.00	37.50
Fairstar Resources Limited	0.00	24.80
Flexigroup Limited	0.00	1,670.75
G8 Education Limited	0.00	10,605.00
Kairos Minerals Limited	1,343.75	468.75
Kogi Iron Limited	0.00	2,699.60
Kingsrose Mining Limited	0.00	760.00
Lithium Australia NI	460.00	590.00
Lithium Australia NI	0.00	1.67
Pilbara Minerals Limited	0.00	7,085.00
Retail Food Group Limited	0.00	390.00
Resolute Mining Limited	0.00	2,002.50
South32 Limited	0.00	15,900.00
Telstra Corporation Limited.	3,756.00	10,395.00
	5,562.88	52,630.57
Note 5: Banks and Term Deposits		
	2020	2019
Banks	\$	\$
BWABusinessTelenet817	0.00	(5.10)
BWACompleteAcc598	15,787.08	14,609.09
	15,787.08	14,603.99
Note 6: Liability for Accrued Benefits	2020	2019
	2020 \$	2019 \$
Liability for accrued benefits at beginning of year	385,937.36	0.00
Benefits accrued as a result of operations	(48,486.70)	0.00

Notes to the Financial Statements

For the year ended 30 June 2020

(872.23) 385,937.3	Current year member movements
336,578.43 385,937.3	Liability for accrued benefits at end of year
336,578.43	Liability for accrued benefits at end of year

Note 7: Vested Benefits

Vested benefits are benefits that are not conditional upon continued membership of the fund (or any factor other than resignation from the plan) and include benefits which members were entitled to receive had they terminated their fund membership as at the end of the reporting period.

	2020 \$_	2019 \$_
Vested Benefits	336,578.43	385,937.36

Note 8: Guaranteed Benefits

No guarantees have been made in respect of any part of the liability for accrued benefits.

NI-1-	Λ.	D :.	.:.		4-
Note	9:	יוט	via	en	as

	2020 \$	2019 \$
Flexigroup Limited	39.46	0.00
G8 Education Limited	166.25	0.00
South32 Limited	372.61	0.00
Telstra Corporation Limited.	312.00	0.00
	890.32	0.00
Note 10: Rental Income	2020 \$	2019 \$
71 Lakemba Way, Waikiki WA, Australia	18,750.00	0.00
	18,750.00	0.00

Note 11: Changes in Market Values

Unrealised Movements in Market Value

	2020 \$	2019 \$
Shares in Listed Companies (Australian) Cipherpoint Limited	(34.37)	0.00
Kairos Minerals Limited	875.00	0.00
Lithium Australia NI	(130.00)	0.00

Notes to the Financial Statements

For the year ended 30 June 2020

Telstra Corporation Limited.	(864.00)	0.00
	(153.37)	0.00
otal Unrealised Movement	(153.37)	0.00
Realised Movements in Market Value	2020 \$	2019 \$
Shares in Listed Companies (Australian) Fairstar Resources Limited	(24.80)	0.00
Flexigroup Limited	(742.32)	0.00
G8 Education Limited	(7,712.45)	0.00
Kingsrose Mining Limited	22.25	0.00
Kogi Iron Limited	(1,116.55)	0.00
Lithium Australia NI	(1.67)	0.00
Pilbara Minerals Limited	(3,962.45)	0.00
Resolute Mining Limited	933.80	0.00
Retail Food Group Limited	(197.95)	0.00
South32 Limited	(6,754.95)	0.00
Telstra Corporation Limited.	(224.95)	0.00
	(19,782.04)	0.00
otal Realised Movement	(19,782.04)	0.00
Changes in Market Values	(19,935.41)	0.00
Note 12: Income Tax Expense	2020	2019
The components of tax expense comprise	\$	\$
Current Tax	(381.54)	0.00
Prior Year Over/Under Provision for Income Tax	872.23	0.00
Income Tax Expense	490.69	0.00

(7,330.24)

0.00

Prima facie tax payable on benefits accrued before income tax at 15%

Notes to the Financial Statements

Less: Tax effect of:		
Exempt Pension Income	3,003.30	0.00
Realised Accounting Capital Gains	(2,967.31)	0.00
Add: Tax effect of:		
Decrease in MV of Investments	23.01	0.00
SMSF Non-Deductible Expenses	2,087.10	0.00
Pension Payments	5,199.00	0.00
Franking Credits	57.23	0.00
Rounding	(0.11)	0.00
Less credits:		
Franking Credits	381.54	0.00
Current Tax or Refund	(381.54)	0.00

Members Statement

Leslie Nelson

2 Huntress Path

Shoalwater, Western Australia, 6169, Australia

30/06/2019

11/11/1996

Your Details

Date of Birth: Provided
Age: 65
Tax File Number: Provided

Service Period Start Date:

Date Left Fund:

Date Joined Fund:

Member Code: NELLES00004P
Account Start Date 30/06/2019
Account Phase: Retirement Phase
Account Description: Account Based Pension

Nominated Beneficiaries

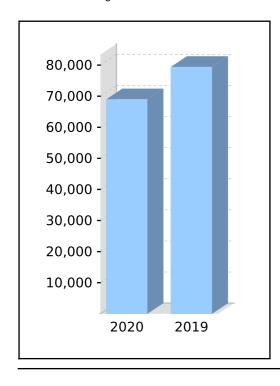
N/A

Vested Benefits

69,000.03

Total Death Benefit 69,000.03

Your Balance 69,000.03 **Total Benefits Preservation Components** (74,060.20)Preserved Unrestricted Non Preserved (2,920.68)Restricted Non Preserved 145,980.91 Tax Components Tax Free (22.94%) (20,606.16)Taxable 89,606.19 Investment Earnings Rate -4.02%



Your Detailed Account Summary		
Opening balance at 01/07/2019	This Year 79,420.71	Last Year
Increases to Member account during the period		
Employer Contributions		
Personal Contributions (Concessional)		
Personal Contributions (Non Concessional)		
Government Co-Contributions Other Contributions		
Proceeds of Insurance Policies		
Transfers In		
Net Earnings	(2,747.37)	
Internal Transfer In		79,420.71
Decreases to Member account during the period		
Pensions Paid	7,500.00	
Contributions Tax		
Income Tax	173.31	
No TFN Excess Contributions Tax		
Excess Contributions Tax		
Refund Excess Contributions		
Division 293 Tax		
Insurance Policy Premiums Paid		
Management Fees		
Member Expenses		
Benefits Paid/Transfers Out		
Superannuation Surcharge Tax		
Internal Transfer Out		
Closing balance at 30/06/2020	69,000.03	79,420.71

Members Statement

Trustee's Disclaimer

This statement has been prepared by the Trustee for the member whose name appears at the top of this statement. Every effort has been made by the Trustee to ensure the accuracy and completeness of this Statement. The Trustee does not accept any liability for any error, omission or misprint. All amounts shown in relation to benefits do not take into account any amounts which may be withheld to satisfy the requirements imposed by the Income Tax Assessment Act 1936.

Signed by all the trustees of the fund		
Leslie Nelson Director		

Members Statement

Leslie Nelson

2 Huntress Path

Shoalwater, Western Australia, 6169, Australia

Your Details

Provided

N/A

Nominated Beneficiaries

Vested Benefits

Total Death Benefit

Date of Birth:

214,384.96 214,384.96

Age:

65

Tax File Number:

Provided

Date Joined Fund:

30/06/2019

Service Period Start Date:

11/11/1996

Date Left Fund:

Member Code:

NELLES00006P

Account Start Date

30/06/2019

Account Phase:

Retirement Phase

Account Description:

Account Based Pension 2

Your Balance

Total Benefits 214,384.96

Preservation Components

Preserved

Unrestricted Non Preserved 214,384.96

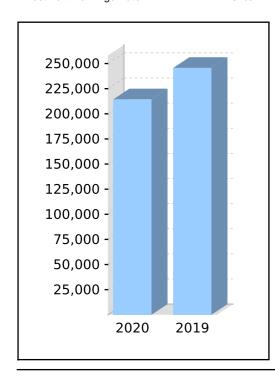
Restricted Non Preserved

Tax Components

Tax Free (92.54%) 198,398.00

Taxable 15,986.96

Investment Earnings Rate -4.02%



Your Detailed Account Summary		
Opening balance at 01/07/2019	This Year 245,674.64	Last Year
Increases to Member account during the period		
Employer Contributions		
Personal Contributions (Concessional)		
Personal Contributions (Non Concessional)		
Government Co-Contributions Other Contributions		
Proceeds of Insurance Policies		
Transfers In		
Net Earnings	(8,832.50)	
Internal Transfer In		245,674.64
Decreases to Member account during the period		
Pensions Paid	21,900.00	
Contributions Tax		
Income Tax	557.18	
No TFN Excess Contributions Tax		
Excess Contributions Tax		
Refund Excess Contributions		
Division 293 Tax		
Insurance Policy Premiums Paid		
Management Fees		
Member Expenses		
Benefits Paid/Transfers Out		
Superannuation Surcharge Tax		
Internal Transfer Out		
Closing balance at 30/06/2020	214,384.96	245,674.64

Members Statement

Trustee's Disclaimer

This statement has been prepared by the Trustee for the member whose name appears at the top of this statement. Every effort has been made by the Trustee to ensure the accuracy and completeness of this Statement. The Trustee does not accept any liability for any error, omission or misprint. All amounts shown in relation to benefits do not take into account any amounts which may be withheld to satisfy the requirements imposed by the Income Tax Assessment Act 1936.

Signed by all the trustees of the fund		
Leslie Nelson Director		

Members Statement

Leslie Nelson

2 Huntress Path

Shoalwater, Western Australia, 6169, Australia

Your Details

Date of Birth:

Age:

Provided 65

Tax File Number: Provided

Date Joined Fund: 30/06/2019

Service Period Start Date: 11/11/1996

Date Left Fund:

Member Code:NELLES00008PAccount Start Date30/06/2019Account Phase:Retirement Phase

Account Description: Account Based Pension 3

Nominated Beneficiaries

N/A

Vested Benefits

Total Death Benefit

35,928.53

35,928.53

Your Balance

Total Benefits 35,928.53

Preservation Components

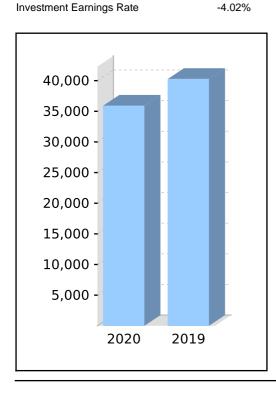
Preserved

Unrestricted Non Preserved 35,928.53

Restricted Non Preserved

Tax Components

Tax Free (47.46%) 17,051.94
Taxable 18,876.59



Your Detailed Account Summary		
Opening balance at 01/07/2019	This Year 40,286.30	Last Year
Opening balance at 01/07/2015	40,200.00	
Increases to Member account during the period		
Employer Contributions		
Personal Contributions (Concessional)		
Personal Contributions (Non Concessional)		
Government Co-Contributions		
Other Contributions		
Proceeds of Insurance Policies		
Transfers In		
Net Earnings	(1,502.96)	
Internal Transfer In		40,286.30
Decreases to Member account during the period		
Pensions Paid	2,760.00	
Contributions Tax		
Income Tax	94.81	
No TFN Excess Contributions Tax		
Excess Contributions Tax		
Refund Excess Contributions		
Division 293 Tax		
Insurance Policy Premiums Paid		
Management Fees		
Member Expenses		
Benefits Paid/Transfers Out		
Superannuation Surcharge Tax		
Internal Transfer Out		
Closing balance at 30/06/2020	35,928.53	40,286.30

Members Statement

Trustee's Disclaimer

This statement has been prepared by the Trustee for the member whose name appears at the top of this statement. Every effort has been made by the Trustee to ensure the accuracy and completeness of this Statement. The Trustee does not accept any liability for any error, omission or misprint. All amounts shown in relation to benefits do not take into account any amounts which may be withheld to satisfy the requirements imposed by the Income Tax Assessment Act 1936.

Signed by all the trustees of the fund		
Leslie Nelson Director		

Members Statement

Leslie Nelson

2 Huntress Path

Shoalwater, Western Australia, 6169, Australia

Your Details

Date of Birth:

Age:

Provided 65

Tax File Number: Provided

Date Joined Fund: 30/06/2019

Service Period Start Date: 01/07/2018

Date Left Fund:

Member Code: NELLES00009A
Account Start Date 30/06/2019

Account Phase: Accumulation Phase

Account Description: Accumulation

Nominated Beneficiaries

N/A

Vested Benefits

Total Death Benefit

Your Balance

Total Benefits

Preservation Components

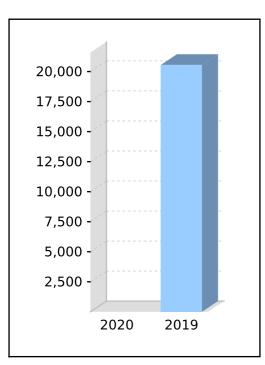
Preserved

Unrestricted Non Preserved Restricted Non Preserved

Tax Components

Tax Free Taxable

Investment Earnings Rate 0%



Your Detailed Account Summary		
	This Year	Last Year
Opening balance at 01/07/2019	20,555.71	20,555.71
Increases to Member account during the period		
Employer Contributions		
Personal Contributions (Concessional)		
Personal Contributions (Non Concessional)		
Government Co-Contributions Other Contributions		
Proceeds of Insurance Policies		
Transfers In		
Net Earnings		
Internal Transfer In		
Decreases to Member account during the period		
Pensions Paid		
Contributions Tax		
Income Tax		
No TFN Excess Contributions Tax		
Excess Contributions Tax		
Refund Excess Contributions		
Division 293 Tax		
Insurance Policy Premiums Paid		
Management Fees		
Member Expenses		
Benefits Paid/Transfers Out		
Superannuation Surcharge Tax		
Internal Transfer Out	20,555.71	
Closing balance at 30/06/2020	0.00	20,555.71

Members Statement

Trustee's Disclaimer

This statement has been prepared by the Trustee for the member whose name appears at the top of this statement. Every effort has been made by the Trustee to ensure the accuracy and completeness of this Statement. The Trustee does not accept any liability for any error, omission or misprint. All amounts shown in relation to benefits do not take into account any amounts which may be withheld to satisfy the requirements imposed by the Income Tax Assessment Act 1936.

Signed by all the trustees of the fund		
Leslie Nelson Director		

Members Statement

Leslie Nelson

2 Huntress Path

Shoalwater, Western Australia, 6169, Australia

Your Details

Date of Birth: Provided Age: 65 Tax File Number: Provided Date Joined Fund: 30/06/2019 Service Period Start Date: 01/07/2018

Date Left Fund:

Member Code: NELLES00010P Account Start Date 01/07/2019 Account Phase: Retirement Phase Account Description: Account Based Pension 4 Nominated Beneficiaries

N/A

Vested Benefits Total Death Benefit 17,264.91 17,264.91

Your Balance

Total Benefits 17,264.91

Preservation Components

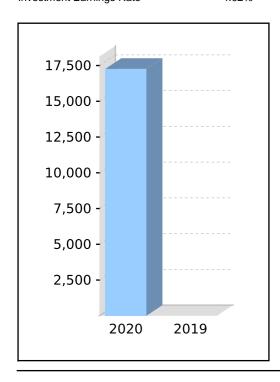
Preserved

Unrestricted Non Preserved 17,264.91

Restricted Non Preserved

Tax Components Tax Free (0.00%)

Taxable 17,264.91 Investment Earnings Rate -4.02%



Your Detailed Account Summary		
	This Year	Last Year
Opening balance at 01/07/2019		
Increases to Member account during the period		
Employer Contributions		
Personal Contributions (Concessional)		
Personal Contributions (Non Concessional)		
Government Co-Contributions Other Contributions		
Proceeds of Insurance Policies		
Transfers In		
Net Earnings	(743.87)	
Internal Transfer In	20,555.71	
	20,000	
Decreases to Member account during the period		
Pensions Paid	2,500.00	
Contributions Tax		
Income Tax	46.93	
No TFN Excess Contributions Tax		
Excess Contributions Tax		
Refund Excess Contributions		
Division 293 Tax		
Insurance Policy Premiums Paid		
Management Fees		
Member Expenses		
Benefits Paid/Transfers Out		
Superannuation Surcharge Tax		
Internal Transfer Out		
Closing balance at 30/06/2020	17,264.91	0.00

Members Statement

Trustee's Disclaimer

This statement has been prepared by the Trustee for the member whose name appears at the top of this statement. Every effort has been made by the Trustee to ensure the accuracy and completeness of this Statement. The Trustee does not accept any liability for any error, omission or misprint. All amounts shown in relation to benefits do not take into account any amounts which may be withheld to satisfy the requirements imposed by the Income Tax Assessment Act 1936.

Signed by all the trustees of the fund		
Leslie Nelson Director		

The Nelson Family Pension Fund Investment Summary Report

Investmen	ıt	Units	Market Price	Market Value	Average Cost	Accounting Cost	Unrealised Gain/(Loss)	Gain/ (Loss)%	Portfolio Weight%
Cash/Bank	k Accounts								
	BWACompleteAcc598		15,787.080000	15,787.08	15,787.08	15,787.08			4.65 %
				15,787.08		15,787.08		0.00 %	4.65 %
Plant and	Equipment (at written down	value)							
	Air Conditioning - 71 Lakemba		5,775.790000	5,775.79	5,775.79	5,775.79			1.70 %
				5,775.79		5,775.79		0.00 %	1.70 %
Real Estat	e Properties (Australian - F	Residential)							
P-NEL0101	71 Lakemba Way, Waikiki WA, Australia	1.00	312,500.000000	312,500.00	312,500.00	312,500.00	0.00	0.00 %	92.01 %
				312,500.00		312,500.00	0.00	0.00 %	92.01 %
Shares in	Listed Companies (Australi	an)							
CPT.AX	Cipherpoint Limited	125.00	0.025000	3.13	0.30	37.50	(34.37)	(91.65) %	0.00 %
KAI.AX	Kairos Minerals Limited	31,250.00	0.043000	1,343.75	0.02	468.75	875.00	186.67 %	0.40 %
LIT.AX	Lithium Australia NI	10,000.00	0.046000	460.00	0.06	590.00	(130.00)	(22.03) %	0.14 %
TLS.AX	Telstra Corporation Limited.	1,200.00	3.130000	3,756.00	3.85	4,620.00	(864.00)	(18.70) %	1.11 %
				5,562.88		5,716.25	(153.37)	(2.68) %	1.64 %
				339,625.75		339,779.12	(153.37)	(0.05) %	100.00 %

The Nelson Family Pension Fund **Investment Performance**

As at 30 June 2020

Investme	nt	Opening Value	Purchases / Additions	Sales / Reductions	Closing Value	Realised Market Gain	Unrealised Market Gain	Net Income	Income and Market Gain	Return %
Bank Acco	punts									
	BWABusinessTelenet817	(5.10)	0.00	0.00	0.00	0.00	0.00	0.00	0.00	0.00 %
	BWACompleteAcc598	14,609.09	0.00	0.00	15,787.08	0.00	0.00	0.80	0.80	0.01 %
		14,603.99	0.00	0.00	15,787.08	0.00	0.00	0.80	0.80	0.01 %
Plant and	Equipment (at written down	value)								
	Air Conditioning - 71 Lakemba	6,664.12	0.00	888.33	5,775.79	0.00	0.00	(888.33)	(888.33)	(15.38) %
		6,664.12	0.00	888.33	5,775.79	0.00	0.00	(888.33)	(888.33)	(15.38) %
Real Estat	e Properties (Australian - R	esidential)								
P-NEL0101	71 Lakemba Way, Waikiki WA, Australia	312,500.00	0.00	0.00	312,500.00	0.00	0.00	14,011.87	14,011.87	4.48 %
		312,500.00	0.00	0.00	312,500.00	0.00	0.00	14,011.87	14,011.87	4.48 %
Shares in I	Listed Companies (Australia	an)								
CPT.AX	Cipherpoint Limited	0.00	37.50	0.00	3.13	0.00	(34.37)	0.00	(34.37)	(91.65) %
CVT.AX	Covata Limited	37.50	0.00	37.50	0.00	0.00	0.00	0.00	0.00	0.00 %
FAS.AX	Fairstar Resources Limited	24.80	0.00	24.80	0.00	(24.80)	0.00	0.00	(24.80)	0.00 %
FXL.AX	Flexigroup Limited	1,670.75	0.00	1,670.75	0.00	(742.32)	0.00	56.37	(685.95)	0.00 %
GEM.AX	G8 Education Limited	10,605.00	0.00	10,605.00	0.00	(7,712.45)	0.00	237.50	(7,474.95)	0.00 %
KAI.AX	Kairos Minerals Limited	468.75	0.00	0.00	1,343.75	0.00	875.00	0.00	875.00	186.67 %
KRM.AX	Kingsrose Mining Limited	760.00	0.00	760.00	0.00	22.25	0.00	0.00	22.25	0.00 %
KFE.AX	Kogi Iron Limited	2,699.60	0.00	2,699.60	0.00	(1,116.55)	0.00	0.00	(1,116.55)	0.00 %
LIT.AX	Lithium Australia NI	590.00	0.00	0.00	460.00	0.00	(130.00)	0.00	(130.00)	(22.03) %
LITR.AX	Lithium Australia NI	1.67	0.00	1.67	0.00	(1.67)	0.00	0.00	(1.67)	0.00 %
PLS.AX	Pilbara Minerals Limited	7,085.00	0.00	7,085.00	0.00	(3,962.45)	0.00	0.00	(3,962.45)	0.00 %
RSG.AX	Resolute Mining Limited	2,002.50	0.00	2,002.50	0.00	933.80	0.00	0.00	933.80	0.00 %
RFG.AX	Retail Food Group Limited	390.00	0.00	390.00	0.00	(197.95)	0.00	0.00	(197.95)	0.00 %
S32.AX	South32 Limited	15,900.00	0.00	15,900.00	0.00	(6,754.95)	0.00	532.30	(6,222.65)	0.00 %
TLS.AX	Telstra Corporation Limited.	10,395.00	0.00	5,775.00	3,756.00	(224.95)	(864.00)	445.69	(643.26)	(13.92) %

30/09/2021 11:55:24

Investment Performance

Investment	Opening Value	Purchases / Additions	Sales / Reductions	Closing Value	Realised Market Gain	Unrealised Market Gain	Net Income	Income and Market Gain	Return %
	52,630.57	37.50	46,951.82	5,562.88	(19,782.04)	(153.37)	1,271.86	(18,663.55)	(326.50) %
	386,398.68	37.50	47,840.15	339,625.75	(19,782.04)	(153.37)	14,396.20	(5,539.21)	(1.64) %

The Nelson Family Pension Fund Investment Movement Report

As at 30 June 2020

	Opening Balance		Addition	s		Disposals		C	losing Balance	
	Units	Cost	Units	Cost	Units	Cost	Accounting Profit/(Loss)	Units	Cost	Market Value
Bank Accounts	S									
BWABusines	ssTelenet817									
		(5.10)		5.10					0.00	0.00
BWAComple	eteAcc598									
		14,609.09		51,924.97		(50,746.98)			15,787.08	15,787.0
	_	14,603.99		51,930.07		(50,746.98)			15,787.08	15,787.08
Plant and Equip	pment (at written	down value)								
Air Condition	ning - Air Condition	ing - 71 Lakemba								
		6,664.12				(888.33)			5,775.79	5,775.79
	_	6,664.12				(888.33)			5,775.79	5,775.79
Real Estate Pro	operties (Australi	an - Residential)								
D NEL 0404										
P-NELU101	- 71 Lakemba Way	, Waikiki WA, Austra	ia							
P-INELU101	- 71 Lakemba Way 1.00	y, Waikiki WA, Austra 312,500.00	ia					1.00	312,500.00	312,500.00
P-NELU1U1	-		ia					1.00	312,500.00 312,500.00	312,500.00 312,500.0 0
	-	312,500.00 312,500.00	ia					1.00		
Shares in Liste	1.00	312,500.00 312,500.00	lia					1.00		
Shares in Liste	1.00 ed Companies (Au	312,500.00 312,500.00	125.00	37.50				1.00		
Shares in Liste CPT.AX - Ci	1.00 ed Companies (Au	312,500.00 312,500.00		37.50					312,500.00	312,500.00
Shares in Liste CPT.AX - Ci	1.00 ed Companies (Au ipherpoint Limited	312,500.00 312,500.00		37.50	(2,500.00)	(37.50)			312,500.00	312,500.00
Shares in Lister CPT.AX - Cil CVT.AX - Co	1.00 ed Companies (Au ipherpoint Limited ovata Limited	312,500.00 312,500.00 stralian)		37.50	(2,500.00)	(37.50)			312,500.00 37.50	312,500.00
Shares in Lister CPT.AX - Cil CVT.AX - Co	1.00 ed Companies (Au ipherpoint Limited ovata Limited 2,500.00	312,500.00 312,500.00 stralian)		37.50	(2,500.00)	(37.50)	(24.80)		312,500.00 37.50	312,500.00
Shares in Lister CPT.AX - Cip CVT.AX - Co FAS.AX - Fa	1.00 ed Companies (Au ipherpoint Limited ovata Limited 2,500.00 airstar Resources L	312,500.00 312,500.00 stralian) 37.50 .imited		37.50			(24.80)		312,500.00 37.50 0.00	312,500.00

30/09/2021 11:55:24

The Nelson Family Pension Fund Investment Movement Report

vestment	Opening Ba	lance	Additions			Disposals		C	losing Balance	
_	Units	Cost	Units	Cost	Units	Cost	Accounting Profit/(Loss)	Units	Cost	Market Value
GEM.AX - G	88 Education Limite	ed								
	3,500.00	10,605.00			(3,500.00)	(10,605.00)	(7,712.45)		0.00	
KAI.AX - Ka	iros Minerals Limite	ed								
	31,250.00	468.75						31,250.00	468.75	1,343.75
KRM.AX - K	ingsrose Mining Li	mited								
	20,000.00	760.00			(20,000.00)	(760.00)	22.25		0.00	
KFE.AX - Ko	ogi Iron Limited									
	39,700.00	2,699.60			(39,700.00)	(2,699.60)	(1,116.55)		0.00	
LIT.AX - Lith	nium Australia NI									
	10,000.00	590.00						10,000.00	590.00	460.00
LITR.AX - Li	ithium Australia NI									
	1,666.00	1.67			(1,666.00)	(1.67)	(1.67)		0.00	
PLS.AX - Pi	lbara Minerals Limi	ited								
	13,000.00	7,085.00			(13,000.00)	(7,085.00)	(3,962.45)		0.00	
RSG.AX - R	esolute Mining Lim	nited								
	1,500.00	2,002.50			(1,500.00)	(2,002.50)	933.80		0.00	
RFG.AX - R	etail Food Group L	imited								
	3,000.00	390.00			(3,000.00)	(390.00)	(197.95)		0.00	
S32.AX - Sc	outh32 Limited									
	5,000.00	15,900.00			(5,000.00)	(15,900.00)	(6,754.95)		0.00	
TLS.AX - Te	elstra Corporation L	imited.								
	2,700.00	10,395.00			(1,500.00)	(5,775.00)	(224.95)	1,200.00	4,620.00	3,756.00
	-	52,630.57		37.50		(46,951.82)	(19,782.04)		5,716.25	5,562.88
	_	386,398.68		51,967.57		(98,587.13)	(19,782.04)		339,779.12	339,625.75

Detailed Schedule of Fund Assets

As at 30 June 2020

Transaction Date	Description	Units	Amoun \$
Plant and Equip	oment (at written down value) (76500)		
Air Conditioning	g - 71 Lakemba (Air Conditioning)		
30/06/2019	Opening Balances 2019		6,664.1
30/06/2020	Depreciation for the period {2020}		(888.33
		0.00	5,775.7
	perties (Australian - Residential) (77200)		
	ay, Waikiki WA, Australia (P-NEL0101)		
30/06/2019	Opening Balances 2019	1.00	312,500.0
		1.00	312,500.0
Shares in Listed	d Companies (Australian) (77600)		
Cipherpoint Lin	nited (CPT.AX)		
24/12/2019	CVT.AX to CPT.AX	125.00	37.50
30/06/2020	Revaluation - 30/06/2020 @ \$0.025000 (System Price) - 125.000000 Units on hand		(34.37
		125.00	3.13
Covata Limited	(CVT.AX)		
30/06/2019	Opening Balances 2019	2,500.00	37.50
13/08/2019	1 for 20 share consolidation of CVT.AX	(2,375.00)	0.00
24/12/2019	CVT.AX to CPT.AX	(125.00)	0.0
24/12/2019	CVT.AX to CPT.AX	0.00	(37.50
Fairstar Resou	rces Limited (FAS.AX)	0.00	0.00
30/06/2019	Opening Balances 2019	6,200.00	24.80
30/06/2020	CGT Disposal	(6,200.00)	(24.80
00/00/2020	COT Biopoda	0.00	0.00
Flexigroup Limi	ited (FXL.AX)		
30/06/2019	Opening Balances 2019	1,025.00	1,670.7
19/05/2020	Commonwealth Sec Commsec	(1,025.00)	(1,670.75
		0.00	0.00
G8 Education L	.imited (GEM.AX)		
30/06/2019	Opening Balances 2019	3,500.00	10,605.00
19/05/2020	Commonwealth Sec Commsec	(3,500.00)	(10,605.00
		0.00	0.00
Kairos Minerals	s Limited (KAI.AX)		
30/06/2019	Opening Balances 2019	31,250.00	468.7
30/06/2020	Revaluation - 30/06/2020 @ \$0.043000 (System Price) - 31,250.000000 Units on hand		875.00
		31,250.00	1,343.7
Kogi Iron Limite			
30/06/2019	Opening Balances 2019	39,700.00	2,699.60
19/05/2020	Commonwealth Sec Commsec	(39,700.00)	(2,699.60
Kingsrose Mini	ng Limited (KRM.AX)	0.00	0.0
30/06/2019	Opening Balances 2019	20,000.00	760.00
19/05/2020	Commonwealth Sec Commsec	(20,000.00)	(760.00
,,		(=0,000.00)	(100.00

30/09/2021 11:55:25

Detailed Schedule of Fund Assets

Transaction Date	Description	Units	Amount \$
Lithium Austral	ia NI (LIT.AX)		
30/06/2019	Opening Balances 2019	10,000.00	590.00
30/06/2020	Revaluation - 30/06/2020 @ \$0.046000 (System Price) - 10,000.000000 Units on hand		(130.00)
		10,000.00	460.00
Lithium Austral	ia NI (LITR.AX)		
30/06/2019	Opening Balances 2019	1,666.00	1.67
30/06/2020	CGT Disposal of Rights LITR	(1,666.00)	(1.67)
		0.00	0.00
Pilbara Mineral	s Limited (PLS.AX)		
30/06/2019	Opening Balances 2019	13,000.00	7,085.00
19/05/2020	Commonwealth Sec Commsec	(13,000.00)	(7,085.00)
		0.00	0.00
Retail Food Gre	pup Limited (RFG.AX)		
30/06/2019	Opening Balances 2019	3,000.00	390.00
19/05/2020	Commonwealth Sec Commsec	(3,000.00)	(390.00)
		0.00	0.00
Resolute Minin	g Limited (RSG.AX)		
30/06/2019	Opening Balances 2019	1,500.00	2,002.50
14/08/2019	Commonwealth Sec Commsec	(1,500.00)	(2,002.50)
		0.00	0.00
South32 Limite	d (S32.AX)		
30/06/2019	Opening Balances 2019	5,000.00	15,900.00
19/05/2020	Commonwealth Sec Commsec	(5,000.00)	(15,900.00)
		0.00	0.00
Telstra Corpora	ation Limited. (TLS.AX)		
30/06/2019	Opening Balances 2019	2,700.00	10,395.00
19/12/2019	Commonwealth Sec Commsec	(1,500.00)	(5,775.00)
30/06/2020	Revaluation - 30/06/2020 @ \$3.130000 (System Price) - 1,200.000000 Units on hand		(864.00)
		1,200.00	3,756.00