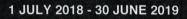
Financial Year Summary

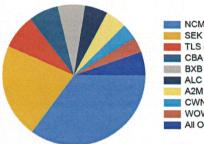


Portfolio Valuation	Account Number	Account Name	Value as at 30 June 2019
Shares	2823314	Q 7 J 1998 WEALTH PTY LTD <q &="" j<br="">1998 SUPER FUND A/C></q>	\$291,990.14
CDIA	10713370	Q 7 J 1998 WEALTH PTY LTD <q &="" j<br="">1998 SUPER FUND A/C></q>	\$152,302.47
TOTAL PORTFOLIO VAL	UE		\$444,292.61

Allocation as at 30 June 2019

Shares in your portfolio

Sectors in your portfolio

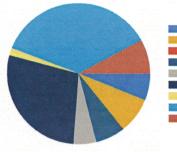


NCM (35.01%) SEK (21.74%) TLS (7.91%) EXB (6.75%) BXB (6.18%) ALC (5.14%) A2M (4.74%) CWN (3.62%) WOW (3.41%) All Others (5.49%)

Estimated Interest & Dividends	2018-2019 Financial Year
Est. Franked Dividends	\$5,150.12
Est. Unfranked Dividends	\$417.08
Est. Franking Credits	\$2,207.19
Est. Interest Received from Interest Rate Securities	\$0.00
Interest Received from Cash Account(s)	\$1,842.95
TOTAL INCOME	\$7,410.15

CommSec

Fees & Charges	2018-2019 Financial Yea
Total Brokerage (inc. GST)	\$19.9
Total Subscriptions (inc. GST)	\$0.0
Other Fees (inc. GST)	\$0.0
TOTAL FEES & CHARGES	\$19.9



Consumer Disc. (6.11%) Consumer Staples (8.16%) Energy (0.07%) Financials (6.75%) Health Care (5.14%) Industrials (27.92%) Information Tech. (1.70%) Materials (36.26%) Teleco. Services (7.91%)

Portfolio Valuation

30 JUNE 2019

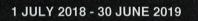
SHARES - 2823314 - HIN 75143711

Q 7 J 1998 WEALTH PTY LTD <Q & J 1998 SUPER FUND A/C>

Portfolio	Units	Unit Price	Portfolio Value	% of Portfolio
A2M - THE A2 MILK COMPANY FPO NZ (ORDINARY FULLY PAID)	1,000	\$13.8500	\$13,850.00	3.12%
ALC - ALCIDION GROUP LTD FPO (ORDINARY FULLY PAID)	120,000	\$0.1250	\$15,000.00	3.38%
AVQ - AXIOM MINING LIMITED CDI 1:1 (CHESS DEPOSITARY INTERESTS 1:1)	130,000	\$0.0280	\$3,640.00	0.82%
BXB - BRAMBLES LIMITED FPO (ORDINARY FULLY PAID)	1,400	\$12.8800	\$18,032.00	4.06%
CBA - COMMONWEALTH BANK. FPO (ORDINARY FULLY PAID)	238	\$82.7800	\$19,701.64	4.43%
CWN - CROWN RESORTS LTD FPO (ORDINARY FULLY PAID)	850	\$12.4500	\$10,582.50	2.38%
GPP - GREENPOWER ENRGY LTD FPO (ORDINARY FULLY PAID)	200,000	\$0.0010	\$200.00	0.05%
NCM - NEWCREST MINING FPO (ORDINARY FULLY PAID)	3,200	\$31.9500	\$102,240.00	23.01%
NOV - NOVATTI GROUP LTD FPO (ORDINARY FULLY PAID)	30,000	\$0.1650	\$4,950.00	1.11%
SEK - SEEK LIMITED FPO (ORDINARY FULLY PAID)	3,000	\$21.1600	\$63,480.00	14.29%
TLS - TELSTRA CORPORATION. FPO (ORDINARY FULLY PAID)	6,000	\$3.8500	\$23,100.00	5.20%
TNK - THINK CHILDCARE LTD FPO (ORDINARY FULLY PAID)	4,500	\$1.6100	\$7,245.00	1.63%
WOW - WOOLWORTHS GROUP LTD FPO (ORDINARY FULLY PAID)	300	\$33.2300	\$9,969.00	2.24%
		Sub Total	\$291,990.14	65.72%

Cash Accounts	Portfolio Value	% of Portfolio
CDIA - 06216110713370	\$152,302.47	34.28%
	TOTAL \$444,292.61	100.00%

Transaction Summary




SHARES - 2823314 - HIN 75143711

Q 7 J 1998 WEALTH PTY LTD <Q & J 1998 SUPER FUND A/C>

Total Buys and Sells	2018 - 2019 Financial Year
Total Buys (inc. Brokerage + GST)	\$9,507.45
Total Sells (inc. Brokerage + GST)	\$0.00

CBA - COM	MONWEALTH	BANK. FPO	(ORDINARY	FULLY PAID)				
Date	Туре	Quantity	Unit Price	Trade Value	Brokerage+GST	GST	CNote	Total Value
09-Oct-2018	Buy	138	\$68.7500	\$9,487.50	\$19.95	\$1.81	86499849	\$9,507.45
			•	Sub Total	\$19.95	\$1.81		\$9,507.45



FY19	Share	Trading Summary	- Q&J 1998 9	Superannuation	fund a/c 28	23314												
				Buy					Sell						Outcome			
																		Comment /
Line	Stock	Stock Name	Date	Quantity	Price Price	Value	Brokerage	Subtotal	Date	Quantity	Price	<u>Value</u>	rokerag	Proceed	l <mark>olding da</mark>	Gain/(Loss	Taxable	Rationale
1	CBA	Commonwealth ba	a 9/10/18	138	68.7500	9,487.50	19.95	9,507.45										
Total				138.00		9,487.50	19.95	9,507.45		0.00		0.00	0.00	0.00		0.00	0.00	

FY19 remaining share valu 3,850.00 15,000.00 18,032.00 19,701.64 0,582.50	ue	\$291,990.14 Cos <mark>t of purc</mark>	chase 248,482.45	Use FY18 remained cost of purchase plus FY19 total purchase of shares
3,850.00 (5,000.00 (3,640.00 (8,032.00 (9,701.64		Coş <mark>t of purc</mark>	chase 248,482.45	Use FY18 remained cost of purchase plus FY19 total purchase of shares
5,000.00 33,640.00 18,032.00 19,701.64		Cos <mark>t of pure</mark>	chase 248,482.45	Use FY18 remained cost of purchase plus FY19 total purchase of shares
5,000.00 33,640.00 18,032.00 19,701.64		Cos <mark>t of pure</mark>	chase 248,482.45	Use FY18 remained cost of purchase plus FY19 total purchase of shares
3,640.00 18,032.00 19,701.64		Cos <mark>t of pur</mark> c	rchase 248,482.45	Use FY18 remained cost of purchase plus FY19 total purchase of shares
8,032.00 9,701.64		Cos <mark>t of pur</mark>	chase 248,482.45	Use FY18 remained cost of purchase plus FY19 total purchase of shares
9,701.64				
0.582.50				
		sold s	shares -	
\$200.00				
2,240.00		Capita	al gain 0.00	
4,950.00				
<mark>3,480.00</mark>	FY18 Rei	mained cost of share ho	olding 238,975.0	0
3,100.00	:	share purchase during	g 2019 9,507.4	5 per CommSec transaction summary report
7,245.00	H	olding value at 30 June	e 2019 291,990.14	4 per CommSec profolio valuation report
<mark>9,969.00</mark>				
1,990.14	Chang in	NMV of shares on 30/J	Jun/19 \$43,507.69	
53, 23, 57, 59,	480.00 100.00 245.00 969.00	480.00 FY18 Rer 100.00 S 245.00 Ho 969.00	480.00 FY18 Remained cost of share h 100.00 share purchase during 245.00 Holding value at 30 June 969.00 Holding value at 30 June	480.00 FY18 Remained cost of share holding 238,975.0 100.00 share purchase during 2019 9,507.4 245.00 Holding value at 30 June 2019 291,990.1 969.00 Image: content of the state of the