## **WORK PAPER INDEX** Client: MARGARETS SUPER FUND

## PERIOD: 30<sup>th</sup> JUNE 2018

**C - CLIENT INFORMATION** 

**N - NOTES ON JOB** 

**F - FINANCIAL REPORT** 

**T - TAX RETURN** 

W - WORKING PAPER

**S - SOURCE DOCUMENTS** 

**P - PRIOR YEAR INFORMATION** 

## **C - CLIENT INFORMATION**

#### Detail Job

#### Discussion for Job : SELDM040 - Margaret SF

| Client                          | Time                | Status  | Note | Edit | File |
|---------------------------------|---------------------|---------|------|------|------|
| Mora Wealth Accountants Pty Ltd | 28/11/2018 07:38:21 | New Job | NA   |      |      |



## **Query List**

# ClientWealth Safe AccountingEnd ClientMargaret Super FundYear2018Query date12-Dec-18

| ltem | Account | Query   | Answer   |
|------|---------|---|--|
| 1    |         | Please refer to the attached spreadsheet for the transactions coded as pension payment and advise if any change. ( Opening balance of Pension payable will be offset \$1,190 with pension payment this year).   | No change  |
|      |         | Pension.  |  |
| 2    |         | \$32.50 dividend of BWX was not deposited into Super fund bank account but as per status of payment on registry website, the cheque was already presented. Please confirm whether we should record it to Sundry Debtor (together with other dividends not yet banked) or offset it to Pension payment | Offset it to pension payment   |
|      |         | Dividend  |  |
| 3    |         | The following amounts were not withdrawn/deposited via any bank account of super fund. Please advise to record correctly.   |  |
|      |         | + Audit fee: \$880, invoice date: 19/03/2018 (as per tax invoice)   | This is included in the accounting fee below                               |
|      |         | + Income tax refund: \$395.98 on 14/05/2018 (as per ITA)  | The chq was banked in the 2018/19 financial year. Leave it as a receivable |
|      |         | + Please also provide tax invoice of accounting fee need to be accrued for financial year.<br>Please note that there was \$2,475 withdrawn on 27/03/2018 for "accountantfees marg) but then deposited on the next date. So we offset these two transactions and no fee recorded now.                  | Attached, Accounting fee \$1,595.00<br>Audit fee \$880, total = \$2,475    |
|      |         | Accounting fee Audit fee wa amounts deposited on 28/03/2  | as recorded on 27/03/2018, so 2018 was offset pension.                     |
|      |         | •   | •  |

|         | Date                        | Narration  |               | Dr         |                        |                                   |
|---------|-----------------------------|--|---------------|------------|------------------------|-----------------------------------|
|         |                             |  |               |            |                        |                                   |
|         | ↑ 20/09/2017 nab            | otrade: 3707946 FUNDS TRANSFER 086420, 615493091 | 4visa marg    | 6,400.00   |                        |                                   |
|         | 16/10/2017 nab              | trade: 3837112 FUNDS TRANSFER 086420, 615493091  | 4mcard marg   | 3,000.00   |                        |                                   |
|         | 25/01/2018 nab              | trade: 4205102 FUNDS TRANSFER 086420, 615493091  |               | 155.00     | ASIC levy \$48 MWA fee | \$297 & Pension \$155 <b>\$38</b> |
| 642 6   | 14/02/2018 nab              | trade: 4274777 FUNDS TRANSFER 086420, 615493091  | drawings marg | 2,500.00   |                        |                                   |
| S13 - S | 15/03/2018 nab              | trade: 4381659 FUNDS TRANSFER 086420, 615493091  | 4visa marg    | 2,885.25   |                        |                                   |
|         | 15/05/2018 nab              | trade: 4646931 FUNDS TRANSFER 086420, 615493091  | drawings marg | 3,250.00   |                        |                                   |
|         | 18/06/2018 nab              | trade: 4757624 FUNDS TRANSFER 086420, 615493091  | visa marg     | 4,500.00   |                        |                                   |
|         |                             |  |               | 22,690.25  |                        |                                   |
|         | Les                         | s \$1,190 from previous year                     |               | (1,190.25) | As per query answer    | C2 #1                             |
|         | Add                         | BWX dividend offset                              |               | 32.50      | As per query answer    | C2 #2                             |
|         |                             |  |               | 21,532.50  |                        |                                   |
|         |                             |  |               |            |                        |                                   |
| NA      | B Trade NT1912 <sup>.</sup> | 732-005  |               |            |                        |                                   |
|         | Date                        | Narration  |               | Dr         | _                      |                                   |
|         | 11/08/2017 FU               | NDS TRANSFER 4mcard marg                         |               | 2,740.00   |                        |                                   |
|         | 02/10/2017 FU               | NDS TRANSFER 4maacclub marg                      |               | 500.00     |                        |                                   |
| S17-19  | 09/10/2017 FU               | NDS TRANSFER kristie marg                        |               | 500.00     |                        |                                   |
|         | 17/04/2018 FU               | NDS TRANSFER 7500.00 marg                        |               | 7,500.00   |                        |                                   |
|         | $\checkmark$                |  |               | 11,240.00  |                        |                                   |
|         | 28/03/2018 FU               | NDS TRANSFER wealthsafeacct marg                 |               | (2,475.00) | As per query answer    | C2 #3                             |
|         |                             |  |               | 8,765.00   |                        |                                   |
|         |                             |  |               |            | 1                      |                                   |
|         | то                          | TAL PENSION PAYMENT FOR 2018                     |               | 30,297.50  |                        |                                   |

Please note that we split pension payment as follow: Total amounts withdrawn from NAB Trade 303032260 was paid for account Based Pension 2 (Minimum Pension: \$14,780) Total amounts withdrawn from NAB Trade NT1912732-005 was paid for account Based Pension (Minimum Pension: \$7,780)

## C4

## Margarets Super Fund Yearly Projection Pension Calculation Report AS at 01 July 2017

| Member Name      | Member Code  | Pension Type          | Pension<br>Start/<br>Conversion<br>Date | Age (as at<br>01/07/2017) | Opening<br>Balance | Minimum<br>Amount | Maximum<br>Amount | Tax Free % | Min Tax<br>Free<br>Payments | Min<br>Taxable<br>Payments |
|------------------|--------------|-----------------------|---|---------------------------|--------------------|-------------------|-------------------|------------|-----------------------------|----------------------------|
| Selden, Margaret | SELMAR00003P | Account Based Pension | 24/02/2006                              | 66                        | 155,628.00         | 7,780.00          | N/A               | 0          | 0.00                        | 7,780.00                   |
| Selden, Margaret | SELMAR00004P | Account Based Pension | 24/02/2006                              | 66                        | 295,506.00         | 14,780.00         | N/A               | 99.67      | 14,731.00                   | 49.00                      |
| Selden, Margaret | SELMAR00006P | Account Based Pension | 1/07/2016                               | 66                        | 0.00               | 0.00              | N/A               | 5.96       | 0.00                        | 0.00                       |
| Selden, Margaret | SELMAR00007P | Account Based Pension | 8/06/2017                               | 66                        | 0.00               | 0.00              | N/A               | 100        | 0.00                        | 0.00                       |
| -                |              |                       |   | -                         | 451,134.00         | 22,560.00         |                   |            | 14,731.00                   | 7,829.00                   |
|                  |              |                       |   | -                         | 451,134.00         | <b>22,560.00</b>  | 0.00              | •          | 14,731.00                   | 7,829.00                   |

| Payment<br>Date<br>(Statement<br>) | Payment<br>Date<br>(Bank) | Narration  | Amount | Payment Status         | Dividend |               |
|------------------------------------|---------------------------|--|--------|------------------------|----------|---------------|
|                                    | 21/05/201                 | 8 FUNDS TRANSFER DIVIDEND - MNY ITM DIV 001215839729     | 45.00  | Direct Credit (Paid)   | MNY      |               |
| 27/10/2017                         |                           | MNY CHEQUE - PAID BY WESTPAC                             | 0.04   | Cheque (Not Presented) | MNY      | Sundry Debtor |
|                                    |                           |  |        |                        |          | _             |
| 06/04/2018                         |                           | BWX CHEQUE   | 32.50  | Cheque (Presented)     | BWX      |               |
|                                    |                           |  |        |                        |          | _             |
| 05/04/2018                         |                           | FMG CHEQUE - PAID BY WESTPAC                             | 110.00 | Cheque (Not Presented) | FMG      | Sundry Debtor |
|                                    | 13/12/201                 | 7 FUNDS TRANSFER DIVIDEND - NAB FINAL DIV DV182/00715359 | 990.00 | Direct Credit (Paid)   | NAB      |               |
| 13/09/2017                         | 23/03/201                 | 8 FUNDS TRANSFER - NST PAYMENT 001215302217              | 210.00 | Direct Credit (Paid)   | NST      |               |
|                                    | 13/04/201                 | 8 FUNDS TRANSFER DIVIDEND - NST ITM DIV 001215553507     | 225.00 | Direct Credit (Paid)   | NST      |               |
| 18/10/2017                         | 23/03/201                 | 8 FUNDS TRANSFER - SRX PAYMENT 001215302739              | 80.00  | Direct Credit (Paid)   | SRX      |               |
|                                    | 05/04/201                 | 8 FUNDS TRANSFER DIVIDEND - WES REPLACEMENT IN-118/9999  | 721.00 | Direct Credit (Paid)   | WES      |               |

#### NAB Trade 303032260

| Date       | Narration  | Dr       | Cr       |
|------------|--|----------|----------|
| 27/03/2018 | nabtrade: 4432886 FUNDS TRANSFER 086420, 615493091 accountantfees marg | 2,475.00 |          |
| 28/03/2018 | FUNDS TRANSFER wealthsafeacct marg                                     |          | 2,475.00 |

#### Detail Job

#### Discussion for Job : SELDM040 - Margaret SF

| Client                                | Time                   | Status          | Note   | Edit | File |
|---------------------------------------|------------------------|-----------------|--|------|------|
| Mora Wealth<br>Accountants<br>Pty Ltd | 20/12/2018<br>11:15:18 | Review<br>point | The \$2,475 deposited on the 28 Mar 2018 needs to be included<br>as a non-concessional contribution, and a new accumulation<br>member account created. |      |      |
|                                       |                        |                 | I recognise that we'll need to prepare an actuarial certificate once the above has been processed.   |      |      |

| Da      | ite Narra                        | tion  | Dr                             | _                   |
|---------|----------------------------------|---|--------------------------------|---------------------|
| 1       |                                  | S TRANSFER 086420, 615493091 4visa marg<br>S TRANSFER 086420, 615493091 4mcard marg<br>S TRANSFER 086420, 615493091 | 6,400.00<br>3,000.00<br>155.00 |                     |
|         |                                  | S TRANSFER 086420, 615493091 drawings marg  | 2,500.00<br>2,885.25           |                     |
| 1       | 5/05/2018 nabtrade: 4646931 FUND | S TRANSFER 086420, 615493091 drawings marg<br>S TRANSFER 086420, 615493091 drawings marg                            | 3,250.00<br>4,500.00           |                     |
| Ţ       | Less \$1,190 from previous       |   | 22,690.25                      | -                   |
|         | Add BWX dividend offset          | year  | 32.50                          | As per query answer |
| NAB Tra | de NT1912732-005                 |   | 21,532.50                      | -                   |
| Da      |                                  | tion  | Dr                             | _                   |

| 11/08/2017 FUNDS TRANSFER 4mcard marg    | 2,740.00  |
|--|-----------|
| 02/10/2017 FUNDS TRANSFER 4maacclub marg | 500.00    |
| 09/10/2017 FUNDS TRANSFER kristie marg   | 500.00    |
| 17/04/2018 FUNDS TRANSFER 7500.00 marg   | 7,500.00  |
|  | 11,240.00 |
|  |           |
|  | 11,240.00 |
| TOTAL PENSION PAYMENT FOR 2018           | 32,772.50 |

\$2,475 was treated non - concessional contribution as per email on 20/12/2018, it was not offset with pension payment.

## C9

## Margarets Super Fund Yearly Projection Pension Calculation Report AS at 01 July 2017

| Member Name      | Member Code  | Pension Type          | Pension<br>Start/<br>Conversion<br>Date | Age (as at<br>01/07/2017) | Opening<br>Balance |           | Maximum<br>Amount | Tax Free % | Min Tax<br>Free<br>Payments | Min<br>Taxable<br>Payments |
|------------------|--------------|-----------------------|---|---------------------------|--------------------|-----------|-------------------|------------|-----------------------------|----------------------------|
| Selden, Margaret | SELMAR00003P | Account Based Pension | 24/02/2006                              | 66                        | 155,628.00         | 7,780.00  | N/A               | 0          | 0.00                        | 7,780.00                   |
| Selden, Margaret | SELMAR00004P | Account Based Pension | 24/02/2006                              | 66                        | 295,506.00         | 14,780.00 | N/A               | 99.67      | 14,731.00                   | 49.00                      |
| Selden, Margaret | SELMAR00006P | Account Based Pension | 1/07/2016                               | 66                        | 0.00               | 0.00      | N/A               | 5.96       | 0.00                        | 0.00                       |
| Selden, Margaret | SELMAR00007P | Account Based Pension | 8/06/2017                               | 66                        | 0.00               | 0.00      | N/A               | 100        | 0.00                        | 0.00                       |
|                  |              |                       |   | -                         | 451,134.00         | 22,560.00 |                   | •          | 14,731.00                   | 7,829.00                   |
|                  |              |                       |   | -                         | 451,134.00         | 22,560.00 | 0.00              | •          | 14,731.00                   | 7,829.00                   |



10 January 2019

Reference number: 120965223

The Trustees Margarets Super Fund c/o Mora Wealth Accountants PO Box 1095 BENTLEY DC WA 6983

Dear Trustees,

#### SECTION 295.390 ACTUARY'S CERTIFICATE OF EXEMPT INCOME

This certificate has been prepared for the Trustees of Margarets Super Fund to certify the exempt income proportion in accordance with section 295.390 of the Income Tax Assessment Act ("ITAA") 1997 for the 2017/18 income year.

I hereby certify that the proportion of the applicable income of Margarets Super Fund ("the Fund") for the year ending 30 June 2018 that should be exempt from income tax is: 99.569%

This exempt income proportion does not apply to income earned on segregated current pension assets and segregated non-current assets. It therefore applies only to income earned in the following period(s):

• 28 March 2018 to 30 June 2018

Further details of my calculation and the information on which it is based are contained in the appendices and covering email. These form part of my report and should be read in their entirety.

- Appendix A: Information used to calculate the exempt income proportion
- Appendix B: Fund liabilities
- Appendix C: Exempt current pension income result and adequacy opinion
- Appendix D: Apportioning expenses

I confirm that this actuarial certificate has been prepared in accordance with Professional Standard 406 issued by the Institute of Actuaries of Australia and other relevant professional standards and guidance notes.

Yours sincerely,

McBinie

Doug McBirnie , B.Sc. (Hons), FIA, FIAA

This certificate has been prepared by Accurium Pty Limited, ABN 13 009 492 219 (Accurium). It is not intended to be legal advice and should not be relied upon as such. Before acting on any of the information contained in this certificate we recommend that you obtain appropriate professional advice. Accurium has prepared the certificate based on the data provided by you (or on your behalf). Whilst all care is taken in the preparation of this certificate no warranty is given and Accurium accepts no responsibility for errors or omissions beyond our reasonable control. For further information about the terms of our services, please refer to the terms and conditions at www.accurium.com.au

#### Appendix A – Information used to calculate the exempt income proportion

#### Fund data and financials

This certificate has been prepared at the request of, and based on data supplied by, Mora Wealth Accountants on behalf of the Trustees for the 2017/18 income year. A summary of the data supplied to us for the purpose of calculating the exempt income proportion is provided below:

| Name of fund: | Margarets Super Fund |
|---------------|----------------------|
| Fund ABN:     | 98923396037          |
| Trustee:      | Numarg Pty Ltd       |

| Member name   | Margaret Selden |
|---|-----------------|
| Date of birth   | 29 Jan 1951     |
| Value of retirement phase income streams as at 1 Jul 2017   | \$451,134       |
| Value of retirement phase income streams at 1 Jul 2017 excluding liabilities in respect to segregated current pension assets. | \$451,134       |

The aggregate operating statement information is:

| Assets available at 1 July 2017                 | \$451,134 |
|---|-----------|
| Plus  |           |
| Non-concessional contributions                  | \$2,475   |
| Less  |           |
| Pension payments and lump sump withdrawals      | \$32,773  |
| Equals  |           |
| Balance before income and expenses              | \$420,836 |
| Preliminary net income                          | \$216,485 |
| Gross assets available at year end (before tax) | \$637,321 |

We understand that the financial information provided to us when applying for this certificate may be unaudited. Should the financial information provided to us change, as a result of audit or otherwise, this may affect the results of our calculations and we recommend you apply for an amended certificate. In addition to relying on the data provided to us, we have made the following assumption when completing this actuarial certificate:

 The tax exempt percentage calculation was completed based on the data supplied to us, no further assumptions were required.

The information provided to us indicated that this Fund did not have disregarded small fund assets, as defined in section 295.387 of the ITAA 1997. See Appendix B for details of the Fund's segregated current pension assets.

#### Minimum pension standards

Based on the information provided, the Fund contains only accumulation and account-based type income stream benefits (commonly referred to as pensions). These include allocated pensions, market linked pensions, and account-based income streams (including transition to retirement pensions). The Fund contains no other types of income stream benefits such as defined benefits in growth or pension phase.

The Superannuation Industry Supervision (SIS) Regulations for account-based income streams include a requirement for a minimum amount to be paid to the member over the year depending on the member's age, opening account balance date of commencement. Where the minimum pension standards are not met the earnings on the assets supporting that income stream may not be eligible for an exemption from income tax, and the exempt income proportion shown in this certificate may not be correct. It was confirmed upon submission of the data for this report that all assets shown as supporting retirement phase superannuation income streams are eligible for an exemption from income tax by virtue of having met the minimum pension standards for the Income year. We have not checked that this is the case and recommend that the Fund's auditor satisfies him or herself that the relevant standards have been met.

#### Segregated current pension assets

Section 295.385 of the ITAA 1997 defines segregated current pension assets as those assets that are set aside to solely support retirement phase income streams. Assessable income (excluding non-arm's length income and assessable contributions) earned on these assets is exempt from income tax.

Guidance from the Australian Tax Office states that where a fund's only superannuation liabilities are in respect of account-based retirement phase income streams at a particular point in time, the fund's assets are deemed to be segregated current pension assets. The eligible income earned during a period where a fund is 100% in retirement phase is therefore exempt from tax under the segregated method.

An exception to the above is where a fund has disregarded small fund assets and is therefore unable to use the segregated method. Disregarded small fund assets are defined under section 295.387 of ITAA 1997 and apply where an SMSF or small-APRA fund have a retirement phase income stream in an income year and at the previous 30 June:

- A member of the fund had a total superannuation balance (including accounts outside that fund) of over \$1.6 million, and
- That member was the recipient of a retirement phase income stream in any fund.

We understand that this Fund did not have disregarded small fund assets in the 2018 income year.

Based on the information provided, our calculations assume that the Fund had the following transactions relating to assets solely supporting retirement phase income stream liabilities:

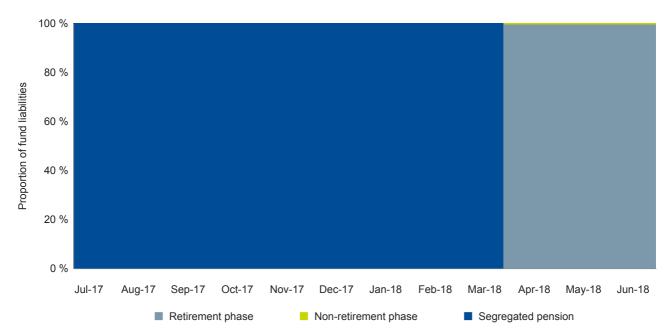
- The Fund's only superannuation liabilities during the following period were in respect of retirement phase income streams, meaning the Fund was deemed to be segregated:
  - 1 July 2017 to 27 March 2018

#### Segregated non-current assets

Segregated non-current assets as defined in section 295.395 of ITAA 1997 are those assets set aside solely to support non-retirement phase superannuation liabilities such as accumulation interests. A separate actuary's certificate is required in order to segregate such assets. We understand that the Fund had no segregated non-current assets during the income year.

#### Illustration of liabilities

The following chart illustrates the Fund's liabilities during the income year including those periods where superannuation liabilities were solely supported by segregated current pension assets:



The green non-retirement phase liabilities represent accumulation interests, reserves and non-retirement phase transition to retirement income streams in the SMSF over the income year. The blue segregated retirement phase liabilities represent liabilities supported by segregated current pension assets during the income year (including elected and deemed segregation). The grey unsegregated retirement phase liabilities represent retirement phase income streams that were not segregated current pension assets.

The liabilities shown in grey and green are those that are used to calculate the exempt income proportion. These liabilities are known as 'unsegregated' and eligible income earned on assets supporting these liabilities will claim ECPI based on the exempt income proportion in this actuarial certificate.

#### Exempt income proportion

Superannuation funds claiming exempt current pension income ("ECPI") under section 295.390 of the ITAA 1997, known as the proportionate or unsegregated method, are required to obtain an actuary's certificate prior to lodgement of the fund's income tax return. The proportion of the applicable income, excluding income earned on segregated current pension assets and segregated non-current assets, for the year ending 30 June 2018 that should be exempt from income tax is calculated as follows:

| Average value of current pension liabilities | _ | \$148,699 | = | 00 560% |
|--|---|-----------|---|---------|
| Average value of superannuation liabilities  | - | \$149,343 | - | 99.569% |

Within the requirements of legislation and the Fund's Trust Deed and Rules, the Trustees may have discretion about how income and expenses are allocated at the member level. We have not checked the terms of the Fund's Trust Deed and Rules. The daily weighted average calculation of the exempt income proportion provides a fair and reasonable method of apportioning these items between the member accounts at year end for income earned on assets that are not segregated assets and is provided below:

| Member Name                  | Margaret Selden | Fund    |
|------------------------------|-----------------|---------|
| Exempt income proportion     | 99.569%         | 99.569% |
| Non-exempt income proportion | 0.431%          | 0.431%  |

The above proportions are unlikely to be appropriate for allocating income earned on segregated assets.

## Calculating the fund's exempt current pension income for the purpose of your tax return

The exempt income proportion is applied to net ordinary assessable income including net capital gains, but excluding assessable contributions, non-arm's length income and income including capital gains or losses derived from any segregated assets. The Trustee would calculate ECPI as follows:

Total ECPI = Eligible income \* Exempt income proportion + Income on segregated current pension assets

Unutilised capital losses (except capital losses on segregated current pension assets) can be carried forward until they can be offset against assessable capital gains.

#### Adequacy opinion and methodology

By definition, the liabilities of an account-based member interest or reserve at a particular time, in the absence of any unusual terms or guarantees, are equal to the value of the assets backing it. Therefore no specific assumption has been made (or is needed) regarding rates of return on the Fund's assets; pension increases; or the liability calculation discount rate. As such, I am satisfied that the amount of the assets at the end of the year, if accumulated together with the Fund's future earnings and contributions, will provide the amount required to discharge in full the liabilities as they fall due. No recommendation is needed with regard to future contributions.

The average values used in the exempt income proportion are determined using a daily weighted average calculation which takes into account relevant information such as the opening balances of each member account, any reserves, and the size and timing of any member transactions during the income year. Unless otherwise stated, all member transactions including pension commencements and commutations are assumed to occur immediately at the start of each day. More information on the methodology used can be found at <a href="https://www.accurium.com.au/-/media/Accurium/Membership/methodology-guide">https://www.accurium.com.au/-/media/Accurium/Membership/methodology-guide</a>

#### Methods for apportioning expenses

An SMSF can generally deduct expenses to the extent they were incurred in producing assessable income. Where an expense can be attributed to solely producing assessable income then it can be deducted from assessable income it its entirety. Where it is solely attributable to non-assessable income it is entirely nondeductible. However, expenses that cannot be attributed to solely producing exempt income or solely producing assessable income need to be apportioned to determine how much can be deducted.

A fair and reasonable approach must be used to determine what proportion of such an expense can be deducted. A common industry approach has used the tax exempt proportion provided in the fund's actuarial certificate to determine an appropriate deductibility proportion as follows:

Expense deductibility proportion = 1 – actuarial exempt income proportion

This generally represents the proportion of fund's total income that is assessable during an income year. It is therefore a fair and reasonable approach to apportioning an expense that relates to the whole fund for that income year.

However, superannuation liabilities supported by segregated current pension assets are excluded from the actuarial exempt income proportion calculation. This includes assets which were deemed to be segregated at a particular time due to the fund only having retirement phase superannuation liabilities at that time.

Where a fund does have segregated current pension assets, the approach above is likely to underestimate the extent to which an expense was incurred in producing exempt income, and therefore overstate the amount that can be reasonably deducted.

For those funds wishing to use the actuarial exempt income proportion as the basis for the deductibility of expenses we have determined below a deductibility proportion that takes into account all fund liabilities over the income year. This may be different to (1 – actuarial exempt income proportion) where the fund has segregated current pension assets and may be a fair and reasonable deductible proportion for expenses which must be apportioned and relate to the whole income year.

#### Expense deductibility proportion

The following deductible proportion has been determined based on all fund liabilities, including any segregated current pension assets identified in Appendix B, using the same methodology as the exempt income proportion described in Appendix C.

| Expense deductibility proportion: 0.147% | expense deductibility proportion: | 0.147% |
|--|-----------------------------------|--------|
|--|-----------------------------------|--------|

This is not intended to be tax advice and you should determine whether this deductible proportion is appropriate for this fund and for each relevant fund expense prior to use.

## **N-NOTES ON JOB**

## F – FINANCIAL REPORT



# Financial statements and reports for the year ended 30 June 2018

Margarets Super Fund

Prepared for: Numarg Pty Ltd

### Margarets Super Fund Reports Index



**Operating Statement** 

Statement of Financial Position

Notes to the Financial Statements

**Trustees Declaration** 

Statement Of Taxable Income

Members Statement

Investment Summary with Market Movement

Market Movement

Realised Capital Gain

Unrealised Capital Gains - Detailed

Trial Balance

### Margarets Super Fund Operating Statement

For the year ended 30 June 2018

|          |   |   | F2                            |
|----------|---|---|-------------------------------|
| V UCALIN | M | 1 | MORA<br>WEALTH<br>ACCOUNTANTS |

|  | Note |            | 2018    | 2017   |
|--|------|------------|---------|--------|
|  |      |            | \$      | \$     |
| Income   |      |            |         |        |
| Investment Income  |      |            |         |        |
| Dividends Received   | 3    | W1         | 2,414   | 498    |
| Interest Received  |      | W2         | 1,507   | 956    |
| Investment Gains   |      |            |         |        |
| Changes in Market Values                                     | 4    | F26        | 213,888 | 48,250 |
| Contribution Income  |      |            |         |        |
| Personal Non Concessional                                    |      | <b>C7</b>  | 2,475   | 0      |
| Other Contributions  |      |            | 0       | 20     |
| Total Income   |      |            | 220,284 | 49,724 |
| Expenses   |      |            |         |        |
| Accountancy Fees   |      | S35        | 1,892   | 1,870  |
| Administration Costs   |      |            | 0       | 514    |
| ATO Supervisory Levy   |      |            | 259     | 259    |
| Auditor's Remuneration                                       |      | S37        | 880     | 1,320  |
| ASIC Fees  |      | S38        | 48      | 47     |
| Bank Charges   |      | <b>S</b> 4 | 11      | 0      |
| Member Payments  |      |            |         |        |
| Pensions Paid  |      | W3-W4      | 32,772  | 21,890 |
| Total Expenses   |      |            | 35,862  | 25,900 |
| Benefits accrued as a result of operations before income tax |      |            | 184,421 | 23,824 |
| Income Tax Expense   |      |            | (1,766) | (655)  |
| Benefits accrued as a result of operations                   |      |            | 186,187 | 24,479 |

The accompanying notes form part of these financial statements.

Refer to compilation report

### Margarets Super Fund Statement of Financial Position

As at 30 June 2018

|   | Note           | 2018              | 2017    |
|---|----------------|-------------------|---------|
|   |                | \$                | \$      |
| Assets  |                |                   |         |
| Investments   |                |                   |         |
| Shares in Listed Companies (Australian)                             | 2 <b>F18-F</b> | <b>19</b> 542,973 | 373,069 |
| Total Investments   |                | 542,973           | 373,069 |
| Other Assets  |                |                   |         |
| Sundry Debtors  | W5             | 506               | 0       |
| NAB Trade 301000640   | S1             | 0                 | 0       |
| NAB - Cash Maximiser  | S4             | 0                 | 11      |
| NAB Trade NT1295623004  | <b>S</b> 5     | 0                 | 130     |
| NAB - Cheque Account  | S11            | 48                | 48      |
| NAB Trade 303032260   | S16            | 6,131             | 401     |
| NAB Trade NT1912732005  | S19            | 85,898            | 78,010  |
| Income Tax Refundable   | W6             | 1,766             | 655     |
| Total Other Assets  |                | 94,349            | 79,255  |
| Total Assets  |                | 637,322           | 452,324 |
| Less:   |                |                   |         |
| Liabilities   |                |                   |         |
| Pension Payable   |                | 0                 | 1,190   |
| Total Liabilities   |                | 0                 | 1,190   |
| Net assets available to pay benefits                                |                | 637,322           | 451,134 |
| Represented by:   |                |                   |         |
| Liability for accrued benefits allocated to members' accounts       |                |                   |         |
| Selden, Margaret - Pension (Account Based Pension)                  | F13            | 218,890           | 155,628 |
| Selden, Margaret - Pension (Account Based Pension 2)                | F14            | 415,560           | 295,506 |
| Selden, Margaret - Accumulation                                     | F17            | 2,872             | 0       |
| Total Liability for accrued benefits allocated to members' accounts |                | 637,322           | 451,134 |

Refer to compilation report



For the year ended 30 June 2018

#### Note 1: Summary of Significant Accounting Policies

The trustees have prepared the financial statements on the basis that the superannuation fund is a non-reporting entity because there are no users dependent on general purpose financial statements. The financial statements are therefore special purpose financial statements that have been prepared in order to meet the requirements of the Superannuation Industry (Supervision) Act 1993 and accompanying Regulations, the trust deed of the fund and the needs of members.

The financial statements have also been prepared on a cash basis and are based on historical costs, except for investments, which have been measured at market values.

The following significant accounting policies, which are consistent with the policies applied in the previous period unless otherwise stated, have been adopted in the preparation of the financial statements.

The financial statements were authorised for issue by the Director(s).

#### a. Measurement of Investments

The fund initially recognises:

- (i) an investment when it controls the future economic benefits expected to flow from the asset. For financial assets, the trade date is considered the date on which control of the future economic benefits attributable to the asset passes to the fund; and
- (ii) a financial liability on the date it becomes a party to the contractual provisions of the instrument.

Investments of the fund have been measured at their market values, which is the amount that a willing buyer of the asset could reasonably be expected to pay to acquire the asset from a willing seller if the following assumptions were made:

- that the buyer and the seller deal with each other at arm's length in relation to the sale;
- that the sale occurred after proper marketing of the asset; and
- that the buyer and the seller acted knowledgeably and prudentially in relation to the sale.

Market values have been determined as follows:

- (i) shares and other securities listed on the Australian Securities Exchange by reference to the relevant market quotations at the end of the reporting period;
- (ii) units in managed funds by reference to the unit redemption price at the end of the reporting period;
- (iii) fixed-interest securities by reference to the redemption price at the end of the reporting period;
- (iv) unlisted investments are stated at trustees' assessment based on estimated market value at balance date or where necessary, an external valuer's opinion; and
- (v) investment properties at trustees' assessment of market value or where necessary a qualified independent valuer's opinion at the end of reporting period.

Financial liabilities, such as trade creditors and other payables, are measured at the gross value of the outstanding balance at the reporting date. The trustees have determined that the gross values of the fund's financial liabilities are equivalent to their market values. Any remeasurement changes in the gross values of non-current financial liabilities (including liabilities for members' accrued benefits) are recognised in the operating statement in the periods in which they occur.

#### b. Cash and Cash Equivalents

Cash and cash equivalents include cash on hand and at call, deposits with banks and short-term, highly liquid investments that are readily convertible to cash and are subject to an insignificant risk of change in value.

#### c. Revenue

Revenue is recognised at the fair value of the consideration received or receivable.

#### Interest revenue

Interest revenue is recognised in respect of fixed-interest securities, and cash and cash equivalent balances. Interest revenue is recognised upon receipt.

#### **Margarets Super Fund**

### Notes to the Financial Statements

For the year ended 30 June 2018

#### **Dividend revenue**

Dividend revenue is recognised when the dividend has been paid or, in the case of dividend reinvestment schemes, when the dividend is credited to the benefit of the fund.

#### **Rental revenue**

Rental revenue arising from operating leases on investment properties is recognised upon receipt.

#### **Distribution revenue**

Distributions from unit trusts and managed funds are recognised as at the date the unit value is quoted ex-distribution and if not received at the end of the reporting period, are reflected in the statement of financial position as a receivable at market value.

#### Remeasurement changes in market values

Remeasurement changes in the market values of assets are recognised as income and are determined as the difference between the market value at year-end or consideration received (if sold during the year) and the market value as at the prior year-end or cost (if the investment was acquired during the period).

#### d. Liability for Accrued Benefits

The liability for accrued benefits represents the fund's present obligation to pay benefits to members and beneficiaries and has been calculated as the difference between the carrying amount of the assets and the carrying amount of the other payables and income tax liabilities as at the end of the reporting period.

#### e. Critical Accounting Estimates and Judgements

The preparation of financial statements requires the trustees to make judgements, estimates and assumptions that affect the application of accounting policies and the reported amounts of assets and liabilities, income and expenses. Actual results may differ from these estimates.

Estimates and underlying assumptions are reviewed on an ongoing basis. Revisions to accounting estimates are recognised in the period in which the estimate is revised and in any future period affected.

#### Note 2: Shares in Listed Companies (Australian)

| tole 2. Shares in Listed Companies (Rustranan) | 2018<br>\$ | 2017<br>\$ |
|--|------------|------------|
| Aurelia Metals Limited                         | 180,633    | 123,043    |
| Ardea Resources Limited                        | 3,900      | 0          |
| Benitec Biopharma Limited                      | 0          | 1,250      |
| Catapult Group International Ltd               | 12,250     | 0          |
| Condor Blanco Mines Limited                    | 45         | 45         |
| Fortescue Metals Group Ltd                     | 10,975     | 0          |
| Gold Road Resources Limited                    | 40,922     | 77,050     |
| Hammer Metals Limited                          | 1,250      | 3,600      |
| Kairiki Energy Limited                         | 1,040      | 1,040      |
| Livehire Limited                               | 5,850      | 0          |

## Notes to the Financial Statements

For the year ended 30 June 2018

| Lynas Corporation Limited                     | 4,680   | 0       |
|---|---------|---------|
| Minotaur Exploration Ltd                      | 12,600  | 16,000  |
| Money3 Corporation Limited                    | 1,950   | 1       |
| Millennium Minerals Limited                   | 21,609  | 21,041  |
| NATIONAL AUST. BANK FPO                       | 27,410  | 29,590  |
| Northern Star Resources Ltd                   | 36,300  | 16,625  |
| Plantation Capital Ltd                        | 4,040   | 2,020   |
| Peel Mining Limited                           | 4,750   | 0       |
| Resapp Health Limited                         | 2,700   | 0       |
| Red Metal Limited                             | 20,998  | 7,533   |
| Ramelius Resources Limited                    | 76,850  | 56,250  |
| Silver City Minerals Limited                  | 7,041   | 5,225   |
| Sundance Energy Australia Limited             | 5,700   | 0       |
| Washington H Soul Pattinson & Company Limited | 20,690  | 0       |
| Sirtex Medical Limited                        | 0       | 8,125   |
| Wesfarmers Limited (SRN I0132959617)          | 34,552  | 0       |
| WPG Resources Ltd                             | 4,237   | 4,630   |
|   | 542,972 | 373,068 |

#### Note 3: Dividends

|                                      | 2018<br>\$ | 2017<br>\$ |
|--------------------------------------|------------|------------|
| BWX Limited                          | 32         | 0          |
| Domino's Pizza Enterprises Limited   | 0          | 97         |
| Fortescue Metals Group Ltd           | 110        | 0          |
| Invocare Limited                     | 0          | 51         |
| Money3 Corporation Limited           | 45         | 0          |
| NATIONAL AUST. BANK FPO              | 990        | 0          |
| Northern Star Resources Ltd          | 435        | 350        |
| Sirtex Medical Limited               | 80         | 0          |
| Wesfarmers Limited (SRN I0132959617) | 721        | 0          |

#### Margarets Super Fund

## Notes to the Financial Statements

|   | 2,413    | 498      |
|---|----------|----------|
| Note 4:Unrealised Movements in Market Value | 2018     | 2017     |
|   | \$       | \$       |
| Shares in Listed Companies (Australian)     |          |          |
| Ardea Resources Limited                     | (1,460)  | 0        |
| Aurelia Metals Limited                      | 137,097  | 31,716   |
| Azure Minerals Limited                      | 0        | 1,035    |
| Benitec Biopharma Limited                   | 765      | (765)    |
| Black Oak Minerals Limited                  | 0        | (4,800)  |
| Catapult Group International Ltd            | (870)    | 0        |
| Cybg Plc                                    | 0        | 200      |
| Domino's Pizza Enterprises Limited          | 0        | (10,753) |
| Fortescue Metals Group Ltd                  | (730)    | 0        |
| Gold Road Resources Limited                 | (23,200) | 1,725    |
| Hammer Metals Limited                       | 2,155    | (3,420)  |
| Invocare Limited                            | 0        | (573)    |
| Livehire Limited                            | (920)    | 0        |
| Lynas Corporation Limited                   | (315)    | 0        |
| Millennium Minerals Limited                 | 569      | 3,814    |
| Minotaur Exploration Ltd                    | (3,400)  | 3,600    |
| Money3 Corporation Limited                  | 260      | 0        |
| NATIONAL AUST. BANK FPO                     | (2,180)  | (1,354)  |
| Northern Star Resources Ltd                 | 10,670   | (665)    |
| Oncosil Medical Ltd                         | 0        | 825      |
| Peel Mining Limited                         | (1,270)  | 0        |
| Plantation Capital Ltd                      | 2,020    | (1,010)  |
| Ramelius Resources Limited                  | 16,198   | (1,482)  |
| Red Metal Limited                           | (43)     | 1,704    |
| Resapp Health Limited                       | (115)    | 0        |

## Notes to the Financial Statements

| •   |            |            |
|---|------------|------------|
| Saracen Mineral Holdings Limited              | 0          | (3,560)    |
| Silver City Minerals Limited                  | 2,288      | (3,295)    |
| Sirtex Medical Limited                        | 540        | (540)      |
| Sundance Energy Australia Limited             | 205        | 0          |
| WPG Resources Ltd                             | (5,003)    | (2,178)    |
| Washington H Soul Pattinson & Company Limited | 1,160      | 0          |
| Wesfarmers Limited (SRN I0132959617)          | 4,839      | 0          |
|   | 139,260    | 10,224     |
| al Unrealised Movement                        | 139,260    | 10,224     |
| alised Movements in Market Value              | 2018<br>\$ | 2017<br>\$ |
| hares in Listed Companies (Australian)        |            |            |
| Ardea Resources Limited                       | (950)      | 264        |
| Aurelia Metals Limited                        | 41,288     | 0          |
| Azure Minerals Limited                        | 0          | (5,915)    |
| BWX Limited                                   | (555)      | 0          |
| Benitec Biopharma Limited                     | (1,545)    | 0          |
| Cybg Plc                                      | 0          | 145        |
| Domino's Pizza Enterprises Limited            | 0          | 10,200     |
| Gold Road Resources Limited                   | 30,479     | 0          |
| Hammer Metals Limited                         | (3,835)    | 0          |
| Heron Resources Limited                       | 0          | (1,939)    |
| Invocare Limited                              | 0          | 528        |
| Millennium Minerals Limited                   | 0          | 7,908      |
| Oncosil Medical Ltd                           | 0          | (2,136)    |
| Phosphagenics Limited                         | 0          | (705)      |
| Ramelius Resources Limited                    | 0          | 27,411     |
| Red Metal Limited                             | 0          | 2,564      |
| Resapp Health Limited                         | 0          | 225        |
|   | 0          | 220        |

#### Margarets Super Fund

## Notes to the Financial Statements

| Silver City Minerals Limited | 3,619   | 0       |
|------------------------------|---------|---------|
| Sirtex Medical Limited       | 6,125   | 0       |
| WPG Resources Ltd            | 0       | (1,178) |
|                              | 74,626  | 38,025  |
| Total Realised Movement      | 74,626  | 38,025  |
| Total Market Movement        | 213,886 | 48,249  |

The directors of the trustee company have determined that the fund is not a reporting entity and that the special purpose financial statements should be prepared in accordance with the accounting policies described in Note 1 to the financial statements.

In the opinion of the directors of the trustee company:

- the financial statements and notes to the financial statements for the year ended 30 June 2018 present fairly, in all material respects, the financial position of the superannuation fund at 30 June 2018 and the results of its operations for the year then ended in accordance with the accounting policies described in Note 1 to the financial statements;
- (ii) the financial statements and notes to the financial statements have been prepared in accordance with the requirements of the trust deed; and
- (iii) the operation of the superannuation fund has been carried out in accordance with its trust deed and in compliance with the requirements of the Superannuation Industry (Supervision) Act 1993 and associated Regulations during the year ended 30 June 2018.

Signed in accordance with a resolution of the directors of the trustee company by:

Margaret Selden Numarg Pty Ltd Director

Dated this ..... day of .....

## Margarets Super Fund Statement of Taxable Income



|   |         | 2018                |
|---|---------|---------------------|
|   | F3      | \$                  |
| Benefits accrued as a result of operations          | гэ      | 184,421.00          |
| Less  |         |                     |
| Increase in MV of investments                       | F19     | 139,260.00          |
| Exempt current pension income                       | W7-W    |                     |
| Realised Accounting Capital Gains                   | F19     | 74,628.00           |
| Non Taxable Contributions                           | C7      | 2,475.00            |
|   |         | 243,331.00          |
| Add   |         |                     |
| SMSF non deductible expenses                        | W10-V   | V11 2,830.00        |
| Pension Payments                                    | W3      | 32,772.00           |
| Franking Credits                                    | W1      | 1,000.00            |
| Net Capital Gains                                   | F32-F   | <b>33</b> 21,419.00 |
| TFN Credits - Dividends                             | S34     | 70.00               |
| TFN Credits - Interest                              | S19     | 662.00              |
|   |         | 58,753.00           |
| Taxable Income or Loss                              |         | (157.00)            |
| Income Tax on Taxable Income or Loss                |         | 0.00                |
| Less  |         |                     |
| Franking Credits                                    | W1      | 1,000.10            |
| Tax Adjustment - Exploration Credit Tax Offset (E4) | S24     | 34.00               |
| TAX PAYABLE   |         | (1,034.10)          |
| Less  |         |                     |
| TFN Credits   | \$662 + | <b>\$70</b> 732.00  |
| CURRENT TAX OR REFUND                               | _       | (1,766.10)          |
| Supervisory Levy                                    |         | 259.00              |
| AMOUNT DUE OR REFUNDABLE                            |         | (1,507.10)          |

100,000 -

75,000 -

50,000 -

25,000 -

2018

2017

## **Members Statement**

#### Margaret Selden PO Box 501 Balcatta, Western Australia, 6914, Australia

| N/ |     | A COUNTANTS | 2 |
|----|-----|-------------|---|
|    | V-1 | ACOUNTANTS  | Ú |

| Your Details               |                       | Nominated Beneficiaries | N/A     |
|----------------------------|-----------------------|-------------------------|---------|
| Date of Birth :            | 29/01/1951            | Vested Benefits         | 218,889 |
| Age:                       | 67                    | Total Death Benefit     | 218,889 |
| Tax File Number:           | Provided              |                         |         |
| Date Joined Fund:          | 24/02/2006            |                         |         |
| Service Period Start Date: | 24/02/2006            |                         |         |
| Date Left Fund:            |                       |                         |         |
| Member Code:               | SELMAR00003P          |                         |         |
| Account Start Date         | 24/02/2006            |                         |         |
| Account Phase:             | Retirement Phase      |                         |         |
| Account Description:       | Account Based Pension |                         |         |

| Your Balance               |          | Your Detailed Account Summary                 |        |         |           |
|----------------------------|----------|---|--------|---------|-----------|
| Total Benefits             | 218,889  |   | This ` | Year    | Last Year |
|                            |          | Opening balance at 01/07/2017                 |        | 155,628 | 146,806   |
| Preservation Components    |          |   |        | ,       | ,         |
| Preserved                  |          | Increases to Member account during the period |        |         |           |
| Unrestricted Non Preserved | 218,889  | Employer Contributions                        |        |         |           |
| Restricted Non Preserved   |          | Personal Contributions (Concessional)         |        |         |           |
| Tax Componente             |          | Personal Contributions (Non Concessional)     |        |         |           |
| Tax Components             |          | Government Co-Contributions                   |        |         |           |
| Tax Free (0.00%)           | 0.40.000 | Other Contributions                           |        |         |           |
| Taxable                    | 218,889  | Proceeds of Insurance Policies                |        |         |           |
| Investment Earnings Rate   | 38%      | Transfers In                                  |        |         |           |
|                            |          | Net Earnings                                  |        | 74,522  | 16,004    |
|                            |          | Internal Transfer In                          |        |         |           |
| 225,000 -                  |          | De sur esta March en esta durin e the seried  |        |         |           |
| 223,000                    |          | Decreases to Member account during the period |        |         |           |
| 200,000 -                  |          | Pensions Paid                                 | W3     | 11,240  | 7,340     |
| 175.000                    |          | Contributions Tax                             |        |         |           |
| 175,000 -                  |          | Income Tax                                    |        | 21      | (157)     |
| 150,000 -                  |          | No TFN Excess Contributions Tax               |        |         |           |
|                            |          | Excess Contributions Tax                      |        |         |           |
| 125,000 -                  |          | Refund Excess Contributions                   |        |         |           |

Division 293 Tax

Management Fees Member Expenses

Internal Transfer Out

Closing balance at

Insurance Policy Premiums Paid

Benefits Paid/Transfers Out

Superannuation Surcharge Tax

30/06/2018

218,889

155,627

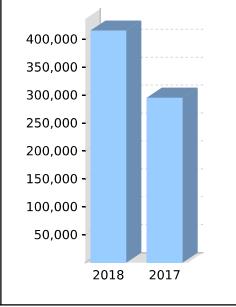
## **Members Statement**

#### Margaret Selden PO Box 501 Balcatta, Western Australia, 6914, Australia

| M | M | ADRA<br>HEALTH<br>ACCOUNTAN | <b>4</b> |
|---|---|-----------------------------|----------|
|   | N | ACOUNTAN                    | rs L     |

| Your Details               |                         | Nominated Beneficiaries | N/A     |
|----------------------------|-------------------------|-------------------------|---------|
| Date of Birth :            | 29/01/1951              | Vested Benefits         | 415,560 |
| Age:                       | 67                      | Total Death Benefit     | 415,560 |
| Tax File Number:           | Provided                |                         |         |
| Date Joined Fund:          | 24/02/2006              |                         |         |
| Service Period Start Date: | 24/02/2006              |                         |         |
| Date Left Fund:            |                         |                         |         |
| Member Code:               | SELMAR00004P            |                         |         |
| Account Start Date         | 24/02/2006              |                         |         |
| Account Phase:             | Retirement Phase        |                         |         |
| Account Description:       | Account Based Pension 2 |                         |         |

| Your Balance               |         | Your Detailed Account Summary                 |           |           |
|----------------------------|---------|---|-----------|-----------|
| Total Benefits             | 415,560 |   | This Year | Last Year |
| Preservation Components    |         | Opening balance at 01/07/2017                 | 295,506   | 279,279   |
| Preserved                  |         | Increases to Member account during the period |           |           |
| Unrestricted Non Preserved | 415,560 | Employer Contributions                        |           |           |
| Restricted Non Preserved   |         | Personal Contributions (Concessional)         |           |           |
| Tax Components             |         | Personal Contributions (Non Concessional)     |           |           |
| Tax Free (99.67%)          | 165,759 | Government Co-Contributions                   |           |           |
| Taxable                    | 249.801 | Other Contributions                           |           |           |
|                            | - ,     | Proceeds of Insurance Policies                |           |           |
| Investment Earnings Rate   | 38%     | Transfers In                                  |           |           |
| <b></b>                    |         | Net Earnings                                  | 141,625   | 29,898    |
|                            |         | Internal Transfer In                          |           |           |



| Increases to Member account during the period |                  |         |
|---|------------------|---------|
| Employer Contributions                        |                  |         |
| Personal Contributions (Concessional)         |                  |         |
| Personal Contributions (Non Concessional)     |                  |         |
| Government Co-Contributions                   |                  |         |
| Other Contributions                           |                  |         |
| Proceeds of Insurance Policies                |                  |         |
| Transfers In                                  |                  |         |
| Net Earnings                                  | 141,625          | 29,898  |
| Internal Transfer In                          |                  |         |
| Decreases to Member account during the period |                  |         |
| Pensions Paid                                 | <b>W3</b> 21,532 | 13,960  |
| Contributions Tax                             |                  |         |
| Income Tax                                    | 39               | (289)   |
| No TFN Excess Contributions Tax               |                  |         |
| Excess Contributions Tax                      |                  |         |
| Refund Excess Contributions                   |                  |         |
| Division 293 Tax                              |                  |         |
| Insurance Policy Premiums Paid                |                  |         |
| Management Fees                               |                  |         |
| Member Expenses                               |                  |         |
| Benefits Paid/Transfers Out                   |                  |         |
| Superannuation Surcharge Tax                  |                  |         |
| Internal Transfer Out                         |                  |         |
| Closing balance at 30/06/2018                 | 415,560          | 295,506 |

### **Members Statement**

#### Margaret Selden PO Box 501 Balcatta, Western Australia, 6914, Australia

| Your Details               |                         | Nominated Beneficiaries | N/A |
|----------------------------|-------------------------|-------------------------|-----|
| Date of Birth :            | 29/01/1951              | Vested Benefits         |     |
| Age:                       | 67                      | Total Death Benefit     |     |
| Tax File Number:           | Provided                |                         |     |
| Date Joined Fund:          | 24/02/2006              |                         |     |
| Service Period Start Date: | 01/07/2015              |                         |     |
| Date Left Fund:            |                         |                         |     |
| Member Code:               | SELMAR00006P            |                         |     |
| Account Start Date         | 01/07/2016              |                         |     |
| Account Phase:             | Retirement Phase        |                         |     |
| Account Description:       | Account Based Pension 3 |                         |     |
|                            |                         |                         |     |

| Your Balance               |       | Your Detailed Account Summary                 |           |           |
|----------------------------|-------|---|-----------|-----------|
| Total Benefits             |       |   | This Year | Last Year |
|                            |       | Opening balance at 01/07/2017                 |           |           |
| Preservation Components    |       |   |           |           |
| Preserved                  | (502) | Increases to Member account during the period |           |           |
| Unrestricted Non Preserved | 502   | Employer Contributions                        |           |           |
| Restricted Non Preserved   |       | Personal Contributions (Concessional)         |           |           |
| Tax Components             |       | Personal Contributions (Non Concessional)     |           |           |
| Tax Free (5.96%)           |       | Government Co-Contributions                   |           |           |
| Taxable                    |       | Other Contributions                           |           |           |
|                            | 201   | Proceeds of Insurance Policies                |           |           |
| Investment Earnings Rate   | 0%    | Transfers In                                  |           |           |
|                            |       | Net Earnings                                  |           |           |
| 4                          |       | Internal Transfer In                          |           | 5         |
| 2.0 -                      |       | Decreases to Member account during the period |           |           |
| 1.9 -                      |       | Pensions Paid                                 |           | 5         |
| 1.8 -                      |       | Contributions Tax                             |           |           |
|                            |       | Income Tax                                    |           |           |
| 1.7 -                      |       | No TFN Excess Contributions Tax               |           |           |
| 1.6 -                      |       | Excess Contributions Tax                      |           |           |
| 1.5 -                      |       | Refund Excess Contributions                   |           |           |
| ,                          |       | Division 293 Tax                              |           |           |
| 1.4 -                      |       | Insurance Policy Premiums Paid                |           |           |
| 1.3 -                      |       | Management Fees                               |           |           |
|                            |       | Member Expenses                               |           |           |
| 1.2 -                      |       | Benefits Paid/Transfers Out                   |           |           |
| 1.1 -                      |       | Superannuation Surcharge Tax                  |           |           |
| 1.0 -                      |       | Internal Transfer Out                         |           |           |
| 2018 203                   | 17    | Closing balance at 30/06/2018                 | 0         |           |



### **Members Statement**

#### Margaret Selden PO Box 501 Balcatta, Western Australia, 6914, Australia

| Your Details               |                         | Nominated Beneficiaries | N/A |
|----------------------------|-------------------------|-------------------------|-----|
| Date of Birth :            | 29/01/1951              | Vested Benefits         |     |
| Age:                       | 67                      | Total Death Benefit     |     |
| Tax File Number:           | Provided                |                         |     |
| Date Joined Fund:          | 24/02/2006              |                         |     |
| Service Period Start Date: | 01/07/2015              |                         |     |
| Date Left Fund:            |                         |                         |     |
| Member Code:               | SELMAR00007P            |                         |     |
| Account Start Date         | 08/06/2017              |                         |     |
| Account Phase:             | Retirement Phase        |                         |     |
| Account Description:       | Account Based Pension 4 |                         |     |
|                            |                         |                         |     |

| Your Balance               |      | Your Detailed Account Summary                 |           |           |
|----------------------------|------|---|-----------|-----------|
| Total Benefits             |      |   | This Year | Last Year |
| Preservation Components    |      | Opening balance at 01/07/2017                 |           |           |
| Preserved                  | (20) | Increases to Member account during the period |           |           |
| Unrestricted Non Preserved | 20   | Employer Contributions                        |           |           |
| Restricted Non Preserved   |      | Personal Contributions (Concessional)         |           |           |
| Tax Components             |      | Personal Contributions (Non Concessional)     |           |           |
| Tax Free (100.00%)         |      | Government Co-Contributions                   |           |           |
| Taxable                    |      | Other Contributions                           |           |           |
|                            | 0.04 | Proceeds of Insurance Policies                |           |           |
| Investment Earnings Rate   | 0%   | Transfers In                                  |           |           |
| [                          |      | Net Earnings                                  |           |           |
|                            |      | Internal Transfer In                          |           |           |
| 2.0 -                      |      | Decreases to Member account during the period |           |           |
| 1.9 -                      |      | Pensions Paid                                 |           |           |
| 1.8 -                      |      | Contributions Tax                             |           |           |
|                            |      | Income Tax                                    |           |           |
| 1.7 -                      |      | No TFN Excess Contributions Tax               |           |           |
| 1.6 -                      |      | Excess Contributions Tax                      |           |           |
|                            |      | Refund Excess Contributions                   |           |           |
| 1.5 -                      |      | Division 293 Tax                              |           |           |
| 1.4 -                      |      | Insurance Policy Premiums Paid                |           |           |
| 1.3 -                      |      | Management Fees                               |           |           |
|                            |      | Member Expenses                               |           |           |
| 1.2 -                      |      | Benefits Paid/Transfers Out                   |           |           |
| 1.1 -                      |      | Superannuation Surcharge Tax                  |           |           |
| 1.0 -                      |      | Internal Transfer Out                         |           |           |
| 2018 201                   | 7    | Closing balance at 30/06/2018                 | 0         |           |

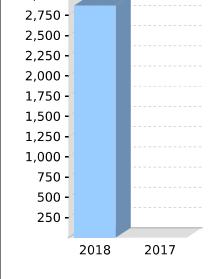


### **Members Statement**

#### Margaret Selden PO Box 501 Balcatta, Western Australia, 6914, Australia

| Your Details               |                    | Nominated Beneficiaries | N/A   |
|----------------------------|--------------------|-------------------------|-------|
| Date of Birth :            | 29/01/1951         | Vested Benefits         | 2,872 |
| Age:                       | 67                 | Total Death Benefit     | 2,872 |
| Tax File Number:           | Provided           |                         |       |
| Date Joined Fund:          | 24/02/2006         |                         |       |
| Service Period Start Date: |                    |                         |       |
| Date Left Fund:            |                    |                         |       |
| Member Code:               | SELMAR00008A       |                         |       |
| Account Start Date         | 28/03/2018         |                         |       |
| Account Phase:             | Accumulation Phase |                         |       |
| Account Description:       | Accumulation       |                         |       |
|                            |                    |                         |       |

| Your Balance               |       | Your Detailed Account Summary                      |           |            |
|----------------------------|-------|--|-----------|------------|
| Total Benefits             | 2,872 |  | This Year | Last Year  |
| Preservation Components    |       | Opening balance at 01/07/2017                      |           |            |
| Preserved                  |       | Increases to Member account during the period      |           |            |
| Unrestricted Non Preserved | 2,872 | Employer Contributions                             |           |            |
| Restricted Non Preserved   |       | Personal Contributions (Concessional)              |           |            |
| Tax Components             |       | Personal Contributions (Non Concessional)          | 2,475     | <b>C</b> 7 |
| Tax Free                   | 2,475 | Government Co-Contributions<br>Other Contributions |           |            |
| Taxable                    | 397   | Proceeds of Insurance Policies                     |           |            |
| Investment Earnings Rate   | 16%   | Transfers In                                       |           |            |
|                            |       | Net Earnings                                       | 304       |            |
|                            |       | Internal Transfer In                               |           |            |
| 3,000 -                    |       | Decreases to Member account during the period      |           |            |
| 2,750 -                    |       | Pensions Paid                                      |           |            |



|   | This Year | Last Year |
|---|-----------|-----------|
| Opening balance at 01/07/2017                 |           |           |
| Increases to Member account during the period |           |           |
| Employer Contributions                        |           |           |
| Personal Contributions (Concessional)         |           |           |
| Personal Contributions (Non Concessional)     | 2,475     | C7        |
| Government Co-Contributions                   |           |           |
| Other Contributions                           |           |           |
| Proceeds of Insurance Policies                |           |           |
| Transfers In                                  |           |           |
| Net Earnings                                  | 304       |           |
| Internal Transfer In                          |           |           |
| Decreases to Member account during the period |           |           |
| Pensions Paid                                 |           |           |
| Contributions Tax                             |           |           |
| Income Tax                                    | (93)      |           |
| No TFN Excess Contributions Tax               |           |           |
| Excess Contributions Tax                      |           |           |
| Refund Excess Contributions                   |           |           |
| Division 293 Tax                              |           |           |
| Insurance Policy Premiums Paid                |           |           |
| Management Fees                               |           |           |
| Member Expenses                               |           |           |
| Benefits Paid/Transfers Out                   |           |           |
| Superannuation Surcharge Tax                  |           |           |
| Internal Transfer Out                         |           |           |
| Closing balance at 30/06/2018                 | 2,872     | 0         |



# F18

#### MORA WEALTH ACCOUNTANTS

#### Margarets Super Fund

# **Investment Summary with Market Movement**

| Investme  | nt                               | Units        | Market        | Market                              | Average         | Accounting |             | Unrealised         | Realised   |
|-----------|----------------------------------|--------------|---------------|-------------------------------------|-----------------|------------|-------------|--------------------|------------|
|           |                                  |              | Price         | Value                               | Cost            | Cost       | Overall     | Current Year       | Movement   |
| Cash/Ban  | k Accounts                       |              |               |                                     |                 |            |             |                    |            |
|           | NAB - Cheque Account             |              | 47.530000     | 47.53 <mark>S11</mark>              | 47.53           | 47.53      |             |                    |            |
|           | NAB Trade 303032260              |              | 6,130.800000  | 6,130.80 <mark>S16</mark>           | 6,130.80        | 6,130.80   |             |                    |            |
|           | NAB Trade NT1912732005           |              | 85,897.710000 | 85,897 <b>.</b> 71 <mark>S19</mark> | 85,897.71       | 85,897.71  |             |                    |            |
|           |                                  |              |               | 92,076.04                           |                 | 92,076.04  |             |                    |            |
| Shares in | Listed Companies (Australia      | n)           |               | ·                                   |                 | ·          |             |                    |            |
| AWE.AX    | AWE Limited                      | 0.00         | 0.940000      | 0.00 🔨                              | 0.00            | 0.01       | (0.01)      | 0.00               | 0.00       |
| ARL.AX    | Ardea Resources Limited          | 5,000.00     | 0.780000      | 3,900.00                            | 1.07            | 5,359.97   | (1,459.97)  | (1,459.97)         | (949.92)   |
| AMI.AX    | Aurelia Metals Limited           | 316,900.00   | 0.570000      | 180,633.00                          | 0.06            | 20,318.06  | 160,314.94  | 137,096.77         | 41,288.40  |
| BWX.AX    | BWX Limited                      | 0.00         | 5.700000      | 0.00                                | 0.00            | 0.00       | 0.00        | 0.00               | (554.80)   |
| BLT.AX    | Benitec Biopharma Limited        | 0.00         | 0.135000      | 0.00                                | 0.00            | 0.00       | 0.00        | 764.95             | (1,544.85) |
| BOK.AX    | Black Oak Minerals Limited       | 26,667.00    | 0.000000      | 0.00                                | 0.31            | 8,266.73   | (8,266.73)  | 0.00               | 0.00       |
| CAT.AX    | Catapult Group International Ltd | 10,000.00    | 1.225000      | 12,250.00                           | 1.31            | 13,119.95  | (869.95)    | (869.95)           | 0.00       |
| CDB.AX    | Condor Blanco Mines Limited      | 5,000.00     | 0.009000      | 45.00                               | 0.24            | 1,214.95   | (1,169.95)  | 0.00               | 0.00       |
| FMG.AX    | Fortescue Metals Group Ltd       | 2,500.00     | 4.390000      | 10,975.00                           | 4.68            | 11,704.90  | (729.90)    | (729.90)           | 0.00       |
| GOR.AX    | Gold Road Resources Limited      | 55,300.00    | 0.740000      | 40,922.00                           | 0.24            | 13,006.59  | 27,915.41   | (23,199.65)        | 30,479.50  |
| HMX.AX    | Hammer Metals Limited            | 50,000.00    | 0.025000      | 1,250.00                            | 0.05            | 2,514.95   | (1,264.95)  | 2,155.00           | (3,834.90) |
| KIK.AX    | Kairiki Energy Limited           | 130,000.00   | 0.008000      | 1,040.00                            | 0.01            | 979.90     | 60.10       | 0.00               | 0.00       |
| LVH.AX    | Livehire Limited                 | 10,000.00    | 0.585000      | 5,850.00 <b>S20</b> -               | <b>S21</b> 0.68 | 6,769.95   | (919.95)    | (919.95)           | 0.00       |
| LYC.AX    | Lynas Corporation Limited        | 2,000.00     | 2.340000      | 4,680.00                            | 2.50            | 4,994.95   | (314.95)    | (314.95)           | 0.00       |
| MOY.AX    | Millennium Minerals Limited      | 113,734.00   | 0.190000      | 21,609.46                           | 0.10            | 11,226.81  | 10,382.65   | 568.67             | 0.00       |
| MEP.AX    | Minotaur Exploration Ltd         | 200,000.00   | 0.063000      | 12,600.00                           | 0.11            | 21,736.46  | (9,136.46)  | (3,400.00)         | 0.00       |
| MNY.AX    | Money3 Corporation Limited       | 1,000.00     | 1.950000      | 1,950.00                            | 1.69            | 1,689.42   | 260.58      | 260.44             | 0.00       |
| NAB.AX    | NATIONAL AUST. BANK FPO          | 1,000.00     | 27.410000     | 27,410.00                           | 30.94           | 30,944.00  | (3,534.00)  | (2,180.00)         | 0.00       |
| NST.AX    | Northern Star Resources Ltd      | 5,000.00     | 7.260000      | 36,300.00                           | 4.17            | 20,849.85  | 15,450.15   | 10,670.05          | 0.00       |
| PEX.AX    | Peel Mining Limited              | 10,000.00    | 0.475000      | 4,750.00                            | 0.60            | 6,019.95   | (1,269.95)  | (1,269.95)         | 0.00       |
| PLAUSA    | Plantation Capital Ltd           | 1,010,000.00 | 0.004000      | 4,040.00                            | 0.09            | 87,896.35  | (83,856.35) | 2,020.00           | 0.00       |
| RMS.AX    | Ramelius Resources Limited       | 132,500.00   | 0.580000      | 76,850.00                           | 0.28            | 37,647.15  | 39,202.85   | 16,197 <u>.</u> 55 | 0.00       |
| RDM.AX    | Red Metal Limited                | 155,543.00   | 0.135000      | 20,998.31                           | 0.10            | 16,084.81  | 4,913.50    | (42.65)            | 0.00       |
| RAP.AX    | Resapp Health Limited            | 20,000.00    | 0.135000      | 2,700.00                            | 0.14            | 2,814.95   | (114.95)    | (114 <u>.</u> 95)  | 0.00       |
| SCI.AX    | Silver City Minerals Limited     | 201,164.00   | 0.035000      | 7,040.74                            | 0.04            | 8,048.07   | (1,007.33)  | 2,287.52           | 3,619.06   |
| SRX.AX    | Sirtex Medical Limited           | 0.00         | 31.450000     | 0.00                                | 0.00            | 0.00       | 0.00        | 539.95             | 6,125.10   |

#### Margarets Super Fund

# **Investment Summary with Market Movement**

As at 30 June 2018

| Investmer | nt   | Units      | Market<br>Price | Market<br>Value                 | Average<br>Cost | Accounting<br>Cost | Overall    | Unrealised<br>Current Year | Realised<br>Movement |
|-----------|--|------------|-----------------|---------------------------------|-----------------|--------------------|------------|----------------------------|----------------------|
| SEA.AX    | Sundance Energy Australia Limited                | 75,000.00  | 0.076000        | 5,700.00                        | 0.07            | 5,494.95           | 205.05     | 205.05                     | 0.00                 |
| WPG.AX    | WPG Resources Ltd                                | 302,667.00 | 0.014000        | 4,237.34                        | 0.05            | 13,932.50          | (9,695.16) | (5,002.99)                 | 0.00                 |
| SOL.AX    | Washington H Soul Pattinson &<br>Company Limited | 1,000.00   | 20.690000       | 20,690 <b>.</b> 00 <b>S20-S</b> | <b>21</b> 19.53 | 19,529.95          | 1,160.05   | 1,160.05                   | 0.00                 |
| WES.AX    | Wesfarmers Limited (SRN<br>I0132959617)          | 700.00     | 49.360000       | 34,552.00                       | 42.45           | 29,712.65          | 4,839.35   | 4,839.35                   | 0.00                 |
|           |  |            |                 | 542,972.85 <mark>S21</mark>     |                 | 401,878.78         | 141,094.07 | 139,260.44                 | 74,627.58            |
|           |  |            |                 | 635,048.89                      |                 | 493,954.82         | 141,094.07 | 139,260.44                 | 74,627.58            |

\$213,888.02

As at 30 June 2018

|                |              |                 |              | Unrealised                     |                    |              |            |               |                         | Realised                    |  |  |
|----------------|--------------|-----------------|--------------|--------------------------------|--------------------|--------------|------------|---------------|-------------------------|-----------------------------|--|--|
| Investment     | Date         | Description     | Units        | Accounting<br>Cost<br>Movement | Market<br>Movement | Depreciation | Balance    | Consideration | Accounting<br>Cost Base | Accounting<br>Profit/(loss) |  |  |
| Ardea Resoui   | rces Limited |                 |              |                                |                    |              |            |               |                         |                             |  |  |
|                | 01/07/2017   | Opening Balance | 0.00         | 0.00                           | 0.00               | 0.00         | 0.00       | 0.00          | 0.00                    | 0.00                        |  |  |
|                | 30/05/2018   | Purchase        | 10,000.00    | 10,719.95                      | 0.00               | 0.00         | 10,719.95  | 0.00          | 0.00                    | 0.00                        |  |  |
|                | 20/06/2018   | Disposal        | (5,000.00)   | (5,359.98)                     | 0.00               | 0.00         | 5,359.97   | 4,410.05      | 5,359.98                | (949.93)                    |  |  |
|                | 30/06/2018   | Revaluation     | 0.00         | 0.00                           | (1,459.97)         | 0.00         | 3,900.00   | 0.00          | 0.00                    | 0.00                        |  |  |
|                | 30/06/2018   |                 | 5,000.00     | 5,359.97                       | (1,459.97)         | 0.00         | 3,900.00   | 4,410.05      | 5,359.98                | (949.93)                    |  |  |
| Aurelia Metals | s Limited    |                 |              |                                |                    |              |            |               |                         |                             |  |  |
|                | 01/07/2017   | Opening Balance | 665,099,00   | 0.00                           | 0.00               | 0.00         | 123,043.32 | 0.00          | 0.00                    | 0.00                        |  |  |
|                | 18/10/2017   | Disposal        | (43,633.00)  | (16,606.68)                    | 0.00               | 0.00         | 106,436,64 | 12,197.29     | 16,606,68               | (4,409.39)                  |  |  |
|                | 18/10/2017   | Writeback       | 0.00         | 0.00                           | (1,523.20)         | 0.00         | 104,913.44 | 0.00          | 0.00                    | 0.00                        |  |  |
|                | 19/10/2017   | Disposal        | (7,120,00)   | (2,702.64)                     | 0.00               | 0.00         | 102,210,80 | 1,993,60      | 2,702,64                | (709.04)                    |  |  |
|                | 19/10/2017   | Writeback       | 0.00         | 0.00                           | (248.55)           | 0.00         | 101,962.25 | 0.00          | 0.00                    | 0.00                        |  |  |
|                | 29/12/2017   | Disposal        | (26,032.00)  | (9,657.83)                     | 0.00               | 0.00         | 92,304.42  | 7,285.26      | 9,657.83                | (2,372.57)                  |  |  |
|                | 29/12/2017   | Writeback       | 0.00         | 0.00                           | (908.76)           | 0.00         | 91,395.66  | 0.00          | 0.00                    | 0.00                        |  |  |
|                | 03/01/2018   | Disposal        | (5,350.00)   | (1,930.93)                     | 0.00               | 0.00         | 89,464.73  | 1,496.35      | 1,930.93                | (434.58)                    |  |  |
|                | 03/01/2018   | Writeback       | 0.00         | 0.00                           | (186.77)           | 0.00         | 89,277.96  | 0.00          | 0.00                    | 0.00                        |  |  |
|                | 04/01/2018   | Disposal        | (55,669.00)  | (17,963.76)                    | 0.00               | 0.00         | 71,314.20  | 16,124.06     | 17,963.76               | (1,839.70)                  |  |  |
|                | 04/01/2018   | Writeback       | 0.00         | 0.00                           | (1,943.37)         | 0.00         | 69,370.83  | 0.00          | 0.00                    | 0.00                        |  |  |
|                | 04/01/2018   | Disposal        | (23,295.00)  | (6,441.12)                     | 0.00               | 0.00         | 62,929.71  | 6,515.43      | 6,441.12                | 74.31                       |  |  |
|                | 04/01/2018   | Writeback       | 0.00         | 0.00                           | (813.21)           | 0.00         | 62,116.50  | 0.00          | 0.00                    | 0.00                        |  |  |
|                | 06/02/2018   | Disposal        | (54,000.00)  | (13,775.92)                    | 0.00               | 0.00         | 48,340.58  | 18,340.05     | 13,775.92               | 4,564.13                    |  |  |
|                | 06/02/2018   | Writeback       | 0.00         | 0.00                           | (1,885.10)         | 0.00         | 46,455.48  | 0.00          | 0.00                    | 0.00                        |  |  |
|                | 27/03/2018   | Revaluation     | 0.00         | 0.00                           | 120,044.52         | 0.00         | 166,500.00 | 0.00          | 0.00                    | 0.00                        |  |  |
|                | 11/04/2018   | Disposal        | (11,593.00)  | (2,712.76)                     | 0.00               | 0.00         | 163,787.24 | 5,080.97      | 2,712.76                | 2,368.21                    |  |  |
|                | 11/04/2018   | Writeback       | 0.00         | 0.00                           | (404.70)           | 0.00         | 163,382.54 | 0.00          | 0.00                    | 0.00                        |  |  |
|                | 08/05/2018   | Disposal        | (38,407.00)  | (7,971.00)                     | 0.00               | 0.00         | 155,411.54 | 16,894.83     | 7,971.00                | 8,923.83                    |  |  |
|                | 08/05/2018   | Writeback       | 0.00         | 0.00                           | (1,340.76)         | 0.00         | 154,070.78 | 0.00          | 0.00                    | 0.00                        |  |  |
|                | 08/05/2018   | Disposal        | (100,000.00) | (9,327.85)                     | 0.00               | 0.00         | 144,742.93 | 44,451.05     | 9,327.85                | 35,123.20                   |  |  |
|                | 08/05/2018   | Writeback       | 0.00         | 0.00                           | (3,490.94)         | 0.00         | 141,251.99 | 0.00          | 0.00                    | 0.00                        |  |  |
|                | 25/06/2018   | Purchase        | 10,000.00    | 5,669.95                       | 0.00               | 0.00         | 146,921.94 | 0.00          | 0.00                    | 0.00                        |  |  |
|                | 25/06/2018   | Purchase        | 6,900.00     | 3,913.45                       | 0.00               | 0.00         | 150,835.39 | 0.00          | 0.00                    | 0.00                        |  |  |
|                | 30/06/2018   | Revaluation     | 0.00         | 0.00                           | 149,842.13         | 0.00         | 300,677.52 | 0.00          | 0.00                    | 0.00                        |  |  |
|                | 30/06/2018   | Revaluation     | 0.00         | 0.00                           | (120,044.52)       | 0.00         | 180,633.00 | 0.00          | 0.00                    | 0.00                        |  |  |
|                | 30/06/2018   |                 | 316,900.00   | (79,507.09)                    | 137,096.77         | 0.00         | 180,633.00 | 130,378.89    | 89,090.49               | 41,288.40                   |  |  |

MORA WEALTH ACCOUNTANTS

|               |                  |                 |             |                                | Unrealised         |              |           | Realised      |                         |                             | Total |
|---------------|------------------|-----------------|-------------|--------------------------------|--------------------|--------------|-----------|---------------|-------------------------|-----------------------------|-------|
| Investment    | Date             | Description     | Units       | Accounting<br>Cost<br>Movement | Market<br>Movement | Depreciation | Balance   | Consideration | Accounting<br>Cost Base | Accounting<br>Profit/(loss) |       |
| BWX Limited   |                  |                 |             |                                |                    |              |           |               |                         |                             |       |
|               | 09/11/2017       | Purchase        | 1,000.00    | 6,929.95                       | 0.00               | 0.00         | 6,929.95  | 0.00          | 0.00                    | 0.00                        |       |
|               | 08/03/2018       | Disposal        | (1,000.00)  | (6,929.95)                     | 0.00               | 0.00         | 0.00      | 5,110.05      | 6,929.95                | (1,819.90)                  |       |
|               | 10/05/2018       | Purchase        | 1,500.00    | 7,624.95                       | 0.00               | 0.00         | 7,624.95  | 0.00          | 0.00                    | 0.00                        |       |
|               | 14/06/2018       | Disposal        | (1,500.00)  | (7,624.95)                     | 0.00               | 0.00         | 0.00      | 8,890.05      | 7,624.95                | 1,265.10                    |       |
|               | 30/06/2018       |                 | 0.00        | 0.00                           | 0.00               | 0.00         | 0.00      | 14,000.10     | 14,554.90               | (554.80)                    |       |
| Benitec Bioph | narma Limited    |                 |             |                                |                    |              |           |               |                         |                             |       |
|               | 01/07/2017       | Opening Balance | 10,000.00   | 0.00                           | 0.00               | 0.00         | 1,250.00  | 0.00          | 0.00                    | 0.00                        |       |
|               | 27/03/2018       | Revaluation     | 0.00        | 0.00                           | 800.00             | 0.00         | 2,050.00  | 0.00          | 0.00                    | 0.00                        |       |
|               | 15/05/2018       | Purchase        | 20,000.00   | 3,414.95                       | 0.00               | 0.00         | 5,464.95  | 0.00          | 0.00                    | 0.00                        |       |
|               | 27/06/2018       | Disposal        | (30,000.00) | (5,429.90)                     | 0.00               | 0.00         | 35.05     | 3,885.05      | 5,429.90                | (1,544.85)                  |       |
|               | 27/06/2018       | Writeback       | 0.00        | 0.00                           | 764.95             | 0.00         | 800.00    | 0.00          | 0.00                    | 0.00                        |       |
|               | 30/06/2018       | Revaluation     | 0.00        | 0.00                           | (800.00)           | 0.00         | 0.00      | 0.00          | 0.00                    | 0.00                        |       |
|               | 30/06/2018       |                 | 0.00        | (2,014.95)                     | 764.95             | 0.00         | 0.00      | 3,885.05      | 5,429.90                | (1,544.85)                  |       |
| Black Oak Mi  | nerals Limited   |                 |             |                                |                    |              |           |               |                         |                             |       |
|               | 01/07/2017       | Opening Balance | 26,667.00   | 0.00                           | 0.00               | 0.00         | 0.00      | 0.00          | 0.00                    | 0.00                        |       |
|               | 30/06/2018       |                 | 26,667.00   | 0.00                           | 0.00               | 0.00         | 0.00      | 0.00          | 0.00                    | 0.00                        |       |
| Catapult Grou | up International | Ltd             |             |                                |                    |              |           |               |                         |                             |       |
|               | 06/06/2018       | Purchase        | 10,000.00   | 13,119.95                      | 0.00               | 0.00         | 13,119.95 | 0.00          | 0.00                    | 0.00                        |       |
|               | 30/06/2018       | Revaluation     | 0.00        | 0.00                           | (869.95)           | 0.00         | 12,250.00 | 0.00          | 0.00                    | 0.00                        |       |
|               | 30/06/2018       |                 | 10,000.00   | 13,119.95                      | (869.95)           | 0.00         | 12,250.00 | 0.00          | 0.00                    | 0.00                        |       |
| Condor Bland  | o Mines Limited  | I               |             |                                |                    |              |           |               |                         |                             |       |
|               | 01/07/2017       | Opening Balance | 5,000.00    | 0.00                           | 0.00               | 0.00         | 45.00     | 0.00          | 0.00                    | 0.00                        |       |
|               | 30/06/2018       |                 | 5,000.00    | 0.00                           | 0.00               | 0.00         | 45.00     | 0.00          | 0.00                    | 0.00                        |       |
| Fortescue Me  | etals Group Ltd  |                 |             |                                |                    |              |           |               |                         |                             |       |
|               | 10/11/2017       | Purchase        | 1,000.00    | 4,934.95                       | 0.00               | 0.00         | 4,934.95  | 0.00          | 0.00                    | 0.00                        |       |
|               | 27/03/2018       | Revaluation     | 0.00        | 0.00                           | (354.95)           | 0.00         | 4,580.00  | 0.00          | 0.00                    | 0.00                        |       |
|               | 29/03/2018       | Purchase        | 1,500.00    | 6,769.95                       | 0.00               | 0.00         | 11,349.95 | 0.00          | 0.00                    | 0.00                        |       |
|               | 30/06/2018       | Revaluation     | 0.00        | 0.00                           | (729.90)           | 0.00         | 10,620.05 | 0.00          | 0.00                    | 0.00                        |       |
|               | 30/06/2018       | Revaluation     | 0.00        | 0.00                           | 354.95             | 0.00         | 10,975.00 | 0.00          | 0.00                    | 0.00                        |       |
|               | 30/06/2018       |                 | 2,500.00    | 11,704.90                      | (729.90)           | 0.00         | 10,975.00 | 0.00          | 0.00                    | 0.00                        |       |
|               |                  |                 |             |                                |                    |              |           |               |                         |                             |       |

|                |                 |                 |              | Unrealised                     |                    |              |                   |               |                         |                             | Total |
|----------------|-----------------|-----------------|--------------|--------------------------------|--------------------|--------------|-------------------|---------------|-------------------------|-----------------------------|-------|
| Investment     | Date            | Description     | Units        | Accounting<br>Cost<br>Movement | Market<br>Movement | Depreciation | Balance           | Consideration | Accounting<br>Cost Base | Accounting<br>Profit/(loss) |       |
| Gold Road R    | esources Limite | d               |              |                                |                    |              |                   |               |                         |                             |       |
|                | 01/07/2017      | Opening Balance | 115,000.00   | 0.00                           | 0.00               | 0.00         | 77,050.00         | 0.00          | 0.00                    | 0.00                        |       |
|                | 12/10/2017      | Disposal        | (65,000.00)  | (16,918.30)                    | 0.00               | 0.00         | 60,131.70         | 47,397.80     | 16,918.30               | 30,479.50                   |       |
|                | 12/10/2017      | Writeback       | 0.00         | 0.00                           | (28,891.12)        | 0.00         | 31,240.58         | 0.00          | 0.00                    | 0.00                        |       |
|                | 27/03/2018      | Revaluation     | 0.00         | 0.00                           | 9,259.42           | 0.00         | 40,500.00         | 0.00          | 0.00                    | 0.00                        |       |
|                | 20/06/2018      | Purchase        | 5,300.00     | 3,989.95                       | 0.00               | 0.00         | 44,489.95         | 0.00          | 0.00                    | 0.00                        |       |
|                | 30/06/2018      | Revaluation     | 0.00         | 0.00                           | 5,691.47           | 0.00         | 50,181.42         | 0.00          | 0.00                    | 0.00                        |       |
|                | 30/06/2018      | Revaluation     | 0.00         | 0.00                           | (9,259.42)         | 0.00         | 40,922.00         | 0.00          | 0.00                    | 0.00                        |       |
|                | 30/06/2018      |                 | 55,300.00    | (12,928.35)                    | (23,199.65)        | 0.00         | 40,922.00         | 47,397.80     | 16,918.30               | 30,479.50                   |       |
| Hammer Met     | als Limited     |                 |              |                                |                    |              |                   |               |                         |                             |       |
|                | 01/07/2017      | Opening Balance | 100,000.00   | 0.00                           | 0.00               | 0.00         | 3,600.00          | 0.00          | 0.00                    | 0.00                        |       |
|                | 04/01/2018      | Purchase        | 50,000.00    | 2,514.95                       | 0.00               | 0.00         | 6,11 <b>4.</b> 95 | 0.00          | 0.00                    | 0.00                        |       |
|                | 27/03/2018      | Revaluation     | 0.00         | 0.00                           | (114.95)           | 0.00         | 6,000.00          | 0.00          | 0.00                    | 0.00                        |       |
|                | 15/05/2018      | Disposal        | (100,000.00) | (7,019.95)                     | 0.00               | 0.00         | (1,019.95)        | 3,185.05      | 7,019.95                | (3,834.90)                  |       |
|                | 15/05/2018      | Writeback       | 0.00         | 0.00                           | 2,279 <u>.</u> 97  | 0.00         | 1,260.02          | 0.00          | 0.00                    | 0.00                        |       |
|                | 30/06/2018      | Revaluation     | 0.00         | 0.00                           | (124.97)           | 0.00         | 1,135.05          | 0.00          | 0.00                    | 0.00                        |       |
|                | 30/06/2018      | Revaluation     | 0.00         | 0.00                           | 114.95             | 0.00         | 1,250.00          | 0.00          | 0.00                    | 0.00                        |       |
|                | 30/06/2018      |                 | 50,000.00    | (4,505.00)                     | 2,155.00           | 0.00         | 1,250.00          | 3,185.05      | 7,019.95                | (3,834.90)                  |       |
| Kairiki Energy | y Limited       |                 |              |                                |                    |              |                   |               |                         |                             |       |
|                | 01/07/2017      | Opening Balance | 130,000.00   | 0.00                           | 0.00               | 0.00         | 1,040.00          | 0.00          | 0.00                    | 0.00                        |       |
|                | 30/06/2018      |                 | 130,000.00   | 0.00                           | 0.00               | 0.00         | 1,040.00          | 0.00          | 0.00                    | 0.00                        |       |
| Livehire Limit | ed              |                 |              |                                |                    |              |                   |               |                         |                             |       |
|                | 06/06/2018      | Purchase        | 10,000.00    | 6,769.95                       | 0.00               | 0.00         | 6,769.95          | 0.00          | 0.00                    | 0.00                        |       |
|                | 30/06/2018      | Revaluation     | 0.00         | 0.00                           | (919.95)           | 0.00         | 5,850.00          | 0.00          | 0.00                    | 0.00                        |       |
|                | 30/06/2018      |                 | 10,000.00    | 6,769.95                       | (919.95)           | 0.00         | 5,850.00          | 0.00          | 0.00                    | 0.00                        |       |
| Lynas Corpor   | ration Limited  |                 |              |                                |                    |              |                   |               |                         |                             |       |
| ,              | 27/03/2018      | Purchase        | 2,000.00     | 4,994.95                       | 0.00               | 0.00         | 4,994.95          | 0.00          | 0.00                    | 0.00                        |       |
|                | 27/03/2018      | Revaluation     | 0.00         | 0.00                           | 85.05              | 0.00         | 5,080.00          | 0.00          | 0.00                    | 0.00                        |       |
|                | 30/06/2018      | Revaluation     | 0.00         | 0.00                           | (314.95)           | 0.00         | 4,765.05          | 0.00          | 0.00                    | 0.00                        |       |
|                | 30/06/2018      | Revaluation     | 0.00         | 0.00                           | (85.05)            | 0.00         | 4,680.00          | 0.00          | 0.00                    | 0.00                        |       |
|                | 30/06/2018      |                 | 2,000.00     | 4,994.95                       | (314.95)           | 0.00         | 4,680.00          | 0.00          | 0.00                    | 0.00                        |       |

|                       |                  |                 |            | Unrealised                     |                    |              |           |               |                         | Realised                    |  |  |  |
|-----------------------|------------------|-----------------|------------|--------------------------------|--------------------|--------------|-----------|---------------|-------------------------|-----------------------------|--|--|--|
| Investment            | Date             | Description     | Units      | Accounting<br>Cost<br>Movement | Market<br>Movement | Depreciation | Balance   | Consideration | Accounting<br>Cost Base | Accounting<br>Profit/(loss) |  |  |  |
| Mi <b>ll</b> ennium M | linerals Limited | •               |            |                                |                    | •            |           |               |                         |                             |  |  |  |
|                       | 01/07/2017       | Opening Balance | 113,734.00 | 0.00                           | 0.00               | 0.00         | 21,040.79 | 0.00          | 0.00                    | 0.00                        |  |  |  |
|                       | 27/03/2018       | Revaluation     | 0.00       | 0.00                           | 6,255.37           | 0.00         | 27,296.16 | 0.00          | 0.00                    | 0.00                        |  |  |  |
|                       | 30/06/2018       | Revaluation     | 0.00       | 0.00                           | 568.67             | 0.00         | 27,864.83 | 0.00          | 0.00                    | 0.00                        |  |  |  |
|                       | 30/06/2018       | Revaluation     | 0.00       | 0.00                           | (6,255.37)         | 0.00         | 21,609.46 | 0.00          | 0.00                    | 0.00                        |  |  |  |
|                       | 30/06/2018       |                 | 113,734.00 | 0.00                           | 568.67             | 0.00         | 21,609.46 | 0.00          | 0.00                    | 0.00                        |  |  |  |
| Minotaur Exp          | oration Ltd      |                 |            |                                |                    |              |           |               |                         |                             |  |  |  |
|                       | 01/07/2017       | Opening Balance | 200,000.00 | 0.00                           | 0.00               | 0.00         | 16,000.00 | 0.00          | 0.00                    | 0.00                        |  |  |  |
|                       | 27/03/2018       | Revaluation     | 0.00       | 0.00                           | (1,600.00)         | 0.00         | 14,400.00 | 0.00          | 0.00                    | 0.00                        |  |  |  |
|                       | 30/06/2018       | Revaluation     | 0.00       | 0.00                           | (3,400.00)         | 0.00         | 11,000.00 | 0.00          | 0.00                    | 0.00                        |  |  |  |
|                       | 30/06/2018       | Revaluation     | 0.00       | 0.00                           | 1,600.00           | 0.00         | 12,600.00 | 0.00          | 0.00                    | 0.00                        |  |  |  |
|                       | 30/06/2018       |                 | 200,000.00 | 0.00                           | (3,400.00)         | 0.00         | 12,600.00 | 0.00          | 0.00                    | 0.00                        |  |  |  |
| Money3 Corp           | oration Limited  |                 |            |                                |                    |              |           |               |                         |                             |  |  |  |
| , ,                   | 01/07/2017       | Opening Balance | 1.00       | 0.00                           | 0.00               | 0.00         | 1.28      | 0.00          | 0.00                    | 0.00                        |  |  |  |
|                       | 30/01/2018       | Purchase        | 999.00     | 1,688.28                       | 0.00               | 0.00         | 1,689.56  | 0.00          | 0.00                    | 0.00                        |  |  |  |
|                       | 27/03/2018       | Revaluation     | 0.00       | 0.00                           | 225.44             | 0.00         | 1,915.00  | 0.00          | 0.00                    | 0.00                        |  |  |  |
|                       | 30/06/2018       | Revaluation     | 0.00       | 0.00                           | 260.44             | 0.00         | 2,175.44  | 0.00          | 0.00                    | 0.00                        |  |  |  |
|                       | 30/06/2018       | Revaluation     | 0.00       | 0.00                           | (225.44)           | 0.00         | 1,950.00  | 0.00          | 0.00                    | 0.00                        |  |  |  |
|                       | 30/06/2018       |                 | 1,000.00   | 1,688.28                       | 260.44             | 0.00         | 1,950.00  | 0.00          | 0.00                    | 0.00                        |  |  |  |
| NATIONAL A            | UST. BANK FP     | C               |            |                                |                    |              |           |               |                         |                             |  |  |  |
|                       | 01/07/2017       | Opening Balance | 1,000.00   | 0.00                           | 0.00               | 0.00         | 29,590.00 | 0.00          | 0.00                    | 0.00                        |  |  |  |
|                       | 27/03/2018       | Revaluation     | 0.00       | 0.00                           | (950.00)           | 0.00         | 28,640.00 | 0.00          | 0.00                    | 0.00                        |  |  |  |
|                       | 30/06/2018       | Revaluation     | 0.00       | 0.00                           | (2,180.00)         | 0.00         | 26,460.00 | 0.00          | 0.00                    | 0.00                        |  |  |  |
|                       | 30/06/2018       | Revaluation     | 0.00       | 0.00                           | 950.00             | 0.00         | 27,410.00 | 0.00          | 0.00                    | 0.00                        |  |  |  |
|                       | 30/06/2018       |                 | 1,000.00   | 0.00                           | (2,180.00)         | 0.00         | 27,410.00 | 0.00          | 0.00                    | 0.00                        |  |  |  |
| Northern Star         | r Resources Ltd  |                 |            |                                |                    |              |           |               |                         |                             |  |  |  |
|                       | 01/07/2017       | Opening Balance | 3,500.00   | 0.00                           | 0.00               | 0.00         | 16,625.00 | 0.00          | 0.00                    | 0.00                        |  |  |  |
|                       | 11/01/2018       | Purchase        | 1,500.00   | 9,004.95                       | 0.00               | 0.00         | 25,629.95 | 0.00          | 0.00                    | 0.00                        |  |  |  |
|                       | 27/03/2018       | Revaluation     | 0.00       | 0.00                           | 8,420.05           | 0.00         | 34,050.00 | 0.00          | 0.00                    | 0.00                        |  |  |  |
|                       | 30/06/2018       | Revaluation     | 0.00       | 0.00                           | 10,670.05          | 0.00         | 44,720.05 | 0.00          | 0.00                    | 0.00                        |  |  |  |
|                       | 30/06/2018       | Revaluation     | 0.00       | 0.00                           | (8,420.05)         | 0.00         | 36,300.00 | 0.00          | 0.00                    | 0.00                        |  |  |  |
|                       | 30/06/2018       |                 | 5,000.00   | 9,004.95                       | 10,670.05          | 0.00         | 36,300.00 | 0.00          | 0.00                    | 0.00                        |  |  |  |

|                |                 |                 |              |                                | Unrealised         |              |           | Realised      |                         |                             | Total |
|----------------|-----------------|-----------------|--------------|--------------------------------|--------------------|--------------|-----------|---------------|-------------------------|-----------------------------|-------|
| Investment     | Date            | Description     | Units        | Accounting<br>Cost<br>Movement | Market<br>Movement | Depreciation | Balance   | Consideration | Accounting<br>Cost Base | Accounting<br>Profit/(loss) |       |
| Peel Mining L  | Limited         |                 |              |                                |                    |              |           |               |                         |                             |       |
|                | 15/05/2018      | Purchase        | 10,000.00    | 6,019.95                       | 0.00               | 0.00         | 6,019.95  | 0.00          | 0.00                    | 0.00                        |       |
|                | 30/06/2018      | Revaluation     | 0.00         | 0.00                           | (1,269.95)         | 0.00         | 4,750.00  | 0.00          | 0.00                    | 0.00                        |       |
|                | 30/06/2018      |                 | 10,000.00    | 6,019.95                       | (1,269.95)         | 0.00         | 4,750.00  | 0.00          | 0.00                    | 0.00                        |       |
| Plantation Ca  | apital Ltd      |                 |              |                                |                    |              |           |               |                         |                             |       |
|                | . 01/07/2017    | Opening Balance | 1,010,000.00 | 0.00                           | 0.00               | 0.00         | 2,020.00  | 0.00          | 0.00                    | 0.00                        |       |
|                | 30/06/2018      | Revaluation     | 0.00         | 0.00                           | 2,020.00           | 0.00         | 4,040.00  | 0.00          | 0.00                    | 0.00                        |       |
|                | 30/06/2018      |                 | 1,010,000.0  | 0.00                           | 2,020.00           | 0.00         | 4,040.00  | 0.00          | 0.00                    | 0.00                        |       |
| Ramelius Re    | sources Limited |                 | -,,-•••••    |                                | _,                 |              | .,        |               |                         |                             |       |
|                | 01/07/2017      | Opening Balance | 125,000.00   | 0.00                           | 0.00               | 0.00         | 56,250.00 | 0.00          | 0.00                    | 0.00                        |       |
|                | 27/03/2018      | Revaluation     | 0.00         | 0.00                           | 8,125.00           | 0.00         | 64,375.00 | 0.00          | 0.00                    | 0.00                        |       |
|                | 21/06/2018      | Purchase        | 7,500.00     | 4,402.45                       | 0.00               | 0.00         | 68,777.45 | 0.00          | 0.00                    | 0.00                        |       |
|                | 30/06/2018      | Revaluation     | 0.00         | 0.00                           | 16,197.55          | 0.00         | 84,975.00 | 0.00          | 0.00                    | 0.00                        |       |
|                | 30/06/2018      | Revaluation     | 0.00         | 0.00                           | (8,125.00)         | 0.00         | 76,850.00 | 0.00          | 0.00                    | 0.00                        |       |
|                | 30/06/2018      |                 | 132,500.00   | 4,402.45                       | 16,197.55          | 0.00         | 76,850.00 | 0.00          | 0.00                    | 0.00                        |       |
| Red Metal Lir  | mited           |                 |              |                                |                    |              |           |               |                         |                             |       |
|                | 01/07/2017      | Opening Balance | 55,799.00    | 0.00                           | 0.00               | 0.00         | 7,532.87  | 0.00          | 0.00                    | 0.00                        |       |
|                | 16/01/2018      | Purchase        | 34,201.00    | 5,150.10                       | 0.00               | 0.00         | 12,682.97 | 0.00          | 0.00                    | 0.00                        |       |
|                | 27/03/2018      | Revaluation     | 0.00         | 0.00                           | (3,232.97)         | 0.00         | 9,450.00  | 0.00          | 0.00                    | 0.00                        |       |
|                | 30/05/2018      | Purchase        | 38,500.00    | 4,827.45                       | 0.00               | 0.00         | 14,277.45 | 0.00          | 0.00                    | 0.00                        |       |
|                | 20/06/2018      | Purchase        | 27,043.00    | 3,530.54                       | 0.00               | 0.00         | 17,807.99 | 0.00          | 0.00                    | 0.00                        |       |
|                | 30/06/2018      | Revaluation     | 0.00         | 0.00                           | (42.65)            | 0.00         | 17,765.34 | 0.00          | 0.00                    | 0.00                        |       |
|                | 30/06/2018      | Revaluation     | 0.00         | 0.00                           | 3,232.97           | 0.00         | 20,998.31 | 0.00          | 0.00                    | 0.00                        |       |
|                | 30/06/2018      |                 | 155,543.00   | 13,508.09                      | (42.65)            | 0.00         | 20,998.31 | 0.00          | 0.00                    | 0.00                        |       |
| Resapp Heal    | th Limited      |                 |              |                                |                    |              |           |               |                         |                             |       |
|                | 01/07/2017      | Opening Balance | 0.00         | 0.00                           | 0.00               | 0.00         | 0.00      | 0.00          | 0.00                    | 0.00                        |       |
|                | 22/05/2018      | Purchase        | 20,000.00    | 2,814.95                       | 0.00               | 0.00         | 2,814.95  | 0.00          | 0.00                    | 0.00                        |       |
|                | 30/06/2018      | Revaluation     | 0.00         | 0.00                           | (114.95)           | 0.00         | 2,700.00  | 0.00          | 0.00                    | 0.00                        |       |
|                | 30/06/2018      |                 | 20,000.00    | 2,814.95                       | (114.95)           | 0.00         | 2,700.00  | 0.00          | 0.00                    | 0.00                        |       |
| Silver City Mi | inerals Limited |                 |              |                                | . ,                |              | -         |               |                         |                             |       |
| ,              | 01/07/2017      | Opening Balance | 275,000,00   | 0.00                           | 0.00               | 0.00         | 5,225.00  | 0.00          | 0.00                    | 0.00                        |       |
|                | 12/10/2017      | Disposal        | (125,000.00) | (4,644.93)                     | 0.00               | 0.00         | 580.07    | 5,730.05      | 4,644.93                | 1,085.12                    |       |
|                | 12/10/2017      | Writeback       | 0.00         | 0.00                           | 1,497.66           | 0.00         | 2,077.73  | 0.00          | 0.00                    | 0.00                        |       |
|                | 13/03/2018      | Disposal        | (75,000.00)  | (2,063.70)                     | 0.00               | 0.00         | 14.03     | 3,435.05      | 2,063.70                | 1,371.35                    |       |

|                |                           | Description     |             |                                | Unrealised         |              | Realised  |               |                         | Total                       |  |
|----------------|---------------------------|-----------------|-------------|--------------------------------|--------------------|--------------|-----------|---------------|-------------------------|-----------------------------|--|
| Investment     | Date                      |                 | Units       | Accounting<br>Cost<br>Movement | Market<br>Movement | Depreciation | Balance   | Consideration | Accounting<br>Cost Base | Accounting<br>Profit/(loss) |  |
|                | 13/03/2018                | Writeback       | 0.00        | 0.00                           | 898.60             | 0.00         | 912.63    | 0.00          | 0.00                    | 0.00                        |  |
|                | 27/03/2018                | Revaluation     | 0.00        | 0.00                           | 2,612.37           | 0.00         | 3,525.00  | 0.00          | 0.00                    | 0.00                        |  |
|                | 16/05/2018                | Disposal        | (25,836.00) | (623.93)                       | 0.00               | 0.00         | 2,901.07  | 992.65        | 623.93                  | 368.72                      |  |
|                | 16/05/2018                | Writeback       | 0.00        | 0.00                           | 309.55             | 0.00         | 3,210.62  | 0.00          | 0.00                    | 0.00                        |  |
|                | 18/05/2018                | Disposal        | (9,036.00)  | (218.21)                       | 0.00               | 0.00         | 2,992.41  | 355.53        | 218.21                  | 137.32                      |  |
|                | 18/05/2018                | Writeback       | 0.00        | 0.00                           | 108.26             | 0.00         | 3,100.67  | 0.00          | 0.00                    | 0.00                        |  |
|                | 21/05/2018                | Disposal        | (38,964.00) | (940.96)                       | 0.00               | 0.00         | 2,159.71  | 1,597.52      | 940.96                  | 656.56                      |  |
|                | 21/05/2018                | Writeback       | 0.00        | 0.00                           | 466.83             | 0.00         | 2,626.54  | 0.00          | 0.00                    | 0.00                        |  |
|                | 30/05/2018                | Purchase        | 150,000.00  | 6,019.95                       | 0.00               | 0.00         | 8,646.49  | 0.00          | 0.00                    | 0.00                        |  |
|                | 31/05/2018                | Purchase        | 50,000.00   | 2,000.00                       | 0.00               | 0.00         | 10,646.49 | 0.00          | 0.00                    | 0.00                        |  |
|                | 30/06/2018                | Revaluation     | 0.00        | 0.00                           | (993.38)           | 0.00         | 9,653.11  | 0.00          | 0.00                    | 0.00                        |  |
|                | 30/06/2018                | Revaluation     | 0.00        | 0.00                           | (2,612.37)         | 0.00         | 7,040.74  | 0.00          | 0.00                    | 0.00                        |  |
|                | 30/06/2018                |                 | 201,164.00  | (471.78)                       | 2,287.52           | 0.00         | 7,040.74  | 12,110.80     | 8,491.73                | 3,619.07                    |  |
| Sirtex Medical | Limited                   |                 |             |                                |                    |              |           |               |                         |                             |  |
|                | 01/07/2017                | Opening Balance | 500.00      | 0.00                           | 0.00               | 0.00         | 8,125.00  | 0.00          | 0.00                    | 0.00                        |  |
|                | 27/03/2018                | Revaluation     | 0.00        | 0.00                           | 5,730.00           | 0.00         | 13,855.00 | 0.00          | 0.00                    | 0.00                        |  |
|                | 14/06/2018                | Disposal        | (500.00)    | (8,664.95)                     | 0.00               | 0.00         | 5,190.05  | 14,790.05     | 8,664.95                | 6,125.10                    |  |
|                | 14/06/2018                | Writeback       | 0.00        | 0.00                           | 539.95             | 0.00         | 5,730.00  | 0.00          | 0.00                    | 0.00                        |  |
|                | 30/06/2018                | Revaluation     | 0.00        | 0.00                           | (5,730.00)         | 0.00         | 0.00      | 0.00          | 0.00                    | 0.00                        |  |
|                | 30/06/2018                |                 | 0.00        | (8,664.95)                     | 539.95             | 0.00         | 0.00      | 14,790.05     | 8,664.95                | 6,125.10                    |  |
| Sundance Ene   | ergy Austra <b>l</b> ia L | imited          |             |                                |                    |              |           |               |                         |                             |  |
|                | 17/05/2018                | Purchase        | 75,000.00   | 5,494.95                       | 0.00               | 0.00         | 5,494.95  | 0.00          | 0.00                    | 0.00                        |  |
|                | 30/06/2018                | Revaluation     | 0.00        | 0.00                           | 205.05             | 0.00         | 5,700.00  | 0.00          | 0.00                    | 0.00                        |  |
|                | 30/06/2018                |                 | 75,000.00   | 5,494.95                       | 205.05             | 0.00         | 5,700.00  | 0.00          | 0.00                    | 0.00                        |  |
| WPG Resourd    | ces Ltd                   |                 |             |                                |                    |              |           |               |                         |                             |  |
|                | 01/07/2017                | Opening Balance | 110,250,00  | 0.00                           | 0.00               | 0.00         | 4,630.50  | 0.00          | 0.00                    | 0.00                        |  |
|                | 30/01/2018                | Purchase        | 89,750.00   | 1,720.20                       | 0.00               | 0.00         | 6,350.70  | 0.00          | 0.00                    | 0.00                        |  |
|                | 12/02/2018                | Purchase        | 102,667.00  | 2,889.63                       | 0.00               | 0.00         | 9,240.33  | 0.00          | 0.00                    | 0.00                        |  |
|                | 27/03/2018                | Revaluation     | 0.00        | 0.00                           | (1,068.32)         | 0.00         | 8,172.01  | 0.00          | 0.00                    | 0.00                        |  |
|                | 30/06/2018                | Revaluation     | 0.00        | 0.00                           | (4,700.32)         | 0.00         | 3,471.69  | 0.00          | 0.00                    | 0.00                        |  |
|                | 30/06/2018                | Revaluation     | 0.00        | 0.00                           | (302.67)           | 0.00         | 3,169.02  | 0.00          | 0.00                    | 0.00                        |  |
|                | 30/06/2018                | Revaluation     | 0.00        | 0.00                           | 1,068.32           | 0.00         | 4,237.34  | 0.00          | 0.00                    | 0.00                        |  |
|                | 30/06/2018                |                 | 302,667.00  | 4,609.83                       | (5,002.99)         | 0.00         | 4,237.34  | 0.00          | 0.00                    | 0.00                        |  |

|                             | Description     |          |                                | Unrealised         |              |           |               |                         | Total                       |            |
|-----------------------------|-----------------|----------|--------------------------------|--------------------|--------------|-----------|---------------|-------------------------|-----------------------------|------------|
| Investment Date             |                 | Units    | Accounting<br>Cost<br>Movement | Market<br>Movement | Depreciation | Balance   | Consideration | Accounting<br>Cost Base | Accounting<br>Profit/(loss) |            |
| Washington H Soul Pattinson | & Company       |          |                                |                    |              |           |               |                         |                             |            |
| 08/06/2018                  | Purchase        | 1,000.00 | 19,529.95                      | 0.00               | 0.00         | 19,529.95 | 0.00          | 0.00                    | 0.00                        |            |
| 30/06/2018                  | Revaluation     | 0.00     | 0.00                           | 1,160.05           | 0.00         | 20,690.00 | 0.00          | 0.00                    | 0.00                        |            |
| 30/06/2018                  |                 | 1,000.00 | 19,529.95                      | 1,160.05           | 0.00         | 20,690.00 | 0.00          | 0.00                    | 0.00                        |            |
| Wesfarmers Limited (SRN I01 | 32959617)       |          |                                |                    |              |           |               |                         |                             |            |
| 01/07/2017                  | Opening Balance | 0.00     | 0.00                           | 0.00               | 0.00         | 0.00      | 0.00          | 0.00                    | 0.00                        |            |
| 07/02/2018                  | Purchase        | 700.00   | 29,712.65                      | 0.00               | 0.00         | 29,712.65 | 0.00          | 0.00                    | 0.00                        |            |
| 27/03/2018                  | Revaluation     | 0.00     | 0.00                           | (522.65)           | 0.00         | 29,190.00 | 0.00          | 0.00                    | 0.00                        |            |
| 30/06/2018                  | Revaluation     | 0.00     | 0.00                           | 4,839.35           | 0.00         | 34,029.35 | 0.00          | 0.00                    | 0.00                        |            |
| 30/06/2018                  | Revaluation     | 0.00     | 0.00                           | 522.65             | 0.00         | 34,552.00 | 0.00          | 0.00                    | 0.00                        |            |
| 30/06/2018                  |                 | 700.00   | 29,712.65                      | 4,839.35           | 0.00         | 34,552.00 | 0.00          | 0.00                    | 0.00                        |            |
| Total Market Movement       |                 |          |                                | 139,260.44         |              |           |               |                         | 74,627.59                   | 213,888.03 |

For the period:1 July 2017 to 30 June 2018

| nvestment                 |                           | Acc          | ounting Treatme | nt        |                             |                       |                      |                      | Tax Treatmo      | ent                         |                |                |
|---------------------------|---------------------------|--------------|-----------------|-----------|-----------------------------|-----------------------|----------------------|----------------------|------------------|-----------------------------|----------------|----------------|
| Purchase<br>Contract Date | Disposal<br>Contract Date | Units        | Cost            | Proceeds  | Accounting<br>Profit/(Loss) | Adjusted<br>Cost Base | Reduced<br>Cost Base | Indexed<br>Cost Base | Indexed<br>Gains | Discounted<br>Gains (Gross) | Other<br>Gains | Capita<br>Loss |
| Shares in Lis             | ted Companies             | (Australian) |                 |           |                             |                       |                      |                      |                  |                             |                |                |
| Ardea Res                 | ources Limited            |              |                 |           |                             |                       |                      |                      |                  |                             |                |                |
| 28/05/2018                | 18/06/2018                | 5,000.00     | 5,359.98        | 4,410.05  | (949.93)                    | 5,359.98              | 5,359.98             | 0.00                 | 0.00             | 0.00                        | 0.00           | (949.93        |
|                           |                           | 5,000.00     | 5,359.98        | 4,410.05  | (949.93)                    | 5,359.98              | 5,359.98             | 0.00                 | 0.00             | 0.00                        | 0.00           | (949.93        |
| Aurelia Me                | etals Limited             |              |                 |           |                             |                       |                      |                      |                  |                             |                |                |
| 29/11/2012                | 16/10/2017                | 43,633.00    | 16,606.68       | 12,197.29 | (4,409.39)                  | 16,606.68             | 16,606.68            | 0.00                 | 0.00             | 0.00                        | 0.00           | (4,409.39      |
| 29/11/2012                | 17/10/2017                | 753.00       | 279.36          | 210.84    | (68.52)                     | 279.36                | 279.36               | 0.00                 | 0.00             | 0.00                        | 0.00           | (68.52         |
| 29/11/2012                | 17/10/2017                | 6,367.00     | 2,423.27        | 1,782.76  | (640.51)                    | 2,423.27              | 2,423.27             | 0.00                 | 0.00             | 0.00                        | 0.00           | (640.51        |
| 29/11/2012                | 27/12/2017                | 26,032.00    | 9,657.83        | 7,285.26  | (2,372.57)                  | 9,657.83              | 9,657.83             | 0.00                 | 0.00             | 0.00                        | 0.00           | (2,372.57      |
| 07/12/2014                | 29/12/2017                | 2,135.00     | 738.17          | 597.14    | (141.03)                    | 738.17                | 738.17               | 0.00                 | 0.00             | 0.00                        | 0.00           | (141.03        |
| 29/11/2012                | 29/12/2017                | 3,215.00     | 1,192.76        | 899.21    | (293.55)                    | 1,192.76              | 1,192.76             | 0.00                 | 0.00             | 0.00                        | 0.00           | (293.55        |
| 07/12/2014                | 02/01/2018                | 17,865.00    | 6,176.78        | 5,174.45  | (1,002.33)                  | 6,176.78              | 6,176.78             | 0.00                 | 0.00             | 0.00                        | 0.00           | (1,002.33      |
| 06/02/2013                | 02/01/2018                | 17,804.00    | 5,172.03        | 5,156.78  | (15.25)                     | 5,172.03              | 5,172.03             | 0.00                 | 0.00             | 0.00                        | 0.00           | (15.25         |
| 26/11/2012                | 02/01/2018                | 20,000.00    | 6,614.95        | 5,792.83  | (822.12)                    | 6,614.95              | 6,614.95             | 0.00                 | 0.00             | 0.00                        | 0.00           | (822.12        |
| 04/07/2014                | 02/01/2018                | 11,099.00    | 2,898.20        | 3,104.30  | 206.10                      | 2,898.20              | 2,898.20             | <b>S22-S23</b> 0.00  | 0.00             | 206.10                      | 0.00           | 0.0            |
| 06/02/2013                | 02/01/2018                | 12,196.00    | 3,542.92        | 3,411.13  | (131.79)                    | 3,542.92              | 3,542.92             | 0.00                 | 0.00             | 0.00                        | 0.00           | (131.79        |
| 28/01/2015                | 02/02/2018                | 1,787.00     | 418.16          | 606.92    | 188.76                      | 418.16                | 418.16               | 0.00                 | 0.00             | 188.76                      | 0.00           | 0.0            |
| 04/07/2014                | 02/02/2018                | 2,213.00     | 577.87          | 751.60    | 173.74                      | 577.87                | 577.87               | 0.00                 | 0.00             | 173.74                      | 0.00           | 0.0            |
| 04/07/2014                | 02/02/2018                | 25,000.00    | 6,514.95        | 8,490.76  | 1,975.81                    | 6,514.95              | 6,514.95             | 0.00                 | 0.00             | 1,975.81                    | 0.00           | 0.0            |
| 29/08/2013                | 02/02/2018                | 25,000.00    | 6,264.95        | 8,490.76  | 2,225.81                    | 6,264.95              | 6,264.95             | 0.00                 | 0.00             | 2,225.81                    | 0.00           | 0.0            |
| 28/01/2015                | 09/04/2018                | 11,593.00    | 2,712.76        | 5,080.97  | 2,368.21                    | 2,712.76              | 2,712.76             | 0.00                 | 0.00             | 2,368.21                    | 0.00           | 0.0            |
| 02/08/2016                | 04/05/2018                | 23,450.00    | 4,704.95        | 10,315.41 | 5,610.46                    | 4,704.95              | 4,704.95             | 0.00                 | 0.00             | 5,610.46                    | 0.00           | 0.0            |
| 10/05/2016                | 04/05/2018                | 1,673.00     | 157.60          | 735.93    | 578.34                      | 157.60                | 157.60               | 0.00                 | 0.00             | 578.34                      | 0.00           | 0.0            |

For the period:1 July 2017 to 30 June 2018

| nvestment                |                           | Acc          | ounting Treatme | ent        |                             |                       |                      |                       | Tax Treatme      | ent                         |                |               |
|--------------------------|---------------------------|--------------|-----------------|------------|-----------------------------|-----------------------|----------------------|-----------------------|------------------|-----------------------------|----------------|---------------|
| urchase<br>Contract Date | Disposal<br>Contract Date | Units        | Cost            | Proceeds   | Accounting<br>Profit/(Loss) | Adjusted<br>Cost Base | Reduced<br>Cost Base | Indexed<br>Cost Base  | Indexed<br>Gains | Discounted<br>Gains (Gross) | Other<br>Gains | Capita<br>Los |
| hares in List            | ed Companies              | (Australian) |                 |            |                             |                       |                      |                       |                  |                             |                |               |
| 28/01/2015               | 04/05/2018                | 13,284.00    | 3,108.46        | 5,843.49   | 2,735.03                    | 3,108.46              | 3,108.46 🔨           | 0.00                  | 0.00             | 2,735.03                    | 0.00           | 0.0           |
| 10/05/2016               | 08/05/2018                | 98,327.00    | 9,262.35        | 43,707.38  | 34,445.03                   | 9,262.35              | 9,262.35             | 0.00                  | 0.00             | 34,445.03                   | 0.00           | 0.00          |
| 13/07/2015               | 08/05/2018                | 1,673.00     | 65.49           | 743.67     | 678.17                      | 65.49                 | 65.49                | 0.00                  | 0.00             | 678.17                      | 0.00           | 0.0           |
|                          |                           | 365,099.00   | 89,090.49       | 130,378.88 | 41,288.40                   | 89,090.49             | 89,090.49            | 0.00                  | 0.00             | 51,185.46                   | 0.00           | (9,897.06     |
| BWX Limite               | ed                        |              |                 |            |                             |                       |                      |                       |                  |                             |                |               |
| 07/11/2017               | 06/03/2018                | 1,000.00     | 6,929.95        | 5,110.05   | (1,819.90)                  | 6,929.95              | 6,929.95             | 0.00                  | 0.00             | 0.00                        | 0.00           | (1,819.90     |
| 08/05/2018               | 12/06/2018                | 1,500.00     | 7,624.95        | 8,890.05   | 1,265.10                    | 7,624.95              | 7,624.95             | 0.00                  | 0.00             | 0.00                        | 1,265.10       | 0.00          |
|                          |                           | 2,500.00     | 14,554.90       | 14,000.10  | (554.80)                    | 14,554.90             | 14,554.90            | 0.00                  | 0.00             | 0.00                        | 1,265.10       | (1,819.90     |
| Benitec Bic              | pharma Limited            |              |                 |            |                             |                       |                      |                       |                  |                             |                |               |
| 08/05/2018               | 25/06/2018                | 20,000.00    | 3,414.95        | 2,590.03   | (824.92)                    | 3,414.95              | 3,414.95             | <b>22-S23</b><br>0.00 | 0.00             | 0.00                        | 0.00           | (824.92       |
| 13/04/2017               | 25/06/2018                | 10,000.00    | 2,014.95        | 1,295.02   | (719.93)                    | 2,014.95              | 2,014.95             | 0.00                  | 0.00             | 0.00                        | 0.00           | (719.93       |
|                          |                           | 30,000.00    | 5,429.90        | 3,885.05   | (1,544.85)                  | 5,429.90              | 5,429.90             | 0.00                  | 0.00             | 0.00                        | 0.00           | (1,544.85     |
| Gold Road                | Resources Limi            | ted          |                 |            |                             |                       |                      |                       |                  |                             |                |               |
| 13/05/2016               | 10/10/2017                | 15,000.00    | 6,600.00        | 10,937.95  | 4,337.95                    | 6,600.00              | 6,600.00             | 0.00                  | 0.00             | 4,337.95                    | 0.00           | 0.00          |
| 14/07/2014               | 10/10/2017                | 10,000.00    | 3,104.99        | 7,291.97   | 4,186.98                    | 3,104.99              | 3,104.99             | 0.00                  | 0.00             | 4,186.98                    | 0.00           | 0.00          |
| 07/04/2014               | 10/10/2017                | 40,000.00    | 7,213.31        | 29,167.88  | 21,954 <u>.</u> 57          | 7,213.31              | 7,213.31             | 0.00                  | 0.00             | 21,954.57                   | 0.00           | 0.00          |
|                          |                           | 65,000.00    | 16,918.30       | 47,397.80  | 30,479.50                   | 16,918.30             | 16,918.30            | 0.00                  | 0.00             | 30,479.50                   | 0.00           | 0.00          |
| Hammer M                 | etals Limited             |              |                 |            |                             |                       |                      |                       |                  |                             |                |               |
| 13/09/2016               | 11/05/2018                | 100,000.00   | 7,019.95        | 3,185.05   | (3,834.90)                  | 7,019.95              | 7,019.95             | 0.00                  | 0.00             | 0.00                        | 0.00           | (3,834.90     |
|                          |                           | 100,000.00   | 7,019.95        | 3,185.05   | (3,834.90)                  | 7,019.95              | 7,019.95             | 0.00                  | 0.00             | 0.00                        | 0.00           | (3,834.90     |

For the period:1 July 2017 to 30 June 2018

| nvestment                 |                           | Ace                | counting Treatme | ent               |                             |                       |                      |                      | Tax Treatme      | ent                         |                 |               |
|---------------------------|---------------------------|--------------------|------------------|-------------------|-----------------------------|-----------------------|----------------------|----------------------|------------------|-----------------------------|-----------------|---------------|
| Purchase<br>Contract Date | Disposal<br>Contract Date | Units              | Cost             | Proceeds          | Accounting<br>Profit/(Loss) | Adjusted<br>Cost Base | Reduced<br>Cost Base | Indexed<br>Cost Base | Indexed<br>Gains | Discounted<br>Gains (Gross) | Other<br>Gains  | Capita<br>Los |
| Shares in List            | ed Companies              | (Australian)       |                  |                   |                             |                       |                      |                      |                  |                             |                 |               |
| Silver City               | Minerals Limited          | k                  |                  |                   |                             |                       |                      |                      |                  |                             |                 |               |
| 25/10/2016                | 10/10/2017                | 25,000.00          | 729.98           | 1,146 <u>.</u> 01 | 416.03                      | 729.98                | 729.98 /             | 0.00                 | 0.00             | 0.00                        | 416 <u>.</u> 03 | 0.0           |
| 07/09/2016                | 10/10/2017                | 100,000.00         | 3,914.95         | 4,584.04          | 669.09                      | 3,914.95              | 3,914.95             | 0.00                 | 0.00             | 669.09                      | 0.00            | 0.0           |
| 16/03/2017                | 09/03/2018                | 25,000.00          | 603.74           | 1,145.02          | 541.28                      | 603.74                | 603.74               | 0.00                 | 0.00             | 0.00                        | 541.28          | 0.0           |
| 25/10/2016                | 09/03/2018                | 50,000 <u>.</u> 00 | 1,459.97         | 2,290.03          | 830.07                      | 1,459.97              | 1,459.97             | 0.00                 | 0.00             | 830.07                      | 0.00            | 0.0           |
| 16/03/2017                | 14/05/2018                | 25,836.00          | 623.93           | 992.65            | 368.72                      | 623.93                | 623.93               | 0.00                 | 0.00             | 368.72                      | 0.00            | 0.0           |
| 16/03/2017                | 16/05/2018                | 9,036.00           | 218 <u>.</u> 21  | 355.53            | 137.32                      | 218.21                | 218.21               | 0.00                 | 0.00             | 137.32                      | 0.00            | 0.0           |
| 16/03/2017                | 21/05/2018                | 38,964.00          | 940.96           | 1,597.52          | 656.56                      | 940.96                | 940.96               | 0.00                 | 0.00             | 656.56                      | 0.00            | 0.0           |
|                           |                           | 273,836.00         | 8,491.74         | 12,110.80         | 3,619.07                    | 8,491.74              | 8,491.74             | 0.00                 | 0.00             | 2,661.76                    | 957.31          | 0.0           |
| Sirtex Med                | ical Limited              |                    |                  |                   |                             |                       |                      | S22-S23              |                  |                             |                 |               |
| 16/03/2017                | 12/06/2018                | 500.00             | 8,664.95         | 14,790.05         | 6,125.10                    | 8,664.95              | 8,664.95             | 0.00                 | 0.00             | 6,125.10                    | 0.00            | 0.0           |
|                           |                           | 500.00             | 8,664.95         | 14,790.05         | 6,125.10                    | 8,664.95              | 8,664.95             | 0.00                 | 0.00             | 6,125.10                    | 0.00            | 0.0           |
|                           |                           | 841,935.00         | 155,530.21       | 230,157.78        | 74,627.59                   | 155,530.21            | 155,530.21           | 0.00                 | 0.00             | 90,451.82                   | 2,222.41        | (18,046.64    |
|                           |                           | 841,935.00         | 155,530.21       | 230,157.78        | 74,627.59                   | 155,530.21            | 155,530.21           | 0.00                 | 0.00             | 90,451.82                   | 2,222.41        | (18,046.64    |

For the period:1 July 2017 to 27 March 2018

|                | isposal<br>ontract Date<br>Companies | Units        | Cost      | Proceeds  | Accounting                  |                       | Dis des siste        | In dama d            | Inc. 1           |                             | Other          | 0              |
|----------------|--------------------------------------|--------------|-----------|-----------|-----------------------------|-----------------------|----------------------|----------------------|------------------|-----------------------------|----------------|----------------|
|                | Companies                            |              |           |           | Accounting<br>Profit/(Loss) | Adjusted<br>Cost Base | Reduced<br>Cost Base | Indexed<br>Cost Base | Indexed<br>Gains | Discounted<br>Gains (Gross) | Other<br>Gains | Capita<br>Loss |
| Aurelia Metals | Companie                             | (Australian) |           |           |                             |                       |                      |                      |                  |                             |                |                |
|                | s Limited                            |              |           |           |                             |                       |                      |                      |                  |                             |                |                |
| 29/11/2012 16  | 6/10/2017                            | 43,633.00    | 16,606.68 | 12,197.29 | (4,409.39)                  | 16,606.68             | 16,606.68            | 0.00                 | 0.00             | 0.00                        | 0.00           | (4,409.39      |
| 29/11/2012 17  | 7/10/2017                            | 753.00       | 279.36    | 210.84    | (68.52)                     | 279.36                | 279.36               | 0.00                 | 0.00             | 0.00                        | 0.00           | (68.52         |
| 29/11/2012 17  | 7/10/2017                            | 6,367.00     | 2,423.27  | 1,782.76  | (640.51)                    | 2,423.27              | 2,423.27             | 0.00                 | 0.00             | 0.00                        | 0.00           | (640.51        |
| 29/11/2012 27  | 27/12/2017                           | 26,032.00    | 9,657.83  | 7,285.26  | (2,372.57)                  | 9,657.83              | 9,657.83             | 0.00                 | 0.00             | 0.00                        | 0.00           | (2,372.57)     |
| 07/12/2014 29  | 29/12/2017                           | 2,135.00     | 738.17    | 597.14    | (141.03)                    | 738.17                | 738.17               | 0.00                 | 0.00             | 0.00                        | 0.00           | (141.03)       |
| 29/11/2012 29  | 29/12/2017                           | 3,215.00     | 1,192.76  | 899.21    | (293.55)                    | 1,192.76              | 1,192.76             | 0.00                 | 0.00             | 0.00                        | 0.00           | (293.55)       |
| 07/12/2014 02  | )2/01/2018                           | 17,865.00    | 6,176.78  | 5,174.45  | (1,002.33)                  | 6,176.78              | 6,176.78             | 0.00                 | 0.00             | 0.00                        | 0.00           | (1,002.33)     |
| 06/02/2013 02  | )2/01/2018                           | 17,804.00    | 5,172.03  | 5,156.78  | (15.25)                     | 5,172.03              | 5,172.03             | 0.00                 | 0.00             | 0.00                        | 0.00           | (15.25)        |
| 26/11/2012 02  | )2/01/2018                           | 20,000.00    | 6,614.95  | 5,792.83  | (822.12)                    | 6,614.95              | 6,614.95             | 0.00                 | 0.00             | 0.00                        | 0.00           | (822.12)       |
| 04/07/2014 02  | )2/01/2018                           | 11,099.00    | 2,898.20  | 3,104.30  | 206.10                      | 2,898.20              | 2,898.20             | 0.00                 | 0.00             | 206.10                      | 0.00           | 0.00           |
| 06/02/2013 02  | )2/01/2018                           | 12,196.00    | 3,542.92  | 3,411.13  | (131.79)                    | 3,542.92              | 3,542.92             | 0.00                 | 0.00             | 0.00                        | 0.00           | (131.79)       |
| 28/01/2015 02  | )2/02/2018                           | 1,787.00     | 418.16    | 606.92    | 188.76                      | 418.16                | 418.16               | 0.00                 | 0.00             | 188.76                      | 0.00           | 0.00           |
| 04/07/2014 02  | )2/02/2018                           | 2,213.00     | 577.87    | 751.60    | 173.74                      | 577.87                | 577.87               | 0.00                 | 0.00             | 173.74                      | 0.00           | 0.00           |
| 04/07/2014 02  | )2/02/2018                           | 25,000.00    | 6,514.95  | 8,490.76  | 1,975.81                    | 6,514.95              | 6,514.95             | 0.00                 | 0.00             | 1,975.81                    | 0.00           | 0.00           |
| 29/08/2013 02  | )2/02/2018                           | 25,000.00    | 6,264.95  | 8,490.76  | 2,225.81                    | 6,264.95              | 6,264.95             | 0.00                 | 0.00             | 2,225.81                    | 0.00           | 0.00           |
|                |                                      | 215,099.00   | 69,078.88 | 63,952.03 | (5,126.84)                  | 69,078.88             | 69,078.88            | 0.00                 | 0.00             | 4,770.22                    | 0.00           | (9,897.06      |
| BWX Limited    |                                      |              |           |           |                             |                       |                      |                      |                  |                             |                |                |
| 07/11/2017 06  | 06/03/2018                           | 1,000.00     | 6,929.95  | 5,110.05  | (1,819.90)                  | 6,929.95              | 6,929.95             | 0.00                 | 0.00             | 0.00                        | 0.00           | (1,819.90      |
|                |                                      | 1,000.00     | 6,929.95  | 5,110.05  | (1,819.90)                  | 6,929.95              | 6,929.95             | 0.00                 | 0.00             | 0.00                        | 0.00           | (1,819.90      |
| Gold Road Res  | esources Limit                       | ted          |           |           |                             |                       |                      |                      |                  |                             |                |                |
| 13/05/2016 10  | 0/10/2017                            | 15,000.00    | 6,600.00  | 10,937.95 | 4,337.95                    | 6,600.00              | 6,600.00             | 0.00                 | 0.00             | 4,337.95                    | 0.00           | 0.00           |

For the period:1 July 2017 to 27 March 2018

| Investment                |                           | Acc          | ounting Treatme | ent        |                             |                       |                      |                      | Tax Treatm       | ent                         |                |                 |
|---------------------------|---------------------------|--------------|-----------------|------------|-----------------------------|-----------------------|----------------------|----------------------|------------------|-----------------------------|----------------|-----------------|
| Purchase<br>Contract Date | Disposal<br>Contract Date | Units        | Cost            | Proceeds   | Accounting<br>Profit/(Loss) | Adjusted<br>Cost Base | Reduced<br>Cost Base | Indexed<br>Cost Base | Indexed<br>Gains | Discounted<br>Gains (Gross) | Other<br>Gains | Capital<br>Loss |
| Shares in List            | ted Companies             | (Australian) |                 |            |                             |                       |                      |                      |                  |                             |                |                 |
| 14/07/2014                | 10/10/2017                | 10,000.00    | 3,104.99        | 7,291.97   | 4,186.98                    | 3,104.99              | 3,104.99             | 0.00                 | 0.00             | 4,186.98                    | 0.00           | 0.00            |
| 07/04/2014                | 10/10/2017                | 40,000.00    | 7,213.31        | 29,167.88  | 21,954.57                   | 7,213.31              | 7,213.31             | 0.00                 | 0.00             | 21,954.57                   | 0.00           | 0.00            |
|                           |                           | 65,000.00    | 16,918.30       | 47,397.80  | 30,479.50                   | 16,918.30             | 16,918.30            | 0.00                 | 0.00             | 30,479.50                   | 9.50 0.00      | 0.00            |
| Silver City               | Minerals Limited          | d            |                 |            |                             |                       |                      |                      |                  |                             |                |                 |
| 25/10/2016                | 10/10/2017                | 25,000.00    | 729.98          | 1,146.01   | 416.03                      | 729.98                | 729.98               | 0.00                 | 0.00             | 0.00                        | 416.03         | 0.00            |
| 07/09/2016                | 10/10/2017                | 100,000.00   | 3,914.95        | 4,584.04   | 669.09                      | 3,914.95              | 3,914.95             | 0.00                 | 0.00             | 669.09                      | 0.00           | 0.00            |
| 16/03/2017                | 09/03/2018                | 25,000.00    | 603.74          | 1,145.02   | 541.28                      | 603.74                | 603.74               | 0.00                 | 0.00             | 0.00                        | 541.28         | 0.00            |
| 25/10/2016                | 09/03/2018                | 50,000.00    | 1,459.97        | 2,290.03   | 830.07                      | 1,459.97              | 1,459.97             | 0.00                 | 0.00             | 830.07                      | 0.00           | 0.00            |
|                           |                           | 200,000.00   | 6,708.64        | 9,165.10   | 2,456.47                    | 6,708.64              | 6,708.64             | 0.00                 | 0.00             | 1,499.16                    | 957.31         | 0.00            |
| _                         |                           | 481,099.00   | 99,635.77       | 125,624.98 | 25,989.23                   | 99,635.77             | 99,635.77            | 0.00                 | 0.00             | 36,748.88                   | 957.31         | (11,716.96)     |
|                           |                           | 481,099.00   | 99,635.77       | 125,624.98 | 25,989.23                   | 99,635.77             | 99,635.77            | 0.00                 | 0.00             | 36,748.88                   | 957.31         | (11,716.96)     |

#### For the period:28 March 2018 to 30 June 2018

| vestment               |                           | Acc          | ounting Treatme | nt        |                             |                       |                      |                      | Tax Treatme      | ent                         |                |               |
|------------------------|---------------------------|--------------|-----------------|-----------|-----------------------------|-----------------------|----------------------|----------------------|------------------|-----------------------------|----------------|---------------|
| rchase<br>ontract Date | Disposal<br>Contract Date | Units        | Cost            | Proceeds  | Accounting<br>Profit/(Loss) | Adjusted<br>Cost Base | Reduced<br>Cost Base | Indexed<br>Cost Base | Indexed<br>Gains | Discounted<br>Gains (Gross) | Other<br>Gains | Capita<br>Los |
| nares in List          | ed Companies              | (Australian) |                 |           |                             |                       |                      |                      |                  |                             |                |               |
| Ardea Res              | ources Limited            |              |                 |           |                             |                       |                      |                      |                  |                             |                |               |
| 28/05/2018             | 18/06/2018                | 5,000.00     | 5,359.98        | 4,410.05  | (949.93)                    | 5,359.98              | 5,359.98             | 0.00                 | 0.00             | 0.00                        | 0.00           | (949.9        |
|                        |                           | 5,000.00     | 5,359.98        | 4,410.05  | (949.93)                    | 5,359.98              | 5,359.98             | 0.00                 | 0.00             | 0.00                        | 0.00           | (949.9        |
| Aurelia Me             | tals Limited              |              |                 |           |                             |                       |                      |                      |                  |                             |                |               |
| 28/01/2015             | 09/04/2018                | 11,593.00    | 2,712.76        | 5,080.97  | 2,368.21                    | 2,712.76              | 2,712.76             | 0.00                 | 0.00             | 2,368.21                    | 0.00           | 0.            |
| 02/08/2016             | 04/05/2018                | 23,450.00    | 4,704.95        | 10,315.41 | 5,610.46                    | 4,704.95              | 4,704.95             | 0.00                 | 0.00             | 5,610.46                    | 0.00           | 0.0           |
| 10/05/2016             | 04/05/2018                | 1,673.00     | 157.60          | 735.93    | 578.34                      | 157.60                | 157.60               | 0.00                 | 0.00             | 578.34                      | 0.00           | 0.0           |
| 28/01/2015             | 04/05/2018                | 13,284.00    | 3,108.46        | 5,843.49  | 2,735.03                    | 3,108.46              | 3,108.46             | 0.00                 | 0.00             | 2,735.03                    | 0.00           | 0.            |
| 10/05/2016             | 08/05/2018                | 98,327.00    | 9,262.35        | 43,707.38 | 34,445.03                   | 9,262.35              | 9,262.35             | 0.00                 | 0.00             | 34,445.03                   | 0.00           | 0.            |
| 13/07/2015             | 08/05/2018                | 1,673.00     | 65.49           | 743.67    | 678.17                      | 65.49                 | 65.49                | 0.00                 | 0.00             | 678.17                      | 0.00           | 0.            |
|                        |                           | 150,000.00   | 20,011.61       | 66,426.85 | 46,415.24                   | 20,011.61             | 20,011.61            | 0.00                 | 0.00             | 46,415.24                   | 0.00           | 0.            |
| BWX Limite             | ed                        |              |                 |           |                             |                       |                      |                      |                  |                             |                |               |
| 08/05/2018             | 12/06/2018                | 1,500.00     | 7,624.95        | 8,890.05  | 1,265.10                    | 7,624.95              | 7,624.95             | 0.00                 | 0.00             | 0.00                        | 1,265.10       | 0.            |
|                        |                           | 1,500.00     | 7,624.95        | 8,890.05  | 1,265.10                    | 7,624.95              | 7,624.95             | 0.00                 | 0.00             | 0.00                        | 1,265.10       | 0.            |
| Benitec Bio            | opharma Limited           | l            |                 |           |                             |                       |                      |                      |                  |                             |                |               |
| 08/05/2018             | 25/06/2018                | 20,000.00    | 3,414.95        | 2,590.03  | (824.92)                    | 3,414.95              | 3,414.95             | 0.00                 | 0.00             | 0.00                        | 0.00           | (824.9        |
| 13/04/2017             | 25/06/2018                | 10,000.00    | 2,014.95        | 1,295.02  | (719.93)                    | 2,014.95              | 2,014.95             | 0.00                 | 0.00             | 0.00                        | 0.00           | (719.9        |
|                        |                           | 30,000.00    | 5,429.90        | 3,885.05  | (1,544.85)                  | 5,429.90              | 5,429.90             | 0.00                 | 0.00             | 0.00                        | 0.00           | (1,544.8      |
| Hammer M               | letals Limited            |              |                 |           |                             |                       |                      |                      |                  |                             |                |               |
| 13/09/2016             | 11/05/2018                | 100,000.00   | 7,019.95        | 3,185.05  | (3,834.90)                  | 7,019.95              | 7,019.95             | 0.00                 | 0.00             | 0.00                        | 0.00           | (3,834.9      |

For the period:28 March 2018 to 30 June 2018

| Investment                |                           | Acc          | ounting Treatme | ent        |                             |                       |                      |                      | Tax Treatme      | ent                         |                |                |
|---------------------------|---------------------------|--------------|-----------------|------------|-----------------------------|-----------------------|----------------------|----------------------|------------------|-----------------------------|----------------|----------------|
| Purchase<br>Contract Date | Disposal<br>Contract Date | Units        | Cost            | Proceeds   | Accounting<br>Profit/(Loss) | Adjusted<br>Cost Base | Reduced<br>Cost Base | Indexed<br>Cost Base | Indexed<br>Gains | Discounted<br>Gains (Gross) | Other<br>Gains | Capita<br>Loss |
| Shares in List            | ed Companies              | (Australian) |                 |            |                             |                       |                      |                      |                  |                             |                |                |
| -                         |                           | 100,000.00   | 7,019.95        | 3,185.05   | (3,834.90)                  | 7,019.95              | 7,019.95             | 0.00                 | 0.00             | 0.00                        | 0.00           | (3,834.90      |
| Silver City I             | Minerals Limited          | b            |                 |            |                             |                       |                      |                      |                  |                             |                |                |
| 16/03/2017                | 14/05/2018                | 25,836.00    | 623.93          | 992.65     | 368.72                      | 623.93                | 623.93               | 0.00                 | 0.00             | 368.72                      | 0.00           | 0.00           |
| 16/03/2017                | 16/05/2018                | 9,036.00     | 218.21          | 355.53     | 137.32                      | 218.21                | 218.21               | 0.00                 | 0.00             | 137.32                      | 0.00           | 0.00           |
| 16/03/2017                | 21/05/2018                | 38,964.00    | 940.96          | 1,597.52   | 656.56                      | 940.96                | 940.96               | 0.00                 | 0.00             | 656.56                      | 0.00           | 0.00           |
|                           |                           | 73,836.00    | 1,783.10        | 2,945.70   | 1,162.60                    | 1,783.10              | 1,783.10             | 0.00                 | 0.00             | 1,162.60                    | 0.00           | 0.00           |
| Sirtex Medi               | ical Limited              |              |                 |            |                             |                       |                      |                      |                  |                             |                |                |
| 16/03/2017                | 12/06/2018                | 500.00       | 8,664.95        | 14,790.05  | 6,125.10                    | 8,664.95              | 8,664.95             | 0.00                 | 0.00             | 6,125.10                    | 0.00           | 0.00           |
| -                         |                           | 500.00       | 8,664.95        | 14,790.05  | 6,125.10                    | 8,664.95              | 8,664.95             | 0.00                 | 0.00             | 6,125.10                    | 0.00           | 0.00           |
| -                         |                           | 360,836.00   | 55,894.44       | 104,532.80 | 48,638.36                   | 55,894.44             | 55,894.44            | 0.00                 | 0.00             | 53,702.94                   | 1,265.10       | (6,329.68      |
|                           |                           | 360,836.00   | 55,894.44       | 104,532.80 | 48,638.36                   | 55,894.44             | 55,894.44            | 0.00                 | 0.00             | 53,702.94                   | 1,265.10       | (6,329.68)     |

Loss carried forward: \$16,509 (P38) Total losses applied: \$22,838.68 Other gains: \$1,265.10 Net Capital Gains: (\$1,265.10 - \$22,838.68+ \$53,702.94)\*2/3 = **\$21,419.57** 

As at 30 June 2018

| nvestment     | Contract Date          | Units      | Cost              | Tax Deferred<br>/Depreciation | CGT Cost Base     | Market Value | Projected Profit<br>/(Loss) | Taxable Profit<br>Indexation | Taxable Profit<br>Discounted | Taxable Profi<br>Notiona |
|---------------|------------------------|------------|-------------------|-------------------------------|-------------------|--------------|-----------------------------|------------------------------|------------------------------|--------------------------|
| Shares in Lis | ted Companies (Au      | stralian)  |                   |                               |                   |              |                             |                              |                              |                          |
| Aurelia Me    | etals Limited          |            |                   |                               |                   |              |                             |                              |                              |                          |
|               | 13/07/2015             | 100,000.00 | 3,914 <b>.</b> 71 | 0.00                          | 3,914.71          | 57,000.0000  | 53,085.29                   | 0.00                         | 35,390.19                    | 0.00                     |
|               | 08/09/2015             | 200,000.00 | 6,819 <u>.</u> 95 | 0.00                          | 6,819 <b>.</b> 95 | 114,000.0000 | 107,180 <b>.</b> 05         | 0.00                         | 71,453.37                    | 0.00                     |
|               | 21/06/2018             | 6,900.00   | 3,913.45          | 0.00                          | 3,913.45          | 3,933.0000   | 19.55                       | 0.00                         | 0.00                         | 0.00                     |
|               | 21/06/2018             | 10,000.00  | 5,669.95          | 0.00                          | 5,669.95          | 5,700.0000   | 30.05                       | 0.00                         | 0.00                         | 0.00                     |
|               |                        | 316,900.00 | 20,318.06         | 0.00                          | 20,318.06         | 180,633.0000 | 160,314.94                  | 0.00                         | 106,843.56                   | 0.00                     |
| Ardea Res     | sources Limited        |            |                   |                               |                   |              |                             |                              |                              |                          |
|               | 28/05/2018             | 5,000.00   | 5,359.98          | 0.00                          | 5,359.98          | 3,900.0000   | (1,459.98)                  | 0.00                         | 0.00                         | 0.00                     |
|               |                        | 5,000.00   | 5,359.98          | 0.00                          | 5,359.98          | 3,900.0000   | (1,459.98)                  | 0.00                         | 0.00                         | 0.00                     |
| Black Oak     | Minerals Limited       |            |                   |                               |                   |              |                             |                              |                              |                          |
|               | 05/12/2014             | 26,667.00  | 8,266.73          | 0.00                          | 8,266.73          | 0.0000       | (8,266.73)                  | 0.00                         | 0.00                         | 0.00                     |
|               |                        | 26,667.00  | 8,266.73          | 0.00                          | 8,266.73          | 0.0000       | (8,266.73)                  | 0.00                         | 0.00                         | 0.00                     |
| Catapult C    | Group International Lt | d          |                   |                               |                   |              |                             |                              |                              |                          |
|               | 04/06/2018             | 10,000.00  | 13,119.95         | 0.00                          | 13,119.95         | 12,250.0000  | (869.95)                    | 0.00                         | 0.00                         | 0.00                     |
|               |                        | 10,000.00  | 13,119.95         | 0.00                          | 13,119.95         | 12,250.0000  | (869.95)                    | 0.00                         | 0.00                         | 0.00                     |
| Condor Bla    | anco Mines Limited     |            |                   |                               |                   |              |                             |                              |                              |                          |
|               | 04/04/2014             | 5,000.00   | 1,214.95          | 0.00                          | 1,214.95          | 45.0000      | (1,169.95)                  | 0.00                         | 0.00                         | 0.00                     |
|               |                        | 5,000.00   | 1,214.95          | 0.00                          | 1,214.95          | 45.0000      | (1,169.95)                  | 0.00                         | 0.00                         | 0.00                     |
| Fortescue     | Metals Group Ltd       |            |                   |                               |                   |              |                             |                              |                              |                          |
|               | 08/11/2017             | 1,000.00   | 4,934.95          | 0.00                          | 4,934.95          | 4,390.0000   | (544.95)                    | 0.00                         | 0.00                         | 0.00                     |
|               | 27/03/2018             | 1,500.00   | 6,769.95          | 0.00                          | 6,769.95          | 6,585.0000   | (184.95)                    | 0.00                         | 0.00                         | 0.00                     |
|               |                        |            |                   |                               |                   |              |                             |                              |                              |                          |

F34



| vestment      | Contract Date     | Units      | Cost      | Tax Deferred<br>/Depreciation | CGT Cost Base | Market Value | Projected Profit<br>/(Loss) | Taxable Profit<br>Indexation | Taxable Profit<br>Discounted | Taxable Prof<br>Notiona |
|---------------|-------------------|------------|-----------|-------------------------------|---------------|--------------|-----------------------------|------------------------------|------------------------------|-------------------------|
| hares in List | ed Companies (Au  | stralian)  |           |                               |               |              |                             |                              |                              |                         |
| Fortescue     | Metals Group Ltd  |            |           |                               |               |              |                             |                              |                              |                         |
|               |                   | 2,500.00   | 11,704.90 | 0.00                          | 11,704.90     | 10,975.0000  | (729.90)                    | 0.00                         | 0.00                         | 0.0                     |
| Gold Road     | Resources Limited |            |           |                               |               |              |                             |                              |                              |                         |
|               | 07/04/2014        | 50,000.00  | 9,016.64  | 0.00                          | 9,016.64      | 37,000.0000  | 27,983.36                   | 0.00                         | 18,655.57                    | 0.0                     |
|               | 18/06/2018        | 5,300.00   | 3,989.95  | 0.00                          | 3,989.95      | 3,922.0000   | (67.95)                     | 0.00                         | 0.00                         | 0.0                     |
|               |                   | 55,300.00  | 13,006.59 | 0.00                          | 13,006.59     | 40,922.0000  | 27,915.41                   | 0.00                         | 18,655.57                    | 0.0                     |
| Hammer M      | letals Limited    |            |           |                               |               |              |                             |                              |                              |                         |
|               | 02/01/2018        | 50,000.00  | 2,514.95  | 0.00                          | 2,514.95      | 1,250.0000   | (1,264.95)                  | 0.00                         | 0.00                         | 0.0                     |
|               |                   | 50,000.00  | 2,514.95  | 0.00                          | 2,514.95      | 1,250.0000   | (1,264.95)                  | 0.00                         | 0.00                         | 0.0                     |
| Kairiki Ene   | rgy Limited       |            |           |                               |               |              |                             |                              |                              |                         |
|               | 01/06/2015        | 30,000.00  | 164.95    | 0.00                          | 164.95        | 240.0000     | 75.05                       | 0.00                         | 50.03                        | 0.0                     |
|               | 11/05/2016        | 100,000.00 | 814.95    | 0.00                          | 814.95        | 800.0000     | (14.95)                     | 0.00                         | 0.00                         | 0.0                     |
|               |                   | 130,000.00 | 979.90    | 0.00                          | 979.90        | 1,040.0000   | 60.10                       | 0.00                         | 50.03                        | 0.0                     |
| Livehire Lir  | nited             |            |           |                               |               |              |                             |                              |                              |                         |
|               | 04/06/2018        | 10,000.00  | 6,769.95  | 0.00                          | 6,769.95      | 5,850.0000   | (919.95)                    | 0.00                         | 0.00                         | 0.0                     |
|               |                   | 10,000.00  | 6,769.95  | 0.00                          | 6,769.95      | 5,850.0000   | (919.95)                    | 0.00                         | 0.00                         | 0.0                     |
| Lynas Corp    | poration Limited  |            |           |                               |               |              |                             |                              |                              |                         |
|               | 23/03/2018        | 2,000.00   | 4,994.95  | 0.00                          | 4,994.95      | 4,680.0000   | (314.95)                    | 0.00                         | 0.00                         | 0.0                     |
|               |                   | 2,000.00   | 4,994.95  | 0.00                          | 4,994.95      | 4,680.0000   | (314.95)                    | 0.00                         | 0.00                         | 0.0                     |
| Minotaur E    | xploration Ltd    |            |           |                               |               |              |                             |                              |                              |                         |
|               | 27/03/2014        | 20,000.00  | 2,414.95  | 0.00                          | 2,414.95      | 1,260.0000   | (1,154.95)                  | 0.00                         | 0.00                         | 0.0                     |

| nvestment     | Contract Date       | Units      | Cost      | Tax Deferred<br>/Depreciation | CGT Cost Base     | Market Value | Projected Profit<br>/(Loss) | Taxable Profit<br>Indexation | Taxable Profit<br>Discounted | Taxable Profit<br>Notiona |
|---------------|---------------------|------------|-----------|-------------------------------|-------------------|--------------|-----------------------------|------------------------------|------------------------------|---------------------------|
| Shares in Lis | sted Companies (Au  | stralian)  |           |                               |                   |              |                             |                              |                              |                           |
| Minotaur E    | Exploration Ltd     |            |           |                               |                   |              |                             |                              |                              |                           |
|               | 19/08/2014          | 782.00     | 202.63    | 0.00                          | 202.63            | 49.2660      | (153.36)                    | 0.00                         | 0.00                         | 0.00                      |
|               | 20/08/2014          | 19,218.00  | 4,612.32  | 0.00                          | 4,612.32          | 1,210.7340   | (3,401.59)                  | 0.00                         | 0.00                         | 0.00                      |
|               | 28/10/2014          | 20,980.00  | 3,356.80  | 0.00                          | 3,356.80          | 1,321.7400   | (2,035.06)                  | 0.00                         | 0.00                         | 0.00                      |
|               | 20/03/2015          | 39,020.00  | 3,838.91  | 0.00                          | 3,838.91          | 2,458.2600   | (1,380.65)                  | 0.00                         | 0.00                         | 0.00                      |
|               | 08/07/2015          | 25,000.00  | 1,889.95  | 0.00                          | 1,889 <u>.</u> 95 | 1,575.0000   | (314.95)                    | 0.00                         | 0.00                         | 0.00                      |
|               | 19/05/2016          | 28,000.00  | 1,974.95  | 0.00                          | 1,974.95          | 1,764.0000   | (210.95)                    | 0.00                         | 0.00                         | 0.00                      |
|               | 24/05/2016          | 47,000.00  | 3,445.95  | 0.00                          | 3,445.95          | 2,961.0000   | (484.95)                    | 0.00                         | 0.00                         | 0.00                      |
|               |                     | 200,000.00 | 21,736.46 | 0.00                          | 21,736.46         | 12,600.0000  | (9,136.46)                  | 0.00                         | 0.00                         | 0.00                      |
| Money3 C      | Corporation Limited |            |           |                               |                   |              |                             |                              |                              |                           |
|               | 01/07/2014          | 1.00       | 1.14      | 0.00                          | 1.14              | 1.9500       | 0.81                        | 0.00                         | 0.54                         | 0.00                      |
|               | 25/01/2018          | 999.00     | 1,688.28  | 0.00                          | 1,688.28          | 1,948.0500   | 259.77                      | 0.00                         | 0.00                         | 0.00                      |
|               |                     | 1,000.00   | 1,689.42  | 0.00                          | 1,689.42          | 1,950.0000   | 260.58                      | 0.00                         | 0.54                         | 0.00                      |
| Millennium    | n Minerals Limited  |            |           |                               |                   |              |                             |                              |                              |                           |
|               | 16/02/2016          | 50,000.00  | 4,214.95  | 0.00                          | 4,214.95          | 9,500.0000   | 5,285.05                    | 0.00                         | 3,523.37                     | 0.00                      |
|               | 19/02/2016          | 50,000.00  | 5,014.95  | 0.00                          | 5,014.95          | 9,500.0000   | 4,485.05                    | 0.00                         | 2,990.03                     | 0.00                      |
|               | 12/04/2016          | 13,734.00  | 1,996.91  | 0.00                          | 1,996.91          | 2,609.4600   | 612.55                      | 0.00                         | 408.37                       | 0.00                      |
|               |                     | 113,734.00 | 11,226.81 | 0.00                          | 11,226.81         | 21,609.4600  | 10,382.65                   | 0.00                         | 6,921.77                     | 0.00                      |
| NATIONA       | L AUST. BANK FPO    |            |           |                               |                   |              |                             |                              |                              |                           |
|               | 17/05/2017          | 1,000.00   | 30,944.00 | 0.00                          | 30,944.00         | 27,410.0000  | (3,534.00)                  | 0.00                         | 0.00                         | 0.00                      |
|               |                     | 1,000.00   | 30,944.00 | 0.00                          | 30,944.00         | 27,410.0000  | (3,534.00)                  | 0.00                         | 0.00                         | 0.00                      |
| Northern S    | Star Resources Ltd  |            |           |                               |                   |              |                             |                              |                              |                           |

| nvestment    | Contract Date      | Units        | Cost      | Tax Deferred<br>/Depreciation | CGT Cost Base     | Market Value | Projected Profit<br>/(Loss) | Taxable Profit<br>Indexation | Taxable Profit<br>Discounted | Taxable Profi<br>Notiona |
|--------------|--------------------|--------------|-----------|-------------------------------|-------------------|--------------|-----------------------------|------------------------------|------------------------------|--------------------------|
| hares in Lis | ted Companies (Au  | ustralian)   |           |                               |                   |              |                             |                              |                              |                          |
| Northern S   | Star Resources Ltd |              |           |                               |                   |              |                             |                              |                              |                          |
|              | 20/10/2015         | 2,000.00     | 5,839.95  | 0.00                          | 5,839.95          | 14,520.0000  | 8,680.05                    | 0.00                         | 5,786.70                     | 0.00                     |
|              | 03/05/2016         | 1,500.00     | 6,004.95  | 0.00                          | 6,004.95          | 10,890.0000  | 4,885.05                    | 0.00                         | 3,256.70                     | 0.00                     |
|              | 09/01/2018         | 1,500.00     | 9,004.95  | 0.00                          | 9,004.95          | 10,890.0000  | 1,885.05                    | 0.00                         | 0.00                         | 0.00                     |
|              |                    | 5,000.00     | 20,849.85 | 0.00                          | 20,849.85         | 36,300.0000  | 15,450.15                   | 0.00                         | 9,043.40                     | 0.00                     |
| Plantation   | Capital Ltd        |              |           |                               |                   |              |                             |                              |                              |                          |
|              | 13/07/2012         | 100,000.00   | 20,029.95 | 0.00                          | 20,029.95         | 400.0000     | (19,629.95)                 | 0.00                         | 0.00                         | 0.00                     |
|              | 14/09/2012         | 155,000.00   | 19,404.95 | 0.00                          | 19,404.95         | 620.0000     | (18,784.95)                 | 0.00                         | 0.00                         | 0.00                     |
|              | 18/10/2012         | 100,000.00   | 9,819.95  | 0.00                          | 9,819.95          | 400.0000     | (9,419.95)                  | 0.00                         | 0.00                         | 0.00                     |
|              | 10/12/2012         | 255,000.00   | 22,214.95 | 0.00                          | 22,214.95         | 1,020.0000   | (21,194.95)                 | 0.00                         | 0.00                         | 0.00                     |
|              | 27/02/2014         | 400,000.00   | 16,426.55 | 0.00                          | 16,426.55         | 1,600.0000   | (14,826.55)                 | 0.00                         | 0.00                         | 0.00                     |
|              |                    | 1,010,000.00 | 87,896.35 | 0.00                          | 87,896.35         | 4,040.0000   | (83,856.35)                 | 0.00                         | 0.00                         | 0.00                     |
| Peel Minin   | ig Limited         |              |           |                               |                   |              |                             |                              |                              |                          |
|              | 11/05/2018         | 10,000.00    | 6,019.95  | 0.00                          | 6,019.95          | 4,750.0000   | (1,269.95)                  | 0.00                         | 0.00                         | 0.00                     |
|              |                    | 10,000.00    | 6,019.95  | 0.00                          | 6,019.95          | 4,750.0000   | (1,269.95)                  | 0.00                         | 0.00                         | 0.00                     |
| Resapp He    | ealth Limited      |              |           |                               |                   |              |                             |                              |                              |                          |
|              | 18/05/2018         | 20,000.00    | 2,814.95  | 0.00                          | 2,814.95          | 2,700.0000   | (114.95)                    | 0.00                         | 0.00                         | 0.00                     |
|              |                    | 20,000.00    | 2,814.95  | 0.00                          | 2,814.95          | 2,700.0000   | (114.95)                    | 0.00                         | 0.00                         | 0.00                     |
| Red Metal    | Limited            |              |           |                               |                   |              |                             |                              |                              |                          |
|              | 12/03/2015         | 25,150.00    | 1,096.40  | 0.00                          | 1,096 <b>.</b> 40 | 3,395.2500   | 2,298.85                    | 0.00                         | 1,532.57                     | 0.00                     |
|              | 20/03/2015         | 30,649.00    | 1,480.32  | 0.00                          | 1,480.32          | 4,137.6150   | 2,657.30                    | 0.00                         | 1,771.53                     | 0.00                     |
|              | 12/01/2018         | 34,201.00    | 5,150.10  | 0.00                          | 5,150.10          | 4,617.1350   | (532.97)                    | 0.00                         | 0.00                         | 0.00                     |

| nvestment     | Contract Date         | Units           | Cost      | Tax Deferred<br>/Depreciation | CGT Cost Base | Market Value | Projected Profit<br>/(Loss) | Taxable Profit<br>Indexation | Taxable Profit<br>Discounted | Taxable Prof<br>Notiona |
|---------------|-----------------------|-----------------|-----------|-------------------------------|---------------|--------------|-----------------------------|------------------------------|------------------------------|-------------------------|
| Shares in Lis | ted Companies (Au     | stralian)       |           |                               |               |              |                             |                              |                              |                         |
| Red Metal     | Limited               |                 |           |                               |               |              |                             |                              |                              |                         |
|               | 28/05/2018            | 38,500.00       | 4,827.45  | 0.00                          | 4,827.45      | 5,197.5000   | 370.05                      | 0.00                         | 0.00                         | 0.0                     |
|               | 18/06/2018            | 27,043.00       | 3,530.54  | 0.00                          | 3,530.54      | 3,650.8050   | 120.27                      | 0.00                         | 0.00                         | 0.0                     |
|               |                       | 155,543.00      | 16,084.81 | 0.00                          | 16,084.81     | 20,998.3050  | 4,913.50                    | 0.00                         | 3,304.10                     | 0.0                     |
| Ramelius      | Resources Limited     |                 |           |                               |               |              |                             |                              |                              |                         |
|               | 06/10/2015            | 30,000.00       | 5,869.95  | 0.00                          | 5,869.95      | 17,400.0000  | 11,530.05                   | 0.00                         | 7,686.70                     | 0.0                     |
|               | 30/10/2015            | 30,000.00       | 6,769.95  | 0.00                          | 6,769.95      | 17,400.0000  | 10,630.05                   | 0.00                         | 7,086.70                     | 0.0                     |
|               | 27/01/2016            | 40,000.00       | 9,819.95  | 0.00                          | 9,819.95      | 23,200.0000  | 13,380.05                   | 0.00                         | 8,920.03                     | 0.0                     |
|               | 12/04/2016            | 12,400.00       | 5,031.90  | 0.00                          | 5,031.90      | 7,192.0000   | 2,160.10                    | 0.00                         | 1,440.07                     | 0.0                     |
|               | 20/06/2017            | 12,600.00       | 5,752.95  | 0.00                          | 5,752.95      | 7,308.0000   | 1,555.05                    | 0.00                         | 1,036.70                     | 0.0                     |
|               | 19/06/2018            | 7,500.00        | 4,402.45  | 0.00                          | 4,402.45      | 4,350.0000   | (52.45)                     | 0.00                         | 0.00                         | 0.0                     |
|               |                       | 132,500.00      | 37,647.15 | 0.00                          | 37,647.15     | 76,850.0000  | 39,202.85                   | 0.00                         | 26,170.20                    | 0.0                     |
| Silver City   | Minerals Limited      |                 |           |                               |               |              |                             |                              |                              |                         |
|               | 16/03/2017            | 1,164.00        | 28.11     | 0.00                          | 28.11         | 40.7400      | 12.63                       | 0.00                         | 8.42                         | 0.0                     |
|               | 28/05/2018            | 150,000.00      | 6,019.95  | 0.00                          | 6,019.95      | 5,250.0000   | (769.95)                    | 0.00                         | 0.00                         | 0.0                     |
|               | 29/05/2018            | 50,000.00       | 2,000.00  | 0.00                          | 2,000.00      | 1,750.0000   | (250.00)                    | 0.00                         | 0.00                         | 0.0                     |
|               |                       | 201,164.00      | 8,048.06  | 0.00                          | 8,048.06      | 7,040.7400   | (1,007.32)                  | 0.00                         | 8.42                         | 0.0                     |
| Sundance      | Energy Australia Lim  | nited           |           |                               |               |              |                             |                              |                              |                         |
|               | 15/05/2018            | 75,000.00       | 5,494.95  | 0.00                          | 5,494.95      | 5,700.0000   | 205.05                      | 0.00                         | 0.00                         | 0.0                     |
|               |                       | 75,000.00       | 5,494.95  | 0.00                          | 5,494.95      | 5,700.0000   | 205.05                      | 0.00                         | 0.00                         | 0.0                     |
| Washingto     | on H Soul Pattinson 8 | Company Limited |           |                               |               |              |                             |                              |                              |                         |
|               | 06/06/2018            | 1,000.00        | 19,529.95 | 0.00                          | 19,529.95     | 20,690.0000  | 1,160.05                    | 0.00                         | 0.00                         | 0.0                     |

| Investment    | Contract Date       | Units             | Cost       | Tax Deferred<br>/Depreciation | CGT Cost Base | Market Value | Projected Profit<br>/(Loss) | Taxable Profit<br>Indexation | Taxable Profit<br>Discounted | Taxable Profi<br>Notiona |
|---------------|---------------------|-------------------|------------|-------------------------------|---------------|--------------|-----------------------------|------------------------------|------------------------------|--------------------------|
| Shares in Lis | ted Companies (A    | ustralian)        |            |                               |               |              |                             |                              |                              |                          |
| Washingto     | on H Soul Pattinson | & Company Limited |            |                               |               |              |                             |                              |                              |                          |
|               |                     | 1,000.00          | 19,529.95  | 0.00                          | 19,529.95     | 20,690.0000  | 1,160.05                    | 0.00                         | 0.00                         | 0.00                     |
| Wesfarme      | rs Limited (SRN I01 | 32959617)         |            |                               |               |              |                             |                              |                              |                          |
|               | 05/02/2018          | 700.00            | 29,712.65  | 0.00                          | 29,712.65     | 34,552.0000  | 4,839.35                    | 0.00                         | 0.00                         | 0.00                     |
|               |                     | 700.00            | 29,712.65  | 0.00                          | 29,712.65     | 34,552.0000  | 4,839.35                    | 0.00                         | 0.00                         | 0.00                     |
| WPG Reso      | ources Ltd          |                   |            |                               |               |              |                             |                              |                              |                          |
|               | 08/03/2016          | 70,500.00         | 6,012.45   | 0.00                          | 6,012.45      | 987.0000     | (5,025.45)                  | 0.00                         | 0.00                         | 0.00                     |
|               | 21/04/2016          | 24,000.00         | 2,286.47   | 0.00                          | 2,286.47      | 336.0000     | (1,950.47)                  | 0.00                         | 0.00                         | 0.00                     |
|               | 23/08/2016          | 15,750.00         | 1,023.75   | 0.00                          | 1,023.75      | 220.5000     | (803.25)                    | 0.00                         | 0.00                         | 0.00                     |
|               | 25/01/2018          | 89,750.00         | 1,720.20   | 0.00                          | 1,720.20      | 1,256.5000   | (463.70)                    | 0.00                         | 0.00                         | 0.00                     |
|               | 08/02/2018          | 102,667.00        | 2,889.63   | 0.00                          | 2,889.63      | 1,437.3380   | (1,452.29)                  | 0.00                         | 0.00                         | 0.00                     |
|               |                     | 302,667.00        | 13,932.50  | 0.00                          | 13,932.50     | 4,237.3380   | (9,695.16)                  | 0.00                         | 0.00                         | 0.00                     |
|               |                     | 2,842,675.00      | 401,878.77 | 0.00                          | 401,878.77    | 542,972.8430 | 141,094.08                  | 0.00                         | 170,997.59                   | 0.00                     |
|               |                     |                   | 401,878.77 | 0.00                          | 401,878.77    | 542,972.8430 | 141,094.08                  | 0.00                         | 170,997.59                   | 0.00                     |



| Credits    | Debits    | Units | Account Name  | Code                   | st Year     |
|------------|-----------|-------|---|------------------------|-------------|
| \$         | \$        |       |   |                        |             |
|            |           |       | Dividends Received  | 23900                  |             |
| 32.50      |           |       | BWX Limited   | 23900/BWX.AX           |             |
|            |           |       | Domino's Pizza Enterprises Limited                                      | 23900/DMP.AX           | (97.00)     |
| 110.00     |           |       | Fortescue Metals Group Ltd  | 23900/FMG.AX           |             |
|            |           |       | Invocare Limited  | 23900/IVC.AX           | (51.00)     |
| 45.04      |           |       | Money3 Corporation Limited  | 23900/MNY.AX           | (0.06)      |
| 990.00     |           |       | NATIONAL AUST. BANK FPO   | 23900/NAB.AX           |             |
| 435.00     |           |       | Northern Star Resources Ltd   | 23900/NST.AX           | (350.00)    |
| 80.00      |           |       | Sirtex Medical Limited  | 23900/SRX.AX           |             |
| 721.00     |           |       | Wesfarmers Limited (SRN<br>I0132959617)                                 | 23900/WES.AX           |             |
|            |           |       | Contributions   | 24200                  |             |
|            |           |       | (Contributions) Selden, Margaret -<br>Accumulation                      | 24200/SELMAR00005<br>A | (20.00)     |
| 2,475.00   |           |       | (Contributions) Selden, Margaret -<br>Accumulation                      | 24200/SELMAR00008<br>A |             |
| 213,888.03 |           |       | Changes in Market Values of<br>Investments                              | 24700                  | (48,249.73) |
|            |           |       | Interest Received   | 25000                  |             |
|            |           |       | NAB Trade 301000640   | 25000/301000640        | (5.33)      |
| 9.50       |           |       | NAB Trade 303032260   | 25000/NAB303032260     | (0.04)      |
| 0.03       |           |       | NAB Trade NT1295623004  | 25000/NT1295623004     | (940.20)    |
| 1,497.11   |           |       | NAB Trade NT1912732005  | 25000/NT1912732005     | (10.36)     |
|            | 1,892.00  |       | Accountancy Fees  | 30100                  | 1,870.00    |
|            |           |       | Administration Costs  | 30200                  | 514.00      |
|            | 259.00    |       | ATO Supervisory Levy  | 30400                  | 259.00      |
|            | 880.00    |       | Auditor's Remuneration  | 30700                  | 1,320.00    |
|            | 48.00     |       | ASIC Fees   | 30800                  | 47.00       |
|            | 10.56     |       | Bank Charges  | 31500                  |             |
|            |           |       | Pensions Paid   | 41600                  |             |
|            | 11,240.00 |       | (Pensions Paid) Selden, Margaret -<br>Pension (Account Based Pension)   | 41600/SELMAR00003<br>P | 7,340.00    |
|            | 21,532.50 |       | (Pensions Paid) Selden, Margaret -<br>Pension (Account Based Pension 2) | 41600/SELMAR00004<br>P | 13,960.00   |
|            |           |       | (Pensions Paid) Selden, Margaret -<br>Pension (Account Based Pension 3) | 41600/SELMAR00006      | 570.00      |

| .ast Year    | Code  | Account Name  | Units | Debits<br>\$ | Credits    |
|--------------|---|---|-------|--------------|------------|
| 20.00        | 41600/SELMAR00007<br>P                                    | (Pensions Paid) Selden, Margaret -<br>Pension (Account Based Pension 4)   |       | ¢            | \$         |
| (654.98)     | 48500   | Income Tax Expense  |       |              | 1,766.10   |
| 24,478.70    | 49000   | Profit/Loss Allocation Account  |       | 186,187.25   |            |
|              | 50010   | Opening Balance   |       |              |            |
| (146,806.20) | 50010/SELMAR00003<br>P                                    | (Opening Balance) Selden, Margaret -<br>Pension (Account Based Pension)   |       |              | 155,627.73 |
| (279,278.86) | 50010/SELMAR00004<br>P                                    | (Opening Balance) Selden, Margaret -<br>Pension (Account Based Pension 2)   |       |              | 295,506.03 |
| (570.00)     | 50010/SELMAR00005<br>A                                    | (Opening Balance) Selden, Margaret -<br>Accumulation  |       |              | 0.00       |
|              | 52420   | Contributions   |       |              |            |
| (20.00)      | 52420/SELMAR00005<br>A                                    | (Contributions) Selden, Margaret -<br>Accumulation  |       |              | 0.00       |
|              | 52420/SELMAR00008<br>A                                    | (Contributions) Selden, Margaret -<br>Accumulation  |       |              | 2,475.00   |
|              | 53100   | Share of Profit/(Loss)  |       |              |            |
| (16,004.49)  | 53100/SELMAR00003<br>P                                    | (Share of Profit/(Loss)) Selden,<br>Margaret - Pension (Account Based<br>Pension)   |       |              | 74,521.76  |
| (29,898.21)  | 53100/SELMAR00004<br>P                                    | (Share of Profit/(Loss)) Selden,<br>Margaret - Pension (Account Based<br>Pension 2)   |       |              | 141,625.65 |
|              | 53100/SELMAR00008<br>A                                    | (Share of Profit/(Loss)) Selden,<br>Margaret - Accumulation   |       |              | 303.34     |
|              | 53330   | Income Tax  |       |              |            |
| (157.04)     | 53330/SELMAR00003<br>P                                    | (Income Tax) Selden, Margaret -<br>Pension (Account Based Pension)  |       | 20.51        |            |
| (288.96)     | 53330/SELMAR00004<br>P                                    | (Income Tax) Selden, Margaret -<br>Pension (Account Based Pension 2)  |       | 38.89        |            |
|              | 53330/SELMAR00008<br>A                                    | (Income Tax) Selden, Margaret -<br>Accumulation   |       |              | 93.40      |
|              | 54160   | Pensions Paid   |       |              |            |
| 7,340.00     | 54160/SELMAR00003<br>P                                    | (Pensions Paid) Selden, Margaret -<br>Pension (Account Based Pension)   |       | 11,240.00    |            |
| 13,960.00    | 54160/SELMAR00004<br>P                                    | (Pensions Paid) Selden, Margaret -<br>Pension (Account Based Pension 2)   |       | 21,532.50    |            |
| 570.00       | 54160/SELMAR00006<br>P                                    | (Pensions Paid) Selden, Margaret -<br>Pension (Account Based Pension 3)   |       |              | 0.00       |
| 20.00        | 54160/SELMAR00007<br>P                                    | (Pensions Paid) Selden, Margaret -<br>Pension (Account Based Pension 4)   |       |              | 0.00       |
|              | 56100   | Internal Transfers In   |       |              |            |
| (570.00)     | 56100/SELMAR00006<br>P                                    | (Internal Transfers In) Selden, Margaret<br>- Pension (Account Based Pension 3)   |       |              | 0.00       |
| 20.00        | P<br>54160/SELMAR00007<br>P<br>56100<br>56100/SELMAR00006 | Pension (Account Based Pension 3)<br>(Pensions Paid) Selden, Margaret -<br>Pension (Account Based Pension 4)<br>Internal Transfers In<br>(Internal Transfers In) Selden, Margaret |       |              | 0.00       |

| Last Year  | Code                   | Account Name  | Units        | Debits     | Credits |
|------------|------------------------|---|--------------|------------|---------|
|            |                        |   |              | \$         | \$      |
| (20.00)    | 56100/SELMAR00007<br>P | (Internal Transfers In) Selden, Margaret<br>- Pension (Account Based Pension 4) |              |            | 0.00    |
|            | 57100                  | Internal Transfers Out  |              |            |         |
| 590.00     | 57100/SELMAR00005<br>A | (Internal Transfers Out) Selden,<br>Margaret - Accumulation                     |              |            | 0.00    |
|            | A<br>60400             | Macquarie account 8594  |              |            |         |
| 0.14       | 60400/301000640        | NAB Trade 301000640   |              |            | 0.00    |
| 10.56      | 60400/792588542        | NAB - Cash Maximiser  |              |            | 0.00    |
| 401.47     | 60400/NAB303032260     | NAB Trade 303032260   |              | 6,130.80   |         |
| 47.53      | 60400/NAB790269409     | NAB - Cheque Account  |              | 47.53      |         |
| 130.21     | 60400/NT1295623004     | NAB Trade NT1295623004  |              |            | 0.00    |
| 78,010.36  | 60400/NT1912732005     | NAB Trade NT1912732005  |              | 85,897.71  |         |
| 0.00       | 68000                  | Sundry Debtors  |              | 506.02     |         |
|            | 77600                  | Shares in Listed Companies<br>(Australian)                                      |              |            |         |
| 123,043.32 | 77600/AMI.AX           | Aurelia Metals Limited  | 316,900.0000 | 180,633.00 |         |
| 0.00       | 77600/ARL.AX           | Ardea Resources Limited   | 5,000.0000   | 3,900.00   |         |
| 1,250.00   | 77600/BLT.AX           | Benitec Biopharma Limited   | 0.0000       |            | 0.00    |
| 0.00       | 77600/BOK.AX           | Black Oak Minerals Limited  | 26,667.0000  |            | 0.00    |
|            | 77600/CAT.AX           | Catapult Group International Ltd  | 10,000.0000  | 12,250.00  |         |
| 45.00      | 77600/CDB.AX           | Condor Blanco Mines Limited   | 5,000.0000   | 45.00      |         |
|            | 77600/FMG.AX           | Fortescue Metals Group Ltd  | 2,500.0000   | 10,975.00  |         |
| 77,050.00  | 77600/GOR.AX           | Gold Road Resources Limited   | 55,300.0000  | 40,922.00  |         |
| 3,600.00   | 77600/HMX.AX           | Hammer Metals Limited   | 50,000.0000  | 1,250.00   |         |
| 1,040.00   | 77600/KIK.AX           | Kairiki Energy Limited  | 130,000.0000 | 1,040.00   |         |
|            | 77600/LVH.AX           | Livehire Limited  | 10,000.0000  | 5,850.00   |         |
|            | 77600/LYC.AX           | Lynas Corporation Limited   | 2,000.0000   | 4,680.00   |         |
| 16,000.00  | 77600/MEP.AX           | Minotaur Exploration Ltd  | 200,000.0000 | 12,600.00  |         |
| 1.28       | 77600/MNY.AX           | Money3 Corporation Limited  | 1,000.0000   | 1,950.00   |         |
| 21,040.79  | 77600/MOY.AX           | Millennium Minerals Limited   | 113,734.0000 | 21,609.46  |         |
| 29,590.00  | 77600/NAB.AX           | NATIONAL AUST. BANK FPO   | 1,000.0000   | 27,410.00  |         |
|            |                        |   |              |            |         |

As at 30 June 2018

| Credits    | Debits     | Units         | Account Name                                  | Code         | Last Year  |
|------------|------------|---------------|---|--------------|------------|
| \$         | \$         |               |   |              |            |
|            | 36,300.00  | 5,000.0000    | Northern Star Resources Ltd                   | 77600/NST.AX | 16,625.00  |
|            | 4,040.00   | 1,010,000.000 | Plantation Capital Ltd                        | 77600/PCL.AX | 2,020.00   |
|            | 4,750.00   | 10,000.0000   | Peel Mining Limited                           | 77600/PEX.AX |            |
|            | 2,700.00   | 20,000.0000   | Resapp Health Limited                         | 77600/RAP.AX | 0.00       |
|            | 20,998.31  | 155,543.0000  | Red Metal Limited                             | 77600/RDM.AX | 7,532.87   |
|            | 76,850.00  | 132,500.0000  | Ramelius Resources Limited                    | 77600/RMS.AX | 56,250.00  |
|            | 7,040.74   | 201,164.0000  | Silver City Minerals Limited                  | 77600/SCI.AX | 5,225.00   |
|            | 5,700.00   | 75,000.0000   | Sundance Energy Australia Limited             | 77600/SEA.AX |            |
|            | 20,690.00  | 1,000.0000    | Washington H Soul Pattinson & Company Limited | 77600/SOL.AX |            |
| 0.00       |            | 0.0000        | Sirtex Medical Limited                        | 77600/SRX.AX | 8,125.00   |
|            | 34,552.00  | 700.0000      | Wesfarmers Limited (SRN<br>I0132959617)       | 77600/WES.AX | 0.00       |
|            | 4,237.34   | 302,667.0000  | WPG Resources Ltd                             | 77600/WPG.AX | 4,630.50   |
| 0.00       |            |               | Pension Payable                               | 80400        | (1,190.25) |
|            | 1,766.10   |               | Income Tax Payable/Refundable                 | 85000        | 654.98     |
| 892,202.22 | 892,202.22 | -             |   |              |            |

Current Year Profit/(Loss): 184,421.15

# **T – INCOME TAX RETURN**

| Margarets S | uper Fund |
|-------------|-----------|
|-------------|-----------|

#### PART A Electronic lodgment declaration (Form P, T, F, SMSF or EX)

This declaration is to be completed where the tax return is to be lodged via an approved ATO electronic channel. It is the responsibility of the taxpayer to retain this declaration for a period of five years after the declaration is made, penalties may apply for failure to do so.

**Privacy** The ATO is authorised by the Taxation Administration Act 1953 to request the provision of tax file numbers (TFNs). The ATO will use the TFNs to identify each partner or beneficiary or entity in our records. It is not an offence not to provide the TFNs. However, you cannot lodge your tax return electronically if you do not quote your TFN.

Taxation law authorises the ATO to collect information and disclose it to other government agencies, including personal information about the person authorised to sign the declaration. For information about privacy go to ato.gov.au/privacy

#### The Australian Business Register

The Commissioner of Taxation, as Registrar of the Australian Business Register, may use the ABN and business details which you provide on this tax return to maintain the integrity of the register.

Please refer to the privacy statement on the Australian Business Register (ABR) website (www.abr.gov.au) for further information – it outlines our commitment to safeguarding your details.

Electronic funds transfer - direct debit

Where you have requested an EFT direct debit some of your details will be provided to your financial institution and the Tax Office's sponsor bank to facilitate the payment of your taxation liability from your nominated account.

| Tax file number       | 839 618 039   |         | Year | 2018 |  |
|-----------------------|---------------|---------|------|------|--|
| Name of partnership,  | Margarets Sup | er Fund |      |      |  |
| trust, fund or entity | nargarees sap |         |      |      |  |

I authorise my tax agent to electronically transmit this tax return via an approved ATO electronic channel.

#### Important

Before making this declaration please check to ensure that all income has been disclosed and the tax return is true and correct in every detail. If you are in doubt about any aspect of the tax return, place all the facts before the Tax Office. The tax law provides heavy penalties for false or misleading statements on tax returns.

#### Declaration: I declare that:

· the information provided to the agent for the preparation of this tax return, including any applicable schedules is true and correct, and

| • | the agent is | authorised | to lo | dge this | tax return. |  |
|---|--------------|------------|-------|----------|-------------|--|
|---|--------------|------------|-------|----------|-------------|--|

| Signature of partner,<br>trustee or director | Date |  |
|--|------|--|
|  |      |  |

#### PART B

#### Electronic funds transfer consent

This declaration is to be completed when an electronic funds transfer (EFT) of a refund is requested and the tax return is being lodged through an approved ATO electronic lodgment channel.

This declaration must be signed by the partner, trustee, director or public officer prior to the EFT details being transmitted to the Tax Office. If you elect for an EFT, all details below must be completed.

Important: Care should be taken when completing EFT details as the payment of any refund will be made to the account specified.

| Agent's reference<br>number                                      | 0000000              |  |  |  |  |
|--|----------------------|--|--|--|--|
| Account Name   | Margarets Super Fund |  |  |  |  |
| se the refund to be deposited directly to the specified account. |                      |  |  |  |  |

Signature

I authori

Date

|  | Self-managed superannua fund annual return  | tion                | 2018         |
|--|---|---------------------|--------------|
| Who should complete this annual return?<br>Only self-managed superannuation funds (SMSI<br>complete this annual return. All other funds must<br>Fund income tax return 2018 (NAT 71287). |   |                     |              |
| The Self-managed superannuation fund ann instructions 2018 (NAT 71606) (the instruction you to complete this annual return.  |   |                     |              |
| Section A: Fund information  |   |                     |              |
| 1 Tax file number (TFN)  | 839 618 039   |                     |              |
|  | uest your TFN. You are not obliged to quote your TFN but no r annual return. See the Privacy note in the Declaration. | ot quoting it could | increase the |
| 2 Name of self-managed superannuat   | ion fund (SMSF)   |                     |              |
|  | Margarets Super Fund  |                     |              |
|  |   |                     |              |
| 3 Australian business number (ABN)   | 98 923 396 037  |                     |              |
| 4 Current postal address   | 33 Ripley Way   |                     |              |
|  | DUNCRAIG  | WA                  | 6023         |
| <ul> <li>Annual return status         Is this an amendment to the SMSF's 2018 r         Is this the first required return for a newly     </li> </ul>                                    |   |                     |              |
| 6 SMSF auditor   |   |                     |              |
| Auditor's name Title   | Мг  |                     |              |
| Familyname   | Bellesini   |                     |              |
| First given name   | Michael   |                     |              |
| Other given names  |   |                     |              |
| SMSF Auditor Number  | 100 030 117   |                     |              |
| Auditor's phone number   | 08 94432899   |                     |              |
| Use Agent Postal address address   | PO Box 316  |                     |              |
|  |   |                     | 1            |
|  | MORLEY  | WA                  | 6943         |
|  | Date audit was completed A 11/01/2019   |                     |              |
|  | Was Part B of the audit report qualified ? $lacksquare$ N   |                     |              |
|  | If the audit report was qualified, have the reported compliance issues been rectified?                                | С                   |              |

Use Agent Trust Account?

| 7 | Electronic | funds | transfer | (FFT) |
|---|------------|-------|----------|-------|
|   |            | Tunus | uansier  |       |

We need your self-managed super fund's financial institution details to pay any super payments and tax refunds owing to you.

| Fund BSB number<br>(must be six digits)                        | 083052    | Fund account number | 303032260 |  |
|--|-----------|---------------------|-----------|--|
| Fund account name (for example, J&Q Citizen ATF J&Q Family SF) |           |                     |           |  |
| Margarets Su   | uper Fund | <u>_</u>            |           |  |

If you would like your fund's tax refunds paid to a different account, provide additional financial institution details. Tax refunds cannot be paid to a trustee's personal account. (See relevant instructions.)

|    | Fund BSB number<br>(must be six digits)  | Account number                              |  |  |     |
|----|--|---|--|--|-----|
|    | Fund account name (for example, J&Q Citize   | en ATF J&Q Family SF)                       |  |  |     |
|    |  |   |  |  |     |
|    | C Electronic service address alias   |   |  |  |     |
|    | We will use your electronic service address  | alias to communicate with                   | n your fund about ATO sup                      | per payments.  |     |
|    |  |   |  |  |     |
| 8  | Status of SMSF Australian superann   | nuation fund                                | Fund ben                                       | nefit structure <b>B</b> A Co                                  | ode |
|    | Does the fund trust deed allow accepi<br>Government's Super Co-cont<br>Low Income Super C    | ribution and                                |  |  |     |
| 9  | Was the fund wound up during the inco  |   |  | toy laderaant  |     |
|    | N         Print Y for yes         If yes, provide the  |   |  | tax lodgment<br>and payment                                    |     |
|    | or N for no. which fund was w  | ound up                                     | obligation                                     | s been met?  |     |
| 10 | Exempt current pension income  |   |  |  |     |
|    | Did the fund pay retirement phase superannuat<br>in the income year?                         | ion income stream benefits                  | to one or more members                         | Y Print Y for yes<br>or <b>N</b> for no.                       |     |
|    | To claim a tax exemption for current pension ir the law. Record exempt current pension incon | ncome, you must pay at lea<br>ne at Label A | st the minimum benefit pay                     | yment under  |     |
|    | If No, Go to Section B: Income   |   |  |  |     |
|    | If Yes Exempt current pension income amoun   | nt A 26,                                    | <sup>968</sup> <mark>W7 - W9</mark>            |  |     |
|    | Which method did you use to calculate  | your exempt current pensi                   | on income?                                     |  |     |
|    | Segregated assets method   | B   |  |  |     |
|    | Unsegregated assets method   | d C X Was an act                            | uarial certificate obtained?                   | D Y Print Y for yes  |     |
|    | Did the fund have any other income that wa   | s assessable? <b>E</b> Y F                  | Print Y for yes If Yes, go to S<br>r N for no. | Section B: Income  |     |
|    |  |   |  | uding no-TFN quoted contribution of complete Section B: Income |     |

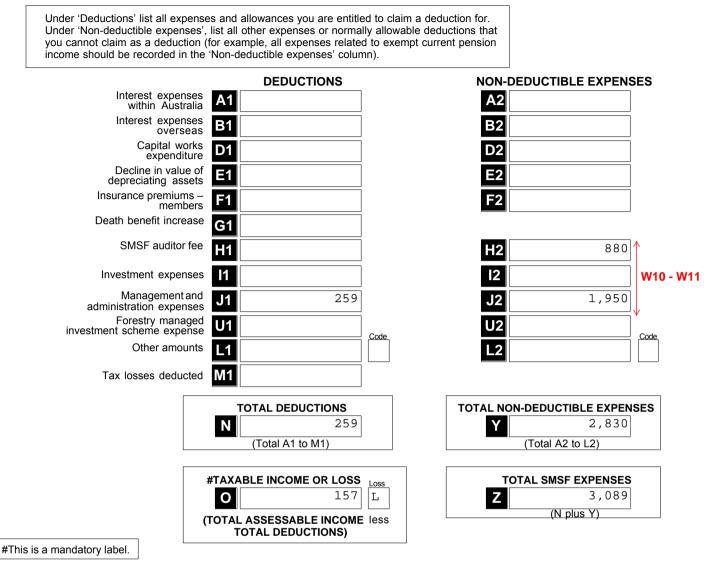
Sensitive (when completed)

If you are entitled to claim any tax offsets, you can list these at Section D: Income tax calculation statement

| ection B: Incol      | me   |                   |   |   |                                    |   |             |
|----------------------|--|-------------------|---|---|------------------------------------|---|-------------|
| retirement phase for | is section if all superannuation ir<br>or the entire year, there was no<br>u are entitled to claim any tax off | other income the  | hat was assessable, a                                 | and you have not                                      | realised a d                       | eferred   |             |
| Income               | Did you have a capital gains ta<br>(CGT) event during the yea  | AX <b>G</b> Y F   | Print <b>Y</b> for yes<br>or <b>N</b> for no.<br>Code | \$10,000 or you el<br>the deferred notio              | ected to use th<br>nal gain has be | apital gain is greater<br>le CGT relief in 2017<br>een realised, comple<br>CGT) schedule 2018 | ' and<br>te |
|                      | Have you applied a<br>exemption or rollove   |                   | Print <b>Y</b> for yes                                |   |                                    |   |             |
|                      |  |                   |   | Net capital gain                                      | Α                                  | 21,419  | F33         |
|                      |  | Gross rer         | nt and other leasing a                                | nd hiring income                                      | В                                  |   | ]           |
|                      |  |                   |   | Gross interest  | С                                  | 2,168   | W2          |
|                      |  |                   | Forestry man  | aged investment scheme income                         | Χ                                  |   | ]           |
| Gross fore           | eign income  |                   | Ne  | et foreign income                                     | D                                  |   |             |
|                      | Aust   | ralian franking o | credits from a New Z                                  | ealand company  | E                                  |   | ]           |
|                      |  |                   |   | Transfers from<br>foreign funds                       | F                                  |   | Number      |
| [                    |  |                   | Gross   | payments where<br>ABN not quoted                      | Η                                  |   | ]           |
|                      | assessable contributions<br>le employer contributions  |                   |   | Gross distribution om partnerships                    |                                    |   |             |
| R1                   | 0<br>Dele personal contributions   |                   | * Un  | franked dividend<br>amount                            | J                                  | 150   | ]1          |
| R2                   |  |                   | * F   | ranked dividend<br>amount                             | Κ                                  | 2,333   | ]   w1      |
|                      | quoted contributions   |                   | * [   | Dividend franking<br>credit                           | L                                  | 1,000   | 1           |
| `                    | t be included even if it is zero)<br>of liability to life  |                   |   | * Gross trust<br>distributions                        | Μ                                  |   | Vode        |
|                      | e company or PST<br>0  |                   |   | ble contributions<br>plus R3 less R6)                 | R                                  | 0   |             |
|                      |  |                   | · ·   | . ,   |                                    |   |             |
|                      | non-arm's length income arm's length private   |                   |   |   |                                    |   |             |
|                      | any dividends  |                   |   | * Other income  | S                                  |   | Code        |
|                      | arm's length trust distributions   |                   |   | sessable income<br>e to changed tax<br>status of fund | T                                  |   |             |
| plus * Net othe      | r non-arm's length income  |                   |   | ength income<br>to 45% tax rate)<br>plus U2 plus U3)  | U                                  | 0   | ]           |
| instructions to      | s entered at this label, check the<br>ensure the correct tax   |                   |   | GROSS INCOME<br>of labels A to U)                     | W                                  | 27,070  |             |
| treatment has b      | een applied.   |                   | Exempt current  | pension income  | Y                                  | 26,968  | W7 - W      |
|                      |  |                   | TOTAL ASSES   | SABLE INCOME<br>(W less Y)                            | V                                  | 102   | Loss        |

#### Section C: Deductions and non-deductible expenses

#### 12 Deductions and non-deductible expenses



# Section D: Income tax calculation statement #Important:

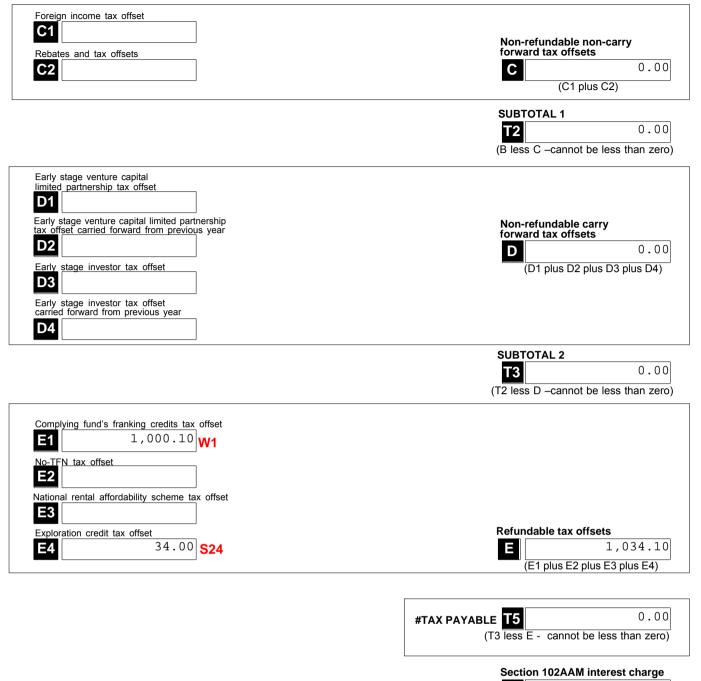
Section B label R3, Section C label O and Section D labels A,T1, J, T5 and I are mandatory.

#### 13 Calculation statement

Please refer to the Self-managed superannuation fund annual return instructions 2018 on how to complete the calculation statement.

| #Taxable income                         | 0                                  |
|---|------------------------------------|
| (an amount mus                          | st be included even if it is zero) |
| #Tax on taxable income <b>T1</b>        | 0.00                               |
| (an amount mus                          | st be included even if it is zero) |
| #Tax on no-TFN-<br>quoted contributions | 0.00                               |
| (an amount mus                          | st be included even if it is zero) |
| Gross tax B                             | 0.00                               |
|   | (T1 plus J)                        |

Margarets Super Fund



G

| Credit for interest on early payments –<br>amount of interest                    |  |
|--|--|
| H1   |  |
| Credit for tax withheld – foreign resident withholding (excluding capital gains) |  |
| H2   |  |
| Credit for tax withheld – where ABN<br>or TFN not quoted (non-individual)        |  |
| r TFN not quoted (non-individual)<br>H3 732.00 F12                               |  |
|  |  |
| Credit for TFN amounts withheld from<br>payments from closely held trusts        |  |
|  |  |
| Credit for interest on no-TFN tax offset   |  |
| Credit for foreign resident capital gains withholding amounts                    |  |
| H8   | Eligible credits   |
|  | (H1 plus H2 plus H3 plus H5 plus H6 plus H8)   |
|  |  |
|  | <b>#Tax offset refunds</b> 1,034.10  |
|  | (Remainder of refundable tax offsets). (unused amount from label E-                                |
|  | an amount must be included even if it is zero)   |
|  | PAYG instalments raised  |
|  | Supervisory levy   |
|  | 259.00   |
|  | Supervisory levy adjustment  |
|  | for wound úp funds´  |
|  | Supervisory levy adjustment  |
|  | for new funds ´´´  |
|  |  |
|  | Total amount of tax refundable S 1,507.10 F12  |
|  | Total amount of tax refundable [1,507.10]<br>(T5 plus G less H less I less K plus L less M plus N) |
| #This is a mandatory label.  |  |
| Section E: Losses  |  |
| 14 Losses  |  |
| If total loss is greater than \$100,000,   | Tax losses carried forward U 415   |
| complete and attach a Losses   | to later income years T12  |
| schedule 2018.   | forward to later income years  |
| Net capital losses brought forward   | Net capital losses carried forward   |
| from prior years Non-Collectables  | to later income years  |
| Collectables 0   | 0  |
|  |  |

#### SMSF Form 2018

#### Margarets Super Fund

Page 7 of 14

| - | -     |      | -    |                      | J        |   |
|---|-------|------|------|----------------------|----------|---|
| S | ectio | on F | / \$ | Section G: Member In | formatio | n |

|   | port all current members ir<br>to report any former mem | n the fund at 30 June.<br>bers or deceased members who held an inter            | est in the fund at any t      | ime during the income yea |
|---|---|---|-------------------------------|---------------------------|
|   |   | See the Privacy note in the   | Declaration.                  |                           |
| Title                                       | Ms  | Member'sTFN 623 8   | 27 960                        | MemberNumber              |
| Familyname                                  | Selden  | I   |                               | Account status O          |
| First given name                            | Margaret  |   |                               |                           |
| Other given names                           |   |   |                               |                           |
|   |   | Date of birth 29/01/1951  | If deceased,<br>date of death |                           |
| Contributions                               |   |   |                               |                           |
| Refer to instruction<br>for completing thes |   | OPENINGACCOUNTBALANCE   | 451,                          | 133.76                    |
| labels.                                     |   | Employer contributions  |                               |                           |
|   |   | ABN of principal employer A1  |                               |                           |
|   |   | Personal contributions  | 2,                            | 475.00                    |
|   | C   | CGT small business retirement exemption   |                               |                           |
|   | CGT si  | mall business 15-year exemption amount  |                               |                           |
|   |   | Personal injury election  |                               |                           |
|   |   | Spouse and child contributions  |                               |                           |
|   |   | Other third party contributions G   |                               |                           |
|   | Assessal  |   |                               |                           |
|   | Non-assessa   | ble foreign superannuation fund amount  |                               |                           |
|   | Tra   | ansfer from reserve: assessable amount  |                               |                           |
|   | Transfe   | r from reserve: non-assessable amount   |                               |                           |
|   |   | Contributions from non-complying funds and previously non-complying funds       |                               |                           |
|   | Any other contrib                                       | utions (including Super Co-contributions<br>and Low Income Super Contributions) |                               |                           |
| Other transaction                           | ns  | TOTAL CONTRIBUTIONS   | 2,                            | 475.00                    |
|   | ase account balance                                     | Allocated earnings or losses  | 216,                          | 484.75                    |
| S1<br>Retirement phas                       | e account balance                                       | Inward rollovers and transfers  |                               |                           |
| - Non CDBIS                                 | 634,449.27  | Outward rollovers and transfers   |                               |                           |
|   | e account balance                                       | Lump Sum payment R1   |                               | Code                      |
| -CDBIS                                      |   | Income stream payment   | 2 32,                         | 772.50 M W3               |
| AT  | RISCount  | CLOSING ACCOUNT BALANCE   | 637,                          | 321.01                    |
|   |   |   | S1 plus S2 plus S3            |                           |
|   |   | Accumulation phase value X  | 2,                            | 871.74                    |
|   |   | Retirement phase value  | 634,                          | 449.27                    |

| SMSF Form 2018                           | Margarets Super Fund   | TFN: 839 618 039 Page                         |              |
|--|--|---|--------------|
| Section H: Assets and liabilities        | 5  |   |              |
| 15a Australian managed investments       | Listed trust   | s A   |              |
|  | Unlisted trusts  | s B   |              |
|  | Insurance polic  | y C   |              |
|  | Other managed investments  | s D   |              |
| 15b Australian direct investments        | Cash and term deposit  | s <b>E</b> 92,076                             |              |
|  | Debt securities  | s F   |              |
| Limited recourse borrowing arrangement   | s Loan:  | s G   |              |
| Australian residential real property     | Listed share:  | s <b>H</b> 542,973                            |              |
| Australian non-residential real property | Unlisted share   | s <b>I</b>                                    |              |
| Overseas real property                   | Limited recourse borrowing arrangements  | s <b>J</b> 0                                  | F4           |
| Australian shares                        | Non-residential real propert   | уК  | <u> </u>     |
| J4<br>Overseas shares                    | Residential real propert   | y L   |              |
| J5                                       | Collectables and personal use assets   | s M   |              |
| J6                                       | Other assets   | s <b>O</b> 2,272                              | $\checkmark$ |
| 15c Overseas direct investments          |  |   | _            |
| 150 Overseas direct investments          | Overseas share:  |   |              |
|  | Overseas non-residential real propert  | y <b>Q</b>                                    |              |
|  | Overseas residential real propert  |   |              |
|  | Overseas managed investments   | s S   |              |
|  | Other overseas asset   | 3   |              |
|  | TOTAL AUSTRALIAN AND OVERSEAS ASSET<br>(Sum of labels A to T)  | <b>SU</b> 637,321                             |              |
| 15d In-house assets                      |  |   | _            |
| Di                                       | d the fund have a loan to, lease to or investment in,<br>related parties (known as in-house assets)<br>at the end of the income year |   |              |
| 15e Limited recourse borrowing arra      | ngements   |   | _            |
|  | If the fund had an LRBA were the LRBA<br>borrowings from a licensed<br>financial institution?  | Print <b>Y</b> for yes<br>or <b>N</b> for no. |              |
|  | Did the members or related parties of the<br>fund use personal guarantees or other<br>security for the LBBA?                         | Print <b>Y</b> for yes<br>or <b>N</b> for no. |              |

Sensitive (when completed)

#### SMSF Form 2018

\_\_\_\_

#### 16 LIABILITIES

| 10 | LIABILITIES   |   |                            |
|----|---|---|----------------------------|
|    | Borrowings for limited recourse borrowing arrangements                            |   |                            |
|    | Permissible temporary borrowings  |   |                            |
|    | Other borrowings  | Borrowings  |                            |
|    | (total of a   | Total member closing account balances<br>all CLOSING ACCOUNT BALANCEs from Sections F and G | <b>W</b> 637,321 <b>F4</b> |
|    |   | Reserve accounts  | X                          |
|    |   | Otherliabilities  | Υ                          |
|    |   | TOTAL LIABILITIES   | <b>Z</b> 637,321           |
|    | ction I: <b>Taxation of financial arr</b><br>Taxation of financial arrangements ( | -   |                            |
|    |   | Total TOFA gains  | H                          |
|    |   | Total TOFA losses   |                            |

#### Section J: Other information Family trust election status

| If the trust or fund has made, or is making, a family trust election, write the four-digit income year specified of the election (for example, for the 2017–18 income year, write 2018).  |  |
|---|--|
| If revoking or varying a family trust election, print R for revoke or print V for variation,<br>and complete and attach the Family trust election, revocation or variation 2018.  |  |
| Interposed entity election status If the trust or fund has an existing election, write the earliest income year specified. If the trust or fund is making one or more elections this year, write the earliest income year being specified and complete an Interposed entity election or revocation 2018 for each election |  |
| If revoking an interposed entity election, print R, and complete and attach the Interposed entity election or revocation 2018.  |  |

#### Section K:Declarations

Penalties may be imposed for false or misleading information in addition to penalties relating to any tax shortfalls.

#### Important

Before making this declaration check to ensure that all income has been disclosed and the annual return, all attached schedules and any additional documents are true and correct in every detail. If you leave labels blank, you will have specified a zero amount or the label was not applicable to you. If you are in doubt about any aspect of the annual return, place all the facts before the ATO.

#### Privacy

The ATO is authorised by the Taxation Administration Act 1953 to request the provision of tax file numbers (TFNs). We will use the TFN to identify the entity in our records. It is not an offence not to provide the TFN. However if you do not provide the TFN, the processing of this form may be delayed.

Taxation law authorises the ATO to collect information and disclose it to other government agencies. For information about your privacy go to ato.gov.au/privacy.

#### TRUSTEE'S OR DIRECTOR'S DECLARATION:

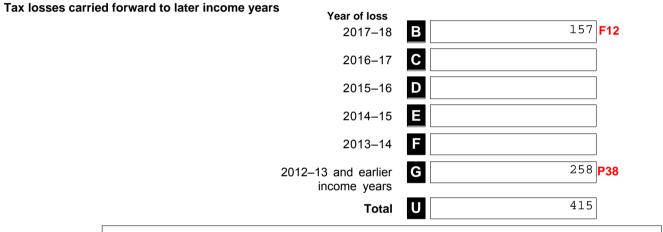
I declare that current trustees and directors have authorised this annual return and it is documented as such in the SMSF's records. I have received the audit report and I am aware of any matters raised. I declare that the information on this annual return, including any attached schedules and additional documentation is true and correct. I also authorise the ATO to make any tax refunds to the nominated bank account (if applicable).

Authorised trustee's, director's or public officer's signature

| · · · · · · · · · · · · · · · · · · ·                                     |                  |                   |              |                     |            | Day Month    |         |
|---|------------------|-------------------|--------------|---------------------|------------|--------------|---------|
|   |                  |                   |              |                     | Date       | e 11/01/20   | )19     |
| Preferred trustee or director con   | tact detai       | ls:               |              |                     |            |              |         |
|   | Title            | Ms                |              |                     |            |              |         |
| Fa  | amilyname        | Selden            |              |                     |            |              |         |
| First g   | iven name        | Margaret          |              |                     |            |              |         |
| Other aiv   | ven names        |                   |              |                     |            |              |         |
| e   |                  | Area code         | Number       |                     |            |              |         |
| Pho   | nenumber         | 04                | 38975709     |                     |            |              |         |
| Ema   | ail address      |                   |              |                     |            |              |         |
| Non-individual trustee name (if a   | oplicable)       | Numarg Pty        | Ltd          |                     |            |              |         |
|   | (pphoable)       |                   |              |                     |            |              |         |
|   |                  |                   |              |                     |            |              |         |
| ABN of non-individu   | al trustee       |                   |              |                     |            |              |         |
|   |                  |                   |              |                     |            | Hrs          |         |
|   |                  | Time taken to     | prepare and  | d complete this ann | ual return |              |         |
| The Commissioner of Taxation, a   | e Registra       | ar of the Austral | ian Rusiness | Register may use    | the ARN    | and business | details |
| which you provide on this annual  |                  |                   |              |                     |            |              |         |
|   |                  |                   |              |                     |            |              |         |
| TAX AGENT'S DECLARATION:  |                  |                   |              |                     |            |              |         |
| I, TBA  |                  |                   |              |                     |            |              |         |
| declare that the Self-managed sup<br>by the trustees, that the trustees h |                  |                   |              |                     |            |              |         |
| the trustees have authorised me to  | o lodge this     | annual return.    |              |                     | Г          | Day Month Y  | ear     |
| Tax agent's signature   |                  |                   |              |                     | Date       | 11/01/20     | 19      |
|   |                  |                   |              |                     |            |              |         |
| Title   | Mr               |                   |              |                     |            |              |         |
| Familyname  | Mora             |                   |              |                     |            |              |         |
| First given name  | Alex             |                   |              |                     |            |              |         |
| Other given names   | ·                |                   |              |                     |            |              | ]       |
| -   | <br>ת ס יי       |                   |              |                     |            |              | J       |
| Tax agent's practice  | TBA<br>Area code | Number            |              |                     |            |              |         |
| Tax agent's phone number  | 04               | 3897570           | 9            |                     |            |              |         |
| Tax agent number  | 000000           | 0.0               | ]            | Reference number    | SELDM0     | 40           |         |

| Losses Schedule 2018   | Margarets Super Fund                         |  | TFN: 839 618 039  | Page 11 of T |
|--|--|--|-------------------|--------------|
|  |  | ule<br>to not join consolidated group<br>chedule to their 2018 tax retur |                   | 2018         |
|  | Superannuation funds sho<br>2018 tax return. | uld complete and attach this s   | schedule to their |              |
| Refer to Losses schedule instruction<br>www.ato.gov.au for instructions on h |  |  |                   |              |
| Tax file number (TFN)  |  |  |                   |              |
| 839 618 039  |  |  |                   |              |
| Name of entity   |  |  |                   |              |
| Margarets Super Fund   |  |  |                   |              |
| Australian business number (ABN)   |  |  |                   |              |
| 98 923 396 037   |  |  |                   |              |


#### Part A Losses carried forward to the 2018-19 income year - excludes film losses



Transfer the amount at label U to the Tax losses carried forward to later income years label on your tax return.

#### Part F Tax losses reconciliation statement

1



#### If the schedule is not lodged with the income tax return you are required to sign and date the schedule. Important

Before making this declaration check to ensure that all the information required has been provided on this form and any attachments to this form, and that the information provided is true and correct in every detail. If you are in doubt about any aspect of the tax return, place all the facts before the ATO. The income tax law imposes heavy penalties for false or misleading statements.

#### Privacy

Taxation law authorises the ATO to collect information and disclose it to other government agencies. This includes personal information of the person authorised to sign the declaration. For more information about your privacy go to ato.gov.au/privacy

#### Taxpayer's declaration

I declare that the information on this form is true and correct.

| Signature |  |  |
|-----------|--|--|
|           |  |  |
|           |  |  |
|           |  |  |
| <b></b>   |  |  |

| Date            |           |  |
|-----------------|-----------|--|
|                 |           |  |
|                 |           |  |
|                 |           |  |
| Daytime contact | ct number |  |
| Area code       | Number    |  |

Contact person

2018

## Capital gains tax (CGT) schedule

Use in conjunction with company, trust, fund or self-managed superannuation fund annual return. For instructions on how to complete this schedule refer to the publication Guide to capital gains tax.

 Tax file number (TFN)
 839 618 039

Taxpayer's name Margarets Super Fund

Australian Business Number (ABN) 98 923 396 037

A \$

В\$

C \$

D \$

E \$

F \$

G \$

H \$

1\$

S \$

J\$

#### 1 Current year capital gains and capital losses

Shares in companies listed on an Australian securities exchange

Other shares

Units in unit trusts listed on an Australian securities exchange

Other units

Real estate situated in Australia

Other real estate

Amount of capital gains from a trust (including a managed fund)

Collectables

Other CGT assets and any other CGT events

Amount of capital gain previously deferred under transitional CGT relief for superannuation funds

> Total current year capital gains

#### 2 Capital losses

Total current year capital losses

54,966

**Capital gain** 

54,966 F33

Total current year net capital losses applied

Total prior year net capital losses applied

Total capital losses transferred in applied (only for transfers involving a foreign bank branch or permanent establishment of a foreign financial entity)

#### Total capital losses applied


#### 3 Unapplied net capital losses carried forward

Net capital losses from collectables carried forward to later income years

Other net capital losses carried forward to later income years


4 CGT discount

Total CGT discount applied





Add the amounts at labels K to R and write the total in item 2 label A - Total current year capital losses.



Add amounts at B, C and D.



Add amounts at A and B and transfer the total to label V - Net capital losses carried forward to later income years on your tax return.

| 09 |
|----|
|    |

Sensitive (when completed)

6 Net capital gain

TFN: 839 618 039



Net capital gain

A \$ 21,419 1J less 2E less 4A less 5D (cannot be less than

zero). Transfer the amount at A to label A - Net capital gain on your tax return.

#### **Taxpayer's declaration**

If the schedule is not lodged with the income tax return you are required to sign and date the schedule.

#### Important

Before making this declaration check to ensure that all the information required has been provided on this form and any attachments to this form, and that the information provided is true and correct in every detail. If you are in doubt about any aspect of the tax return, place all the facts before the ATO. The income tax law imposes heavy penalties for false or misleading statements.

#### Privacy

Taxation law authorises the ATO to collect information and disclose it to other government agencies. This includes personal information of the person authorised to sign the declaration. For information about your privacy go to ato.gov.au/privacy

I declare that the information on this form is true and correct.

#### Signature

Date

Contact person

Daytime contact number (include area code)

## W-WORKING PAPER

## Margarets Super Fund Investment Income Comparison

As at 30 June 2018

|                  |                                 | Ledger Data         |                                       |                 |                | ASX & UUT Data      |               |                          |                     |                       |
|------------------|---------------------------------|---------------------|---------------------------------------|-----------------|----------------|---------------------|---------------|--------------------------|---------------------|-----------------------|
| Security Code    | Security Name                   | Transaction<br>Date | Income Amount                         | Franking Credit | Date Payable E | Ex Div/Dist<br>Date | Units On Hand | Amount per<br>share/unit | Estimated<br>Income | Estimated<br>Franking |
| Reconciled       |                                 |                     |                                       |                 |                |                     |               |                          |                     |                       |
| Shares in Lister | d Companies (Australian)        |                     |                                       |                 |                |                     |               |                          |                     |                       |
| BWX.AX           | BWX Limited                     | 06/04/2018          | 32.50 <mark>\$2</mark>                | <b>5</b> 13.93  | 06/04/2018     | 05/03/2018          | 1,000.00      | 0.0325                   | 32.50               | 13.93                 |
| FMG.AX           | Fortescue Metals Group Ltd      | 05/04/2018          | 110.00 <mark>S2</mark>                | 6 47.14         | 05/04/2018     | 01/03/2018          | 1,000.00      | 0.1100                   | 110.00              | 47.14                 |
| MNY.AX           | Money3 Corporation Limited      | 27/10/2017          | 0.04 <mark>S2</mark>                  | 7 0.02          | 27/10/2017     | 05/10/2017          | 1.00          | 0.0315                   | 0.03                | 0.01                  |
| MNY.AX           | Money3 Corporation Limited      | 21/05/2018          | 45.00 <mark>S2</mark>                 | 8 19.29         | 21/05/2018     | 27/02/2018          | 1,000.00      | 0.0450                   | 45.00               | 19.29                 |
| NAB.AX           | National Australia Bank Limited | 13/12/2017          | 990.00 <mark>S2</mark>                | 9 424.29        | 13/12/2017     | 09/11/2017          | 1,000.00      | 0.9900                   | 990.00              | 424.29                |
| NST.AX           | Northern Star Resources Ltd     | 13/04/2018          | 225.00 <mark>\$3</mark>               | <b>0</b> 96.43  | 13/04/2018     | 27/03/2018          | 5,000.00      | 0.0450                   | 225.00              | 96.43                 |
| WES.AX           | Wesfarmers Limited              | 05/04/2018          | 721.00 <mark>\$3</mark>               | 2 309.00        | 05/04/2018     | 26/02/2018          | 700.00        | 1.0300                   | 721.00              | 309.00                |
|                  |                                 | -                   | 2,123.54                              | 910.10          |                |                     |               | 2.2840                   | 2,123.53            | 910.09                |
| Unreconciled     |                                 |                     |                                       |                 |                |                     |               |                          |                     |                       |
| Shares in Lister | d Companies (Australian)        |                     |                                       |                 |                |                     |               |                          |                     |                       |
| NST.AX           | Northern Star Resources Ltd     | banked              |                                       |                 | 13/09/2017     | 29/08/2017          | 3,500.00      | 0.0600                   | 210.00              | 90.00                 |
| NST.AX           | Northern Star Resources Ltd     | 23/03/2018          | 210.00 <mark>S3</mark>                | 1 90.00         |                |                     |               |                          |                     |                       |
| SRX.AX           | Sirtex Medical Limited          | banked              |                                       |                 | 18/10/2017     | 26/09/2017          | 500.00        | 0.3000                   | 150.00              | 0.00                  |
| SRX.AX           | Sirtex Medical Limited          | 23/03/2018          | 150.00 <mark>S3</mark>                | 4 0.00          |                |                     |               |                          |                     |                       |
|                  |                                 | _                   | 360.00                                | 90.00           |                |                     |               | 0.3600                   | 360.00              | 90.00                 |
|                  |                                 | =                   | 2,483.54                              | 1,000.10        |                |                     |               | 2.6440                   | 2,483.53            | 1,000.09              |
|                  |                                 |                     | ss TFN: \$70.00 \$<br>tal: \$2,413.54 | \$34            |                |                     |               |                          |                     |                       |

For The Period 01 July 2017 - 30 June 2018

| Transaction<br>Date | Description                    | Units | Debit | Cro              | edit | Balance \$  |
|---------------------|--------------------------------|-------|-------|------------------|------|-------------|
| terest Receive      | ed (25000)                     |       |       |                  |      |             |
| NAB Trade 30        | <u>)3032260 (NAB303032260)</u> |       |       |                  |      |             |
| 31/10/2017          | INTEREST [INTEREST]            |       |       | 1                | .25  | 1.25 CR     |
| 30/11/2017          | INTEREST [INTEREST]            |       |       | (                | ).58 | 1.83 CR     |
| 29/12/2017          | INTEREST [INTEREST]            |       |       | (                | ).29 | 2.12 CR     |
| 31/01/2018          | INTEREST [INTEREST]            |       |       | 1                | .85  | 3.97 CR     |
| 28/02/2018          | INTEREST [INTEREST]            |       |       | (                | ).38 | 4.35 CR     |
| 29/03/2018          | INTEREST [INTEREST]            |       |       | (                | ).42 | 4.77 CR     |
| 30/04/2018          | INTEREST [INTEREST]            |       |       | (                | ).34 | 5.11 CR     |
| 31/05/2018          | INTEREST [INTEREST]            |       |       | 3                | 3.33 | 8.44 CR     |
| 29/06/2018          | INTEREST [INTEREST]            |       |       | 1                | .06  | 9.50 CR     |
|                     |                                |       |       | S16 9            | 9.50 | 9.50 CR     |
| NAB Trade N         |                                |       |       |                  |      |             |
| 03/07/2017          | Interest                       |       |       | (                | 0.03 | 0.03 CR     |
|                     |                                |       |       | <b>S</b> 5 (     | 0.03 | 0.03 CR     |
| NAB Trade N         |                                |       |       |                  |      |             |
| 31/07/2017          | INTEREST [INTEREST]            |       |       | 71               | .40  | 71.40 CR    |
| 31/08/2017          | INTEREST [INTEREST]            |       |       | 79               | 9.91 | 151.31 CR   |
| 29/09/2017          | INTEREST [INTEREST]            |       |       | 66               | 6.90 | 218.21 CR   |
| 31/10/2017          | INTEREST [INTEREST]            |       |       | 90               | ).97 | 309.18 CR   |
| 30/11/2017          | INTEREST [INTEREST]            |       |       | 111              | .70  | 420.88 CR   |
| 29/12/2017          | INTEREST [INTEREST]            |       |       | 108              | 3.00 | 528.88 CR   |
| 31/01/2018          | INTEREST [INTEREST]            |       |       | 123              | 3.33 | 652.21 CR   |
| 28/02/2018          | INTEREST [INTEREST]            |       |       | 103              | 3.32 | 755.53 CR   |
| 29/03/2018          | INTEREST [INTEREST]            |       |       | 196              | 6.43 | 951.96 CR   |
| 30/04/2018          | INTEREST [INTEREST]            |       |       | 191              | .06  | 1,143.02 CR |
| 31/05/2018          | INTEREST [INTEREST]            |       |       | 201              | .28  | 1,344.30 CR |
| 29/06/2018          | INTEREST [INTEREST]            |       |       | 152              | 2.81 | 1,497.11 CR |
|                     | —                              |       |       | <b>S19</b> 1,497 | 7.11 | 1,497.11 CR |

Total Debits: 0.00

Total Credits: 1,506.64

Gross Interest: \$1,506.64 + \$662 (TFN) = \$2,168

# Pension Summary Report As at 30/06/2018

Member Name : Selden, Margaret

#### Member Age : 66

| Member<br>Code   | Pension<br>Type             | Pension<br>Start Date | Tax<br>Free % | Minimum    | Maximum | Gross<br>Pension<br>Payments | PAYG   | Net Pension<br>Payment | Amount to reach<br>Minimum |
|------------------|-----------------------------|-----------------------|---------------|------------|---------|------------------------------|--------|------------------------|----------------------------|
| SELMAR000<br>03P | Account<br>Based<br>Pension | 24/02/2006            | 0.00%         | \$7,780.00 | N/A     | \$11,240.00                  | \$0.00 | \$11,240.00            | NIL                        |

| SELMAR000 | Account | 24/02/2006 | 99.67% | \$14,780.00 | N/A | \$21,532.50 | \$0.00 | \$21,532.50 | NIL |
|-----------|---------|------------|--------|-------------|-----|-------------|--------|-------------|-----|
| 04P       | Based   |            |        |             |     |             |        |             |     |
|           | Pension |            |        |             |     |             |        |             |     |

| SELMAR000 | Account | 01/07/2016 | 5.96% | \$0.00 | N/A | \$0.00 | \$0.00 | \$0.00 | NIL |
|-----------|---------|------------|-------|--------|-----|--------|--------|--------|-----|
| 06P       | Based   |            |       |        |     |        |        |        |     |
|           | Pension |            |       |        |     |        |        |        |     |

| SELMAR000<br>07P | Account<br>Based | 08/06/2017 | 100.00% | \$0.00 | N/A | \$0.00 | \$0.00 | \$0.00 | NIL |
|------------------|------------------|------------|---------|--------|-----|--------|--------|--------|-----|
|                  | Pension          |            |         |        |     |        |        |        |     |

Total :

| \$22,560.00 \$0.00 \$32,772.50 \$0.00 \$32,772.50 \$0.00 \$0.00 |
|---|
|---|

For The Period 01 July 2017 - 30 June 2018

| Transaction<br>Date | Description   | Units Debit            | Credit | Balance \$      |
|---------------------|---|------------------------|--------|-----------------|
| ensions Paid (      | <u>41600)</u>   |                        |        |                 |
| (Pensions Pai       | d) Selden, Margaret - Pension (Account Based Per                    | sion) (SELMAR00003P)   |        |                 |
| 11/08/2017          | FUNDS TRANSFER 4mcard marg  | 2,740.00               |        | 2,740.00 DR     |
| 02/10/2017          | FUNDS TRANSFER 4maacclub marg                                       | 500.00                 |        | 3,240.00 DR     |
| 09/10/2017          | FUNDS TRANSFER kristie marg   | 500.00                 |        | 3,740.00 DR     |
| 17/04/2018          | FUNDS TRANSFER 7500.00 marg   | 7,500.00               |        | 11,240.00 DR    |
|                     |   | 11,240.00              |        | C8 11,240.00 DR |
| (Pensions Pai       | d) Selden, Margaret - Pension (Account Based Per                    | sion 2) (SELMAR00004P) |        |                 |
| 20/09/2017          | nabtrade: 3707946 FUNDS TRANSFER<br>086420, 615493091 4visa marg    | 5,209.75               |        | 5,209.75 DR     |
| 16/10/2017          | nabtrade: 3837112 FUNDS TRANSFER<br>086420, 615493091 4mcard marg   | 3,000.00               |        | 8,209.75 DR     |
| 25/01/2018          | nabtrade: 4205102 FUNDS TRANSFER<br>086420, 615493091               | 155.00                 |        | 8,364.75 DR     |
| 14/02/2018          | nabtrade: 4274777 FUNDS TRANSFER 086420, 615493091 drawings marg    | 2,500.00               |        | 10,864.75 DR    |
| 15/03/2018          | nabtrade: 4381659 FUNDS TRANSFER<br>086420, 615493091 4visa marg    | 2,885.25               |        | 13,750.00 DR    |
| 06/04/2018          | BWX dividend  | 32.50                  |        | 13,782.50 DR    |
| 15/05/2018          | nabtrade: 4646931 FUNDS TRANSFER<br>086420, 615493091 drawings marg | 3,250.00               |        | 17,032.50 DR    |
| 18/06/2018          | nabtrade: 4757624 FUNDS TRANSFER<br>086420, 615493091 visa marg     | 4,500.00               |        | 21,532.50 DR    |
|                     |   | 21,532.50              |        | 21,532.50 DR    |

Total Debits: 32,772.50

Total Credits: 0.00



For The Period 01 July 2017 - 30 June 2018

| Transaction<br>Date | Description   | Units | Debit                          | Credit | Balance \$ |
|---------------------|---|-------|--------------------------------|--------|------------|
| Sundry Debtors      | <u>s (68000)</u>  |       |                                |        |            |
| Sundry Debto        | <u>rs (68000)</u>   |       |                                |        |            |
| 27/10/2017          | MNY dividend  |       | 0.04 <b>S27/C2 #2</b>          |        | 0.04 DR    |
| 27/03/2018          | Income Tax Refund - The cheque was<br>banked in the 2018/2019 |       | 395.98 <mark>S44/C2 #3</mark>  |        | 396.02 DR  |
| 05/04/2018          | FMG dividend  |       | 110.00 <mark>\$26/C2 #2</mark> |        | 506.02 DR  |
|                     |   |       | 506.02                         |        | 506.02 DR  |

Total Debits: 506.02

Total Credits: 0.00

For The Period 01 July 2017 - 30 June 2018

| Transaction<br>Date | Description  | Units | Debit    | Credit            | Balance \$         |
|---------------------|--|-------|----------|-------------------|--------------------|
| come Tax Pay        | able/Refundable (85000)  |       |          |                   |                    |
| Income Tax Pa       | ayable/Refundable (85000)                                      |       |          |                   |                    |
| 01/07/2017          | Opening Balance  |       |          |                   | 654.98 DR          |
| 27/03/2018          | Income Tax Refund - The cheque was<br>banked in the 2018/2019  |       |          | <b>P37</b> 654.98 | <b>S44</b> 0.00 DR |
| 27/03/2018          | Create Entries - Franking Credits<br>Adjustment - 27/03/2018   | W1    | 514.31   |                   | 514.31 DR          |
| 27/03/2018          | Create Entries - TFN Credits Adjustment - 27/03/2018           | S19   | 732.00   |                   | 1,246.31 DR        |
| 27/03/2018          | Create Entries - Income Tax Expense - 27/03/2018               |       |          | 59.40             | 1,186.91 DR        |
| 30/06/2018          | Create Entries - Exploration credit tax<br>offset - 30/06/2018 | S24   | 34.00    |                   | 1,220.91 DR        |
| 30/06/2018          | Create Entries - Franking Credits<br>Adjustment - 30/06/2018   | W1    | 485.79   |                   | 1,706.70 DR        |
| 30/06/2018          | Create Entries - Income Tax Expense -<br>30/06/2018            |       | 59.40    |                   | 1,766.10 DR        |
|                     |  |       | 1,825.50 | 714.38            | 1,766.10 DR        |

Total Debits: 1,825.50

Total Credits: 714.38

Income Tax Refunded FY2017: \$395,98 (S44) Income Tax Refundable FY2018: \$1,766.10 - \$259 = \$1,507.10(F12)

Balance: \$1,000.10 + \$34 + \$732 = \$1,766.10

## **Exempt Current Pension Income Reconciliation**

For The Period 01 July 2017 - 30 June 2018

|                                      | Date       | Account Code       | Account Description    |       | Taxable Amount | Actuary/Pool % | Exempt Amoun |
|--------------------------------------|------------|--------------------|------------------------|-------|----------------|----------------|--------------|
| Label A                              |            |                    |                        |       |                |                |              |
| Final calculations 01 July 2017 - 30 | June 2018  |                    | Net Capital Gains      |       | 21,419.39      | 99.57 %        | 21,326.69    |
| Segment - 01 July 2017 to 27 March   | 2018       |                    |                        |       |                |                |              |
| Label C                              |            |                    |                        |       |                |                |              |
|                                      | 03/07/2017 | 25000/NT1295623004 | NAB Trade NT1295623004 |       | 0.03           |                |              |
|                                      | 31/07/2017 | 25000/NT1912732005 | NAB Trade NT1912732005 |       | 133.40         |                |              |
|                                      | 31/08/2017 | 25000/NT1912732005 | NAB Trade NT1912732005 |       | 148.91         |                |              |
|                                      | 29/09/2017 | 25000/NT1912732005 | NAB Trade NT1912732005 |       | 125.90         |                |              |
|                                      | 31/10/2017 | 25000/NAB303032260 | NAB Trade 303032260    |       | 1.25           |                |              |
|                                      | 31/10/2017 | 25000/NT1912732005 | NAB Trade NT1912732005 |       | 170.97         |                |              |
|                                      | 30/11/2017 | 25000/NT1912732005 | NAB Trade NT1912732005 |       | 209.70         |                |              |
|                                      | 30/11/2017 | 25000/NAB303032260 | NAB Trade 303032260    |       | 0.58           |                |              |
|                                      | 29/12/2017 | 25000/NAB303032260 | NAB Trade 303032260    |       | 0.29           |                |              |
|                                      | 29/12/2017 | 25000/NT1912732005 | NAB Trade NT1912732005 |       | 203.00         |                |              |
|                                      | 31/01/2018 | 25000/NAB303032260 | NAB Trade 303032260    |       | 1.85           |                |              |
|                                      | 31/01/2018 | 25000/NT1912732005 | NAB Trade NT1912732005 |       | 231.33         |                |              |
|                                      | 28/02/2018 | 25000/NAB303032260 | NAB Trade 303032260    |       | 0.38           |                |              |
|                                      | 28/02/2018 | 25000/NT1912732005 | NAB Trade NT1912732005 |       | 194.32         |                |              |
|                                      |            |                    |                        | Total | 1,421.91       | 100.000 %      | 1,421.9      |
| Label J                              |            |                    |                        |       |                |                |              |
|                                      | 23/03/2018 | 23900/SRX.AX       | Sirtex Medical Limited |       | 150.00         |                |              |
|                                      |            |                    |                        | Total | 150.00         | 100.000 %      | 150.00       |



## **Exempt Current Pension Income Reconciliation**

For The Period 01 July 2017 - 30 June 2018

|                               | Date       | Account Code       | Account Description         |       | Taxable Amount | Actuary/Pool %       | Exempt Amount |
|-------------------------------|------------|--------------------|-----------------------------|-------|----------------|----------------------|---------------|
| Label K                       |            |                    |                             |       |                |                      |               |
|                               | 27/10/2017 | 23900/MNY.AX       | Money3 Corporation Limited  |       | 0.04           |                      |               |
|                               | 13/12/2017 | 23900/NAB.AX       | NATIONAL AUST. BANK FPO     |       | 990.00         |                      |               |
|                               | 23/03/2018 | 23900/NST.AX       | Northern Star Resources Ltd |       | 210.00         |                      |               |
|                               |            |                    |                             | Total | 1,200.04       | 100.000 %            | 1,200.04      |
| Label L                       |            |                    |                             |       |                |                      |               |
|                               | 27/10/2017 | 23900/MNY.AX       | Money3 Corporation Limited  |       | 0.02           |                      |               |
|                               | 13/12/2017 | 23900/NAB.AX       | NATIONAL AUST. BANK FPO     |       | 424.29         |                      |               |
|                               | 23/03/2018 | 23900/NST.AX       | Northern Star Resources Ltd |       | 90.00          |                      |               |
|                               |            |                    |                             | Total | 514.31         | 100.000 %            | 514.31        |
|                               |            |                    |                             |       |                | Total Segment ECPI * | 3,286.26      |
| Segment - 28 March 2018 to 30 | June 2018  |                    |                             |       |                |                      |               |
| Label C                       |            |                    |                             |       |                |                      |               |
|                               | 29/03/2018 | 25000/NAB303032260 | NAB Trade 303032260         |       | 0.42           |                      |               |
|                               | 29/03/2018 | 25000/NT1912732005 | NAB Trade NT1912732005      |       | 196.43         |                      |               |
|                               | 30/04/2018 | 25000/NAB303032260 | NAB Trade 303032260         |       | 0.34           |                      |               |
|                               | 30/04/2018 | 25000/NT1912732005 | NAB Trade NT1912732005      |       | 191.06         |                      |               |
|                               | 31/05/2018 | 25000/NT1912732005 | NAB Trade NT1912732005      |       | 201.28         |                      |               |
|                               | 31/05/2018 | 25000/NAB303032260 | NAB Trade 303032260         |       | 3.33           |                      |               |
|                               | 29/06/2018 | 25000/NT1912732005 | NAB Trade NT1912732005      |       | 152.81         |                      |               |
|                               | 29/06/2018 | 25000/NAB303032260 | NAB Trade 303032260         |       | 1.06           |                      |               |
|                               |            |                    |                             | Total | 746.73         | 99.569 %             | 743.52        |



## **Exempt Current Pension Income Reconciliation**

For The Period 01 July 2017 - 30 June 2018

| Date       | Account Code | Account Description                  | Taxable Amount | Actuary/Pool %         | Exempt Amount |
|------------|--------------|--------------------------------------|----------------|------------------------|---------------|
| Label K    |              |                                      |                |                        |               |
| 05/04/2018 | 23900/WES.AX | Wesfarmers Limited (SRN I0132959617) | 721.00         |                        |               |
| 05/04/2018 | 23900/FMG.AX | Fortescue Metals Group Ltd           | 110.00         |                        |               |
| 06/04/2018 | 23900/BWX.AX | BWX Limited                          | 32.50          |                        |               |
| 13/04/2018 | 23900/NST.AX | Northern Star Resources Ltd          | 225.00         |                        |               |
| 21/05/2018 | 23900/MNY.AX | Money3 Corporation Limited           | 45.00          |                        |               |
|            |              | Total                                | 1,133.50       | 99.569 %               | 1,128.62      |
| Label L    |              |                                      |                |                        |               |
| 05/04/2018 | 23900/WES.AX | Wesfarmers Limited (SRN I0132959617) | 309.00         |                        |               |
| 05/04/2018 | 23900/FMG.AX | Fortescue Metals Group Ltd           | 47.14          |                        |               |
| 06/04/2018 | 23900/BWX.AX | BWX Limited                          | 13.93          |                        |               |
| 13/04/2018 | 23900/NST.AX | Northern Star Resources Ltd          | 96.43          |                        |               |
| 21/05/2018 | 23900/MNY.AX | Money3 Corporation Limited           | 19.29          |                        |               |
|            |              | Total                                | 485.79         | 99.569 %               | 483.70        |
|            |              |                                      |                | Total Segment ECPI*    | 2,355.84      |
|            |              |                                      | SMSF           | Annual Return Rounding | 0.79          |
|            |              |                                      |                | Total ECPI             | 26,968.00     |

\* Total Segment ECPI does not include ECPI amounts from Label A. The total ECPI from Label A is shown separately at the start of the report.



## Pension Non Deductible Expense Report

For The Period 01 July 2017 - 30 June 2018

|                                 | Date       | Account Code | Account Description    | Amount    | Expense %      | Deductible | Non Deductible |
|---------------------------------|------------|--------------|------------------------|-----------|----------------|------------|----------------|
| egment - 01 July 2017 to 27 Mar | ch 2018    |              |                        |           |                |            |                |
| abel H                          |            |              |                        |           |                |            |                |
| Deemed Segregated               |            |              |                        |           |                |            |                |
|                                 | 27/03/2018 | 30700        | Auditor's Remuneration | 880.00    |                |            |                |
|                                 |            |              | Total                  | 880.00    | 100.000 %      | 0.00       | 880.0          |
| abel J                          |            |              |                        |           |                |            |                |
| Deemed Segregated               |            |              |                        |           |                |            |                |
|                                 | 25/01/2018 | 30800        | ASIC Fees              | 48.00     |                |            |                |
|                                 | 27/03/2018 | 30100        | Accountancy Fees       | 1,595.00  |                |            |                |
|                                 | 25/01/2018 | 30100        | Accountancy Fees       | 297.00    |                |            |                |
|                                 |            |              | Total                  | 1,940.00  | 100.000 %      | 0.00       | 1,940.0        |
| Deemed Segregated               |            |              |                        |           |                |            |                |
|                                 | 27/03/2018 | 30400        | ATO Supervisory Levy   | 259.00    |                |            |                |
|                                 |            |              | Total                  | 259.00    | 0.000 %        | 259.00     | 0.0            |
|                                 |            |              |                        |           | Label Total    | 259.00     | 1,940.0        |
|                                 |            |              |                        | Total Seg | gment Expenses | 259.00     | 2,820.00       |

Segment - 28 March 2018 to 30 June 2018

Label J

Unsegregated Pool

09/04/2018 31500



## Pension Non Deductible Expense Report

For The Period 01 July 2017 - 30 June 2018

|                   | Date | Account Code | Account Description | Amount  | Expense %        | Deductible | Non Deductible |
|-------------------|------|--------------|---------------------|---------|------------------|------------|----------------|
| Label J           |      |              |                     |         |                  |            |                |
| Unsegregated Pool |      |              |                     |         |                  |            |                |
|                   |      |              | Total               | 10.56   | 99.569 %         | 0.05       | 10.51          |
|                   |      |              |                     |         |                  |            |                |
|                   |      |              |                     | Tatal S | armant Evnances  | 0.05       | 40.54          |
|                   |      |              |                     |         | egment Expenses  | 0.05       | 10.51          |
|                   |      |              |                     |         | Total Expenses * | 259.05     | 2,830.51       |

\* General expense percentage - 99.569 %

\* Investment expense percentage - 99.569 %

# **S – SOURCE DOCUMENTS**



#### MARGARET SELDEN S/F (continued)

| Transaction | details (continued)   |            |            |               |
|-------------|---|------------|------------|---------------|
| Date        | Details   | Debits     | Credits    | Balance       |
| 15/06/2017  | FUNDS TRANSFER rms marg                                       |            | \$5,000.00 | \$6,707.04 CR |
| 19/06/2017  | FUNDS TRANSFER mcard marg                                     |            | \$2,300.00 | \$9,007.04 CR |
| 19/06/2017  | nabtrade: 3416691 FUNDS TRANSFER 086420, 615493091 mcard marg | \$2,300.00 | ·          | \$6,707.04 CR |
| 22/06/2017  | BUY RMS.ASX 12600 AUD .455 28796256 NT1295623-002             | \$5,752.95 |            | \$954.09 CR   |
| 26/06/2017  | FUNDS TRANSFER 2NargaretsSF marg                              | \$954.09   |            | \$0.00 CR     |
| 30/06/2017  | INTEREST  |            | \$0.14     | \$0.14 CR     |
| 03/07/2017  | Closure NT1295623   | \$0.14     |            | \$0.00 CR     |
| 03/07/2017  | Closing Balance   |            |            | \$0.00 CR     |
|             |   |            |            |               |

#### MARGARET SELDEN S/F

| Account details                |               |
|--------------------------------|---------------|
| Account number                 | NT1295623-004 |
| Interest rate as at 03/07/2017 | 2.15% P.A.    |

| Account balance summary |               |
|-------------------------|---------------|
| Opening balance         | \$4,634.31 CR |
| Total credits           | \$116,843.27  |
| Total debits            | \$121,477.58  |
| Closing balance         | \$0.00 CR     |

| Transaction of | details                              |             |              |                 |
|----------------|--------------------------------------|-------------|--------------|-----------------|
| Date           | Details                              | Debits      | Credits      | Balance         |
| 01/01/2017     | Balance brought forward              |             |              | \$4,634.31 CR   |
| 31/01/2017     | INTEREST                             |             | \$8.64       | \$4,642.95 CR   |
| 08/02/2017     | FUNDS TRANSFER 4interest marg        |             | \$16,000.00  | \$20,642.95 CR  |
| 16/02/2017     | FUNDS TRANSFER 4interest marg        |             | \$100,000.00 | \$120,642.95 CR |
| 28/02/2017     | INTEREST                             |             | \$97.24      | \$120,740.19 CR |
| 16/03/2017     | FUNDS TRANSFER drawings marg         | \$2,200.00  |              | \$118,540.19 CR |
| 29/03/2017     | FUNDS TRANSFER 4waf msrg             | \$2,400.00  |              | \$116,140.19 CR |
| 29/03/2017     | FUNDS TRANSFER 4waf marg             | \$2,000.00  |              | \$114,140.19 CR |
| 31/03/2017     | INTEREST                             | ·           | \$217.94     | \$114,358.13 CR |
| 28/04/2017     | INTEREST                             | ·           | \$188.72     | \$114,546.85 CR |
| 17/05/2017     | FUNDS TRANSFER 4nab marg             | \$27,000.00 |              | \$87,546.85 CR  |
| 31/05/2017     | INTEREST                             | ·           | \$200.49     | \$87,747.34 CR  |
| 15/06/2017     | FUNDS TRANSFER rms marg              | \$5,000.00  |              | \$82,747.34 CR  |
| 19/06/2017     | FUNDS TRANSFER mcard marg            | \$2,300.00  |              | \$80,447.34 CR  |
| 26/06/2017     | FUNDS TRANSFER trns2MargaretsSF marg | \$80,447.34 |              | \$0.00 CR       |
| 30/06/2017     | INTEREST                             |             | \$130.21     | \$130.21 CR     |
| 03/07/2017     | INTEREST                             |             | \$0.03       | \$130.24 CR     |

National Australia Bank Limited ABN 12 004 044 937 AFSL 230686 (NAB) is the issuer of the nabtrade cash products. The nabtrade service (nabtrade) is provided by WealthHub Securities Limited ABN 83 089 718 249 AFSL No. 230704 (WealthHub Securities). © National Australia Bank Limited. ® Registered to BPAY Pty Ltd ABN 69 079 137 518

NT1295623-004



#### NAB Business Cash Maximiser For further information

For further information call 13 22 65 for Personal Accounts or 13 10 12 for Business Accounts.

#### Account Balance Summary

| \$0.00  |    |
|---------|----|
| 20.00   |    |
| \$0.00  |    |
| \$10.56 | Cr |
|         |    |

Statement starts 1 July 2017 Statement ends 27 October 2017

#### **Outlet Details**

Osborne Park 226 Main St, Osborne Park WA 6017

33 RIPLEY WAY DUNCRAIG WA 6023

#### Account Details

| NUMARG PTY LTI<br>MARGARETS SUPE |             |
|----------------------------------|-------------|
| BSB number                       | 086-420     |
| Account number                   | 79-258-8542 |

#### For Your Information

We're making your financial reporting easier. From 15 September 2017 your statement cycle date will change. Monthly statements will be available on the last day of each month. Bi-monthly statements will be available on the last day of February, April, June, August, October and December. Quarterly statements will be available on the last day of March, June, September and December. Half-yearly statements will be available on the last day of June and December.

A 6-420

If you have any questions, please call us on 13 10 12 Mon-Fri 8am-8pm (AEST/AEDT) and Sat-Sun, 9am-6pm (AEST/AEDT).

| Transaction Details |                 |  |        |         |          |
|---------------------|-----------------|--|--------|---------|----------|
| Date                | Particulars     |  | Debits | Credits | Balance  |
| 1 Jul 2017          | Brought forward |  |        |         | 10.56 Cr |

#### **Explanatory Notes**

Please retain this statement for taxation purposes.

Please check all entries and report any apparent error or possible unauthorised transaction immediately.

We may subsequently adjust debits and credits, which may result in a change to your account balance to accurately reflect the obligations between us.

For information on resolving problems or disputes, contact us on 1800 152 015, or ask at any branch of the NAB.



NAB Business Cash Maximiser For further information call

For further information call 13 22 65 for Personal Accounts or 13 10 12 for Business Accounts.

Account Balance Summary

| Opening balance | \$10.56 | Cr |
|-----------------|---------|----|
| Total credits   | \$0.00  |    |
| Total debits    | \$0.00  |    |
| Closing balance | \$10.56 | Cr |

Statement starts 28 October 2017 Statement ends 29 December 2017

#### **Outlet Details**

Osborne Park 226 Main St, Osborne Park WA 6017

33 RIPLEY WAY DUNCRAIG WA 6023

#### Account Details

| NUMARG PTY LTD  | ATFT        |
|-----------------|-------------|
| MARGARETS SUPER | FUND        |
| BSB number      | 086-420     |
| Account number  | 79-258-8542 |

#### **Transaction Details**

DateParticulars28 Oct 2017Brought forward

Debits

Credits

Balance 10.56 Cr

#### **Explanatory Notes**

Please retain this statement for taxation purposes.

Please check all entries and report any apparent error or possible unauthorised transaction immediately.

We may subsequently adjust debits and credits, which may result in a change to your account balance to accurately reflect the obligations between us.

For information on resolving problems or disputes, contact us on 1800 152 015, or ask at any branch of the NAB.

A 6-420

Statement number 26



050/000845

33 RIPLEY WAY

DUNCRAIG WA 6023

հվիլելիկելեն հեհեներերեր

MARGARETS SUPER FUND

**Account Balance Summary** 

| Opening balance        | \$10.56 | Cr |
|------------------------|---------|----|
| Total credits          | \$0.00  |    |
| Total debits           | \$10.56 |    |
| <b>Closing balance</b> | \$0.00  |    |

Statement starts 30 December 2017 Statement ends 9 April 2018

# Outlet Details Account Details Osborne Park NUMARG PTY LTD ATFT 226 Main St, Osborne Park WA 6017 MARGARETS SUPER FUND BSB number 086-420 Account number 79-258-8542

#### **Transaction Details**

| Date        | Particulars     | Debits | Credits | Balance  |
|-------------|-----------------|--------|---------|----------|
| 30 Dec 2017 | Brought forward |        |         | 10.56 Cr |
| 9 Apr 2018  | Inoperative A/C | 10.56  |         | 0.00     |

ACCOUNT CLOSED

Thank you for banking with us & we look forward to being able to assist in the future.

The Corporations Act requires us to advise that NAB is dealing on its own behalf in relation to this transaction.

1.7.18 29.12.207

#### Summary of Government Charges

|  | and state of the s |                         |
|--|--|-------------------------|
|  | From 1 July<br>to date   | Last year<br>to 30 June |
| Government   |  |                         |
| Withholding tax  | \$0.00   | \$0.00                  |
| Bank Account Debit (BAD) tax   | \$0.00   | \$0.00                  |
| Bank Accounts Debits (BAD) Tax or<br>abolished for all states & territories<br>on this statement applies to debits p | effective 1/7/2005. A  | ny amount shown         |
| For further information on any appl  |  |                         |

charges, please refer to the NAB's "A Guide to Fees & Charges" booklet. Please retain this statement for taxation purposes

#### **Explanatory Notes**

Please check all entries and report any apparent error or possible unauthorised transaction immediately.

We may subsequently adjust debits and credits, which may result in a change to your account balance to accurately reflect the obligations between us.

For information on resolving problems or disputes, contact us on 1800 152 015, or ask at any NAB branch.

| Account details                | CARLES AND AND DESCRIPTION |
|--------------------------------|----------------------------|
| Account number                 | NT1295623-004              |
| Interest rate as at 03/07/2017 | 2.15% P.A.                 |
| Account balance summary        |                            |
| Opening balance                | \$4,634.31 CR              |
| Total credits                  | \$116,843.27               |
| Total debits                   | \$121,477.58               |
| Closing balance                | \$0.00 CR                  |

| Date       | Details                              | Debits      | Credits      | Balance         |
|------------|--------------------------------------|-------------|--------------|-----------------|
| 01/01/2017 | Balance brought forward              |             |              | \$4,634.31 CR   |
| 31/01/2017 | INTEREST                             |             | \$8.64       | \$4,642.95 CR   |
| 08/02/2017 | FUNDS TRANSFER 4interest marg        |             | \$16,000.00  | \$20,642.95 CR  |
| 16/02/2017 | FUNDS TRANSFER 4interest marg        |             | \$100,000.00 | \$120,642.95 CR |
| 28/02/2017 | INTEREST                             |             | \$97.24      | \$120,740.19 CR |
| 16/03/2017 | FUNDS TRANSFER drawings marg         | \$2,200.00  |              | \$118,540.19 CR |
| 29/03/2017 | FUNDS TRANSFER 4waf msrg             | \$2,400.00  |              | \$116,140.19 CR |
| 29/03/2017 | FUNDS TRANSFER 4waf marg             | \$2,000.00  |              | \$114,140.19 CR |
| 31/03/2017 | INTEREST                             |             | \$217.94     | \$114,358.13 CR |
| 28/04/2017 | INTEREST                             |             | \$188.72     | \$114,546.85 CR |
| 17/05/2017 | FUNDS TRANSFER 4nab marg             | \$27,000.00 |              | \$87,546.85 CR  |
| 31/05/2017 | INTEREST                             |             | \$200.49     | \$87,747.34 CR  |
| 15/06/2017 | FUNDS TRANSFER rms marg              | \$5,000.00  |              | \$82,747.34 CR  |
| 19/06/2017 | FUNDS TRANSFER mcard marg            | \$2,300.00  | C            | \$80,447.34 CR  |
| 26/06/2017 | FUNDS TRANSFER trns2MargaretsSF marg | \$80,447.34 | 1            | \$0.00 CR       |
| 30/06/2017 | INTEREST                             |             | \$130.21     | \$130.21 CR     |
| 03/07/2017 | INTEREST                             |             | \$0.03       | \$130.24 CR     |

National Australia Bank Limited ABN 12 004 044 937 AFSL 230686 (NAB) is the issuer of the nabtrade cash products. The nabtrade service (nabtrade) is provided by WealthHub Securities Limited ABN 83 089 718 249 AFSL No. 230704 (WealthHub Securities). © National Australia Bank Limited. ® Registered to BPAY Pty Ltd ABN 69 079 137 518

Page 3 of 4

#### MARGARET SELDEN S/F (continued)

| Transaction of | details (continued) |          |         |           |
|----------------|---------------------|----------|---------|-----------|
| Date           | Details             | Debits   | Credits | Balance   |
| 03/07/2017     | Closure NT1295623   | \$130.24 |         | \$0.00 CR |
| 03/07/2017     | Closing Balance     |          |         | \$0.00 CR |

Please check all entries and report apparent errors or possible unauthorised transactions immediately. NAB may subsequently adjust debits or credits, which may result in a change to your account balance to accurately reflect the obligations between us. For information on resolving problems or disputes call 13 13 80. Please retain this statement for tax purposes.



**NAB Business Everyday Account** For further information call 13 22 65 for Personal Accounts or 13 10 12 for Business Accounts.

#### Account Balance Summary

| \$47.53 | Cr |
|---------|----|
| \$0.00  |    |
| \$0.00  |    |
| \$47.53 | Cr |
|         |    |

Statement starts 23 June 2017 Statement ends 15 September 2017

#### **Outlet** Details

Osborne Park 226 Main St, Osborne Park WA 6017

33 RIPLEY WAY DUNCRAIG WA 6023

#### **Account Details**

| NUMARG PTY LTD<br>MARGARETS SUPER |             |
|-----------------------------------|-------------|
| BSB number                        | 086-420     |
| Account number                    | 79-026-9409 |

#### For Your Information

We're making your financial reporting easier. From 15 September 2017 your statement cycle date will change. Monthly statements will be available on the last day of February, April, June, August, October and December. Quarterly statements will be available on the last day of March, June, September and December. Half-yearly statements will be available on the last day of June and December.

A 6-420

If you have any questions, please call us on 13 10 12 Mon-Fri 8am-8pm (AEST/AEDT) and Sat-Sun, 9am-6pm (AEST/AEDT).

# Transaction DetailsDateParticulars23 Jun 2017Brought forwardDebitsCreditsCreditsBalance47.53 Cr

#### Summary of Government Charges From 1 July Last year to date to 30 June Government

 
 Withholding tax
 \$0.00
 \$0.00

 Bank Account Debit (BAD) tax
 \$0.00
 \$0.00

 Bank Accounts Debits (BAD) Tax or State Debits Duty has been abolished for all states & territories effective 1/7/2005. Any amount shown on this statement applies to debits processed on or before 30/06/2005.
 Solo (2005)

 For further information on any applicable rebates, fees or government charges, please refer to the NAB's "A Guide to Fees & Charges" booklet.
 Please retain this statement for taxation purposes

#### **Explanatory Notes**

Please check all entries and report any apparent error or possible unauthorised transaction immediately. We may subsequently adjust debits and credits, which may result in a change to your account balance to accurately reflect the obligations between us.

For information on resolving problems or disputes, contact us on 1800 152 015, or ask at any NAB branch.

258/34/04/M051000/S084096/I168191



A 6-420

**NAB Business Everyday Account** For further information call 13 22 65 for Personal Accounts or 13 10 12 for Business Accounts.

#### Account Balance Summary

| Opening balance        | \$47.53 C     | r  |
|------------------------|---------------|----|
| Total credits          | \$0.00        |    |
| Total debits           | \$0.00        |    |
| <b>Closing balance</b> | \$47.53 C     | 'n |
|                        | 0 101 0000000 |    |

Credits

Statement starts 16 September 2017 Statement ends 29 September 2017

#### **Outlet Details**

Osborne Park 226 Main St, Osborne Park WA 6017

33 RIPLEY WAY DUNCRAIG WA 6023

#### **Account Details**

| NUMARG PTY LTD<br>MARGARETS SUPER |             |
|-----------------------------------|-------------|
| BSB number                        | 086-420     |
| Account number                    | 79-026-9409 |

#### **Transaction Details**

Date Particulars 16 Sep 2017 Brought forward Debits

Balance 47.53 Cr

#### Summary of Government Charges

|  | From 1 July<br>to date                        | Last year<br>to 30 June            |
|--|---|------------------------------------|
| Government   |   |                                    |
| Withholding tax  | \$0.00  | \$0.00                             |
| Bank Account Debit (BAD) tax   | \$0.00  | \$0.00                             |
| Bank Accounts Debits (BAD) Tax or<br>abolished for all states & territories<br>on this statement applies to debits p<br>For further information on any any | effective 1/7/2005. A<br>processed on or befo | ny amount shown<br>ore 30/06/2005. |

For further information on any applicable rebates, fees or government charges, please refer to the NAB's "A Guide to Fees & Charges" booklet. Please retain this statement for taxation purposes

#### **Explanatory Notes**

Please check all entries and report any apparent error or possible unauthorised transaction immediately. We may subsequently adjust debits and credits, which may result

in a change to your account balance to accurately reflect the obligations between us.

For information on resolving problems or disputes, contact us on 1800 152 015, or ask at any NAB branch.



**NAB Business Everyday Account** For further information call 13 22 65 for Personal Accounts or 13 10 12 for Business Accounts.

#### Account Balance Summary

| Opening balance        |          | \$47.53 | Cr |
|------------------------|----------|---------|----|
| Total credits          | <i>v</i> | \$0.00  |    |
| Total debits           |          | \$0.00  |    |
| <b>Closing balance</b> |          | \$47.53 | Cr |

Statement starts 30 September 2017 Statement ends 29 December 2017

#### **Outlet** Details

Osborne Park 226 Main St, Osborne Park WA 6017

33 RIPLEY WAY

DUNCRAIG WA 6023

#### **Account Details**

A 6-420

| NUMARG PTY LTD  | ATFT        |
|-----------------|-------------|
| MARGARETS SUPER | R FUND      |
| BSB number      | 086-420     |
| Account number  | 79-026-9409 |

#### **Transaction Details**

Date Particulars 30 Sep 2017 Brought forward Debits

Credits

Balance 47.53 Cr

#### Summary of Government Charges

Please retain this statement for taxation purposes

|  | From 1 July         | Last year        |
|--|---------------------|------------------|
|  | to date             | to 30 June       |
| Government   |                     |                  |
| Withholding tax  | \$0.00              | \$0.00           |
| Bank Account Debit (BAD) tax   | \$0.00              | \$0.00           |
| Bank Accounts Debits (BAD) Tax of<br>abolished for all states & territories<br>on this statement applies to debits | effective 1/7/2005. | Any amount shown |
| For further information on any app<br>charges, please refer to the NAB's "   |                     |                  |

#### **Explanatory** Notes

Please check all entries and report any apparent error or possible unauthorised transaction immediately. We may subsequently adjust debits and credits, which may result in a change to your account balance to accurately reflect the obligations between us.

For information on resolving problems or disputes, contact us on 1800 152 015, or ask at any NAB branch.



**NAB Business Everyday Account** For further information call 13 22 65 for Personal Accounts or 13 10 12 for Business Accounts.

Account Balance Summary

| Opening balance        | 3 | \$47.53  | Cr |
|------------------------|---|----------|----|
| Total credits          |   | \$0.00   |    |
| Total debits           |   | ~ \$0.00 |    |
| <b>Closing balance</b> |   | \$47.53  | Cr |

Statement starts 30 December 2017 Statement ends 29 March 2018

#### **Outlet Details**

Osborne Park 226 Main St, Osborne Park WA 6017

33 RIPLEY WAY DUNCRAIG WA 6023

#### **Account Details**

A 6-420

| NUMARG PTY LTD  | ATFT        |
|-----------------|-------------|
| MARGARETS SUPER | FUND        |
| BSB number      | 086-420     |
| Account number  | 79-026-9409 |

#### **Transaction Details**

Date Particulars 30 Dec 2017 Brought forward Debits

Credits

Balance 47.53 Cr

#### Summary of Government Charges

|   | From 1 July<br>to date | Last year<br>to 30 June |
|---|------------------------|-------------------------|
| Government  |                        |                         |
| Withholding tax   | \$0.00                 | \$0.00                  |
| Bank Account Debit (BAD) tax  | \$0.00                 | \$0.00                  |
| Bank Accounts Debits (BAD) Tax o<br>abolished for all states & territories<br>on this statement applies to debite | effective 1/7/2005. A  | ny amount shown         |

on this statement applies to debits processed on or before 30/06/2005. For further information on any applicable rebates, fees or government charges, please refer to the NAB's "A Guide to Fees & Charges" booklet. Please retain this statement for taxation purposes

#### **Explanatory Notes**

Please check all entries and report any apparent error or possible unauthorised transaction immediately. We may subsequently adjust debits and credits, which may result

in a change to your account balance to accurately reflect the obligations between us.

For information on resolving problems or disputes, contact us on 1800 152 015, or ask at any NAB branch.



**NAB Business Everyday Account** For further information call 13 22 65 for Personal Accounts or 13 10 12 for Business Accounts.

#### Account Balance Summary

| Opening balance        | \$47.53 | Cr |
|------------------------|---------|----|
| Total credits          | \$0.00  |    |
| Total debits           | \$0.00  |    |
| <b>Closing balance</b> | \$47.53 | Cr |

Credits

Statement starts 30 March 2018 Statement ends 29 June 2018

#### **Outlet Details**

Osborne Park 226 Main St, Osborne Park WA 6017

33 RIPLEY WAY DUNCRAIG WA 6023

#### Account Details

A 6-420

| NUMARG PTY LTD  | ATFT        |
|-----------------|-------------|
| MARGARETS SUPER | FUND        |
| BSB number      | 086-420     |
| Account number  | 79-026-9409 |

#### **Transaction Details**

Date Particulars 30 Mar 2018 Brought forward Debits

Balance 47.53 Cr

#### Summary of Government Charges

|  | From 1 July<br>to date | Last year<br>to 30 June |
|--|------------------------|-------------------------|
| Government   |                        |                         |
| Withholding tax  | \$0.00                 | \$0.00                  |
| Bank Account Debit (BAD) tax   | \$0.00                 | \$0.00                  |
| Bank Accounts Debits (BAD) Tax o<br>abolished for all states & territories |                        |                         |

abolished for all states & territories effective 1/7/2005. Any amount shown on this statement applies to debits processed on or before 30/06/2005. For further information on any applicable rebates, fees or government charges, please refer to the NAB's "A Guide to Fees & Charges" booklet. Please retain this statement for taxation purposes

#### **Explanatory Notes**

Please check all entries and report any apparent error or possible unauthorised transaction immediately. We may subsequently adjust debits and credits, which may result

in a change to your account balance to accurately reflect the obligations between us.

For information on resolving problems or disputes, contact us on 1800 152 015, or ask at any NAB branch.



**NAB Business Everyday Account** For further information call 13 22 65 for Personal Accounts or 13 10 12 for Business Accounts.

#### **Account Balance Summary**

| Opening balance | \$47.53 | Cr |
|-----------------|---------|----|
| Total credits   | \$0.00  |    |
| Total debits    | \$0.00  |    |
| Closing balance | \$47.53 | Cr |

Credits

Statement starts 30 June 2018 Statement ends 28 September 2018

#### **Outlet Details**

Osborne Park 226 Main St, Osborne Park WA 6017

33 RIPLEY WAY DUNCRAIG WA 6023

#### Account Details

A 6-420

| NUMARG PTY LTD  | ATFT        |
|-----------------|-------------|
| MARGARETS SUPER | FUND        |
| BSB number      | 086-420     |
| Account number  | 79-026-9409 |

#### **Transaction Details**

Date Particulars 30 Jun 2018 Brought forward Debits

Balance 47.53 Cr

#### Summary of Government Charges

|                                  | From 1 July<br>to date | Last year<br>to 30 June |
|----------------------------------|------------------------|-------------------------|
| Government                       |                        |                         |
| Withholding tax                  | \$0.00                 | \$0.00                  |
| Bank Account Debit (BAD) tax     | \$0.00                 | \$0.00                  |
| Bank Accounts Debits (BAD) Tax o |                        |                         |

abolished for all states & territories effective 1/7/2005. Any amount shown on this statement applies to debits processed on or before 30/06/2005. For further information on any applicable rebates, fees or government charges, please refer to the NAB's "A Guide to Fees & Charges" booklet. Please retain this statement for taxation purposes

#### **Explanatory Notes**

Please check all entries and report any apparent error or possible unauthorised transaction immediately. We may subsequently adjust debits and credits, which may result

in a change to your account balance to accurately reflect the obligations between us.

For information on resolving problems or disputes, contact us on 1800 152 015, or ask at any NAB branch.

## Statement

MARGARETS SUPER FUND 33 RIPLEY WAY DUNCRAIG WA 6023 Statement period: 01/07/2017 to 31/12/2017 Statement number: 2

VIC 3001

## We're committed to protecting your online security

#### ePayments code

The ePayments code outlines where you could be liable for unauthorised electronic transactions involving your login password or PINs. Please visit asic.gov.au and search for ePayments for more information.

#### Look after your password

It's important to keep your password secret at all times. A secure password is hard to guess and needs to be between 6 and 8 characters long, and consist of both letters and numbers. Your password should not contain your birth date or a recognisable part of your name.

e rightrade sievele is provided by Wealthende Securities Limited ABN 83.080 718 249, AF9, No. 230704. A113409-1214

### Your accounts

Your nabtrade cash products summary

Margarets Super Fund 083-052 303032260 (as at 31/12/2017)

Margarets Super Fund NT1912732-005 (as at 31/12/2017)

#### Margarets Super Fund

#### 083-052 303032260

\$10,732.83 CR

\$118,929.48 CR

| Biller Code : 102426                        | Telephone & Internet Banking — BPAY®               | BSB                            | 083-052    |
|---|--|--------------------------------|------------|
| Biller Code : 102426<br>Ref : 3052303032260 | transparties associate More informations, debit of | Account number                 | 303032260  |
|   |  | Interest rate as at 31/12/2017 | 0.10% P.A. |
| Account balance summary                     |  |                                |            |

AFSL No. 23 0704

| Opening balance | \$401.47 CR    |
|-----------------|----------------|
| Total credits   | \$81,726.50    |
| Total debits    | \$71,395.14    |
| Closing balance | \$10,732.83 CR |

| Transaction of | ransaction details      |          |          |             |
|----------------|-------------------------|----------|----------|-------------|
| Date           | Details                 | Debits   | Credits  | Balance     |
| 01/07/2017     | Balance brought forward |          |          | \$401.47 CR |
| 03/07/2017     | Closure NT1295623       |          | \$130.24 | \$531.71 CR |
| 03/07/2017     | Closure NT1295623       |          | \$0.14   | \$531.85 CR |
| 03/07/2017     | Closure NT1295623       | \$130.24 |          | \$401.61 CR |







## Margarets Super Fund (continued)

| Transaction of | details (continued)   |             |             |                |
|----------------|---|-------------|-------------|----------------|
| Date           | Details   | Debits      | Credits     | Balance        |
| 20/09/2017     | FUNDS TRANSFER 4visa marg   |             | \$6,000.00  | \$6,401.61 CR  |
| 20/09/2017     | nabtrade: 3707946 FUNDS TRANSFER 086420, 615493091 4visa<br>marg  | \$6,400.00  |             | \$1.61 CR      |
| 12/10/2017     | SELL SCI.ASX 125000 AUD .046 31470270 NT1912732-002               |             | \$5,730.05  | \$5,731.66 CR  |
| 12/10/2017     | SELL GOR.ASX 65000 AUD .73 31463788 NT1912732-002                 |             | \$47,397.80 | \$53,129.46 CR |
| 16/10/2017     | nabtrade: 3837112 FUNDS TRANSFER 086420, 615493091 4mcard<br>marg | \$3,000.00  |             | \$50,129.46 CR |
| 17/10/2017     | FUNDS TRANSFER 4interest marg                                     | \$50,000.00 |             | \$129.46 CR    |
| 18/10/2017     | SELL AMI.ASX 43633 AUD .28 31646970 NT1912732-002                 |             | \$12,197.29 | \$12,326.75 CR |
| 19/10/2017     | SELL AMI.ASX 7120 AUD .28 31695489 NT1912732-002                  |             | \$1,993.60  | \$14,320.35 CR |
| 31/10/2017     | INTEREST  |             | \$1.25      | \$14,321.60 CR |
| 09/11/2017     | BUY BWX.ASX 1000 AUD 6.91 32337454 NT1912732-002                  | \$6,929.95  |             | \$7,391.65 CR  |
| 10/11/2017     | BUY FMG.ASX 1000 AUD 4.92 32363665 NT1912732-002                  | \$4,934.95  |             | \$2,456.70 CR  |
| 30/11/2017     | INTEREST  |             | \$0.58      | \$2,457.28 CR  |
| 13/12/2017     | FUNDS TRANSFER DIVIDEND - NAB FINAL DIV DV182/00715359            |             | \$990.00    | \$3,447.28 CR  |
| 29/12/2017     | INTEREST  |             | \$0.29      | \$3,447.57 CR  |
| 29/12/2017     | SELL AMI.ASX 26032 AUD .28 33827767 NT1912732-002                 |             | \$7,285.26  | \$10,732.83 CR |
| 31/12/2017     | Closing Balance   |             |             | \$10,732.83 CR |

MARGARETS SUPER FUND 33 RIPLEY WAY DUNCRAIG WA 6023 Statement period: 01/01/2018 to 30/06/2018 Statement number: 3

We're donating all our brokerage earned on

VIC 3001

2 August 2018

**TRADING DAY** 

Important Information

On 2 August 2018 nabtrade will donate all brokerage including GST to the Alannah & Madeline Foundation, this includes brokerage for trades which are executed between Australian market open and close times. This includes any international orders which execute between this period. Orders which are placed during such time that fail to execute will not incur toxierage, and therefore no brokerage donation will be made.

Your accounts

Account details

Your nabtrade cash products summary

**NABTRADE CHARITY** 

Margarets Super Fund 083-052 303032260 (as at 30/06/2018)

Margarets Super Fund NT1912732-005 (as at 30/06/2018)

#### Margarets Super Fund

Account balance summary

#### 083-052 303032260

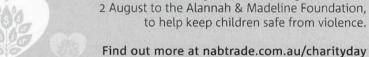
\$6,130.80 CR

\$85,897.71 CR

| Biller Code : 102426<br>Ref : 3052303032260 | Telephone & Internet Banking — BPAY®   | BSB                            | 083-052    |
|---|--|--------------------------------|------------|
| PAY Ref : 3052303032260                     | Contact your bank or financial institution to make<br>this payment from your cheque, savings, debit or | Account number                 | 303032260  |
|   | transaction account. More info: www.bpay.com.au  | Interest rate as at 30/06/2018 | 0.10% P.A. |

| \$10,732.83 CR |
|----------------|
| \$10,732.83 CK |
| \$185,817.17   |
| \$190,419.20   |
| \$6,130.80 CR  |
|                |

| etails  |   |  |   |
|---|---|--|---|
| Details   | Debits  | Credits  | Balance   |
| Balance brought forward                           |   |  | \$10,732.83 CR  |
| SELL AMI.ASX 5350 AUD .28 33894737 NT1912732-002  |   | \$1,496.35   | \$12,229.18 CR  |
| BUY HMX.ASX 50000 AUD .05 33922575 NT1912732-002  | \$2,514.95  |  | \$9,714.23 CR   |
| SELL AMI.ASX 23295 AUD .28 33914972 NT1912732-002 |   | \$6,515.43   | \$16,229.66 CR  |
|   | Details           Balance brought forward           SELL AMI.ASX 5350 AUD .28 33894737 NT1912732-002           BUY HMX.ASX 50000 AUD .05 33922575 NT1912732-002 | Details         Debits           Balance brought forward | Details         Debits         Credits           Balance brought forward         \$1,496.35         \$1,496.35           BUY HMX.ASX 50000 AUD .05 33922575 NT1912732-002         \$2,514.95         \$2,514.95 |



Alannah & Madeline



## Margarets Super Fund (continued)

| Date       | Details   | Debits           | Credits       | Balance        |
|------------|---|------------------|---------------|----------------|
| 04/01/2018 | SELL AMI.ASX 55669 AUD .29 33919634 NT1912732-002                         |                  | \$16,124.06   | \$32,353.72 CR |
| 11/01/2018 | BUY NST.ASX 1500 AUD 5.99 34159617 NT1912732-002                          | \$9,004.95       |               | \$23,348.77 CR |
| 16/01/2018 | BUY RDM.ASX 34201 AUD .15 34307121 NT1912732-002                          | \$5,150.10       |               | \$18,198.67 CR |
| 25/01/2018 | nabtrade: 4205102 FUNDS TRANSFER 086420, 615493091                        | \$500.00         |               | \$17,698.67 CR |
|            | ASIC levy \$48 MV   | VA fee \$297 & F | Pension \$155 |                |
| 30/01/2018 | BUY WPG.ASX 89750 AUD .019 34720328 NT1912732-002                         | \$1,720.20       |               | \$15,978.47 CR |
| 30/01/2018 | BUY MNY.ASX 999 AUD 1.675 34727564 NT1912732-002                          | \$1,688.28       |               | \$14,290.19 CR |
| 31/01/2018 | INTEREST  |                  | \$1.85        | \$14,292.04 CR |
| 06/02/2018 | SELL AMI.ASX 54000 AUD .34 34926909 NT1912732-002                         |                  | \$18,340.05   | \$32,632.09 CR |
| 07/02/2018 | BUY WES.ASX 700 AUD 42.4 34956252 NT1912732-002                           | \$29,712.65      |               | \$2,919.44 CR  |
| 12/02/2018 | BUY WPG.ASX 102667 AUD .028 35176652 NT1912732-002                        | \$2,889.63       |               | \$29.81 CR     |
| 14/02/2018 | FUNDS TRANSFER drawings marg  |                  | \$2,500.00    | \$2,529.81 CR  |
| 14/02/2018 | nabtrade: 4274777 FUNDS TRANSFER 086420, 615493091<br>drawings marg       | \$2,500.00       |               | \$29.81 CR     |
| 28/02/2018 | INTEREST  |                  | \$0.38        | \$30.19 CR     |
| 08/03/2018 | SELL BWX.ASX 1000 AUD 5.13 35942216 NT1912732-002                         |                  | \$5,110.05    | \$5,140.24 CR  |
| 13/03/2018 | SELL SCI.ASX 75000 AUD .046 36065466 NT1912732-002                        |                  | \$3,435.05    | \$8,575.29 CR  |
| 15/03/2018 | nabtrade: 4381659 FUNDS TRANSFER 086420, 615493091 4visa<br>marg          | \$2,885.25       |               | \$5,690.04 CR  |
| 21/03/2018 | FUNDS TRANSFER Nst Marg   |                  | \$6,000.00    | \$11,690.04 CR |
| 23/03/2018 | FUNDS TRANSFER - NST PAYMENT 001215302217                                 |                  | \$210.00      | \$11,900.04 CR |
| 23/03/2018 | FUNDS TRANSFER - SRX PAYMENT 001215302739                                 |                  | \$80.00       | \$11,980.04 CR |
| 27/03/2018 | BUY LYC.ASX 2000 AUD 2.49 36411087 NT1912732-002                          | \$4,994.95       |               | \$6,985.09 CR  |
| 27/03/2018 | nabtrade: 4432886 FUNDS TRANSFER 086420, 615493091<br>accountantfees marg | \$2,475.00       |               | \$4,510.09 CR  |
| 28/03/2018 | FUNDS TRANSFER wealthsafeacct marg  |                  | \$2,475.00    | \$6,985.09 CR  |
| 29/03/2018 | INTEREST  |                  | \$0.42        | \$6,985.51 CR  |
| 29/03/2018 | BUY FMG.ASX 1500 AUD 4.5 36519723 NT1912732-002                           | \$6,769.95       |               | \$215.56 CR    |
| 05/04/2018 | FUNDS TRANSFER DIVIDEND - WES REPLACEMENT<br>INT18/99999545               |                  | \$721.00      | \$936.56 CR    |
| 11/04/2018 | SELL AMI.ASX 11593 AUD .44 36848035 NT1912732-002                         |                  | \$5,080.97    | \$6,017.53 CR  |
| 13/04/2018 | FUNDS TRANSFER DIVIDEND - NST ITM DIV 001215553507                        |                  | \$225.00      | \$6,242.53 CR  |
| 30/04/2018 | INTEREST  |                  | \$0.34        | \$6,242.87 CR  |
| 08/05/2018 | SELL AMI.ASX 100000 AUD .445 37543555 NT1912732-002                       |                  | \$44,451.05   | \$50,693.92 CR |
| 08/05/2018 | SELL AMI.ASX 38407 AUD .44 37538230 NT1912732-002                         |                  | \$16,894.83   | \$67,588.75 CR |
| 10/05/2018 | BUY BWX.ASX 1500 AUD 5.07 37632087 NT1912732-002                          | \$7,624.95       |               | \$59,963.80 CR |
| 15/05/2018 | BUY PEX.ASX 10000 AUD .6 37774296 NT1912732-002                           | \$6,019.95       |               | \$53,943.85 CR |
| 15/05/2018 | BUY BLT.ASX 20000 AUD .17 37783408 NT1912732-002                          | \$3,414.95       |               | \$50,528.90 CR |
| 15/05/2018 | SELL HMX.ASX 100000 AUD .032 37773348 NT1912732-002                       |                  | \$3,185.05    | \$53,713.95 CR |
| 15/05/2018 | nabtrade: 4646931 FUNDS TRANSFER 086420, 615493091<br>drawings marg       | \$3,250.00       |               | \$50,463.95 CR |
| 16/05/2018 | SELL SCI.ASX 25836 AUD .039 37831676 NT1912732-002                        |                  | \$992.65      | \$51,456.60 CR |
| 17/05/2018 | BUY SEA.ASX 75000 AUD .073 37847271 NT1912732-002                         | \$5,494.95       |               | \$45,961.65 CR |



## Margarets Super Fund (continued)

| Transaction of | details (continued)   | 1.1.1.2. 2.1.10 | ATTA CARACT |                |
|----------------|---|-----------------|-------------|----------------|
| Date           | Details   | Debits          | Credits     | Balance        |
| 18/05/2018     | SELL SCI.ASX 9036 AUD .041 37929192 NT1912732-002               |                 | \$355.53    | \$46,317.18 CR |
| 21/05/2018     | SELL SCI.ASX 38964 AUD .041 37938116 NT1912732-002              |                 | \$1,597.52  | \$47,914.70 CR |
| 21/05/2018     | FUNDS TRANSFER DIVIDEND - MNY ITM DIV 001215839729              |                 | \$45.00     | \$47,959.70 CR |
| 22/05/2018     | BUY RAP.ASX 20000 AUD .14 38008306 NT1912732-002                | \$2,814.95      |             | \$45,144.75 CR |
| 30/05/2018     | BUY SCI.ASX 150000 AUD .04 38232430 NT1912732-002               | \$6,019.95      |             | \$39,124.80 CR |
| 30/05/2018     | BUY ARL.ASX 10000 AUD 1.07 38230412 NT1912732-002               | \$10,719.95     |             | \$28,404.85 CR |
| 30/05/2018     | BUY RDM.ASX 38500 AUD .125 38216396 NT1912732-002               | \$4,827.45      |             | \$23,577.40 CR |
| 31/05/2018     | INTEREST  |                 | \$3.33      | \$23,580.73 CR |
| 31/05/2018     | BUY SCI.ASX 50000 AUD .04 38247876 NT1912732-002                | \$2,000.00      |             | \$21,580.73 CR |
| 06/06/2018     | BUY CAT.ASX 10000 AUD 1.31 38391484 NT1912732-002               | \$13,119.95     |             | \$8,460.78 CR  |
| 06/06/2018     | BUY LVH.ASX 10000 AUD .675 38392764 NT1912732-002               | \$6,769.95      |             | \$1,690.83 CR  |
| 06/06/2018     | FUNDS TRANSFER Sol shares Marg                                  |                 | \$18,000.00 | \$19,690.83 CR |
| 08/06/2018     | BUY SOL.ASX 1000 AUD 19.51 38470466 NT1912732-002               | \$19,529.95     | 22          | \$160.88 CR    |
| 14/06/2018     | SELL SRX.ASX 500 AUD 29.62 38584705 NT1912732-002               |                 | \$14,790.05 | \$14,950.93 CR |
| 14/06/2018     | SELL BWX.ASX 1500 AUD 5.94 38609644 NT1912732-002               |                 | \$8,890.05  | \$23,840.98 CR |
| 18/06/2018     | nabtrade: 4757624 FUNDS TRANSFER 086420, 615493091 visa<br>marg | \$4,500.00      |             | \$19,340.98 CR |
| 20/06/2018     | BUY GOR.ASX 5300 AUD .75 38773640 NT1912732-002                 | \$3,989.95      |             | \$15,351.03 CR |
| 20/06/2018     | SELL ARL.ASX 5000 AUD .885 38773203 NT1912732-002               |                 | \$4,410.05  | \$19,761.08 CR |
| 20/06/2018     | BUY RDM.ASX 27043 AUD .13 38746686 NT1912732-002                | \$3,530.54      |             | \$16,230.54 CR |
| 21/06/2018     | BUY RMS.ASX 7500 AUD .585 38795073 NT1912732-002                | \$4,402.45      |             | \$11,828.09 CR |
| 25/06/2018     | BUY AMI.ASX 10000 AUD .565 38870920 NT1912732-002               | \$5,669.95      |             | \$6,158.14 CR  |
| 25/06/2018     | BUY AMI.ASX 6900 AUD .565 38870924 NT1912732-002                | \$3,913.45      |             | \$2,244.69 CR  |
| 27/06/2018     | SELL BLT.ASX 30000 AUD .13 38993617 NT1912732-002               |                 | \$3,885.05  | \$6,129.74 CR  |
| 29/06/2018     | INTEREST  |                 | \$1.06      | \$6,130.80 CR  |
| 30/06/2018     | Closing Balance   |                 |             | \$6,130.80 CR  |

| The following information is provided to assist in preparing your 2017/18 tax return | The second second |
|--|-------------------|
| Account Number   | 083-052-303032260 |
| Credit interest paid 2017/18 financial year  | \$9.50            |
| Withholding Tax  | \$0.00            |

#### Margarets Super Fund

| Account number                 | NT1912732-005 |
|--------------------------------|---------------|
| Interest rate as at 30/06/2018 | 2.15% P.A.    |

#### NT1912732-005

| Margarets Super Fund           | NT1912732-005 |
|--------------------------------|---------------|
| Account details                |               |
| Account number                 | NT1912732-005 |
| Interest rate as at 31/12/2017 | 2.15% P.A.    |

| Account balance summary |                 |
|-------------------------|-----------------|
| Opening balance         | \$78,010.36 CR  |
| Total credits           | \$51,122.12     |
| Total debits            | \$10,203.00     |
| Closing balance         | \$118,929.48 CR |

| Transaction | details                    |            |          | The second second |
|-------------|----------------------------|------------|----------|-------------------|
| Date        | Details                    | Debits     | Credits  | Balance           |
| 01/07/2017  | Balance brought forward    |            |          | \$78,010.36 CR    |
| 03/07/2017  | Closure NT1295623          |            | \$130.24 | \$78,140.60 CR    |
| 31/07/2017  | INTEREST                   |            | \$133.40 | \$78,274.00 CR    |
| 31/07/2017  | RESIDENT WITHHOLDING TAX   | \$62.00    |          | \$78,212.00 CR    |
| 11/08/2017  | FUNDS TRANSFER 4mcard marg | \$2,740.00 |          | \$75,472.00 CR    |
| 31/08/2017  | INTEREST                   |            | \$148.91 | \$75,620.91 CR    |
| 31/08/2017  | RESIDENT WITHHOLDING TAX   | \$69.00    |          | \$75,551.91 CR    |
| 20/09/2017  | FUNDS TRANSFER 4visa marg  | \$6,000.00 |          | \$69,551.91 CR    |
|             |                            |            |          |                   |



## Margarets Super Fund (continued)

| Transaction details (continued) |                               |          |             |                 |  |  |
|---------------------------------|-------------------------------|----------|-------------|-----------------|--|--|
| Date                            | Details                       | Debits   | Credits     | Balance         |  |  |
| 29/09/2017                      | INTEREST                      |          | \$125.90    | \$69,677.81 CR  |  |  |
| 29/09/2017                      | RESIDENT WITHHOLDING TAX      | \$59.00  |             | \$69,618.81 CR  |  |  |
| 02/10/2017                      | FUNDS TRANSFER 4maacclub marg | \$500.00 |             | \$69,118.81 CR  |  |  |
| 09/10/2017                      | FUNDS TRANSFER kristie marg   | \$500.00 |             | \$68,618.81 CR  |  |  |
| 17/10/2017                      | FUNDS TRANSFER 4interest marg |          | \$50,000.00 | \$118,618.81 CR |  |  |
| 31/10/2017                      | INTEREST                      |          | \$170.97    | \$118,789.78 CR |  |  |
| 31/10/2017                      | RESIDENT WITHHOLDING TAX      | \$80.00  |             | \$118,709.78 CR |  |  |
| 30/11/2017                      | INTEREST                      |          | \$209.70    | \$118,919.48 CR |  |  |
| 30/11/2017                      | RESIDENT WITHHOLDING TAX      | \$98.00  |             | \$118,821.48 CR |  |  |
| 29/12/2017                      | INTEREST                      |          | \$203.00    | \$119,024.48 CR |  |  |
| 29/12/2017                      | RESIDENT WITHHOLDING TAX      | \$95.00  |             | \$118,929.48 CR |  |  |
| 31/12/2017                      | Closing Balance               |          |             | \$118,929.48 CR |  |  |
| 51/12/2017                      | closing balance               |          |             | \$110,525.40    |  |  |

Please check all entries and report apparent errors or possible unauthorised transactions immediately. NAB may subsequently adjust debits or credits, which may result in a change to your account balance to accurately reflect the obligations between us. For information on resolving problems or disputes call 13 13 80. Please retain this statement for tax purposes.



### Margarets Super Fund (continued)

| Account balance summary |                 |
|-------------------------|-----------------|
| Opening balance         | \$118,929.48 CR |
| Total credits           | \$1,167.23      |
| Total debits            | \$34,199.00     |
| Closing balance         | \$85,897.71 CR  |

| Date       | Details                        | Debits      | Credits  | Balance         |
|------------|--------------------------------|-------------|----------|-----------------|
| 01/01/2018 | Balance brought forward        |             |          | \$118,929.48 CR |
| 31/01/2018 | INTEREST                       |             | \$231.33 | \$119,160.81 CR |
| 31/01/2018 | RESIDENT WITHHOLDING TAX       | \$108.00    |          | \$119,052.81 CR |
| 14/02/2018 | FUNDS TRANSFER drawings marg   | \$2,500.00  |          | \$116,552.81 CR |
| 28/02/2018 | INTEREST                       |             | \$194.32 | \$116,747.13 CR |
| 28/02/2018 | RESIDENT WITHHOLDING TAX       | \$91.00     |          | \$116,656.13 CR |
| 21/03/2018 | FUNDS TRANSFER Nst Marg        | \$6,000.00  |          | \$110,656.13 CR |
| 29/03/2018 | INTEREST                       |             | \$196.43 | \$110,852.56 CR |
| 17/04/2018 | FUNDS TRANSFER 7500.00 marg    | \$7,500.00  |          | \$103,352.56 CR |
| 30/04/2018 | INTEREST                       |             | \$191.06 | \$103,543.62 CR |
| 31/05/2018 | INTEREST                       |             | \$201.28 | \$103,744.90 CR |
| 06/06/2018 | FUNDS TRANSFER Sol shares Marg | \$18,000.00 |          | \$85,744.90 CR  |
| 29/06/2018 | INTEREST                       |             | \$152.81 | \$85,897.71 CR  |
| 30/06/2018 | Closing Balance                |             |          | \$85,897.71 CR  |

| Parallel and a state of the second |                                       |   |                       |
|---|---------------------------------------|---|-----------------------|
| The following information   |                                       | and the levels a visit of 1101                  | 1 3017/10 tax vatura  |
| III Batt Brailfolt, talate Bilabial darpe bata  | A THE AT A DAY A FRICE IS TO THE LOCK | 4.1.4 (0) 1 6 30 93 6 21 8723 81 81 6 30.72 917 |                       |
| The rollowing internetion   | T IS previded to ass                  | not int preper mig you                          | an Eost / Eost recont |

| Account Number                              | NT1912732-005 |
|---|---------------|
| Credit interest paid 2017/18 financial year | \$2,159.11    |
| Withholding Tax                             | \$662.00      |

### Total TFN: \$662 + \$70 (TFN SRX - S34) = \$732

Please check all entries and report apparent errors or possible unauthorised transactions immediately. NAB may subsequently adjust debits or credits, which may result in a change to your account balance to accurately reflect the obligations between us. For information on resolving problems or disputes call 13 13 80. Please retain this statement for tax purposes.

\$1,497.11

# nabtrade

GPO Box 4545 Telephone 13 13 & Melbourne nabtrade.com.au VIC 3001

# Portfolio holdings report

# Holding date: 30/06/2018

# Margarets Super Fund

| rading Account - cash funded NT1912732-002             | 18.1    |           |              |              |            |              |                          |                       |
|--|---------|-----------|--------------|--------------|------------|--------------|--------------------------|-----------------------|
| Description  | Code    | Quantity  | Portfolio(%) | Market Price | Avg. Price | Market Value | Today's Gain/Loss (\$/%) | Gain/Loss (\$/9       |
| ARDEA RESOURCES LIMITED ORDINARY FULLY PAID            | ARL.ASX | 5000.0    | 0.72%        | \$0.78       | \$1.0719   | \$3,900.00   | \$0.00 (0.00%)           | -\$1,450.00 (-27.05%  |
| AURELIA METALS LIMITED ORDINARY FULLY PAID             | AMI.ASX | 316900.0  | 33.27%       | \$0.57       | \$0.2006   | \$180,633.00 | \$0.00 (0.00%)           | \$117,253.00 (184.41% |
| CATAPULT GROUP INTERNATIONAL LTD ORDINARY FULLY        | CAT.ASX | 10000.0   | 2.26%        | \$1.225      | \$1.3119   | \$12,250.00  | \$0.00 (0.00%)           | -\$900.00 (-6.86%     |
| CONDOR BLANCO MINES LIMITED ORDINARY FULLY PAID        | CDB.ASX | 5000.0    | 0.01%        | \$0.009      | \$0.009    | \$45.00      | \$0.00 (0.00%)           | \$0.00 (0.00%         |
| ORTESCUE METALS GROUP LTD ORDINARY FULLY PAID          | FMG.ASX | 2500.0    | 2.02%        | \$4.39       | \$4.6819   | \$10,975.00  | \$0.00 (0.00%)           | -\$725.00 (-6.19%     |
| JOLD ROAD RESOURCES LIMITED ORDINARY FULLY PAID        | GOR.ASX | 55300.0   | 7.54%        | \$0.74       | \$0.705    | \$40,922.00  | \$0.00 (0.00%)           | \$2,212.00 (5.67%     |
| HAMMER METALS LIMITED ORDINARY FULLY PAID              | HMX.ASX | 50000.0   | 0.23%        | \$0.025      | \$0.0502   | \$1,250.00   | \$0.00 (0.00%)           | -\$1,500.00 (-59.64%  |
| AIRIKI ENERGY LIMITED ORDINARY FULLY PAID              | KIK.ASX | 130000.0  | 0.19%        | \$0.008      | \$0.008    | \$1,040.00   | \$0.00 (0.00%)           | \$0.00 (0.00%         |
| IVEHIRE LIMITED ORDINARY FULLY PAID                    | LVH.ASX | 10000.0   | 1.08%        | \$0.585      | \$0.6769   | \$5,850.00   | \$0.00 (0.00%)           | -\$900.00 (-13.29%    |
| YNAS CORPORATION LIMITED ORDINARY FULLY PAID           | LYC.ASX | 2000.0    | 0.86%        | \$2.34       | \$2.4974   | \$4,680.00   | \$0.00 (0.00%)           | -\$300.00 (-6.01%     |
| VILLENNIUM MINERALS LIMITED ORDINARY FULLY PAID        | MOY.ASX | 113734.0  | 3.98%        | \$0.19       | \$0.19     | \$21,609.46  | \$0.00 (0.00%)           | \$0.00 (0.00%         |
| VINOTAUR EXPLORATION LTD ORDINARY FULLY PAID           | MEP.ASX | 200000.0  | 2.32%        | \$0.063      | \$0.079    | \$12,600.00  | \$0.00 (0.00%)           | -\$2,000.00 (-12.66%  |
| MONEY3 CORPORATION LIMITED ORDINARY FULLY PAID         | MNY.ASX | 1000.0    | 0.36%        | \$1.95       | \$1.6895   | \$1,950.00   | \$0.00 (0.00%)           | \$270.00 (15.98%      |
| VATIONAL AUSTRALIA BANK LIMITED ORDINARY FULLY<br>PAID | NAB.ASX | 1000.0    | 5.05%        | \$27.41      | \$29.27    | \$27,410.00  | \$0.00 (0.00%)           | -\$1,860.00 (-6.35%   |
| NORTHERN STAR RESOURCES LTD ORDINARY FULLY PAID        | NST.ASX | 5000.0    | 6.69%        | \$7.26       | \$5.1049   | \$36,300.00  | \$0.00 (0.00%)           | \$10,800.00 (42.31%   |
| PANCONTINENTAL OIL & GAS NL ORDINARY FULLY PAID        | PCL.ASX | 1010000.0 | 0.74%        | \$0.004      | \$0.002    | \$4,040.00   | \$0.00 (0.00%)           | \$0.00 (0.00%         |
| PEL MINING LIMITED ORDINARY FULLY PAID                 | PEX.ASX | 10000.0   | 0.87%        | \$0.475      | \$0.6019   | \$4,750.00   | \$0.00 (0.00%)           | -\$1,300.00 (-21.59%  |
| AMELIUS RESOURCES LIMITED ORDINARY FULLY PAID          | RMS.ASX | 132500.0  | 14.15%       | \$0.58       | \$0.4671   | \$76,850.00  | \$0.00 (0.00%)           | \$15,900.00 (25.69%   |
| ED METAL LIMITED ORDINARY FULLY PAID                   | RDM.ASX | 155543.0  | 3.87%        | \$0.135      | \$0.1352   | \$20,998.30  | \$0.00 (0.00%)           | \$0.00 (0.00%         |

ne nabtrade service (nabtrade) is provided by WealthHub Securities Limited ABN 83 089 718 249, AFSL No. 230704 (WealthHub Securities). WealthHub Securities is a Market Participant under the ASIC Market Integrity Rules and a wholly owned subsidiary of National Jstralia Bank Limited ABN 12 004 044 937, AFSL No. 230686 (NAB). NAB doesn't guarantee its subsidiaries obligations or performance, or the products or services its subsidiaries offer. © National Australia Bank Limited



# Portfolio holdings report Continued

| Trading Account - cash funded NT1912732-002 (continued | I)      | and the  |              |              |            |              |                          |                      |
|--|---------|----------|--------------|--------------|------------|--------------|--------------------------|----------------------|
| Description  | Code    | Quantity | Portfolio(%) | Market Price | Avg. Price | Market Value | Today's Gain/Loss (\$/%) | Gain/Loss (\$/9      |
| ESAPP HEALTH LIMITED ORDINARY FULLY PAID               | RAP.ASX | 20000.0  | 0.50%        | \$0.135      | \$0.1407   | \$2,700.00   | \$0.00 (0.00%)           | -\$200.00 (-7.10%    |
| SILVER CITY MINERALS LIMITED ORDINARY FULLY PAID       | SCI.ASX | 201164.0 | 1.30%        | \$0.035      | \$0.0399   | \$7,040.74   | \$0.00 (0.00%)           | \$0.00 (0.00%        |
| SUNDANCE ENERGY AUSTRALIA LIMITED ORDINARY FULLY       | SEA.ASX | 75000.0  | 1.05%        | \$0.076      | \$0.0732   | \$5,700.00   | \$0.00 (0.00%)           | \$0.00 (0.00%        |
| NASHINGTON H SOUL PATTINSON & COMPANY LIMITED          | SOL.ASX | 1000.0   | 3.81%        | \$20.69      | \$19.5299  | \$20,690.00  | \$0.00 (0.00%)           | \$1,170.00 (5.99%    |
| NESFARMERS LIMITED ORDINARY FULLY PAID                 | WES.ASX | 700.0    | 6.36%        | \$49.36      | \$42.4466  | \$34,552.00  | \$0.00 (0.00%)           | \$4,844.00 (16.30%   |
| NPG RESOURCES LTD ORDINARY FULLY PAID                  | WPG.ASX | 302667.0 | 0.78%        | \$0.014      | \$0.0298   | \$4,237.33   | \$0.00 (0.00%)           | -\$3,026.67 (-33.56% |
|  |         |          |              |              | Totals     | \$542,972.83 | \$0.00 (0.00%)           | \$138,287.33 (33.93% |

1e nabtrade service (nabtrade) is provided by WealthHub Securities Limited ABN 83 089 718 249, AFSL No. 230704 (WealthHub Securities). WealthHub Securities is a Market Participant under the ASIC Market Integrity Rules and a wholly owned subsidiary of National Jstralia Bank Limited ABN 12 004 044 937, AFSL No. 230686 (NAB). NAB doesn't guarantee its subsidiaries obligations or performance, or the products or services its subsidiaries offer. © National Australia Bank Limited

Page 1 Sf22

HIN: 0077726101

Download

Account no: NT1912732-002

#### Margarets Super Fund

#### Trading Account - cash fu...

| Account Snapshot       |              | Funds available for trading |              | Upcoming Settlen | nents    |             |
|------------------------|--------------|-----------------------------|--------------|------------------|----------|-------------|
| Account Value          | \$661,753.64 | Equities                    | \$117,497.58 | Date             | Buys(\$) | Sells(\$)   |
| Securities Value       | \$459,311.22 | Exchange Traded Options     | Apply        | 13/11/2018       | \$0.00   | \$42,989.95 |
| Total Cash Balance     | \$159,452.47 |                             |              |                  |          |             |
| Available Cash Balance | \$155,772.04 |                             |              |                  |          |             |

#### Holdings Accounts

Orders Confirmations

#### Confirmations

Ä

| 1/07/2017 to 30/06/2018 | remove |            |                  |         | Accessor (1997) |        | 2          | 1000  | s x x 1      |
|-------------------------|--------|------------|------------------|---------|-----------------|--------|------------|-------|--------------|
| 101/2011 10 30/00/2010  | Temove | Date       | Confirmation No. | Code    | Quantity        | Action | Avg. price | Fees  | Settl. value |
| eyword                  | Search | 25/06/2018 | 38993617         | BLT.ASX | 30000           | Sell   | \$0.1300   | 14.95 | 3885.05      |
|                         |        | 21/06/2018 | 38870924         | AMI.ASX | 6900            | Buy    | \$0.5650   | 14.95 | 3913.45      |
| Date                    |        | 21/06/2018 | 38870920         | AMLASX  | 10000           | Buy    | \$0.5650   | 19.95 | 5669.95      |
| days                    |        | 19/06/2018 | 38795073         | RMS.Asx | 7500            | Buy    | \$0.5850   | 14.95 | 4402.45      |
| 0 days                  |        | 18/06/2018 | 38773640         | GOR.ASX | 5300            | Buy    | \$0.7500   | 14.95 | 3989.95      |
| months                  |        | 18/06/2018 | 38773203         | ARL.ASX | 5000            | Sell   | \$0.8850   | 14.95 | 4410.05      |
| months                  |        | 18/06/2018 | 38746686         | RDM.ASX | 27043           | Buy    | \$0.1300   | 14.95 | 3530.54      |
|                         |        | 12/06/2018 | 38609644         | BWX.ASX | 1500            | Sell   | \$5.9400   | 19.95 | 8890.05      |
| 2 months                |        | 12/06/2018 | 38584705         | SRX.asx | 500             | Sell   | \$29.6200  | 19.95 | 14790.05     |
| TD                      |        | 6/06/2018  | 38470466         | SOL.ASX | 1000            | Buy    | \$19.5100  | 19.95 | 19529.95     |
| rom 01/07/2017          |        | 4/06/2018  | 38392764         | LVH.ASX | 10000           | Buy    | \$0.6750   | 19.95 | 6769.95      |
|                         |        | 4/06/2018  | 38391484         | CAT.ASX | 10000           | Buy    | \$1.3100   | 19.95 | 13119.95     |
| 0 30/06/2018            |        | 29/05/2018 | 38247876         | SCI.ASX | 50000           | Buy    | \$0.0400   | 0.00  | 2000.00      |
|                         | Apply  | 28/05/2018 | 38232430         | SCI.ASX | 150000          | Buy    | \$0.0400   | 19.95 | 6019.95      |
|                         |        | 28/05/2018 | 38230412         | ARL.ASX | 10000           | Buy    | \$1.0700   | 19.95 | 10719.95     |
| Action                  |        | 28/05/2018 | 38216396         | RDM.Asx | 38500           | Buy    | \$0.1250   | 14.95 | 4827.45      |
|                         |        | 18/05/2018 | 38008306         | RAP.ASX | 20000           | Buy    | \$0.1400   | 14.95 | 2814.95      |
| Settlement Value (\$    | 5)     | 17/05/2018 | 37938116         | SCI.ASX | 38964           | Sell   | \$0.0410   | 0.00  | 1597.52      |
|                         |        | 16/05/2018 | 37929192         | SCI.ASX | 9036            | Sell   | \$0.0410   | 14.95 | 355.53       |
| Code                    |        | 15/05/2018 | 37847271         | SEA.ASX | 75000           | Buy    | \$0.0730   | 19.95 | 5494.95      |
|                         |        | 14/05/2018 | 37831676         | SCI.ASX | 25836           | Sell   | \$0.0390   | 14.95 | 992.65       |
|                         |        | 11/05/2018 | 37783408         | BLT.ASX | 20000           | Buy    | \$0.1700   | 14.95 | 3414.95      |
|                         |        | 11/05/2018 | 37774296         | PEX.ASX | 10000           | Buy    | \$0.6000   | 19.95 | 6019.95      |
|                         |        | 11/05/2018 | 37773348         | HMX.Asx | 100000          | Sell   | \$0.0320   | 14.95 | 3185.05      |
|                         |        | 8/05/2018  | 37632087         | BWX.ASX | 1500            | Buy    | \$5.0700   | 19.95 | 7624.95      |
|                         |        | 4/05/2018  | 37543555         | AMI.ASX | 100000          | Sell   | \$0.4450   | 48.95 | 44451.05     |
|                         |        | 4/05/2018  | 37538230         | AMI.ASX | 38407           | Sell   | \$0.4400   | 4.25  | 16894.83     |
|                         |        | 9/04/2018  | 36848035         | AMI.ASX | 11593           | Sell   | \$0.4400   | 19.95 | 5080.97      |
|                         |        | 27/03/2018 | 36519723         | FMG.ASX | 1500            | Buy    | \$4.5000   | 19.95 | 6769.95      |
|                         |        | 23/03/2018 | 36411087         | LYC.ASX | 2000            | Buy    | \$2.4900   | 14.95 | 4994.95      |

#### Important Notice

The nabtrade service (nabtrade) is the information, trading and settlement service provided by WealthHub Securities Limited ABN 83 089 718 249 AFSL No. 230704 (WealthHub Securities), a Market Participant under the ASIC Market Integrity Rules and a wholly owned subsidiary of National Australia Bank Limited ABN 12 004 044 937 AFSL 230686 (NAB). NAB doesn't guarantee the obligations or performance of its subsidiaries or the products or services its subsidiaries offer, nabtrade doesn't provide personal advice to clients and is available to persons accessing these financial services and products while in Australia. Information has been prepared without taking into account your objectives, financial circumstances, or needs. Before acting you should consider the appropriatements of the information or general advice ralates to a financial product, you should consider the relevant Product Disclosure Statement or disclosure documents available at nabtrade.com.au. The value of investments and future returns may rise or fall and, at times, returns may be negative. Past performance is not a guarantee of future performance.

Australian market prices quoted reflect ASX prices only. All orders are executed in accordance with our **Best Execution Policy**. As a result, your order may be executed on Chi-X Australia or ASX order books at a price different from the price quoted on the Trading Site. nab.com.au | NAB Privacy Policy | Financial Services Guide | Sitemap | Contact Us

WealthHub Securities Limited. The information on this site is governed by Australian law and

Page 1 of 1

HIN: 0077726101

Download

Account no: NT1912732-002

#### Margarets Super Fund Trading

#### Trading Account - cash fu...

| Account Snapshot       |              | Funds available for trading |              | Upcoming Settlem | ents     |             |
|------------------------|--------------|-----------------------------|--------------|------------------|----------|-------------|
| Account Value          | \$661,753.64 | Equities                    | \$117,497.58 | Date             | Buys(\$) | Sells(\$)   |
| Securities Value       | \$459,311.22 | Exchange Traded Options     | Apply        | 13/11/2018       | \$0.00   | \$42,989.95 |
| Total Cash Balance     | \$159,452.47 |                             |              |                  |          |             |
| Available Cash Balance | \$155,772.04 |                             |              |                  |          |             |

Holdings Accounts Orders Confirmations

#### Confirmations

-

50 results 1 2 Show 30 per page Filter by **Clear filters** 01/07/2017 to 30/06/2018 remove Date Confirmation No. Code Quantity Action Avg. price Fees Settl. value 9/03/2018 36065466 SCI.ASX 75000 Sell \$0.0460 14.95 3435.05 Keyword Search 6/03/2018 1000 Sell \$5.1300 19.95 5110.05 35942216 BWX.ASX 2889.63 8/02/2018 35176652 WPG.ASX 102667 Buy \$0.0280 14.95 Date 5/02/2018 34956252 700 Buy \$42.4000 32.65 29712.65 WES.ASX 7 days 54000 Sell \$0.3400 18340.05 2/02/2018 34926909 AMI.ASX 19.95 30 days 25/01/2018 34727564 999 Buy \$1.6750 14.95 1688.28 MNY.ASX 3 months 1720.20 25/01/2018 34720328 WPG.ASX 89750 Buy \$0.0190 14.95 6 months 12/01/2018 34307121 \$0.1500 19.95 5150.10 RDM.ASX 34201 Buy 12 months 9/01/2018 34159617 1500 Buy \$5,9900 19.95 9004.95 NST.ASX YTD 2/01/2018 33922575 HMX.ASX 50000 Buy \$0.0500 14.95 2514.95 19.95 2/01/2018 33919634 55669 Sell \$0.2900 16124.06 01/07/2017 AMI.ASX From 2/01/2018 33914972 AMI.ASX 23295 Sell \$0.2800 7.17 6515.43 To 30/06/2018 \$0.2800 1496.35 29/12/2017 33894737 5350 Sell 1.65 AMI.ASX Apply 27/12/2017 33827767 AMI.ASX 26032 Sell \$0,2800 3.70 7285.26 8/11/2017 32363665 1000 Buy \$4.9200 14.95 4934.95 FMG.ASX 7/11/2017 32337454 BWX.ASX 1000 Buy \$6.9100 19.95 6929.95 Action 17/10/2017 31695489 7120 Sell \$0,2800 0.00 1993.60 AMI.ASX Settlement Value (\$) 12197.29 16/10/2017 31646970 AMI.ASX 43633 Sell \$0.2800 19.95 10/10/2017 31470270 SCI.ASX 125000 Sell \$0.0460 19.95 5730.05 Code 10/10/2017 31463788 65000 Sell \$0.7300 52.20 47397.80 GOR.ASX

50 results 1 2 Show 30 per page

#### Important Notice

The nabtrade service (nabtrade) is the information, trading and settlement service provided by WealthHub Securities Limited ABN 83 089 718 249 AFSL No. 230704 (WealthHub Securities), a Market Participant under the ASIC Market Integrity Rules and a wholly owned subsidiary of National Australia Bank Limited ABN 12 004 044 937 AFSL 230886 (NAB). NAB doesn't guarantee the obligations or performance of its subsidiaries or the products or services its subsidiaries offer, nabtrade doesn't provide personal advice to clients and is available to persons accessing these financial services and products while in Australia. Information has been prepared without taking into account your objectives, financial circumstances, or needs. Before acting you should consider the appropriateness of the information or general advice relates to a financial product, you should consider the relevant Product Disclosure Statement or disclosure documents available at nabtrade com.au. The value of investments and future returns may rise or fall and, at times, returns may be negative. Past performance is not a guarantee of future performance.

Australian market prices quoted reflect ASX prices only. All orders are executed in accordance with our **Best Execution Policy**. As a result, your order may be executed on Chi-X Australia or ASX order books at a price different from the price quoted on the Trading Site. nab.com.au | NAB Privacy Policy | Financial Services Guide | Sitemap | Contact Us

WealthHub Securities Limited. The information on this site is governed by Australian law and is subject to the **nabtrade Client Agreement**, terms of use and general advice warning. National Australia Bank Limited, All rights reserved. (T)

https://nabtrade.com.au/trading-c?acc=2278898&prm=selectedTab%3DHoldings&tpid=... 11/11/2018



28 June 2018

# նիկերիկերիներինիներ

6050

HMX-X-88002137392

NUMARG PTY LTD <MARGARETS S/F A/C> 33 RIPLEY WAY DUNCRAIG WA 6023

### Re: Issue of Exploration Credits for use in your 2018 income taxation return

Dear Shareholder,

We are pleased to advise the distribution of your pro rata entitlement to Exploration Credits for the 2017 financial year, for use in your 2018 income taxation year. The Exploration and Development Incentive (EDI) program is governed by the Australian Taxation Office (ATO) and has been introduced to incentivise shareholder investment in Australian exploration companies undertaking mineral exploration in Australia.

The Exploration Credits are only available to be utilised by Australian resident shareholders for taxation purposes for the 2018 income taxation year. Furthermore, the ATO has stipulated that the Exploration Credits are non-transferrable.

In order for you to be able to utilise the Exploration Credits in your 2018 taxation return please refer to the information below and seek advice from a taxation professional.

| Entity issuing Exploration Credits :   | Hammer Metals Limited |  |
|--|-----------------------|--|
| ABN of entity issuing Exploration Credits  | 87095092158           |  |
| Record date for determination of Tax Credits   | 29 May 2018           |  |
| Date the exploration credits are issued  | 28 June 2018          |  |
| Amount of exploration credits issued<br>Under Subdivision 418-E of the <i>Income</i><br>Assessment Act 1997 (ITAA 1997)* | \$33.79               |  |

\*The issuing of the exploration credits complies with section 418-120 of the ITAA 1997.

To understand how to treat the "Exploration Credits" when preparing your income tax return for

30 June 2018 please refer to the following website:

https://www.ato.gov.au/Business/Exploration-Development-Incentive



S25 All Registry communications to: Link Market Services Limited Locked Bag A14 Sydney South NSW 1235 Australia Telephone: +61 1300 554 474 ASX Code: BWX Email: registrars@linkmarketservices.com.au Website: www.linkmarketservices.com.au

# եկկելորերերորոներե

050 000882

NUMARG PTY LTD <MARGARETS S/F A/C> 33 RIPLEY WAY DUNCRAIG WA 6023

| Key Details     |                    |
|-----------------|--------------------|
| Payment date:   | 6 April 2018       |
| Record date:    | 6 March 2018       |
| SRN/HIN:        | X00077726101       |
| TFN/ABN NOT REC | EIVED AND RECORDED |

### Interim dividend statement for the six months ended 31 December 2017

This dividend is 100% franked at the company tax rate of 30%.

| Description     | Dividend<br>rate per share | Participating<br>holding | Unfranked<br>amount | Franked<br>amount | Total<br>amount | Franking<br>credit |
|-----------------|----------------------------|--------------------------|---------------------|-------------------|-----------------|--------------------|
| Ordinary Shares | \$0.0325                   | 1,000                    | \$0.00              | \$32.50           | \$32.50         | \$13.93            |
|                 |                            |                          | Net                 | dividend amount:  | \$32.50         |                    |

Did you know: Dividends can be paid via electronic direct credit to your Australian Bank Account. You can update your account details or communication election by visiting the Link Market Services website at www.linkmarketservices.com.au

This statement contains important information; please retain this statement for taxation purposes as a charge may be levied for a replacement.

PLEASE DETACH BEFORE BANKING



All Registry communication C/- Link Market Services Limited Locked Bag A14, Sydney South NSW 1235 Telephone: +61 1300 733 136 ASX Code: FMG Email: registrars@linkmarketservices.com.au Website: www.linkmarketservices.com.au

Fortescue Metals Group Ltd ABN 57 002 594 872

> NUMARG PTY LTD <MARGARETS S/F A/C> 33 RIPLEY WAY DUNCRAIG WA 6023

050 5253

# **Dividend Statement**

Payment Date:5 April 2018Record Date:2 March 2018Reference No.:X00077726101Cheque number:120363TFN/ABN Status:Not Quoted

Dear Shareholder,

The details below relate to an interim dividend for the half year ended 31 December 2017, payable on ordinary shares entitled to participate in the dividend at the record date.

is dividend is 100% franked at the company tax rate of 30%.

| Description     | Dividend<br>rate per share | Participating<br>holding | Unfranked<br>amount<br>\$ | Franked<br>amount<br>\$ | Total<br>amount<br>\$ | Franking<br>credit<br>\$ |
|-----------------|----------------------------|--------------------------|---------------------------|-------------------------|-----------------------|--------------------------|
| Ordinary Shares | 11 cents                   | 1,000                    | \$0.00                    | \$110.00                | \$110.00              | \$47.14                  |
|                 | <u>0</u>                   | •                        |                           | Net amount:             | \$110.00              |                          |

Please refer to the back of this statement for instructions to elect to receive your dividend statements via email and also update your banking instructions. We strongly encourage you to receive all correspondence via email in order to help the environment and reduce printing and mailing costs. Note you can also update other details.

Taxation Statement: The total amount together with the franking credit should be disclosed as assessable income in your tax return. Please retain this statement for taxation purposes as a charge may be levied for replacement.

Change of address: Issuer sponsored investors, please advise promptly in writing of any change in your address. Broker sponsored investors (ie. your reference number begins with "X") you must advise your change of address to your broker.

EASE DETACH BEFORE BANKING

Refer to security features listed on the reverse of this cheque Fortescue

ANY ATTEMPT TO ALTER OR LIFT INFORMATION OFF THIS CHEQUE WILL RESULT IN A BRUISE VISIBLE UNDER A BLACK LIGHT. ANY BRUISING IN THE PAYEE NAME OR AMOUNT AREA MAY INDICATE A FRAUDULENT CHEQUE

AUSTRALIA AND NEW ZEALAND BANKING GROUP LIMITED

|  |  | 77 St George's Terrace Perth            | WA  |
|--|--|---|---|
| Fortescue Metals Group<br>ABN 57 002 594 872 | p Ltd  | (                                       | Cheque No. <b>120363</b>  |
| Level 2, 87 Adelaide Terr                    | race, EAST PERTH, WA, AUSTRALIA, 6004  |   | Date 5 April 2018   |
| Pay the sum of                               | ***ONE HUNDRED AND TEN DOLLARS***  |   |   |
| TO THE<br>ORDER OF                           | NUMARG PTY LTD<br><margarets a="" c="" f="" s=""><br/>33 RIPLEY WAY<br/>DUNCRAIG WA 6023</margarets> | NOT NEGOTIABLE<br>ACCOUNT PAYEE<br>ONLY | ***\$110.00*<br>For and on behalf of Fortescue Metals Group Ltd<br>Dividend Account |



նիկերիկերիներիորդե

NUMARG PTY LTD <MARGARETS S/F A/C> 33 RIPLEY WAY DUNCRAIG WA 6023 All Registry communications to: C/- Link Market Services Limited Locked Bag A14, Sydney South NSW, 1235 Telephone: +61 1300 554 474 ASX Code: MNY Email: registrars@linkmarketservices.com.au Website: www.linkmarketservices.com.au

## Dividend Statement

| Payment Date:   | 27 October 2017 |
|-----------------|-----------------|
| Record Date:    | 6 October 2017  |
| Reference No.:  | X00077726101    |
| TFN/ABN Status: | Not Quoted      |

Dear Investor,

Refer to security features listed on the reverse of this cheque The details below relate to the final dividend of 3.15 cents per share, 100% franked at the company rate of 30%, for the year ended 30 June 2017. This dividend is payable on ordinary shares entitled to participate in the dividend at the record date.

050 000270

| Description     | Rate per<br>share | Participating<br>holding | Franked<br>amount<br>\$ | Unfranked<br>amount<br>\$ | Total<br>amount<br>\$ | Franking<br>credit<br>\$ |
|-----------------|-------------------|--------------------------|-------------------------|---------------------------|-----------------------|--------------------------|
| Ordinary shares | 3.15 cents        | 1                        | 0.04                    | 0.00                      | 0.04                  | 0.02                     |
|                 |                   |                          |                         | Net Amount:               | \$0.04                |                          |

Please update your details by visiting the Link Market Services Limited website at www.linkmarketservices.com.au. Please see overleaf for login instructions.

Taxation Statement: The total amount together with the franking credit should be disclosed as assessable income in your tax return. Please retain this statement for taxation purposes as a charge may be levied for replacement.

#### PLEASE DETACH BEFORE BANKING

ANY ATTEMPT TO ALTER OR LIFT INFORMATION OFF THIS CHEQUE WILL RESULT IN A BRUISE VISIBLE UNDER A BLACK LIGHT. ANY BRUISING IN THE PAYEE NAME OR AMOUNT AREA MAY INDICATE A FRAUDULENT CHEQUE

estpac Westpac Banking Corporation MONEY3 CORPORATION LIMITED 52 Martin Place Sydney NSW ABN 63 117 296 143 Level 1, 40 Graduate Drive, Bundoora 185050 NOT NEGOTIABLE ACCOUNT PAYEE ONLY 27 October 2017 PAY THE \*\*\*FOUR CENTS\*\*\* SUM OF \*\*\*0.04\*\*\* NUMARG PTY LTD TO THE <MARGARETS S/F A/C> ORDER OF 33 RIPLEY WAY For and on behalf of Pacific Custodians Pty Limited ABN 66 009 682 866 -Registry Account No. 3 DUNCRAIG WA 6023 A A Autrie



S28 All Registry communications to: Link Market Services Limited Locked Bag A14 Sydney South NSW 1235 Australia Telephone: +61 1300 554 474 Outside Australia: +61 2 8767 1000 ASX Code: MNY Email: registrars@linkmarketservices.com.au Website: www.linkmarketservices.com.au

# երիկվերիներիների

NUMARG PTY LTD <MARGARETS S/F A/C> 33 RIPLEY WAY DUNCRAIG WA 6023 050 000832

Key Details Payment date: 21 May 2018 Record Date: 28 February 2018 SRN/HIN: X00077726101 TFN/ABN RECEIVED AND RECORDED

### Interim dividend statement for the six months ended 31 December 2017

This dividend is 100% franked at the company tax rate of 30%.

| Desciption      | Dividend<br>rate per share | Participating<br>holding | Unfranked<br>amount | Franked<br>amount | Total<br>amount | Frankin<br>credit |
|-----------------|----------------------------|--------------------------|---------------------|-------------------|-----------------|-------------------|
| Ordinary shares | \$0.045                    | 1,000                    | \$0.00              | \$45.00           | \$45.00         | \$19.29           |
|                 |                            |                          | Net di              | vidend amount:    | \$45.00 ,       |                   |

PAYMENT INSTRUCTIONS NATIONAL AUSTRALIA BANK BSB: 083-052 ACC: \*\*\*\*\*2260 ACCOUNT NAME: MARGARETS SUPER PAYMENT REFERENCE NUMBER: 001215839729

The payment has been made into the above account. If this account is not valid please turn over for instructions to update your details. Once your details have been updated, payment will be made within 10 business days

Retain this statement to assist in preparing your tax return.



# **Dividend Statement**

053

NAB

⊢ 154174

NUMARG PTY LTD

<MARGARETS S/F A/C> 33 RIPLEY WAY DUNCRAIG WA 6023

### Need assistance?

www.nabgroup.com/shareholder

S29

(in Australia) 1300 367 647 (outside Australia) +61 3 9415 4299

Holder Identification Number (HIN) X0077726101

#### Summary of key information

| Payment Date         | 13 December 2017 | i. |
|----------------------|------------------|----|
| Record Date          | 10 November 2017 | ŕ  |
| TFN/ABN status       | Not Quoted       | l  |
| ASX code             | NAB              | ,  |
| Direct Credit Refere | ence No. 715359  | 1  |

### nal Dividend for the year ended 30 September 2017

The dividend is 100% franked at the relevant Australian Corporate Tax Rate of 30%.

հիկկվերինեսիորիկերև

| Ordinary<br>Shares | Dividend Rate<br>per Share | Unfranked<br>Amount | Franked<br>Amount | Franking<br>Credit | Dividend Summary        |            |
|--------------------|----------------------------|---------------------|-------------------|--------------------|-------------------------|------------|
| 1,000              | 99 cents                   | \$0.00              | \$990.00          | \$424.29           | 1,000 shares x 99 cents | = \$990.00 |

### **Payment details**

The cash dividend amount of \$990.00 has been credited to:

NATIONAL AUSTRALIA BANK LTD BSB: 083-052 ACC: \*\*\*\*\*2260

### **Taxation information**

.ustralian resident shareholders

Franked Amount: This should be included in your assessable income. Franking Credit: This may also need to be included in your assessable income. This amount may be available as a tax offset to reduce your income tax liability.

#### New Zealand Imputation Credits

New Zealand tax law requires us to notify shareholders that New Zealand imputation credits have been attached to this dividend at a rate of NZ\$0.10 per share. These credits are only relevant for shareholders required to file a New Zealand income tax return.

If you are unsure of the tax treatment of your dividend, please contact your accountant or taxation adviser.

\$990.00

# S30



All Registry communications to: Link Market Services Limited Locked Bag A14 Sydney South NSW 1235 Australia Telephone (local call within Australia): +61 1300 554 474 ASX Security Code: NST Email: registrars@linkmarketservices.com.au Web: www.linkmarketservices.com.au

NUMARG PTY LTD ARGARETS S/F A/C> 33 RIPLEY WAY DUNCRAIG WA 6023

**DIVIDEND STATEMENT** 

| Payment Date:       | 13/04/2018   |
|---------------------|--------------|
| Record Date:        | 28/03/2018   |
| Reference No.:      | X00077726101 |
| TFN/ABN RECEIVED AN | ND RECORDED  |

**Dear Security Holder** 

The details below relate to an interim dividend for the half year ended 31 December 2017 payable on securities entitled to participate in the dividend as at the record date. This dividend is 100% franked at the Company Tax Rate of 30%.

050 4392

| Security<br>Description       | Dividend<br>per<br>Security | No. of<br>Securities<br>Participating | Unfranked<br>Amount | Franked<br>Amount         | Total<br>Dividend    | Franking<br>Credit |
|-------------------------------|-----------------------------|---------------------------------------|---------------------|---------------------------|----------------------|--------------------|
| FULLY PAID<br>ORDINARY SHARES | 4.5 CENTS                   | 5,000                                 | \$0.00              | \$225.00<br>Net Dividend: | \$225.00<br>\$225.00 | \$96.43            |

Please retain this advice for taxation purposes as a charge may be levied for a replacement.

Total participation does not reflect any ex-dividend transactions registered after the ex-dividend date, or any transactions registered after the record date.

#### BANKING INSTRUCTIONS

NATIONAL AUSTRALIA BANK BSB: 083-052 ACC: \*\*\*\*\*\*\*2260 MARGARETS SUPER DIRECT CREDIT REFERENCE NO.: 1215553507

A payment has been made into the above account. If this account is not valid please turn over for instructions to update your details. Once your details have been updated, a payment will be made within 10 business days.

We strongly encourage you to receive all correspondence via email in order to help the environment and reduce printing and mailing costs. Please refer to the back of this statement for instructions to elect to receive your dividend statements via email. Note you can also update other details.

# S31



All Registry communications to: Link Market Services Limited Locked Bag A14 Sydney South NSW 1235 Australia Telephone (local call within Australia): +61 1300 554 474 ASX Security Code: NST Email: registrars@linkmarketservices.com.au Web: www.linkmarketservices.com.au

եկկելորկերիներիրինը NUMARG PTY LTD <MARGARETS S/F A/C> **33 RIPLEY WAY** DUNCRAIG WA 6023

050 893

### **DIVIDEND STATEMENT**

Payment Date: Record Date: Reference No .: TFN/ABN NOT RECEIVED OR RECORDED

13/09/2017 30/08/2017 X00077726101

**Dear Security Holder** 

The details below relate to a final dividend for the year ended 30 June 2017 paya securities entitled to participate in the dividend as at the record date. This dividend is 100% franked at the Cc ny Tax Rate of 30%.

| Security<br>Description       | Dividend<br>per<br>Security | No. of<br>Securities<br>Participating | Unfranked<br>Amount | Franked<br>Amount | Total<br>Dividend | Franking<br>Credit |
|-------------------------------|-----------------------------|---------------------------------------|---------------------|-------------------|-------------------|--------------------|
| FULLY PAID<br>ORDINARY SHARES | 6 CENTS                     | 3,500                                 | \$0.00              | \$210.00          | \$210.00          | \$90.00            |
| ONDINANT ONAILEO              |                             |                                       | N                   | let Dividend:     | \$210.00          |                    |

Please retain this advice for taxation purposes as a charge may be levied for a replacement.

Total participation does not reflect any ex-dividend transactions registered after the ex-dividend date, or any ansactions registered after the record date.

### Important Information – Payment Instructions

We have been unable to make a payment, as we did not have your bank details as at record date. Please turn over for instructions to update your details. Once your details have been updated, a payment will be made within 10 business days.

Please note - payments will be withheld until bank details are provided, and interest will not accrue on withheld payments.

We strongly encourage you to receive all correspondence via email in order to help protect the environment and reduce printing and mailing costs. Please refer to the back of this statement for instructions to elect to receive your dividend statements via email and also update your banking instructions. Note you can also update other details.



# Computersborg

#### All correspondence to:

Computershare Investor Services Pty Limited GPO Box 2975 Melbourne Victoria 3001 Australia Enquiries (within Australia) 1300 558 062 (outside Australia) +61 3 9415 4631 Facsimile +61 3 9473 2500 www.investorcentre.com/contact www.computershare.com

### Private and Confidential

### Holder Identification Number (HIN) X 0077726101

| Record Date    | 27 February 2018 |
|----------------|------------------|
| Payment Date   | 5 April 2018     |
| TFN/ABN Status | Not Quoted       |
| ASX Code       | WES              |

## **Interim Dividend**

The statement below represents your interim dividend for the half-year ended 31 December 2017. The dividend is fully-franked (100 per cent) for Australian income tax purposes at the corporate tax rate of 30 per cent.

| Class<br>Description | Amount per<br>Security | Number of<br>Securities | Franked<br>Amount | Unfranked<br>Amount | Gross<br>Payment | Franking<br>Credit |
|----------------------|------------------------|-------------------------|-------------------|---------------------|------------------|--------------------|
| Ordinary Shares      | A\$1.03                | 700                     | A\$721.00         | A\$0.00             | A\$721.00        | A\$309.00          |
|                      |                        | Total                   | A\$721.00         | A\$0.00             | A\$721.00        | A\$309.0           |
|                      |                        |                         | Net Payment       |                     | A\$721.00        | 1                  |

#### Important Notes

1. You should retain this statement to assist you in preparing your tax return.

2. Shareholders should obtain their own professional advice on the tax implications of this dividend.

#### Non-Resident Shareholders

The Franked Amount is not subject to withholding tax. New Zealand Imputation Credits are not attached to this dividend.



This Document is printed on National Carbon Offset Standard certified carbon neutral Inkjet Bright paper

#### Help Wesfarmers to help the environment

To apply for online statements, or to view or update your security holding details please visit: www.wesdirect.com.au. When in Wesdirect, log in as an existing user with your user ID or register as a new user by creating a login using your SRN/HIN and postcode (if within Australia) or country (if outside Australia). For security purposes, if you wish to update your information you will be required to register by choosing a user ID and password.

# Important Notice - We have not been able to pay your dividend

We have not been able to pay your dividend because at the record date you had not provided valid banking instructions. We are holding your dividend for you until we receive your banking instructions. Wesfarmers does not pay interest on unpaid dividends.

If you provided your banking instructions since the record date, we will pay your dividend into that account shortly.

#### How to provide your banking instructions

go to www.wesdirect.com.au, click on 'My Profile', then enter your existing user ID and password, then under 'Banking details', click on 'Update' and follow the instructions. For security purposes, if you are not an existing user and wish to update your information, you will be required to create a login by choosing a user ID and password.

### OR

call 1300 558 062 and follow the prompts.

You will need your Securityholder Reference Number or Holder Identification Number (shown at the top of this page) to provide your instructions.

As an alternative you may want to join the Dividend Investment Plan. For details of the plan go to www.wesfarmers.com.au.



000 WES

⊢ 000511

NUMARG PTY LTD <MARGARETS S/F A/C>

DUNCRAIG WA 6023

33 RIPLEY WAY



#### All correspondence to:

Computershare Investor Services Pty Limited GPO Box 2975 Melbourne Victoria 3001 Australia Enquiries (within Australia) 1300 558 062 (outside Australia) 61 3 9415 4631 Facsimile 61 3 9473 2500 www.investorcentre.com/contact www.computershare.com

Holder Identification Number (HIN)X 0077726101ASX CodeWESTFN/ABN StatusQuoted

## Wesfarmers Limited - Payments

#### Dear Shareholder

Listed below are details of your payment entitlements which have now been credited to your nominated financial institution account. Initially, you may not have received these payments for one of the following reasons;

- Unissued Credit: Payment has not been effected as the share registry was not in receipt of your direct credit instruction as at the record date.
- Failed Credit: An attempt was made to credit your nominated financial institution account. However, the funds were returned with instructions advising the
  account number was incorrect or the account is closed.

Details of payment(s) are shown below;

#### Yours sincerely,

#### **Computershare Investor Services Pty Limited**

| Date of Entitlement | Type of Payment       | Direct Credit Reference Number | Net Payment |
|---------------------|-----------------------|--------------------------------|-------------|
| 05/04/18            | 2018 Interim Dividend | 99999545                       | A\$721.00   |

Note: If you have lost, misplaced or never received a payment advice pertaining to a particular payment and require a replacement for tax purposes, please go online and visit www.investorcentre.com/contact or contact our office on the number above to obtain a duplicate copy.

# Your Payment Instruction

## NATIONAL AUSTRALIA BANK LTD BSB: 083-052 Account number: 303032260

Amount Deposited

A\$721.00

### This payment was processed by Computershare on: 05 April 2018

Note: The amount deposited represents the total credited to your nominated financial institution account. If you received multiple replacement payments (refer to the details of payment/s above) these amounts will be reflected as individual transactions on your bank statement.



All Registry communicatio Link Market Services Limited Locked Bag A14 Sydney South NSW 1235 Australia Telephone: +61 1300 554 474 ASX Code: SRX Email: registrars@linkmarketservices.com.au Website: www.linkmarketservices.com.au

# եկկելորերերություններ

050 001091

NUMARG PTY LTD <MARGARETS S/F A/C> 33 RIPLEY WAY DUNCRAIG WA 6023

**Dividend Statement** 

**Payment Date: Record Date: Reference No:** 

18 October 2017 27 September 2017 X00077726101

TFN/ABN NOT RECEIVED OR RECORDED

Dear Shareholder,

The details below relate to the final dividend for the period ended 30 June 2017 payable on ordinary shares entitled to participate in the dividend at record date.

This dividend is 100% unfranked at the company tax rate of 30%. The unfranked portion contains nil Conduit Foreign Income and therefore non-residents are subject to withholding tax on the 100% unfranked amount.

| Description     | Dividend<br>rate per share | Participating<br>holding | Unfranked<br>amount | Franked amount | Total<br>amount | Franking<br>credit |
|-----------------|----------------------------|--------------------------|---------------------|----------------|-----------------|--------------------|
| Ordinary Shares | 30 cents                   | 500                      | \$150.00            | \$0.00         | \$150.00        | \$0.00             |
|                 |                            | Less R                   | esident Withho      | olding Tax:    | \$70.00         |                    |
|                 |                            |                          | Ne                  | \$80.00        |                 |                    |

#### **IMPORTANT INFORMATION - PAYMENT INSTRUCTIONS**

We have been unable to make a payment, as we did not have your bank details as at record date. Please turn over for instructions to update your details. Once your details have been updated, a payment will be made within 10 business days.

Did you know: Dividends can be sent to you via email. You can update your communication preferences by visiting the Link Market Services website at www.linkmarketservices.com.au

This statement contains important information; please retain this statement for taxation purposes as a charge may be levied for a replacement.

Wealth Safe Accounting

**BENTLEY DC WA 6983** 

PO Box 1095



Invoice Date 20 Mar 2018

Invoice Number INV-1294

Reference SELDM040

**ABN** 26 167 776 025

Description Quantity **Unit Price** GST Amount AUD MARGARETS SUPER FUND 1.00 1,450.00 10% 1,450.00 In relation to taxation for year ended 30 June 2017 Include GST: \$1,595 including, taking instructions for preparation of income Total: \$1,595 + \$297 (S38) = \$1,892 tax return; preparation of Operating Statement and Statement of Financial Position; revaluing all investments as at 30 June 2017, allocation of earnings, contributions and tax expense to the members, presenting information in correct form for inclusion in taxation return, preparing and lodging income tax return, checking assessments and forwarding on to you. Preparing Trustee minutes and representations. 800.00 TO PROFESSIONAL SERVICES: 1.00 800.00 10% Include GST: \$880 In relation to the audit of the superannuation fund for the year ended 30 June 2017. Subtotal 2,250.00 TOTAL GST 10% 225.00 TOTAL AUD 2,475.00

Due Date: 27 Mar 2018

Direct Transfers can be made online to Bank: Westpac Bank BSB: 036-022 Account Number: 243-032

Paid 27 Mar 2018

TAX INVOICE

Margarets Super Fund

S36

# PAYMENT ADVICE

------

To: Wealth Safe Accounting PO Box 1095 BENTLEY DC WA 6983 

 Customer
 Margarets Super Fund

 Invoice Number
 INV-1294

 Amount Due
 2,475.00

 Due Date
 27 Mar 2018

 Amount Enclosed
 27 Mar 2018

Enter the amount you are paying above

# **MM Accounting Solut**

Suite 8 375 Charles Street North Perth WA 6006 Australia Phone: 0894432899 ABN: 54 539 098 813

Tax Invoice

Invoice date: 19/03/2018

Due:

02/04/2018

| ITEM       | DESCRIPTION  |     | UNITS | UNIT PRICE<br>(ex GST) | TAX TYPE         | AMOUNT<br>(ex GST) |  |
|------------|--|-----|-------|------------------------|------------------|--------------------|--|
|            | Attendance to the Audit of Margarets<br>Super Fund for the year ended 30 June<br>2017. | Hrs | 3.2   | 250.00                 | GST              | 800.00             |  |
|            | Sub-Total (ex GST): \$800.00   |     |       |                        |                  |                    |  |
|            |  |     |       |                        | GST:             | \$80.00            |  |
|            |  |     |       | ٦                      | Fotal (inc GST): | \$880.00           |  |
|            |  |     |       |                        | Amount Paid:     | \$0.00             |  |
|            |  |     |       | ŀ                      | AMOUNT DUE:      | \$880.00           |  |
| Notes      |  |     |       |                        |                  |                    |  |
| Including: |  |     |       |                        |                  |                    |  |

Including:

- Preparing Audit Plan

Invoice: IV00003707

Margarets Super Fund

33 Ripley Way **DUNCRAIG WA 6023** 

Bill to:

- Preparing risk assessment
- Conducting Financial report audit
- Assessing compliance with Superannuation Industry
- (Supervision) Act 1993
- Preparation of Management letter and expressing audit opinion
- PReparation and lodgement of contevention report

How to pay Due 02/04/2018



|     | UNITS | UNIT PRICE<br>(ex GST) | TAX TYPE  | AMOUI<br>(ex GS |
|-----|-------|------------------------|---|-----------------|
| łrs | 3.2   | 250.00                 | GST   | 800.            |
|     |       |                        | Total (ex GST):<br>GST:<br>Total (inc GST):<br>Amount Paid: | \$80.<br>\$880. |

🖾 Mail Cheques payable to: MM Accounting Solutions Mail to: PO Box 316

Morley WA 6943

Margarets Super Fund

Minutes of a Meeting of the Director(s) Held on 25 January 2018 at 33 Ripley Way, Duncraig, Western Australia

Present: Margaret Selden **Apologies:** The Chair reported that the minutes of the previous meeting had Minutes: been signed as a true record. It was resolved that the payment of \$500.00 on the 25 January Expenses paid along with 2018 was for the 2017 ASIC levy of \$48, accountant's corporate pension payment: secretarial maintenance fee of \$297, and the balance as a pension payment. Signed by the Trustee(s) pursuant to the Fund Deed. Closure: hloh Margaret Selden

Chairperson

ASIC levy, MWA corp maint fee and part pension from one withdrawal ASIC fee: \$48 Accounting fee: \$297 Pension: \$155

|   | Annual Company Statement<br>This Annual Company Statement is generated from the data in our corporate<br>database. Please check this statement carefully. Do not return this Statement to<br>ASIC. |  |  |  |  |
|---|--|--|--|--|--|
|   | You are legally obligated to ensure that all your company details are complete and correct. This is required under s346C (1) and/or s346B and s346C (2) of the Corporations Act 2001.              |  |  |  |  |
|   | Failure to notify the Australian Securities and Investments Commission of incorrect details or missing data in this Statement may result in substantial penalties.                                 |  |  |  |  |
| More information  | If you have any questions about this form or if any data in this form is incorrect, please contact us.   |  |  |  |  |
| ASIC registered agent name<br>ASIC registered agent number<br>Address                       | PANTHERCORP CST PTY LTD<br>23994<br>LEVEL 1, 224 ROKEBY ROAD, SUBIACO, WA, 6008  |  |  |  |  |
| Telephone   | Facsimile  |  |  |  |  |
| Company details   |  |  |  |  |  |
| Company name  | NUMARG PTY LTD   |  |  |  |  |
| ACN / ABN   | 603 373 020  |  |  |  |  |
| Annual Review Date  | 15/12/2017   |  |  |  |  |
| Registered office address   | 33 RIPLEY WAY, DUNCRAIG, WA, 6023  |  |  |  |  |
| Principal place of business   | 33 RIPLEY WAY, DUNCRAIG, WA, 6023  |  |  |  |  |
| Ultimate holding company<br>Name<br>If reg in Aust, ACN or ARBN<br>Country of incorporation |  |  |  |  |  |

| Name          | SELDEN, MARGARET      | ΓANN           |           |
|---------------|-----------------------|----------------|-----------|
| Address       | 33 RIPLEY WAY, DUN    | NCRAIG, WA, 60 | )23       |
| Date of Birth | 29/01/1951            | Place of Birth | PERTH, WA |
| Offices held  | Director: Appointed 1 | 5/12/2014      |           |

### Company share structure

| Share Class | Shares description | Number issued | Total amount paid on these shares |  |
|-------------|--------------------|---------------|-----------------------------------|--|
| ORD         | ORDINARY SHARES    | 1             | 1.00                              |  |

#### Members

| Members full name and address     | Class Code | Total number of shares held | Are shares fully paid ? | Are shares<br>beneficially<br>owned ? |
|-----------------------------------|------------|-----------------------------|-------------------------|---------------------------------------|
| SELDEN, MARGARET ANN              | ORD        | 1                           | Yes                     | Yes                                   |
| 33 RIPLEY WAY, DUNCRAIG, WA, 6023 |            |                             |                         |                                       |

End of company statement.

This concludes the information to which the company must respond under s346C of the Corporations Act 2001.

#### **ASIC Service address**

Additional company information

This information is optional under the Corporations Act 2001. Late lodgement fees or late review fees do not apply to this information.

| Declaration and Signature | I certify that the information in this form is true and correct. |
|---------------------------|--|
| Name                      | SELDEN, MARGARET ANN   |
| Capacity                  | DIRECTOR   |
| Sign here                 |  |
| Date                      |  |

ASIC

Australian Securities and Investments Commission ABN 86 768 265 615

#### NUMARG PTY LTD

ACN/ARBN: 603 373 020 C/- PANTHERCORP CST PTY LTD LEVEL 1 224 ROKEBY ROAD SUBIACO, WA, 6008

# **Invoice Statement**

Issue Date15 Dec 2017Account Number22 603373020

# Summary

| New charges | \$48.00 |
|-------------|---------|
| TOTAL DUE   | \$48.00 |

\* Amounts not subject to GST. (Treasurer's Determination - Exempt taxes, fees and charges).

\* Payment of your annual review fee will maintain your registration as an Australian company

# Inquiries

www.asic.gov.au/invoices 1300 300 630

# **Please Pay**

| Pay now        | \$0.00  |
|----------------|---------|
| By 15 Feb 2018 | \$48.00 |

#### If you have already paid, please ignore this invoice statement

- Late fees will apply if you do NOT:
  - tell us about a change during the period that the Law allows,
  - bring your company/scheme details up to date within 28 days of the date of issue of the annual statement, or
  - you do not pay your review fee within 2 months of the annual review date
- if you are up to one month late, you must pay \$78. If you are over one month late, this fee increased to \$323.

| Date       | Reference        | Description        | Amount |
|------------|------------------|--------------------|--------|
| 15/12/2017 | 2X7806855480C PA | 2017 Annual Review | 48.00  |

\*

|   | Payment Slip   |                                  |                                |
|---|--|----------------------------------|--------------------------------|
| NUMARG PTY LTD  |  | ACN/ARBN:                        | 603 373 020                    |
| Payment Options   |  | Account Number<br>Amount Payable | 22 603373020<br><b>\$48.00</b> |
| *814 129 0002296033730203 64                                |  | *22                              | 603373020*                     |
| <b>DPOST</b> Billpay Code: 8929                             | Biller Code: 17301   |                                  |                                |
| bilipay Ref: 2296 0337 3020 364                             | PAY Reference: 2296033730203   |                                  |                                |
| in person at any Post Office, pay by cash, cheque or EFTPOS | Telephone & Internet Banking - BPAY *<br>Contact your bank, credit union or building<br>society to make this payment from your<br>cheque, savings account or credit card. More | 9                                |                                |
| by phone 13 18 16 pay by Mastercard or VISA                 | info: www.bpay.com.au  |                                  |                                |
| Internet postbillpay.com.au by<br>Mastercard or VISA        | Mail this payment slip and your cheque to ASIC, Locked Bag 5000, Gippsland Mail Centre VIC 3841.   |                                  |                                |

| Company Name:<br>ACN/ARBN:<br>Document Type: | NUMARG PTY LTD S4<br>603 373 020<br>MEMORANDUM OF RESOLUTIONS OF THE SOLE DIRECTOR OF<br>THE COMPANY  |
|--|---|
| Solvency:                                    | It was resolved after reviewing the result of the company for the previous year, reviewing the cash flow budgets for the ensuing year and considering the ability of the company to realise assets that the company would be able to pay its debts as and when they fall due. |
|  | Signed by the sole director of the company:   |
|  |   |
|  |   |
|  |   |
|  |   |



**Tax Agent Portal** 

| User ID PCG6P7g                                   |               | 27 Nov 2018 12:58:18 (EDST) |
|---|---------------|-----------------------------|
| <b>Current client</b>                             | <b>TFN</b>    | ABN                         |
| THE TRUSTEE FOR MARGARETS SUPER FUND              | 839618039     | 98923396037                 |
| Represented by<br>MORA WEALTH ACCOUNTANTS PTY LTD |               |                             |
| Account name                                      | <b>Number</b> | Description                 |
| MARGARET SELDEN SUPERANNUATION FUND               | 98923396037   | Integrated Client Account   |

### Itemised account - by Tax Office processed date

· !ERROR: No transactions have been processed on this account for this period.

|                                       | Opening balance                                  |                 |                  | \$0.00  |
|---------------------------------------|--|-----------------|------------------|---------|
|                                       | oponing balance                                  |                 |                  | φ0.00   |
|                                       | Closing balance                                  |                 |                  | \$0.00  |
|                                       | Estimated general interest                       | charge          |                  | \$0.00  |
|                                       | Total payable if paid on 27 🗸 Nove               | mber 🗸          | 2018 🗸           | \$0.00  |
| Transactions processed by the Tax Off | ice during the period:                           |                 |                  |         |
| From 23 ∨ June ∨ 201                  | 17 ∨ <b>To</b> 27 ∨ November ∨ 201               | 8 🗸             |                  |         |
| Process date Effective date           | Transaction description                          | Debit<br>amount | Credit<br>amount | Balance |
| 23 Jun 2017                           | Opening balance<br>*** No transactions found *** |                 |                  | \$0.00  |
| 27 Nov 2018                           | Closing balance                                  |                 |                  | \$0.00  |



**Tax Agent Portal** 

| User ID PCG6P7g                                   |                 | 27 Nov 2018 12:56:52 (EDST) |
|---|-----------------|-----------------------------|
| <b>Current client</b>                             | <b>TFN</b>      | <b>ABN</b>                  |
| THE TRUSTEE FOR MARGARETS SUPER FUND              | 839618039       | 98923396037                 |
| Represented by<br>MORA WEALTH ACCOUNTANTS PTY LTD |                 |                             |
| Account name                                      | <b>Number</b>   | <b>Description</b>          |
| THE TRUSTEE FOR MARGARETS SUPER FUND              | 839618039/00551 | Income Tax Account          |

### Itemised account - by Tax Office processed date

Transactions processed by the Tax Office during the period:

| From 1 🗸 Ju  | ly 💙 201       | 7 V To 27 V November V 2018 V   | /               |                  |             |
|--------------|----------------|---|-----------------|------------------|-------------|
| Process date | Effective date | Transaction description   | Debit<br>amount | Credit<br>amount | Balance     |
| 01 Jul 2017  |                | OPENING BALANCE   |                 |                  | \$0.00      |
| 02 May 2018  | 02 May 2018    | Tax return Self Man Superfund -<br>Income Tax for the period from 01 Jul<br>16 to 30 Jun 17 |                 | \$395.98         | \$395.98 CR |
| 02 May 2018  | 07 May 2018    | EFT refund for Income Tax for the period from 01 Jul 16 to 30 Jun 17                        | \$395.98        |                  | \$0.00      |
| 09 May 2018  | 07 May 2018    | Repaid EFT refund for Income Tax for the period from 01 Jul 16 to 30 Jun 17                 |                 | \$395.98         | \$395.98 CR |
| 09 May 2018  | 14 May 2018    | Cheque refund for Income Tax for the period from 01 Jul 16 to 30 Jun 17                     | \$395.98        |                  | \$0.00      |
| 27 Nov 2018  |                | CLOSING BALANCE   |                 |                  | \$0.00      |

# **Ardea Resources Limited**

ACN: 614 289 342 Place of Incorporation: WA



For statement enquiries contact your CHESS Sponsor:

WEALTHHUB SECURITIES LIMITED GPO BOX 4545 C/O SETTLEMENTS MANAGER

MELBOURNE, VIC 3001

| Holder ID Number (HIN):   | 0077726101 |
|---------------------------|------------|
| CHESS Sponsor's ID (PID): | 01227      |
| Statement Period:         | June 2018  |
| Page:                     | 1 of 1     |

# **ARL - ORDINARY FULLY PAID**

| Te        | Transaction Type  | Transaction ID   | Ex/Cum | Qua | ntity | Holding |
|-----------|---|------------------|--------|-----|-------|---------|
|           |   |                  | Status | On  | Off   | Balance |
|           | Balance Brought Forward fro                                 | m 30 May 18      |        |     |       | 10000   |
| 20 Jun 18 | Movement of Securities due to<br>Purchase, Sale or Transfer | 001738H179EF1C00 | 0      |     | 5000  | 5000    |

### FOR YOUR INFORMATION

To obtain full terms and conditions of an Issuer's securities contact the Issuer's Registrar or the Issuer directly.

- For information about CHESS Depositary Interests (CDIs) and to obtain a free copy of the Financial Services Guide (FSG) or any supplementary FSG for CHESS Depositary Nominees Pty Ltd go to www.asx.com.au/cdis or phone 131 279.
- ASX Settlement may by law need to disclose information in CHESS Holdings to third parties.
- Do you have a small shareholding? Donate to Australian charities using ShareGift's brokerage-free service & receive tax deduction when over \$2. www.sharegiftaustralia.org.au
   *Refer overleaf for additional important information*

#### Share Registry Details:

SECURITY TRANSFER AUSTRALIA PTY LTD PO BOX 535 APPLECROSS WA 6953 Ph: 08 93152333



NUMARG PTY LTD <MARGARETS S/F A/C> 33 RIPLEY WAY DUNCRAIG WA 6023

# Sell confirmation

MARGARETS SUPER FUND 33 RIPLEY WAY DUNCRAIG WA 6023

Trade date: As at date: Settlement date: Confirmation number: Account number: Exchange: Registration type: HIN:

Registration Details: NUMARG PTY LTD <MARGARETS S/F A/C>, 33 RIPLEY WAY DUNCRAIG WA 6023 18/06/2018 18/06/2018 20/06/2018 38773203 NT1912732-002 ASX/Chi-X\* Broker Sponsored 0077726101

Tax invoice - please retain for tax purposes.

| Quantity | Code    | Security Description                           | Average price per share | Consideration |
|----------|---------|--|-------------------------|---------------|
| 5,000    | ARL.ASX | ARDEA RESOURCES LIMITED ORDINARY FULLY<br>PAID | \$0.8850                | \$4,425.00    |
|          |         | Brokerage                                      |                         | \$14.95       |
|          |         | includes GST                                   |                         | \$1.36        |
|          |         | Total amount receivable                        |                         | \$4,410.05    |

#### Contributing trades

| Conf number | Total quantity | Price    | <b>Basis of quotation</b> | Condition Code |
|-------------|----------------|----------|---------------------------|----------------|
| 38773203    | 2,878          | \$0.8850 |                           | ХТ             |
| 38773203    | 2,122          | \$0.8850 |                           |                |

#### All or part of this transaction has been crossed.

If this confirmation does not correspond with your records please contact us within 48 hours, on 13 13 80 between 8am and 8pm (AEST), Monday to Friday.

#### Settlement instructions

All securities must be received by 9am AEST on the above settlement date. This transaction will be settled in accordance with your instructions as follows.

\* WealthHub Securities is a Market Participant of both the Australian Securities Exchange Limited (ASX) and Chi-X Australia Pty Ltd (Chi-X). As such, your transaction may have been executed on one or both of these exchanges

| Ardea Resources Limited                                       | S47<br>CHESS HOLDING STATEMENT  |
|---|---|
| LIULIUUUUUUUUUUUUUUUUUUUUUUUUUUUUUUUUU                        | For statement enquiries contact<br>your CHESS Sponsor:<br>WEALTHHUB SECURITIES LIMITED<br>GPO BOX 4545<br>C/O SETTLEMENTS MANAGER<br>MELBOURNE, VIC 3001<br>2011 1300 756 528 |
| <margarets a="" c="" f="" s=""><br/>33 RIPLEY WAY</margarets> | Holder ID Number (HIN): 0077726101  |
| DUNCRAIG WA 6023  | CHESS Sponsor's ID (PID): 01227   |
|   | Statement Period: May 2018  |
|   | Page: 1 of 1  |

## **ARL - ORDINARY FULLY PAID**

| ate       | Transaction Type  | Transaction ID   | Ex/Cum | Qua   | ntity | Holding |
|-----------|---|------------------|--------|-------|-------|---------|
|           |   |                  | Status | On    | Off   | Balance |
| 30 May 18 | Movement of Securities due to<br>Purchase, Sale or Transfer | 001738F078XZR400 |        | 10000 |       | 10000   |

## FOR YOUR INFORMATION

To obtain full terms and conditions of an Issuer's securities contact the Issuer's Registrar or the Issuer directly.

- For information about CHESS Depositary Interests (CDIs) and to obtain a free copy of the Financial Services Guide (FSG) or any supplementary FSG for CHESS Depositary Nominees Pty Ltd go to www.asx.com.au/cdis or phone 131 279.
- ☞ ASX Settlement may by law need to disclose information in CHESS Holdings to third parties.
- Do you have a small shareholding? Donate to Australian charities using ShareGift's brokerage-free service & receive tax deduction when over \$2. www.sharegiftaustralia.org.au
   *Refer overleaf for additional important information*



Share Registry Details:

SECURITY TRANSFER AUSTRALIA PTY LTD PO BOX 535 APPLECROSS WA 6953 Ph: 08 93152333

| aurelia<br>METALS Ltd. | ** |
|------------------------|----|
|                        |    |

ABN: 37 108 476 384 Place of Incorporation: NSW



For statement enquiries contact your CHESS Sponsor:

WEALTHHUB SECURITIES LIMITED GPO BOX 4545

C/O SETTLEMENTS MANAGER MELBOURNE, VIC 3001

**1300 756 528** 

| Holder ID Number (HIN):   | 0077726101 |  |
|---------------------------|------------|--|
| CHESS Sponsor's ID (PID): | 01227      |  |
| Statement Period:         | June 2018  |  |
| Page:                     | 1 of 1     |  |

## **AMI - ORDINARY FULLY PAID**

| e         | Transaction Type  | Transaction ID   | Ex/Cum | Quar  | ntity | Holding |
|-----------|---|------------------|--------|-------|-------|---------|
|           |   |                  | Status | On    | Off   | Balance |
|           | Balance Brought Forward fro                                 | m 08 May 18      |        |       |       | 300000  |
| 25 Jun 18 | Movement of Securities due to<br>Purchase, Sale or Transfer | 001738H679VY4U00 | )      | 16900 |       | 316900  |

### FOR YOUR INFORMATION

To obtain full terms and conditions of an Issuer's securities contact the Issuer's Registrar or the Issuer directly.

- For information about CHESS Depositary Interests (CDIs) and to obtain a free copy of the Financial Services Guide (FSG) or any supplementary FSG for CHESS Depositary Nominees Pty Ltd go to www.asx.com.au/cdis or phone 131 279.
- ASX Settlement may by law need to disclose information in CHESS Holdings to third parties.
- Do you have a small shareholding? Donate to Australian charities using ShareGift's brokerage-free service & receive tax deduction when over \$2. www.sharegiftaustralia.org.au Refer overleaf for additional important information

#### Share Registry Details:

SECURITY TRANSFER AUSTRALIA PTY LTD PO BOX 535 APPLECROSS WA 6953 Ph: 08 93152333



# երիկորկերիներ

202237 01227 NUMARG PTY LTD <MARGARETS S/F A/C> 33 RIPLEY WAY DUNCRAIG WA 6023

# **Buy confirmation**

MARGARETS SUPER FUND 33 RIPLEY WAY DUNCRAIG WA 6023 Trade date: As at date: Settlement date: Confirmation number: Account number: Exchange: Registration type: HIN:

VIC 3001

Registration Details: NUMARG PTY LTD <MARGARETS S/F A/C>, 33 RIPLEY WAY DUNCRAIG WA 6023 21/06/2018 21/06/2018 25/06/2018 38870924 NT1912732-002 ASX/Chi-X\* Broker Sponsored 0077726101

Tax invoice - please retain for tax purposes.

| Quantity | Code    | Security Description                       | Average price per share | Consideration |
|----------|---------|--|-------------------------|---------------|
| 6,900    | AMI.ASX | AURELIA METALS LIMITED ORDINARY FULLY PAID | \$0.5650                | \$3,898.50    |
|          |         | Brokerage                                  |                         | \$14.95       |
|          |         | includes GST                               |                         | \$1.36        |
|          |         | Total amount payable                       |                         | \$3,913.45    |

| Contributing trades: |                |          |                    |                |
|----------------------|----------------|----------|--------------------|----------------|
| Conf number          | Total quantity | Price    | Basis of quotation | Condition Code |
| 38870924             | 6,900          | \$0.5650 |                    |                |

this confirmation does not correspond with your records please contact us within 48 hours, on 13 13 80 between 8am and 8pm (AEST), Monday to Friday.

#### **Payment options**

All proceeds must be received by 9am on the above settlement date. This transaction will be settled in accordance with your instructions.

\* WealthHub Securities is a Market Participant of both the Australian Securities Exchange Limited (ASX) and Chi-X Australia Pty Ltd (Chi-X). As such, your transaction may have been executed on one or both of these exchanges

# **Buy confirmation**

MARGARETS SUPER FUND 33 RIPLEY WAY DUNCRAIG WA 6023 Trade date: As at date: Settlement date: Confirmation number: Account number: Exchange: Registration type: HIN:

letbour

Registration Details: NUMARG PTY LTD <MARGARETS S/F A/C>, 33 RIPLEY WAY DUNCRAIG WA 6023 21/06/2018 21/06/2018 25/06/2018 38870920 NT1912732-002 ASX/Chi-X\* Broker Sponsored 0077726101

Tax invoice - please retain for tax purposes.

| We have boug | ght for you: |  |                         |               |
|--------------|--------------|--|-------------------------|---------------|
| Quantity     | Code         | Security Description                       | Average price per share | Consideration |
| 10,000       | AMI.ASX      | AURELIA METALS LIMITED ORDINARY FULLY PAID | \$0.5650                | \$5,650.00    |
|              |              | Brokerage                                  |                         | \$19.95       |
|              |              | includes GST                               |                         | \$1.81        |
|              |              | Total amount payable                       |                         | \$5,669.95    |

AFSL No. 23 0704

| Contributing trades: |                |          |                    |                |
|----------------------|----------------|----------|--------------------|----------------|
| Conf number          | Total quantity | Price    | Basis of quotation | Condition Code |
| 38870920             | 10,000         | \$0.5650 |                    |                |

.. this confirmation does not correspond with your records please contact us within 48 hours, on 13 13 80 between 8am and 8pm (AEST), Monday to Friday.

#### **Payment options**

All proceeds must be received by 9am on the above settlement date. This transaction will be settled in accordance with your instructions.

\* WealthHub Securities is a Market Participant of both the Australian Securities Exchange Limited (ASX) and Chi-X Australia Pty Ltd (Chi-X). As such, your transaction may have been executed on one or both of these exchanges

| aurelia 🦫  | S51<br>CHESS HOLDING STATEMENT   |
|--|--|
| ABN: 37 108 476 384<br>Place of Incorporation: NSW | For statement enquiries contact<br>your CHESS Sponsor:<br>WEALTHHUB SECURITIES LIMITED |
| երիրերիներինիներ                                   | GPO BOX 4545<br>C/O SETTLEMENTS MANAGER<br>MELBOURNE, VIC 3001<br>1300 756 528         |

| Holder ID Number (HIN):   | 0077726101 |  |
|---------------------------|------------|--|
| CHESS Sponsor's ID (PID): | 01227      |  |
| Statement Period:         | May 2018   |  |
| Page:                     | 1 of 1     |  |

| _ate      | Transaction Type  | Transaction ID  | Ex/Cum | Quantity |        | Holding |
|-----------|---|-----------------|--------|----------|--------|---------|
|           |   |                 | Status | On       | Off    | Balance |
|           | Balance Brought Forward fro                                 | m 11 Apr 18     |        |          |        | 438407  |
| 08 May 18 | Movement of Securities due to<br>Purchase, Sale or Transfer | 001738C87ANL6R0 | 0      |          | 138407 | 300000  |

### FOR YOUR INFORMATION

To obtain full terms and conditions of an Issuer's securities contact the Issuer's Registrar or the Issuer directly.

- For information about CHESS Depositary Interests (CDIs) and to obtain a free copy of the Financial Services Guide (FSG) or any supplementary FSG for CHESS Depositary Nominees Pty Ltd go to www.asx.com.au/cdis or phone 131 279.
- ASX Settlement may by law need to disclose information in CHESS Holdings to third parties.
- Do you have a small shareholding? Donate to Australian charities using ShareGift's brokerage-free service & receive tax deduction when over \$2. www.sharegiftaustralia.org.au Refer overleaf for additional important information



215369

01227 NUMARG PTY LTD <MARGARETS S/F A/C>

33 RIPLEY WAY DUNCRAIG WA 6023

Share Registry Details:

SECURITY TRANSFER AUSTRALIA PTY LTD PO BOX 535 APPLECROSS WA 6953 Ph: 08 93152333

# Sell confirmation

MARGARETS SUPER FUND 33 RIPLEY WAY **DUNCRAIG WA 6023** 

Trade date: As at date: Settlement date: Confirmation number: Account number: Exchange: Registration type: HIN:

/lelbourne VIC 3001

**Registration Details:** NUMARG PTY LTD <MARGARETS S/F A/C>, 04/05/2018 04/05/2018 08/05/2018 37538230 NT1912732-002 ASX/Chi-X\* **Broker Sponsored** 0077726101

S52

**33 RIPLEY WAY** DUNCRAIG WA 6023

Tax invoice - please retain for tax purposes.

| Quantity | Code    | Security Description                       | Average price per share | Consideration |
|----------|---------|--|-------------------------|---------------|
| 38,407   | AMI.ASX | AURELIA METALS LIMITED ORDINARY FULLY PAID | \$0.4400                | \$16,899.08   |
|          |         | Brokerage                                  |                         | \$4.25        |
|          |         | includes GST                               |                         | \$0.39        |
|          |         | Total amount receivable                    |                         | \$16,894.83   |

| Contributing trades: |                |          |                    |                |  |
|----------------------|----------------|----------|--------------------|----------------|--|
| Conf number          | Total quantity | Price    | Basis of quotation | Condition Code |  |
| 37538230             | 38,407         | \$0.4400 |                    |                |  |

If this confirmation does not correspond with your records please contact us within 48 hours, on 13 13 80 between 8am and 8pm (AEST), Monday to Friday.

#### Settlement instructions

All securities must be received by 9am AEST on the above settlement date. This transaction will be settled in accordance with your instructions as follows.

\* WealthHub Securities is a Market Participant of both the Australian Securities Exchange Limited (ASX) and Chi-X Australia Pty Ltd (Chi-X). As such, your transaction may have been executed on one or both of these exchanges

MARGARETS SUPER FUND 33 RIPLEY WAY DUNCRAIG WA 6023 Trade date: As at date: Settlement date: Confirmation number: Account number: Exchange: Registration type: HIN:

loourn

04/05/2018 04/05/2018 08/05/2018 37543555 NT1912732-002 ASX/Chi-X\* Broker Sponsored 0077726101

Registration Details: NUMARG PTY LTD <MARGARETS S/F A/C>, 33 RIPLEY WAY DUNCRAIG WA 6023

Tax invoice - please retain for tax purposes.

| Quantity        | Code | Security Description                                | Average price per share | Consideration |
|-----------------|------|---|-------------------------|---------------|
| 100,000 AMI.ASX |      | AURELIA METALS LIMITED ORDINARY FULLY PAID \$0.4450 |                         | \$44,500.00   |
|                 |      | Brokerage   |                         | \$48.95       |
|                 |      | includes GST  |                         | \$4.45        |
|                 |      | Total amount receivable                             |                         | \$44,451.05   |

| Contributing trac | des:           |          |                    |                |
|-------------------|----------------|----------|--------------------|----------------|
| Conf number       | Total quantity | Price    | Basis of quotation | Condition Code |
| 37543555          | 100,000        | \$0.4450 |                    |                |

If this confirmation does not correspond with your records please contact us within 48 hours, on 13 13 80 between 8am and 8pm (AEST), Monday to Friday.

#### Settlement instructions

All securities must be received by 9am AEST on the above settlement date. This transaction will be settled in accordance with your instructions as follows.

| aurelia 🦫  | S54<br>CHESS HOLDING STATEMENT  |
|--|---|
| METALS Ltd.  | For statement enquiries contact<br>your CHESS Sponsor:<br>WEALTHHUB SECURITIES LIMITED<br>GPO BOX 4545<br>C/O SETTLEMENTS MANAGER<br>MELBOURNE, VIC 3001<br>2011 1300 756 528 |
| 194292 01227<br>NUMARG PTY LTD<br><margarets a="" c="" f="" s=""><br/>33 RIPLEY WAY<br/>DUNCRAIG WA 6023</margarets> | Holder ID Number (HIN):0077726101CHESS Sponsor's ID (PID):01227   |
|  | Statement Period: April 2018  |

Page:

1 of 1

| AMI - ORDINARY FULLY PAID |   |                 |        |     |        |         |  |
|---------------------------|---|-----------------|--------|-----|--------|---------|--|
| Date                      | Transaction Type  | Transaction ID  | Ex/Cum | Qua | intity | Holding |  |
|                           |   |                 | Status | On  | Off    | Balance |  |
|                           | Balance Brought Forward fro                                 | m 06 Feb 18     |        |     |        | 450000  |  |
| 11 Apr 18                 | Movement of Securities due to<br>Purchase, Sale or Transfer | 001738A17AY1X30 | 0      |     | 11593  | 438407  |  |

### FOR YOUR INFORMATION

- To obtain full terms and conditions of an Issuer's securities contact the Issuer's Registrar or the Issuer directly.
- For information about CHESS Depositary Interests (CDIs) and to obtain a free copy of the Financial Services Guide (FSG) or any supplementary FSG for CHESS Depositary Nominees Pty Ltd go to www.asx.com.au/cdis or phone 131 279.
- ASX Settlement may by law need to disclose information in CHESS Holdings to third parties.

### To you have a small shareholding? Donate to Australian charities using ShareGift's brokerage-free service & receive tax deduction when over \$2. www.sharegiftaustralia.org.au Refer overleaf for additional important information

### Share Registry Details:

SECURITY TRANSFER AUSTRALIA PTY LTD PO BOX 535 APPLECROSS WA 6953 Ph: 08 93152333



MARGARETS SUPER FUND 33 RIPLEY WAY DUNCRAIG WA 6023 Trade date: As at date: Settlement date: Confirmation number: Account number: Exchange: Registration type: HIN: 09/04/2018 09/04/2018 11/04/2018 36848035 NT1912732-002 ASX/Chi-X\* Broker Sponsored 0077726101

Registration Details: NUMARG PTY LTD <MARGARETS S/F A/C>, 33 RIPLEY WAY DUNCRAIG WA 6023

Tax invoice - please retain for tax purposes.

| We have sold | and the second se |  |                         |               |
|--------------|---|--|-------------------------|---------------|
| Quantity     | Code  | Security Description                       | Average price per share | Consideration |
| 11,593       | AMI.ASX   | AURELIA METALS LIMITED ORDINARY FULLY PAID | \$0.4400                | \$5,100.92    |
|              |   | Brokerage                                  |                         | \$19.95       |
|              |   | includes GST                               |                         | \$1.81        |
|              |   | Total amount receivable                    |                         | \$5,080.97    |

| Contributing trac | des:           |          |                    |                |
|-------------------|----------------|----------|--------------------|----------------|
| Conf number       | Total quantity | Price    | Basis of quotation | Condition Code |
| 36848035          | 11,593         | \$0.4400 |                    |                |

It this confirmation does not correspond with your records please contact us within 48 hours, on 13 13 80 between 8am and 8pm (AEST), Monday to Friday.

### Settlement instructions

All securities must be received by 9am AEST on the above settlement date. This transaction will be settled in accordance with your instructions as follows.

| aurelia  | S56<br>CHESS HOLDING STATEMENT   |
|--|--|
| ABN: 37 108 476 384<br>Place of Incorporation: NSW | For statement enquiries contact<br>your CHESS Sponsor:<br>WEALTHHUB SECURITIES LIMITED<br>GPO BOX 4545<br>C/O SETTLEMENTS MANAGER<br>MELBOURNE, VIC 3001<br>2010 756 528 |
| IIIIIIIIIIIIIIIIIIIIIIIIIIIIIIIIIIIIII             | Holder ID Number (HIN): 0077726101   |
|  | CHESS Sponsor's ID (PID): 01227  |
|  | Statement Period:February 2018Page:1 of 1  |
| AMI - ORDINAR                                      | FULLY PAID   |

| Lute      | Transaction Type  | Transaction ID  | Ex/Cum | Qua | ntity | Holding |
|-----------|---|-----------------|--------|-----|-------|---------|
|           |   |                 | Status | On  | Off   | Balance |
|           | Balance Brought Forward fro                                 | m 04 Jan 18     |        |     |       | 504000  |
| 06 Feb 18 | Movement of Securities due to<br>Purchase, Sale or Transfer | 0017383779TWCM0 | 00     |     | 54000 | 450000  |

### FOR YOUR INFORMATION

To obtain full terms and conditions of an Issuer's securities contact the Issuer's Registrar or the Issuer directly.

- For information about CHESS Depositary Interests (CDIs) and to obtain a free copy of the Financial Services Guide (FSG) or any supplementary FSG for CHESS Depositary Nominees Pty Ltd go to www.asx.com.au/cdis or phone 131 279.
- ASX Settlement may by law need to disclose information in CHESS Holdings to third parties.
- Do you have a small shareholding? Donate to Australian charities using ShareGift's brokerage-free service & receive tax deduction when over \$2. www.sharegiftaustralia.org.au
   *Refer overleaf for additional important information*

### Share Registry Details:

SECURITY TRANSFER AUSTRALIA PTY LTD PO BOX 535 APPLECROSS WA 6953 Ph: 08 93152333



MARGARETS SUPER FUND 33 RIPLEY WAY DUNCRAIG WA 6023 Trade date: As at date: Settlement date: Confirmation number: Account number: Exchange: Registration type: HIN:

VIC 3001

Registration Details: NUMARG PTY LTD <MARGARETS S/F A/C>, 33 RIPLEY WAY DUNCRAIG WA 6023 02/02/2018 02/02/2018 06/02/2018 34926909 NT1912732-002 ASX/Chi-X\* Broker Sponsored 0077726101

Tax invoice - please retain for tax purposes.

| Quantity | Code    | Security Description                       | Average price per share | Consideration |
|----------|---------|--|-------------------------|---------------|
| 54,000   | AMI.ASX | AURELIA METALS LIMITED ORDINARY FULLY PAID | \$0.3400                | \$18,360.00   |
|          |         | Brokerage                                  |                         | \$19.95       |
|          |         | includes GST                               |                         | \$1.81        |
|          |         | Total amount receivable                    |                         | \$18,340.05   |

| Contributing trac | des:           |          |                    |                |
|-------------------|----------------|----------|--------------------|----------------|
| Conf number       | Total quantity | Price    | Basis of quotation | Condition Code |
| 34926909          | 41,501         | \$0.3400 |                    | XT             |
| 34926909          | 12,499         | \$0.3400 |                    |                |

#### All or part of this transaction has been crossed.

If this confirmation does not correspond with your records please contact us within 48 hours, on 13 13 80 between 8am and 8pm (AEST), Monday to Friday.

#### Settlement instructions

All securities must be received by 9am AEST on the above settlement date. This transaction will be settled in accordance with your instructions as follows.

| aurelia  | S58<br>CHESS HOLDING STATEMENT   |
|--|--|
| ABN: 37 108 476 384<br>Place of Incorporation: NSW<br>IIIIIIIIIIIIIIIIIIIIIIIIIIIIIIIIIIII | For statement enquiries contact<br>your CHESS Sponsor:<br>WEALTHHUB SECURITIES LIMITED<br>GPO BOX 4545<br>C/O SETTLEMENTS MANAGER<br>MELBOURNE, VIC 3001<br>2 1300 756 528 |
| <margarets a="" c="" f="" s=""><br/>33 RIPLEY WAY</margarets>                              | Holder ID Number (HIN): 0077726101   |
| DUNCRAIG WA 6023   | CHESS Sponsor's ID (PID): 01227  |
|  | Statement Period: January 2018   |
|  | Page: 1 of 1   |

### **AMI - ORDINARY FULLY PAID**

| ate            | Transaction Type  | Transaction ID  | Ex/Cum | Quantity |        | Holding |  |
|----------------|---|-----------------|--------|----------|--------|---------|--|
|                |   |                 | Status | On       | Off    | Balance |  |
| Contraction of | Balance Brought Forward fro   | m 29 Dec 17     |        |          | TRANK. | 588314  |  |
| 03 Jan 18      | Movement of Securities due to<br>Purch <mark>ase,</mark> Sale or Transfer | 0017380378DG350 | 0      |          | 5350   | 582964  |  |
| 04 Jan 18      | Movement of Securities due to<br>Purchase, Sale or Transfer               | 001738047EFRZV0 | 0      |          | 78964  | 504000  |  |

### FOR YOUR INFORMATION

- To obtain full terms and conditions of an Issuer's securities contact the Issuer's Registrar or the Issuer directly.
- For information about CHESS Depositary Interests (CDIs) and to obtain a free copy of the Financial Services Guide (FSG) or any supplementary FSG for CHESS Depositary Nominees Pty Ltd go to www.asx.com.au/cdis or phone 131 279.
- ASX Settlement may by law need to disclose information in CHESS Holdings to third parties.
- Do you have a small shareholding? Donate to Australian charities using ShareGift's brokerage-free service & receive tax deduction when over \$2. www.sharegiftaustralia.org.au
   *Refer overleaf for additional important information*



### Share Registry Details:

SECURITY TRANSFER AUSTRALIA PTY LTD PO BOX 535 APPLECROSS WA 6953 Ph: 08 93152333

MARGARETS SUPER FUND 33 RIPLEY WAY DUNCRAIG WA 6023

Trade date: As at date: Settlement date: Confirmation number: Account number: Exchange: Registration type: HIN:

lbour

VIC 3001

Registration Details: NUMARG PTY LTD <MARGARETS S/F A/C>, 33 RIPLEY WAY DUNCRAIG WA 6023 02/01/2018 02/01/2018 04/01/2018 33919634 NT1912732-002 ASX/Chi-X\* Broker Sponsored 0077726101

Tax invoice - please retain for tax purposes.

|         | We have sold for you:                      |   |  |  |  |  |
|---------|--|---|--|--|--|--|
| Code    | Security Description                       | Average price per share   | Consideration  |  |  |  |
| AMI.ASX | AURELIA METALS LIMITED ORDINARY FULLY PAID | \$0.2900  | \$16,144.01  |  |  |  |
|         | Brokerage                                  |   | \$19.95  |  |  |  |
|         | includes GST                               |   | \$1.81   |  |  |  |
|         | Total amount receivable                    |   | \$16,124.06  |  |  |  |
|         |  | AMI.ASX AURELIA METALS LIMITED ORDINARY FULLY PAID Brokerage includes GST | AMI.ASX AURELIA METALS LIMITED ORDINARY FULLY PAID \$0.2900 Brokerage includes GST |  |  |  |

AFSL No. 23 0704

| Contributing trac | des:           |          |                    |                |
|-------------------|----------------|----------|--------------------|----------------|
| Conf number       | Total quantity | Price    | Basis of quotation | Condition Code |
| 33919634          | 55,669         | \$0.2900 |                    |                |

., this confirmation does not correspond with your records please contact us within 48 hours, on 13 13 80 between 8am and 8pm (AEST), Monday to Friday.

### Settlement instructions

All securities must be received by 9am AEST on the above settlement date. This transaction will be settled in accordance with your instructions as follows.

(elakis:10

## Sell confirmation

MARGARETS SUPER FUND 33 RIPLEY WAY DUNCRAIG WA 6023 Trade date: As at date: Settlement date: Confirmation number: Account number: Exchange: Registration type: HIN:

libicium

02/01/2018 04/01/2018 33914972 NT1912732-002 ASX/Chi-X\* Broker Sponsored 0077726101

02/01/2018

Registration Details: NUMARG PTY LTD <MARGARETS S/F A/C>, 33 RIPLEY WAY DUNCRAIG WA 6023

Tax invoice - please retain for tax purposes.

| Quantity | Code    | Security Description                       | Average price per share | Consideration |
|----------|---------|--|-------------------------|---------------|
| 23,295   | AMI.ASX | AURELIA METALS LIMITED ORDINARY FULLY PAID | \$0.2800                | \$6,522.60    |
|          |         | Brokerage                                  |                         | \$7.17        |
| -        |         | includes GST                               |                         | \$0.65        |
|          |         | Total amount receivable                    |                         | \$6,515.43    |

| Contributing trades: |                |          |                    |                |
|----------------------|----------------|----------|--------------------|----------------|
| Conf number          | Total quantity | Price    | Basis of quotation | Condition Code |
| 33914972             | 23,295         | \$0.2800 |                    |                |

. this confirmation does not correspond with your records please contact us within 48 hours, on 13 13 80 between 8am and 8pm (AEST), Monday to Friday.

#### Settlement instructions

All securities must be received by 9am AEST on the above settlement date. This transaction will be settled in accordance with your instructions as follows.

MARGARETS SUPER FUND 33 RIPLEY WAY DUNCRAIG WA 6023 Trade date: As at date: Settlement date: Confirmation number: Account number: Exchange: Registration type: HIN: 29/12/2017 29/12/2017 03/01/2018 33894737 NT1912732-002 ASX/Chi-X\* Broker Sponsored 0077726101

Registration Details: NUMARG PTY LTD <MARGARETS S/F A/C>, 33 RIPLEY WAY DUNCRAIG WA 6023

Tax invoice - please retain for tax purposes.

| Quantity | Code    | Security Description                       | Average price per share | Consideration |
|----------|---------|--|-------------------------|---------------|
| 5,350    | AMI.ASX | AURELIA METALS LIMITED ORDINARY FULLY PAID | \$0.2800                | \$1,498.00    |
|          |         | Brokerage                                  |                         | \$1.65        |
|          |         | includes GST                               |                         | \$0.15        |
|          |         | Total amount receivable                    |                         | \$1,496.35    |

| Contributing trac | des:           |          |                    |                |
|-------------------|----------------|----------|--------------------|----------------|
| Conf number       | Total quantity | Price    | Basis of quotation | Condition Code |
| 33894737          | 5,350          | \$0.2800 |                    |                |

-

ir this confirmation does not correspond with your records please contact us within 48 hours, on 13 13 80 between 8am and 8pm (AEST), Monday to Friday.

#### Settlement instructions

All securities must be received by 9am AEST on the above settlement date. This transaction will be settled in accordance with your instructions as follows.

| aurelia 🤽                              | S62<br>CHESS HOLDING STATEMENT   |
|--|--|
| METALS Ltd.                            | For statement enquiries contact<br>your CHESS Sponsor:<br>WEALTHHUB SECURITIES LIMITED |
| LIUIIIIIIIIIIIIIIIIIIIIIIIIIIIIIIIIIII | GPO BOX 4545<br>C/O SETTLEMENTS MANAGER<br>MELBOURNE, VIC 3001<br>2011 1300 756 528    |

NUMARG PTY LTD <MARGARETS S/F A/C>

**33 RIPLEY WAY** DUNCRAIG WA 6023

| Holder ID Number (HIN):   | 0077726101    |  |
|---------------------------|---------------|--|
| CHESS Sponsor's ID (PID): | 01227         |  |
| Statement Period:         | December 2017 |  |
| Page:                     | 1 of 1        |  |

| AMI- | ORD | INARY | FULLY | PAID |
|------|-----|-------|-------|------|
|------|-----|-------|-------|------|

| te        | Transaction Type  | Transaction ID   | Ex/Cum | Qua | ntity | Holding |  |
|-----------|---|------------------|--------|-----|-------|---------|--|
|           |   |                  | Status | On  | Off   | Balance |  |
|           | Balance Brought Forward from                                | m 19 Oct 17      |        |     |       | 614346  |  |
| 29 Dec 17 | Movement of Securities due to<br>Purchase, Sale or Transfer | 001737*378190T00 | )      |     | 26032 | 588314  |  |

### FOR YOUR INFORMATION

To obtain full terms and conditions of an Issuer's securities contact the Issuer's Registrar or the Issuer directly.

- For information about CHESS Depositary Interests (CDIs) and to obtain a free copy of the Financial Services Guide (FSG) or any supplementary FSG for CHESS Depositary Nominees Pty Ltd go to www.asx.com.au/cdis or phone 131 279.
- ASX Settlement may by law need to disclose information in CHESS Holdings to third parties.
- To you have a small shareholding? Donate to Australian charities using ShareGift's brokerage-free service & receive tax deduction when over \$2. www.sharegiftaustralia.org.au Refer overleaf for additional important information

### Share Registry Details:

SECURITY TRANSFER AUSTRALIA PTY LTD PO BOX 535 APPLECROSS WA 6953 Ph: 08 93152333



(o]hamalu

## Sell confirmation

MARGARETS SUPER FUND 33 RIPLEY WAY DUNCRAIG WA 6023 Trade date: As at date: Settlement date: Confirmation number: Account number: Exchange: Registration type: HIN: 27/12/2017 27/12/2017 29/12/2017 33827767 NT1912732-002 ASX/Chi-X\* Broker Sponsored 0077726101

Registration Details: NUMARG PTY LTD <MARGARETS S/F A/C>, 33 RIPLEY WAY DUNCRAIG WA 6023

Tax invoice - please retain for tax purposes.

| We have sold for you: |  |   |  |  |
|-----------------------|--|---|--|--|
| Code                  | Security Description                       | Average price per share   | Consideration  |  |
| AMI.ASX               | AURELIA METALS LIMITED ORDINARY FULLY PAID | \$0.2800  | \$7,288.96   |  |
|                       | Brokerage                                  |   | \$3.70   |  |
|                       | includes GST                               |   | \$0.34   |  |
|                       | Total amount receivable                    |   | \$7,285.26   |  |
|                       | Code                                       | Code     Security Description       AMI.ASX     AURELIA METALS LIMITED ORDINARY FULLY PAID       Brokerage       includes GST | Code     Security Description     Average price per share       AMI.ASX     AURELIA METALS LIMITED ORDINARY FULLY PAID     \$0.2800       Brokerage       includes GST |  |

| Contributing trac | les:           |          |                    |                |
|-------------------|----------------|----------|--------------------|----------------|
| Conf number       | Total quantity | Price    | Basis of quotation | Condition Code |
| 33827767          | 26,032         | \$0.2800 |                    |                |

If this confirmation does not correspond with your records please contact us within 48 hours, on 13 13 80 between 8am and 8pm (AEST), Monday to Friday.

#### Settlement instructions

All securities must be received by 9am AEST on the above settlement date. This transaction will be settled in accordance with your instructions as follows.

| aurelia | 3 |
|---------|---|
|         | • |

ABN: 37 108 476 384 Place of Incorporation: NSW



### հիկկվիլինինիսիսիկին

177118 01227 NUMARG PTY LTD <MARGARETS S/F A/C> 33 RIPLEY WAY DUNCRAIG WA 6023

# CHESS HOLDING STATEMENT

For statement enquiries contact your CHESS Sponsor:

WEALTHHUB SECURITIES LIMITED GPO BOX 4545 C/O SETTLEMENTS MANAGER MELBOURNE, VIC 3001

**2** 1300 756 528

| Holder ID Number (HIN):   | 0077726101  |  |
|---------------------------|-------------|--|
| CHESS Sponsor's ID (PID): | 01227       |  |
| Statement Period:         | October 201 |  |
| Page:                     | 1 of 1      |  |
|                           |             |  |

### **AMI - ORDINARY FULLY PAID**

| D         | Transaction Type  | Transaction ID  | Ex/Cum | Qua | ntity | Holding |  |
|-----------|---|-----------------|--------|-----|-------|---------|--|
|           |   |                 | Status | On  | Off   | Balance |  |
|           | Balance Brought Forward fro                                 | m 29 Jun 17     |        |     |       | 665099  |  |
| 18 Oct 17 | Movement of Securities due to<br>Purchase, Sale or Transfer | 001737T178SYCP0 | 0      |     | 43633 | 621466  |  |
| 19 Oct 17 | Movement of Securities due to<br>Purchase, Sale or Transfer | 001737T276OQOD0 | 0      |     | 7120  | 614346  |  |

### FOR YOUR INFORMATION

To obtain full terms and conditions of an Issuer's securities contact the Issuer's Registrar or the Issuer directly.

- For information about CHESS Depositary Interests (CDIs) and to obtain a free copy of the Financial Services Guide (FSG) or any supplementary FSG for CHESS Depositary Nominees Pty Ltd go to www.asx.com.au/cdis or phone 131 279.
- ASX Settlement may by law need to disclose information in CHESS Holdings to third parties.
- Do you have a small shareholding? Donate to Australian charities using ShareGift's brokerage-free service & receive tax deduction when over \$2. www.sharegiftaustralia.org.au
   *Refer overleaf for additional important information*

### Share Registry Details:

SECURITY TRANSFER AUSTRALIA PTY LTD PO BOX 535 APPLECROSS WA 6953 Ph: 08 93152333



alciol (cleaned) and all

## Sell confirmation

MARGARETS SUPER FUND 33 RIPLEY WAY DUNCRAIG WA 6023 Trade date: As at date: Settlement date: Confirmation number: Account number: Exchange: Registration type: HIN:

vielbouri

19/10/2017 31695489 NT1912732-002 ASX/Chi-X\* Broker Sponsored 0077726101

17/10/2017

17/10/2017

Registration Details: NUMARG PTY LTD <MARGARETS S/F A/C>, 33 RIPLEY WAY DUNCRAIG WA 6023

Tax invoice - please retain for tax purposes.

| We have sold | Code    | County Description                         | Average price per chare | Consideration |
|--------------|---------|--|-------------------------|---------------|
| Quantity     | Code    | Security Description                       | Average price per share | Consideration |
| 7,120        | AMI.ASX | AURELIA METALS LIMITED ORDINARY FULLY PAID | \$0.2800                | \$1,993.60    |
|              |         |  |                         |               |
|              |         | Brokerage                                  |                         | \$0.00        |
|              |         | includes GST                               |                         | \$0.00        |
|              |         | Total amount receivable                    |                         | \$1,993.60    |

AFSL No. 23 0704

| Contributing trac | les:           |          |                    |                |
|-------------------|----------------|----------|--------------------|----------------|
| Conf number       | Total quantity | Price    | Basis of quotation | Condition Code |
| 31695489          | 7,120          | \$0.2800 |                    |                |

If this confirmation does not correspond with your records please contact us within 48 hours, on 13 13 80 between 8am and 8pm (AEST), Monday to Friday.

#### Settlement instructions

All securities must be received by 9am AEST on the above settlement date. This transaction will be settled in accordance with your instructions as follows.

MARGARETS SUPER FUND 33 RIPLEY WAY DUNCRAIG WA 6023 Trade date: As at date: Settlement date: Confirmation number: Account number: Exchange: Registration type: HIN:

VIC 3001

16/10/2017 16/10/2017 18/10/2017 31646970 NT1912732-002 ASX/Chi-X\* Broker Sponsored 0077726101

Registration Details: NUMARG PTY LTD <MARGARETS S/F A/C>, 33 RIPLEY WAY DUNCRAIG WA 6023

Tax invoice - please retain for tax purposes.

| Quantity | Code    | Security Description                       | Average price per share | Consideration |
|----------|---------|--|-------------------------|---------------|
| 43,633   | AMI.ASX | AURELIA METALS LIMITED ORDINARY FULLY PAID | \$0.2800                | \$12,217.24   |
|          |         | Brokerage                                  |                         | \$19.95       |
|          |         | includes GST                               |                         | \$1.81        |
|          |         | Total amount receivable                    |                         | \$12,197.29   |

AFSL No. 23 0704

| Contributing trad | des:           |          |                    |                |
|-------------------|----------------|----------|--------------------|----------------|
| Conf number       | Total quantity | Price    | Basis of quotation | Condition Code |
| 31646970          | 43,633         | \$0.2800 |                    |                |

If this confirmation does not correspond with your records please contact us within 48 hours, on 13 13 80 between 8am and 8pm (AEST), Monday to Friday.

### Settlement instructions

All securities must be received by 9am AEST on the above settlement date. This transaction will be settled in accordance with your instructions as follows.



S67 CHESS HOLDING STATEMENT

For statement enquiries contact your CHESS Sponsor:

WEALTHHUB SECURITIES LIMITED GPO BOX 4545

C/O SETTLEMENTS MANAGER MELBOURNE, VIC 3001 200 756 528

| Holder ID Number (HIN):   | 0077726101 |
|---------------------------|------------|
| CHESS Sponsor's ID (PID): | 01227      |
| Statement Period:         | June 2018  |
| Page:                     | 1 of 1     |

### **BLT - ORDINARY FULLY PAID**

| Te        | Transaction Type  | Transaction ID   | Ex/Cum | Quantity |       | Holding |  |
|-----------|---|------------------|--------|----------|-------|---------|--|
|           |   |                  | Status | On       | Off   | Balance |  |
|           | Balance Brought Forward fro                                 | m 15 May 18      |        |          |       | 30000   |  |
| 27 Jun 18 | Movement of Securities due to<br>Purchase, Sale or Transfer | 001738H8783I5G00 | )      |          | 30000 | 0       |  |

### FOR YOUR INFORMATION

To obtain full terms and conditions of an Issuer's securities contact the Issuer's Registrar or the Issuer directly.

- For information about CHESS Depositary Interests (CDIs) and to obtain a free copy of the Financial Services Guide (FSG) or any supplementary FSG for CHESS Depositary Nominees Pty Ltd go to www.asx.com.au/cdis or phone 131 279.
- ASX Settlement may by law need to disclose information in CHESS Holdings to third parties.
- Do you have a small shareholding? Donate to Australian charities using ShareGift's brokerage-free service & receive tax deduction when over \$2. www.sharegiftaustralia.org.au
   *Refer overleaf for additional important information*

### Share Registry Details:

COMPUTERSHARE INVESTOR SERVICES PTY LTD GPO BOX 2975 MELBOURNE VIC 3001 Ph: 1300 307 613



### եկկերիկերիեր

202237 01227 NUMARG PTY LTD <MARGARETS S/F A/C> 33 RIPLEY WAY DUNCRAIG WA 6023

MARGARETS SUPER FUND 33 RIPLEY WAY DUNCRAIG WA 6023 Trade date: As at date: Settlement date: Confirmation number: Account number: Exchange: Registration type: HIN: 25/06/2018 25/06/2018 27/06/2018 38993617 NT1912732-002 ASX/Chi-X\* Broker Sponsored 0077726101

Registration Details: NUMARG PTY LTD <MARGARETS S/F A/C>, 33 RIPLEY WAY DUNCRAIG WA 6023

Tax invoice - please retain for tax purposes.

| We have sold | for you: |  |                         |  |
|--------------|----------|--|-------------------------|--|
| Quantity     | Code     | Security Description                             | Average price per share | Consideration  |
| 30,000       | BLT.ASX  | BENITEC BIOPHARMA LIMITED ORDINARY FULLY<br>PAID | \$0.1300                | \$3,900.00   |
|              |          | Brokerage  |                         | \$14.95  |
| X3           |          | includes GST                                     |                         | \$1.36   |
|              |          | Total amount receivable                          |                         | \$3,885.05   |
|              |          |  |                         | and the second state in the second state of the second |

#### **Contributing trades**


| Conf number | Total quantity | Price    | <b>Basis of quotation</b> | Condition Code |
|-------------|----------------|----------|---------------------------|----------------|
| 38993617    | 2,643          | \$0.1300 |                           | ХТ             |
| 38993617    | 27,357         | \$0.1300 |                           | -Sile.         |

#### All or part of this transaction has been crossed.

If this confirmation does not correspond with your records please contact us within 48 hours, on 13 13 80 between 8am and 8pm (AEST), Monday to Friday.

#### Settlement instructions

All securities must be received by 9am AEST on the above settlement date. This transaction will be settled in accordance with your instructions as follows.



Նիկերիկերիներիրիկորն

**33 RIPLEY WAY** DUNCRAIG WA 6023

01227 NUMARG PTY LTD <MARGARETS S/F A/C>

215369

S69**CHESS HOLDING STATEMEN** 

For statement enquiries contact your CHESS Sponsor:

WEALTHHUB SECURITIES LIMITED

GPO BOX 4545 C/O SETTLEMENTS MANAGER MELBOURNE, VIC 3001 **1300 756 528** 

Holder ID Number (HIN): 0077726101 CHESS Sponsor's ID (PID): 01227 Statement Period: May 2018 Page: 1 of 1

### **BLT - ORDINARY FULLY PAID**

| te        | Transaction Type  | Transaction ID  | Ex/Cum | Qua   | ntity | Holding |
|-----------|---|-----------------|--------|-------|-------|---------|
|           |   |                 | Status | On    | Off   | Balance |
|           | Balance Brought Forward fro                                 | m 29 Jun 17     |        |       |       | 10000   |
| 15 May 18 | Movement of Securities due to<br>Purchase, Sale or Transfer | 001738D57BOYBP0 | 0      | 20000 |       | 30000   |

### FOR YOUR INFORMATION

To obtain full terms and conditions of an Issuer's securities contact the Issuer's Registrar or the Issuer directly.

- For information about CHESS Depositary Interests (CDIs) and to obtain a free copy of the Financial Services Guide (FSG) or any supplementary FSG for CHESS Depositary Nominees Pty Ltd go to www.asx.com.au/cdis or phone 131 279.
- ASX Settlement may by law need to disclose information in CHESS Holdings to third parties.
- Do you have a small shareholding? Donate to Australian charities using ShareGift's brokerage-free service & receive tax deduction when over \$2. www.sharegiftaustralia.org.au Refer overleaf for additional important information



Share Registry Details:

COMPUTERSHARE INVESTOR SERVICES PTY LTD GPO BOX 2975 MELBOURNE VIC 3001 Ph: 1300 307 613

MARGARETS SUPER FUND 33 RIPLEY WAY DUNCRAIG WA 6023 Trade date: As at date: Settlement date: Confirmation number: Account number: Exchange: Registration type: HIN: 11/05/2018 11/05/2018 15/05/2018 37783408 NT1912732-002 ASX/Chi-X\* Broker Sponsored 0077726101

S70

Registration Details: NUMARG PTY LTD <MARGARETS S/F A/C>, 33 RIPLEY WAY DUNCRAIG WA 6023

Tax invoice - please retain for tax purposes.

|         | The second se |   |   |
|---------|---|---|---|
| Code    | Security Description  | Average price per share   | Consideration   |
| BLT.ASX | BENITEC BIOPHARMA LIMITED ORDINARY FULLY<br>PAID  | \$0.1700  | \$3,400.00  |
|         | Brokerage   |   | \$14.95   |
|         | includes GST  |   | \$1.36  |
|         | Total amount payable  |   | \$3,414.95  |
|         | Code<br>BLT.ASX   | BLT.ASX BENITEC BIOPHARMA LIMITED ORDINARY FULLY<br>PAID<br>Brokerage<br>includes GST | BLT.ASX       BENITEC BIOPHARMA LIMITED ORDINARY FULLY \$0.1700         PAID         Brokerage         includes GST |

### Contributing trades

| Conf number | Total quantity | Price    | Basis of quotation | Condition Code |
|-------------|----------------|----------|--------------------|----------------|
| 37783408    | 20.000         | \$0.1700 | XR                 |                |

If this confirmation does not correspond with your records please contact us within 48 hours, on 13 13 80 between 8am and 8pm (AEST), Monday to Friday.

#### **Payment options**

All proceeds must be received by 9am on the above settlement date. This transaction will be settled in accordance with your instructions.

| 2 | B  |     | E   |                   |     |     | Ē  | E    | С   |
|---|----|-----|-----|-------------------|-----|-----|----|------|-----|
|   | В  | T   | 0   | Ρ                 | н   | А   | R  | Μ    | А   |
| Ì | si | lei | nci | ng                | ger | nes | fo | r li | fe™ |
|   |    |     |     | 43 662<br>poratio |     |     |    |      |     |

նվիկվերինիսիսինիսի

205797 01227 NUMARG PTY LTD <MARGARETS S/F A/C> 33 RIPLEY WAY DUNCRAIG WA 6023

### S71 CHESS HOLDING STATEMENT

For statement enquiries contact your CHESS Sponsor:

WEALTHHUB SECURITIES LIMITED GPO BOX 4545 C/O SETTLEMENTS MANAGER MELBOURNE, VIC 3001

**1300 756 528** 

| 0077726101 |
|------------|
| 01227      |
| June 2017  |
| 1 of 1     |
|            |

### **BLT - ORDINARY FULLY PAID**

| Late      | Transaction Type   | Transaction ID   | Ex/Cum | Qua   | ntity | Holding |
|-----------|--|------------------|--------|-------|-------|---------|
|           |  |                  | Status | On    | Off   | Balance |
| 29 Jun 17 | Movement of Securities due to Purchase, Sale or Transfer | 01227N0003599L00 |        | 10000 |       | 10000   |

### FOR YOUR INFORMATION

To obtain full terms and conditions of an Issuer's securities contact the Issuer's Registrar or the Issuer directly.

- For information about CHESS Depositary Interests (CDIs) and to obtain a free copy of the Financial Services Guide (FSG) or any supplementary FSG for CHESS Depositary Nominees Pty Ltd go to www.asx.com.au/cdis or phone 131 279.
- ASX Settlement may by law need to disclose information in CHESS Holdings to third parties.
- Do you have a small shareholding? Donate to Australian charities using ShareGift's brokerage-free service & receive tax deduction when over \$2. www.sharegiftaustralia.org.au *Refer overleaf for additional important information*

### Share Registry Details:

COMPUTERSHARE INVESTOR SERVICES PTY LTD GPO BOX 2975 MELBOURNE VIC 3001 Ph: 1300 307 613



| BENITEC   | S72<br>CHESS HOLDING STATEMENT   |
|---|--|
| BIOPHARMA<br>silencing genes for life <sup>™</sup><br>ABN: 64 068 943 662<br>Place of Incorporation: WA | For statement enquiries contact<br>your CHESS Sponsor:<br>WEALTHHUB SECURITIES LIMITED<br>GPO BOX 4545<br>C/O SETTLEMENTS MANAGER<br>MELBOURNE, VIC 3001<br>2 1300 756 528 |
| <margaret a="" c="" f="" s="" selden=""><br/>33 RIPLEY WAY</margaret>                                   | Holder ID Number (HIN): 0059719190   |
| DUNCRAIG WA 6023  | CHESS Sponsor's ID (PID): 01227  |

# **BLT - ORDINARY FULLY PAID**

Statement Period:

Page:

| te        | Transaction Type  | Transaction ID   | Ex/Cum | Qua | ntity | Holding |
|-----------|---|------------------|--------|-----|-------|---------|
|           | in manifestation of the second                              |                  | Status | On  | Off   | Balance |
|           | Balance Brought Forward from                                | m 13 Apr 17      |        |     |       | 10000   |
| 29 Jun 17 | Movement of Securities due to<br>Purchase, Sale or Transfer | 01227N0003599L00 | )      |     | 10000 | 0       |

### FOR YOUR INFORMATION

To obtain full terms and conditions of an Issuer's securities contact the Issuer's Registrar or the Issuer directly.

- For information about CHESS Depositary Interests (CDIs) and to obtain a free copy of the Financial Services Guide (FSG) or any supplementary FSG for CHESS Depositary Nominees Pty Ltd go to www.asx.com.au/cdis or phone 131 279.
- ASX Settlement may by law need to disclose information in CHESS Holdings to third parties.
- Do you have a small shareholding? Donate to Australian charities using ShareGift's brokerage-free service & receive tax deduction when over \$2. www.sharegiftaustralia.org.au Refer overleaf for additional important information

### Share Registry Details:

COMPUTERSHARE INVESTOR SERVICES PTY LTD GPO BOX 2975 MELBOURNE VIC 3001 Ph: 1300 307 613

June 2017

1 of 1

| BENITEC   | S73<br>CHESS HOLDING STATEMENT   |
|---|--|
| BIOPHARMA<br>silencing genes for life™<br>ABN: 64 068 943 662<br>Place of Incorporation: WA | For statement enquiries contact<br>your CHESS Sponsor:<br>WEALTHHUB SECURITIES LIMITED |
| LIIIIIIIIIIIIIIIIIIIIIIIIIIIIIIIIIIIII  | GPO BOX 4545<br>C/O SETTLEMENTS MANAGER<br>MELBOURNE, VIC 3001<br>201<br>1300 756 528  |
| <margaret 0<br="" a="" f="" s="" selden="">33 RIPLEY WAY</margaret>                         | > Holder ID Number (HIN): 0059719190   |
| DUNCRAIG WA 6023  | CHESS Sponsor's ID (PID): 01227  |
|   | Statement Period: April 2017   |
|   | Page: 1 of 1   |

| - ste     | Transaction Type  | Transaction ID   | Ex/Cum | Quar  | ntity | Holding |
|-----------|---|------------------|--------|-------|-------|---------|
|           |   |                  | Status | On    | Off   | Balance |
| 13 Apr 17 | Movement of Securities due to<br>Purchase, Sale or Transfer | 001737A37AZUCS00 |        | 10000 |       | 10000   |

### FOR YOUR INFORMATION

- To obtain full terms and conditions of an Issuer's securities contact the Issuer's Registrar or the Issuer directly.
- For information about CHESS Depositary Interests (CDIs) and to obtain a free copy of the Financial Services Guide (FSG) or any supplementary FSG for CHESS Depositary Nominees Pty Ltd go to www.asx.com.au/cdis or phone 131 279.
- ASX Settlement may by law need to disclose information in CHESS Holdings to third parties.
- To you have a small shareholding? Donate to Australian charities using ShareGift's brokerage-free service & receive tax deduction when over \$2. www.sharegiftaustralia.org.au Refer overleaf for additional important information

### Share Registry Details:

COMPUTERSHARE INVESTOR SERVICES PTY LTD GPO BOX 2975 MELBOURNE VIC 3001 Ph: 1300 307 613





WealthHub Securities Limited ABN 83 089 718 249 AFSL No. 23 0704 GPO Box 4545 Telephone 13 13 80 Melbourne nabtrade.com.au VIC 3001 S74

## **Buy confirmation**

MARGARET SELDEN S/F 33 RIPLEY WAY DUNCRAIG WA 6023 Trade date: As at date: Settlement date: Confirmation number: Account number: Exchange: Registration type: HIN: 11/04/2017 11/04/2017 13/04/2017 27201084 NT1295623-002 ASX/Chi-X\* Broker Sponsored 0059719190

Registration Details: MS MARGARET ANN SELDEN <MARGARET SELDEN S/F A/C>, 33 RIPLEY WAY DUNCRAIG WA 6023

#### Tax invoice - please retain for tax purposes.

| Quantity | Code    | Security Description                             | Average price per share | Consideration |
|----------|---------|--|-------------------------|---------------|
| 10,000   | BLT.ASX | BENITEC BIOPHARMA LIMITED ORDINARY FULLY<br>PAID | \$0.2000                | \$2,000.00    |
|          |         | Brokerage  |                         | \$14.95       |
|          |         | includes GST                                     |                         | \$1.36        |
|          |         | Total amount payable                             |                         | \$2,014.95    |

| Contributing trac | les:           |          |                    |                |
|-------------------|----------------|----------|--------------------|----------------|
| Conf number       | Total quantity | Price    | Basis of quotation | Condition Code |
| 27201084          | 10,000         | \$0.2000 |                    |                |

If this confirmation does not correspond with your records please contact us within 48 hours, on 13 13 80 between 8am and 8pm (AEST), Monday to Friday.

#### **Payment options**

All proceeds must be received by 9am on the above settlement date. This transaction will be settled in accordance with your instructions.

\* WealthHub Securities is a Market Participant of both the Australian Securities Exchange Limited (ASX) and Chi-X Australia Pty Ltd (Chi-X). As such, your transaction may have been executed on one or both of these exchanges.

The nabtrade service (nabtrade) is provided by WealthHub Securities Limited ABN 83 089 718 249, AFSL No. 230704 (WealthHub Securities). WealthHub Securities is a Market Participant under the ASIC Market Integrity Rules and a wholly owned subsidiary of National Australia Bank Limited ABN 12 004 044 937, AFSL No. 230686 (NAB). NAB doesn't guarantee its subsidiaries obligations or performance, or the products or services its subsidiaries offer. © National Australia Bank Limited

ABN: 13 163 488 631 Place of Incorporation: VIC

### S75 CHESS HOLDING STATEMENT

For statement enquiries contact your CHESS Sponsor:

WEALTHHUB SECURITIES LIMITED GPO BOX 4545

C/O SETTLEMENTS MANAGER MELBOURNE, VIC 3001 1300 756 528

| Holder ID Number (HIN):   | 0077726101 |
|---------------------------|------------|
| CHESS Sponsor's ID (PID): | 01227      |
| Statement Period:         | June 2018  |
| Page:                     | 1 of 1     |

## երիկելիկելելելորիկելե

202237 01227 NUMARG PTY LTD <MARGARETS S/F A/C> 33 RIPLEY WAY DUNCRAIG WA 6023

### **BWX - ORDINARY FULLY PAID**

| te        | Transaction Type  | Transaction ID  | Ex/Cum | Qua | ntity | Holding |  |
|-----------|---|-----------------|--------|-----|-------|---------|--|
|           | <i>H</i>  |                 | Status | On  | Off   | Balance |  |
|           | Balance Brought Forward fro                                 | m 10 May 18     |        |     |       | 1500    |  |
| 14 Jun 18 | Movement of Securities due to<br>Purchase, Sale or Transfer | 001738G57C6CDP0 | 0      |     | 1500  | 0       |  |

### FOR YOUR INFORMATION

To obtain full terms and conditions of an Issuer's securities contact the Issuer's Registrar or the Issuer directly.

- For information about CHESS Depositary Interests (CDIs) and to obtain a free copy of the Financial Services Guide (FSG) or any supplementary FSG for CHESS Depositary Nominees Pty Ltd go to www.asx.com.au/cdis or phone 131 279.
- ASX Settlement may by law need to disclose information in CHESS Holdings to third parties.
- Do you have a small shareholding? Donate to Australian charities using ShareGift's brokerage-free service & receive tax deduction when over \$2. www.sharegiftaustralia.org.au
   *Refer overleaf for additional important information*

### Share Registry Details:

LINK MARKET SERVICES LIMITED LOCKED BAG A14, SYDNEY SOUTH NSW 1235 Ph: 02 82807111



MARGARETS SUPER FUND 33 RIPLEY WAY DUNCRAIG WA 6023 Trade date: As at date: Settlement date: Confirmation number: Account number: Exchange: Registration type: HIN:

Registration Details: NUMARG PTY LTD <MARGARETS S/F A/C>, 33 RIPLEY WAY DUNCRAIG WA 6023 12/06/2018 12/06/2018 14/06/2018 38609644 NT1912732-002 ASX/Chi-X\* Broker Sponsored 0077726101

Tax invoice - please retain for tax purposes.

| Quantity | Code    | Security Description            | Average price per share | Consideration |
|----------|---------|---------------------------------|-------------------------|---------------|
| 1,500    | BWX.ASX | BWX LIMITED ORDINARY FULLY PAID | \$5.9400                | \$8,910.00    |
|          |         | Brokerage                       |                         | \$19.95       |
|          |         | includes GST                    |                         | \$1.81        |
|          |         | Total amount receivable         |                         | \$8,890.05    |

| Contributing trac | des:           |          |                    |                |
|-------------------|----------------|----------|--------------------|----------------|
| Conf number       | Total quantity | Price    | Basis of quotation | Condition Code |
| 38609644          | 1,500          | \$5.9400 |                    |                |

if this confirmation does not correspond with your records please contact us within 48 hours, on 13 13 80 between 8am and 8pm (AEST), Monday to Friday.

### Settlement instructions

All securities must be received by 9am AEST on the above settlement date. This transaction will be settled in accordance with your instructions as follows.

| ABN: 13 163 488 631<br>Place of Incorporation: VIC                              | S77<br>CHESS HOLDING STATEMENT  |
|---|---|
| <b>1-1111-111111111111111111111111111111</b>                                    | For statement enquiries contact<br>your CHESS Sponsor:<br>WEALTHHUB SECURITIES LIMITED<br>GPO BOX 4545<br>C/O SETTLEMENTS MANAGER<br>MELBOURNE, VIC 3001<br>2011 1300 756 528 |
| NUMARG PTY LTD<br><margarets a="" c="" f="" s=""><br/>33 RIPLEY WAY</margarets> | Holder ID Number (HIN): 0077726101  |
| DUNCRAIG WA 6023  | CHESS Sponsor's ID (PID): 01227   |
|   | Statement Period: May 2018  |
|   | Page: 1 of 1  |

### **BWX - ORDINARY FULLY PAID**

| te        | Transaction Type  | Transaction ID   | Ex/Cum | Qua  | ntity | Holding |
|-----------|---|------------------|--------|------|-------|---------|
|           |   |                  | Status | On   | Off   | Balance |
| 10 May 18 | Movement of Securities due to<br>Purchase, Sale or Transfer | 001738D07AB6TW00 |        | 1500 |       | 1500    |

### FOR YOUR INFORMATION

To obtain full terms and conditions of an Issuer's securities contact the Issuer's Registrar or the Issuer directly.

- For information about CHESS Depositary Interests (CDIs) and to obtain a free copy of the Financial Services Guide (FSG) or any supplementary FSG for CHESS Depositary Nominees Pty Ltd go to www.asx.com.au/cdis or phone 131 279.
- Do you have a small shareholding? Donate to Australian charities using ShareGift's brokerage-free service & receive tax deduction when over \$2. www.sharegiftaustralia.org.au
   Refer overleaf for additional important information



### Share Registry Details:

LINK MARKET SERVICES LIMITED LOCKED BAG A14, SYDNEY SOUTH NSW 1235 Ph: 02 82807111

alcie) teste sale a la maie

## **Buy confirmation**

MARGARETS SUPER FUND 33 RIPLEY WAY DUNCRAIG WA 6023 Trade date: As at date: Settlement date: Confirmation number: Account number: Exchange: Registration type: HIN: 08/05/2018 08/05/2018 10/05/2018 37632087 NT1912732-002 ASX/Chi-X\* Broker Sponsored 0077726101

Registration Details: NUMARG PTY LTD <MARGARETS S/F A/C>, 33 RIPLEY WAY DUNCRAIG WA 6023

Tax invoice - please retain for tax purposes.

| We have bou | gint for you. |                                 | and the second se | and the second |
|-------------|---------------|---------------------------------|---|--|
| Quantity    | Code          | Security Description            | Average price per share   | Consideration  |
| 1,500       | BWX.ASX       | BWX LIMITED ORDINARY FULLY PAID | \$5.0700  | \$7,605.00   |
|             |               | Brokerage                       |   | \$19.95  |
|             |               | includes GST                    |   | \$1.81   |
|             |               | Total amount payable            |   | \$7,624.95   |

| Contributing trad | des:           |          |                    |                |
|-------------------|----------------|----------|--------------------|----------------|
| Conf number       | Total quantity | Price    | Basis of quotation | Condition Code |
| 37632087          | 1,500          | \$5.0700 |                    |                |

if this confirmation does not correspond with your records please contact us within 48 hours, on 13 13 80 between 8am and 8pm (AEST), Monday to Friday.

### **Payment options**

All proceeds must be received by 9am on the above settlement date. This transaction will be settled in accordance with your instructions.

| ABN: 13 163 488 631<br>Place of Incorporation: VIC            | S79<br>CHESS HOLDING STATEMENT   |
|---|--|
| LIULI IIIIIIIIIIIIIIIIIIIIIIIIIIIIIIIII                       | For statement enquiries contact<br>your CHESS Sponsor:<br>WEALTHHUB SECURITIES LIMITED<br>GPO BOX 4545<br>C/O SETTLEMENTS MANAGER<br>MELBOURNE, VIC 3001<br>1300 756 528 |
| <margarets a="" c="" f="" s=""><br/>33 RIPLEY WAY</margarets> | Holder ID Number (HIN): 0077726101   |
| DUNCRAIG WA 6023  | CHESS Sponsor's ID (PID): 01227  |
|   | Statement Period: March 2018   |
|   | Page: 1 of 1   |
| BWX - ORDINAR   | Y FULLY PAID   |

| Tte       | Transaction Type  | Transaction ID   | Ex/Cum | Qua | ntity | Holding |
|-----------|---|------------------|--------|-----|-------|---------|
|           |   |                  | Status | On  | Off   | Balance |
|           | Balance Brought Forward from                                | m 09 Nov 17      |        |     |       | 1000    |
| 08 Mar 18 | Movement of Securities due to<br>Purchase, Sale or Transfer | 001738677CIZ2400 |        |     | 1000  | 0       |

### FOR YOUR INFORMATION

- To obtain full terms and conditions of an Issuer's securities contact the Issuer's Registrar or the Issuer directly.
- For information about CHESS Depositary Interests (CDIs) and to obtain a free copy of the Financial Services Guide (FSG) or any supplementary FSG for CHESS Depositary Nominees Pty Ltd go to www.asx.com.au/cdis or phone 131 279.
- Do you have a small shareholding? Donate to Australian charities using ShareGift's brokerage-free service & receive tax deduction when over \$2. www.sharegiftaustralia.org.au
   *Refer overleaf for additional important information*

### Share Registry Details:

LINK MARKET SERVICES LIMITED LOCKED BAG A14, SYDNEY SOUTH NSW 1235 Ph: 02 82807111



MARGARETS SUPER FUND 33 RIPLEY WAY DUNCRAIG WA 6023 Trade date: As at date: Settlement date: Confirmation number: Account number: Exchange: Registration type: HIN:

vielbourne

Inglottigicie teolititigiu

06/03/2018 06/03/2018 08/03/2018 35942216 NT1912732-002 ASX/Chi-X\* Broker Sponsored 0077726101

Registration Details: NUMARG PTY LTD <MARGARETS S/F A/C>, 33 RIPLEY WAY DUNCRAIG WA 6023

Tax invoice - please retain for tax purposes.

| Quantity | Code    | Security Description            | Average price per share | Consideration |
|----------|---------|---------------------------------|-------------------------|---------------|
| 1,000    | BWX.ASX | BWX LIMITED ORDINARY FULLY PAID | \$5.1300                | \$5,130.00    |
|          |         | Brokerage                       |                         | \$19.95       |
|          |         | includes GST                    |                         | \$1.81        |
|          |         | Total amount receivable         |                         | \$5,110.05    |

| Contributing trades: |                |          |                    |                |
|----------------------|----------------|----------|--------------------|----------------|
| Conf number          | Total quantity | Price    | Basis of quotation | Condition Code |
| 35942216             | 1,000          | \$5.1300 | XD                 |                |

1

if this confirmation does not correspond with your records please contact us within 48 hours, on 13 13 80 between 8am and 8pm (AEST), Monday to Friday.

#### Settlement instructions

All securities must be received by 9am AEST on the above settlement date. This transaction will be settled in accordance with your instructions as follows.

## **Buy confirmation**

MARGARETS SUPER FUND **33 RIPLEY WAY DUNCRAIG WA 6023** 

Trade date: As at date: Settlement date: **Confirmation number:** Account number: Exchange: **Registration type:** HIN:

letbourne

VIC 3001

algiolt relate to an rall

07/11/2017 07/11/2017 09/11/2017 32337454 NT1912732-002 ASX/Chi-X\* **Broker Sponsored** 

**S81** 

**Registration Details:** NUMARG PTY LTD <MARGARETS S/F A/C>, **33 RIPLEY WAY** DUNCRAIG WA 6023

0077726101

Tax invoice - please retain for tax purposes.

| We have bou | ght for you: |                                 |                         |               |
|-------------|--------------|---------------------------------|-------------------------|---------------|
| Quantity    | Code         | Security Description            | Average price per share | Consideration |
| 1,000       | BWX.ASX      | BWX LIMITED ORDINARY FULLY PAID | \$6.9100                | \$6,910.00    |
|             |              | Brokerage                       |                         | \$19.95       |
|             |              | includes GST                    |                         | \$1.81        |
|             |              | Total amount payable            |                         | \$6,929.95    |

AFSL No. 23 0704

| Contributing trac | les:           |          |                    |                |
|-------------------|----------------|----------|--------------------|----------------|
| Conf number       | Total quantity | Price    | Basis of quotation | Condition Code |
| 32337454          | 1,000          | \$6.9100 | XE                 |                |

if this confirmation does not correspond with your records please contact us within 48 hours, on 13 13 80 between 8am and 8pm (AEST), Monday to Friday.

#### **Payment options**

All proceeds must be received by 9am on the above settlement date. This transaction will be settled in accordance with your instructions.

| ABN: 13 163 488 631<br>Place of Incorporation: VIC            | S82<br>CHESS HOLDING STATEMENT  |
|---|---|
| IIIIIIIIIIIIIIIIIIIIIIIIIIIIIIIIIIII                          | For statement enquiries contact<br>your CHESS Sponsor:<br>WEALTHHUB SECURITIES LIMITED<br>GPO BOX 4545<br>C/O SETTLEMENTS MANAGER<br>MELBOURNE, VIC 3001<br>2011 1300 756 528 |
| <margarets a="" c="" f="" s=""><br/>33 RIPLEY WAY</margarets> | Holder ID Number (HIN): 0077726101  |
| DUNCRAIG WA 6023  | CHESS Sponsor's ID (PID): 01227   |
|   | Statement Period: November 2017   |
|   | Page: 1 of 1  |
|   |   |

### **BWX - ORDINARY FULLY PAID**

| ıte       | Transaction Type   | Transaction ID  | Ex/Cum | Quar | ntity | Hc ng   |
|-----------|--|-----------------|--------|------|-------|---------|
|           |  |                 | Status | On   | Off   | Balance |
| 09 Nov 17 | Movement of Securities due to Purchase, Sale or Transfer | 001737V37EX8NR0 | 0      | 1000 |       | 1000    |

### FOR YOUR INFORMATION

To obtain full terms and conditions of an Issuer's securities contact the Issuer's Registrar or the Issuer directly.

- For information about CHESS Depositary Interests (CDIs) and to obtain a free copy of the Financial Services Guide (FSG) or any supplementary FSG for CHESS Depositary Nominees Pty Ltd go to www.asx.com.au/cdis or phone 131 279.
- ASX Settlement may by law need to disclose information in CHESS Holdings to third parties.
- Do you have a small shareholding? Donate to Australian charities using ShareGift's brokerage-free service & receive tax deduction when over \$2. www.sharegiftaustralia.org.au
   *Refer overleaf for additional important information*

### Share Registry Details:

LINK MARKET SERVICES LIMITED LOCKED BAG A14, SYDNEY SOUTH NSW 1235 Ph: 02 82807111





ABN: 53 164 301 197 Place of Incorporation: VIC

## CHESS HOLDING STATEMENT

For statement enquiries contact your CHESS Sponsor:

WEALTHHUB SECURITIES LIMITED

GPO BOX 4545 C/O SETTLEMENTS MANAGER MELBOURNE, VIC 3001 200 756 528

Holder ID Number (HIN):0077726101CHESS Sponsor's ID (PID):01227Statement Period:June 2018Page:1 of 1

### **1,111,1,11,11,1,1,1,1,1,1,1,11,11,1,1,1** 202237 01227

NUMARG PTY LTD <MARGARETS S/F A/C> 33 RIPLEY WAY DUNCRAIG WA 6023

### **CAT - ORDINARY FULLY PAID**

| e         | Transaction Type  | Transaction ID   | Ex/Cum | Qua   | ntity | Holding |
|-----------|---|------------------|--------|-------|-------|---------|
|           |   |                  | Status | On    | Off   | Balance |
| 06 Jun 18 | Movement of Securities due to<br>Purchase, Sale or Transfer | 001738F77BEEYG00 |        | 10000 |       | 10000   |

### FOR YOUR INFORMATION

To obtain full terms and conditions of an Issuer's securities contact the Issuer's Registrar or the Issuer directly.

- For information about CHESS Depositary Interests (CDIs) and to obtain a free copy of the Financial Services Guide (FSG) or any supplementary FSG for CHESS Depositary Nominees Pty Ltd go to www.asx.com.au/cdis or phone 131 279.
- ASX Settlement may by law need to disclose information in CHESS Holdings to third parties.
- This statement shows details of your beneficial ownership to securities registered in the name of CHESS Depositary Nominees Pty Ltd

### Refer overleaf for additional important information

### Share Registry Details:

COMPUTERSHARE INVESTOR SERVICES PTY LTD GPO BOX 2975 MELBOURNE VIC 3001 Ph: 1300 850 505



Issued By: ASX Settlement Pty Limited | ABN 49 008 504 532 | PO Box H227, Australia Square, Sydney NSW 1215

## Buy confirmation

MARGARETS SUPER FUND 33 RIPLEY WAY DUNCRAIG WA 6023 Trade date: As at date: Settlement date: Confirmation number: Account number: Exchange: Registration type: HIN:

Registration Details: NUMARG PTY LTD <MARGARETS S/F A/C>, 33 RIPLEY WAY DUNCRAIG WA 6023 04/06/2018 04/06/2018 06/06/2018 38391484 NT1912732-002 ASX/Chi-X\* Broker Sponsored 0077726101

Tax invoice - please retain for tax purposes.

| Quantity | Code    | Security Description                                    | Average price per share | Consideration |
|----------|---------|---|-------------------------|---------------|
| 10,000   | CAT.ASX | CATAPULT GROUP INTERNATIONAL LTD ORDINARY<br>FULLY PAID | \$1.3100                | \$13,100.00   |
|          |         | Brokerage   |                         | \$19.95       |
|          |         | includes GST  |                         | \$1.81        |
|          |         | Total amount payable                                    |                         | \$13,119.95   |

### Contributing trades

| Conf number | Total quantity | Price    | Basis of quotation | Condition Code |
|-------------|----------------|----------|--------------------|----------------|
| 38391484    | 10.000         | \$1.3100 |                    |                |

If this confirmation does not correspond with your records please contact us within 48 hours, on 13 13 80 between 8am and 8pm (AEST), Monday to Friday.

#### **Payment options**

All proceeds must be received by 9am on the above settlement date. This transaction will be settled in accordance with your instructions.

## CHESS HOLDING STATEMEN

S85

For statement enquiries contact your CHESS Sponsor:

WEALTHHUB SECURITIES LIMITED

GPO BOX 4545 C/O SETTLEMENTS MANAGER MELBOURNE, VIC 3001

**1300 756 528** 

| Holder ID Number (HIN):   | 0045118649 |
|---------------------------|------------|
| CHESS Sponsor's ID (PID): | 01227      |
| Statement Period:         | April 2018 |
| Page:                     | 1 of 1     |

## 

### **CYB - CDI 1:1 FOREIGN EXEMPT LSE**

| ()e       | Transaction Type  | Transaction ID   | Ex/Cum | Qua  | ntity | Holding |
|-----------|---|------------------|--------|------|-------|---------|
| _         |   |                  | Status | On   | Off   | Balance |
| 19 Apr 18 | Movement of Securities due to<br>Purchase, Sale or Transfer | 001738A977XQVP00 |        | 1500 |       | 1500    |

### FOR YOUR INFORMATION

- To obtain full terms and conditions of an Issuer's securities contact the Issuer's Registrar or the Issuer directly.
- For information about CHESS Depositary Interests (CDIs) and to obtain a free copy of the Financial Services Guide (FSG) or any supplementary FSG for CHESS Depositary Nominees Pty Ltd go to www.asx.com.au/cdis or phone 131 279.
- ASX Settlement may by law need to disclose information in CHESS Holdings to third parties.
- This statement shows the details of your beneficial interest in financial products held in
- the name of CHESS Depositary Nominees Pty Ltd

### Refer overleaf for additional important information

### Share Registry Details:

COMPUTERSHARE INVESTOR SERVICES PTY LTD GPO BOX 2975 MELBOURNE VIC 3001 Within Australia: 1800 764 308 Outside Australia: 03 9415 4142



Issued By: ASX Settlement Pty Limited | ABN 49 008 504 532 | PO Box H227, Australia Square, Sydney NSW 1215

## Buy confirmation

MS MARGARET ANN SELDEN 33 RIPLEY WAY DUNCRAIG WA 6023 Trade date: As at date: Settlement date: Confirmation number: Account number: Exchange: Registration type: HIN:

leidourr

17/04/2018 17/04/2018 19/04/2018 37066944 NT1124772-002 ASX/Chi-X\* Broker Sponsored 0045118649

Registration Details: MS MARGARET ANN SELDEN, 33 RIPLEY WAY DUNCRAIG WA 6023

Tax invoice - please retain for tax purposes.

| Quantity | Code    | Security Description                | Average price per share | Consideration |
|----------|---------|-------------------------------------|-------------------------|---------------|
| 1,500    | CYB.ASX | CYBG PLC CDI 1:1 FOREIGN EXEMPT LSE | \$5.5600                | \$8,340.00    |
|          |         | Brokerage                           |                         | \$19.95       |
|          |         | includes GST                        |                         | \$1.81        |
|          |         | Total amount payable                |                         | \$8,359.95    |

| Contributing trad | des:           |          |                    |                |
|-------------------|----------------|----------|--------------------|----------------|
| Conf number       | Total quantity | Price    | Basis of quotation | Condition Code |
| 37066944          | 1,500          | \$5.5600 |                    |                |

#### **Payment options**

All proceeds must be received by 9am on the above settlement date. This transaction will be settled in accordance with your instructions.

## **Fortescue Metals Group Ltd**

երիկվորիկվորիներինների

01227 NUMARG PTY LTD <MARGARETS S/F A/C>

33 RIPLEY WAY DUNCRAIG WA 6023

227288

A.C.N. 002 594 872 State of Incorporation/Registration: NSW



For statement enquiries contact your CHESS Sponsor:

WEALTHHUB SECURITIES LIMITED

GPO BOX 4545 C/O SETTLEMENTS MANAGER MELBOURNE, VIC 3001

1300 756 528

| Holder ID Number (HIN):   | 0077726101 |
|---------------------------|------------|
| CHESS Sponsor's ID (PID): | 01227      |
| Statement Period:         | March 2018 |
| Page:                     | 1 of 1     |

| FMG - ORDINARY FULLY PAID |   |                 |        |          |     |         |
|---------------------------|---|-----------------|--------|----------|-----|---------|
| te                        | Transaction Type  | Transaction ID  | Ex/Cum | Quantity |     | Holding |
|                           |   |                 | Status | On       | Off | Balance |
|                           | Balance Brought Forward fro                                 | m 10 Nov 17     |        |          |     | 1000    |
| 29 Mar 18                 | Movement of Securities due to<br>Purchase, Sale or Transfer | 0017388878AK1A0 | 0      | 1500     |     | 2500    |

### FOR YOUR INFORMATION

To obtain full terms and conditions of an Issuer's securities contact the Issuer's Registrar or the Issuer directly.

- For information about CHESS Depositary Interests (CDIs) and to obtain a free copy of the Financial Services Guide (FSG) or any supplementary FSG for CHESS Depositary Nominees Pty Ltd go to www.asx.com.au/cdis or phone 131 279.
- ASX Settlement may by law need to disclose information in CHESS Holdings to third parties.
- Do you have a small shareholding? Donate to Australian charities using ShareGift's brokerage-free service & receive tax deduction when over \$2. www.sharegiftaustralia.org.au Refer overleaf for additional important information



Share Registry Details:

LINK MARKET SERVICES LIMITED LOCKED BAG A14, SYDNEY SOUTH NSW 1235 Ph: 02 82807111

Issued By: ASX Settlement Pty Limited | ABN 49 008 504 532 | PO Box H227, Australia Square, Sydney NSW 1215

elbouri

S88

## **Buy confirmation**

MARGARETS SUPER FUND 33 RIPLEY WAY DUNCRAIG WA 6023

Trade date: As at date: Settlement date: Confirmation number: Account number: Exchange: Registration type: HIN: 27/03/2018 27/03/2018 29/03/2018 36519723 NT1912732-002 ASX/Chi-X\* Broker Sponsored 0077726101

Registration Details: NUMARG PTY LTD <MARGARETS S/F A/C>, 33 RIPLEY WAY DUNCRAIG WA 6023

Tax invoice - please retain for tax purposes.

| We have bought for you: |               |  |  |  |  |
|-------------------------|---------------|--|--|--|--|
| Average price per share | Consideration |  |  |  |  |
| LLY \$4.5000            | \$6,750.00    |  |  |  |  |
|                         | \$19.95       |  |  |  |  |
|                         | \$1.81        |  |  |  |  |
|                         | \$6,769.95    |  |  |  |  |
|                         |               |  |  |  |  |

#### Contributing trade

| contributing trac | les.           |          |                    |  |
|-------------------|----------------|----------|--------------------|--|
| Conf number       | Total quantity | Price    | Basis of quotation | Condition Code   |
| 36519723          | 1,500          | \$4.5000 | XD                 | Contraction (New York, New York, |

If this confirmation does not correspond with your records please contact us within 48 hours, on 13 13 80 between 8am and 8pm (AEST), Monday to Friday.

#### **Payment options**

All proceeds must be received by 9am on the above settlement date. This transaction will be settled in accordance with your instructions.

MARGARETS SUPER FUND 33 RIPLEY WAY DUNCRAIG WA 6023 Trade date: As at date: Settlement date: Confirmation number: Account number: Exchange: Registration type: HIN:

DOUM

VIC 3001

08/11/2017 08/11/2017 10/11/2017 32363665 NT1912732-002 ASX/Chi-X\* Broker Sponsored 0077726101

Registration Details: NUMARG PTY LTD <MARGARETS S/F A/C>, 33 RIPLEY WAY DUNCRAIG WA 6023

Tax invoice - please retain for tax purposes.

| Quantity | Code    | Security Description                              | Average price per share | Consideration |
|----------|---------|---|-------------------------|---------------|
| 1,000    | FMG.ASX | FORTESCUE METALS GROUP LTD ORDINARY FULLY<br>PAID |                         | \$4,920.00    |
|          |         | Brokerage   |                         | \$14.95       |
|          |         | includes GST                                      |                         | \$1.36        |
|          |         | Total amount payable                              |                         | \$4,934.95    |

AFSL No. 23 0704

### Contributing trades:

| and the second |                |          | and the second | and the second se |
|--|----------------|----------|--|---|
| Conf number  | Total quantity | Price    | Basis of quotation   | Condition Code  |
| 32363665   | 1,000          | \$4.9200 |  |   |

If this confirmation does not correspond with your records please contact us within 48 hours, on 13 13 80 between 8am and 8pm (AEST), Monday to Friday.

#### **Payment options**

All proceeds must be received by 9am on the above settlement date. This transaction will be settled in accordance with your instructions.

## **Fortescue Metals Group Ltd**

A.C.N. 002 594 872 State of Incorporation/Registration: NSW

եկկելվերեեւելորկել

33 RIPLEY WAY DUNCRAIG WA 6023

01227 NUMARG PTY LTD <MARGARETS S/F A/C>

157758



For statement enquiries contact your CHESS Sponsor:

WEALTHHUB SECURITIES LIMITED GPO BOX 4545

C/O SETTLEMENTS MANAGER MELBOURNE, VIC 3001 1300 756 528

| 0077726101   |  |
|--------------|--|
| 01227        |  |
| November 201 |  |
| 1 of 1       |  |
|              |  |

| FMG - ORDINARY FULLY I | PAID |
|------------------------|------|
|------------------------|------|

| ite       | Transaction Type  | Transaction ID   | Ex/Cum | Qua  | ntity | Hc ing  |
|-----------|---|------------------|--------|------|-------|---------|
|           |   |                  | Status | On   | Off   | Balance |
| 10 Nov 17 | Movement of Securities due to<br>Purchase, Sale or Transfer | 001737V47BPA8600 |        | 1000 |       | 1000    |

### FOR YOUR INFORMATION

To obtain full terms and conditions of an Issuer's securities contact the Issuer's Registrar or the Issuer directly.

- For information about CHESS Depositary Interests (CDIs) and to obtain a free copy of the Financial Services Guide (FSG) or any supplementary FSG for CHESS Depositary Nominees Pty Ltd go to www.asx.com.au/cdis or phone 131 279.
- ASX Settlement may by law need to disclose information in CHESS Holdings to third parties.
- Do you have a small shareholding? Donate to Australian charities using ShareGift's brokerage-free service & receive tax deduction when over \$2. www.sharegiftaustralia.org.au

Refer overleaf for additional important information



Share Registry Details:

LINK MARKET SERVICES LIMITED LOCKED BAG A14, SYDNEY SOUTH NSW 1235 Ph: 02 82807111

Issued By: ASX Settlement Pty Limited | ABN 49 008 504 532 | PO Box H227, Australia Square, Sydney NSW 1215

## **Gold Road Resources Limited**

ABN: 13 109 289 527 Place of Incorporation: WA



For statement enquiries contact your CHESS Sponsor:

## WEALTHHUB SECURITIES LIMITED

GPO BOX 4545 C/O SETTLEMENTS MANAGER MELBOURNE, VIC 3001

**1300 756 528** 

| Holder ID Number (HIN):   | 007772610 |  |
|---------------------------|-----------|--|
| CHESS Sponsor's ID (PID): | 01227     |  |
| Statement Period:         | June 2018 |  |
| Page:                     | 1 of 1    |  |

## եկկկղիիկոիներիորիիրդե

202237 01227 NUMARG PTY LTD <MARGARETS S/F A/C> 33 RIPLEY WAY DUNCRAIG WA 6023

## **GOR - ORDINARY FULLY PAID**

| ite       | Transaction Type  | Transaction ID   | Ex/Cum | Qua  | ntity | Holding |
|-----------|---|------------------|--------|------|-------|---------|
|           |   |                  | Status | On   | Off   | Balance |
|           | Balance Brought Forward from                                | m 12 Oct 17      |        |      |       | 50000   |
| 20 Jun 18 | Movement of Securities due to<br>Purchase, Sale or Transfer | 001738H179L7A400 | )      | 5300 |       | 55300   |

### FOR YOUR INFORMATION

To obtain full terms and conditions of an Issuer's securities contact the Issuer's Registrar or the Issuer directly.

- For information about CHESS Depositary Interests (CDIs) and to obtain a free copy of the Financial Services Guide (FSG) or any supplementary FSG for CHESS Depositary Nominees Pty Ltd go to www.asx.com.au/cdis or phone 131 279.
- ASX Settlement may by law need to disclose information in CHESS Holdings to third parties.
- Do you have a small shareholding? Donate to Australian charities using ShareGift's brokerage-free service & receive tax deduction when over \$2. www.sharegiftaustralia.org.au Refer overleaf for additional important information

### Share Registry Details:

COMPUTERSHARE INVESTOR SERVICES PTY LTD GPO BOX D182 PERTH WA 6840 Ph: 1300 557 010



MARGARETS SUPER FUND 33 RIPLEY WAY DUNCRAIG WA 6023 Trade date: As at date: Settlement date: Confirmation number: Account number: Exchange: Registration type: HIN: 18/06/2018 18/06/2018 20/06/2018 38773640 NT1912732-002 ASX/Chi-X\* Broker Sponsored 0077726101

Registration Details: NUMARG PTY LTD <MARGARETS S/F A/C>, 33 RIPLEY WAY DUNCRAIG WA 6023

Tax invoice - please retain for tax purposes.

| Quantity | Code    | Security Description                               | Average price per share | Consideration |
|----------|---------|--|-------------------------|---------------|
| 5,300    | GOR.ASX | GOLD ROAD RESOURCES LIMITED ORDINARY<br>FULLY PAID | \$0.7500                | \$3,975.00    |
|          |         | Brokerage  |                         | \$14.95       |
|          |         | includes GST                                       |                         | \$1.36        |
|          |         | Total amount payable                               |                         | \$3,989.95    |

#### Contributing trades

| Conf number | Total quantity | Price    | Basis of quotation | Condition Code |
|-------------|----------------|----------|--------------------|----------------|
| 38773640    | 5,300          | \$0.7500 |                    |                |

If this confirmation does not correspond with your records please contact us within 48 hours, on 13 13 80 between 8am and 8pm (AEST), Monday to Friday.

#### **Payment options**

All proceeds must be received by 9am on the above settlement date. This transaction will be settled in accordance with your instructions.

| Gold Road Resources Limited                                   | S93<br>CHESS HOLDING STATEMEN  |
|---|--|
| LIIIIIIIIIIIIIIIIIIIIIIIIIIIIIIIIIIIII                        | For statement enquiries contact<br>your CHESS Sponsor:<br>WEALTHHUB SECURITIES LIMITED<br>GPO BOX 4545<br>C/O SETTLEMENTS MANAGER<br>MELBOURNE, VIC 3001<br>1300 756 528 |
| <margarets a="" c="" f="" s=""><br/>33 RIPLEY WAY</margarets> | Holder ID Number (HIN): 007772610  |
| DUNCRAIG WA 6023  | CHESS Sponsor's ID (PID): 0122   |
|   | Statement Period: October 201  |
|   | Page: 1 of 1   |
|   |  |

## **GOR - ORDINARY FULLY PAID**

| r )       | Transaction Type  | Transaction ID  | Ex/Cum | Quar | ntity | Holding |
|-----------|---|-----------------|--------|------|-------|---------|
| -         |   |                 | Status | On   | Off   | Balance |
|           | Balance Brought Forward fro                                 | m 29 Jun 17     |        |      |       | 115000  |
| 12 Oct 17 | Movement of Securities due to<br>Purchase, Sale or Transfer | 001737S57ANBNK0 | 0      |      | 65000 | 50000   |

### FOR YOUR INFORMATION

To obtain full terms and conditions of an Issuer's securities contact the Issuer's Registrar or the Issuer directly.

- For information about CHESS Depositary Interests (CDIs) and to obtain a free copy of the Financial Services Guide (FSG) or any supplementary FSG for CHESS Depositary Nominees Pty Ltd go to www.asx.com.au/cdis or phone 131 279.
- ASX Settlement may by law need to disclose information in CHESS Holdings to third parties.
- Do you have a small shareholding? Donate to Australian charities using ShareGift's brokerage-free service & receive tax deduction when over \$2. www.sharegiftaustralia.org.au
   *Refer overleaf for additional important information*



Share Registry Details:

SECURITY TRANSFER AUSTRALIA PTY LTD PO BOX 535 APPLECROSS WA 6953 Ph: 08 93152333 ATEIN

naptrade.com.au

# Sell confirmation

MARGARETS SUPER FUND 33 RIPLEY WAY DUNCRAIG WA 6023

Trade date: As at date: Settlement date: Confirmation number: Account number: Exchange: Registration type: HIN: 10/10/2017 10/10/2017 12/10/2017 31463788 NT1912732-002 ASX/Chi-X\* Broker Sponsored 0077726101

Registration Details: NUMARG PTY LTD <MARGARETS S/F A/C>, 33 RIPLEY WAY DUNCRAIG WA 6023

Tax invoice - please retain for tax purposes.

| We have sold | for you: |  |                         |               |
|--------------|----------|--|-------------------------|---------------|
| Quantity     | Code     | Security Description                               | Average price per share | Consideration |
| 65,000       | GOR.ASX  | GOLD ROAD RESOURCES LIMITED ORDINARY<br>FULLY PAID | \$0.7300                | \$47,450.00   |
|              |          | Brokerage  |                         | \$52.20       |
|              |          | includes GST                                       |                         | \$4.75        |
|              |          | Total amount receivable                            |                         | \$47,397.80   |

### Contributing trades

| Conf number | Total quantity | Price    | Basis of quotation | Condition Code |
|-------------|----------------|----------|--------------------|----------------|
|             | 65,000         | \$0.7300 |                    |                |

If this confirmation does not correspond with your records please contact us within 48 hours, on 13 13 80 between 8am and 8pm (AEST), Monday to Friday.

#### Settlement instructions

All securities must be received by 9am AEST on the above settlement date. This transaction will be settled in accordance with your instructions as follows.

## Hammer Metals Limited

ABN: 87 095 092 158 Place of Incorporation: WA

## S95 CHESS HOLDING STATEMENT

For statement enquiries contact your CHESS Sponsor:

WEALTHHUB SECURITIES LIMITED GPO BOX 4545

> C/O SETTLEMENTS MANAGER MELBOURNE, VIC 3001 1300 756 528

| Holder ID Number (HIN):   | 0077726101 |
|---------------------------|------------|
| CHESS Sponsor's ID (PID): | 01227      |
| Statement Period:         | May 2018   |
| Page:                     | 1 of 1     |

### 

NUMARG PTY LTD <MARGARETS S/F A/C> 33 RIPLEY WAY DUNCRAIG WA 6023

## **HMX - ORDINARY FULLY PAID**

| te        | Transaction Type  | Transaction ID  | Ex/Cum | Qua | ntity  | Holding |
|-----------|---|-----------------|--------|-----|--------|---------|
|           |   |                 | Status | On  | Off    | Balance |
|           | Balance Brought Forward fro                                 | m 04 Jan 18     |        |     |        | 150000  |
| 15 May 18 | Movement of Securities due to<br>Purchase, Sale or Transfer | 001738D57BXL730 | 0      |     | 100000 | 50000   |

## FOR YOUR INFORMATION

To obtain full terms and conditions of an Issuer's securities contact the Issuer's Registrar or the Issuer directly.

- For information about CHESS Depositary Interests (CDIs) and to obtain a free copy of the Financial Services Guide (FSG) or any supplementary FSG for CHESS Depositary Nominees Pty Ltd go to www.asx.com.au/cdis or phone 131 279.
- ASX Settlement may by law need to disclose information in CHESS Holdings to third parties.
- Do you have a small shareholding? Donate to Australian charities using ShareGift's brokerage-free service & receive tax deduction when over \$2. www.sharegiftaustralia.org.au
   *Refer overleaf for additional important information*



Share Registry Details:

ADVANCED SHARE REGISTRY PO BOX 1156 NEDLANDS WA 6909 Ph: 08 9389 8033 AFSL No. 23 0704

sio)ugstelaNe(o)aamst

# Sell confirmation

MARGARETS SUPER FUND 33 RIPLEY WAY DUNCRAIG WA 6023

Trade date: As at date: Settlement date: Confirmation number: Account number: Exchange: Registration type: HIN: 11/05/2018 11/05/2018 15/05/2018 37773348 NT1912732-002 ASX/Chi-X\* Broker Sponsored 0077726101

Registration Details: NUMARG PTY LTD <MARGARETS S/F A/C>, 33 RIPLEY WAY DUNCRAIG WA 6023

Tax invoice - please retain for tax purposes.

| Quantity | Code    | Security Description                      | Average price per share | Consideration |
|----------|---------|---|-------------------------|---------------|
| 100,000  | HMX.ASX | HAMMER METALS LIMITED ORDINARY FULLY PAID | \$0.0320                | \$3,200.00    |
|          |         | Brokerage                                 |                         | \$14.95       |
|          |         | includes GST                              |                         | \$1.36        |
|          |         | Total amount receivable                   |                         | \$3,185.05    |

| Contributing trad | des:           |          |                    |                |
|-------------------|----------------|----------|--------------------|----------------|
| Conf number       | Total quantity | Price    | Basis of quotation | Condition Code |
| 37773348          | 100,000        | \$0.0320 |                    |                |

If this confirmation does not correspond with your records please contact us within 48 hours, on 13 13 80 between 8am and 8pm (AEST), Monday to Friday.

#### Settlement instructions

All securities must be received by 9am AEST on the above settlement date. This transaction will be settled in accordance with your instructions as follows.

| Hammer Metals Limited   | S97<br>CHESS HOLDING STATEMENT  |
|---|---|
| IIIIIIIIIIIIIIIIIIIIIIIIIIIIIIIIIIII                          | For statement enquiries contact<br>your CHESS Sponsor:<br>WEALTHHUB SECURITIES LIMITED<br>GPO BOX 4545<br>C/O SETTLEMENTS MANAGER<br>MELBOURNE, VIC 3001<br>2011 1300 756 528 |
| <margarets a="" c="" f="" s=""><br/>33 RIPLEY WAY</margarets> | Holder ID Number (HIN): 0077726101  |
| DUNCRAIG WA 6023  | CHESS Sponsor's ID (PID): 01227   |
|   | Statement Period: January 2018  |
|   | Page: 1 of 1  |

## **HMX - ORDINARY FULLY PAID**

| te        | Transaction Type  | Transaction ID   | Ex/Cum | Quar  | ntity | Holding |
|-----------|---|------------------|--------|-------|-------|---------|
|           |   |                  | Status | On    | Off   | Balance |
|           | Balance Brought Forward fro                                 | m 29 Jun 17      |        |       |       | 100000  |
| 04 Jan 18 | Movement of Securities due to<br>Purchase, Sale or Transfer | 001738047EOCWP00 | )      | 50000 |       | 150000  |

### FOR YOUR INFORMATION

- To obtain full terms and conditions of an Issuer's securities contact the Issuer's Registrar or the Issuer directly.
- For information about CHESS Depositary Interests (CDIs) and to obtain a free copy of the Financial Services Guide (FSG) or any supplementary FSG for CHESS Depositary Nominees Pty Ltd go to www.asx.com.au/cdis or phone 131 279.
- ASX Settlement may by law need to disclose information in CHESS Holdings to third parties.
- Do you have a small shareholding? Donate to Australian charities using ShareGift's brokerage-free service & receive tax deduction when over \$2. www.sharegiftaustralia.org.au *Refer overleaf for additional important information*

### Share Registry Details:

ADVANCED SHARE REGISTRY PO BOX 1156 NEDLANDS WA 6909 Ph: 08 9389 8033



MARGARETS SUPER FUND 33 RIPLEY WAY DUNCRAIG WA 6023 Trade date: As at date: Settlement date: Confirmation number: Account number: Exchange: Registration type: HIN: 02/01/2018 02/01/2018 04/01/2018 33922575 NT1912732-002 ASX/Chi-X\* Broker Sponsored 0077726101

Registration Details: NUMARG PTY LTD <MARGARETS S/F A/C>, 33 RIPLEY WAY DUNCRAIG WA 6023

Tax invoice - please retain for tax purposes.

| Quantity | Code    | Security Description                      | Average price per share | Consideration |
|----------|---------|---|-------------------------|---------------|
| 50,000   | HMX.ASX | HAMMER METALS LIMITED ORDINARY FULLY PAID | \$0.0500                | \$2,500.00    |
|          |         | Brokerage                                 |                         | \$14.95       |
|          |         | includes GST                              |                         | \$1.36        |
|          |         | Total amount payable                      |                         | \$2,514.95    |

| Contributing trac | des:           |          |                    |                |
|-------------------|----------------|----------|--------------------|----------------|
| Conf number       | Total quantity | Price    | Basis of quotation | Condition Code |
| 33922575          | 50,000         | \$0.0500 |                    |                |

If this confirmation does not correspond with your records please contact us within 48 hours, on 13 13 80 between 8am and 8pm (AEST), Monday to Friday.

#### **Payment options**

All proceeds must be received by 9am on the above settlement date. This transaction will be settled in accordance with your instructions.

lolterio[cHelolath:10

## **Buy confirmation**

MARGARETS SUPER FUND 33 RIPLEY WAY DUNCRAIG WA 6023 Trade date: As at date: Settlement date: Confirmation number: Account number: Exchange: Registration type: HIN: 02/01/2018 02/01/2018 04/01/2018 33922575 NT1912732-002 ASX/Chi-X\* Broker Sponsored 0077726101

Registration Details: NUMARG PTY LTD <MARGARETS S/F A/C>, 33 RIPLEY WAY DUNCRAIG WA 6023

Tax invoice - please retain for tax purposes.

| We have bou  | ght for you: |   |                         |               |
|--|--------------|---|-------------------------|---------------|
| Quantity   | Code         | Security Description                      | Average price per share | Consideration |
| 50,000   | HMX.ASX      | HAMMER METALS LIMITED ORDINARY FULLY PAID | \$0.0500                | \$2,500.00    |
|  |              | Brokerage                                 |                         | \$14.95       |
|  |              | includes GST                              |                         | \$1.36        |
| and the second |              | Total amount payable                      |                         | \$2,514.95    |

| Contributing trades: |                |          |                    |                |
|----------------------|----------------|----------|--------------------|----------------|
| Conf number          | Total quantity | Price    | Basis of quotation | Condition Code |
| 33922575             | 50,000         | \$0.0500 |                    |                |

If this confirmation does not correspond with your records please contact us within 48 hours, on 13 13 80 between 8am and 8pm (AEST), Monday to Friday.

#### **Payment options**

All proceeds must be received by 9am on the above settlement date. This transaction will be settled in accordance with your instructions.



S100 CHESS HOLDING STATEMENT

For statement enquiries contact your CHESS Sponsor:

WEALTHHUB SECURITIES LIMITED GPO BOX 4545

C/O SETTLEMENTS MANAGER MELBOURNE, VIC 3001

1300 756 528

| Holder ID Number (HIN):   | 007772610 |  |
|---------------------------|-----------|--|
| CHESS Sponsor's ID (PID): | 01227     |  |
| Statement Period:         | June 2018 |  |
| Page:                     | 1 of 1    |  |

## բիկինիկներեր

202237 01227 NUMARG PTY LTD <MARGARETS S/F A/C> 33 RIPLEY WAY DUNCRAIG WA 6023

## LVH - ORDINARY FULLY PAID

| e         | Transaction Type  | Transaction ID | Ex/Cum | Qua   | ntity | Holding |
|-----------|---|----------------|--------|-------|-------|---------|
|           |   |                | Status | On    | Off   | Balance |
| 06 Jun 18 | Movement of Securities due to<br>Purchase, Sale or Transfer |                |        | 10000 |       | 10000   |

## FOR YOUR INFORMATION

To obtain full terms and conditions of an Issuer's securities contact the Issuer's Registrar or the Issuer directly.

- For information about CHESS Depositary Interests (CDIs) and to obtain a free copy of the Financial Services Guide (FSG) or any supplementary FSG for CHESS Depositary Nominees Pty Ltd go to www.asx.com.au/cdis or phone 131 279.
- ASX Settlement may by law need to disclose information in CHESS Holdings to third parties.
- Do you have a small shareholding? Donate to Australian charities using ShareGift's brokerage-free service & receive tax deduction when over \$2. www.sharegiftaustralia.org.au
   *Refer overleaf for additional important information*

### Share Registry Details:

BOARDROOM PTY LIMITED GPO BOX 3993 SYDNEY NSW 2001 Ph: 02 92909600



AFSL No. 23 0704

## **Buy confirmation**

MARGARETS SUPER FUND 33 RIPLEY WAY DUNCRAIG WA 6023 Trade date: As at date: Settlement date: Confirmation number: Account number: Exchange: Registration type: HIN: 04/06/2018 04/06/2018 06/06/2018 38392764 NT1912732-002 ASX/Chi-X\* Broker Sponsored 0077726101

Registration Details: NUMARG PTY LTD <MARGARETS S/F A/C>, 33 RIPLEY WAY DUNCRAIG WA 6023

Tax invoice - please retain for tax purposes.

| Quantity | Code    | Security Description                 | Average price per share | Consideration |
|----------|---------|--------------------------------------|-------------------------|---------------|
| 10,000   | LVH.ASX | LIVEHIRE LIMITED ORDINARY FULLY PAID | \$0.6750                | \$6,750.00    |
|          |         | Brokerage                            |                         | \$19.95       |
|          |         | includes GST                         |                         | \$1.81        |
|          |         | Total amount payable                 |                         | \$6,769.95    |

| Contributing trades: |                |          |                    |                |  |
|----------------------|----------------|----------|--------------------|----------------|--|
| Conf number          | Total quantity | Price    | Basis of quotation | Condition Code |  |
| 38392764             | 10,000         | \$0.6750 |                    |                |  |

If this confirmation does not correspond with your records please contact us within 48 hours, on 13 13 80 between 8am and 8pm (AEST), Monday to Friday.

#### **Payment options**

All proceeds must be received by 9am on the above settlement date. This transaction will be settled in accordance with your instructions.



227288

եվկիկլիկիկլինիսիլլիկիսի

01227 NUMARG PTY LTD <MARGARETS S/F A/C>

33 RIPLEY WAY DUNCRAIG WA 6023 ABN: 27 009 066 648 Place of Incorporation/Registration: WA

S102 **CHESS HOLDING STATEMENT** 

For statement enquiries contact your CHESS Sponsor:

WEALTHHUB SECURITIES LIMITED

GPO BOX 4545 C/O SETTLEMENTS MANAGER MELBOURNE, VIC 3001

**2** 1300 756 528

| Holder ID Number (HIN):   | 0077726101 |
|---------------------------|------------|
| CHESS Sponsor's ID (PID): | 01227      |
| Statement Period:         | March 2018 |
| Page:                     | 1 of 1     |

| LYC - | ORDIN | ARY FL | JLLY P | AID |
|-------|-------|--------|--------|-----|
|-------|-------|--------|--------|-----|

| Fate      | Transaction Type  | Transaction ID   | Ex/Cum | Quar | ntity | Holding |
|-----------|---|------------------|--------|------|-------|---------|
|           |   |                  | Status | On   | Off   | Balance |
| 27 Mar 18 | Movement of Securities due to<br>Purchase, Sale or Transfer | 001738867DOIQP00 |        | 2000 |       | 2000    |

### FOR YOUR INFORMATION

- To obtain full terms and conditions of an Issuer's securities contact the Issuer's Registrar or the Issuer directly.
- For information about CHESS Depositary Interests (CDIs) and to obtain a free copy of the Financial Services Guide (FSG) or any supplementary FSG for CHESS Depositary Nominees Pty Ltd go to www.asx.com.au/cdis or phone 131 279.
- ASX Settlement may by law need to disclose information in CHESS Holdings to third parties.
- Do you have a small shareholding? Donate to Australian charities using ShareGift's brokerage-free service & receive tax deduction when over \$2. www.sharegiftaustralia.org.au Refer overleaf for additional important information



BOARDROOM PTY LIMITED GPO BOX 3993 SYDNEY NSW 2001 Ph: 02 92909600



MARGARETS SUPER FUND 33 RIPLEY WAY **DUNCRAIG WA 6023** 

Trade date: As at date: Settlement date: Confirmation number: Account number: Exchange: **Registration type:** HIN:

lelbourn

23/03/2018 23/03/2018 27/03/2018 36411087 NT1912732-002 ASX/Chi-X\* Broker Sponsored 0077726101

NUMARG PTY LTD <MARGARETS S/F A/C>, **33 RIPLEY WAY DUNCRAIG WA 6023** 

**Registration Details:** 

Tax invoice - please retain for tax purposes.

| Quantity | Code    | Security Description                             | Average price per share | Consideration |
|----------|---------|--|-------------------------|---------------|
| 2,000    | LYC.ASX | LYNAS CORPORATION LIMITED ORDINARY FULLY<br>PAID | \$2.4900                | \$4,980.00    |
|          |         | Brokerage  |                         | \$14.95       |
|          |         | includes GST                                     |                         | \$1.36        |
|          |         | Total amount payable                             |                         | \$4,994.95    |

## Contributing trade

| Conf number | Total quantity | Price    | Basis of quotation | Condition Code |
|-------------|----------------|----------|--------------------|----------------|
| 36411087    | 2,000          | \$2,4900 | RE                 |                |

If this confirmation does not correspond with your records please contact us within 48 hours, on 13 13 80 between 8am and 8pm (AEST), Monday to Friday.

#### **Payment options**

All proceeds must be received by 9am on the above settlement date. This transaction will be settled in accordance with your instructions.

## **MONEY**3 **Money3 Corporation Limited** ABN: 63 117 296 143

եկկկվվերիներիրիներե

01227 NUMARG PTY LTD <MARGARETS S/F A/C>

**33 RIPLEY WAY** DUNCRAIG WA 6023

State of Incorporation/Registration: Victoria

143009



For statement enquiries contact your CHESS Sponsor:

WEALTHHUB SECURITIES LIMITED GPO BOX 4545

C/O SETTLEMENTS MANAGER MELBOURNE, VIC 3001

1300 756 528

| Holder ID Number (HIN):   | 0077726101   |
|---------------------------|--------------|
| CHESS Sponsor's ID (PID): | 01227        |
| Statement Period:         | January 2018 |
| Page:                     | 1 of 1       |

| MNY - ORDINARY FULLY PAID |   |                 |        |     |       |         |  |
|---------------------------|---|-----------------|--------|-----|-------|---------|--|
| te                        | Transaction Type  | Transaction ID  | Ex/Cum | Qua | ntity | Holding |  |
|                           |   |                 | Status | On  | Off   | Balance |  |
|                           | Balance Brought Forward fro                                 | om 29 Jun 17    |        |     |       | 1       |  |
| 30 Jan 18                 | Movement of Securities due to<br>Purchase, Sale or Transfer | 001738307DSQOH0 | 00     | 999 |       | 1000    |  |

### FOR YOUR INFORMATION

To obtain full terms and conditions of an Issuer's securities contact the Issuer's Registrar or the Issuer directly.

- Tor information about CHESS Depositary Interests (CDIs) and to obtain a free copy of the Financial Services Guide (FSG) or any supplementary FSG for CHESS Depositary Nominees Pty Ltd go to www.asx.com.au/cdis or phone 131 279.
- ASX Settlement may by law need to disclose information in CHESS Holdings to third parties.
- Do you have a small shareholding? Donate to Australian charities using ShareGift's brokerage-free service & receive tax deduction when over \$2. www.sharegiftaustralia.org.au Refer overleaf for additional important information

#### Share Registry Details:

LINK MARKET SERVICES LIMITED LOCKED BAG A14, SYDNEY SOUTH NSW 1235 Ph: 02 82807111



init at a fall and a fa

## Buy confirmation

MARGARETS SUPER FUND 33 RIPLEY WAY DUNCRAIG WA 6023 Trade date: As at date: Settlement date: Confirmation number: Account number: Exchange: Registration type: HIN:

ItalieTel51

Registration Details: NUMARG PTY LTD <MARGARETS S/F A/C>, 33 RIPLEY WAY DUNCRAIG WA 6023 25/01/2018 25/01/2018 30/01/2018 34727564 NT1912732-002 ASX/Chi-X\* Broker Sponsored 0077726101

Tax invoice - please retain for tax purposes.

| Quantity | Code    | Security Description                              | Average price per share | Consideration |
|----------|---------|---|-------------------------|---------------|
| 999      | MNY.ASX | MONEY3 CORPORATION LIMITED ORDINARY<br>FULLY PAID | \$1.6750                | \$1,673.33    |
|          |         | Brokerage   |                         | \$14.95       |
|          |         | includes GST                                      |                         | \$1.36        |
|          |         | Total amount payable                              |                         | \$1,688.28    |

AFSL No. 23 0704

| Contributing tra | des:           |          |                    |                |
|------------------|----------------|----------|--------------------|----------------|
| Conf number      | Total quantity | Price    | Basis of quotation | Condition Code |
| 34727564         | 999            | \$1.6750 |                    |                |

If this confirmation does not correspond with your records please contact us within 48 hours, on 13 13 80 between 8am and 8pm (AEST), Monday to Friday.

#### **Payment options**

All proceeds must be received by 9am on the above settlement date. This transaction will be settled in accordance with your instructions.



հ**իկկլլիկլիլի**ներլ<sub>ա</sub>իկլոր

01227 NUMARG PTY LTD <MARGARETS S/F A/C>

33 RIPLEY WAY DUNCRAIG WA 6023

143009



For statement enquiries contact your CHESS Sponsor:

WEALTHHUB SECURITIES LIMITED GPO BOX 4545

C/O SETTLEMENTS MANAGER MELBOURNE, VIC 3001

**1300 756 528** 

| Holder ID Number (HIN):   | 0077726101   |
|---------------------------|--------------|
| CHESS Sponsor's ID (PID): | 01227        |
| Statement Period:         | January 2018 |
| Page:                     | 1 of 1       |

| NST - ORDINARY FULLY PA | ID | J |
|-------------------------|----|---|
|-------------------------|----|---|

| te        | Transaction Type  | Transaction ID   | Ex/Cum | Qua  | ntity | Holding |
|-----------|---|------------------|--------|------|-------|---------|
|           |   |                  | Status | On   | Off   | Balance |
|           | Balance Brought Forward fro                                 | m 29 Jun 17      |        |      |       | 3500    |
| 11 Jan 18 | Movement of Securities due to<br>Purchase, Sale or Transfer | 001738117AI0V000 |        | 1500 |       | 5000    |

### FOR YOUR INFORMATION

To obtain full terms and conditions of an Issuer's securities contact the Issuer's Registrar or the Issuer directly.

- For information about CHESS Depositary Interests (CDIs) and to obtain a free copy of the Financial Services Guide (FSG) or any supplementary FSG for CHESS Depositary Nominees Pty Ltd go to www.asx.com.au/cdis or phone 131 279.
- ✓ ASX Settlement may by law need to disclose information in CHESS Holdings to third parties.
- To you have a small shareholding? Donate to Australian charities using ShareGift's brokerage-free service & receive tax deduction when over \$2. www.sharegiftaustralia.org.au Refer overleaf for additional important information

Share Registry Details:

LINK MARKET SERVICES LIMITED LOCKED BAG A14, SYDNEY SOUTH NSW 1235 Ph: 02 82807111



MARGARETS SUPER FUND 33 RIPLEY WAY DUNCRAIG WA 6023 Trade date: As at date: Settlement date: Confirmation number: Account number: Exchange: Registration type: HIN: 09/01/2018 09/01/2018 11/01/2018 34159617 NT1912732-002 ASX/Chi-X\* Broker Sponsored 0077726101

Registration Details: NUMARG PTY LTD <MARGARETS S/F A/C>, 33 RIPLEY WAY DUNCRAIG WA 6023

Tax invoice - please retain for tax purposes.

| Ve have bought for you: |         |  |                         |               |  |
|-------------------------|---------|--|-------------------------|---------------|--|
| Quantity                | Code    | Security Description                               | Average price per share | Consideration |  |
| 1,500                   | NST.ASX | NORTHERN STAR RESOURCES LTD ORDINARY<br>FULLY PAID | \$5.9900                | \$8,985.00    |  |
|                         |         | Brokerage  |                         | \$19.95       |  |
|                         |         | includes GST                                       |                         | \$1.81        |  |
|                         |         | Total amount payable                               |                         | \$9,004.95    |  |

### Contributing trade

|   | contributing trac |                |          |                    |                |
|---|-------------------|----------------|----------|--------------------|----------------|
|   | Conf number       | Total quantity | Price    | Basis of quotation | Condition Code |
| - | 34159617          | 1,500          | \$5.9900 |                    |                |

If this confirmation does not correspond with your records please contact us within 48 hours, on 13 13 80 between 8am and 8pm (AEST), Monday to Friday.

#### **Payment options**

All proceeds must be received by 9am on the above settlement date. This transaction will be settled in accordance with your instructions.

## **Peel Mining Limited**

ABN: 42 119 343 734 Place of Incorporation: WA

## S108 CHESS HOLDING STATEMENT

For statement enquiries contact your CHESS Sponsor:

WEALTHHUB SECURITIES LIMITED

GPO BOX 4545 C/O SETTLEMENTS MANAGER MELBOURNE, VIC 3001 2010 756 528

Holder ID Number (HIN):0077726101CHESS Sponsor's ID (PID):01227Statement Period:May 2018Page:1 of 1

| հիկինիկինիներինիկին                         |
|---|
| 215369 01227                                |
| NUMARG PTY LTD                              |
| <margarets a="" c="" f="" s=""></margarets> |
| 33 RIPLEY WAY                               |
|   |

DUNCRAIG WA 6023

**PEX - ORDINARY FULLY PAID** 

| Date      | Transaction Type  | Transaction ID   | Ex/Cum | Quar  | ntity | Holding |  |
|-----------|---|------------------|--------|-------|-------|---------|--|
|           |   |                  | Status | On    | Off   | Balance |  |
| 15 May 18 | Movement of Securities due to<br>Purchase, Sale or Transfer | 001738D57C9FG300 |        | 10000 |       | 10000   |  |

### FOR YOUR INFORMATION

To obtain full terms and conditions of an Issuer's securities contact the Issuer's Registrar or the Issuer directly.

- For information about CHESS Depositary Interests (CDIs) and to obtain a free copy of the Financial Services Guide (FSG) or any supplementary FSG for CHESS Depositary Nominees Pty Ltd go to www.asx.com.au/cdis or phone 131 279.
- ASX Settlement may by law need to disclose information in CHESS Holdings to third parties.
- Do you have a small shareholding? Donate to Australian charities using ShareGift's brokerage-free service & receive tax deduction when over \$2. www.sharegiftaustralia.org.au
   *Refer overleaf for additional important information*



Share Registry Details:

LINK MARKET SERVICES LIMITED LOCKED BAG A14, SYDNEY SOUTH NSW 1235 Ph: 02 82807111

## Issued By:

MARGARETS SUPER FUND 33 RIPLEY WAY DUNCRAIG WA 6023 Trade date: As at date: Settlement date: Confirmation number: Account number: Exchange: Registration type: HIN: 11/05/2018 11/05/2018 15/05/2018 37774296 NT1912732-002 ASX/Chi-X\* Broker Sponsored 0077726101

Registration Details: NUMARG PTY LTD <MARGARETS S/F A/C>, 33 RIPLEY WAY DUNCRAIG WA 6023

Tax invoice - please retain for tax purposes.

| Ve have bought for you: |   |  |   |  |  |
|-------------------------|---|--|---|--|--|
| Code                    | Security Description                    | Average price per share  | Consideration   |  |  |
| PEX.ASX                 | PEEL MINING LIMITED ORDINARY FULLY PAID | \$0.6000   | \$6,000.00  |  |  |
|                         | Brokerage                               |  | \$19.95   |  |  |
|                         | includes GST                            |  | \$1.81  |  |  |
|                         | Total amount payable                    |  | \$6,019.95  |  |  |
|                         | Code                                    | Code     Security Description       PEX.ASX     PEEL MINING LIMITED ORDINARY FULLY PAID       Brokerage       includes GST | Code     Security Description     Average price per share       PEX.ASX     PEEL MINING LIMITED ORDINARY FULLY PAID     \$0.6000       Brokerage       includes GST |  |  |

|   | Contributing trac | des:           |          |                    |                |
|---|-------------------|----------------|----------|--------------------|----------------|
|   | Conf number       | Total quantity | Price    | Basis of quotation | Condition Code |
| - | 37774296          | 10,000         | \$0.6000 |                    |                |

If this confirmation does not correspond with your records please contact us within 48 hours, on 13 13 80 between 8am and 8pm (AEST), Monday to Friday.

#### **Payment options**

All proceeds must be received by 9am on the above settlement date. This transaction will be settled in accordance with your instructions.

## **Ramelius Resources** Limited

ABN 51 001 717 540 State of Incorporation/Registration: NSW

RAMELIU

202237

եկկկվիկվելելոլոյիկիդե

**33 RIPLEY WAY** DUNCRAIG WA 6023

01227 NUMARG PTY LTD <MARGARETS S/F A/C>

## **CHESS HOLDING STATEMENT**

S110

For statement enquiries contact your CHESS Sponsor:

WEALTHHUB SECURITIES LIMITED

GPO BOX 4545 C/O SETTLEMENTS MANAGER MELBOURNE, VIC 3001

**1300 756 528** 

| Holder ID Number (HIN):   | 0077726101 |  |  |
|---------------------------|------------|--|--|
| CHESS Sponsor's ID (PID): | 01227      |  |  |
| Statement Period:         | June 2018  |  |  |
| Page:                     | 1 of 1     |  |  |

## **RMS - ORDINARY FULLY PAID**

| te        | Transaction Type  | Transaction ID  | Ex/Cum | Quar | ntity | Holding |
|-----------|---|-----------------|--------|------|-------|---------|
|           |   |                 | Status | On   | Off   | Balance |
|           | Balance Brought Forward fro                                 | m 29 Jun 17     |        |      |       | 125000  |
| 21 Jun 18 | Movement of Securities due to<br>Purchase, Sale or Transfer | 001738H27DZFMV0 | 0      | 7500 |       | 132500  |

## FOR YOUR INFORMATION

To obtain full terms and conditions of an Issuer's securities contact the Issuer's Registrar or the Issuer directly.

- For information about CHESS Depositary Interests (CDIs) and to obtain a free copy of the Financial Services Guide (FSG) or any supplementary FSG for CHESS Depositary Nominees Pty Ltd go to www.asx.com.au/cdis or phone 131 279.
- ASX Settlement may by law need to disclose information in CHESS Holdings to third parties.
- Do you have a small shareholding? Donate to Australian charities using ShareGift's brokerage-free service & receive tax deduction when over \$2. www.sharegiftaustralia.org.au Refer overleaf for additional important information

### Share Registry Details:

COMPUTERSHARE INVESTOR SERVICES PTY LTD GPO BOX 1903 ADELAIDE SA 5001 Ph: 1300 556 161



Issued By: ASX Settlement Pty Limited | ABN 49 008 504 532 | PO Box H227, Australia Square, Sydney NSW 1215

AFSL No. 23 0704

VIC 3001

liefelui

## Buy confirmation

MARGARETS SUPER FUND 33 RIPLEY WAY DUNCRAIG WA 6023

Trade date: As at date: Settlement date: Confirmation number: Account number: Exchange: Registration type: HIN:

Registration Details: NUMARG PTY LTD <MARGARETS S/F A/C>, 33 RIPLEY WAY DUNCRAIG WA 6023 19/06/2018 19/06/2018 21/06/2018 38795073 NT1912732-002 ASX/Chi-X\* Broker Sponsored 0077726101

Tax invoice - please retain for tax purposes.

| Quantity | Code    | Security Description                              | Average price per share | Consideration |
|----------|---------|---|-------------------------|---------------|
| 7,500    | RMS.ASX | RAMELIUS RESOURCES LIMITED ORDINARY FULLY<br>PAID | \$0.5850                | \$4,387.50    |
|          |         | Brokerage   |                         | \$14.95       |
|          |         | includes GST                                      |                         | \$1.36        |
|          |         | Total amount payable                              |                         | \$4,402.45    |

| Contributing trac | des:           |          |                    |                |
|-------------------|----------------|----------|--------------------|----------------|
| Conf number       | Total quantity | Price    | Basis of quotation | Condition Code |
| 38795073          | 7,118          | \$0.5850 |                    | XT             |
| 38795073          | 382            | \$0.5850 |                    |                |

#### All or part of this transaction has been crossed.

If this confirmation does not correspond with your records please contact us within 48 hours, on 13 13 80 between 8am and 8pm (AEST), Monday to Friday.

#### **Payment options**

All proceeds must be received by 9am on the above settlement date. This transaction will be settled in accordance with your instructions.

## **Red Metal Limited**

A.C.N. 103 367 684 State of Incorporation/Registration: NSW

## S112 CHESS HOLDING STATEMENT

For statement enquiries contact your CHESS Sponsor:

WEALTHHUB SECURITIES LIMITED

GPO BOX 4545 C/O SETTLEMENTS MANAGER MELBOURNE, VIC 3001 2010 756 528

| Holder ID Number (HIN):   | 0077726101 |
|---------------------------|------------|
| CHESS Sponsor's ID (PID): | 01227      |
| Statement Period:         | June 2018  |
| Page:                     | 1 of 1     |

## երիկվերիներիների

202237 01227 NUMARG PTY LTD <MARGARETS S/F A/C> 33 RIPLEY WAY DUNCRAIG WA 6023

## **RDM - ORDINARY FULLY PAID**

| Te        | Transaction Type  | Transaction ID  | Ex/Cum | Quar  | ntity | Holding |
|-----------|---|-----------------|--------|-------|-------|---------|
|           |   |                 | Status | On    | Off   | Balance |
|           | Balance Brought Forward fro                                 | om 30 May 18    |        |       |       | 128500  |
| 20 Jun 18 | Movement of Securities due to<br>Purchase, Sale or Transfer | 001738H179SD4W0 | 0      | 27043 |       | 155543  |

### FOR YOUR INFORMATION

- To obtain full terms and conditions of an Issuer's securities contact the Issuer's Registrar or the Issuer directly.
- For information about CHESS Depositary Interests (CDIs) and to obtain a free copy of the Financial Services Guide (FSG) or any supplementary FSG for CHESS Depositary Nominees Pty Ltd go to www.asx.com.au/cdis or phone 131 279.
- ✓ ASX Settlement may by law need to disclose information in CHESS Holdings to third parties.
- Do you have a small shareholding? Donate to Australian charities using ShareGift's brokerage-free service & receive tax deduction when over \$2. www.sharegiftaustralia.org.au
   *Refer overleaf for additional important information*

### Share Registry Details:

BOARDROOM PTY LIMITED GPO BOX 3993 SYDNEY NSW 2001 Ph: 02 92909600



MARGARETS SUPER FUND 33 RIPLEY WAY DUNCRAIG WA 6023

Trade date: As at date: Settlement date: Confirmation number: Account number: Exchange: Registration type: HIN: 18/06/2018 18/06/2018 20/06/2018 38746686 NT1912732-002 ASX/Chi-X\* Broker Sponsored 0077726101

Registration Details: NUMARG PTY LTD <MARGARETS S/F A/C>, 33 RIPLEY WAY DUNCRAIG WA 6023

Tax invoice - please retain for tax purposes.

| Quantity | Code    | Security Description                  | Average price per share                | Consideration |
|----------|---------|---------------------------------------|--|---------------|
| 27,043   | RDM.ASX | RED METAL LIMITED ORDINARY FULLY PAID | \$0.1300                               | \$3,515.59    |
|          |         | Brokerage                             |  | \$14.95       |
|          |         | includes GST                          |  | \$1.36        |
|          |         | Total amount payable                  | and a sub-section in the second of the | \$3,530.54    |

| Contributing trad | ies:           |          |                    |                |
|-------------------|----------------|----------|--------------------|----------------|
| Conf number       | Total quantity | Price    | Basis of quotation | Condition Code |
| 38746686          | 27,043         | \$0.1300 |                    |                |

If this confirmation does not correspond with your records please contact us within 48 hours, on 13 13 80 between 8am and 8pm (AEST), Monday to Friday.

### **Payment options**

All proceeds must be received by 9am on the above settlement date. This transaction will be settled in accordance with your instructions.

## **Red Metal Limited**

A.C.N. 103 367 684 State of Incorporation/Registration: NSW

215369

հիկիկդիկելեներորդիկուն

33 RIPLEY WAY DUNCRAIG WA 6023

01227 NUMARG PTY LTD <MARGARETS S/F A/C>

# **CHESS HOLDING STATEMEN**

For statement enquiries contact your CHESS Sponsor:

WEALTHHUB SECURITIES LIMITED GPO BOX 4545 C/O SETTLEMENTS MANAGER

MELBOURNE, VIC 3001 **2** 1300 756 528

| Holder ID Number (HIN):   | 0077726101 |
|---------------------------|------------|
| CHESS Sponsor's ID (PID): | 01227      |
| Statement Period:         | May 2018   |
| Page:                     | 1 of 1     |

## **RDM - ORDINARY FULLY PAID**

| te        | Transaction Type  | Transaction ID   | Ex/Cum | Quar  | ntity | Holding |
|-----------|---|------------------|--------|-------|-------|---------|
|           |   |                  | Status | On    | Off   | Balance |
|           | Balance Brought Forward fro                                 | m 16 Jan 18      |        |       |       | 90000   |
| 30 May 18 | Movement of Securities due to<br>Purchase, Sale or Transfer | 001738F079AFYP00 |        | 38500 |       | 128500  |

### FOR YOUR INFORMATION

To obtain full terms and conditions of an Issuer's securities contact the Issuer's Registrar or the Issuer directly.

- For information about CHESS Depositary Interests (CDIs) and to obtain a free copy of the Financial Services Guide (FSG) or any supplementary FSG for CHESS Depositary Nominees Pty Ltd go to www.asx.com.au/cdis or phone 131 279.
- ASX Settlement may by law need to disclose information in CHESS Holdings to third parties.
- Do you have a small shareholding? Donate to Australian charities using ShareGift's brokerage-free service & receive tax deduction when over \$2. www.sharegiftaustralia.org.au Refer overleaf for additional important information



Share Registry Details:

BOARDROOM PTY LIMITED GPO BOX 3993 SYDNEY NSW 2001 Ph: 02 92909600

### Issued By: ASX Settlement Pty Limited | ABN 49 008 504 532 | PO Box H227, Australia Square, Sydney NSW 1215

MARGARETS SUPER FUND 33 RIPLEY WAY DUNCRAIG WA 6023 Trade date: As at date: Settlement date: Confirmation number: Account number: Exchange: Registration type: HIN: 28/05/2018 28/05/2018 30/05/2018 38216396 NT1912732-002 ASX/Chi-X\* Broker Sponsored 0077726101

Registration Details: NUMARG PTY LTD <MARGARETS S/F A/C>, 33 RIPLEY WAY DUNCRAIG WA 6023

Tax invoice - please retain for tax purposes.

| Quantity | Code    | Security Description                  | Average price per share | Consideration |
|----------|---------|---------------------------------------|-------------------------|---------------|
| 38,500   | RDM.ASX | RED METAL LIMITED ORDINARY FULLY PAID | \$0.1250                | \$4,812.50    |
|          |         | Brokerage                             |                         | \$14.95       |
|          |         | includes GST                          |                         | \$1.36        |
|          |         | Total amount payable                  |                         | \$4,827.45    |

| Contributing trad | des:           |          |                    |                |
|-------------------|----------------|----------|--------------------|----------------|
| Conf number       | Total quantity | Price    | Basis of quotation | Condition Code |
| 38216396          | 38,500         | \$0.1250 |                    |                |

If this confirmation does not correspond with your records please contact us within 48 hours, on 13 13 80 between 8am and 8pm (AEST), Monday to Friday.

#### **Payment options**

All proceeds must be received by 9am on the above settlement date. This transaction will be settled in accordance with your instructions.

## **Red Metal Limited**

A.C.N. 103 367 684 State of Incorporation/Registration: NSW

## S116 CHESS HOLDING STATEMENT

For statement enquiries contact your CHESS Sponsor:

WEALTHHUB SECURITIES LIMITED GPO BOX 4545

C/O SETTLEMENTS MANAGER MELBOURNE, VIC 3001 1300 756 528

| Holder ID Number (HIN):   | 0077726101   |
|---------------------------|--------------|
| CHESS Sponsor's ID (PID): | 01227        |
| Statement Period:         | January 2018 |
| Page:                     | 1 of 1       |

| 43009 01227                                 |  |
|---|--|
| 43009 01227                                 |  |
| NUMARG PTY LTD                              |  |
| <margarets a="" c="" f="" s=""></margarets> |  |
| 33 RIPLEY WAY                               |  |
| DUNCRAIG WA 6023                            |  |

## **RDM - ORDINARY FULLY PAID**

| te        | Transaction Type  | Transaction ID   | Ex/Cum | Qua   | ntity | Holding |
|-----------|---|------------------|--------|-------|-------|---------|
|           |   |                  | Status | On    | Off   | Balance |
|           | Balance Brought Forward from                                | m 29 Jun 17      |        |       |       | 55799   |
| 16 Jan 18 | Movement of Securities due to<br>Purchase, Sale or Transfer | 001738167BOE7I00 |        | 34201 |       | 90000   |

### FOR YOUR INFORMATION

To obtain full terms and conditions of an Issuer's securities contact the Issuer's Registrar or the Issuer directly.

- For information about CHESS Depositary Interests (CDIs) and to obtain a free copy of the Financial Services Guide (FSG) or any supplementary FSG for CHESS Depositary Nominees Pty Ltd go to www.asx.com.au/cdis or phone 131 279.
- ASX Settlement may by law need to disclose information in CHESS Holdings to third parties.
- Do you have a small shareholding? Donate to Australian charities using ShareGift's brokerage-free service & receive tax deduction when over \$2. www.sharegiftaustralia.org.au *Refer overleaf for additional important information*

### Share Registry Details:

BOARDROOM PTY LIMITED GPO BOX 3993 SYDNEY NSW 2001 Ph: 02 92909600



Issued By: ASX Settlement Pty Limited | ABN 49 008 504 532 | PO Box H227, Australia Square, Sydney NSW 1215

MARGARETS SUPER FUND **33 RIPLEY WAY DUNCRAIG WA 6023** 

Trade date: As at date: Settlement date: Confirmation number: Account number: Exchange: **Registration type:** HIN:

**Registration Details:** NUMARG PTY LTD <MARGARETS S/F A/C>, **33 RIPLEY WAY** DUNCRAIG WA 6023

12/01/2018 12/01/2018 16/01/2018 34307121 NT1912732-002 ASX/Chi-X\* **Broker Sponsored** 0077726101

Tax invoice - please retain for tax purposes.


| Quantity | Code    | Security Description                  | Average price per share | Consideration |
|----------|---------|---------------------------------------|-------------------------|---------------|
| 34,201   | RDM.ASX | RED METAL LIMITED ORDINARY FULLY PAID | \$0.1500                | \$5,130.15    |
|          |         | Brokerage                             |                         | \$19.95       |
|          | -3      | includes GST                          |                         | \$1.81        |
|          |         | Total amount payable                  |                         | \$5,150.10    |

| Contributing trac | des:           |          |                    |                |
|-------------------|----------------|----------|--------------------|----------------|
| Conf number       | Total quantity | Price    | Basis of quotation | Condition Code |
| 34307121          | 34,201         | \$0.1500 |                    |                |

If this confirmation does not correspond with your records please contact us within 48 hours, on 13 13 80 between 8am and 8pm (AEST), Monday to Friday.

#### **Payment options**

All proceeds must be received by 9am on the above settlement date. This transaction will be settled in accordance with your instructions.



executed on one or both of these exchanges

\* WealthHub Securities is a Market Participant of both the Australian Securities Exchange Limited (ASX) and Chi-X Australia Pty Ltd (Chi-X). As such, your transaction may have been

## **ResApp Health Limited**

ABN: 51 094 468 318 Place of Incorporation: NSW

## S118 CHESS HOLDING STATEMENT

For statement enquiries contact your CHESS Sponsor:

WEALTHHUB SECURITIES LIMITED GPO BOX 4545

C/O SETTLEMENTS MANAGER MELBOURNE, VIC 3001 1300 756 528

Holder ID Number (HIN):0077726101CHESS Sponsor's ID (PID):01227Statement Period:May 2018Page:1 of 1

## **RAP - ORDINARY FULLY PAID**

| te        | Transaction Type  | Transaction ID   | Ex/Cum | Quar  | ntity | Holding |
|-----------|---|------------------|--------|-------|-------|---------|
|           |   |                  | Status | On    | Off   | Balance |
| 22 May 18 | Movement of Securities due to<br>Purchase, Sale or Transfer | 001738E27AZGKX00 |        | 20000 |       | 20000   |

## FOR YOUR INFORMATION

To obtain full terms and conditions of an Issuer's securities contact the Issuer's Registrar or the Issuer directly.

- For information about CHESS Depositary Interests (CDIs) and to obtain a free copy of the Financial Services Guide (FSG) or any supplementary FSG for CHESS Depositary Nominees Pty Ltd go to www.asx.com.au/cdis or phone 131 279.
- ASX Settlement may by law need to disclose information in CHESS Holdings to third parties.
- Do you have a small shareholding? Donate to Australian charities using ShareGift's brokerage-free service & receive tax deduction when over \$2. www.sharegiftaustralia.org.au
   *Refer overleaf for additional important information*



Share Registry Details:

LINK MARKET SERVICES LIMITED LOCKED BAG A14, SYDNEY SOUTH NSW 1235 Ph: 02 82807111

բկկկնիկիրերինիկը

215369 01227 NUMARG PTY LTD <MARGARETS S/F A/C> 33 RIPLEY WAY DUNCRAIG WA 6023

MARGARETS SUPER FUND 33 RIPLEY WAY DUNCRAIG WA 6023

Trade date: As at date: Settlement date: Confirmation number: Account number: Exchange: Registration type: HIN: 18/05/2018 18/05/2018 22/05/2018 38008306 NT1912732-002 ASX/Chi-X\* Broker Sponsored 0077726101

Registration Details: NUMARG PTY LTD <MARGARETS S/F A/C>, 33 RIPLEY WAY DUNCRAIG WA 6023

Tax invoice - please retain for tax purposes.

| We have bou | ght for you: | We have bought for you:                   |                         |               |  |  |  |
|-------------|--------------|---|-------------------------|---------------|--|--|--|
| Quantity    | Code         | Security Description                      | Average price per share | Consideration |  |  |  |
| 20,000      | RAP.ASX      | RESAPP HEALTH LIMITED ORDINARY FULLY PAID | \$0.1400                | \$2,800.00    |  |  |  |
|             |              | Brokerage                                 |                         | \$14.95       |  |  |  |
|             |              | includes GST                              |                         | \$1.36        |  |  |  |
|             |              | Total amount payable                      |                         | \$2,814.95    |  |  |  |

AFSL No. 23 0704

| Contributing trac | des:           |          |                    |                |
|-------------------|----------------|----------|--------------------|----------------|
| Conf number       | Total quantity | Price    | Basis of quotation | Condition Code |
| 38008306          | 20,000         | \$0.1400 |                    |                |

If this confirmation does not correspond with your records please contact us within 48 hours, on 13 13 80 between 8am and 8pm (AEST), Monday to Friday.

#### **Payment options**

All proceeds must be received by 9am on the above settlement date. This transaction will be settled in accordance with your instructions.

## SILVER CITY MINERALS LIMITED



t+612 9437 1737 | 1+612 9906 5233 | www.silvercityminaratis.com.au | ABN 68 130 933 309 Level 1, 80 Chandes Street St Leonards NSW 2085 Australia IPO Bax 956, Crows Nest, NSW 1855 Austra ABN: 68 130 933 309 Place of Incorporation/Registration: NSW

## եկկելվերիներինկեր

215369 01227 NUMARG PTY LTD <MARGARETS S/F A/C> 33 RIPLEY WAY DUNCRAIG WA 6023

## S120 CHESS HOLDING STATEMENT

For statement enquiries contact your CHESS Sponsor:

WEALTHHUB SECURITIES LIMITED

GPO BOX 4545 C/O SETTLEMENTS MANAGER MELBOURNE, VIC 3001

1300 756 528

| Holder ID Number (HIN):   | 0077726101 |
|---------------------------|------------|
| CHESS Sponsor's ID (PID): | 01227      |
| Statement Period:         | May 2018   |
| Page:                     | 1 of 1     |

## **SCI - ORDINARY FULLY PAID**

| te        | Transaction Type  | Transaction ID   | Ex/Cum<br>Status | Qu<br>On | antity<br>Off | Holding<br>Balance |
|-----------|---|------------------|------------------|----------|---------------|--------------------|
|           | Balance Brought Forward fro                                 | m 13 Mar 18      |                  |          |               | 75000              |
| 16 May 18 | Movement of Securities due to Purchase, Sale or Transfer    | 001738D67AABLJ00 |                  |          | 25836         | 49164              |
| 18 May 18 | Movement of Securities due to Purchase, Sale or Transfer    | 001738D878VR9M00 | )                |          | 9036          | 40128              |
| 21 May 18 | Movement of Securities due to Purchase, Sale or Transfer    | 001738E17I7B1L00 |                  |          | 38964         | 1164               |
| 30 May 18 | Movement of Securities due to<br>Purchase, Sale or Transfer | 001738F079BH6O00 |                  | 150000   |               | 151164             |
| 31 May 18 | Movement of Securities due to<br>Purchase, Sale or Transfer | 001738F179JMGW00 | 0                | 50000    |               | 201164             |

## FOR YOUR INFORMATION

To obtain full terms and conditions of an Issuer's securities contact the Issuer's Registrar or the Issuer directly.

- For information about CHESS Depositary Interests (CDIs) and to obtain a free copy of the Financial Services Guide (FSG) or any supplementary FSG for CHESS Depositary Nominees Pty Ltd go to www.asx.com.au/cdis or phone 131 279.
- ASX Settlement may by law need to disclose information in CHESS Holdings to third parties.
- Do you have a small shareholding? Donate to Australian charities using ShareGift's brokerage-free service & receive tax deduction when over \$2. www.sharegiftaustralia.org.au
  Refer overleaf for additional important information



Share Registry Details:

BOARDROOM PTY LIMITED GPO BOX 3993 SYDNEY NSW 2001 Ph: 02 92909600

MARGARETS SUPER FUND 33 RIPLEY WAY DUNCRAIG WA 6023 Trade date: As at date: Settlement date: Confirmation number: Account number: Exchange: Registration type: HIN: 29/05/2018 29/05/2018 31/05/2018 38247876 NT1912732-002 ASX/Chi-X\* Broker Sponsored 0077726101

Registration Details: NUMARG PTY LTD <MARGARETS S/F A/C>, 33 RIPLEY WAY DUNCRAIG WA 6023

Tax invoice - please retain for tax purposes.

| We have bou |         |  | the second s | - and the same |
|-------------|---------|--|--|----------------|
| Quantity    | Code    | Security Description                             | Average price per share  | Consideration  |
| 50,000      | SCI.ASX | SILVER CITY MINERALS LIMITED ORDINARY FULLY PAID | \$0.0400   | \$2,000.00     |
| in surer    |         | Brokerage  |  | \$0.00         |
|             |         | includes GST                                     |  | \$0.00         |
|             |         | Total amount payable                             |  | \$2,000.00     |

### Contributing trades

| Conf number | Total quantity | Price    | Basis of quotation | Condition Code |
|-------------|----------------|----------|--------------------|----------------|
| 38247876    | 50.000         | \$0.0400 |                    | XT             |

#### All or part of this transaction has been crossed.

If this confirmation does not correspond with your records please contact us within 48 hours, on 13 13 80 between 8am and 8pm (AEST), Monday to Friday.

#### **Payment options**

All proceeds must be received by 9am on the above settlement date. This transaction will be settled in accordance with your instructions.

MARGARETS SUPER FUND 33 RIPLEY WAY DUNCRAIG WA 6023 Trade date: As at date: Settlement date: Confirmation number: Account number: Exchange: Registration type: HIN:

vielbourne

Registration Details: NUMARG PTY LTD <MARGARETS S/F A/C>, 33 RIPLEY WAY DUNCRAIG WA 6023 28/05/2018 28/05/2018 30/05/2018 38232430 NT1912732-002 ASX/Chi-X\* Broker Sponsored 0077726101

Tax invoice - please retain for tax purposes.

| We have boug | ght for you: |  |                         |               |
|--------------|--------------|--|-------------------------|---------------|
| Quantity     | Code         | Security Description                             | Average price per share | Consideration |
| 150,000      | SCI.ASX      | SILVER CITY MINERALS LIMITED ORDINARY FULLY PAID | \$0.0400                | \$6,000.00    |
|              |              | Brokerage  |                         | \$19.95       |
|              |              | includes GST                                     |                         | \$1.81        |
|              |              | Total amount payable                             |                         | \$6,019.95    |

AFSL No. 23 0704

### Contributing trades:

| Conf number | Total quantity | Price    | Basis of quotation | Condition Code   |
|-------------|----------------|----------|--------------------|--|
| 38232430    | 150.000        | \$0.0400 |                    | C The second s |

If this confirmation does not correspond with your records please contact us within 48 hours, on 13 13 80 between 8am and 8pm (AEST), Monday to Friday.

#### **Payment options**

All proceeds must be received by 9am on the above settlement date. This transaction will be settled in accordance with your instructions.

## Sell confirmation

MARGARETS SUPER FUND 33 RIPLEY WAY DUNCRAIG WA 6023 Trade date: As at date: Settlement date: Confirmation number: Account number: Exchange: Registration type: HIN: 17/05/2018 17/05/2018 21/05/2018 37938116 NT1912732-002 ASX/Chi-X\* Broker Sponsored 0077726101

Registration Details: NUMARG PTY LTD <MARGARETS S/F A/C>, 33 RIPLEY WAY DUNCRAIG WA 6023

Tax invoice - please retain for tax purposes.

| Quantity | Code    | Security Description                             | Average price per share | Consideration |
|----------|---------|--|-------------------------|---------------|
| 38,964   | SCI.ASX | SILVER CITY MINERALS LIMITED ORDINARY FULLY PAID | \$0.0410                | \$1,597.52    |
|          |         | Brokerage  |                         | \$0.00        |
|          |         | includes GST                                     |                         | \$0.00        |
|          |         | Total amount receivable                          |                         | \$1,597.52    |

| Contributing trades: |                |          |                    |                |
|----------------------|----------------|----------|--------------------|----------------|
| Conf number          | Total quantity | Price    | Basis of quotation | Condition Code |
| 37938116             | 38,964         | \$0.0410 |                    |                |

If this confirmation does not correspond with your records please contact us within 48 hours, on 13 13 80 between 8am and 8pm (AEST), Monday to Friday.

#### Settlement instructions

All securities must be received by 9am AEST on the above settlement date. This transaction will be settled in accordance with your instructions as follows.

## Sell confirmation

MARGARETS SUPER FUND 33 RIPLEY WAY **DUNCRAIG WA 6023** 

Trade date: As at date: Settlement date: **Confirmation number:** Account number: Exchange: Registration type: HIN:

**Registration Details:** NUMARG PTY LTD <MARGARETS S/F A/C>, **33 RIPLEY WAY** DUNCRAIG WA 6023

16/05/2018 16/05/2018 18/05/2018 37929192 NT1912732-002 ASX/Chi-X\* **Broker Sponsored** 0077726101

Tax invoice - please retain for tax purposes.

| Quantity | Code    | Security Description                             | Average price per share | Consideration |
|----------|---------|--|-------------------------|---------------|
| 9,036    | SCI.ASX | SILVER CITY MINERALS LIMITED ORDINARY FULLY PAID | \$0.0410                | \$370.48      |
|          |         | Brokerage  |                         | \$14.95       |
|          |         | includes GST                                     |                         | \$1.36        |
|          |         | Total amount receivable                          |                         | \$355.53      |

| and the second se | The second state of the se |          |                    |                |
|---|--|----------|--------------------|----------------|
| Conf number   | Total quantity   | Price    | Basis of quotation | Condition Code |
| 37929192  | 9,036  | \$0.0410 |                    |                |

If this confirmation does not correspond with your records please contact us within 48 hours, on 13 13 80 between 8am and 8pm (AEST), Monday to Friday.

#### Settlement instructions

All securities must be received by 9am AEST on the above settlement date. This transaction will be settled in accordance with your instructions as follows.

# Sell confirmation

MARGARETS SUPER FUND 33 RIPLEY WAY DUNCRAIG WA 6023 Trade date: As at date: Settlement date: Confirmation number: Account number: Exchange: Registration type: HIN:

loounn

14/05/2018 16/05/2018 37831676 NT1912732-002 ASX/Chi-X\* Broker Sponsored 0077726101

14/05/2018

Registration Details: NUMARG PTY LTD <MARGARETS S/F A/C>, 33 RIPLEY WAY DUNCRAIG WA 6023

Tax invoice - please retain for tax purposes.

| Quantity | Code     | Security Description                             | Average price per share | Consideration |
|----------|----------|--|-------------------------|---------------|
| 25,836   | SCI.ASX  | SILVER CITY MINERALS LIMITED ORDINARY FULLY PAID | \$0.0390                | \$1,007.60    |
|          |          | Brokerage  |                         | \$14.95       |
|          | <i>w</i> | includes GST                                     |                         | \$1.36        |
|          |          | Total amount receivable                          |                         | \$992.65      |

#### Contributing trades

| Conf number | Total quantity | Price    | <b>Basis of quotation</b> | Condition Code |
|-------------|----------------|----------|---------------------------|----------------|
|             | 25,836         | \$0.0390 |                           |                |

If this confirmation does not correspond with your records please contact us within 48 hours, on 13 13 80 between 8am and 8pm (AEST), Monday to Friday.

#### Settlement instructions

All securities must be received by 9am AEST on the above settlement date. This transaction will be settled in accordance with your instructions as follows.

\* WealthHub Securities is a Market Participant of both the Australian Securities Exchange Limited (ASX) and Chi-X Australia Pty Ltd (Chi-X). As such, your transaction may have been executed on one or both of these exchanges

#### SILVER CITY MINERALS LIMITED



t +61 2 5437 1737 | f +81 2 9906 5233 | wow silvercityminerats.com.au | ABN 58 130 933 309 Level , 80 Chandes Street 51 Loonade NSW 2055 Australia | PO Box 956, Crows Nest, NSW 1585 Austra ABN: 68 130 933 309 Place of Incorporation/Registration: NSW

# ւրիկվերիկերորորեր

227288 01227 NUMARG PTY LTD <MARGARETS S/F A/C> 33 RIPLEY WAY DUNCRAIG WA 6023

## S126 CHESS HOLDING STATEMENT

For statement enquiries contact your CHESS Sponsor:

WEALTHHUB SECURITIES LIMITED

GPO BOX 4545 C/O SETTLEMENTS MANAGER MELBOURNE, VIC 3001

**1300 756 528** 

| Holder ID Number (HIN):   | 0077726101 |
|---------------------------|------------|
| CHESS Sponsor's ID (PID): | 01227      |
| Statement Period:         | March 2018 |
| Page:                     | 1 of 1     |

#### **SCI - ORDINARY FULLY PAID**

| le        | Transaction Type  | Transaction ID  | Ex/Cum | Qua | ntity | Holding |
|-----------|---|-----------------|--------|-----|-------|---------|
| Pres.     |   |                 | Status | On  | Off   | Balance |
|           | Balance Brought Forward fro                                 | m 12 Oct 17     |        |     |       | 150000  |
| 13 Mar 18 | Movement of Securities due to<br>Purchase, Sale or Transfer | 001738727H2YK00 | 0      |     | 75000 | 75000   |

#### FOR YOUR INFORMATION

To obtain full terms and conditions of an Issuer's securities contact the Issuer's Registrar or the Issuer directly.

- For information about CHESS Depositary Interests (CDIs) and to obtain a free copy of the Financial Services Guide (FSG) or any supplementary FSG for CHESS Depositary Nominees Pty Ltd go to www.asx.com.au/cdis or phone 131 279.
- ☞ ASX Settlement may by law need to disclose information in CHESS Holdings to third parties.
- Do you have a small shareholding? Donate to Australian charities using ShareGift's brokerage-free service & receive tax deduction when over \$2. www.sharegiftaustralia.org.au
   *Refer overleaf for additional important information*



#### Share Registry Details:

BOARDROOM PTY LIMITED GPO BOX 3993 SYDNEY NSW 2001 Ph: 02 92909600

# Sell confirmation

MARGARETS SUPER FUND 33 RIPLEY WAY DUNCRAIG WA 6023 Trade date: As at date: Settlement date: Confirmation number: Account number: Exchange: Registration type: HIN:

Toluidi

09/03/2018 09/03/2018 13/03/2018 36065466 NT1912732-002 ASX/Chi-X\* Broker Sponsored 0077726101

Registration Details: NUMARG PTY LTD <MARGARETS 5/F A/C>, 33 RIPLEY WAY DUNCRAIG WA 6023

Tax invoice - please retain for tax purposes.

| Quantity | Code    | Security Description                             | Average price per share | Consideration |
|----------|---------|--|-------------------------|---------------|
| 75,000   | SCI.ASX | SILVER CITY MINERALS LIMITED ORDINARY FULLY PAID | \$0.0460                | \$3,450.00    |
|          |         | Brokerage  |                         | \$14.95       |
|          |         | includes GST                                     |                         | \$1.36        |
|          |         | Total amount receivable                          |                         | \$3,435.05    |

AFSL No. 23 0704

#### Contributing trade

| and the second s |                |          |                    |                |  |
|--|----------------|----------|--------------------|----------------|--|
| Conf number  | Total quantity | Price    | Basis of quotation | Condition Code |  |
| 36065466   | 75,000         | \$0.0460 |                    | ХТ             |  |

#### All or part of this transaction has been crossed.

If this confirmation does not correspond with your records please contact us within 48 hours, on 13 13 80 between 8am and 8pm (AEST), Monday to Friday.

#### Settlement instructions

All securities must be received by 9am AEST on the above settlement date. This transaction will be settled in accordance with your instructions as follows.

\* WealthHub Securities is a Market Participant of both the Australian Securities Exchange Limited (ASX) and Chi-X Australia Pty Ltd (Chi-X). As such, your transaction may have been executed on one or both of these exchanges

#### SILVER CITY MINERALS LIMITED



t+61294371737 | f+61299055233 | www.silvercityminerats.com.au | ABN 68130933309 Lovel 1, 80 Chandos Street St Loonards NSW 2065 Australia | PO Box 956, Crows Nest, NSW 1585 Austral ABN: 68 130 933 309 Place of Incorporation/Registration: NSW

# երիկվերիներիների

177118 01227 NUMARG PTY LTD <MARGARETS S/F A/C> 33 RIPLEY WAY DUNCRAIG WA 6023

## S128 CHESS HOLDING STATEMENT

For statement enquiries contact your CHESS Sponsor:

WEALTHHUB SECURITIES LIMITED GPO BOX 4545 C/O SETTLEMENTS MANAGER MELBOURNE, VIC 3001

**1300 756 528** 

|                           | 0077726101   |  |  |
|---------------------------|--------------|--|--|
| CHESS Sponsor's ID (PID): | 01227        |  |  |
| Statement Period:         | October 2017 |  |  |
| Page:                     | 1 of 1       |  |  |
|                           |              |  |  |

#### **SCI - ORDINARY FULLY PAID**

| E         | Transaction Type  | Transaction ID  | Ex/Cum | Qua | ntity  | Holding |
|-----------|---|-----------------|--------|-----|--------|---------|
| ii        |   |                 | Status | On  | Off    | Balance |
|           | Balance Brought Forward fro                                 | m 29 Jun 17     |        |     |        | 275000  |
| 12 Oct 17 | Movement of Securities due to<br>Purchase, Sale or Transfer | 001737S57B374W0 | 0      |     | 125000 | 150000  |

#### FOR YOUR INFORMATION

To obtain full terms and conditions of an Issuer's securities contact the Issuer's Registrar or the Issuer directly.

- For information about CHESS Depositary Interests (CDIs) and to obtain a free copy of the Financial Services Guide (FSG) or any supplementary FSG for CHESS Depositary Nominees Pty Ltd go to www.asx.com.au/cdis or phone 131 279.
- ➡ ASX Settlement may by law need to disclose information in CHESS Holdings to third parties.
- Do you have a small shareholding? Donate to Australian charities using ShareGift's brokerage-free service & receive tax deduction when over \$2. www.sharegiftaustralia.org.au
   *Refer overleaf for additional important information*



Share Registry Details:

BOARDROOM PTY LIMITED GPO BOX 3993 SYDNEY NSW 2001 Ph: 02 92909600

ibtrade.com.au

# Sell confirmation

MARGARETS SUPER FUND 33 RIPLEY WAY DUNCRAIG WA 6023

Trade date: As at date: Settlement date: Confirmation number: Account number: Exchange: Registration type: HIN: 10/10/2017 10/10/2017 12/10/2017 31470270 NT1912732-002 ASX/Chi-X\* Broker Sponsored 0077726101

Registration Details: NUMARG PTY LTD <MARGARETS S/F A/C>, 33 RIPLEY WAY DUNCRAIG WA 6023

Tax invoice - please retain for tax purposes.

| Quantity | Code    | Security Description                             | Average price per share | Consideration |
|----------|---------|--|-------------------------|---------------|
| 125,000  | SCI.ASX | SILVER CITY MINERALS LIMITED ORDINARY FULLY PAID | \$0.0460                | \$5,750.00    |
|          |         | Brokerage  |                         | \$19.95       |
|          |         | includes GST                                     |                         | \$1.81        |
|          |         | Total amount receivable                          |                         | \$5,730.05    |

AFSL No. 23 0704

#### Contributing trades:

| Conformation | Total augustitu | Price    | Pasis of quatation | Condition Code |
|--------------|-----------------|----------|--------------------|----------------|
| Conf number  | Total quantity  | Price    | Basis of quotation | Condition Code |
| -31470270    | 125,000         | \$0.0460 |                    |                |

If this confirmation does not correspond with your records please contact us within 48 hours, on 13 13 80 between 8am and 8pm (AEST), Monday to Friday.

#### Settlement instructions

All securities must be received by 9am AEST on the above settlement date. This transaction will be settled in accordance with your instructions as follows.

\* WealthHub Securities is a Market Participant of both the Australian Securities Exchange Limited (ASX) and Chi-X Australia Pty Ltd (Chi-X). As such, your transaction may have been executed on one or both of these exchanges

| SIRTEX  | S130<br>CHESS HOLDING STATEMENT  |
|---|--|
| A.C.N. 078 166 122<br>State of Incorporation/Registration: WA | For statement enquiries contact<br>your CHESS Sponsor:<br>WEALTHHUB SECURITIES LIMITED<br>GPO BOX 4545 |
| LIIIIIIIIIIIIIIIIIIIIIIIIIIIIIIIIIIIII                        | C/O SETTLEMENTS MANAGER<br>MELBOURNE, VIC 3001<br>2010 1300 756 528                                    |
| <margarets a="" c="" f="" s=""><br/>33 RIPLEY WAY</margarets> | Holder ID Number (HIN): 0077726101   |
| DUNCRAIG WA 6023  | CHESS Sponsor's ID (PID): 01227  |
|   | Statement Period: June 2018  |
|   | Page: 1 of 1   |

#### **SRX - ORDINARY FULLY PAID**

| te        | Transaction Type  | Transaction ID  | Ex/Cum | Qua | ntity | Holding |
|-----------|---|-----------------|--------|-----|-------|---------|
|           |   |                 | Status | On  | Off   | Balance |
|           | Balance Brought Forward fro                                 | m 29 Jun 17     |        |     |       | 500     |
| 14 Jun 18 | Movement of Securities due to<br>Purchase, Sale or Transfer | 001738G57CQ16N0 | 0      |     | 500   | 0       |

#### FOR YOUR INFORMATION

To obtain full terms and conditions of an Issuer's securities contact the Issuer's Registrar or the Issuer directly.

- For information about CHESS Depositary Interests (CDIs) and to obtain a free copy of the Financial Services Guide (FSG) or any supplementary FSG for CHESS Depositary Nominees Pty Ltd go to www.asx.com.au/cdis or phone 131 279.
- ASX Settlement may by law need to disclose information in CHESS Holdings to third parties.
- Do you have a small shareholding? Donate to Australian charities using ShareGift's brokerage-free service & receive tax deduction when over \$2. www.sharegiftaustralia.org.au
   *Refer overleaf for additional important information*

#### Share Registry Details:

LINK MARKET SERVICES LIMITED LOCKED BAG A14, SYDNEY SOUTH NSW 1235 Ph: 02 82807111



# Sell confirmation

MARGARETS SUPER FUND 33 RIPLEY WAY DUNCRAIG WA 6023 Trade date: As at date: Settlement date: Confirmation number: Account number: Exchange: Registration type: HIN: 12/06/2018 12/06/2018 14/06/2018 38584705 NT1912732-002 ASX/Chi-X\* Broker Sponsored 0077726101

Registration Details: NUMARG PTY LTD <MARGARETS S/F A/C>, 33 RIPLEY WAY DUNCRAIG WA 6023

Tax invoice - please retain for tax purposes.

| Quantity | Code    | Security Description                       | Average price per share | Consideration |
|----------|---------|--|-------------------------|---------------|
| 500      | SRX.ASX | SIRTEX MEDICAL LIMITED ORDINARY FULLY PAID | \$29.6200               | \$14,810.00   |
|          |         | Brokerage                                  |                         | \$19.95       |
|          |         | includes GST                               |                         | \$1.81        |
|          |         | Total amount receivable                    |                         | \$14,790.05   |

AFSL No. 23 0704

| Contributing trac | les:           |           |                    |                |
|-------------------|----------------|-----------|--------------------|----------------|
| Conf number       | Total quantity | Price     | Basis of quotation | Condition Code |
| 38584705          | 500            | \$29.6200 |                    |                |

if this confirmation does not correspond with your records please contact us within 48 hours, on 13 13 80 between 8am and 8pm (AEST), Monday to Friday.

#### Settlement instructions

All securities must be received by 9am AEST on the above settlement date. This transaction will be settled in accordance with your instructions as follows.

\* WealthHub Securities is a Market Participant of both the Australian Securities Exchange Limited (ASX) and Chi-X Australia Pty Ltd (Chi-X). As such, your transaction may have been executed on one or both of these exchanges

# **Sundance Energy Australia Limited**

ABN 76 112 202 883 State of Incorporation/Registration: SA

հվկելորիներիներիների

**33 RIPLEY WAY** DUNCRAIG WA 6023

01227 NUMARG PTY LTD <MARGARETS S/F A/C>

215369

# **CHESS HOLDING STATE**

For statement enquiries contact your CHESS Sponsor:

#### WEALTHHUB SECURITIES LIMITED

GPO BOX 4545 C/O SETTLEMENTS MANAGER MELBOURNE, VIC 3001 **1300 756 528** 

| Holder ID Number (HIN):   | 007772610 |  |  |
|---------------------------|-----------|--|--|
| CHESS Sponsor's ID (PID): | 01227     |  |  |
| Statement Period:         | May 2018  |  |  |
| Page:                     | 1 of 1    |  |  |

#### **SEA - ORDINARY FULLY PAID**

| te        | Transaction Type  | Transaction ID   | Ex/Cum | Quar  | ntity | Holding |
|-----------|---|------------------|--------|-------|-------|---------|
| North St. |   |                  | Status | On    | Off   | Balance |
| 17 May 18 | Movement of Securities due to<br>Purchase, Sale or Transfer | 001738D7785MHL00 |        | 75000 |       | 75000   |

#### FOR YOUR INFORMATION

To obtain full terms and conditions of an Issuer's securities contact the Issuer's Registrar or the Issuer directly.

- For information about CHESS Depositary Interests (CDIs) and to obtain a free copy of the Financial Services Guide (FSG) or any supplementary FSG for CHESS Depositary Nominees Pty Ltd go to www.asx.com.au/cdis or phone 131 279.
- ASX Settlement may by law need to disclose information in CHESS Holdings to third parties.
- Do you have a small shareholding? Donate to Australian charities using ShareGift's brokerage-free service & receive tax deduction when over \$2. www.sharegiftaustralia.org.au Refer overleaf for additional important information

#### Share Registry Details:

COMPUTERSHARE INVESTOR SERVICES PTY LTD GPO BOX 1903 ADELAIDE SA 5001 Ph: 1300 556 161



# Buy confirmation

MARGARETS SUPER FUND 33 RIPLEY WAY DUNCRAIG WA 6023 Trade date: As at date: Settlement date: Confirmation number: Account number: Exchange: Registration type: HIN: 15/05/2018 15/05/2018 17/05/2018 37847271 NT1912732-002 ASX/Chi-X\* Broker Sponsored 0077726101

Registration Details: NUMARG PTY LTD <MARGARETS S/F A/C>, 33 RIPLEY WAY DUNCRAIG WA 6023

Tax invoice - please retain for tax purposes.

| Quantity | Code    | Security Description                                     | Average price per share | Consideration |
|----------|---------|--|-------------------------|---------------|
| 75,000   | SEA.ASX | SUNDANCE ENERGY AUSTRALIA LIMITED<br>ORDINARY FULLY PAID | \$0.0730                | \$5,475.00    |
|          |         | Brokerage  |                         | \$19.95       |
|          |         | includes GST   |                         | \$1.81        |
|          |         | Total amount payable                                     |                         | \$5,494.95    |

| Contributing tra | des:           |          |                    |                |
|------------------|----------------|----------|--------------------|----------------|
| Conf number      | Total quantity | Price    | Basis of quotation | Condition Code |
| 37847271         | 75,000         | \$0.0730 |                    |                |

If this confirmation does not correspond with your records please contact us within 48 hours, on 13 13 80 between 8am and 8pm (AEST), Monday to Friday.

#### **Payment options**

All proceeds must be received by 9am on the above settlement date. This transaction will be settled in accordance with your instructions.

\* WealthHub Securities is a Market Participant of both the Australian Securities Exchange Limited (ASX) and Chi-X Australia Pty Ltd (Chi-X). As such, your transaction may have been executed on one or both of these exchanges

# Washington H Soul Pattinson & Company Limited

A.C.N. 000 002 728 State of Incorporation/Registration: NSW

# S134 CHESS HOLDING STATEMENT

For statement enquiries contact your CHESS Sponsor:

WEALTHHUB SECURITIES LIMITED

GPO BOX 4545 C/O SETTLEMENTS MANAGER MELBOURNE, VIC 3001

**1300 756 528** 

| Holder ID Number (HIN):   | 0077726101 |
|---------------------------|------------|
| CHESS Sponsor's ID (PID): | 01227      |
| Statement Period:         | June 2018  |
| Page:                     | 1 of 1     |

#### 202237 01227 NUMARG PTY LTD <MARGARETS S/F A/C>

33 RIPLEY WAY DUNCRAIG WA 6023

#### **SOL - ORDINARY FULLY PAID**

| nte       | Transaction Type  | Transaction ID   | Ex/Cum | Quar | ntity | Holding |
|-----------|---|------------------|--------|------|-------|---------|
|           |   |                  | Status | On   | Off   | Balance |
| 08 Jun 18 | Movement of Securities due to<br>Purchase, Sale or Transfer | 001738F97C5HNN00 |        | 1000 |       | 1000    |

#### FOR YOUR INFORMATION

To obtain full terms and conditions of an Issuer's securities contact the Issuer's Registrar or the Issuer directly.

- For information about CHESS Depositary Interests (CDIs) and to obtain a free copy of the Financial Services Guide (FSG) or any supplementary FSG for CHESS Depositary Nominees Pty Ltd go to www.asx.com.au/cdis or phone 131 279.
- ASX Settlement may by law need to disclose information in CHESS Holdings to third parties.
- Do you have a small shareholding? Donate to Australian charities using ShareGift's brokerage-free service & receive tax deduction when over \$2. www.sharegiftaustralia.org.au
   Refer overleaf for additional important information

#### Share Registry Details:

ADVANCED SHARE REGISTRY PO BOX 1156 NEDLANDS WA 6909 Ph: 08 9389 8033



# nadtraue

# **Buy confirmation**

MARGARETS SUPER FUND 33 RIPLEY WAY DUNCRAIG WA 6023 Trade date: As at date: Settlement date: Confirmation number: Account number: Exchange: Registration type: HIN:

Registration Details: NUMARG PTY LTD <MARGARETS S/F A/C>, 33 RIPLEY WAY DUNCRAIG WA 6023 06/06/2018 06/06/2018 08/06/2018 38470466 NT1912732-002 ASX/Chi-X\* Broker Sponsored 0077726101

Tax invoice - please retain for tax purposes.

| Quantity | Code    | Security Description   | Average price per share      | Consideration |
|----------|---------|--|------------------------------|---------------|
| 1,000    | SOL.ASX | WASHINGTON H SOUL PATTINSON & COMPANY<br>LIMITED ORDINARY FULLY PAID | \$19.5100                    | \$19,510.00   |
|          |         | Brokerage  |                              | \$19.95       |
|          |         | includes GST   |                              | \$1.81        |
|          |         | Total amount payable   | en la sur sur sur sur sur se | \$19,529.95   |

| Contributing trac | les:           |           |                    |                |
|-------------------|----------------|-----------|--------------------|----------------|
| Conf number       | Total quantity | Price     | Basis of quotation | Condition Code |
| 38470466          | 1,000          | \$19.5100 |                    |                |

If this confirmation does not correspond with your records please contact us within 48 hours, on 13 13 80 between 8am and 8pm (AEST), Monday to Friday.

#### **Payment options**

All proceeds must be received by 9am on the above settlement date. This transaction will be settled in accordance with your instructions.

\* WealthHub Securities is a Market Participant of both the Australian Securities Exchange Limited (ASX) and Chi-X Australia Pty Ltd (Chi-X). As such, your transaction may have been exeruted on one or both of these exchanges



հիկկվիկիլինովըլիկուն

NUMARG PTY LTD <MARGARETS S/F A/C>

33 RIPLEY WAY DUNCRAIG WA 6023

176038

01227



For statement enquiries contact your CHESS Sponsor:

WEALTHHUB SECURITIES LIMITED GPO BOX 4545

C/O SETTLEMENTS MANAGER MELBOURNE, VIC 3001 200 756 528

| and a second |               |
|--|---------------|
| Holder ID Number (HIN):  | 0077726101    |
| CHESS Sponsor's ID (PID):  | 01227         |
| Statement Period:  | February 2018 |
| Page:  | 1 of 1        |

#### **WES - ORDINARY FULLY PAID**

| ce        | Transaction Type  | Transaction ID   | Ex/Cum | Qua | ntity | Holding |
|-----------|---|------------------|--------|-----|-------|---------|
|           |   |                  | Status | On  | Off   | Balance |
| 07 Feb 18 | Movement of Securities due to<br>Purchase, Sale or Transfer | 001738387E34P000 |        | 700 |       | 700     |

#### FOR YOUR INFORMATION

To obtain full terms and conditions of an Issuer's securities contact the Issuer's Registrar or the Issuer directly.

- For information about CHESS Depositary Interests (CDIs) and to obtain a free copy of the Financial Services Guide (FSG) or any supplementary FSG for CHESS Depositary Nominees Pty Ltd go to www.asx.com.au/cdis or phone 131 279.
- ASX Settlement may by law need to disclose information in CHESS Holdings to third parties.
- Do you have a small shareholding? Donate to Australian charities using ShareGift's brokerage-free service & receive tax deduction when over \$2. www.sharegiftaustralia.org.au
   *Refer overleaf for additional important information*

#### Share Registry Details:

COMPUTERSHARE INVESTOR SERVICES PTY LTD GPO BOX D182 PERTH WA 6840 Ph: 1300 557 010



S137

alter for an alter to the termine the

# **Buy confirmation**

MARGARETS SUPER FUND 33 RIPLEY WAY DUNCRAIG WA 6023 Trade date: As at date: Settlement date: Confirmation number: Account number: Exchange: Registration type: HIN: 05/02/2018 05/02/2018 07/02/2018 34956252 NT1912732-002 ASX/Chi-X\* Broker Sponsored 0077726101

Registration Details: NUMARG PTY LTD <MARGARETS S/F A/C>, 33 RIPLEY WAY DUNCRAIG WA 6023

Tax invoice - please retain for tax purposes.

| We have bought for you: |         |  |                         |               |  |
|-------------------------|---------|--|-------------------------|---------------|--|
| Quantity                | Code    | Security Description                   | Average price per share | Consideration |  |
| 700                     | WES.ASX | WESFARMERS LIMITED ORDINARY FULLY PAID | \$42.4000               | \$29,680.00   |  |
|                         |         | Brokerage                              |                         | \$32.65       |  |
|                         |         | includes GST                           |                         | \$2.97        |  |
|                         |         | Total amount payable                   |                         | \$29,712.65   |  |

| Contributing trac | des:           |           |                    |                |
|-------------------|----------------|-----------|--------------------|----------------|
| Conf number       | Total quantity | Price     | Basis of quotation | Condition Code |
| 34956252          | 700            | \$42.4000 |                    |                |

If this confirmation does not correspond with your records please contact us within 48 hours, on 13 13 80 between 8am and 8pm (AEST), Monday to Friday.

#### **Payment options**

All proceeds must be received by 9am on the above settlement date. This transaction will be settled in accordance with your instructions.

\* WealthHub Securities is a Market Participant of both the Australian Securities Exchange Limited (ASX) and Chi-X Australia Pty Ltd (Chi-X). As such, your transaction may have been executed on one or both of these exchanges

| WPG Resources Ltd   | S138   |
|---|--|
| ABN: 51 109 426 502<br>Place of Incorporation/Registration: NSW | CHESS HOLDING STATEMENT                                |
|   | For statement enquiries contact<br>your CHESS Sponsor: |
|   | WEALTHHUB SECURITIES LIMITED                           |
|   | GPO BOX 4545<br>C/O SETTLEMENTS MANAGER                |

հիկկզիկելինոլորիկոն

NUMARG PTY LTD <MARGARETS S/F A/C>

**33 RIPLEY WAY** DUNCRAIG WA 6023

176038

01227

MANAGER MELBOURNE, VIC 3001 1300 756 528

| Holder ID Number (HIN):   | 0077726101    |  |
|---------------------------|---------------|--|
| CHESS Sponsor's ID (PID): | 01227         |  |
| Statement Period:         | February 2018 |  |
| Page:                     | 1 of 1        |  |

#### WPG - ORDINARY FULLY PAID

| te        | Transaction Type  | Transaction ID   | Ex/Cum | Quar   | ntity | Holding |
|-----------|---|------------------|--------|--------|-------|---------|
|           |   |                  | Status | On     | Off   | Balance |
|           | Balance Brought Forward fro                                 | m 30 Jan 18      |        |        |       | 200000  |
| 12 Feb 18 | Movement of Securities due to<br>Purchase, Sale or Transfer | 001738437FITZW00 |        | 102667 |       | 302667  |

#### FOR YOUR INFORMATION

To obtain full terms and conditions of an Issuer's securities contact the Issuer's Registrar or the Issuer directly.

- For information about CHESS Depositary Interests (CDIs) and to obtain a free copy of the Financial Services Guide (FSG) or any supplementary FSG for CHESS Depositary Nominees Pty Ltd go to www.asx.com.au/cdis or phone 131 279.
- ✤ ASX Settlement may by law need to disclose information in CHESS Holdings to third parties.
- To you have a small shareholding? Donate to Australian charities using ShareGift's brokerage-free service & receive tax deduction when over \$2. www.sharegiftaustralia.org.au Refer overleaf for additional important information

#### Share Registry Details:

BOARDROOM PTY LIMITED GPO BOX 3993 SYDNEY NSW 2001 Ph: 02 92909600



# **Buy confirmation**

MARGARETS SUPER FUND 33 RIPLEY WAY DUNCRAIG WA 6023 Trade date: As at date: Settlement date: Confirmation number: Account number: Exchange: Registration type: HIN: 08/02/2018 08/02/2018 12/02/2018 35176652 NT1912732-002 ASX/Chi-X\* Broker Sponsored 0077726101

Registration Details: NUMARG PTY LTD <MARGARETS S/F A/C>, 33 RIPLEY WAY DUNCRAIG WA 6023

Tax invoice - please retain for tax purposes.

| Code    |                                       |                           |                           |
|---------|---------------------------------------|---------------------------|---------------------------|
| code    | Security Description                  | Average price per share   | Consideration             |
| WPG.ASX | WPG RESOURCES LTD ORDINARY FULLY PAID | \$0.0280                  | \$2,874.68                |
|         | Brokerage                             |                           | \$14.95                   |
|         | includes GST                          |                           | \$1.36                    |
|         | Total amount payable                  |                           | \$2,889.63                |
|         | WPG.ASX                               | Brokerage<br>includes GST | Brokerage<br>includes GST |

| Contributing trad | des:           |          |                    |                |
|-------------------|----------------|----------|--------------------|----------------|
| Conf number       | Total quantity | Price    | Basis of quotation | Condition Code |
| 35176652          | 102,667        | \$0.0280 |                    |                |

If this confirmation does not correspond with your records please contact us within 48 hours, on 13 13 80 between 8am and 8pm (AEST), Monday to Friday.

#### **Payment options**

All proceeds must be received by 9am on the above settlement date. This transaction will be settled in accordance with your instructions.

\* WealthHub Securities is a Market Participant of both the Australian Securities Exchange Limited (ASX) and Chi-X Australia Pty Ltd (Chi-X). As such, your transaction may have been excuted on one or both of these exchanges

| ABN: 51 109 426 502<br>Place of Incorporation/Registration: NSW | CHESS HOLDING STATEMENT                                |
|---|--|
|   | For statement enquiries contact<br>your CHESS Sponsor: |

երիկոնիկոներոնների

01227 NUMARG PTY LTD <MARGARETS S/F A/C>

**33 RIPLEY WAY** DUNCRAIG WA 6023

143009

WEALTHHUB SECURITIES LIMITED GPO BOX 4545 C/O SETTLEMENTS MANAGER MELBOURNE, VIC 3001

S140

1300 756 528

| Holder ID Number (HIN):   | 0077726101   |
|---------------------------|--------------|
| CHESS Sponsor's ID (PID): | 01227        |
| Statement Period:         | January 2018 |
| Page:                     | 1 of 1       |

| WPG- | ORD | INARY | FULLY | PAID |
|------|-----|-------|-------|------|
|------|-----|-------|-------|------|

| vate      | Transaction Type  | Transaction ID   | Ex/Cum | Quar  | ntity | Holding |
|-----------|---|------------------|--------|-------|-------|---------|
|           |   |                  | Status | On    | Off   | Balance |
|           | Balance Brought Forward fro                                 | m 29 Jun 17      |        |       |       | 110250  |
| 30 Jan 18 | Movement of Securities due to<br>Purchase, Sale or Transfer | 001738307E3UE800 | )      | 89750 |       | 200000  |

#### FOR YOUR INFORMATION

To obtain full terms and conditions of an Issuer's securities contact the Issuer's Registrar or the Issuer directly.

- For information about CHESS Depositary Interests (CDIs) and to obtain a free copy of the Financial Services Guide (FSG) or any supplementary FSG for CHESS Depositary Nominees Pty Ltd go to www.asx.com.au/cdis or phone 131 279.
- ASX Settlement may by law need to disclose information in CHESS Holdings to third parties.
- Do you have a small shareholding? Donate to Australian charities using ShareGift's brokerage-free service & receive tax deduction when over \$2. www.sharegiftaustralia.org.au Refer overleaf for additional important information

#### **Share Registry Details:**

BOARDROOM PTY LIMITED GPO BOX 3993 SYDNEY NSW 2001 Ph: 02 92909600



# **Buy confirmation**

MARGARETS SUPER FUND 33 RIPLEY WAY DUNCRAIG WA 6023 Trade date: As at date: Settlement date: Confirmation number: Account number: Exchange: Registration type: HIN: 25/01/2018 25/01/2018 30/01/2018 34720328 NT1912732-002 ASX/Chi-X\* Broker Sponsored 0077726101

Registration Details: NUMARG PTY LTD <MARGARETS S/F A/C>, 33 RIPLEY WAY DUNCRAIG WA 6023

Tax invoice - please retain for tax purposes.

| Quantity | Code    | Security Description                  | Average price per share | Consideration |
|----------|---------|---------------------------------------|-------------------------|---------------|
| 89,750   | WPG.ASX | WPG RESOURCES LTD ORDINARY FULLY PAID | \$0.0190                | \$1,705.25    |
|          |         | Brokerage                             |                         | \$14.95       |
|          |         | includes GST                          |                         | \$1.36        |
|          |         | Total amount payable                  |                         | \$1,720.20    |

| Contributing trades: |                |          |                    |                |
|----------------------|----------------|----------|--------------------|----------------|
| Conf number          | Total quantity | Price    | Basis of quotation | Condition Code |
| 34720328             | 89,750         | \$0.0190 |                    |                |

If this confirmation does not correspond with your records please contact us within 48 hours, on 13 13 80 between 8am and 8pm (AEST), Monday to Friday.

#### **Payment options**

All proceeds must be received by 9am on the above settlement date. This transaction will be settled in accordance with your instructions.

\* WealthHub Securities is a Market Participant of both the Australian Securities Exchange Limited (ASX) and Chi-X Australia Pty Ltd (Chi-X). As such, your transaction may have been executed on one or both of these exchanges

# **P-PRIOR YEAR INFORMATION**



# Financial statements and reports for the year ended 30 June 2017

Margarets Super Fund

Prepared for: Numarg Pty Ltd



**Operating Statement** 

Statement of Financial Position

Notes to the Financial Statements

**Trustees Declaration** 

Statement Of Taxable Income

**Members Statement** 

**Investment Summary** 

Market Movement

Investment Income

**Trial Balance** 

# Margarets Super Fund Operating Statement

For the year ended 30 June 2017



|  | Note | 2017   | 2016    |
|--|------|--------|---------|
|  |      | \$     | \$      |
| Income   |      |        |         |
| Investment Income  |      |        |         |
| Dividends Received   | 3    | 498    | 2,576   |
| Interest Received  |      | 956    | 1,583   |
| Investment Gains   |      |        |         |
| Changes in Market Values                                     | 4    | 48,250 | 67,591  |
| Contribution Income  |      |        |         |
| Personal Non Concessional                                    |      | 0      | 34      |
| Other Contributions  |      | 20     | 0       |
| Other Income   |      |        |         |
| Interest Received ATO General Interest Charge                |      | 0      | 2       |
| Total Income   | _    | 49,724 | 71,786  |
| Expenses   |      |        |         |
| Accountancy Fees   |      | 1,870  | 8,922   |
| Administration Costs   |      | 514    | 0       |
| ATO Supervisory Levy   |      | 259    | 259     |
| Auditor's Remuneration                                       |      | 1,320  | 0       |
| ASIC Fees  |      | 47     | 0       |
| Bank Charges   |      | 0      | 54      |
| Member Payments  |      |        |         |
| Pensions Paid  |      | 21,890 | 21,620  |
| Total Expenses   | _    | 25,900 | 30,855  |
| Benefits accrued as a result of operations before income tax | _    | 23,824 | 40,930  |
| Income Tax Expense   |      | (655)  | (1,069) |
| Benefits accrued as a result of operations                   |      | 24,479 | 41,999  |

The accompanying notes form part of these financial statements.

Refer to compilation report

## Margarets Super Fund Statement of Financial Position

As at 30 June 2017

| Nc  | te | 2017    | 2016               |
|---|----|---------|--------------------|
|   |    | \$      | \$                 |
| Assets  |    |         |                    |
| Investments   |    |         |                    |
| Shares in Listed Companies (Australian)   | 2  | 373,069 | 405,830            |
| Total Investments   |    | 373,069 | 405,830            |
| Other Assets  |    |         |                    |
| NAB Trade 301000640   |    | 0       | 122                |
| NAB - Cash Maximiser  |    | 11      | 11                 |
| NAB Trade NT1295623004  |    | 130     | 19,039             |
| NAB - Cheque Account  |    | 48      | 48                 |
| NAB Trade 303032260   |    | 401     | 0                  |
| NAB Trade NT1912732005  |    | 78,010  | 0                  |
| Income Tax Refundable   |    | 655     | 1,605              |
| Total Other Assets  |    | 79,255  | 20,825             |
| Total Assets  |    | 452,324 | 426,655            |
| Less:   |    |         |                    |
| Liabilities   |    |         |                    |
| Pension Payable   |    | 1,190   | 0                  |
| Total Liabilities   |    | 1,190   | 0                  |
| Net assets available to pay benefits  |    | 451,134 | 426,655            |
|   |    | 101,101 |                    |
| Represented by:   |    | 101,101 |                    |
| Represented by:<br>Liability for accrued benefits allocated to members' accounts                                    |    |         |                    |
|   |    | 155,628 | 146,806            |
| Liability for accrued benefits allocated to members' accounts   |    |         | 146,806<br>279,279 |
| Liability for accrued benefits allocated to members' accounts<br>Selden, Margaret - Pension (Account Based Pension) |    | 155,628 |                    |

The accompanying notes form part of these financial statements.

Refer to compilation report

# Notes to the Financial Statements

For the year ended 30 June 2017

#### Note 1: Summary of Significant Accounting Policies

The trustees have prepared the financial statements on the basis that the superannuation fund is a non-reporting entity because there are no users dependent on general purpose financial statements. The financial statements are therefore special purpose financial statements that have been prepared in order to meet the requirements of the Superannuation Industry (Supervision) Act 1993 and accompanying Regulations, the trust deed of the fund and the needs of members.

The financial statements have also been prepared on a cash basis and are based on historical costs, except for investments, which have been measured at market values.

The following significant accounting policies, which are consistent with the policies applied in the previous period unless otherwise stated, have been adopted in the preparation of the financial statements.

The financial statements were authorised for issue by the Director(s).

#### a. Measurement of Investments

The fund initially recognises:

- (i) an investment when it controls the future economic benefits expected to flow from the asset. For financial assets, the trade date is considered the date on which control of the future economic benefits attributable to the asset passes to the fund; and
- (ii) a financial liability on the date it becomes a party to the contractual provisions of the instrument.

Investments of the fund have been measured at their market values, which is the amount that a willing buyer of the asset could reasonably be expected to pay to acquire the asset from a willing seller if the following assumptions were made:

- that the buyer and the seller deal with each other at arm's length in relation to the sale;
- that the sale occurred after proper marketing of the asset; and
- that the buyer and the seller acted knowledgeably and prudentially in relation to the sale.

Market values have been determined as follows:

- (i) shares and other securities listed on the Australian Securities Exchange by reference to the relevant market quotations at the end of the reporting period;
- (ii) units in managed funds by reference to the unit redemption price at the end of the reporting period;
- (iii) fixed-interest securities by reference to the redemption price at the end of the reporting period;
- (iv) unlisted investments are stated at trustees' assessment based on estimated market value at balance date or where necessary, an external valuer's opinion; and
- (v) investment properties at trustees' assessment of market value or where necessary a qualified independent valuer's opinion at the end of reporting period.

Financial liabilities, such as trade creditors and other payables, are measured at the gross value of the outstanding balance at the reporting date. The trustees have determined that the gross values of the fund's financial liabilities are equivalent to their market values. Any remeasurement changes in the gross values of non-current financial liabilities (including liabilities for members' accrued benefits) are recognised in the operating statement in the periods in which they occur.

#### b. Cash and Cash Equivalents

Cash and cash equivalents include cash on hand and at call, deposits with banks and short-term, highly liquid investments that are readily convertible to cash and are subject to an insignificant risk of change in value.

#### c. Revenue

Revenue is recognised at the fair value of the consideration received or receivable.

#### Interest revenue

Interest revenue is recognised in respect of fixed-interest securities, and cash and cash equivalent balances. Interest revenue is recognised upon receipt.

### Notes to the Financial Statements

For the year ended 30 June 2017

#### **Dividend revenue**

Dividend revenue is recognised when the dividend has been paid or, in the case of dividend reinvestment schemes, when the dividend is credited to the benefit of the fund.

#### **Rental revenue**

Rental revenue arising from operating leases on investment properties is recognised upon receipt.

#### **Distribution revenue**

Distributions from unit trusts and managed funds are recognised as at the date the unit value is quoted ex-distribution and if not received at the end of the reporting period, are reflected in the statement of financial position as a receivable at market value.

#### Remeasurement changes in market values

Remeasurement changes in the market values of assets are recognised as income and are determined as the difference between the market value at year-end or consideration received (if sold during the year) and the market value as at the prior year-end or cost (if the investment was acquired during the period).

#### d. Liability for Accrued Benefits

The liability for accrued benefits represents the fund's present obligation to pay benefits to members and beneficiaries and has been calculated as the difference between the carrying amount of the assets and the carrying amount of the other payables and income tax liabilities as at the end of the reporting period.

#### e. Critical Accounting Estimates and Judgements

The preparation of financial statements requires the trustees to make judgements, estimates and assumptions that affect the application of accounting policies and the reported amounts of assets and liabilities, income and expenses. Actual results may differ from these estimates.

Estimates and underlying assumptions are reviewed on an ongoing basis. Revisions to accounting estimates are recognised in the period in which the estimate is revised and in any future period affected.

#### Note 2: Shares in Listed Companies (Australian)

| Note 2. Shares in Listed Companies (Australian) | 2017<br>\$ | 2016<br>\$ |
|---|------------|------------|
| Aurelia Metals Limited                          | 123,043    | 86,623     |
| Azure Minerals Limited                          | 0          | 7,600      |
| Benitec Biopharma Limited                       | 1,250      | 0          |
| Black Oak Minerals Limited                      | 0          | 4,800      |
| Condor Blanco Mines Limited                     | 45         | 45         |
| Cybg Plc  | 0          | 3,128      |
| Domino's Pizza Enterprises Limited              | 0          | 34,065     |
| Gold Road Resources Limited                     | 77,050     | 75,325     |
| Hammer Metals Limited                           | 3,600      | 0          |
| Invocare Limited                                | 0          | 3,942      |
|   |            |            |

# Notes to the Financial Statements

For the year ended 30 June 2017

| Kairiki Energy Limited           | 1,040   | 1,040   |
|----------------------------------|---------|---------|
| Minotaur Exploration Ltd         | 16,000  | 12,400  |
| Money3 Corporation Limited       | 1       | 1       |
| Millennium Minerals Limited      | 21,041  | 22,500  |
| National Australia Bank Limited  | 29,590  | 0       |
| Northern Star Resources Ltd      | 16,625  | 17,290  |
| Oncosil Medical Ltd              | 0       | 3,780   |
| Plantation Capital Ltd           | 2,020   | 3,030   |
| Red Metal Limited                | 7,533   | 6,764   |
| Ramelius Resources Limited       | 56,250  | 91,350  |
| Saracen Mineral Holdings Limited | 0       | 21,600  |
| Silver City Minerals Limited     | 5,225   | 0       |
| Sirtex Medical Limited           | 8,125   | 0       |
| WPG Resources Ltd                | 4,630   | 10,548  |
|                                  | 373,068 | 405,831 |
|                                  |         |         |

#### Note 3: Dividends

|                                    | 2017<br>\$ | 2016<br>\$ |
|------------------------------------|------------|------------|
| Domino's Pizza Enterprises Limited | 97         | 242        |
| Invocare Limited                   | 51         | 67         |
| National Australia Bank Limited    | 0          | 990        |
| Northern Star Resources Ltd        | 350        | 60         |
| Ramsay Health Care Limited         | 0          | 235        |
| Resmed Inc                         | 0          | 29         |
| Telstra Corporation Limited        | 0          | 310        |
| Westpac Banking Corp               | 0          | 644        |
|                                    | 498        | 2,577      |

# **Notes to the Financial Statements**

|   | 2017<br>\$ | 2016<br>\$ |
|---|------------|------------|
| Shares in Listed Companies (Australian) |            |            |
| AWE Limited                             | 0          | 2,598      |
| Aurelia Metals Limited                  | 31,716     | 16,008     |
| Azure Minerals Limited                  | 1,035      | (1,035)    |
| Bank Of Queensland Limited.             | 0          | (417)      |
| Benitec Biopharma Limited               | (765)      | 0          |
| Black Oak Minerals Limited              | (4,800)    | (3,467)    |
| Carnarvon Petroleum Limited             | 0          | 1,132      |
| Condor Blanco Mines Limited             | 0          | (105)      |
| Cybg Plc                                | 200        | (200)      |
| Domino's Pizza Enterprises Limited      | (10,753)   | 10,753     |
| Gold Road Resources Limited             | 1,725      | 20,500     |
| Hammer Metals Limited                   | (3,420)    | 0          |
| Invocare Limited                        | (573)      | 1,123      |
| Kairiki Energy Limited                  | 0          | 135        |
| Millennium Minerals Limited             | 3,814      | 6,000      |
| Minotaur Exploration Ltd                | 3,600      | (1,911)    |
| National Australia Bank Limited         | (1,354)    | 0          |
| Northern Star Resources Ltd             | (665)      | 5,445      |
| Oncosil Medical Ltd                     | 825        | (825)      |
| Plantation Capital Ltd                  | (1,010)    | (3,030)    |
| Ramelius Resources Limited              | (1,482)    | 24,487     |
| Red Metal Limited                       | 1,704      | 3,908      |
| Resmed Inc                              | 0          | (450)      |
| Saracen Mineral Holdings Limited        | (3,560)    | 3,560      |
| Silver City Minerals Limited            | (3,295)    | 0          |
| Sirtex Medical Limited                  | (540)      | 0          |
| WPG Resources Ltd                       | (2,178)    | (2,514)    |
| Wesfarmers Limited (SRN I0132959617)    | 0          | 2,404      |

# **Notes to the Financial Statements**

|   | 10,224     | 84,100     |
|---|------------|------------|
| Total Unrealised Movement               | 10,224     | 84,100     |
| Realised Movements in Market Value      | 2017<br>\$ | 2016<br>\$ |
| Shares in Listed Companies (Australian) |            |            |
| AWE Limited                             | 0          | (3,208)    |
| Ardea Resources Limited                 | 264        | 0          |
| Azure Minerals Limited                  | (5,915)    | 0          |
| BHP Billiton Limited                    | 0          | (1,100)    |
| Bank Of Queensland Limited.             | 0          | 494        |
| Blackmores Limited                      | 0          | (2,738)    |
| CSL Limited                             | 0          | (865)      |
| Carnarvon Petroleum Limited             | 0          | (6,252)    |
| Cybg Plc                                | 145        | 0          |
| Domino's Pizza Enterprises Limited      | 10,200     | 4,486      |
| Doray Minerals Limited                  | 0          | (865)      |
| Gold Road Resources Limited             | 0          | 8,698      |
| Heron Resources Limited                 | (1,939)    | 0          |
| Invocare Limited                        | 528        | (2,100)    |
| MZI Resources Ltd                       | 0          | (2,032)    |
| Millennium Minerals Limited             | 7,908      | 0          |
| National Australia Bank Limited         | 0          | (3,100)    |
| Oncosil Medical Ltd                     | (2,136)    | 0          |
| Phosphagenics Limited                   | (705)      | 0          |
| Ramelius Resources Limited              | 27,411     | 0          |
| Ramsay Health Care Limited              | 0          | (4,967)    |
| Red Metal Limited                       | 2,564      | 0          |
| Resapp Health Limited                   | 225        | 0          |
| Resmed Inc                              | 0          | 470        |
| Saracen Mineral Holdings Limited        | 653        | 0          |

# **Notes to the Financial Statements**

| Telstra Corporation Limited.         | 0       | (1,780)  |
|--------------------------------------|---------|----------|
| WPG Resources Ltd                    | (1,178) | 0        |
| Wesfarmers Limited (SRN I0132959617) | 0       | (1,651)  |
|                                      | 38,025  | (16,510) |
| Total Realised Movement              | 38,025  | (16,510) |
| Total Market Movement                | 48,249  | 67,590   |

The directors of the trustee company have determined that the fund is not a reporting entity and that the special purpose financial statements should be prepared in accordance with the accounting policies described in Note 1 to the financial statements.

In the opinion of the directors of the trustee company:

- the financial statements and notes to the financial statements for the year ended 30 June 2017 present fairly, in all material respects, the financial position of the superannuation fund at 30 June 2017 and the results of its operations for the year then ended in accordance with the accounting policies described in Note 1 to the financial statements;
- (ii) the financial statements and notes to the financial statements have been prepared in accordance with the requirements of the trust deed; and
- (iii) the operation of the superannuation fund has been carried out in accordance with its trust deed and in compliance with the requirements of the Superannuation Industry (Supervision) Act 1993 and associated Regulations during the year ended 30 June 2017.

Signed in accordance with a resolution of the directors of the trustee company by:

Margaret Selden Numarg Pty Ltd Director

Dated this ..... day of .....

# Margarets Super Fund Statement of Taxable Income



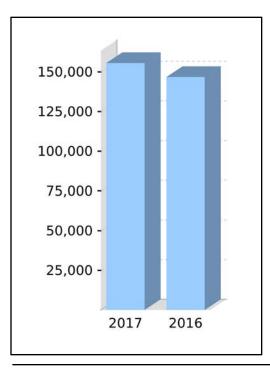
|   | 2017      |
|---|-----------|
|   | \$        |
| Benefits accrued as a result of operations          | 23,824.00 |
| Less  |           |
| Increase in MV of investments                       | 10,224.00 |
| Exempt current pension income                       | 1,660.00  |
| Realised Accounting Capital Gains                   | 38,026.00 |
| Non Taxable Contributions                           | 20.00     |
|   | 49,930.00 |
| Add   |           |
| SMSF non deductible expenses                        | 4,010.00  |
| Pension Payments                                    | 21,890.00 |
| Franking Credits                                    | 201.00    |
| TFN Credits - Interest                              | 8.00      |
|   | 26,109.00 |
| SMSF Annual Return Rounding                         | (3.00)    |
| Taxable Income or Loss                              | 0.00      |
| Income Tax on Taxable Income or Loss                | 0.00      |
| Less  |           |
| Franking Credits                                    | 200.98    |
| Tax Adjustment - Exploration Credit Tax Offset (E4) | 446.00    |
| TAX PAYABLE   | (646.98)  |
| Less  |           |
| TFN Credits   | 8.00      |
| CURRENT TAX OR REFUND                               | (654.98)  |
| Supervisory Levy                                    | 259.00    |
| AMOUNT DUE OR REFUNDABLE                            | (395.98)  |
|   |           |

#### Margaret Selden PO Box 501 Balcatta, Western Australia, 6914, Australia



| Your Details               |                       | Nominated Beneficiaries | N/A     |
|----------------------------|-----------------------|-------------------------|---------|
| Date of Birth :            | 29/01/1951            | Vested Benefits         | 155,628 |
| Age:                       | 66                    | Total Death Benefit     | 155,628 |
| Tax File Number:           | Provided              |                         |         |
| Date Joined Fund:          | 24/02/2006            |                         |         |
| Service Period Start Date: | 24/02/2006            |                         |         |
| Date Left Fund:            |                       |                         |         |
| Member Code:               | SELMAR00003P          |                         |         |
| Account Start Date         | 24/02/2006            |                         |         |
| Account Type:              | Pension               |                         |         |
| Account Description:       | Account Based Pension |                         |         |

| Your Balance                              |         |  |
|---|---------|--|
| Total Benefits                            | 155,628 |  |
|   |         |  |
| Preservation Components                   |         |  |
| Preserved                                 |         |  |
| Unrestricted Non Preserved                | 155,628 |  |
| Restricted Non Preserved                  |         |  |
| <u>Tax Components</u><br>Tax Free (0.00%) |         |  |
| Taxable                                   | 155,628 |  |
| Тахаріе                                   | 155,628 |  |
| Investment Earnings Rate                  | 10%     |  |



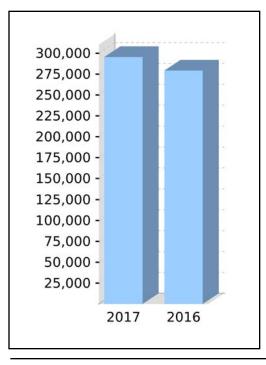
| Your Detailed Account Summary                      |                      |                      |
|--|----------------------|----------------------|
| Opening balance at 01/07/2016                      | This Year<br>146,806 | Last Year<br>134,868 |
| Increases to Member account during the period      |                      |                      |
| Employer Contributions                             |                      |                      |
| Personal Contributions (Concessional)              |                      |                      |
| Personal Contributions (Non Concessional)          |                      |                      |
| Government Co-Contributions<br>Other Contributions |                      |                      |
| Proceeds of Insurance Policies                     |                      |                      |
| Transfers In                                       |                      |                      |
| Net Earnings                                       | 16,005               | 22,039               |
| Internal Transfer In                               |                      |                      |
| Decreases to Member account during the period      |                      |                      |
| Pensions Paid                                      | 7,340                | 10,100               |
| Contributions Tax                                  |                      |                      |
| Income Tax   | (157)                |                      |
| No TFN Excess Contributions Tax                    |                      |                      |
| Excess Contributions Tax                           |                      |                      |
| Refund Excess Contributions                        |                      |                      |
| Division 293 Tax                                   |                      |                      |
| Insurance Policy Premiums Paid                     |                      |                      |
| Management Fees                                    |                      |                      |
| Member Expenses                                    |                      |                      |
| Benefits Paid/Transfers Out                        |                      |                      |
| Superannuation Surcharge Tax                       |                      |                      |
| Internal Transfer Out                              |                      |                      |
| Closing balance at 30/06/2017                      | 155,628              | 146,807              |

#### Margaret Selden PO Box 501 Balcatta, Western Australia, 6914, Australia



| Your Details               |                         | Nominated Beneficiaries | N/A     |
|----------------------------|-------------------------|-------------------------|---------|
| Date of Birth :            | 29/01/1951              | Vested Benefits         | 295,506 |
| Age:                       | 66                      | Total Death Benefit     | 295,506 |
| Tax File Number:           | Provided                |                         |         |
| Date Joined Fund:          | 24/02/2006              |                         |         |
| Service Period Start Date: | 24/02/2006              |                         |         |
| Date Left Fund:            |                         |                         |         |
| Member Code:               | SELMAR00004P            |                         |         |
| Account Start Date         | 24/02/2006              |                         |         |
| Account Type:              | Pension                 |                         |         |
| Account Description:       | Account Based Pension 2 |                         |         |

| Your Balance               |         |
|----------------------------|---------|
| Total Benefits             | 295,506 |
|                            |         |
| Preservation Components    |         |
| Preserved                  |         |
| Unrestricted Non Preserved | 295,506 |
| Restricted Non Preserved   |         |
| Tax Components             |         |
| Tax Free (99.67%)          | 46,101  |
| Taxable                    | 249,405 |
| Investment Earnings Rate   | 10%     |



| Your Detailed Account Summary                 |                      |                      |
|---|----------------------|----------------------|
| Opening balance at 01/07/2016                 | This Year<br>279,279 | Last Year<br>249,252 |
| Increases to Member account during the period |                      |                      |
| Employer Contributions                        |                      |                      |
| Personal Contributions (Concessional)         |                      |                      |
| Personal Contributions (Non Concessional)     |                      |                      |
| Government Co-Contributions                   |                      |                      |
| Other Contributions                           |                      |                      |
| Proceeds of Insurance Policies                |                      |                      |
| Transfers In                                  |                      |                      |
| Net Earnings                                  | 29,898               | 41,546               |
| Internal Transfer In                          |                      |                      |
| Decreases to Member account during the period |                      |                      |
| Pensions Paid                                 | 13,960               | 11,520               |
| Contributions Tax                             |                      |                      |
| Income Tax                                    | (289)                |                      |
| No TFN Excess Contributions Tax               |                      |                      |
| Excess Contributions Tax                      |                      |                      |
| Refund Excess Contributions                   |                      |                      |
| Division 293 Tax                              |                      |                      |
| Insurance Policy Premiums Paid                |                      |                      |
| Management Fees                               |                      |                      |
| Member Expenses                               |                      |                      |
| Benefits Paid/Transfers Out                   |                      |                      |
| Superannuation Surcharge Tax                  |                      |                      |
| Internal Transfer Out                         |                      |                      |
| Closing balance at 30/06/2017                 | 295,506              | 279,278              |

#### Margaret Selden PO Box 501 Balcatta, Western Australia, 6914, Australia



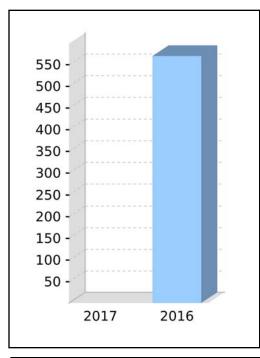
| Your Details               |              | Nominated Beneficiaries | N/A |
|----------------------------|--------------|-------------------------|-----|
| Date of Birth :            | 29/01/1951   | Vested Benefits         |     |
| Age:                       | 66           | Total Death Benefit     |     |
| Tax File Number:           | Provided     |                         |     |
| Date Joined Fund:          | 24/02/2006   |                         |     |
| Service Period Start Date: | 01/07/2015   |                         |     |
| Date Left Fund:            | 08/06/2017   |                         |     |
| Member Code:               | SELMAR00005A |                         |     |
| Account Start Date         | 01/07/2015   |                         |     |
| Account Type:              | Accumulation |                         |     |
| Account Description:       | Accumulation |                         |     |
|                            |              |                         |     |

0%

#### Your Balance Total Benefits

| Preservation Components    |
|----------------------------|
| Preserved                  |
| Unrestricted Non Preserved |
| Restricted Non Preserved   |
| Tax Components             |
| Tax Free                   |
|                            |
| Taxable                    |

Investment Earnings Rate



| Your Detailed Account Summary                 |           |           |
|---|-----------|-----------|
|   | This Year | Last Year |
| Opening balance at 01/07/2016                 | 570       |           |
| Increases to Member account during the period |           |           |
| Employer Contributions                        |           |           |
| Personal Contributions (Concessional)         |           |           |
| Personal Contributions (Non Concessional)     |           | 34        |
| Government Co-Contributions                   |           |           |
| Other Contributions                           | 20        |           |
| Proceeds of Insurance Policies                |           |           |
| Transfers In                                  |           |           |
| Net Earnings                                  |           |           |
| Internal Transfer In                          |           |           |
| Decreases to Member account during the period |           |           |
| Pensions Paid                                 |           |           |
| Contributions Tax                             |           |           |
| Income Tax                                    |           | (536)     |
| No TFN Excess Contributions Tax               |           |           |
| Excess Contributions Tax                      |           |           |
| Refund Excess Contributions                   |           |           |
| Division 293 Tax                              |           |           |
| Insurance Policy Premiums Paid                |           |           |
| Management Fees                               |           |           |
| Member Expenses                               |           |           |
| Benefits Paid/Transfers Out                   |           |           |
| Superannuation Surcharge Tax                  |           |           |
| Internal Transfer Out                         | 590       |           |
| Closing balance at 30/06/2017                 | 0         | 570       |

#### Margaret Selden PO Box 501 Balcatta, Western Australia, 6914, Australia



| Your Details               |                         | Nominated Beneficiaries | N/A |
|----------------------------|-------------------------|-------------------------|-----|
| Date of Birth :            | 29/01/1951              | Vested Benefits         |     |
| Age:                       | 66                      | Total Death Benefit     |     |
| Tax File Number:           | Provided                |                         |     |
| Date Joined Fund:          | 24/02/2006              |                         |     |
| Service Period Start Date: | 01/07/2015              |                         |     |
| Date Left Fund:            |                         |                         |     |
| Member Code:               | SELMAR00006P            |                         |     |
| Account Start Date         | 01/07/2016              |                         |     |
| Account Type:              | Pension                 |                         |     |
| Account Description:       | Account Based Pension 3 |                         |     |
|                            |                         |                         |     |

| Your  | Balance  |
|-------|----------|
| Total | Benefits |

# Preservation Components (502) Preserved (502) Unrestricted Non Preserved 502 Restricted Non Preserved 502 Tax Components 7 Tax Free (5.96%) Taxable 0%

| 2.0 - |      |      |  |
|-------|------|------|--|
| 1.9 - |      | <br> |  |
| 1.8 - |      | <br> |  |
| 1.7 - |      | <br> |  |
| 1.6 - |      | <br> |  |
| 1.5 - |      | <br> |  |
| 1.4 - |      | <br> |  |
| 1.3 - |      | <br> |  |
| 1.2 - |      | <br> |  |
| 1.1 - |      | <br> |  |
| 1.0 - | 2017 | 2016 |  |
|       |      |      |  |

|  | This Year | Last Year |
|--|-----------|-----------|
| Opening balance at 01/07/2016                      |           |           |
| Increases to Member account during the period      | <u>t</u>  |           |
| Employer Contributions                             |           |           |
| Personal Contributions (Concessional)              |           |           |
| Personal Contributions (Non Concessional)          |           |           |
| Government Co-Contributions<br>Other Contributions |           |           |
| Proceeds of Insurance Policies                     |           |           |
| Transfers In                                       |           |           |
| Net Earnings                                       |           |           |
| Internal Transfer In                               | 570       |           |
| Decreases to Member account during the period      | od        |           |
| Pensions Paid                                      | 570       |           |
| Contributions Tax                                  |           |           |
| Income Tax   |           |           |
| No TFN Excess Contributions Tax                    |           |           |
| Excess Contributions Tax                           |           |           |
| Refund Excess Contributions                        |           |           |
| Division 293 Tax                                   |           |           |
| Insurance Policy Premiums Paid                     |           |           |
| Management Fees                                    |           |           |
| Member Expenses                                    |           |           |
| Benefits Paid/Transfers Out                        |           |           |
| Superannuation Surcharge Tax                       |           |           |
| Internal Transfer Out                              |           |           |
|  |           | 1         |


#### Margaret Selden PO Box 501 Balcatta, Western Australia, 6914, Australia



| Date of Birth :29/01/1951Vested BenefitsAge:66Total Death BenefitTax File Number:Provided |  |
|---|--|
| Tax File Number: Provided   |  |
|   |  |
| Date Joined Fund: 24/02/2006  |  |
|   |  |
| Service Period Start Date: 01/07/2015   |  |
| Date Left Fund:   |  |
| Member Code: SELMAR00007P   |  |
| Account Start Date 08/06/2017   |  |
| Account Type: Pension   |  |
| Account Description: Account Based Pension 4  |  |

| Your  | Balance  |
|-------|----------|
| Total | Benefits |

| Preservation Components                                |      |
|--|------|
| Preserved  | (20) |
| Unrestricted Non Preserved                             | 20   |
| Restricted Non Preserved                               |      |
| <u>Tax Components</u><br>Tax Free (100.00%)<br>Taxable |      |
| Investment Earnings Rate                               | 0%   |



| Your Detailed Acco      | ount Summary   |           |           |
|-------------------------|--|-----------|-----------|
| Opening balance at      | 01/07/2016   | This Year | Last Year |
|                         |  |           |           |
|                         | ccount during the period   |           |           |
| Employer Contributions  | i de la construcción de la constru |           |           |
| Personal Contributions  | (Concessional)   |           |           |
| Personal Contributions  | (Non Concessional)   |           |           |
| Government Co-Contrib   | outions  |           |           |
| Other Contributions     |  |           |           |
| Proceeds of Insurance   | Policies   |           |           |
| Transfers In            |  |           |           |
| Net Earnings            |  |           |           |
| Internal Transfer In    |  | 20        |           |
| Decreases to Member a   | account during the period  |           |           |
| Pensions Paid           |  | 20        |           |
| Contributions Tax       |  |           |           |
| Income Tax              |  |           |           |
| No TFN Excess Contrib   | outions Tax  |           |           |
| Excess Contributions T  | ax   |           |           |
| Refund Excess Contrib   | utions   |           |           |
| Division 293 Tax        |  |           |           |
| Insurance Policy Premi  | ums Paid   |           |           |
| Management Fees         |  |           |           |
| Member Expenses         |  |           |           |
| Benefits Paid/Transfers | Out  |           |           |
| Superannuation Surcha   | irge Tax   |           |           |
| Internal Transfer Out   |  |           |           |
| Closing balance at      | 30/06/2017   | 0         |           |

# Margarets Super Fund Investment Summary Report

As at 30 June 2017

| Cash/Bank   | Accounts<br>NAB - Cash Maximiser<br>NAB - Cheque Account<br>NAB Trade 301000640<br>NAB Trade 303032260<br>NAB Trade NT1295623004 |              | 10.560000<br>47.530000 | 10.56<br>47.53 | 10.56     | 40.50     |              |            |  |
|-------------|--|--------------|------------------------|----------------|-----------|-----------|--------------|------------|--|
|             | NAB - Cheque Account<br>NAB Trade 301000640<br>NAB Trade 303032260   |              | 47.530000              |                | 10.56     | 10 50     |              |            |  |
|             | NAB Trade 301000640<br>NAB Trade 303032260   |              |                        | 17 50          |           | 10.56     |              |            |  |
|             | NAB Trade 303032260  |              | 0.140000               | 47.03          | 47.53     | 47.53     |              |            |  |
|             |  |              | 0.140000               | 0.14           | 0.14      | 0.14      |              |            |  |
|             | NAB Trade NT1295623004   |              | 401.470000             | 401.47         | 401.47    | 401.47    |              |            |  |
|             | NAD 11802 101 1203020004   |              | 130.210000             | 130.21         | 130.21    | 130.21    |              |            |  |
|             | NAB Trade NT1912732005   |              | 78,010.360000          | 78,010.36      | 78,010.36 | 78,010.36 |              |            |  |
|             |  |              |                        | 78,600.27      |           | 78,600.27 |              | 0.00 %     |  |
| Shares in L | isted Companies (Australi  | ian)         |                        |                |           |           |              |            |  |
| AMI.AX      | Aurelia Metals Limited   | 665,099.00   | 0.185000               | 123,043.32     | 0.15      | 99,825.15 | 23,218.17    | 23.26 %    |  |
| BLT.AX      | Benitec Biopharma Limited  | 10,000.00    | 0.125000               | 1,250.00       | 0.20      | 2,014.95  | (764.95)     | (37.96) %  |  |
| BOK.AX      | Black Oak Minerals Limited   | 26,667.00    | 0.000000               | 0.00           | 0.31      | 8,266.73  | (8,266.73)   | (100.00) % |  |
| CDB.AX      | Condor Blanco Mines Limited  | 5,000.00     | 0.009000               | 45.00          | 0.24      | 1,214.95  | (1,169.95)   | (96.30) %  |  |
| GOR.AX      | Gold Road Resources Limited  | 115,000.00   | 0.670000               | 77,050.00      | 0.23      | 25,934.94 | 51,115.06    | 197.09 %   |  |
| HMX.AX      | Hammer Metals Limited  | 100,000.00   | 0.036000               | 3,600.00       | 0.07      | 7,019.95  | (3,419.95)   | (48.72) %  |  |
| KIK.AX      | Kairiki Energy Limited   | 130,000.00   | 0.008000               | 1,040.00       | 0.01      | 979.90    | 60.10        | 6.13 %     |  |
| MOY.AX      | Millennium Minerals Limited  | 113,734.00   | 0.185000               | 21,040.79      | 0.10      | 11,226.81 | 9,813.98     | 87.42 %    |  |
| MEP.AX      | Minotaur Exploration Ltd   | 200,000.00   | 0.080000               | 16,000.00      | 0.11      | 21,736.46 | (5,736.46)   | (26.39) %  |  |
| MNY.AX      | Money3 Corporation Limited   | 1.00         | 1.280000               | 1.28           | 1.14      | 1.14      | 0.14         | 12.28 %    |  |
| NAB.AX      | National Australia Bank Limited  | 1,000.00     | 29.590000              | 29,590.00      | 30.94     | 30,944.00 | (1,354.00)   | (4.38) %   |  |
| NST.AX      | Northern Star Resources Ltd  | 3,500.00     | 4.750000               | 16,625.00      | 3.38      | 11,844.90 | 4,780.10     | 40.36 %    |  |
| PLAUSA      | Plantation Capital Ltd   | 1,010,000.00 | 1.401000               | 1,415,010.00   | 0.09      | 87,896.35 | 1,327,113.65 | 1,509.86 % |  |
| RMS.AX      | Ramelius Resources Limited   | 125,000.00   | 0.450000               | 56,250.00      | 0.27      | 33,244.70 | 23,005.30    | 69.20 %    |  |
| RDM.AX      | Red Metal Limited  | 55,799.00    | 0.135000               | 7,532.87       | 0.05      | 2,576.72  | 4,956.15     | 192.34 %   |  |
| SCI.AX      | Silver City Minerals Limited   | 275,000.00   | 0.019000               | 5,225.00       | 0.03      | 8,519.85  | (3,294.85)   | (38.67) %  |  |
| SRX.AX      | Sirtex Medical Limited   | 500.00       | 16.250000              | 8,125.00       | 17.33     | 8,664.95  | (539.95)     | (6.23) %   |  |

11~

## Margarets Super Fund Investment Summary Report

|            |            |                         | Average Cost | Accounting Cost | Unrealised<br>Gain/(Loss) | Gain/<br>(Loss)%   | W   |
|------------|------------|-------------------------|--------------|-----------------|---------------------------|--|---|
| 110,250.00 | 0.042000   | 4,630.50                | 0.08         | 9,322.67        | (4,692.17)                | (50.33) %  |   |
|            |            | 1,786,058.76            |              | 371,235.12      | 1,414,823.64              | 381.11 %   |   |
|            |            | 1,864,659.03            |              | 449,835.39      | 1,414,823.64              | 314.52 %   | 1   |
|            | 110,250.00 | 110,250.00 0.042000<br> | 1,786,058.76 | 1,786,058.76    | 1,786,058.76 371,235.12   | 110,250.00         0.042000         4,630.50         0.08         9,322.67         (4,692.17)           1,786,058.76         371,235.12         1,414,823.64 | 110,250.00       0.042000       4,630.50       0.08       9,322.67       (4,692.17)       (50.33) %         1,786,058.76       371,235.12       1,414,823.64       381.11 % |

As at 30 June 2017

|               |                 |                 |              |                                | Unrealised         |              |            |               | Realised                |                             |
|---------------|-----------------|-----------------|--------------|--------------------------------|--------------------|--------------|------------|---------------|-------------------------|-----------------------------|
| Investment    | Date            | Description     | Units        | Accounting<br>Cost<br>Movement | Market<br>Movement | Depreciation | Balance    | Consideration | Accounting<br>Cost Base | Accounting<br>Profit/(loss) |
| Ardea Resou   | rces Limited    |                 |              |                                |                    |              |            |               |                         |                             |
|               | 05/10/2016      | Purchase        | 5,000.00     | 1,146.05                       | 0.00               | 0.00         | 1,146.05   | 0.00          | 0.00                    | 0.00                        |
|               | 21/02/2017      | Disposal        | (5,000.00)   | (1,146.05)                     | 0.00               | 0.00         | 0.00       | 1,410.05      | 1,146.05                | 264.00                      |
|               | 30/06/2017      |                 | 0.00         | 0.00                           | 0.00               | 0.00         | 0.00       | 1,410.05      | 1,146.05                | 264.00                      |
| Aurelia Metal | s Limited       |                 |              |                                |                    |              |            |               |                         |                             |
|               | 01/07/2016      | Opening Balance | 641,649.00   | 0.00                           | 0.00               | 0.00         | 86,622.62  | 0.00          | 0.00                    | 0.00                        |
|               | 04/08/2016      | Purchase        | 23,450.00    | 4,704.95                       | 0.00               | 0.00         | 91,327.57  | 0.00          | 0.00                    | 0.00                        |
|               | 07/06/2017      | Revaluation     | 0.00         | 0.00                           | 25,064.76          | 0.00         | 116,392.33 | 0.00          | 0.00                    | 0.00                        |
|               | 08/06/2017      | Revaluation     | 0.00         | 0.00                           | 28,390.25          | 0.00         | 144,782.58 | 0.00          | 0.00                    | 0.00                        |
|               | 08/06/2017      | Revaluation     | 0.00         | 0.00                           | (25,064.76)        | 0.00         | 119,717.82 | 0.00          | 0.00                    | 0.00                        |
|               | 30/06/2017      | Revaluation     | 0.00         | 0.00                           | 3,325.50           | 0.00         | 123,043.32 | 0.00          | 0.00                    | 0.00                        |
|               | 30/06/2017      |                 | 665,099.00   | 4,704.95                       | 31,715.75          | 0.00         | 123,043.32 | 0.00          | 0.00                    | 0.00                        |
| Azure Minera  | ls Limited      |                 |              |                                |                    |              |            |               |                         |                             |
|               | 01/07/2016      | Opening Balance | 200,000.00   | 0.00                           | 0.00               | 0.00         | 7,600.00   | 0.00          | 0.00                    | 0.00                        |
|               | 05/10/2016      | Purchase        | 50,000.00    | 1,764.95                       | 0.00               | 0.00         | 9,364.95   | 0.00          | 0.00                    | 0.00                        |
|               | 02/02/2017      | Disposal        | (250,000.00) | (10,399.85)                    | 0.00               | 0.00         | (1,034.90) | 4,485.05      | 10,399.85               | (5,914.80)                  |
|               | 02/02/2017      | Writeback       | 0.00         | 0.00                           | 1,034.90           | 0.00         | 0.00       | 0.00          | 0.00                    | 0.00                        |
|               | 30/06/2017      |                 | 0.00         | (8,634.90)                     | 1,034.90           | 0.00         | 0.00       | 4,485.05      | 10,399.85               | (5,914.80)                  |
| Benitec Bioph | narma Limited   |                 |              |                                |                    |              |            |               |                         |                             |
|               | 13/04/2017      | Purchase        | 10,000.00    | 2,014.95                       | 0.00               | 0.00         | 2,014.95   | 0.00          | 0.00                    | 0.00                        |
|               | 07/06/2017      | Revaluation     | 0.00         | 0.00                           | (564.95)           | 0.00         | 1,450.00   | 0.00          | 0.00                    | 0.00                        |
|               | 08/06/2017      | Revaluation     | 0.00         | 0.00                           | (564.95)           | 0.00         | 885.05     | 0.00          | 0.00                    | 0.00                        |
|               | 08/06/2017      | Revaluation     | 0.00         | 0.00                           | 564.95             | 0.00         | 1,450.00   | 0.00          | 0.00                    | 0.00                        |
|               | 30/06/2017      | Revaluation     | 0.00         | 0.00                           | (200.00)           | 0.00         | 1,250.00   | 0.00          | 0.00                    | 0.00                        |
|               | 30/06/2017      |                 | 10,000.00    | 2,014.95                       | (764.95)           | 0.00         | 1,250.00   | 0.00          | 0.00                    | 0.00                        |
| Black Oak Mi  | nerals Limited  |                 |              |                                |                    |              |            |               |                         |                             |
|               | 01/07/2016      | Opening Balance | 26,667.00    | 0.00                           | 0.00               | 0.00         | 4,800.06   | 0.00          | 0.00                    | 0.00                        |
|               | 30/06/2017      | Revaluation     | 0.00         | 0.00                           | (4,800.06)         | 0.00         | 0.00       | 0.00          | 0.00                    | 0.00                        |
|               | 30/06/2017      |                 | 26,667.00    | 0.00                           | (4,800.06)         | 0.00         | 0.00       | 0.00          | 0.00                    | 0.00                        |
| Condor Bland  | o Mines Limited |                 |              |                                |                    |              |            |               |                         |                             |
|               | 01/07/2016      | Opening Balance | 5,000.00     | 0.00                           | 0.00               | 0.00         | 45.00      | 0.00          | 0.00                    | 0.00                        |
|               | 30/06/2017      |                 | 5.000.00     | 0.00                           | 0.00               | 0.00         | 45.00      | 0.00          | 0.00                    | 0.00                        |

P20

|               |                  | Description       |             |                                | Unrealised         |              |           |               | Realised                |                             |
|---------------|------------------|-------------------|-------------|--------------------------------|--------------------|--------------|-----------|---------------|-------------------------|-----------------------------|
| Investment    | Date             |                   | Units       | Accounting<br>Cost<br>Movement | Market<br>Movement | Depreciation | Balance   | Consideration | Accounting<br>Cost Base | Accounting<br>Profit/(loss) |
| Cybg Plc      |                  |                   |             |                                |                    |              |           |               |                         |                             |
|               | 01/07/2016       | Opening Balance   | 750.00      | 0.00                           | 0.00               | 0.00         | 3,127.50  | 0.00          | 0.00                    | 0.00                        |
|               | 15/09/2016       | Disposal          | (750.00)    | (3,327.45)                     | 0.00               | 0.00         | (199.95)  | 3,472.55      | 3,327.45                | 145.10                      |
|               | 15/09/2016       | Writeback         | 0.00        | 0.00                           | 199.95             | 0.00         | 0.00      | 0.00          | 0.00                    | 0.00                        |
|               | 30/06/2017       |                   | 0.00        | (3,327.45)                     | 199.95             | 0.00         | 0.00      | 3,472.55      | 3,327.45                | 145.10                      |
| Domino's Pizz | za Enterprises L | imited            |             |                                |                    |              |           |               |                         |                             |
|               | 01/07/2016       | Opening Balance   | 500.00      | 0.00                           | 0.00               | 0.00         | 34,065.00 | 0.00          | 0.00                    | 0.00                        |
|               | 19/08/2016       | Disposal          | (200.00)    | (9,324.91)                     | 0.00               | 0.00         | 24,740.09 | 15,270.05     | 9,324.91                | 5,945.14                    |
|               | 19/08/2016       | Disposal          | (50.00)     | (2,331.23)                     | 0.00               | 0.00         | 22,408.86 | 3,875.05      | 2,331.23                | 1,543.82                    |
|               | 19/08/2016       | Writeback         | 0.00        | 0.00                           | (4,301.10)         | 0.00         | 18,107.76 | 0.00          | 0.00                    | 0.00                        |
|               | 19/08/2016       | Writeback         | 0.00        | 0.00                           | (1,075.27)         | 0.00         | 17,032.49 | 0.00          | 0.00                    | 0.00                        |
|               | 06/02/2017       | Disposal          | (250.00)    | (11,656.12)                    | 0.00               | 0.00         | 5,376.37  | 14,367.55     | 11,656.12               | 2,711.43                    |
|               | 06/02/2017       | Writeback         | 0.00        | 0.00                           | (5,376.37)         | 0.00         | 0.00      | 0.00          | 0.00                    | 0.00                        |
|               | 30/06/2017       |                   | 0.00        | (23,312.26)                    | (10,752.74)        | 0.00         | 0.00      | 33,512.65     | 23,312.26               | 10,200.39                   |
| Gold Road Re  | esources Limited | t                 |             |                                |                    |              |           |               |                         |                             |
|               | 01/07/2016       | Opening Balance   | 115,000.00  | 0.00                           | 0.00               | 0.00         | 75,325.00 | 0.00          | 0.00                    | 0.00                        |
|               | 07/06/2017       | Revaluation       | 0.00        | 0.00                           | 8,050.00           | 0.00         | 83,375.00 | 0.00          | 0.00                    | 0.00                        |
|               | 08/06/2017       | Revaluation       | 0.00        | 0.00                           | 8,625.00           | 0.00         | 92,000.00 | 0.00          | 0.00                    | 0.00                        |
|               | 08/06/2017       | Revaluation       | 0.00        | 0.00                           | (8,050.00)         | 0.00         | 83,950.00 | 0.00          | 0.00                    | 0.00                        |
|               | 30/06/2017       | Revaluation       | 0.00        | 0.00                           | (6,900.00)         | 0.00         | 77,050.00 | 0.00          | 0.00                    | 0.00                        |
|               | 30/06/2017       |                   | 115,000.00  | 0.00                           | 1,725.00           | 0.00         | 77,050.00 | 0.00          | 0.00                    | 0.00                        |
| Hammer Meta   | als Limited      |                   |             |                                |                    |              |           |               |                         |                             |
|               | 15/09/2016       | Purchase          | 100,000.00  | 7,019.95                       | 0.00               | 0.00         | 7,019.95  | 0.00          | 0.00                    | 0.00                        |
|               | 07/06/2017       | Revaluation       | 0.00        | 0.00                           | (2,819.95)         | 0.00         | 4,200.00  | 0.00          | 0.00                    | 0.00                        |
|               | 08/06/2017       | Revaluation       | 0.00        | 0.00                           | (2,819.95)         | 0.00         | 1,380.05  | 0.00          | 0.00                    | 0.00                        |
|               | 30/06/2017       | Revaluation       | 0.00        | 0.00                           | 2,219.95           | 0.00         | 3,600.00  | 0.00          | 0.00                    | 0.00                        |
|               | 30/06/2017       |                   | 100,000.00  | 7,019.95                       | (3,419.95)         | 0.00         | 3,600.00  | 0.00          | 0.00                    | 0.00                        |
| Heron Resou   | rces Limited     |                   |             |                                |                    |              |           |               |                         |                             |
|               | 11/07/2016       | Purchase          | 50,000.00   | 8,019.95                       | 0.00               | 0.00         | 8,019.95  | 0.00          | 0.00                    | 0.00                        |
|               | 05/10/2016       | Return Of Capital | 0.00        | (1,146.05)                     | 0.00               | 0.00         | 6,873.90  |               |                         |                             |
|               | 08/05/2017       | Disposal          | (50,000.00) | (6,873.90)                     | 0.00               | 0.00         | 0.00      | 4,935.05      | 6,873.90                | (1,938.85)                  |
|               | 30/06/2017       |                   | 0.00        | 0.00                           | 0.00               | 0.00         | 0.00      | 4,935.05      | 6,873.90                | (1,938.85)                  |

|                |                          |                            |             | Unrealised                     |                    |              |           |               | Realised                |                             |  |  |
|----------------|--------------------------|----------------------------|-------------|--------------------------------|--------------------|--------------|-----------|---------------|-------------------------|-----------------------------|--|--|
| Investment     | Date                     | Description                | Units       | Accounting<br>Cost<br>Movement | Market<br>Movement | Depreciation | Balance   | Consideration | Accounting<br>Cost Base | Accounting<br>Profit/(loss) |  |  |
| Invocare Limi  | ited                     |                            |             |                                |                    |              |           |               |                         |                             |  |  |
|                | 01/07/2016               | Opening Balance            | 300.00      | 0.00                           | 0.00               | 0.00         | 3,942.00  | 0.00          | 0.00                    | 0.00                        |  |  |
|                | 26/10/2016               | Disposal                   | (300.00)    | (3,368.95)                     | 0.00               | 0.00         | 573.05    | 3,897.05      | 3,368.95                | 528.10                      |  |  |
|                | 26/10/2016               | Writeback                  | 0.00        | 0.00                           | (573.05)           | 0.00         | 0.00      | 0.00          | 0.00                    | 0.00                        |  |  |
|                | 30/06/2017               |                            | 0.00        | (3,368.95)                     | (573.05)           | 0.00         | 0.00      | 3,897.05      | 3,368.95                | 528.10                      |  |  |
| Kairiki Energy | y Limited                |                            |             |                                |                    |              |           |               |                         |                             |  |  |
|                | 01/07/2016               | Opening Balance            | 130,000.00  | 0.00                           | 0.00               | 0.00         | 1,040.00  | 0.00          | 0.00                    | 0.00                        |  |  |
|                | 30/06/2017               |                            | 130,000.00  | 0.00                           | 0.00               | 0.00         | 1,040.00  | 0.00          | 0.00                    | 0.00                        |  |  |
| Millennium M   | inerals Limited          |                            |             |                                |                    |              |           |               |                         |                             |  |  |
|                | 01/07/2016               | Opening Balance            | 150,000.00  | 0.00                           | 0.00               | 0.00         | 22,500.00 | 0.00          | 0.00                    | 0.00                        |  |  |
|                | 26/10/2016               | Purchase                   | 19,800.00   | 5,860.95                       | 0.00               | 0.00         | 28,360.95 | 0.00          | 0.00                    | 0.00                        |  |  |
|                | 13/02/2017               | Disposal                   | (44,901.00) | (9,510.61)                     | 0.00               | 0.00         | 18,850.34 | 15,246.39     | 9,510.61                | 5,735.78                    |  |  |
|                | 13/02/2017               | Writeback                  | 0.00        | 0.00                           | (1,586.65)         | 0.00         | 17,263.69 | 0.00          | 0.00                    | 0.00                        |  |  |
|                | 15/02/2017               | Disposal                   | (11,165.00) | (1,623.38)                     | 0.00               | 0.00         | 15,640.31 | 3,796.10      | 1,623.38                | 2,172.72                    |  |  |
|                | 15/02/2017               | Writeback                  | 0.00        | 0.00                           | (394.53)           | 0.00         | 15,245.78 | 0.00          | 0.00                    | 0.00                        |  |  |
|                | 07/06/2017               | Revaluation                | 0.00        | 0.00                           | 9,775.70           | 0.00         | 25,021.48 | 0.00          | 0.00                    | 0.00                        |  |  |
|                | 08/06/2017               | Revaluation                | 0.00        | 0.00                           | 9,207.03           | 0.00         | 34,228.51 | 0.00          | 0.00                    | 0.00                        |  |  |
|                | 08/06/2017               | Revaluation                | 0.00        | 0.00                           | (9,775.70)         | 0.00         | 24,452.81 | 0.00          | 0.00                    | 0.00                        |  |  |
|                | 30/06/2017               | Revaluation                | 0.00        | 0.00                           | (3,412.02)         | 0.00         | 21,040.79 | 0.00          | 0.00                    | 0.00                        |  |  |
|                | 30/06/2017               |                            | 113,734.00  | (5,273.04)                     | 3,813.83           | 0.00         | 21,040.79 | 19,042.49     | 11,133.99               | 7,908.50                    |  |  |
| Minotaur Exp   |                          |                            |             |                                |                    |              |           |               |                         |                             |  |  |
|                | 01/07/2016               | Opening Balance            | 200,000.00  | 0.00                           | 0.00               | 0.00         | 12,400.00 | 0.00          | 0.00                    | 0.00                        |  |  |
|                | 07/06/2017               | Revaluation                | 0.00        | 0.00                           | 3,600.00           | 0.00         | 16,000.00 | 0.00          | 0.00                    | 0.00                        |  |  |
|                | 08/06/2017               | Revaluation                | 0.00        | 0.00                           | 3,400.00           | 0.00         | 19,400.00 | 0.00          | 0.00                    | 0.00                        |  |  |
|                | 08/06/2017               | Revaluation                | 0.00        | 0.00                           | (3,600.00)         | 0.00         | 15,800.00 | 0.00          | 0.00                    | 0.00                        |  |  |
|                | 30/06/2017               | Revaluation                | 0.00        | 0.00                           | 200.00             | 0.00         | 16,000.00 | 0.00          | 0.00                    | 0.00                        |  |  |
|                | 30/06/2017               |                            | 200,000.00  | 0.00                           | 3,600.00           | 0.00         | 16,000.00 | 0.00          | 0.00                    | 0.00                        |  |  |
| Money3 Corp    | oration Limited          |                            |             |                                |                    |              |           |               |                         |                             |  |  |
|                | 01/07/2016               | Opening Balance            | 1.00        | 0.00                           | 0.00               | 0.00         | 1.20      | 0.00          | 0.00                    | 0.00                        |  |  |
|                | 07/06/2017               | Revaluation                | 0.00        | 0.00                           | 0.06               | 0.00         | 1.26      | 0.00          | 0.00                    | 0.00                        |  |  |
|                | 08/06/2017               | Revaluation                | 0.00        | 0.00                           | 0.07               | 0.00         | 1.33      | 0.00          | 0.00                    | 0.00                        |  |  |
|                | 08/06/2017<br>30/06/2017 | Revaluation<br>Revaluation | 0.00        | 0.00                           | (0.06)             | 0.00         | 1.27      | 0.00          | 0.00                    | 0.00<br>0.00                |  |  |
|                | 30/06/2017               | Revaluation                | 0.00        | 0.00                           | 0.01               | 0.00         | 1.28      | 0.00          | 0.00                    | 0.                          |  |  |

|                |                   |                 |              |                                | Unrealised         |              |           |               | Realised                |                             |
|----------------|-------------------|-----------------|--------------|--------------------------------|--------------------|--------------|-----------|---------------|-------------------------|-----------------------------|
| nvestment      | Date              | Description     | Units        | Accounting<br>Cost<br>Movement | Market<br>Movement | Depreciation | Balance   | Consideration | Accounting<br>Cost Base | Accounting<br>Profit/(loss) |
|                | 30/06/2017        |                 | 1.00         | 0.00                           | 0.08               | 0.00         | 1.28      | 0.00          | 0.00                    | 0.00                        |
| lational Austr | ralia Bank Limite | ed              |              |                                |                    |              |           |               |                         |                             |
|                | 01/07/2016        | Opening Balance | 0.00         | 0.00                           | 0.00               | 0.00         | 0.00      | 0.00          | 0.00                    | 0.00                        |
|                | 19/05/2017        | Purchase        | 1,000.00     | 30,944.00                      | 0.00               | 0.00         | 30,944.00 | 0.00          | 0.00                    | 0.00                        |
|                | 07/06/2017        | Revaluation     | 0.00         | 0.00                           | (1,594.00)         | 0.00         | 29,350.00 | 0.00          | 0.00                    | 0.00                        |
|                | 08/06/2017        | Revaluation     | 0.00         | 0.00                           | (1,304.00)         | 0.00         | 28,046.00 | 0.00          | 0.00                    | 0.00                        |
|                | 08/06/2017        | Revaluation     | 0.00         | 0.00                           | 1,594.00           | 0.00         | 29,640.00 | 0.00          | 0.00                    | 0.00                        |
|                | 30/06/2017        | Revaluation     | 0.00         | 0.00                           | (50.00)            | 0.00         | 29,590.00 | 0.00          | 0.00                    | 0.00                        |
|                | 30/06/2017        |                 | 1,000.00     | 30,944.00                      | (1,354.00)         | 0.00         | 29,590.00 | 0.00          | 0.00                    | 0.00                        |
| Northern Star  | Resources Ltd     |                 |              |                                |                    |              |           |               |                         |                             |
|                | 01/07/2016        | Opening Balance | 3,500.00     | 0.00                           | 0.00               | 0.00         | 17,290.00 | 0.00          | 0.00                    | 0.00                        |
|                | 07/06/2017        | Revaluation     | 0.00         | 0.00                           | 630.00             | 0.00         | 17,920.00 | 0.00          | 0.00                    | 0.00                        |
|                | 08/06/2017        | Revaluation     | 0.00         | 0.00                           | (630.00)           | 0.00         | 17,290.00 | 0.00          | 0.00                    | 0.00                        |
|                | 30/06/2017        | Revaluation     | 0.00         | 0.00                           | (665.00)           | 0.00         | 16,625.00 | 0.00          | 0.00                    | 0.00                        |
|                | 30/06/2017        |                 | 3,500.00     | 0.00                           | (665.00)           | 0.00         | 16,625.00 | 0.00          | 0.00                    | 0.00                        |
| Oncosil Medic  | al Ltd            |                 |              |                                |                    |              |           |               |                         |                             |
|                | 01/07/2016        | Opening Balance | 27,000.00    | 0.00                           | 0.00               | 0.00         | 3,780.00  | 0.00          | 0.00                    | 0.00                        |
|                | 21/02/2017        | Disposal        | (27,000.00)  | (4,604.95)                     | 0.00               | 0.00         | (824.95)  | 2,469.05      | 4,604.95                | (2,135.90)                  |
|                | 21/02/2017        | Writeback       | 0.00         | 0.00                           | 824.95             | 0.00         | 0.00      | 0.00          | 0.00                    | 0.00                        |
|                | 30/06/2017        |                 | 0.00         | (4,604.95)                     | 824.95             | 0.00         | 0.00      | 2,469.05      | 4,604.95                | (2,135.90)                  |
| hosphagenic    | s Limited         |                 |              |                                |                    |              |           |               |                         |                             |
|                | 26/10/2016        | Purchase        | 75,000.00    | 2,564.95                       | 0.00               | 0.00         | 2,564.95  | 0.00          | 0.00                    | 0.00                        |
|                | 22/02/2017        | Disposal        | (75,000.00)  | (2,564.95)                     | 0.00               | 0.00         | 0.00      | 1,860.05      | 2,564.95                | (704.90)                    |
|                | 30/06/2017        |                 | 0.00         | 0.00                           | 0.00               | 0.00         | 0.00      | 1,860.05      | 2,564.95                | (704.90)                    |
| Plantation Ca  | pital Ltd         |                 |              |                                |                    |              |           |               | ·                       | . ,                         |
|                | 01/07/2016        | Opening Balance | 1,010,000.00 | 0.00                           | 0.00               | 0.00         | 3,030.00  | 0.00          | 0.00                    | 0.00                        |
|                | 07/06/2017        | Revaluation     | 0.00         | 0.00                           | (1,010.00)         | 0.00         | 2,020.00  | 0.00          | 0.00                    | 0.00                        |
|                | 08/06/2017        | Revaluation     | 0.00         | 0.00                           | (2,020.00)         | 0.00         | 0.00      | 0.00          | 0.00                    | 0.00                        |
|                | 08/06/2017        | Revaluation     | 0.00         | 0.00                           | 1,010.00           | 0.00         | 1,010.00  | 0.00          | 0.00                    | 0.00                        |
|                | 30/06/2017        | Revaluation     | 0.00         | 0.00                           | 1,010.00           | 0.00         | 2,020.00  | 0.00          | 0.00                    | 0.00                        |
|                | 30/06/2017        |                 | 1,010,000.0  | 0.00                           | (1,010.00)         | 0.00         | 2,020.00  | 0.00          | 0.00                    | 0.00                        |

|                |                   |                 |             |                                | Unrealised         |              |           | Realised      |                         |                             |
|----------------|-------------------|-----------------|-------------|--------------------------------|--------------------|--------------|-----------|---------------|-------------------------|-----------------------------|
| Investment     | Date              | Description     | Units       | Accounting<br>Cost<br>Movement | Market<br>Movement | Depreciation | Balance   | Consideration | Accounting<br>Cost Base | Accounting<br>Profit/(loss) |
| Ramelius Res   | sources Limited   |                 |             |                                |                    |              |           |               |                         |                             |
|                | 01/07/2016        | Opening Balance | 210,000.00  | 0.00                           | 0.00               | 0.00         | 91,350.00 | 0.00          | 0.00                    | 0.00                        |
|                | 13/02/2017        | Disposal        | (97,600.00) | (39,371.05)                    | 0.00               | 0.00         | 51,978.95 | 66,782.45     | 39,371.05               | 27,411.40                   |
|                | 13/02/2017        | Writeback       | 0.00        | 0.00                           | (11,380.72)        | 0.00         | 40,598.23 | 0.00          | 0.00                    | 0.00                        |
|                | 07/06/2017        | Revaluation     | 0.00        | 0.00                           | 6,609.77           | 0.00         | 47,208.00 | 0.00          | 0.00                    | 0.00                        |
|                | 08/06/2017        | Revaluation     | 0.00        | 0.00                           | 6,609.77           | 0.00         | 53,817.77 | 0.00          | 0.00                    | 0.00                        |
|                | 08/06/2017        | Revaluation     | 0.00        | 0.00                           | (6,609.77)         | 0.00         | 47,208.00 | 0.00          | 0.00                    | 0.00                        |
|                | 22/06/2017        | Purchase        | 12,600.00   | 5,752.95                       | 0.00               | 0.00         | 52,960.95 | 0.00          | 0.00                    | 0.00                        |
|                | 30/06/2017        | Revaluation     | 0.00        | 0.00                           | 3,289.05           | 0.00         | 56,250.00 | 0.00          | 0.00                    | 0.00                        |
|                | 30/06/2017        |                 | 125,000.00  | (33,618.10)                    | (1,481.90)         | 0.00         | 56,250.00 | 66,782.45     | 39,371.05               | 27,411.40                   |
| Red Metal Lir  | nited             |                 |             |                                |                    |              |           |               |                         |                             |
|                | 01/07/2016        | Opening Balance | 75,150.00   | 0.00                           | 0.00               | 0.00         | 6,763.50  | 0.00          | 0.00                    | 0.00                        |
|                | 28/11/2016        | Purchase        | 9,394.00    | 798.49                         | 0.00               | 0.00         | 7,561.99  | 0.00          | 0.00                    | 0.00                        |
|                | 24/04/2017        | Disposal        | (28,745.00) | (1,733.12)                     | 0.00               | 0.00         | 5,828.87  | 4,296.80      | 1,733.12                | 2,563.68                    |
|                | 24/04/2017        | Writeback       | 0.00        | 0.00                           | (1,105.73)         | 0.00         | 4,723.14  | 0.00          | 0.00                    | 0.00                        |
|                | 07/06/2017        | Revaluation     | 0.00        | 0.00                           | 2,809.73           | 0.00         | 7,532.87  | 0.00          | 0.00                    | 0.00                        |
|                | 08/06/2017        | Revaluation     | 0.00        | 0.00                           | 3,088.72           | 0.00         | 10,621.59 | 0.00          | 0.00                    | 0.00                        |
|                | 08/06/2017        | Revaluation     | 0.00        | 0.00                           | (2,809.73)         | 0.00         | 7,811.86  | 0.00          | 0.00                    | 0.00                        |
|                | 30/06/2017        | Revaluation     | 0.00        | 0.00                           | (278.99)           | 0.00         | 7,532.87  | 0.00          | 0.00                    | 0.00                        |
|                | 30/06/2017        |                 | 55,799.00   | (934.63)                       | 1,704.00           | 0.00         | 7,532.87  | 4,296.80      | 1,733.12                | 2,563.68                    |
| Resapp Healt   | th Limited        |                 |             |                                |                    |              |           |               |                         |                             |
|                | 13/09/2016        | Purchase        | 10,000.00   | 3,864.95                       | 0.00               | 0.00         | 3,864.95  | 0.00          | 0.00                    | 0.00                        |
|                | 29/09/2016        | Purchase        | 5,000.00    | 2,639.95                       | 0.00               | 0.00         | 6,504.90  | 0.00          | 0.00                    | 0.00                        |
|                | 24/10/2016        | Disposal        | (15,000.00) | (6,504.90)                     | 0.00               | 0.00         | 0.00      | 6,730.05      | 6,504.90                | 225.15                      |
|                | 30/06/2017        |                 | 0.00        | 0.00                           | 0.00               | 0.00         | 0.00      | 6,730.05      | 6,504.90                | 225.15                      |
| Saracen Mine   | eral Holdings Lin | nited           |             |                                |                    |              |           |               |                         |                             |
|                | 01/07/2016        | Opening Balance | 15,000.00   | 0.00                           | 0.00               | 0.00         | 21,600.00 | 0.00          | 0.00                    | 0.00                        |
|                | 13/02/2017        | Disposal        | (15,000.00) | (18,039.90)                    | 0.00               | 0.00         | 3,560.10  | 18,692.55     | 18,039.90               | 652.65                      |
|                | 13/02/2017        | Writeback       | 0.00        | 0.00                           | (3,560.10)         | 0.00         | 0.00      | 0.00          | 0.00                    | 0.00                        |
|                | 30/06/2017        |                 | 0.00        | (18,039.90)                    | (3,560.10)         | 0.00         | 0.00      | 18,692.55     | 18,039.90               | 652.65                      |
| Silver City Mi | nerals Limited    |                 |             |                                |                    |              |           |               |                         |                             |
|                | 09/09/2016        | Purchase        | 100,000.00  | 3,914.95                       | 0.00               | 0.00         | 3,914.95  | 0.00          | 0.00                    | 0.00                        |
|                | 27/10/2016        | Purchase        | 75,000.00   | 2,189.95                       | 0.00               | 0.00         | 6,104.90  | 0.00          | 0.00                    | 0.00                        |
|                | 20/03/2017        | Purchase        | 100,000.00  | 2,414.95                       | 0.00               | 0.00         | 8,519.85  | 0.00          | 0.00                    | 0.00                        |

|                        |                     |             |                                | Unrealised         |              |           |               | Realised                |                             |
|------------------------|---------------------|-------------|--------------------------------|--------------------|--------------|-----------|---------------|-------------------------|-----------------------------|
| Investment Date        | Description         | Units       | Accounting<br>Cost<br>Movement | Market<br>Movement | Depreciation | Balance   | Consideration | Accounting<br>Cost Base | Accounting<br>Profit/(loss) |
| 07/06/2                | 017 Revaluation     | 0.00        | 0.00                           | (2,744.85)         | 0.00         | 5,775.00  | 0.00          | 0.00                    | 0.00                        |
| 08/06/2                | 017 Revaluation     | 0.00        | 0.00                           | (2,194.85)         | 0.00         | 3,580.15  | 0.00          | 0.00                    | 0.00                        |
| 08/06/2                | 017 Revaluation     | 0.00        | 0.00                           | 2,744.85           | 0.00         | 6,325.00  | 0.00          | 0.00                    | 0.00                        |
| 30/06/2                | 017 Revaluation     | 0.00        | 0.00                           | (1,100.00)         | 0.00         | 5,225.00  | 0.00          | 0.00                    | 0.00                        |
| 30/06/2                | 017                 | 275,000.00  | 8,519.85                       | (3,294.85)         | 0.00         | 5,225.00  | 0.00          | 0.00                    | 0.00                        |
| Sirtex Medical Limited |                     |             |                                |                    |              |           |               |                         |                             |
| 20/03/2                | 017 Purchase        | 500.00      | 8,664.95                       | 0.00               | 0.00         | 8,664.95  | 0.00          | 0.00                    | 0.00                        |
| 07/06/2                | 017 Revaluation     | 0.00        | 0.00                           | (2,759.95)         | 0.00         | 5,905.00  | 0.00          | 0.00                    | 0.00                        |
| 08/06/2                | 017 Revaluation     | 0.00        | 0.00                           | (2,739.95)         | 0.00         | 3,165.05  | 0.00          | 0.00                    | 0.00                        |
| 08/06/2                | 017 Revaluation     | 0.00        | 0.00                           | 2,759.95           | 0.00         | 5,925.00  | 0.00          | 0.00                    | 0.00                        |
| 30/06/2                | 017 Revaluation     | 0.00        | 0.00                           | 2,200.00           | 0.00         | 8,125.00  | 0.00          | 0.00                    | 0.00                        |
| 30/06/2                | 017                 | 500.00      | 8,664.95                       | (539.95)           | 0.00         | 8,125.00  | 0.00          | 0.00                    | 0.00                        |
| NPG Resources Ltd      |                     |             |                                |                    |              |           |               |                         |                             |
| 01/07/2                | 016 Opening Balance | 144,500.00  | 0.00                           | 0.00               | 0.00         | 10,548.50 | 0.00          | 0.00                    | 0.00                        |
| 06/07/2                | 016 Disposal        | (50,000.00) | (4,763.48)                     | 0.00               | 0.00         | 5,785.02  | 3,585.05      | 4,763.48                | (1,178.43)                  |
| 06/07/2                | 016 Writeback       | 0.00        | 0.00                           | 869.86             | 0.00         | 6,654.88  | 0.00          | 0.00                    | 0.00                        |
| 16/08/2                | 016 Purchase        | 15,750.00   | 1,023.75                       | 0.00               | 0.00         | 7,678.63  | 0.00          | 0.00                    | 0.00                        |
| 07/06/2                | 017 Revaluation     | 0.00        | 0.00                           | 479.87             | 0.00         | 8,158.50  | 0.00          | 0.00                    | 0.00                        |
| 08/06/2                | 017 Revaluation     | 0.00        | 0.00                           | 479.87             | 0.00         | 8,638.37  | 0.00          | 0.00                    | 0.00                        |
| 30/06/2                | 017 Revaluation     | 0.00        | 0.00                           | (4,007.87)         | 0.00         | 4,630.50  | 0.00          | 0.00                    | 0.00                        |
| 30/06/2                | 017                 | 110,250.00  | (3,739.73)                     | (2,178.27)         | 0.00         | 4,630.50  | 3,585.05      | 4,763.48                | (1,178.43)                  |
| otal Market Moveme     | nt                  |             |                                | 10,223.64          |              |           |               |                         | 38,026.09                   |

## Margarets Super Fund Investment Income Report

As at 30 June 2017

| Investme  | nt                                    | Total<br>Income | Franked | Unfranked | Interest/<br>Other | Franking<br>Credits | Foreign<br>Income | Foreign | Assessable Income<br>(Excl. Capital<br>Gains) * 2 |      |      | Comital | Ass |
|-----------|---------------------------------------|-----------------|---------|-----------|--------------------|---------------------|-------------------|---------|---|------|------|---------|-----|
| Macquari  | ie account 8594                       |                 |         |           |                    |                     |                   |         |   |      |      |         |     |
|           | NAB Trade 301000640                   | 5.33            |         |           | 5.33               | 0.00                | 0.00              | 0.00    | 5.33  |      |      | 0.00    |     |
|           | NAB Trade 303032260                   | 0.04            |         |           | 0.04               | 0.00                | 0.00              | 0.00    | 0.04  |      |      | 0.00    |     |
|           | NAB Trade NT1295623004                | 940.20          |         |           | 940.20             | 0.00                | 0.00              | 0.00    | 940.20  |      |      | 0.00    |     |
|           | NAB Trade NT1912732005                | 10.36           |         |           | 18.36              | 0.00                | 0.00              | 0.00    | 18.36   | 8.00 |      | 0.00    |     |
|           |                                       | 955.93          |         |           | 963.93             | 0.00                | 0.00              | 0.00    | 963.93  | 8.00 |      | 0.00    |     |
| Shares in | n Listed Companies (Australia         | an)             |         |           |                    |                     |                   |         |   |      |      |         |     |
| DMP.AX    | Domino's Pizza Enterprises<br>Limited | 97.00           | 67.90   | 29.10     |                    | 29.10               |                   |         | 126.10  |      | 0.00 |         |     |
| IVC.AX    | Invocare Limited                      | 51.00           | 51.00   | 0.00      |                    | 21.86               |                   |         | 72.86   |      | 0.00 |         |     |
| MNY.AX    | Money3 Corporation Limited            | 0.06            | 0.06    | 0.00      |                    | 0.02                |                   |         | 0.08  |      | 0.00 |         |     |
| NST.AX    | Northern Star Resources Ltd           | 350.00          | 350.00  | 0.00      |                    | 150.00              |                   |         | 500.00  |      | 0.00 |         |     |
|           |                                       | 498.06          | 468.96  | 29.10     |                    | 200.98              |                   |         | 699.04  |      | 0.00 |         |     |
|           |                                       | 1,453.99        | 468.96  | 29.10     | 963.93             | 200.98              | 0.00              | 0.00    | 1,662.97  | 8.00 | 0.00 | 0.00    |     |

| Total Assessable Income                 | 1,662.97 |
|---|----------|
| Net Capital Gain                        | 0.00     |
| Assessable Income (Excl. Capital Gains) | 1,662.97 |

\*1 Includes foreign credits from foreign capital gains.

\* 2 Assessable Income in the SMSF Annual Return will be different as capital gains and losses from disposals of assets have not been included.

For a breakdown of Distributed Capital Gains and Non-Assessable Payments refer to Distributions Reconciliation Report.

11-

# Margarets Super Fund Trial Balance



| ∟ast Year   | Code                   | Account Name  | Units | Debits<br>\$ | Credits<br>\$ |
|-------------|------------------------|---|-------|--------------|---------------|
|             | 23900                  | Dividends Received  |       | Ψ            | 4             |
| (241.50)    | 23900/DMP.AX           | Domino's Pizza Enterprises Limited                                      |       |              | 97.00         |
| (66.75)     | 23900/IVC.AX           | Invocare Limited  |       |              | 51.00         |
| (0.06)      | 23900/MNY.AX           | Money3 Corporation Limited 🗸  |       |              | 0.06          |
| (990.00)    | 23900/NAB.AX           | National Australia Bank Limited   |       |              |               |
| (60.00)     | 23900/NST.AX           | Northern Star Resources Ltd   |       |              | 350.00        |
| (235.00)    | 23900/RHC.AX           | Ramsay Health Care Limited  |       |              |               |
| (28.63)     | 23900/RMD.AX           | Resmed Inc  |       |              |               |
| (310.00)    | 23900/TLS.AX           | Telstra Corporation Limited   |       |              |               |
| (643.56)    | 23900/WBC.AX           | Westpac Banking Corp  |       |              |               |
|             | 24200                  | Contributions   |       |              |               |
| (34.00)     | 24200/SELMAR00005<br>A | (Contributions) Selden, Margaret -<br>Accumulation                      |       |              | 20.00         |
| (67,590.87) | 24700                  | Changes in Market Values of<br>Investments                              |       |              | 48,249.73     |
|             | 25000                  | Interest Received   |       |              |               |
| (54.95)     | 25000/301000640        | NAB Trade 301000640   |       |              | 5.33          |
|             | 25000/NAB303032260     | NAB Trade 303032260   |       |              | 0.04          |
| (1,527.88)  | 25000/NT1295623004     | NAB Trade NT1295623004  |       |              | 940.20        |
|             | 25000/NT1912732005     | NAB Trade NT1912732005  |       |              | 10.36         |
| (1.62)      | 25100                  | Interest Received ATO General Interest<br>Charge                        |       |              |               |
| 8,922.00    | 30100                  | Accountancy Fees  |       | 1,870.00     |               |
|             | 30200                  | Administration Costs  |       | 514.00       |               |
| 259.00      | 30400                  | ATO Supervisory Levy  |       | 259.00       |               |
|             | 30700                  | Auditor's Remuneration  |       | 1,320.00     |               |
|             | 30800                  | ASIC Fees   |       | 47.00        |               |
| 54.00       | 31500                  | Bank Charges  |       |              |               |
|             | 41600                  | Pensions Paid   |       |              |               |
| 10,100.00   | 41600/SELMAR00003<br>P | (Pensions Paid) Selden, Margaret -<br>Pension (Account Based Pension)   |       | 7,340.00     |               |
| 11,520.00   | 41600/SELMAR00004<br>P | (Pensions Paid) Selden, Margaret -<br>Pension (Account Based Pension 2) |       | 13,960.00    |               |
|             | 41600/SELMAR00006<br>P | (Pensions Paid) Selden, Margaret -<br>Pension (Account Based Pension 3) |       | 570.00       |               |

# Margarets Super Fund Trial Balance

| ast Year     | Code                   | Account Name  | Units | Debits    | Credits    |
|--------------|------------------------|---|-------|-----------|------------|
|              |                        |   |       | \$        | \$         |
|              | 41600/SELMAR00007<br>P | (Pensions Paid) Selden, Margaret -<br>Pension (Account Based Pension 4)             |       | 20.00     |            |
| (1,069.22)   | 48500                  | Income Tax Expense  |       |           | 654.98     |
| 41,999.04    | 49000                  | Profit/Loss Allocation Account  |       | 24,478.70 |            |
|              | 50010                  | Opening Balance   |       |           |            |
| (134,867.63) | 50010/SELMAR00003<br>P | (Opening Balance) Selden, Margaret -<br>Pension (Account Based Pension)             |       |           | 146,806.20 |
| (249,252.39) | 50010/SELMAR00004<br>P | (Opening Balance) Selden, Margaret -<br>Pension (Account Based Pension 2)           |       |           | 279,278.86 |
|              | 50010/SELMAR00005<br>A | (Opening Balance) Selden, Margaret -<br>Accumulation                                |       |           | 570.00     |
|              | 52420                  | Contributions   |       |           |            |
| (34.00)      | 52420/SELMAR00005<br>A | (Contributions) Selden, Margaret -<br>Accumulation                                  |       |           | 20.00      |
|              | 53100                  | Share of Profit/(Loss)  |       |           |            |
| (22,038.57)  | 53100/SELMAR00003<br>P | (Share of Profit/(Loss)) Selden,<br>Margaret - Pension (Account Based<br>Pension)   |       |           | 16,004.49  |
| (41,546.47)  | 53100/SELMAR00004<br>P | (Share of Profit/(Loss)) Selden,<br>Margaret - Pension (Account Based<br>Pension 2) |       |           | 29,898.21  |
|              | 53330                  | Income Tax  |       |           |            |
|              | 53330/SELMAR00003<br>P | (Income Tax) Selden, Margaret -<br>Pension (Account Based Pension)                  |       |           | 157.04     |
|              | 53330/SELMAR00004<br>P | (Income Tax) Selden, Margaret -<br>Pension (Account Based Pension 2)                |       |           | 288.96     |
| (536.00)     | 53330/SELMAR00005<br>A | (Income Tax) Selden, Margaret -<br>Accumulation                                     |       |           | 0.00       |
|              | 54160                  | Pensions Paid   |       |           |            |
| 10,100.00    | 54160/SELMAR00003<br>P | (Pensions Paid) Selden, Margaret -<br>Pension (Account Based Pension)               |       | 7,340.00  |            |
| 11,520.00    | 54160/SELMAR00004<br>P | (Pensions Paid) Selden, Margaret -<br>Pension (Account Based Pension 2)             |       | 13,960.00 |            |
|              | 54160/SELMAR00006<br>P | (Pensions Paid) Selden, Margaret -<br>Pension (Account Based Pension 3)             |       | 570.00    |            |
|              | 54160/SELMAR00007<br>P | (Pensions Paid) Selden, Margaret -<br>Pension (Account Based Pension 4)             |       | 20.00     |            |
|              | 56100                  | Internal Transfers In   |       |           |            |
|              | 56100/SELMAR00006<br>P | (Internal Transfers In) Selden, Margaret<br>- Pension (Account Based Pension 3)     |       |           | 570.00     |
|              | 56100/SELMAR00007<br>P | (Internal Transfers In) Selden, Margaret<br>- Pension (Account Based Pension 4)     |       |           | 20.00      |
|              | 57100                  | Internal Transfers Out  |       |           |            |

# Margarets Super Fund Trial Balance

| Last Year | Code               | Account Name                               | Units         | Debits     | Credits |
|-----------|--------------------|--|---------------|------------|---------|
|           | 57100/SELMAR00005  | (Internal Transfers Out) Selden,           |               | \$         | \$      |
|           | А                  | Margaret - Accumulation                    |               |            |         |
|           | 60400              | Macquarie account 8594                     |               |            |         |
| 122.03    | 60400/301000640    | NAB Trade 301000640                        |               | 0.14       |         |
| 10.56     | 60400/792588542    | NAB - Cash Maximiser                       |               | 10.56      |         |
|           | 60400/NAB303032260 | NAB Trade 303032260                        |               | 401.47     |         |
| 47.53     | 60400/NAB790269409 | NAB - Cheque Account                       |               | 47.53      |         |
| 19,039.34 | 60400/NT1295623004 | NAB Trade NT1295623004                     |               | 130.21     |         |
|           | 60400/NT1912732005 | NAB Trade NT1912732005                     |               | 78,010.36  |         |
|           | 77600              | Shares in Listed Companies<br>(Australian) |               |            |         |
| 86,622.62 | 77600/AMI.AX       | Aurelia Metals Limited                     | 665,099.0000  | 123,043.32 |         |
| 7,600.00  | 77600/AZS.AX       | Azure Minerals Limited                     | 0.0000        |            | 0.00    |
|           | 77600/BLT.AX       | Benitec Biopharma Limited                  | 10,000.0000   | 1,250.00   |         |
| 4,800.06  | 77600/BOK.AX       | Black Oak Minerals Limited                 | 26,667.0000   |            | 0.00    |
| 45.00     | 77600/CDB.AX       | Condor Blanco Mines Limited                | 5,000.0000    | 45.00      |         |
| 3,127.50  | 77600/CYB.AX       | Cybg Plc                                   | 0.0000        |            | 0.00    |
| 34,065.00 | 77600/DMP.AX       | Domino's Pizza Enterprises Limited         | 0.0000        |            | 0.00    |
| 75,325.00 | 77600/GOR.AX       | Gold Road Resources Limited                | 115,000.0000  | 77,050.00  |         |
|           | 77600/HMX.AX       | Hammer Metals Limited                      | 100,000.0000  | 3,600.00   |         |
| 3,942.00  | 77600/IVC.AX       | Invocare Limited                           | 0.0000        |            | 0.00    |
| 1,040.00  | 77600/KIK.AX       | Kairiki Energy Limited                     | 130,000.0000  | 1,040.00   |         |
| 12,400.00 | 77600/MEP.AX       | Minotaur Exploration Ltd                   | 200,000.0000  | 16,000.00  |         |
| 1.20      | 77600/MNY.AX       | Money3 Corporation Limited                 | 1.0000        | 1.28       |         |
| 22,500.00 | 77600/MOY.AX       | Millennium Minerals Limited                | 113,734.0000  | 21,040.79  |         |
| 0.00      | 77600/NAB.AX       | National Australia Bank Limited            | 1,000.0000    | 29,590.00  |         |
| 17,290.00 | 77600/NST.AX       | Northern Star Resources Ltd                | 3,500.0000    | 16,625.00  |         |
| 3,780.00  | 77600/OSL.AX       | Oncosil Medical Ltd                        | 0.0000        |            | 0.00    |
| 3,030.00  | 77600/PCL.AX       | Plantation Capital Ltd                     | 1,010,000.000 | 2,020.00   |         |
| 6,763.50  | 77600/RDM.AX       | Red Metal Limited                          | 55,799.0000   | 7,532.87   |         |
| 91,350.00 | 77600/RMS.AX       | Ramelius Resources Limited                 | 125,000.0000  | 56,250.00  |         |
|           |                    |  |               |            |         |

# P30

# Margarets Super Fund Trial Balance

As at 30 June 2017

| Credits    | Debits     | Units        | Account Name                     | Code         | Last Year |
|------------|------------|--------------|----------------------------------|--------------|-----------|
| \$         | \$         |              |                                  |              |           |
| 0.00       |            | 0.0000       | Saracen Mineral Holdings Limited | 77600/SAR.AX | 21,600.00 |
|            | 5,225.00   | 275,000.0000 | Silver City Minerals Limited     | 77600/SCI.AX |           |
|            | 8,125.00   | 500.0000     | Sirtex Medical Limited           | 77600/SRX.AX |           |
|            | 4,630.50   | 110,250.0000 | WPG Resources Ltd                | 77600/WPG.AX | 10,548.50 |
| 1,190.25   |            |              | Pension Payable                  | 80400        | 0.00      |
|            | 654.98     |              | Income Tax Payable/Refundable    | 85000        | 1,605.22  |
| 525,182.71 | 525,182.71 | -            |                                  |              |           |

Current Year Profit/(Loss): 23,823.72

## PART A Electronic lodgment declaration (Form P, T, F, SMSF or EX)

This declaration is to be completed where the tax return is to be lodged via an approved ATO electronic channel. It is the responsibility of the taxpayer to retain this declaration for a period of five years after the declaration is made, penalties may apply for failure to do so.

**Privacy** The ATO is authorised by the Taxation Administration Act 1953 to request the provision of tax file numbers (TFNs). The ATO will use the TFNs to identify each partner or beneficiary or entity in our records. It is not an offence not to provide the TFNs. However, you cannot lodge your tax return electronically if you do not quote your TFN.

Taxation law authorises the ATO to collect information and disclose it to other government agencies, including personal information about the person authorised to sign the declaration. For information about privacy go to ato.gov.au/privacy

#### The Australian Business Register

The Commissioner of Taxation, as Registrar of the Australian Business Register, may use the ABN and business details which you provide on this tax return to maintain the integrity of the register.

Please refer to the privacy statement on the Australian Business Register (ABR) website (www.abr.gov.au) for further information – it outlines our commitment to safeguarding your details.

Electronic funds transfer - direct debit

Where you have requested an EFT direct debit some of your details will be provided to your financial institution and the Tax Office's sponsor bank to facilitate the payment of your taxation liability from your nominated account.

| Tax file number       | 839 618 039   |         | Year | 2017 |  |
|-----------------------|---------------|---------|------|------|--|
| Name of partnership,  | Margarets Sun | er Fund |      |      |  |
| trust, fund or entity | Margarets Sup |         |      |      |  |

I authorise my tax agent to electronically transmit this tax return via an approved ATO electronic channel.

#### Important

Before making this declaration please check to ensure that all income has been disclosed and the tax return is true and correct in every detail. If you are in doubt about any aspect of the tax return, place all the facts before the Tax Office. The tax law provides heavy penalties for false or misleading statements on tax returns.

#### Declaration: I declare that:

• the information provided to the agent for the preparation of this tax return, including any applicable schedules is true and correct, and

| • | the agent is | authorised | to lodge | this | tax return. |  |
|---|--------------|------------|----------|------|-------------|--|
|---|--------------|------------|----------|------|-------------|--|

| Signature of partner,<br>trustee or director | Date |  |
|--|------|--|
|  |      |  |

## PART B

#### Electronic funds transfer consent

This declaration is to be completed when an electronic funds transfer (EFT) of a refund is requested and the tax return is being lodged through an approved ATO electronic lodgment channel.

This declaration must be signed by the partner, trustee, director or public officer prior to the EFT details being transmitted to the Tax Office. If you elect for an EFT, all details below must be completed.

Important: Care should be taken when completing EFT details as the payment of any refund will be made to the account specified.

| Agent's reference<br>number   | 0000000                          |  |  |  |  |
|---|----------------------------------|--|--|--|--|
| Account Name  | Margaret Selden Superannuation F |  |  |  |  |
| authorise the refund to be deposited directly to the specified account. |                                  |  |  |  |  |

Date

Signature

|      | D | 2 | 2  |
|------|---|---|----|
| Page | 1 | Ы | ft |

# Self-managed superannuation 2017 fund annual return

#### Who should complete this annual return?

Only self-managed superannuation funds (SMSFs) can complete this annual return. All other funds must complete the Fund income tax return 2017 (NAT 71287).

The Self-managed superannuation fund annual return instructions 2017 (NAT 71606) (the instructions) can assist you to complete this annual return.

## Section A: Fund information 1 Tax file number (TFN)

839 618 039

The Tax Office is authorised by law to request your TFN. You are not obliged to quote your TFN but not quoting it could increase the chance of delay or error in processing your annual return. See the Privacy note in the Declaration.

| 2 | Name of self-managed superannuat              | ion fund (SMSF)  |            |      |
|---|---|--|------------|------|
|   |   | Margarets Super Fund   |            |      |
|   |   |  |            |      |
|   |   |  |            |      |
| 3 | Australian business number (ABN)              | 98 923 396 037   |            |      |
|   |   |  |            |      |
| 4 | Current postal address                        | 33 Ripley Way  |            |      |
|   |   |  |            |      |
|   |   | DUNCRAIG   | WA         | 6023 |
|   |   |  |            |      |
| 5 | Annual return status                          |  |            |      |
|   | Is this an amendment to the SMSF's 2017 r     | return? A N  |            |      |
|   | Is this the first required return for a newly | registered SMSF? B   |            |      |
| 6 | SMSF auditor                                  |  |            |      |
| • | Auditor's name Title                          | Мг   |            |      |
|   | Familyname                                    | Bellesini  |            |      |
|   | First given name                              | Michael  |            | u    |
|   | Other given names                             |  |            |      |
|   | SMSF Auditor Number                           | 100 030 117  |            |      |
|   | Auditor's phone number                        | 08 94432899  |            |      |
|   | Use Agent Postal address                      | PO Box 316   |            |      |
|   | address details?                              |  |            |      |
|   |   | MORLEY   | WA         | 6943 |
|   |   |  | 1          |      |
|   |   | Date audit was completed A 09/02/2018  |            |      |
|   |   | Was Part B of the audit report qualified ?   |            |      |
|   |   | If the audit report was qualified, have the reported compliance issues been rectified? | <b>C</b> Y |      |

|      | P | 2 | 3 |
|------|---|---|---|
| Page | 2 | б | M |

| 7  | El<br>We | ectronic funds transf<br>e need your self-manage  | <b>er (EFT)</b><br>d super fund's financial institution details to pay any super payments and tax refunds owing to you.  |
|----|----------|---|--|
|    | Α        | You must provide the fir                          | details for super payments and tax refunds<br>nancial institution details of your fund's nominated super account. If you would like your fund's<br>ferent account, you can provide additional financial institution details at B.  |
|    |          | Fund BSB number<br>(must be six digits)           | Fund account number 301000640  |
|    |          | Fund account name (for                            | example, J&Q Citizen ATF J&Q Family SF)  |
|    |          | Margaret Selde                                    | n Superannuation F   |
|    | в        | If you would like your fu                         | details for tax refunds only       Use Agent Trust Account?         nd's tax refunds paid to a different account, provide additional financial institution details.         paid to a trustee's personal account. (See relevant instructions.)   |
|    |          | Fund BSB number<br>(must be six digits)           | Account number   |
|    |          | Fund account name (for                            | example, J&Q Citizen ATF J&Q Family SF)  |
|    |          |   |  |
|    | С        | Electronic service as<br>We will use your electro | ddress alias<br>onic service address alias to communicate with your fund about ATO super payments.   |
|    |          |   |  |
| 8  | St       | Does the fund trus<br>Governm                     | Australian superannuation fund       A       Y       Fund benefit structure       B       A       Code         At deed allow acceptance of the ent's Super Co-contribution and ow Income Super Contribution?       C       Y <t< th=""></t<> |
| 9  | W        | as the fund wound u                               | o during the income year?  |
|    | N        | ,   | If yes, provide the date on And payment And payment obligations been met?  |
| 10 | F۲       | empt current pensio                               | n income   |
| 10 |          |   | stream to one or more members in the income year? Y Print Y for yes or N for no.   |
|    |          |   | or current pension income, you must pay at least the minimum benefit payment under<br>urrent pension income at Label A   |
|    | lf       | No, Go to Section B: Inco                         | ome  |
|    | lf       | Yes Exempt current pe                             | nsion income amount A 1,662  |
|    |          | Which method did                                  | you use to calculate your exempt current pension income?   |
|    |          | Segreg  | ated assets method B   |
|    |          | Unsegreç  | ated assets method <b>C</b> X Was an actuarial certificate obtained? <b>D</b> Y Print <b>Y</b> for yes   |
|    |          | Did the fund have any of                          | ther income that was assessable?   |
|    |          |   | Choosing 'No' means that you do not have any assessable income, including no-TFN quoted contributions.   |
|    |          |   | If No - Go to Section C: Deductions and non-deductible expenses. (Do not complete Section B: Income.)  |

#### SMSF Form 2017


P34

Pag

|   |  | Il pension phase for the entire year and there was no x offsets, you can record these at Section D: Income |   |
|---|--|--|---|
| Income                                    | Did you have a capital gains ta<br>(CGT) event during the yea    | AX G Print Y for yes<br>r? O N for no.<br>Brint Y for yes Capital gains tax (C                             | ss or total capital gain is<br>0, complete and attach a<br>GT) schedule 2017. |
|   | Have you applied a exemption or rollove                          | An M Print Y for yes r? Print Y for no.  |   |
|   |  | Net capital gain   | Α   |
|   |  | Gross rent and other leasing and hiring income   | В   |
|   |  | Gross interest   | C   |
|   |  | Forestry managed investment scheme income  | X   |
| Gross f                                   | foreign income   | Net foreign income   | D   |
|   | Aust   | ralian franking credits from a New Zealand company   |   |
|   |  | Transfers from<br>foreign funds  |   |
|   |  | Gross payments where<br>ABN not quoted   |   |
|   | of assessable contributions<br>able employer contributions       | Gross distribution<br>from partnerships  |   |
| R1  | 0<br>sable personal contributions                                | * Unfranked dividend<br>amount   |   |
| <b>R2</b>                                 |  | * Franked dividend amount  |   |
| <i>plus</i> #*No-TFN-quoted contributions |  | * Dividend franking<br>credit  | L   |
| an amount m<br>less Transf                | iust be included even if it is zero)<br>fer of liability to life | * Gross trust<br>distributions   |   |
| insurance company or PST                  |  | Assessable contributions<br>(R1 plus R2 plus R3 less R6)   |   |
| Calculation of                            | of non-arm's length income                                       |  |   |
|   | on-arm's length private<br>npany dividends                       |  |   |
| U1  |  | * Other income<br>*Assessable income   | S   |
| U2  | on-arm's length trust distributions                              | due to changed tax<br>status of fund   | Т   |
| plus * Net ot                             | ther non-arm's length income                                     | Net non-arm's length income<br>(subject to 47% tax rate)   |   |
|   | andatory label   | (U1 plus U2 plus U3)   |   |
| * If an amour<br>instructions t           | to ensure the correct tax<br>s been applied.                     | GROSS INCOME<br>(Sum of labels A to U)   | W   |
|   |  | Exempt current pension income  | Y   |
|   |  | TOTAL ASSESSABLE INCOME<br>(W less Y)  | Ŭ   |

## Section C: Deductions and non-deductible expenses

## 12 Deductions and non-deductible expenses



# Section D: Income tax calculation statement #Important:

Section B label R3, Section C label O and Section D labels A,T1, J, T5 and I are mandatory.

#### 13 Calculation statement


Please refer to the Self-managed superannuation fund annual return instructions 2017 on how to complete the calculation statement.

| #Taxable income A                       | 0                                  |
|---|------------------------------------|
| (an amount mus                          | st be included even if it is zero) |
| #Tax on taxable income <b>T1</b>        | 0.00                               |
| (an amount mus                          | st be included even if it is zero) |
| #Tax on no-TFN-<br>quoted contributions | 0.00                               |
| (an amount mus                          | st be included even if it is zero) |
| Gross tax B                             | 0.00                               |
|   | (T1 plus J)                        |

Margarets Super Fund

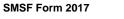
G





Sensitive (when completed)

Page 6 of 11



| Credit for interest on early payments – amount of interest                          |  |
|---|--|
| H1  |  |
| Credit for tax withheld – foreign<br>resident withholding (excluding capital gains) |  |
| H2<br>Credit for tax withheld – where ABN   |  |
| or TFN not quoted (non-individual) <b>H3</b> 8.00                                   |  |
| Credit for TFN amounts withheld from payments from closely held trusts              |  |
| H5  |  |
| Credit for interest on no-TFN tax offset  |  |
| Credit for foreign resident capital gains withholding amounts                       | Eligible credits   |
| H8  | H 8.0  |
|   | (H1 plus H2 plus H3 plus H5 plus H6 plus H8                          |
|   | <b>#Tax offset refunds</b><br>(Remainder of refundable tax offsets). |
|   | an amount must be included even if it is a                           |
|   | PAYG instalments raised  |
|   | Supervisory levy   |
|   | L 259.0  |
|   | Supervisory levy adjustment<br>for wound up funds                    |
|   | Μ  |
|   | Supervisory levy adjustment<br>for new funds                         |
|   | Ν  |
|   |  |
|   | Total amount of tax refundable S 395.5                               |

| SMSF Form 2017               |   | Margarets Super Fund                        |              | 839 618 039 Pa | Page 7 of fi |  |
|------------------------------|---|---|--------------|----------------|--------------|--|
| Section E: Loss<br>14 Losses | ses   |   |              |                |              |  |
|                              | greater than \$100,000<br>d attach a Losses | Tax losses carried to later incor           |              | 258            |              |  |
| schedule 20                  |   | Net capital losse<br>forward to later incon | es carried V | 16,509         | ]            |  |
| Net capita                   | I losses brought forwar                     | d Net capital losses carried forward        |              |                |              |  |
|                              | from prior year                             | s to later income years                     |              |                |              |  |
| Non-Collectable              | s 16,509                                    | 16,509                                      |              |                |              |  |
| Collectable                  | s   | 0   |              |                |              |  |

## SMSF Form 2017

Margarets Super Fund

| TFN:  | 839 | 618 | 039 |
|-------|-----|-----|-----|
| 1114. | 000 | 010 | 000 |



Section F / Section G: Member Information

|  |                        |   | ,                          | me during the income ye |
|--|------------------------|---|----------------------------|-------------------------|
| Title  | Ms                     | See the Privacy note in the<br>Member'sTFN 623 827                    |                            | MemberNumber            |
| Familyname                                   | Selden                 | Account status  |                            |                         |
| First given name                             | Margaret               |   |                            |                         |
| Other given names                            |                        |   |                            |                         |
|  |                        | Date of birth 29/01/1951  | If deceased, date of death |                         |
| Contributions                                |                        |   | 100                        |                         |
| Refer to instruction<br>for completing these |                        | OPENING ACCOUNT BALANCE   | 426,0                      | 555.06                  |
| labels.                                      |                        | Employer contributions A  |                            |                         |
|  |                        | ABN of principal employer A1  |                            |                         |
|  |                        | Personal contributions B  |                            |                         |
|  | CGT s                  | small business retirement exemption                                   |                            |                         |
|  | CGT small b            | Dusiness 15-year exemption amount                                     |                            |                         |
|  |                        | Personal injury election  |                            |                         |
|  |                        | Spouse and child contributions  |                            |                         |
|  |                        | Other third party contributions G                                     |                            |                         |
|  | Assessable for         | preign superannuation fund amount                                     |                            |                         |
|  | Non-assessable for     | preign superannuation fund amount                                     |                            |                         |
|  | Transfer               | r from reserve: assessable amount K                                   |                            |                         |
|  | Transfer from          | n reserve: non-assessable amount                                      |                            |                         |
|  | Cont<br>a              | ributions from non-complying funds nd previously non-complying funds  |                            |                         |
|  | Any other contribution | s (including Super Co-contributions d Low Income Super Contributions) |                            | 20.00                   |
|  |                        | TOTAL CONTRIBUTIONS N   |                            | 20.00                   |
| Other transaction                            | S                      | Allocated earnings or losses  | 46,3                       | 348.70                  |
|  |                        | Inward rollovers and transfers P                                      |                            |                         |
|  |                        | Outward rollovers and transfers Q                                     |                            | Code                    |
|  |                        | Lump Sum payment <b>R1</b>  |                            | Code                    |
|  |                        | Income stream payment <b>R2</b>                                       | 21,8                       | 890.00 M                |
|  |                        | CLOSING ACCOUNT BALANCE S   | 451                        | 133.76                  |

## Section H: Assets and liabilities 15 ASSETS

| 15a Australian managed investments | Listed trusts             | Α |
|------------------------------------|---------------------------|---|
|                                    | Unlisted trusts           | В |
|                                    | Insurance policy          | С |
|                                    | Other managed investments | D |

| SMSF I           | Form 2017   | Margare       | ets Super Fund   | FN: 8                             | 339 618 039      | Page   | <b>240</b> |
|------------------|---|---------------|--|-----------------------------------|------------------|--------|------------|
| 15b /            | Australian direct investments   |               | Cash and term deposits   | E                                 | 7                | 78,600 |            |
|                  |   |               | Debt securities  | F                                 |                  |        |            |
| L                | imited recourse borrowing arrangemen  |               | Loans  | G                                 |                  |        |            |
|                  | Australian residential real proper  | y             | Listed shares  | H                                 | 37               | 73,068 |            |
|                  | Australian non-residential real proper  | у             | Unlisted shares  |                                   |                  |        |            |
|                  | Overseas real property J3   | I             | Limited recourse borrowing arrangements  | J                                 |                  | 0      |            |
|                  | Australian shares   |               | Non-residential real property  | Κ                                 |                  |        |            |
|                  | J4Overseas shares   |               | Residential real property  | L                                 |                  |        |            |
|                  | J5  |               | Collectables and personal use assets   | Μ                                 |                  |        |            |
|                  | Other J6  |               | Other assets   | 0                                 |                  | 655    |            |
| 15c (            | Overseas direct investments   |               | Overseas shares  | Ρ                                 |                  |        |            |
|                  |   |               | Overseas non-residential real property   | Q                                 |                  |        |            |
|                  |   |               | Overseas residential real property   | R                                 |                  |        |            |
|                  |   |               | Overseas managed investments   | S                                 |                  |        |            |
|                  |   |               | Other overseas assets  | Τ                                 |                  |        |            |
|                  |   |               | TOTAL AUSTRALIAN AND OVERSEAS ASSETS<br>(Sum of labels A to T)   | U                                 | 45               | 52,323 |            |
| 15d              | n-house assets  |               | have a loan to, lease to or investment in,<br>ated parties (known as in-house assets)<br>at the end of the income year |                                   |                  |        |            |
| 15e l            | imited recourse borrowing arr   | angements     | s<br>If the fund had an LRBA were the LRBA<br>borrowings from a licensed<br>financial institution?                     | Print <b>Y</b><br>or <b>N</b> for | for yes<br>r no. |        |            |
|                  |   |               | Did the members or related parties of the<br>fund use personal guarantees or other<br>security for the LRBA?           | Print <b>Y</b><br>or <b>N</b> for | for yes<br>r no. |        |            |
| 16 I             | LIABILITIES   |               |  |                                   |                  |        |            |
|                  | Borrowings for limited recourse<br>borrowing arrangements<br>V1<br>Permissible temporary borrowings<br>V2 | ]             |  |                                   |                  |        |            |
|                  | Other borrowings  |               | Borrowings   | V                                 |                  | 0      |            |
|                  | (tot  | al of all CLC | Total member closing account balances<br>SING ACCOUNT BALANCEs from Sections F and G)                                  | W<br>X                            | 45               | 51,133 |            |
|                  | Reserve accounts  |               |  |                                   |                  | 1,190  |            |
| Otherliabilities |   |               |  |                                   |                  | 1,190  | ٦          |
|                  |   |               | TOTAL LIABILITIES  | Ζ                                 | 45               | 52,323 |            |

| Section I: Taxation of f   |  | garets Super Fund   |  | TFN: 83  | 59 0 10 0 59  | Fage 100 |
|--|--|---|--|--|---|----------|
| 7 Taxation of financial ar   |  | •   |  |  |   |          |
|  |  |   | Total TOFA gains   | H  |   |          |
|  |  |   | Total TOFA losses  | s <b>II</b>  |   |          |
| Section J: <b>Other inforn</b><br>Family trust election status   |  |   |  |  |   |          |
|  |  | ng, a family trust election, write t<br>(for example, for the 2016–17 i   |  |  |   |          |
| If revoking  | g or varying a famil   | y trust election, print R for revok<br>ch the Family trust election, revo   | e or print V for variation   | , <b>B</b>   |   |          |
| or fund is r   | has an existing ele<br>making one or mor   | ction, write the earliest income y<br>e elections this year, write the e<br>bosed entity election or revocatio  | arliest income year being  | , <b>Ľ</b>   |   |          |
|  |  | oking an interposed entity election<br>I attach the Interposed entity ele   |  |  |   |          |
| Section K:Declarations   | S  |   |  |  |   |          |
| Penalties may be imposed   | for false or mis   | leading information in addition   | on to penalties relating   | g to any   | tax shortfalls.   |          |
|  | are true and correc<br>TO.   | at all income has been disclosed<br>t in every detail. If you are in do   | oubt about any aspect of   | the annua  | al return,  |          |
| he TFN to identify the entity in<br>he processing of this form may<br>faxation law authorises the ATC  | our records. It is not<br>y be delayed.<br>O to collect information  | ation and disclose it to other gov  | TFN. However if you do   | not provid   | e the TFN,  |          |
| he TFN to identify the entity in<br>he processing of this form may<br>axation law authorises the ATC<br>rivacy go to ato.gov.au/privac<br><b>TRUSTEE'S OR DIRECTOF</b><br>declare that current trustees a<br>ecords. I have received the au<br>eturn, including any attached s<br>any tax refunds to the nominate  | our records. It is not<br>y be delayed.<br>O to collect informative<br><b>R'S DECLARATI</b><br>and directors have a<br>udit report and I arr<br>schedules and addi<br>ed bank account (if  | ot an offence not to provide the ation and disclose it to other gov<br>ON:<br>authorised this annual return and<br>aware of any matters raised. I<br>tional documentation is true and<br>f applicable).   | TFN. However if you do<br>vernment agencies. For i<br>d it is documented as su<br>declare that the informa | not providenformation<br>ch in the Stion on this                     | e the TFN,<br>a about your<br>SMSF's<br>s annual<br>to make | Ýear     |
| he TFN to identify the entity in<br>he processing of this form may<br>faxation law authorises the ATG<br>privacy go to ato gov.au/privacy<br><b>TRUSTEE'S OR DIRECTOF</b><br>declare that current trustees a<br>records. I have received the au-<br>eturn, including any attached s<br>any tax refunds to the nominate   | our records. It is not<br>y be delayed.<br>O to collect informative<br><b>R'S DECLARATI</b><br>and directors have a<br>udit report and I arr<br>schedules and addi<br>ed bank account (if  | ot an offence not to provide the ation and disclose it to other gov<br>ON:<br>authorised this annual return and<br>aware of any matters raised. I<br>tional documentation is true and<br>f applicable).   | TFN. However if you do<br>vernment agencies. For i<br>d it is documented as su<br>declare that the informa | not providenformation<br>ch in the Stion on this                     | e the TFN,<br>a about your<br>SMSF's<br>s annual            | Year     |
| the TFN to identify the entity in<br>the processing of this form may<br>axation law authorises the ATC<br>rivacy go to ato.gov.au/privac<br><b>TRUSTEE'S OR DIRECTOR</b><br>declare that current trustees a<br>ecords. I have received the au-<br>eturn, including any attached s<br>iny tax refunds to the nominate<br>authorised trustee's, director's   | our records. It is not y be delayed.<br>O to collect informatory.<br><b>R'S DECLARATI</b><br>and directors have a udit report and I am acchedules and addied bank account (if or public officer's  | ot an offence not to provide the<br>ation and disclose it to other gov<br><b>ON:</b><br>authorised this annual return and<br>a aware of any matters raised. I<br>tional documentation is true and<br>applicable).<br>signature  | TFN. However if you do<br>vernment agencies. For i<br>d it is documented as su<br>declare that the informa | not provid<br>nformation<br>ch in the S<br>tion on this<br>the ATO t | e the TFN,<br>a about your<br>SMSF's<br>s annual<br>to make | Year     |
| the TFN to identify the entity in<br>the processing of this form may<br>axation law authorises the ATC<br>rivacy go to ato.gov.au/privac<br><b>TRUSTEE'S OR DIRECTOR</b><br>declare that current trustees a<br>ecords. I have received the au-<br>eturn, including any attached s<br>iny tax refunds to the nominate<br>authorised trustee's, director's   | our records. It is not y be delayed.<br>O to collect informatory.<br><b>R'S DECLARATI</b><br>and directors have a udit report and I am acchedules and addied bank account (if or public officer's  | ot an offence not to provide the<br>ation and disclose it to other gov<br><b>ON:</b><br>authorised this annual return and<br>a aware of any matters raised. I<br>tional documentation is true and<br>applicable).<br>signature  | TFN. However if you do<br>vernment agencies. For i<br>d it is documented as su<br>declare that the informa | not provid<br>nformation<br>ch in the S<br>tion on this<br>the ATO t | e the TFN,<br>a about your<br>SMSF's<br>s annual<br>to make | Year     |
| the TFN to identify the entity in<br>the processing of this form may<br>axation law authorises the ATC<br>rivacy go to ato.gov.au/privac<br><b>TRUSTEE'S OR DIRECTOR</b><br>declare that current trustees a<br>ecords. I have received the au-<br>eturn, including any attached s<br>iny tax refunds to the nominate<br>authorised trustee's, director's   | our records. It is not y be delayed.<br>O to collect informatory.<br><b>R'S DECLARATI</b><br>and directors have a udit report and I among a directors have a directed bank account (if or public officer's and control of the term of term of the term of te | ot an offence not to provide the ation and disclose it to other gov<br>ON:<br>authorised this annual return and<br>a ware of any matters raised. I<br>tional documentation is true and<br>applicable).<br>signature   | TFN. However if you do<br>vernment agencies. For i<br>d it is documented as su<br>declare that the informa | not provid<br>nformation<br>ch in the S<br>tion on this<br>the ATO t | e the TFN,<br>a about your<br>SMSF's<br>s annual<br>to make | Year     |
| he TFN to identify the entity in<br>he processing of this form may<br>faxation law authorises the ATC<br>rivacy go to ato.gov.au/privac<br><b>TRUSTEE'S OR DIRECTOR</b><br>declare that current trustees a<br>ecords. I have received the au<br>eturn, including any attached s<br>iny tax refunds to the nominate<br>Authorised trustee's, director's   | our records. It is not y be delayed.<br>O to collect informatory.<br><b>R'S DECLARATI</b><br>and directors have a udit report and I am schedules and addit ed bank account (if or public officer's <b>or contact detail</b> Title  | ot an offence not to provide the ation and disclose it to other gov<br>ON:<br>authorised this annual return and<br>a ware of any matters raised. I<br>tional documentation is true and<br>f applicable).<br>signature   | TFN. However if you do<br>vernment agencies. For i<br>d it is documented as su<br>declare that the informa | not provid<br>nformation<br>ch in the S<br>tion on this<br>the ATO t | e the TFN,<br>a about your<br>SMSF's<br>s annual<br>to make | Year     |
| he TFN to identify the entity in<br>he processing of this form may<br>faxation law authorises the ATG<br>rivacy go to ato.gov.au/privac<br><b>TRUSTEE'S OR DIRECTOR</b><br>declare that current trustees a<br>ecords. I have received the au<br>eturn, including any attached s<br>iny tax refunds to the nominate<br>Authorised trustee's, director's<br><b>Preferred trustee or directo</b>  | our records. It is not y be delayed.<br>O to collect information of the collect o            | ot an offence not to provide the ation and disclose it to other gov<br>ON:<br>authorised this annual return and<br>a ware of any matters raised. I<br>tional documentation is true and<br>applicable).<br>signature<br>Is:<br>Ms<br>Selden  | TFN. However if you do<br>vernment agencies. For i<br>d it is documented as su<br>declare that the informa | not provid<br>nformation<br>ch in the S<br>tion on this<br>the ATO t | e the TFN,<br>a about your<br>SMSF's<br>s annual<br>to make | Year     |
| he TFN to identify the entity in<br>the processing of this form may<br>axation law authorises the ATG<br>rivacy go to ato.gov.au/privac<br><b>TRUSTEE'S OR DIRECTOR</b><br>declare that current trustees a<br>ecords. I have received the au<br>eturn, including any attached s<br>iny tax refunds to the nominate<br>authorised trustee's, director's<br><b>Preferred trustee or directo</b>  | our records. It is not y be delayed.<br>O to collect information of the collect o            | ot an offence not to provide the station and disclose it to other gov         ON:         authorised this annual return and         aware of any matters raised. I         tional documentation is true and         f applicable).         signature         Is:         Ms         Selden         Margaret         Area code       Number      | TFN. However if you do<br>vernment agencies. For i<br>d it is documented as su<br>declare that the informa | not provid<br>nformation<br>ch in the S<br>tion on this<br>the ATO t | e the TFN,<br>a about your<br>SMSF's<br>s annual<br>to make | Year     |
| the TFN to identify the entity in<br>the processing of this form may<br>axation law authorises the ATG<br>rivacy go to ato.gov.au/privac<br><b>RUSTEE'S OR DIRECTOR</b><br>declare that current trustees a<br>ecords. I have received the au<br>eturn, including any attached s<br>ny tax refunds to the nominate<br>uthorised trustee's, director's<br><b>Preferred trustee or directo</b>  | our records. It is not y be delayed.<br>O to collect information of the collec            | ot an offence not to provide the station and disclose it to other gov<br>ON:<br>authorised this annual return and<br>a ware of any matters raised. I<br>tional documentation is true and<br>f applicable).<br>signature<br>Is:<br>Ms<br>Selden<br>Margaret  | TFN. However if you do<br>vernment agencies. For i<br>d it is documented as su<br>declare that the informa | not provid<br>nformation<br>ch in the S<br>tion on this<br>the ATO t | e the TFN,<br>a about your<br>SMSF's<br>s annual<br>to make | Year     |
| the TFN to identify the entity in<br>the processing of this form may<br>axation law authorises the ATG<br>rivacy go to ato.gov.au/privac<br><b>RUSTEE'S OR DIRECTOR</b><br>declare that current trustees a<br>ecords. I have received the au<br>eturn, including any attached s<br>ny tax refunds to the nominate<br>uthorised trustee's, director's<br><b>Preferred trustee or directo</b>  | our records. It is no<br>y be delayed.<br>O to collect information<br>cy.<br><b>R'S DECLARATI</b><br>and directors have a<br>udit report and I arr<br>schedules and addi<br>ed bank account (if<br>or public officer's<br>or contact detail<br>Title<br>Familyname<br>First given names  | ot an offence not to provide the interpretent of an offence not to provide the interpretent of an offence it to other gow         ON:         authorised this annual return and in aware of any matters raised. Interpretent of applicable).         signature         Is:         Ms         Selden         Margaret         04       38975709 | TFN. However if you do<br>vernment agencies. For i<br>d it is documented as su<br>declare that the informa | not provid<br>nformation<br>ch in the S<br>tion on this<br>the ATO t | e the TFN,<br>a about your<br>SMSF's<br>s annual<br>to make | Year     |
| he TFN to identify the entity in<br>he processing of this form may<br>faxation law authorises the ATC<br>privacy go to ato gov au/privac<br><b>TRUSTEE'S OR DIRECTOR</b><br>declare that current trustees a<br>records. I have received the au<br>eturn, including any attached s<br>any tax refunds to the nominate<br>Authorised trustee's, director's<br><b>Preferred trustee or directo</b>  | our records. It is not y be delayed.<br>O to collect information of the collec            | ot an offence not to provide the station and disclose it to other gov         ON:         authorised this annual return and         aware of any matters raised. I         tional documentation is true and         f applicable).         signature         Is:         Ms         Selden         Margaret         Area code       Number      | TFN. However if you do<br>vernment agencies. For i<br>d it is documented as su<br>declare that the informa | not provid<br>nformation<br>ch in the S<br>tion on this<br>the ATO t | e the TFN,<br>a about your<br>SMSF's<br>s annual<br>to make | Year     |
| the TFN to identify the entity in<br>the processing of this form may<br>Taxation law authorises the ATG<br>privacy go to ato.gov.au/privac<br><b>TRUSTEE'S OR DIRECTOF</b><br>I declare that current trustees a<br>records. I have received the au<br>return, including any attached s<br>any tax refunds to the nominate<br>Authorised trustee's, director's<br><b>Preferred trustee or directo</b><br>O<br>Non-individual trustee na | our records. It is not y be delayed.<br>O to collect information of the collec            | ot an offence not to provide the interpretent of an offence not to provide the interpretent of an offence it to other gow         ON:         authorised this annual return and in aware of any matters raised. Interpretent of applicable).         signature         Is:         Ms         Selden         Margaret         04       38975709 | TFN. However if you do<br>vernment agencies. For i<br>d it is documented as su<br>declare that the informa | not provid<br>nformation<br>ch in the S<br>tion on this<br>the ATO t | e the TFN,<br>a about your<br>SMSF's<br>s annual<br>to make | Year     |



### TAX AGENT'S DECLARATION:

| L | TBA |
|---|-----|
|   |     |

 Image: Constraint of the self-managed superannuation fund annual return 2017 has been prepared in accordance with information provided by the trustees have given me a declaration stating that the information provided to me is true and correct, and that the trustees have authorised me to lodge this annual return.

 Tax agent's signature
 Day Month Year

 Title
 Mr

 Family name
 Mora

| First given name         | Alex             |                  |          |
|--------------------------|------------------|------------------|----------|
| Other given names        |                  |                  |          |
| Tax agent's practice     | Mora, Alex       |                  |          |
|                          | Area code Number |                  |          |
| Tax agent's phone number |                  |                  |          |
| Tax agent number         | 0000000          | Reference number | SELDM040 |
|                          |                  |                  |          |