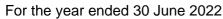


Financial statements and reports for the year ended 30 June 2022

Mudge Superannuation Fund

Prepared for: Harnais Consulting Pty Ltd

Operating Statement





	Note	2022	2021
		\$	\$
Income			
Investment Income			
Trust Distributions	7	110,432.70	34,635.61
Interest Received		2,701.00	2,445.84
Other Investment Income		812.37	734.04
Contribution Income			
Employer Contributions		42,106.07	35,247.99
Personal Non Concessional		32,930.67	46,787.50
Other Contributions		500.00	0.00
Transfers In		27,500.00	19,097.00
Total Income		216,982.81	138,947.98
Expenses			
Accountancy Fees		2,475.00	2,420.00
ATO Supervisory Levy		259.00	259.00
Auditor's Remuneration		330.00	330.00
ASIC Fees		56.00	55.00
Advisor Fees		6,499.92	6,499.92
Investment Expenses		3,218.82	2,584.70
Insurance		320.00	320.00
		13,158.74	12,468.62
Member Payments			
Life Insurance Premiums		(305.96)	3,671.55
Pensions Paid		3,450.00	0.00
Investment Losses			
Changes in Market Values	8		
Unrealised Movements in Market Value		528,168.94	(282,961.97)
Total Expenses		544,471.72	(266,821.80)
Benefits accrued as a result of operations before income tax		(327,488.91)	405,769.78
Income Tax Expense	9	8,513.56	3,004.18
Benefits accrued as a result of operations		(336,002.47)	402,765.60

The accompanying notes form part of these financial statements.

Detailed Statement of Financial Position



As at 30 June 2022

	Note	2022	2021
		\$	\$
Assets			
Investments			
Managed Investments (Australian)	2		
Macquarie Portfolio - V10364		1,159,875.03	1,528,414.04
Total Investments		1,159,875.03	1,528,414.04
Other Assets			
Bank Accounts	3		
Macquarie Cash Management ***8835		7,126.91	18,358.99
Term Deposits	3		
La Trobe - 242429		80,000.00	60,000.00
Total Other Assets		87,126.91	78,358.99
Total Assets		1,247,001.94	1,606,773.03
Less:			
Liabilities			
Income Tax Payable		5,510.56	2,396.18
PAYG Payable		751.00	134.00
Total Liabilities		6,261.56	2,530.18
Net assets available to pay benefits		1,240,740.38	1,604,242.85
Represented By :			
Liability for accrued benefits allocated to members' accounts	4, 5		
Mudge, Andrew Douglas - Accumulation		1,076,070.52	1,433,285.20
Mudge, Julie-Ann Marguerite - Accumulation		41,919.59	170,957.65
Mudge, Julie-Ann Marguerite - Pension (TRIS)		122,750.27	0.00
Total Liability for accrued benefits allocated to members' accounts		1,240,740.38	1,604,242.85

 $\label{thm:companying} \textit{ notes form part of these financial statements}.$

Compilation Report

Simmons Livingstone & Associates

We have compiled the accompanying special purpose financial statements of the Mudge Superannuation Fund which comprise the statement of financial position as at 30 June 2022 the operating statement for the year then ended, a summary of significant accounting policies and other explanatory notes. The specific purpose for which the special purpose financial statements have been prepared is set out in Note 1 to the financial statements.

The Responsibility of the Trustee(s)

The Trustee(s) of Mudge Superannuation Fund are solely responsible for the information contained in the special purpose financial statements, the reliability, accuracy and completeness of the information and for the determination that the financial reporting framework used is appropriate to meet their needs and for the purpose that the financial statements were prepared.

Our Responsibility

On the basis of information provided by the Trustee(s), we have compiled the accompanying special purpose financial statements in accordance with the financial reporting framework as described in Note 1 to the financial statements and APES 315: Compilation of Financial Information.

We have applied our expertise in accounting and financial reporting to compile these financial statements in accordance with the financial reporting framework described in Note 1 to the financial statements. We have complied with the relevant ethical requirements of APES 110: Code of Ethics for Professional Accountants.

Assurance Disclaimer

Since a compilation engagement is not an assurance engagement, we are not required to verify the reliability, accuracy or completeness of the information provided to us by management to compile these financial statements. Accordingly, we do not express an audit opinion or a review conclusion on these financial statements.

The special purpose financial statements were compiled exclusively for the benefit of the directors of the trustee company who are responsible for the reliability, accuracy and completeness of the information used to compile them. We do not accept responsibility for the contents of the special purpose financial statements.

Simmons Livingstone & Associates

of

PO Box 806, OXENFORD, Queensland 4210

Signed:

Dated: 24/01/2023

Notes to the Financial Statements

For the year ended 30 June 2022



Note 1: Summary of Significant Accounting Policies

The trustees have prepared the financial statements on the basis that the Superannuation Fund is not a reporting entity because it is not publicly accountable and is not required by law or governing document to prepare financial statements that comply with Australian Accounting Standards. The financial statements are therefore special purpose financial statements that have been prepared in order to meet the requirements of the Superannuation Industry (Supervision) Act 1993 and associated Regulations, the trust deed of the Fund and the needs of members.

The financial statements have been prepared on a cash basis and are based on historical costs, except for investments which have been measured at market value.

The following significant accounting policies, which are consistent with the policies applied in the previous period unless otherwise stated, have been adopted in the preparation of the financial statements.

The financial statements were authorised for issue by the Director(s).

a. Measurement of Investments

The Fund initially recognises:

- (i) an investment when it controls the future economic benefits expected to flow from the asset. For financial assets, the
 trade date is considered to be the date on which control of the future economic benefits attributable to the asset
 passes to the Fund; and
- (ii) a financial liability on the date it becomes a party to the contractual provisions of the instrument.

Investments of the Fund have been measured at market value, which refers to the amount that a willing buyer could reasonably be expected to pay to acquire an asset from a willing seller if the following assumptions were made:

- that the buyer and the seller deal with each other at arm's length in relation to the sale;
- that the sale occurred after proper marketing of the asset; and
- that the buyer and the seller acted knowledgeably and prudentially in relation to the sale.

Market value has been determined as follows:

- (i) shares and other securities listed on the Australian Securities Exchange by reference to the relevant market quotations at the end of the reporting period;
- (ii) units in managed funds by reference to the unit redemption price at the end of the reporting period;
- (iii) fixed-interest securities by reference to the redemption price at the end of the reporting period;
- (iv) unlisted investments are stated at trustees' assessment based on estimated market value at balance date or where necessary, an external valuer's opinion; and
- (v) investment properties at the trustees' assessment of the market value or where necessary a qualified independent valuer's opinion at the end of reporting period.

Financial liabilities, such as trade creditors and other payables, are measured at the gross value of the outstanding balance at the end of the reporting period. The trustees have determined that the gross values of the Fund's financial liabilities is equivalent to their market values. Any remeasurement changes in the gross values of non-current financial liabilities (including liabilities for members' accrued benefits) are recognised in the operating statement in the periods in which they occur.

b. Cash and Cash Equivalents

Cash and cash equivalents include cash on hand and at call, deposits with banks and short-term, highly liquid investments that are readily convertible to cash and subject to an insignificant risk of change in value.

c. Revenue

Revenue is recognised to the extent that it is probable that the economic benefits will flow to the Fund and the revenue can be reliably measured. Revenue is recognised at the fair value of the consideration received or receivable.

Notes to the Financial Statements

For the year ended 30 June 2022



Interest revenue

Interest revenue is recognised in respect of fixed-interest securities, and cash and cash equivalent balances. Interest revenue is recognised upon receipt.

Dividend revenue

Dividend revenue is recognised when the dividend has been paid or, in the case of dividend reinvestment schemes, when the dividend is credited to the benefit of the fund.

Rental revenue

Rental revenue arising from operating leases on investment properties is recognised upon receipt.

Distribution revenue

Distributions from unit trusts and managed funds are recognised as at the date the unit value is quoted ex-distribution and if not received at the end of the reporting period, are reflected in the statement of financial position as a receivable at market value.

Remeasurement changes in market values

Remeasurement changes in the market values of assets are recognised as income and determined as the difference between the market value at year-end or consideration received (if sold during the year) and the market value as at the prior year-end or cost (if acquired during the period).

Contributions

Contributions and transfers in are recognised when the control and the benefits from the revenue have been attained and are recorded by the Fund, gross of any taxes, in the period to which they relate.

d. Liability for Accrued Benefits

The liability for accrued benefits represents the Fund's present obligation to pay benefits to members and beneficiaries, and has been calculated as the difference between the carrying amount of the assets and the carrying amount of the other payables and income tax liabilities as at the end of the reporting period.

e. Critical Accounting Estimates and Judgements

The preparation of financial statements requires the trustees to make judgements, estimates and assumptions that affect the application of accounting policies and the reported amounts of assets and liabilities, income and expenses. Actual results may differ from these estimates.

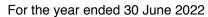
Estimates and underlying assumptions are reviewed on an ongoing basis. Revisions to accounting estimates are recognised in the period in which the estimate is revised and in any future period affected.

te 2: Manageu investments (Australian)	2022 \$	2021 \$
Macquarie Portfolio - V10364	1,159,875.03	1,528,414.04
	1,159,875.03	1,528,414.04

Note 3: Banks and Term Deposits

2022	2021
\$	\$

Notes to the Financial Statements





Macquarie Cash Management ***8835	7,126.91	18,358.99
	7,126.91	18,358.99
	2022	2021 \$
Term Deposits	•	•
La Trobe - 242429	80,000.00	60,000.00
	80,000.00	60,000.00
Note 4: Liability for Accrued Benefits		
	2022 \$	2021 \$
Liability for accrued benefits at beginning of year	1,604,242.85	1,220,574.25
Benefits accrued as a result of operations	(336,002.47)	402,765.60
Current year member movements	(27,500.00)	(19,097.00)
Liability for accrued benefits at end of year	1,240,740.38	1,604,242.85

Note 5: Vested Benefits

Vested benefits are benefits that are not conditional upon continued membership of the fund (or any factor other than resignation from the plan) and include benefits which members were entitled to receive had they terminated their fund membership as at the end of the reporting period.

	2022 \$_	2021 \$
Vested Benefits	1,240,740.38	1,604,242.85

Note 6: Guaranteed Benefits

No guarantees have been made in respect of any part of the liability for accrued benefits.

Note	7	Truet	Distrib	utions

	2022 \$	2021 \$
Macquarie Portfolio - V10364	110,432.70	34,635.61
	110,432.70	34,635.61

Note 8: Changes in Market Values

Unrealised Movements in Market Value

2022 2021

Notes to the Financial Statements

For the year ended 30 June 2022



(528,168.94) 282,961.9 2		\$	\$
Total Unrealised Movements in Market Value 2022 202 202 5 202 5 202 5 202 5 202 5 202 5 202 5 202 5 202 5 202 5 202 5 202 5 202 5 202 5 202		(528,168.94)	282,961.97
Realised Movements in Market Value		(528,168.94)	282,961.97
Total Realised Movement 0.00 0.00	Total Unrealised Movement	(528,168.94)	282,961.97
Total Realised Movement 0.00 0.00 Changes in Market Values (528,168.94) 282,961.9 Note 9: Income Tax Expense 2022 202 The components of tax expense comprise \$ 3,004.1 Current Tax 8,513.56 3,004.1 Income Tax Expense 8,513.56 3,004.1 The prima facie tax on benefits accrued before income tax is reconciled to the income tax as follows: Prima facie tax payable on benefits accrued before income tax at 15% (49,123.34) 60,865.4 Less: Tax effect of: Non Taxable Contributions 5,014.60 7,018.1 Non Taxable Transfer In 4,125.00 2,864.5 Increase in MV of Investments 0.00 42,444.3 Accounting Trust Distributions 16,564.91 5,195.3	Realised Movements in Market Value		2021 \$
Note 9: Income Tax Expense 2022 202 The components of tax expense comprise \$ 3,004.1 Current Tax 8,513.56 3,004.1 Income Tax Expense 8,513.56 3,004.1 The prima facie tax on benefits accrued before income tax is reconciled to the income tax as follows: Prima facie tax payable on benefits accrued before income tax at 15% (49,123.34) 60,865.4 Less:	Total Realised Movement	,	0.00
The components of tax expense comprise \$ 2022 Current Tax	Changes in Market Values	(528,168.94)	282,961.97
Income Tax Expense 8,513.56 3,004.1 The prima facie tax on benefits accrued before income tax is reconciled to the income tax as follows: Prima facie tax payable on benefits accrued before income tax at 15% (49,123.34) 60,865.4 Less: Tax effect of: Non Taxable Contributions 5,014.60 7,018.1 Non Taxable Transfer In 4,125.00 2,864.5 Increase in MV of Investments 0.00 42,444.3 Accounting Trust Distributions 16,564.91 5,195.3			2021 \$
The prima facie tax on benefits accrued before income tax is reconciled to the income tax as follows: Prima facie tax payable on benefits accrued before income tax at 15% (49,123.34) 60,865.4 Less: Tax effect of: Non Taxable Contributions 5,014.60 7,018.1 Non Taxable Transfer In 4,125.00 2,864.5 Increase in MV of Investments 0.00 42,444.3 Accounting Trust Distributions 16,564.91 5,195.3	Current Tax	8,513.56	3,004.18
Prima facie tax payable on benefits accrued before income tax at 15% (49,123.34) 60,865.4 Less: Tax effect of: Non Taxable Contributions 5,014.60 7,018.1 Non Taxable Transfer In 4,125.00 2,864.5 Increase in MV of Investments 0.00 42,444.3 Accounting Trust Distributions 16,564.91 5,195.3	Income Tax Expense	8,513.56	3,004.18
Tax effect of: Non Taxable Contributions 5,014.60 7,018.1 Non Taxable Transfer In 4,125.00 2,864.5 Increase in MV of Investments 0.00 42,444.3 Accounting Trust Distributions 16,564.91 5,195.3			follows: 60,865.47
Non Taxable Contributions 5,014.60 7,018.1 Non Taxable Transfer In 4,125.00 2,864.5 Increase in MV of Investments 0.00 42,444.3 Accounting Trust Distributions 16,564.91 5,195.3			
Non Taxable Transfer In 4,125.00 2,864.5 Increase in MV of Investments 0.00 42,444.3 Accounting Trust Distributions 16,564.91 5,195.3			
Increase in MV of Investments 0.00 42,444.3 Accounting Trust Distributions 16,564.91 5,195.3 Add:			
Accounting Trust Distributions 16,564.91 5,195.3 Add:			
			5,195.34
тах епестот:	Add: Tax effect of:		
Decrease in MV of Investments 79,225.34 0.0	Decrease in MV of Investments	79,225.34	0.00
Pension Payments 517.50 0.0	Pension Payments	517.50	0.00
Franking Credits 1,512.12 615.1	Franking Credits	1,512.12	615.16
Foreign Credits 240.88 148.4	Foreign Credits	240.88	148.43
Net Capital Gains 5,666.85 2,413.9	Net Capital Gains	5,666.85	2,413.95

Notes to the Financial Statements





Taxable Trust Distributions	3,605.44	1,275.52
Distributed Foreign Income	4,260.24	298.98
Rounding	(0.32)	(0.44)
Income Tax on Taxable Income or Loss	20,200.20	8,094.75
Less credits:		
Franking Credits	10,080.77	4,101.04
Foreign Credits	1,605.87	989.53
Current Tax or Refund	8,513.56	3,004.18

Mudge Superannuation Fund **Trustees Declaration**

Harnais Consulting Pty Ltd ACN: 084331699



The directors of the trustee company have determined that the Fund is not a reporting entity and that these special purpose financial statements should be prepared in accordance with the accounting policies described in Note 1 to the financial statements.

The directors of the trustee company declare that:

- (i) the financial statements and notes to the financial statements for the year ended 30 June 2022 present fairly, in all material respects, the financial position of the Superannuation Fund at 30 June 2022 and the results of its operations for the year ended on that date in accordance with the accounting policies described in Note 1 to the financial statements;
- (ii) the financial statements and notes to the financial statements have been prepared in accordance with the requirements of the trust deed; and
- (iii) the operation of the superannuation fund has been carried out in accordance with its trust deed and in compliance with the requirements of the Superannuation Industry (Supervision) Act 1993 and associated Regulations during the year ended 30 June 2022.

Specifically, the directors of the trustee company declare that:

- in accordance with s120 of the Superannuation Industry (Supervision) Act 1993, no individual trustee has been or is a disqualified person;
- the Fund has satisfactory title to all assets, all assets are unencumbered and free from charge as prescribed by s50 of the Superannuation Industry (Supervision) Act 1993 and reg13.14 of the Superannuation Industry (Supervision) Regulations 1994; and
- to the knowledge of the directors of the trustee company, there have been no events or transactions subsequent to the balance date which could have a material impact on the Fund. Where such events have occurred, the effect of such events has been accounted and noted in the Fund's financial statements.

Signed in accordance with a resolution of the directors of the trustee company by:
Andrew Davelae Modes
Andrew Douglas Mudge Harnais Consulting Pty Ltd Director
Julie-Ann Marguerite Mudge
Harnais Consulting Pty Ltd Director

24 January 2023

Statement of Taxable Income



For the year ended 30 June 2022

	2022
	\$
Benefits accrued as a result of operations	(327,488.91)
Less	
Non Taxable Transfer In	27,500.00
Accounting Trust Distributions	110,432.70
Non Taxable Contributions	33,430.67
	171,363.37
Add	
Decrease in MV of investments	528,168.94
Pension Payments	3,450.00
Franking Credits	10,080.77
Foreign Credits	1,605.87
Net Capital Gains	37,779.00
Taxable Trust Distributions	24,036.25
Distributed Foreign income	28,401.63
	633,522.46
SMSF Annual Return Rounding	(2.18)
Taxable Income or Loss	134,668.00
Income Tax on Taxable Income or Loss	20,200.20
Less	
Franking Credits	10,080.77
Foreign Credits	1,605.87
CURRENT TAX OR REFUND	8,513.56
Supervisory Levy	259.00
Income Tax Instalments Paid	(3,003.00)
AMOUNT DUE OR REFUNDABLE	5,769.56

Members Statement



Andrew Douglas Mudge 1606/10 Fifth Avenue Palm Beach, Queensland, 4221, Australia

Your Details

02/08/1963

Date of Birth:

Age:

58

Tax File Number:

453988124

Date Joined Fund:

14/09/2009

Service Period Start Date:

19/07/1995

Date Left Fund: Member Code:

MUDAND00001A

Account Start Date:

14/09/2009

Account Phase:

Accumulation Phase

Account Description:

Accumulation

Nominated Beneficiaries: Julie-Ann Marguerite Mudge

Nomination Type: Binding Nomination (Non Lapsing)

Vested Benefits: 1,076,070.52 1,076,070.52 Total Death Benefit:

Disability Benefit: 0.00

Your Balance

Total Benefits 1,076,070.52

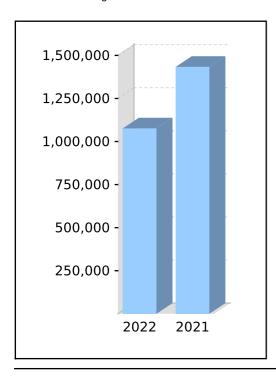
Preservation Components

Preserved 1,076,070.52

Unrestricted Non Preserved Restricted Non Preserved

Tax Components

Tax Free 35,940.48 Taxable 1,040,130.04 Investment Earnings Rate -26.23%



Your Detailed Account Summary				
	This Year	Last Year		
Opening balance at 01/07/2021	1,433,285.20	1,138,849.59		
Opening balance at 01/01/2021	1,433,203.20	1,130,049.39		
Increases to Member account during the period				
Employer Contributions	42,106.07	35,247.99		
Personal Contributions (Concessional)				
Personal Contributions (Non Concessional)	9,260.67	6,787.50		
Government Co-Contributions				
Other Contributions				
Proceeds of Insurance Policies				
Transfers In				
Net Earnings	(362,943.27)	282,936.99		
Internal Transfer In				
Decreases to Member account during the period				
Pensions Paid				
Contributions Tax	6,315.94	5,287.19		
Income Tax	12,128.17	2,481.13		
No TFN Excess Contributions Tax				
Excess Contributions Tax				
Refund Excess Contributions				
Division 293 Tax				
Insurance Policy Premiums Paid	(305.96)	3,671.55		
Management Fees				
Member Expenses				
Benefits Paid/Transfers Out	27,500.00	19,097.00		
Superannuation Surcharge Tax				
Internal Transfer Out				
Closing balance at 30/06/2022	1,076,070.52	1,433,285.20		

Members Statement



Julie-Ann Marguerite Mudge 1606/10 Fifth Avenue Palm Beach, Queensland, 4221, Australia

Your Details

Date of Birth: 14/07/1959

62

Age:

 Tax File Number:
 165916002

 Date Joined Fund:
 14/09/2009

 Service Period Start Date:
 14/09/2009

Date Left Fund:

Member Code: MUDJUL00001A
Account Start Date: 14/09/2009

Account Phase: Accumulation Phase

Account Description: Accumulation

Nominated Beneficiaries: Andrew Douglas Mudge

Nomination Type: Binding Nomination (Non Lapsing)

Vested Benefits: 41,919.59

Total Death Benefit: 41,919.59

Disability Benefit: 0.00

Your Balance

Total Benefits 41,919.59

Preservation Components

Preserved 41,919.59

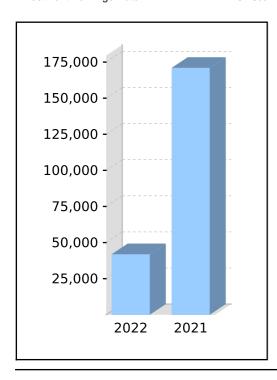
Unrestricted Non Preserved Restricted Non Preserved

Tax Components

 Tax Free
 24,170.00

 Taxable
 17,749.59

 Investment Earnings Rate
 -26.28%



Your Detailed Account Summary		
	This Year	Last Year
Opening balance at 01/07/2021	170,957.65	81,724.66
Increases to Member account during the period		
Employer Contributions		
Personal Contributions (Concessional)		
Personal Contributions (Non Concessional)	23,670.00	40,000.00
Government Co-Contributions	500.00	
Other Contributions		
Proceeds of Insurance Policies		
Transfers In	27,500.00	19,097.00
Net Earnings	(9,436.28)	30,462.42
Internal Transfer In		
Decreases to Member account during the period		
Pensions Paid		
Contributions Tax		
Income Tax	314.13	326.43
No TFN Excess Contributions Tax		
Excess Contributions Tax		
Refund Excess Contributions		
Division 293 Tax		
Insurance Policy Premiums Paid		
Management Fees		
Member Expenses		
Benefits Paid/Transfers Out		
Superannuation Surcharge Tax		
Internal Transfer Out	170,957.65	
Closing balance at 30/06/2022	41,919.59	170,957.65

Members Statement



Julie-Ann Marguerite Mudge 1606/10 Fifth Avenue Palm Beach, Queensland, 4221, Australia

Your Details

Date of Birth: 14/07/1959

Age: 62

Tax File Number: 165916002
Date Joined Fund: 14/09/2009
Service Period Start Date: 14/09/2009

Date Left Fund:

Member Code: MUDJUL00058P
Account Start Date: 01/07/2021

Account Phase: Accumulation Phase

Account Description: TRIS

Nominated Beneficiaries: Andrew Douglas Mudge

Nomination Type: Binding Nomination (Non Lapsing)

Vested Benefits: 122,750.27

Total Death Benefit: 122,750.27

Disability Benefit: 0.00

Your Detailed Account Summary

Your Balance

Total Benefits 122,750.27

Preservation Components

Preserved (44,757.38)

Unrestricted Non Preserved 167,507.65

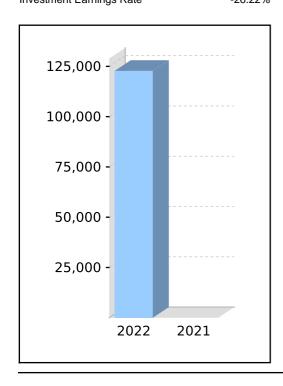
Restricted Non Preserved

Tax Components

 Tax Free (53.04%)
 65,102.45

 Taxable
 57,647.82

 Investment Earnings Rate
 -26.22%



Your Detailed Account Summary		
	This Year	Last Year
Opening balance at 01/07/2021		
Increases to Member account during the period		
Employer Contributions		
Personal Contributions (Concessional)		
Personal Contributions (Non Concessional)		
Government Co-Contributions		
Other Contributions		
Proceeds of Insurance Policies		
Transfers In		
Net Earnings	(43,315.42)	
Internal Transfer In	170,957.65	
Decreases to Member account during the period		
Pensions Paid	3,450.00	
Contributions Tax		
Income Tax	1,441.96	
No TFN Excess Contributions Tax		
Excess Contributions Tax		
Refund Excess Contributions		
Division 293 Tax		
Insurance Policy Premiums Paid		
Management Fees		
Member Expenses		
Benefits Paid/Transfers Out		
Superannuation Surcharge Tax		
Internal Transfer Out		
Closing balance at 30/06/2022	122,750.27	0.00

Minutes of a meeting of the Director(s)

held on 24 January 2023 at 1606/10 Fifth Avenue, Palm Beach, Queensland 4221

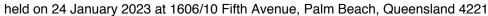


PRESENT: Andrew Douglas Mudge and Julie-Ann Marguerite Mudge **MINUTES:** The Chair reported that the minutes of the previous meeting had been signed as a true record. FINANCIAL STATEMENTS OF It was resolved that the financial statements would be prepared as special purpose financial statements as, in the opinion of the directors of the Trustee **SUPERANNUATION FUND:** Company, the Superannuation Fund is not a reporting entity and therefore is not required to comply with all Australian Accounting Standards. The Chair tabled the financial statements and notes to the financial statements of the Superannuation Fund in respect of the year ended 30 June 2022 and it was resolved that such statements be and are hereby adopted as tabled. TRUSTEE'S DECLARATION: It was resolved that the trustee's declaration of the Superannuation Fund be signed. **ANNUAL RETURN:** Being satisfied that the Fund had complied with the requirements of the Superannuation Industry (Supervision) Act 1993 (SISA) and Regulations during the year ended 30 June 2022, it was resolved that the annual return be approved, signed and lodged with the Australian Taxation Office. **INVESTMENT STRATEGY:** The allocation of the Fund's assets and the Fund's investment performance over the financial year were reviewed and found to be within the acceptable ranges outlined in the investment strategy. After considering the risk, rate of return, diversification and liquidity of the investments and the ability of the Fund to discharge its existing liabilities, it was resolved that the investment strategy continues to reflect the purposes and circumstances of the Fund and its members. Accordingly, no changes in the investment strategy were required. **INSURANCE COVER:** The trustee(s) reviewed the current life and total and permanent disability insurance coverage on offer to the members and resolved that the current insurance arrangements were appropriate for the Fund. **ALLOCATION OF INCOME:** It was resolved that the income of the Fund would be allocated to the members based on their average daily balance (an alternative allocation basis may be percentage of opening balance). It was resolved to ratify the investment acquisitions throughout the financial **INVESTMENT ACQUISITIONS:** year ended 30 June 2022. INVESTMENT DISPOSALS: It was resolved to ratify the investment disposals throughout the financial year ended 30 June 2022. **AUDITORS:** It was resolved that Super Audits Box 3376, RUNDLE MALL, South Australia 5000 act as auditors of the Fund for the next financial year. **TAX AGENTS:** It was resolved that Simmons Livingstone & Associates

TRUSTEE STATUS: Each of the trustee(s) confirmed that they are qualified to act as trustee(s) of the

act as tax agents of the Fund for the next financial year.

Minutes of a meeting of the Director(s)





Fund and that they are not disqualified persons as defined by s 120 of the SISA.

CONTRIBUTIONS RECEIVED:

It was resolved that the contributions during the year be allocated to members on the basis of the schedule provided by the principal Fund employer.

PAYMENT OF BENEFITS:

The trustee has ensured that any payment of benefits made from the Fund, meets the requirements of the Fund's deed and does not breach the superannuation laws in relation to:

- 1. making payments to members; and,
- 2. breaching the Fund or the member investment strategy.

The trustee has reviewed the payment of the benefit and received advice that the transfer is in accordance with the Deed and the superannuation laws. As such the trustee has resolved to allow the payment of the benefits on behalf of

the member.

CLOSURE:

All resolutions for this meeting were made in accordance with the SISA and

Regulations.

There being no further business the meeting then closed.

Signed as a true record -

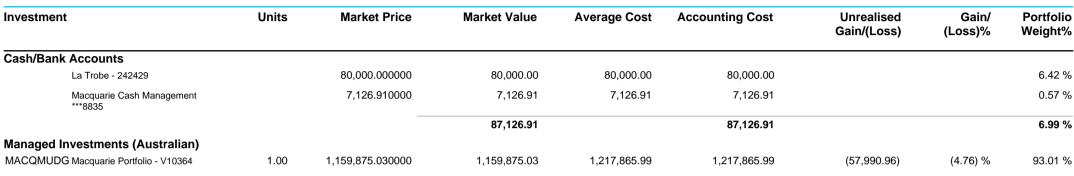
.....

Andrew Douglas Mudge

Chairperson

Investment Summary Report

As at 30 June 2022



1,217,865.99

1,304,992.90

(57,990.96)

(57,990.96)

1,159,875.03

1,247,001.94



(4.76) %

(4.44) %

93.01 %

100.00 %

Investment Movement Report





	Opening E	Balance	Additions		Disposals			(
	Units	Cost	Units	Cost	Units	Cost	Accounting Profit/(Loss)	Units	Cost	Market Value
Bank Accounts										
Macquarie Ca	ısh Managemer	t ***8835								
		18,358.99	59,13	6.07		(70,368.15)			7,126.91	7,126.91
		18,358.99	59,13	6.07		(70,368.15)			7,126.91	7,126.91
Term Deposits										
La Trobe - 242	2429									
		60,000.00	20,00	0.00					80,000.00	80,000.00
		60,000.00	20,00	0.00					80,000.00	80,000.00
Managed Investn	ments (Australi	an)								
MACQMUDG	- Macquarie Po	rtfolio - V10364								
	1.00	1,058,236.06	159,62	9.93				1.00	1,217,865.99	1,159,875.03
		1,058,236.06	159,62	9.93					1,217,865.99	1,159,875.03
		1,136,595.05	238,76	6 00		(70,368.15)			1,304,992.90	1,247,001.94

Investment Performance

As at 30 June 2022



Investment	Opening Value	Purchases / Additions	Sales / Reductions	Closing Value	Realised Market Gain	Unrealised Market Gain	Net Income	Income and Market Gain	Return %
Bank Accounts									
Macquarie Cash Management ***8835	18,358.99	0.00	0.00	7,126.91	0.00	0.00	7.69	7.69	0.04 %
	18,358.99	0.00	0.00	7,126.91	0.00	0.00	7.69	7.69	0.04 %
Term Deposits									
La Trobe - 242429	60,000.00	0.00	0.00	80,000.00	0.00	0.00	2,693.31	2,693.31	4.49 %
	60,000.00	0.00	0.00	80,000.00	0.00	0.00	2,693.31	2,693.31	4.49 %
Managed Investments (Australian)									
MACQMUD Macquarie Portfolio - V10364	1,528,414.04	159,629.93	0.00	1,159,875.03	0.00	(528,168.94)	117,294.65	(410,874.29)	(24.34) %
	1,528,414.04	159,629.93	0.00	1,159,875.03	0.00	(528,168.94)	117,294.65	(410,874.29)	(24.34) %
	1,606,773.03	159,629.93	0.00	1,247,001.94	0.00	(528,168.94)	119,995.65	(408,173.29)	(23.11) %