

Comments / Notes

Y/N

~

Y/N

N/A

Comments

SMSF FINANCIAL STATEMENTS & ITR REVIEW CHECKLIST

- Trial Balance (Referenced to WP's)
- Points of Review/Notes for Next Year (Manager Notes)
- Interview Notes / Query Sheets Tax Reconciliation Statement
- Journal Sheets
- Allocation of Tax & Earnings
- If tax payable has Payment Slip been attached
- Ensure SF register docs are scanned and return register Client Reports (MYOB etc.)
- Other...
- (All other work papers as per Class account codes)

BEFORE commencing the job have you considered the following?

- Has client checklist been prepared/reviewed is further info required?
- Have last years WPs, F/S and ITR been reviewed?

AFTER completing the job have you considered the following:

- Can you explain material variations in income/expenses/financial ratios to LY?
- Has WP been prepared for any unusual account balances? Member contributions identified?
- Deductibility considered?
- Confirmed all DRP's etc recorded?
- Movement of NMV recorded for all investments?
- Are accounting and audit fees reconciled?
- Have you checked client ICA/IT accounts and GIC on portal?
- Expenses paid by members recorded? Tax journals entered/allocated?

Balance Sheet

- Bank Reconciliations Completed?
- Has WP been prepared for ALL Balance Sheet account balances with activity?
- Holding statements sighted and correct for all investments?

- Tax Reconciliation Items Identified?
- Carried forward tax and capital losses applied? Have PAYG, Franking credits etc been claimed?
- Is the completed ITR free of errors?
- Have you completed the collation instructions?

Pre-Manager Review Check

- Are client query responses documented in WP's & Checklist updated for next year?
- 22 Have you documented points to be carried forward for next year?
- Have you prepared all notes, minutes, agreements, resolutions (if required)?
- Has Points of Review/Notes for Next Year been prepared (ref B)
- Has a cover letter and required minutes been prepared? Have all material findings been communicated in cover letter:
- 27 Any items that need to be addressed re current record keeping/bookkeeping?
- Have you contributed at least one Value Add idea?
- Have you updated all Dropbox file names to correct conventions for all clients?
- Have you updated the job description?

Additional SMSF Matters

- 32 Are benefits paid over the minimum amount requirements?
- Have all audit/compliance issues been addressed? Have all required annual minutes been prepared?
- Have additional minutes been prepared for all material/unusual events?
 Has Investment Strategy been prepared/updated/copy reprinted?
- 37 Are trustee details correct in F/S and ITR?
- Are Binding Death Nominations required (need updating every 3 years)
- 39 Have Trustee's minuted their consideration of taking out life insurance (2013 FY Onwards)
- Has Payment Slip been attached?
- Does the client have to pass the work test to contribute to super? 41
- Was the fund maintained solely for retirement or retirement related purposes? Did the Fund loan monies or give financial assistance to members or relatives?
- Did the Fund purchase asset from related parties?

 Has the appropriate reserving strategy documentation been prepared?
- Do you need to prepare a Request to Adjust Concessional Contributions form in Class?
- Did the Fund borrow monies during the year?
- Do you need to include a Title Search?
- If a member has a pension, and they or spouse had money in accumulation mode, do you need an actuarial certificate?
- Does the fund have any investments that need a 'Third party not related' minute?
- Do you have a rental statement or market value rent valuation if there is a rental? Has the superfund sold a property during the year? If Yes, has bare trust company been deregistered?
- 53 Have you checked the exceptions report?

- 53
- Is there a SIGNED engagement letter on file?

 Have you checked to ensure Financial Statements Audit Reports are correct?
- WPs to include 3rd party confirmations of insurance premium
- WPs to include copies of evidence of existence and valuation of all assets @ 30June 57
- WP's to include in Audit Pack full Hub 24 Annual Tax Statement and Cash account transactions Copy of original bank statements showing account owner in WPs to verify ownership by SF
- Evidence of 'Deduction for personal super contributions' approved ATO form
 Do we have a current ASIC statement for the Corporate trustee of the SMSF?

Y/N	N/A	Comments
~		
	~	
~		
~		
	~	
~		
	~	
~		

Prepared by:	MA	Initials:	Date:	19/10/2022
Reviewed by:		Initials:	Date:	

Value Add Ideas:

- Taxation planning
- Benchmarking
- Salary sacrificing nment Grants/Rehates
- Cash Flow/Budget preparation
- Management Assistance/reviews Asset Protection

- Improved bookkeeping/tax compliance
- Automation of account procedures Risk & general Insurance needs
- Superannuation/retirement issues
 Investment planning/review
- Indirect taxes (eg. FBT, Payroll Tax, GST)
- Business Succession issues

Detailed Trial Balance as at 30 June 2022

Prior Year			Current Year	
Debits	Credits	Description	Debits	Credits
		INCOME		
		Contributions - Employer		
-	12,532.22	Mr Terrence Demnar	-	20,168.78
-	734.90	Mrs Nicole Demnar	-	796.26
		Contributions - Member - Personal		
		Non-Concessional Mrs Nicole Demnar		075.00
-	-	- Mile Miles Berning	-	275.00
		Realised Capital Gains - Shares in Unlisted Companies		
10,000.00	_	Sterling First (AUST) Limited	_	_
20,000.00	-	Sterling Income Trust	-	_
<u> </u>		Increase in Market Value - Direct Property		
-	446.99	44/10 Crayfish Street, Mountain Creek	-	90,279.36
		Interest - Cash At Bank		,
_	8.18	Macquarie Cash Management a/c	_	5.29
		962993226		
		Interest - Units In Unlisted Unit Trusts		
-	9,911.22	l6 Macrolend	-	15,165.78
		Rent - Direct Property		
-	15,789.87	44/10 Crayfish Street, Mountain Creek	-	17,199.44
-	4.11	ATO Interest Payments	-	_
-	2,812.02	Non-Taxable Income	-	2,817.65
12,543.75	-	Insurance Premiums - Mr Terrence Demnar E1 Accumulation	13,607.45 🗸	
3,971.73	_	Insurance Premiums - Mrs Nicole Demnar E2 Accumulation	3,584.41	_
6,194.11		E3Accountancy Fee	555.50 🗸	
0,134.11	_	Bank Fees - Cash At Bank	333.30	_
2.50	-	Macquarie Cash Management a/c 962993226	-	-
		Bank Fees - Other Loans	,	
120.00	-	└ 4 AMP Loan a/c 398252346	120.00	-
120.00	-	E5 AMP Loan a/c 832252340	120.00 🗸	-
		Depreciation - Capital Allowances - Direct		
446.99		Property 6 44/10 Crayfish Street, Mountain Creek	279.36 🗸	
322.00	-	E7Filing Fees Property Expenses - Administration Expense -	329.00 🗸	-
		Direct Property		
890.04	-	E8 44/10 Crayfish Street, Mountain Creek	890.04 🗸	-
		Property Expenses - Agents Management		
		Fee - Direct Property		
2,500.25	-	E9 44/10 Crayfish Street, Mountain Creek	2,487.79 🗸	-
		Property Expenses - Body Corporate - Direct		
2,655.50	_	Property E 10 44/10 Crayfish Street, Mountain Creek	3,207.47 🗸	_
2,000.00			0,201.71	
		Property Expenses - Council Rates - Direct Property		
2,215.90	-	E11 44/10 Crayfish Street, Mountain Creek	2,343.14 🗸	-
		Property Expenses - Insurance Premium -		
		Direct Property		
327.09	-	E12 44/10 Crayfish Street, Mountain Creek	327.09 🗸	
		Property Expenses - Interest Paid - Direct		
45.055.40		Property F13 44/40 Crayfish Street Mountain Crack	45 704 04	
15,955.46	-	E13 44/10 Crayfish Street, Mountain Creek	15,724.64	-

Detailed Trial Balance as at 30 June 2022

Prior Year		Current Year	
Debits Credits		Debits	Credits
	Property Expenses - Repairs Maintenance -		
	Direct Property	/	
178.00 -	E14 44/10 Crayfish Street, Mountain Creek	1,639.00 🗸	-
	Property Expenses - Sundry Expenses -		
22.00	Direct Property		
33.00 -	44/10 Crayfish Street, Mountain Creek	-	
	Property Expenses - Water Rates - Direct		
1,175.70 -	Property E15 44/10 Crayfish Street, Mountain Creek	1,083.96 🗸	_
518.00 -	SMSF Supervisory Levy	-	-
	INCOME TAX		
	PROFIT & LOSS CLEARING ACCOUNT		
- 37,930.51	Profit & Loss Clearing Account	100,408.71	_
37,330.31	Tront & 2000 Oleaning Account	100,400.71	
	ASSETS		
	Direct Property		
425,000.00 -	A1 44/10 Crayfish Street, Mountain Creek	515,000.00	-
	Units In Unlisted Unit Trusts		
70,000.00 -	A2 Macrolend	77,999.69 🗸	-
	Çaşh At Bank		
58,502.40 -	A3 Macquarie Cash Management a/c	54,879.70 🗸	-
200,000.00 -	962993226 A4 River East Financial a/c #304-406 ERP	200,000.00 🏑	
200,000.00	Account AUD	200,000.00 🏑	-
	DRP Residual		
18.93 -	A5 Australia And New Zealand Banking	18.93 🗸	-
25.65 -	A6 Group Limited National Australia Bank Limited	25.65 ✓	
25.05 -	National Australia Bank Limited	25.05 🗸	
	LIABILITIES		
	Other Loans		
- 219,261.79	L1 AMP Loan a/c 398252346	-	214,426.56
- 47,039.84	L2 AMP Loan a/c 832252340	-	45,843.35
	MEMBER ENTITLEMENTS		
	Mr Terrence Demnar		
- 308,647.06	Accumulation	-	375,681.29
	Mrs Nicole Demnar		
			211 072 77
- 178,598.29	Accumulation	-	211,972.77

Statement of Taxable Income For the Period from 1 July 2021 to 30 June 2022

Description		Тах
Section B		
B	Description	Ref. Amount
Column C	Income	Section B
	Total Gross Rent and Other Leasing & Hiring Income	В 17,199.00
Detail Assessable Contributions R 20,965.00	Total Gross Interest	C 15,171.00
Total Assessable Income Section C otal Interest Expenses within Australia otal Capital Works Deductions otal Deduction for Decline in Value of Depreciating Assets otal Investment Expenses otal Investment Expenses otal Investment Expenses otal Investment Expenses otal Management and Administration Expenses otal Tax Losses Deducted M. 3,049.00 otal Deductions caxable Income or Loss (V-N) O 0.00 ncome Tax Calculation Statement sicess Tax otal Gross Tax otal Gross Tax otal Gross Tax otal Eligible Credits otal Eligible Credits otal Supervisory Levy otal Supervisory Levy L. 259.00	Total Assessable Employer Contributions	R1 20,965.00
total Interest Expenses within Australia otal Capital Works Deductions otal Deduction for Decline in Value of Depreciating Assets otal Investment Expenses otal Death or Disability Premiums otal Investment Expenses otal Management and Administration Expenses otal Management and Administration Expenses otal Tax Losses Deducted otal Tax Losses Deducted otal Deductions caxable Income or Loss (V - N)	Total Assessable Contributions	R 20,965.00
total Interest Expenses within Australia otal Capital Works Deductions otal Deduction for Decline in Value of Depreciating Assets otal Death or Disability Premiums otal Investment Expenses otal Management and Administration Expenses otal Management and Administration Expenses otal Tax Losses Deducted otal Tax Losses Deducted otal Todal Deductions otal Deductions otal Tax Calculation Statement section D otal Gross Tax otal Eligible Credits otal Supervisory Levy otal Supervisory Levy otal Supervisory Levy	Total Assessable Income	53,335.00
total Capital Works Deductions otal Deduction for Decline in Value of Depreciating Assets otal Death or Disability Premiums otal Investment Expenses otal Management and Administration Expenses otal Tax Losses Deducted otal Deductions caxable Income or Loss (V-N) O 0.00 ncome Tax Calculation Statement section D soss Tax otal Gross Tax otal Gross Tax otal Eligible Credits otal Supervisory Levy otal Supervisory Levy D 3,990.00 3,900.00 3,900.00	<u>Deductions</u>	Section C
total Deduction for Decline in Value of Depreciating Assets total Death or Disability Premiums total Investment Expenses total Investment Expenses total Management and Administration Expenses total Tax Losses Deducted total Deductions total Deductions taxable Income or Loss total Order Tax Calculation Statement total Gross Tax total Gross Tax total Gross Tax total Eligible Credits total Eligible Credits total Supervisory Levy total Supervisory Levy total Supervisory Levy total Supervisory Levy total Deduction for Decline in Value of Depreciating Assets E 279.00 17,191.00 18,271.00 19,271.00 10,271.00 10,271.00 10,271.00 10,271.00 10,271.00 11,71.91.00 11,7	Total Interest Expenses within Australia	A 15,724.00
total Death or Disability Premiums otal Investment Expenses otal Management and Administration Expenses otal Tax Losses Deducted otal Tax Losses Deducted otal Deductions otal Deductions otal Deductions otal Come Tax Calculation Statement otal Gross Tax otal Supervisory Levy otal Supervisory Levy otal Supervisory Levy otal Supervisory Levy	Total Capital Works Deductions	D 3,990.00
total Investment Expenses otal Management and Administration Expenses otal Tax Losses Deducted M 3,049.00 otal Deductions caxable Income or Loss (V - N) 0 0.00 ncome Tax Calculation Statement Section D cross Tax otal Gross Tax otal Supervisory Levy otal Supervisory Levy otal Supervisory Levy	Total Deduction for Decline in Value of Depreciating Assets	E 279.00
total Management and Administration Expenses otal Tax Losses Deducted otal Deductions otal Deductions otal Deductions otal Deductions otal Comment of Loss otal Comment of Loss otal Comment of Loss otal Comment of Loss otal Gross Tax otal Gross	Total Death or Disability Premiums	F 17,191.00
total Tax Losses Deducted M 3,049.00 Total Deductions Taxable Income or Loss (V-N) 0 0.00 Income Tax Calculation Statement Section D Total Gross Tax Total Gross Tax Total Gross Tax Total Eligible Credits Total Eligible Credits Total Supervisory Levy L 259.00	Total Investment Expenses	12,218.00
Total Deductions Taxable Income or Loss Taxable Income or Loss Tax Calculation Statement Total Gross Tax Total Gross Tax Total Gross Tax Total Eligible Credits Total Eligible Credits Total Supervisory Levy Total Supervisory Levy Total Supervisory Levy Taxable Income or Loss Total Company Supervisory Levy Taxable Income or Loss Total Eligible Credits Taxable Income or Loss Total Company Supervisory Levy Taxable Income or Loss Taxable Income	Total Management and Administration Expenses	J 884.00
raxable Income or Loss (V-N) Section D Gross Tax Total Gross Tax Cotal Gross Tax Cotal Gross Tax Cotal Eligible Credits Cotal Eligible Credits Cotal Supervisory Levy Cotal Supervisory Levy Cotal Supervisory Levy Cotal Eligible Credits Cotal Supervisory Levy Cotal Eligible Credits Cotal Supervisory Levy	Total Tax Losses Deducted	M 3,049.00
Income Tax Calculation Statement Section D Seross Tax Total Gross Tax Rebates and Offsets C	Total Deductions	53,335.00
Total Gross Tax Total Gross Tax Rebates and Offsets GUBTOTAL Total Eligible Credits Let Tax Payable Total Supervisory Levy Let 259.00	Taxable Income or Loss	(V - N) O 0.00
Total Gross Tax Rebates and Offsets GUBTOTAL Total Eligible Credits Retar Payable Total Supervisory Levy L 259.00	Income Tax Calculation Statement	Section D
Rebates and Offsets C	Gross Tax	
SUBTOTAL Total Eligible Credits Let Tax Payable Total Supervisory Levy Let 259.00	Total Gross Tax	0.00
Total Eligible Credits Let Tax Payable Total Supervisory Levy Let 259.00	Rebates and Offsets	C 0.00
let Tax Payable 0.00 otal Supervisory Levy 259.00	SUBTOTAL	0.00
otal Supervisory Levy 259.00	Total Eligible Credits	0.00
200.00	Net Tax Payable	0.00
otal Amount Due / (Refundable)	Total Supervisory Levy	L 259.00
VIGITALISMIN PROTEININGENIO	Total Amount Due / (Refundable)	259.00

less refundable tax offset

-\$8,343.05

=\$8,084.05

31 May 2022



TNAH Custodian Pty Ltd A.C.N. 163 889 334 ATF TNAH Custodian Trust Po Box 94 North Maitland NSW 2320

Dear NRAS Investor.

NATIONAL RENTAL AFFORDABILITY SCHEME (NRAS) REFUNDABLETAX OFFSET CERTIFICATE

(Part of DSS / ATO issued Certificate ID: 4-H4QG6YH Version: 1)

RETAIN WITH YOUR INCOMETAX RECORDS FOR THE 2021-2022 FINANCIAL YEAR

The Australian Government has now issued a group Refundable Tax Offset Certificate (RTOC) to the National Affordable Housing Consortium for the 2021-2022 NRAS year. This RTO Certificate relates to NRAS properties for which NAHC is the Approved Participant.

Pursuant to the *National Rental Affordability Scheme Act 2008 (Cth)* and the *Income Tax Assessment Act 1997 (Cth)*, the incentive amount you are eligible for has been calculated and is provided in the table below. The incentive amount is based on both the amount of time during the NRAS year that you owned the NRAS property and the amount of time that the property was compliant with NRAS Regulations.

Please provide this document to your tax agent for the preparation of your 2021-2022 tax return.

Property Details

NRAS Dwelling ID	1-KID-135
NRAS Dwelling Address	44/10 Crayfish Street, MOUNTAIN CREEK, QLD 4557
Your Commonwealth Government Incentive	\$ 8343.05

It is important to note that the above amount only relates only to the Australian Government's component of the National Rental Affordability Scheme incentive. The State Government will finalise its compliance activities for the 2021-2022 NRAS year in due course. A separate payment and remittance advice will be provided to you after NAHC receives verification from the State.

If you require further advice in relation to this matter, please contact Peter Winsor via email at pdm@nahc.org.au or phone on 07 3169 2500.

Yours faithfully

Mike Myers

Managing Director

Transactions: Mr Terrence Demnar - T & N Growth Fund

Date Range: 01/07/2021 to 30/06/2022

Mr Terrence Demnar

Martericac Deminst Section Sec		Date	Narrative	Debit	Credit		Balance		Quantity
18/07/2021 quicksuper \$ 20.9.9 \$ 230.9 \$	Mr Terrence Demnar	Date	Namative	Debit	Ciedit		Dalatice	•	Quantity
12/07/2021 quicksuper \$ 259.18 \$ 480.57 Cr 12/07/2021 quicksuper \$ 269.21 \$ 1,215.30 Cr 25/07/2021 quicksuper \$ 269.21 \$ 1,215.30 Cr 09/08/2021 quicksuper \$ 269.21 \$ 1,215.30 Cr 09/08/2021 quicksuper \$ 269.21 \$ 1,319.95 Cr 12/08/2021 quicksuper \$ 269.01 \$ 2,388.16 Cr 06/09/2021 quicksuper \$ 269.01 \$ 2,238.16 Cr 06/09/2021 quicksuper \$ 269.21 \$ 2,238.16 Cr 06/09/2021 quicksuper \$ 269.21 \$ 2,288.16 Cr 06/09/2021 quicksuper \$ 269.21 \$ 2,285.16 Cr 06/09/2021 quicksuper \$ 269.21 \$ 3,455.00 Cr 06/09/2021 quicksuper \$ 269.21 \$ 3,455.00 Cr 04/10/2021 quicksuper \$ 269.21 \$ 3,704.21 Cr 04/10/2021 quicksuper \$ 269.21 \$ 3,704.21 Cr 13/10/2021 quicksuper \$ 269.21 \$ 3,704.21 Cr 13/10/2021 quicksuper \$ 269.21 \$ 4,550.07 Cr 01/11/2021 quicksuper \$ 269.21 \$ 4,550.07 Cr 01/11/2021 quicksuper \$ 269.21 \$ 5,308.40 Cr 06/11/2021 quicksuper \$ 269.21 \$ 5,308.40 Cr 06/11/2022 quicksuper \$ 269.21 \$ 5,309.77 Cr 06/11/2022 quicksuper \$ 269.21 \$ 5,309.77 Cr 06/11/	01/07/2021	Opening Balance			\$ 0.00	\$	0.00	Cr	
19/07/2021 quickstuper \$ 269.21 \$ 1,311.22 Cr	05/07/2021	quicksuper			\$ 230.39	\$	230.39	Cr	
26/07/2021 quicksuper \$ 299.21 \$ 1,012.32 Cr	12/07/2021	quicksuper			\$ 250.18	\$	480.57	Cr	
O-2008/2021 quicksuper \$ 269.21 \$ 1.281.55 Cr	19/07/2021	quicksuper			262.54	\$	743.11	Cr	
16/08/2021 quicksuper \$ 269.21 \$ 1.550.74 Cr	26/07/2021	quicksuper			269.21	\$	1,012.32	Cr	
16/08/2021 quicksuper \$ 269.21 \$ 2,358.16 Cr	02/08/2021	quicksuper			269.21	\$	1,281.53	Cr	
23/08/2021 quicksuper \$ 269.21 \$ 2.283.16 Cr	09/08/2021	quicksuper					1,550.74	Cr	
30/08/2021 quicksuper \$ 269.21 \$ 2.585.16 Cr		quicksuper				-	1,819.95	Cr	
06/09/2021 uuleksuper \$ 269.21 \$ 2,267.27 Cr		•							
13/09/2012 quicksuper \$ 269.21 \$ 2,896.58 Cr							•		
2009/2021 quicksuper \$ 269.21 \$ 3,165.79 Cr									
27/09/2021 quicksuper \$ 269.21 \$ 3,435.00 Cr									
04/10/2021 quicksuper \$ 269/21 \$ 3,794.21 Cr 11/10/2021 quicksuper \$ 258.14 \$ 4,231.56 Cr 25/10/2021 quicksuper \$ 268.21 \$ 4,769.96 Cr 08/11/2021 quicksuper \$ 269.21 \$ 5,309.19 Cr 08/11/2021 quicksuper \$ 269.21 \$ 5,309.19 Cr 08/11/2021 quicksuper \$ 269.21 \$ 5,309.19 Cr 15/11/2021 quicksuper \$ 269.21 \$ 5,309.19 Cr 22/11/2021 quicksuper \$ 269.21 \$ 5,308.40 Cr 22/11/2021 quicksuper \$ 269.21 \$ 5,346.82 Cr 08/12/2021 quicksuper \$ 269.21 \$ 5,346.82 Cr 08/12/2021 quicksuper \$ 269.21 \$ 6,385.24 Cr 20/12/2021 quicksuper \$ 269.21 \$ 6,385.24 Cr 21/12/2021 quicksuper \$ 269.21 \$ 6,410.00 Cr 21/12/2021 quicksuper \$ 269.21 \$ 8,141.00 Cr 21/12/2021 quicksuper \$ 269.21 \$ 8,141.00 Cr 21/12/2022 quicksuper \$ 269.21 \$ 8,141.00 Cr 21/10/2022 quicksuper \$ 269.21 \$ 9,797.13 Cr 24/10/2022 quicksuper \$ 269.21 \$ 9,797.13 Cr 24/10/2022 quicksuper \$ 269.21 \$ 9,797.13 Cr 24/10/2022 quicksuper \$ 269.21 \$ 9,797.13 Cr 21/10/2022 quicksuper \$ 269.21 \$ 9,797.13 Cr 21/10/2022 quicksuper \$ 269.21 \$ 1,743.60 Cr 21/10/2022 quicksuper \$ 269.21 \$ 1,743.75 Cr 21/10/2022 quicksuper \$ 269.21 \$ 1,743.75 Cr 21/10/2022 quicksuper \$ 269.21 \$ 1,743.00 Cr 21/10/2022 quicksuper \$ 269.21 \$ 1,743.00 Cr 21/10/2022 quicksuper \$ 2									
11/10/2021 quicksuper \$ 269.21 \$ 3.973.42 Cr 18/10/2021 quicksuper \$ 258.14 \$ 4.231.56 Cr 25/10/2021 quicksuper \$ 269.21 \$ 4.769.98 Cr 08/11/2021 quicksuper \$ 269.21 \$ 5.709.91 Cr 15/11/2021 quicksuper \$ 269.21 \$ 5.309.40 Cr 15/11/2021 quicksuper \$ 269.21 \$ 5.309.40 Cr 22/11/2021 quicksuper \$ 269.21 \$ 5.577.61 Cr 29/11/2021 quicksuper \$ 269.21 \$ 5.577.61 Cr 29/11/2021 quicksuper \$ 269.21 \$ 5.816.82 Cr 13/12/2021 quicksuper \$ 269.21 \$ 6.316.03 Cr 21/12/2021 quicksuper \$ 269.21 \$ 6.385.24 Cr 21/12/2021 quicksuper \$ 269.21 \$ 6.385.24 Cr 21/12/2021 quicksuper \$ 3.98.63 \$ 7.799.08 Cr 22/12/2021 quicksuper \$ 3.98.63 \$ 7.799.08 Cr 22/12/2021 quicksuper \$ 779.71 \$ 7.797.79 Cr 29/12/2021 quicksuper \$ 269.21 \$ 8,141.00 Cr 04/01/2022 quicksuper \$ 269.21 \$ 8,410.21 Cr 05/01/2022 quicksuper \$ 269.21 \$ 8,410.21 Cr 05/01/2022 quicksuper \$ 269.21 \$ 9,707.13 Cr 17/01/2022 quicksuper \$ 269.21 \$ 1,102.57 Cr 17/01/2022 quicksuper \$ 269.21 \$ 1,102.57 Cr 28/02/2022 quicksuper \$ 269.21 \$ 1,102.57 Cr 28/02/2022 quicksuper \$ 269.21 \$ 1,102.57 Cr 28/03/2022 quicksuper \$ 269.21 \$ 1,102.57 Cr 28/03/2022 quicksuper \$ 269.21 \$ 1,102.57 Cr 11/04/2022 quicksuper \$ 269.21 \$ 1,102.57 Cr 11/04/2022 quicksuper \$ 269.21 \$ 1,237.36 Cr 11/04/2022 quicksuper \$ 269.21 \$ 1,237.30 Cr 11/04/2022 quicksuper \$									
18/10/2021 quicksuper \$ 258.14 \$ 4,231.56 Cr									
25/10/2021 quicksuper \$ 269.21 \$ 4,769 8 Cr									
O1/11/2021 quicksuper \$ 269.21 \$ 5,0308.40 Cr									
08/11/2021 quicksuper \$ 269.21 \$ 5.039.19 Cr									
15/11/2021 quicksuper \$ 269.21 \$ 5.308.40 Cr									
22/11/2021 quicksuper \$ 269.21 \$ 5,877.61 Cr 29/11/2021 quicksuper \$ 269.21 \$ 5,846.82 Cr 29/11/20221 quicksuper \$ 269.21 \$ 6,385.24 Cr 29/11/20221 quicksuper \$ 269.21 \$ 6,385.24 Cr 21/12/2021 quicksuper \$ 269.21 \$ 6,385.24 Cr 21/12/2021 quicksuper \$ 269.21 \$ 6,385.24 Cr 21/12/2021 quicksuper \$ 269.21 \$ 8,141.00 Cr 29/12/2021 quicksuper \$ 269.21 \$ 8,141.00 Cr 29/12/2021 quicksuper \$ 269.21 \$ 8,410.21 Cr 29/12/2021 quicksuper \$ 269.21 \$ 8,410.21 Cr 29/10/10/2022 quicksuper \$ 269.21 \$ 8,410.21 Cr 29/10/10/2022 quicksuper \$ 247.07 \$ 9,179.76 Cr 29/10/10/2022 quicksuper \$ 269.21 \$ 9,707.13 Cr 31/01/2022 quicksuper \$ 269.21 \$ 1,509.61 Cr 29/02/2022 quicksuper \$ 269.22 \$ 11,012.57 Cr 29/02/2022 quicksuper \$ 269.21 \$ 11,505.90 Cr 29/03/2022 quicksuper \$ 269.21 \$ 11,505.90 Cr 31/03/2022 quicksuper \$ 269.21 \$ 11,505.90 Cr 31/04/2022 quicksuper \$ 269.21 \$ 11,505.90 Cr 31/04/2022 quicksuper \$ 269.21 \$ 11,505.90 Cr 31/04/2022 quicksuper \$ 269.21 \$ 13,737.59 Cr 31/04/2022 quicksuper \$ 269.21 \$ 13,737.50 Cr 31/0									
29/11/2021 quicksuper \$ 269.21 \$ 5,846.82 Cr									
08/12/2021 quicksuper \$ 269.21 \$ 6,385.24 Cr									
13/12/2021 quicksuper \$ 269.21 \$ 6,554.45 Cr									
20/12/2021 quicksuper \$ 269.21 \$ 6.654.45 Cr	13/12/2021								
21/12/2021 quicksuper \$ 438.63 \$ 7,093.08 Cr	20/12/2021	quicksuper			269.21	\$	6,654.45	Cr	
22/12/2021 quicksuper \$ 778.71 \$ 7,871.79 Cr	21/12/2021	quicksuper			438.63	\$	7,093.08	Cr	
04/01/2022	22/12/2021	quicksuper			778.71	\$	7,871.79	Cr	
Symptopsis	29/12/2021	quicksuper			\$ 269.21	\$	8,141.00	Cr	
10/01/2022 quicksuper \$ 247.07 \$ 9,179.78 Cr 17/10/12022 quicksuper \$ 258.14 \$ 9,437.92 Cr 24/01/2022 quicksuper \$ 269.21 \$ 9,707.13 Cr 31/01/2022 quicksuper \$ 269.21 \$ 9,707.13 Cr 31/01/2022 quicksuper \$ 269.21 \$ 9,707.13 Cr 31/01/2022 quicksuper \$ 269.21 \$ 10,509.61 Cr 14/02/2022 quicksuper \$ 233.75 \$ 10,743.36 Cr 21/02/2022 quicksuper \$ 233.75 \$ 10,743.36 Cr 21/02/2022 quicksuper \$ 269.21 \$ 11,012.57 Cr 28/02/2022 quicksuper \$ 269.21 \$ 11,012.57 Cr 31/03/2022 quicksuper \$ 269.21 \$ 11,281.78 Cr 31/03/2022 quicksuper \$ 269.21 \$ 11,820.20 Cr 31/03/2022 quicksuper \$ 269.21 \$ 11,820.20 Cr 31/03/2022 quicksuper \$ 269.21 \$ 11,820.20 Cr 32/03/2022 quicksuper \$ 269.21 \$ 12,737.59 Cr 32/03/2022 quicksuper \$ 269.21 \$ 13,006.80 Cr 32/03/2022 quicksuper \$ 269.21 \$ 13,006.80 Cr 32/03/2022 quicksuper \$ 269.21 \$ 13,076.01 Cr 32/03/2022 quicksuper \$ 269.21 \$ 14,045.22 Cr 32/03/2022 quicksuper \$ 269.21 \$ 16,506.94 Cr 32/03/2022 quicksuper \$ 269.21 \$ 16,506.94 Cr 32/03/2022 quicksuper \$ 269.21 \$ 16,506.94 Cr 32/05/2022 quicksuper \$ 269.21 \$ 17,768.90 Cr 32/05/2022 quicksuper \$ 269.21 \$ 19,930.22 Cr 32/05/2022 quicksuper \$ 269.21 \$ 17,768.90 Cr 32/05/2022 quicksuper \$ 269.21 \$ 19,930.22 Cr 32/05/2022 quicksuper \$ 269.21 \$ 19,930.22 Cr 32/05/2022 quicksuper \$ 269.21 \$ 19,930.23 Cr 32/05/2022 quicksuper \$ 269.21 \$ 19,930.23 Cr 32/06/2022 quick	04/01/2022	quicksuper			\$ 269.21	\$	8,410.21	Cr	
17/01/2022 quicksuper \$ 258.14 \$ 9,437.92 Cr 24/01/2022 quicksuper \$ 269.21 \$ 9,707.13 Cr 31/01/2022 quicksuper \$ 269.21 \$ 9,976.34 Cr 07/02/2022 quicksuper \$ 269.22 \$ 10,509.61 Cr 21/02/2022 quicksuper \$ 269.22 \$ 10,509.61 Cr 21/02/2022 quicksuper \$ 269.21 \$ 11,215.76 Cr 21/02/2022 quicksuper \$ 269.21 \$ 11,215.76 Cr 28/02/2022 quicksuper \$ 269.21 \$ 11,215.76 Cr 28/02/2022 quicksuper \$ 269.21 \$ 11,281.78 Cr 07/03/2022 quicksuper \$ 269.21 \$ 11,550.99 Cr 14/03/2022 quicksuper \$ 269.21 \$ 11,250.00 Cr 24/03/2022 quicksuper \$ 269.21 \$ 11,273.75 Or 28/03/2022 quicksuper \$ 269.21 \$ 13,006.80 Cr 28/03/2022 quicksuper \$ 269.21 \$ 13,076.61 Cr 28/03/2022 quicksuper \$ 269.21 \$ 14,314.43 Cr 28/03/2022 quicksuper \$ 269.21 \$ 16,506.94 Cr 28/05/2022 quicksuper \$ 269.21 \$ 16,506.94 Cr 28/05/2022 quicksuper \$ 269.21 \$ 16,506.94 Cr 28/05/2022 quicksuper \$ 269.21 \$ 17,769.90 Cr 28/05/2022 quicksuper \$ 269.21 \$ 17,769.90 Cr 28/05/2022 quicksuper \$ 269.21 \$ 17,769.90 Cr 28/05/2022 quicksuper \$ 269.21 \$ 19,931.44 Cr 28/05/2	05/01/2022	quicksuper			522.50	\$	8,932.71	Cr	
24/01/2022 quicksuper \$ 269.21 \$ 9,707.13 cr 31/01/2022 quicksuper \$ 269.21 \$ 9,767.34 cr 07/02/2022 quicksuper \$ 269.22 \$ 10,509.61 Cr 14/02/2022 quicksuper \$ 269.22 \$ 10,509.61 Cr 21/02/2022 quicksuper \$ 233.75 \$ 10,743.36 cr 21/02/2022 quicksuper \$ 269.21 \$ 11,012.57 cr 28/02/2022 quicksuper \$ 269.21 \$ 11,012.57 cr 28/02/2022 quicksuper \$ 269.21 \$ 11,550.99 cr 07/03/2022 quicksuper \$ 269.21 \$ 11,550.99 cr 14/03/2022 quicksuper \$ 569.21 \$ 11,550.99 cr 14/03/2022 quicksuper \$ 269.21 \$ 11,550.90 cr 15/03/2022 quicksuper \$ 269.21 \$ 11,281.78 cr 07/03/2022 quicksuper \$ 269.21 \$ 11,550.99 cr 14/03/2022 quicksuper \$ 269.21 \$ 11,550.90 cr 28/03/2022 quicksuper \$ 269.21 \$ 11,2737.59 cr 28/03/2022 quicksuper \$ 269.21 \$ 13,276.01 cr 11/04/2022 quicksuper \$ 269.21 \$ 14,344.32 cr 21/04/2022 quicksuper \$ 269.21 \$ 14,344.32 cr 22/04/2022 quicksuper \$ 269.21 \$ 14,343.00 cr 11/04/2022 quicksuper \$ 269.21 \$ 14,344.30 cr 21/04/2022 quicksuper \$ 269.21 \$ 14,344.30 cr 21/04/2022 quicksuper \$ 269.21 \$ 14,344.30 cr 21/04/2022 quicksuper \$ 269.21 \$ 11,5599.59 cr 09/05/2022 quicksuper \$ 269.21 \$ 11,50,99.59 cr 09/05/2022 quicksuper \$ 269.21 \$ 16,506.94 cr 18/05/2022 quicksuper \$ 269.21 \$ 16,506.94 cr 18/05/2022 quicksuper \$ 269.21 \$ 17,280.48 cr 23/05/2022 quicksuper \$ 269.21 \$ 17,280.90 cr 10/06/2022 quicksuper \$ 269.21 \$ 17,280.90 cr 10/06/2022 quicksuper \$ 269.21 \$ 17,280.90 cr 10/06/2022 quicksuper \$ 269.21 \$ 17,769.90 cr 10/06/2022 quicksuper \$ 269.21 \$ 19,930.20 cr 20/06/2022 quicksuper \$ 269.21 \$ 19,980.20 cr 20/06/2022 quicksuper \$ 269.21 \$ 19,980.20 cr 20/06/2022 quicksuper \$ 269.21 \$ 19,800.20 cr 20/06/2022 quicksuper \$ 269.21 \$ 19,800.20 cr 20/06/2022 quicksuper \$ 269.21 \$ 19,800.20 cr 20/06/2022 quicksuper \$	10/01/2022	quicksuper			247.07	\$	9,179.78	Cr	
31/01/2022 quicksuper \$ 269.21 \$ 9,976.34 Cr 07/02/2022 quicksuper \$ 269.25 \$ 10,240.39 Cr 14/02/2022 quicksuper \$ 269.21 \$ 10,743.36 Cr 21/02/2022 quicksuper \$ 233.75 \$ 10,743.36 Cr 21/02/2022 quicksuper \$ 269.21 \$ 11,012.57 Cr 28/02/2022 quicksuper \$ 269.21 \$ 11,281.78 Cr 07/03/2022 quicksuper \$ 269.21 \$ 11,850.99 Cr 14/03/2022 quicksuper \$ 269.21 \$ 11,850.99 Cr 14/03/2022 quicksuper \$ 269.21 \$ 11,850.99 Cr 15/03/2022 quicksuper \$ 690.23 \$ 12,510.43 Cr 24/03/2022 quicksuper \$ 227.16 \$ 12,737.59 Cr 28/03/2022 quicksuper \$ 269.21 \$ 13,006.80 Cr 28/03/2022 quicksuper \$ 269.21 \$ 13,006.80 Cr 11/04/2022 quicksuper \$ 269.21 \$ 13,006.80 Cr 11/04/2022 quicksuper \$ 269.21 \$ 13,076.01 Cr 11/04/2022 quicksuper \$ 269.21 \$ 14,045.22 Cr 19/04/2022 quicksuper \$ 269.21 \$ 14,045.22 Cr 21/04/2022 quicksuper \$ 269.21 \$ 14,314.43 Cr 21/04/2022 quicksuper \$ 269.21 \$ 14,314.43 Cr 21/04/2022 quicksuper \$ 269.21 \$ 15,432.32 Cr 26/04/2022 quicksuper \$ 258.14 \$ 15,432.32 Cr 26/04/2022 quicksuper \$ 258.14 \$ 15,690.46 Cr 26/05/2022 quicksuper \$ 269.21 \$ 17,499.69 Cr 18/05/2022 quicksuper \$ 269.21 \$ 17,200.48 Cr 23/05/2022 quicksuper \$ 269.21 \$ 17,290.48 Cr 23/05/2022 quicksuper \$ 269.21 \$ 17,499.69 Cr 16/06/2022 quicksuper \$ 269.21 \$ 19,631.44 Cr 27/06/2022 quicksuper \$ 269.21 \$ 19,631.44 Cr 27/06/2022 quicksuper \$ 269.21 \$ 19,631.44 Cr 27/06/2022 quicksuper \$ 269.21 \$ 19,631.44 Cr	17/01/2022	quicksuper					9,437.92	Cr	
07/02/2022 quicksuper \$ 264.05 \$ 10,240.39 Cr 14/02/2022 quicksuper \$ 269.22 \$ 10,509.61 Cr 21/02/2022 quicksuper \$ 233.75 \$ 10,743.36 Cr 21/02/2022 quicksuper \$ 269.21 \$ 11,012.57 Cr 28/02/2022 quicksuper \$ 269.21 \$ 11,281.78 Cr 07/03/2022 quicksuper \$ 269.21 \$ 11,550.99 Cr 14/03/2022 quicksuper \$ 690.23 \$ 11,280.20 Cr 15/03/2022 quicksuper \$ 690.23 \$ 12,737.59 Cr 28/03/2022 quicksuper \$ 269.21 \$ 13,006.80 Cr 15/03/2022 quicksuper \$ 269.21 \$ 13,006.80 Cr 24/03/2022 quicksuper \$ 269.21 \$ 13,006.80 Cr 24/03/2022 quicksuper \$ 269.21 \$ 13,006.80 Cr 11/04/2022 quicksuper \$ 269.21 \$ 13,076.01 Cr 11/04/2022 quicksuper \$ 269.21 \$ 14,045.22 Cr 11/04/2022 quicksuper \$ 269.21 \$ 14,045.22 Cr 11/04/2022 quicksuper \$ 269.21 \$ 14,314.43 Cr 21/04/2022 quicksuper \$ 269.21 \$ 15,432.32 Cr 26/04/2022 quicksuper \$ 258.14 \$ 15,690.46 Cr 26/04/2022 quicksuper \$ 258.14 \$ 16,237.73 Cr 26/04/2022 quicksuper \$ 258.14 \$ 16,237.73 Cr 26/05/2022 quicksuper \$ 269.21 \$ 16,566.94 Cr 26/05/2022 quicksuper \$ 269.21 \$ 17,230.48 Cr 26/05/2022 quicksuper \$ 269.21 \$ 17,230.48 Cr 26/05/2022 quicksuper \$ 269.21 \$ 17,230.48 Cr 26/05/2022 quicksuper \$ 269.21 \$ 17,768.90 Cr 26/05/2022 quicksuper \$ 269.21 \$ 19,330.23 Cr 26/05/2022 quicksuper \$ 269.21 \$ 19,330.23 Cr 26/05/2022 quicksuper \$ 269.21 \$ 19,362.23 Cr 26/05/2022 q									
14/02/2022 quicksuper \$ 269.21 \$ 10,509.61 Cr									
21/02/2022									
21/02/2022 quicksuper \$ 269.21 \$ 11,012.57 Cr 28/02/2022 quicksuper \$ 269.21 \$ 11,281.78 Cr 07/03/2022 quicksuper \$ 269.21 \$ 11,550.99 Cr 14/03/2022 quicksuper \$ 269.21 \$ 11,550.99 Cr 15/03/2022 quicksuper \$ 269.21 \$ 11,820.20 Cr 15/03/2022 quicksuper \$ 690.23 \$ 12,510.43 Cr 24/03/2022 quicksuper \$ 227.16 \$ 12,737.59 Cr 28/03/2022 quicksuper \$ 269.21 \$ 13,006.80 Cr 11/04/2022 quicksuper \$ 269.21 \$ 13,006.80 Cr 11/04/2022 quicksuper \$ 269.21 \$ 13,276.01 Cr 11/04/2022 quicksuper \$ 269.21 \$ 14,045.22 Cr 19/04/2022 quicksuper \$ 269.21 \$ 14,045.22 Cr 19/04/2022 quicksuper \$ 269.21 \$ 14,314.43 Cr 21/04/2022 quicksuper \$ 269.21 \$ 15,690.46 Cr 02/05/2022 quicksuper \$ 258.14 \$ 15,690.46 Cr 02/05/2022 quicksuper \$ 289.13 \$ 15,979.59 Cr 09/05/2022 quicksuper \$ 269.21 \$ 16,506.94 Cr 18/05/2022 quicksuper \$ 269.21 \$ 16,506.94 Cr 18/05/2022 quicksuper \$ 269.21 \$ 16,506.94 Cr 18/05/2022 quicksuper \$ 269.21 \$ 17,230.48 Cr 30/05/2022 quicksuper \$ 269.21 \$ 17,230.48 Cr 30/05/2022 quicksuper \$ 269.21 \$ 17,230.48 Cr 30/05/2022 quicksuper \$ 269.21 \$ 17,30.48 Cr 30/05/2022 quicksuper \$ 269.21 \$ 19,362.23 Cr 30/06/2022 quick									
28/02/2022 quicksuper \$ 269.21 \$ 11,281.78 Cr 07/03/2022 quicksuper \$ 269.21 \$ 11,550.99 Cr 14/03/2022 quicksuper \$ 269.21 \$ 11,820.20 Cr 15/03/2022 quicksuper \$ 690.23 \$ 12,510.43 Cr 24/03/2022 quicksuper \$ 269.21 \$ 13,006.80 Cr 28/03/2022 quicksuper \$ 269.21 \$ 13,276.01 Cr 11/04/2022 quicksuper \$ 500.00 \$ 13,776.01 Cr 11/04/2022 quicksuper \$ 269.21 \$ 14,045.22 Cr 19/04/2022 quicksuper \$ 269.21 \$ 14,314.43 Cr 21/04/2022 quicksuper \$ 269.21 \$ 14,314.43 Cr 21/04/2022 quicksuper \$ 258.14 \$ 15,690.46 Cr 02/05/2022 quicksuper \$ 258.14 \$ 16,237.73 Cr 09/05/2022 quicksuper \$ 269.21 \$ 16,506.94 Cr 18/05/2022 quicksuper \$ 269.21 \$ 17,230.48 Cr 23/05/2022 quicksuper \$ 2							•		
07/03/2022 quicksuper \$ 269.21 \$ 11,550.99 Cr 14/03/2022 quicksuper \$ 269.21 \$ 11,820.20 Cr 15/03/2022 quicksuper \$ 690.23 \$ 12,510.43 Cr 24/03/2022 quicksuper \$ 690.23 \$ 12,737.59 Cr 24/03/2022 quicksuper \$ 227.16 \$ 12,737.59 Cr 28/03/2022 quicksuper \$ 269.21 \$ 13,006.80 Cr 11/04/2022 quicksuper \$ 269.21 \$ 13,276.01 Cr 11/04/2022 quicksuper \$ 500.00 \$ 13,776.01 Cr 11/04/2022 quicksuper \$ 269.21 \$ 14,045.22 Cr 19/04/2022 quicksuper \$ 269.21 \$ 14,314.43 Cr 21/04/2022 quicksuper \$ 269.21 \$ 14,314.43 Cr 21/04/2022 quicksuper \$ 258.14 \$ 15,690.46 Cr 22/05/2022 quicksuper \$ 289.13 \$ 15,979.59 Cr 09/05/2022 quicksuper \$ 289.13 \$ 15,979.59 Cr 09/05/2022 quicksuper \$ 289.13 \$ 16,237.73 Cr 16/05/2022 quicksuper \$ 289.13 \$ 16,606.94 Cr 18/05/2022 quicksuper \$ 269.21 \$ 16,506.94 Cr 23/05/2022 quicksuper \$ 269.21 \$ 17,230.48 Cr 30/05/2022 quicksuper \$ 269.21 \$ 17,230.48 Cr 30/05/2022 quicksuper \$ 269.21 \$ 17,768.90 Cr 10/06/2022 quicksuper \$ 269.21 \$ 17,768.90 Cr 10/06/2022 quicksuper \$ 269.21 \$ 17,768.90 Cr 10/06/2022 quicksuper \$ 269.21 \$ 17,68.90 Cr 10/06/2022 quicksuper \$ 269.21 \$ 19,930.20 Cr 13/06/2022 quicksuper \$ 269.21 \$ 19,631.44 Cr 27/06/2022 quicksuper \$ 269.21 \$ 19,631.44 Cr 27/06/2022 quicksuper \$ 269.21 \$ 19,631.44 Cr 27/06/2022 quicksuper \$ 269.25 \$ 19,831.40 Cr 20/06/2022 quicksuper \$ 269.25 \$ 19,831.40 Cr 20/06/2022 quicksuper \$ 269.25 \$ 19,831.40 Cr 20/06/2022 quicksuper \$ 269.26 \$ 19,831.40 Cr 20/06/2022 quicksuper \$ 269.26 \$ 19,831.40 Cr 20/06/2022 quicksuper \$ 260.26 \$ 19,801.40 Cr 20/06/2022 quicksuper \$ 20,168.78 Cr									
14/03/2022 quicksuper \$ 269.21 \$ 11,820.20 Cr 15/03/2022 quicksuper \$ 690.23 \$ 12,510.43 Cr 24/03/2022 quicksuper \$ 269.21 \$ 12,737.59 Cr 28/03/2022 quicksuper \$ 269.21 \$ 13,006.80 Cr 11/04/2022 quicksuper \$ 269.21 \$ 13,276.01 Cr 11/04/2022 quicksuper \$ 500.00 \$ 13,776.01 Cr 11/04/2022 quicksuper \$ 269.21 \$ 14,045.22 Cr 19/04/2022 quicksuper \$ 269.21 \$ 14,314.43 Cr 21/04/2022 quicksuper \$ 269.21 \$ 14,314.43 Cr 21/04/2022 quicksuper \$ 258.14 \$ 15,690.46 Cr 22/05/2022 quicksuper \$ 289.13 \$ 15,979.59 Cr 09/05/2022 quicksuper \$ 289.13 \$ 15,979.59 Cr 18/05/2022 quicksuper \$ 269.21 \$ 16,506.94 Cr 18/05/2022 quicksuper \$ 269.21 \$ 16,506.94 Cr 18/05/2022 quicksuper \$ 269.21 \$ 16,506.94 Cr 18/05/2022 quicksuper \$ 269.21 \$ 17,230.48 Cr 30/05/2022 quicksuper \$ 269.21 \$ 17,499.69 Cr 06/06/2022 quicksuper \$ 269.21 \$ 17,768.90 Cr 10/06/2022 quicksuper \$ 269.21 \$ 17,768.90 Cr 10/06/2022 quicksuper \$ 269.21 \$ 17,768.90 Cr 13/06/2022 quicksuper \$ 269.21 \$ 19,093.02 Cr 13/06/2022 quicksuper \$ 269.21 \$ 19,093.02 Cr 20/06/2022 quicksuper \$ 269.21 \$ 19,631.44 Cr 27/06/2022 quicksuper \$ 269.25 \$ 269.25 \$ 269.25 \$ 269.25 \$ 269.25 \$ 269.25 \$ 269.25 \$ 2						•			
\$ 690.23 \$ 12,510.43 Cr 24/03/2022 quicksuper \$ 227.16 \$ 12,737.59 Cr 28/03/2022 quicksuper \$ 269.21 \$ 13,006.80 Cr 11/04/2022 quicksuper \$ 500.00 \$ 13,776.01 Cr 11/04/2022 quicksuper \$ 500.00 \$ 13,776.01 Cr 11/04/2022 quicksuper \$ 269.21 \$ 14,045.22 Cr 11/04/2022 quicksuper \$ 269.21 \$ 14,431.43 Cr 11/04/2022 quicksuper \$ 269.21 \$ 14,314.43 Cr 11/04/2022 quicksuper \$ 269.21 \$ 14,314.43 Cr 11/04/2022 quicksuper \$ 269.21 \$ 15,432.32 Cr 26/04/2022 quicksuper \$ 258.14 \$ 15,690.46 Cr 02/05/2022 quicksuper \$ 289.13 \$ 15,979.59 Cr 09/05/2022 quicksuper \$ 258.14 \$ 16,237.73 Cr 16/05/2022 quicksuper \$ 269.21 \$ 16,506.94 Cr 18/05/2022 quicksuper \$ 269.21 \$ 16,506.94 Cr 23/05/2022 quicksuper \$ 269.21 \$ 17,230.48 Cr 30/05/2022 quicksuper \$ 269.21 \$ 17,230.48 Cr 30/05/2022 quicksuper \$ 269.21 \$ 17,789.90 Cr 10/06/2022 quicksuper \$ 269.21 \$ 19,362.23 Cr 20/06/2022 quicksuper \$ 269.21 \$ 19,834.02 Cr 30/06/2022 quicksuper \$ 269.21 \$ 19,834.02 Cr 27/06/2022 quicksuper \$ 269.21 \$ 19,834.02 Cr 20/06/2022 quicksuper \$ 269.21 \$ 19,834.02 Cr		•					•		
24/03/2022 quicksuper \$ 227.16 \$ 12,737.59 Cr 28/03/2022 quicksuper \$ 269.21 \$ 13,006.80 Cr 11/04/2022 quicksuper \$ 269.21 \$ 13,276.01 Cr 11/04/2022 quicksuper \$ 500.00 \$ 13,776.01 Cr 11/04/2022 quicksuper \$ 269.21 \$ 14,045.22 Cr 19/04/2022 quicksuper \$ 269.21 \$ 14,045.22 Cr 19/04/2022 quicksuper \$ 269.21 \$ 14,045.22 Cr 21/04/2022 quicksuper \$ 1,117.89 \$ 15,432.32 Cr 26/04/2022 quicksuper \$ 258.14 \$ 15,690.46 Cr 02/05/2022 quicksuper \$ 289.13 \$ 15,979.59 Cr 09/05/2022 quicksuper \$ 269.21 \$ 16,506.94 Cr 18/05/2022 quicksuper \$ 269.21 \$ 16,506.94 Cr 18/05/2022 quicksuper \$ 269.21 \$ 17,230.48 Cr 30/05/2022 quicksuper \$ 269.21 \$ 17,499.69 Cr 10/06/2022 quicksuper \$									
28/03/2022 quicksuper \$ 269.21 \$ 13,006.80 Cr 11/04/2022 quicksuper \$ 269.21 \$ 13,276.01 Cr 11/04/2022 quicksuper \$ 500.00 \$ 13,776.01 Cr 11/04/2022 quicksuper \$ 269.21 \$ 14,314.43 Cr 19/04/2022 quicksuper \$ 269.21 \$ 14,314.43 Cr 21/04/2022 quicksuper \$ 288.14 \$ 15,690.46 Cr 26/04/2022 quicksuper \$ 289.13 \$ 15,979.59 Cr 02/05/2022 quicksuper \$ 289.13 \$ 16,237.73 Cr 09/05/2022 quicksuper \$ 269.21 \$ 16,506.94 Cr 16/05/2022 quicksuper \$ 269.21 \$ 16,506.94 Cr 18/05/2022 quicksuper \$ 269.21 \$ 17,230.48 Cr 30/05/2022 quicksuper \$ 269.21 \$ 17,499.69 Cr 06/06/2022 quicksuper \$ 269.21 \$ 17,768.90 Cr 10/06/2022 quicksuper \$ 269.21 \$ 19,362.23 Cr 20/06/2022 quicksuper \$ 2									
11/04/2022 quicksuper \$ 269.21 \$ 13,276.01 Cr 11/04/2022 quicksuper \$ 500.00 \$ 13,776.01 Cr 11/04/2022 quicksuper \$ 269.21 \$ 14,045.22 Cr 19/04/2022 quicksuper \$ 269.21 \$ 14,314.43 Cr 21/04/2022 quicksuper \$ 15,432.32 Cr 26/04/2022 quicksuper \$ 258.14 \$ 15,690.46 Cr 02/05/2022 quicksuper \$ 289.13 \$ 15,979.59 Cr 09/05/2022 quicksuper \$ 269.21 \$ 16,237.73 Cr 16/05/2022 quicksuper \$ 269.21 \$ 16,506.94 Cr 18/05/2022 quicksuper \$ 454.33 \$ 16,961.27 Cr 23/05/2022 quicksuper \$ 269.21 \$ 17,499.69 Cr 30/05/2022 quicksuper \$ 269.21 \$ 17,768.90 Cr 10/06/2022 quicksuper \$ 269.21 \$ 19,930.22 Cr 13/06/2022 quicksuper \$ 269.21 \$ 19,631.44 Cr 27/06/2022 quicksuper \$ 269.21 \$ 1									
11/04/2022 quicksuper \$ 500.00 \$ 13,776.01 Cr 11/04/2022 quicksuper \$ 269.21 \$ 14,045.22 Cr 19/04/2022 quicksuper \$ 269.21 \$ 14,314.43 Cr 21/04/2022 quicksuper \$ 1,117.89 \$ 15,432.32 Cr 26/04/2022 quicksuper \$ 258.14 \$ 15,690.46 Cr 02/05/2022 quicksuper \$ 289.13 \$ 15,979.59 Cr 09/05/2022 quicksuper \$ 269.21 \$ 16,237.73 Cr 16/05/2022 quicksuper \$ 269.21 \$ 16,506.94 Cr 18/05/2022 quicksuper \$ 269.21 \$ 16,961.27 Cr 23/05/2022 quicksuper \$ 269.21 \$ 17,230.48 Cr 30/05/2022 quicksuper \$ 269.21 \$ 17,499.69 Cr 06/06/2022 quicksuper \$ 269.21 \$ 17,768.90 Cr 10/06/2022 quicksuper \$ 269.21 \$ 19,093.02 Cr 20/06/2022 quicksuper \$ 269.21 \$ 19,631.44 Cr 27/06/2022 quicksuper \$									
11/04/2022 quicksuper \$ 269.21 \$ 14,045.22 Cr 19/04/2022 quicksuper \$ 269.21 \$ 14,314.43 Cr 21/04/2022 quicksuper \$ 1,117.89 \$ 15,432.32 Cr 26/04/2022 quicksuper \$ 258.14 \$ 15,690.46 Cr 02/05/2022 quicksuper \$ 289.13 \$ 15,979.59 Cr 09/05/2022 quicksuper \$ 258.14 \$ 16,237.73 Cr 16/05/2022 quicksuper \$ 269.21 \$ 16,506.94 Cr 18/05/2022 quicksuper \$ 454.33 \$ 16,961.27 Cr 23/05/2022 quicksuper \$ 269.21 \$ 17,230.48 Cr 30/05/2022 quicksuper \$ 269.21 \$ 17,499.69 Cr 06/06/2022 quicksuper \$ 269.21 \$ 17,768.90 Cr 10/06/2022 quicksuper \$ 269.21 \$ 19,093.02 Cr 13/06/2022 quicksuper \$ 269.21 \$ 19,362.23 Cr 20/06/2022 quicksuper \$ 269.21 \$ 19,361.44 Cr 27/06/2022 quicksuper \$									
19/04/2022 quicksuper \$ 269.21 \$ 14,314.43 Cr 21/04/2022 quicksuper \$ 1,117.89 \$ 15,432.32 Cr 26/04/2022 quicksuper \$ 258.14 \$ 15,690.46 Cr 02/05/2022 quicksuper \$ 289.13 \$ 15,979.59 Cr 09/05/2022 quicksuper \$ 258.14 \$ 16,237.73 Cr 16/05/2022 quicksuper \$ 269.21 \$ 16,506.94 Cr 18/05/2022 quicksuper \$ 454.33 \$ 16,961.27 Cr 23/05/2022 quicksuper \$ 269.21 \$ 17,230.48 Cr 30/05/2022 quicksuper \$ 269.21 \$ 17,499.69 Cr 06/06/2022 quicksuper \$ 269.21 \$ 17,768.90 Cr 10/06/2022 quicksuper \$ 1,324.12 \$ 19,093.02 Cr 13/06/2022 quicksuper \$ 269.21 \$ 19,362.23 Cr 20/06/2022 quicksuper \$ 269.21 \$ 19,631.44 Cr 27/06/2022 quicksuper \$ 262.58 \$ 19,894.02 Cr 30/06/2022 quicksuper <td< td=""><td></td><td></td><td></td><td></td><td></td><td></td><td></td><td></td><td></td></td<>									
21/04/2022 quicksuper \$ 1,117.89 \$ 15,432.32 Cr 26/04/2022 quicksuper \$ 258.14 \$ 15,690.46 Cr 02/05/2022 quicksuper \$ 289.13 \$ 15,979.59 Cr 09/05/2022 quicksuper \$ 258.14 \$ 16,237.73 Cr 16/05/2022 quicksuper \$ 269.21 \$ 16,506.94 Cr 18/05/2022 quicksuper \$ 454.33 \$ 16,961.27 Cr 23/05/2022 quicksuper \$ 269.21 \$ 17,230.48 Cr 30/05/2022 quicksuper \$ 269.21 \$ 17,499.69 Cr 06/06/2022 quicksuper \$ 269.21 \$ 17,768.90 Cr 10/06/2022 quicksuper \$ 1,324.12 \$ 19,093.02 Cr 13/06/2022 quicksuper \$ 269.21 \$ 19,362.23 Cr 20/06/2022 quicksuper \$ 269.21 \$ 19,631.44 Cr 27/06/2022 quicksuper \$ 262.58 \$ 19,894.02 Cr 30/06/2022 quicksuper \$ 20,168.78 Cr									
26/04/2022 quicksuper \$ 258.14 \$ 15,690.46 Cr 02/05/2022 quicksuper \$ 289.13 \$ 15,979.59 Cr 09/05/2022 quicksuper \$ 258.14 \$ 16,237.73 Cr 16/05/2022 quicksuper \$ 269.21 \$ 16,506.94 Cr 18/05/2022 quicksuper \$ 454.33 \$ 16,961.27 Cr 23/05/2022 quicksuper \$ 269.21 \$ 17,230.48 Cr 30/05/2022 quicksuper \$ 269.21 \$ 17,499.69 Cr 06/06/2022 quicksuper \$ 269.21 \$ 17,768.90 Cr 10/06/2022 quicksuper \$ 269.21 \$ 19,093.02 Cr 13/06/2022 quicksuper \$ 269.21 \$ 19,362.23 Cr 20/06/2022 quicksuper \$ 269.21 \$ 19,631.44 Cr 27/06/2022 quicksuper \$ 262.58 \$ 19,894.02 Cr 30/06/2022 quicksuper \$ 274.76 \$ 20,168.78 Cr Total Mr Terrence Demnar \$ 0.00 \$ 20,168.78 \$ 20,168.78 Cr									
09/05/2022 quicksuper \$ 258.14 \$ 16,237.73 Cr 16/05/2022 quicksuper \$ 269.21 \$ 16,506.94 Cr 18/05/2022 quicksuper \$ 454.33 \$ 16,961.27 Cr 23/05/2022 quicksuper \$ 269.21 \$ 17,230.48 Cr 30/05/2022 quicksuper \$ 269.21 \$ 17,499.69 Cr 06/06/2022 quicksuper \$ 269.21 \$ 17,768.90 Cr 10/06/2022 quicksuper \$ 1,324.12 \$ 19,093.02 Cr 13/06/2022 quicksuper \$ 269.21 \$ 19,362.23 Cr 20/06/2022 quicksuper \$ 269.21 \$ 19,631.44 Cr 27/06/2022 quicksuper \$ 262.58 \$ 19,894.02 Cr 30/06/2022 quicksuper \$ 274.76 \$ 20,168.78 Cr Total Mr Terrence Demnar \$ 0.00 \$ 20,168.78 \$ 20,168.78 Cr	26/04/2022	quicksuper			258.14	\$	15,690.46	Cr	
16/05/2022 quicksuper \$ 269.21 \$ 16,506.94 Cr 18/05/2022 quicksuper \$ 454.33 \$ 16,961.27 Cr 23/05/2022 quicksuper \$ 269.21 \$ 17,230.48 Cr 30/05/2022 quicksuper \$ 269.21 \$ 17,499.69 Cr 06/06/2022 quicksuper \$ 269.21 \$ 17,768.90 Cr 10/06/2022 quicksuper \$ 1,324.12 \$ 19,093.02 Cr 13/06/2022 quicksuper \$ 269.21 \$ 19,362.23 Cr 20/06/2022 quicksuper \$ 269.21 \$ 19,631.44 Cr 27/06/2022 quicksuper \$ 262.58 \$ 19,894.02 Cr 30/06/2022 quicksuper \$ 274.76 \$ 20,168.78 Cr Total Mr Terrence Demnar \$ 0.00 \$ 20,168.78 Cr	02/05/2022	quicksuper			\$ 289.13	\$	15,979.59	Cr	
18/05/2022 quicksuper \$ 454.33 \$ 16,961.27 Cr 23/05/2022 quicksuper \$ 269.21 \$ 17,230.48 Cr 30/05/2022 quicksuper \$ 269.21 \$ 17,499.69 Cr 06/06/2022 quicksuper \$ 269.21 \$ 17,768.90 Cr 10/06/2022 quicksuper \$ 1,324.12 \$ 19,093.02 Cr 13/06/2022 quicksuper \$ 269.21 \$ 19,362.23 Cr 20/06/2022 quicksuper \$ 269.21 \$ 19,631.44 Cr 27/06/2022 quicksuper \$ 262.58 \$ 19,894.02 Cr 30/06/2022 quicksuper \$ 274.76 \$ 20,168.78 Cr Total Mr Terrence Demnar \$ 0.00 \$ 20,168.78 \$ 20,168.78 Cr	09/05/2022	quicksuper			258.14	\$	16,237.73	Cr	
23/05/2022 quicksuper \$ 269.21 \$ 17,230.48 Cr 30/05/2022 quicksuper \$ 269.21 \$ 17,499.69 Cr 06/06/2022 quicksuper \$ 269.21 \$ 17,768.90 Cr 10/06/2022 quicksuper \$ 1,324.12 \$ 19,093.02 Cr 13/06/2022 quicksuper \$ 269.21 \$ 19,362.23 Cr 20/06/2022 quicksuper \$ 269.21 \$ 19,631.44 Cr 27/06/2022 quicksuper \$ 262.58 \$ 19,894.02 Cr 30/06/2022 quicksuper \$ 274.76 \$ 20,168.78 Cr Total Mr Terrence Demnar \$ 0.00 \$ 20,168.78 Cr	16/05/2022	quicksuper			269.21	\$	16,506.94	Cr	
30/05/2022 quicksuper \$ 269.21 \$ 17,499.69 Cr 06/06/2022 quicksuper \$ 269.21 \$ 17,768.90 Cr 10/06/2022 quicksuper \$ 1,324.12 \$ 19,093.02 Cr 13/06/2022 quicksuper \$ 269.21 \$ 19,362.23 Cr 20/06/2022 quicksuper \$ 269.21 \$ 19,631.44 Cr 27/06/2022 quicksuper \$ 262.58 \$ 19,894.02 Cr 30/06/2022 quicksuper \$ 274.76 \$ 20,168.78 Cr Total Mr Terrence Demnar \$ 0.00 \$ 20,168.78 Cr	18/05/2022	quicksuper			454.33	\$	16,961.27	Cr	
06/06/2022 quicksuper \$ 269.21 \$ 17,768.90 Cr 10/06/2022 quicksuper \$ 1,324.12 \$ 19,093.02 Cr 13/06/2022 quicksuper \$ 269.21 \$ 19,362.23 Cr 20/06/2022 quicksuper \$ 269.21 \$ 19,631.44 Cr 27/06/2022 quicksuper \$ 262.58 \$ 19,894.02 Cr 30/06/2022 quicksuper \$ 274.76 \$ 20,168.78 Cr Total Mr Terrence Demnar \$ 0.00 \$ 20,168.78 Cr	23/05/2022	quicksuper			269.21	\$	17,230.48	Cr	
10/06/2022 quicksuper \$ 1,324.12 \$ 19,093.02 Cr 13/06/2022 quicksuper \$ 269.21 \$ 19,362.23 Cr 20/06/2022 quicksuper \$ 269.21 \$ 19,631.44 Cr 27/06/2022 quicksuper \$ 262.58 \$ 19,894.02 Cr 30/06/2022 quicksuper \$ 274.76 \$ 20,168.78 Cr Total Mr Terrence Demnar \$ 0.00 \$ 20,168.78 \$ 20,168.78 Cr									
13/06/2022 quicksuper \$ 269.21 \$ 19,362.23 Cr 20/06/2022 quicksuper \$ 269.21 \$ 19,631.44 Cr 27/06/2022 quicksuper \$ 262.58 \$ 19,894.02 Cr 30/06/2022 quicksuper \$ 274.76 \$ 20,168.78 Cr Total Mr Terrence Demnar \$ 0.00 \$ 20,168.78 \$ 20,168.78 Cr									
20/06/2022 quicksuper \$ 269.21 \$ 19,631.44 Cr 27/06/2022 quicksuper \$ 262.58 \$ 19,894.02 Cr 30/06/2022 quicksuper \$ 274.76 \$ 20,168.78 Cr Total Mr Terrence Demnar \$ 0.00 \$ 20,168.78 Cr									
27/06/2022 quicksuper \$ 262.58 \$ 19,894.02 Cr 30/06/2022 quicksuper \$ 274.76 \$ 20,168.78 Cr Total Mr Terrence Demnar \$ 0.00 \$ 20,168.78 \$ Cr									
30/06/2022 quicksuper \$ 274.76 \$ 20,168.78 Cr Total Mr Terrence Demnar \$ 0.00 \$ 20,168.78 \$ 20,168.78 Cr									
Total Mr Terrence Demnar \$ 0.00 \$ 20,168.78 \$ 20,168.78 Cr									
Total Mr Terrence Demnar \$ 0.00 \$ 20,168.78 \$ 20,168.78 Cr		nar							
	Total Mr Terrence Demnar		\$	0.00	\$ 20,168.78	\$	20,168.78	Cr	

Transactions: Mrs Nicole Demnar - T & N Growth Fund

Date Range: 01/07/2021 to 30/06/2022

Mrs	Nico	le D	emnar
-----	------	------	-------

	Date	Narrative	Debit	Credit	Balance	Quantity	,
Mrs Nicole Demnar							
01/07/2021	Opening Balanc	e		\$ 0.00	\$ 0.00 C	r	
22/07/2021	precision			\$ 33.69	\$ 33.69 C	r	
25/10/2021	precision			\$ 295.69	\$ 329.38 C	r	
25/01/2022	precision			\$ 206.13	\$ 535.51 C	r	
20/04/2022	precision			\$ 150.89	\$ 686.40 C	r	
16/05/2022	precision			\$ 40.39	\$ 726.79 C	r	
15/06/2022	precision			\$ 29.08	\$ 755.87 C	r	
21/06/2022	precision			\$ 40.39	\$ 796.26 C	r	
Total Mrs Nicole Demna	ar	\$	0.00	\$ 796.26	\$ 796.26 C	r	
Total Mrs Nicole Demnar		\$	0.00	\$ 796.26	\$ 796.26 C	r	

Transactions: Mrs Nicole Demnar - T & N Growth Fund

Date Range: 01/07/2021 to 30/06/2022

Mrs N	licol	e D	em	nar
-------	-------	-----	----	-----

	Date	Narrative	Debit	Credit	Balance	Quantity
Mrs Nicole Demnar						•
01/07/2021	Opening Balar	ice		\$ 0.00	\$ 0.00 Cr	
13/06/2022	Contribution A	llocation		\$ 275.00	\$ 275.00 Cr	
Total Mrs Nicole Demna	r	\$	0.00	\$ 275.00	\$ 275.00 Cr	
Total Mrs Nicole Demnar		\$	0.00	\$ 275.00	\$ 275.00 Cr	

Investment Revaluation as at 30 June 2022

Investment		Price Date	Market Price	Quantity	Market Value	Change in Market Value
Property	Direct Market					
772_001	44/10 Crayfish Street, Mountain Creek	30 Jun 2022	515,000.00000	1.00000	515,000.00	90,279.36
Property	Direct Market Total				515,000.00	90,279.36
Unlisted	Market					
MACRO	Macrolend			77,999.69000	77,999.69	0.00
Unlisted	Market Total				77,999.69	0.00
Fund To	tal				592,999.69	90,279.36

Transactions: Macquarie Cash Management a/c 962993226 - T & N Growth Fund

Date Range: 01/07/2021 to 30/06/2022

Macquarie Cash Management a/c 962993226

	Date	Narrative	Debit	Credit	Balance	Quantity
Macquarie Cash Manag	ement a/c 9629	93226				
01/07/2021	Opening Balan	ice		\$ 0.00	\$ 0.00 Cr	
30/06/2022	macquarie inte	erest		\$ 5.29	\$ 5.29 Cr	
Total Macquarie Cash N 962993226	flanagement a/c	\$	0.00	\$ 5.29	\$ 5.29 Cr	
Total Macquarie Cash Mana	agement a/c 962	2993226 \$	0.00	\$ 5.29	\$ 5.29 Cr	

30 Jun 22

1 of 1



LH Property
Management

PO Box 1519 BUDDINA, QLD, 4575 PH 0499 776 464 Enquiries: admin@lhpm.com.au

Account name(s)

Nicole & Terrence Demnar TNAH Custodian Pty Ltd ATF PO Box 94 North Maitland NSW 2320 Account N44TNAH

Statement from 1 Jul 21

Statement to

Page number

Details GST Expenses Income Balance

44/10 Crayfish Street Mountain Creek

Rent Received		\$16,966.15	\$16,966.15
Tenant Water Usage-Income		\$233.29	\$17,199.44
Electrical Repair exp	*	\$638.00	\$16,561.44
general Maintenance-No GST		\$410.00	\$16,151.44
Management fee	*	(\$2,487.79) E9	\$13,663.65
NAHC Consortium Fee	*	(\$890.04) E8	\$12,773.61
Owner Water Rates-Expense		(\$1,083.96) E15	\$11,689.65
Smoke Alarms - Maint & Inspection Fee	*	\$591.00	\$11,098.65
Total for property	_	\$6,100.79 \$17,199.44	\$11,098.65

total highlighted in green = repairs & maint =\$1,639 E14

Total expenses includes GST of \$418.80

DISCLAIMER

This Financial Year Statement is for the purpose of assisting you with your financial reporting. These reports must be read and used in conjunction with Property Management Statements/Tax Invoices which are supplied from our office each month. We suggest you verify and reconcile the final income amount shown on this report with the monthly payments that you have received from our office. The information shown on this report should not be used for your annual Business Activity Statement (BAS) reporting.

All GST entries and expense items need to be verified with the tax invoices which have been attached to and summarised on your monthly Property Management Statements /Tax Invoices. We advise that it is our understanding the GST cannot be claimed for residential properties.

We also suggest you review all expense items to ensure they are eligible as an expense for Income Tax purposes and not as a depreciating Capital Purchase.

^{*} indicates taxable supply

REMITTANCE ADVICE



NATIONAL AFFORDABLE HOUSING CONSORTIUM LTD

Suite 1D, Level 1, K1-Kings Row Office Park, 40-52 McDougall Street, Milton QLD 4064 P: 07 3169 2500 | F: 07 3169 2508

ABN: 30 132 604 552

То

TNAH Custodian Pty Ltd A.C.N. 163 889 334 ATF TNAH Custodian Trust PO Box 94 North Maitland NSW 2320

The NRAS 2020-21 State Government Incentive amount for the undermentioned dwelling has been remitted to your rental bank account on **01 September 2021:**

NRAS Dwelling ID	1-KID-135
NRAS Dwelling Address	44/10 Crayfish Street Mountain Creek QLD4557
Amount	\$ 2,817.65 🗸

Please email any queries regarding this remittance to neville.peres@nahc.org.au quoting the NRAS Dwelling ID



Client Contribution Summary

Client Number 1458697 - T & N GROWTH FUND
Adviser Number 80065 - MR GLENN ENRIQUEZ

Date Produced 20/10/2022

Period 01/07/2021 - 30/06/2022

Page 1

	Payment	Date Received	Amount Paid	Payment Type	Source	Description	
	89 90 91 cancelled	05/07/2021 04/08/2021 06/09/2021 d September as a	1,200.96 1,200.96 1,200.96 advisor advice	Regular Regular Regular		DDR DDR DDR	
	Summary	Commenced:	08/03/2013 Termina	ted: 04/10/2021			
	Contributions Regular Refunds/Dis	s EE	ER	EP	Co Conts	Low Inc Conts 3,602.88	Total 3,602.88
	Single Refunds/Dis						
	Rollover Refunds/Dis						
•	Sub Total Rfnd/Dis Tota	al				3,602.88	3,602.88
	Grand Total					3602.88	3602.88
۱ ۱							

+6516.12 +3488.45

=\$13,607.45

Please Note: Full and partial surrenders are not shown on the above contribution summary or reflected in the totals.

Income protection insurance

2021/22 insurance premium summary



Tandn Growth Fund ✓
C/- THE TRUSTEES
13 GARDENIA CL
BOLWARRA HEIGHTS NSW 2320

Your adviserInitiative Financial Advisers

zurich.com.au

Phone: 131 551 client.service@zurich.com.au

Fax: (02) 9995 3797

Locked Bag 994 North Sydney NSW 2059

Policy number **91132093**

2 July 2022

Dear Sir/Madam,

Over the last financial year the premiums you have paid for your Zurich income protection policy have helped protect your most valuable asset – your income.

To help with preparation of your fund's tax return for the year ending 30 June 2022 the following table shows the premium paid on your policy throughout the financial year, and the portion of that premium considered to be for benefits that replace income.

Life insured	Life insured Cover type		Portion of total premium paid for replacement of income benefit/s	
Terrence Demnar 🗸	Income protection	\$6,516.12	\$6,516.12	

The information contained in this letter does not constitute tax advice. We recommend you seek independent tax advice specific to your personal circumstances, from an accountant or registered tax agent.

If you have any questions, please speak to your financial adviser Initiative Financial Advisers or contact Zurich Customer Care on 131 551. We look forward to helping you.

Yours sincerely

Brendan Norton

Head of Customer & Adviser Experience, Life & Investments



Simplify your life with My Zurich

Find out more about our 24/7 customer portal at zurich.com.au/myzurich

Zurich Wealth Protection

Annual statement

Policy number

91132094

Statement details

Statement period: 1 July 2021 to 30 June 2022

Your adviser

Advisers
042 222 8320

Policy details

Policy owner: Tandn Growth Fund

(Superannuation, held by external trustee)

Policy type: Zurich Protection Plus
Life insured: Mr Terrence Demnar

Insurance benefits

Benefit type		Annual premium	Premium paid
Death & terminal illness benefit	\$1,270,000	\$1,460.06	\$1,460.06
TPD any occupation (linked to Death & Trauma)	\$100,000	\$236.32	\$236.32
TPD any occupation (linked to Death)	\$580,000	\$1,792.07	\$1,792.07

This policy is related to the Protection Plus policy shown on your Policy schedule. Premiums for the related policy are paid separately and are not included in the amounts shown in this notice. For more information about related policies, refer to the Zurich Wealth Protection PDS.

The Death benefit is the amount that may be payable on death of the life insured. A benefit may be payable on terminal illness of 100% of your Death benefit.

The Total and permanent disablement (TPD) benefit is the amount that may be payable upon total and permanent disability of the life insured which prevents them from working again in the future in accordance with the policy description.

All benefits are subject to the terms and conditions of the applicable policy and payable to the trustee of the fund. You must ensure any benefits paid are in accordance with your fund's trust deed and superannuation law.

The Annual premium is the annualised cost of cover as at the statement date.

The Premium paid is the amount of premium paid for the benefit during the statement period.

Fees and costs

The total premium paid for this policy

\$3,488.45



Client Contribution Summary

Client Number 1457757 - T & N GROWTH FUND Adviser Number 80065 - MR GLENN ENRIQUEZ

Date Produced 11/10/2022

Period 01/07/2021 - 30/06/2022

Page 1

Payment	Date Received	Amount Paid	Payment Type	Source	Description	
89	05/07/2021	386.53	Regular		DDR	
90	04/08/2021	386.53	Regular		DDR	
91	06/09/2021	386.53	Regular		DDR	
92	05/10/2021	133.65	Regular		DDR	
93	04/11/2021	133.65	Regular		DDR	
94	06/12/2021	133.65	Regular		DDR	
95	05/01/2022	133.65	Regular		DDR	
96	04/02/2022	133.65	Regular		DDR	
97	04/03/2022	133.65	Regular		DDR	
98	04/04/2022	147.15	Regular		DDR	
99	04/05/2022	147.15	Regular		DDR	
100	06/06/2022	147.15	Regular		DDR	
Summary Contributions Regular	Commenced: (01/03/2013 ER	EP	Co Conts	Low Inc Conts 2,402.94	Total 2,402.94
Refunds/Dis						
Single Refunds/Dis						
Rollover Refunds/Dis						
Sub Total Rfnd/Dis Tota	al				2,402.94	2,402.94
Grand Total					2402.94	2402.94
						4 404 47

+1,181.47 =\$3,584.41

Please Note: Full and partial surrenders are not shown on the above contribution summary or reflected in the totals.



19 February 2022

Anniversary notice for Accelerated Protection Policy Number: 1457757

Dear Trustee.

We are writing to let you know that your **policy is approaching its anniversary.** In this letter, you'll find important information that explains any updates to your policy and premium changes. To assist with your understanding of some important Life Insurance terminology, we have included a more detailed explanation in the Glossary at the end of this letter.

The below table includes a summary of your cover, including your new Benefit Amounts and Premiums, applicable from **4 April 2022**.

Policy Summary

Life Insured: Nicole Demnar

Your Plan	Premium Type	Inflation Protection	Benefit Amount	Premium (monthly)
Income Protection Plan Premier Indemnity - Increasing Claims Option	Stepped	~	\$1,583 #	(\$147.15)

New total monthly premium is \$147.15*

*includes Policy Fee and Stamp Duty (if applicable)

Your next payment amount may differ from your new premium if you have a credit or outstanding amount due on your policy.

In the event of a claim, the Benefit Amount payable will depend on the circumstances relating to your claim, the Plan type and options you have chosen and may be less than the Benefit Amount shown in the Policy Summary table above.

For example:

• if you claim and your income has reduced or the Benefit Amount has increased due to Inflation Protection but your income has not increased to the same extent, the amount payable to you will be reduced to reflect your actual income.

You should also consider if the Benefit Amount continues to meet your needs. Talk to your adviser or refer to your Policy Schedule, Policy Document and Product Disclosure Statement to understand further information about your policy.

How is your premium calculated?

When you first purchased your policy, we used the information you provided, including your health, lifestyle and product choices, to set your initial premium. Each year we recalculate your premiums based on premium type (such as Stepped or Level) and whether Inflation Protection applies (which increases your Benefit Amount with inflation). This affects how your premium may rise. Finally, we look at any fees or discounts that may need to be applied.





AIA Australia Limited

(ABN 79 004 837 861 AFSL 230043)

PO Box 6111 Melbourne VIC 3004 Phone: 1800 333 613 Fax: 1800 832 266

AIA.COM.AU

11 October 2022

Dear Policyholder,

Policy Number: 68527883

Life Insured: DEMNAR, MRS NICOLE

We refer to the above mentioned policy and advise that we have listed below a history of premiums paid from 01/07/2021 to 30/06/2022.

Life Insured:	DEMNAR, MRS NICOLE		
Benefit Name	Premium Due Date	Payment Transaction Date	Amount
LIFE COVER (SUPER)	08/09/2021	08/09/2021	\$550.98
TPD (SUPER) (ANY OCCUPATION)	08/09/2021	08/09/2021	\$588.46
TPD BUY-BACK (SUPER) (ANY OCC)	08/09/2021	08/09/2021	\$42.03
		Premium Paid 2021	\$1,181.47

If you are unsure whether the premiums under your policy are tax deductible items, we recommend you seek professional tax advice.

The information in this letter is current at the date of this letter and may be subject to change. This letter provides general information only, without taking into account your personal circumstances and is not intended as taxation or other advice.

Please consult a financial adviser before making any decision in relation to any financial product. You should consider the Product Disclosure Statement, available at www.aia.com.au, in deciding whether to acquire or continue to hold a financial product.

If you have any questions or concerns about this letter please contact our office on 1800 333 613.

Yours sincerely,

Pina Sciarrone

Chief Retail Insurance Officer



ABN 17 141 062 508 Suite 2 / 10 Lake Kawana Bvd, Birtinya QLD 4575 Phone: (07) 5437 8888 Email: info@initiativegroup.com.au

total =280.50+275=\$555.50

TNAH Custodian Pty Ltd PO Box 4094 MAITLAND NORTH NSW 2320 Tax Invoice

Date 31 May 2022

Description

Attending to various secretarial matters of the company on your behalf throughout the year, including acting as your registered office, checking and updating your company details as required with the Australian Securities & Investments Commission (ASIC), checking and forwarding of your annual Company Statement, preparation of required ASIC advices, preparation of director's meeting minutes to meet solvency requirements of the ASIC, and maintenance of your electronic company register and documentation contained therein.

Discussions, correspondence, instruction and advice to you as required throughout the period.

Amount Due	280.50
Total	280.50
GST	25.50
Subtotal	255.00

Due Date: 14 June 2022

Please note: Payment is required prior to lodgement and overdue payments will incur a fee of \$33.00 (inc. GST)

PAYMENT A	ADVICE	Customer Invoice No.	TNAH Custodian Pty Ltd
Direct Deposit Details:	BSB 064-406 Account No. 10620281 (Please use Invoice No. as Reference)	Amount Due Due Date	280.50 14 June 2022
Cheque Visa	Mastercard		
Card No.	Signature	ccv	Expiry Date



ABN 17 141 062 508 Suite 2 / 10 Lake Kawana Bvd, Birtinya QLD 4575 Phone: (07) 5437 8888 Email: info@initiativegroup.com.au

TNAH Pty Ltd
PO Box 4094
MAITLAND NORTH
NSW 2320

Tax Invoice

Date 2 February 2022

paid personally

Description

Attending to various secretarial matters of the company on your behalf throughout the year, including acting as your registered office, checking and updating your company details as required with the Australian Securities & Investments Commission (ASIC), checking and forwarding of your annual Company Statement, preparation of required ASIC advices, preparation of director's meeting minutes to meet solvency requirements of the ASIC, and maintenance of your electronic company register and documentation contained therein.

Discussions, correspondence, instruction and advice to you as required throughout the period.

Amount Due	275.00
Total	275.00
GST	25.00
Subtotal	250.00

Due Date: 16 February 2022

Please note: Payment is required prior to lodgement and overdue payments will incur a fee of \$33.00 (inc. GST)

PAYMENT A	DVICE	Customer Invoice No.	TNAH Pty Ltd	
Direct Deposit Details: BSB 064-406 Account No. 10620281 (Please use Invoice No. as Reference)		Amount Due Due Date	275.00 16 February 2022	
Cheque Visa	Mastercard			
Card No.		ccv	Expiry Date	
Cardholder	Signature			

Transactions: Other Loans - T & N Growth Fund

Date Range: 01/07/2021 to 30/06/2022

Other Loans

AMP Loop o /o 2000 Egg	Date Date	Narrativ	ve Debit	Credit	Balance	Quantity
AMP Loan a/c 3982523 01/07/2021	Opening Balance			\$ 0.00	\$ 0.00 (Cr.
04/07/2021	Account Manager Fee	ment \$	10.00	0.00	\$ 10.00 [
03/08/2021	Account Manage Fee	ment \$	10.00		\$ 20.00 [)r
05/09/2021	Account Manage Fee	ment \$	10.00		\$ 30.00 [)r
04/10/2021	Account Manage Fee	ment \$	10.00		\$ 40.00 [)r
03/11/2021	Account Manage Fee	ment \$	10.00		\$ 50.00 [)r
05/12/2021	Account Manage Fee	ment \$	10.00		\$ 60.00 [)r
03/01/2022	Account Manage Fee	ment \$	10.00		\$ 70.00 [)r
03/02/2022	Account Manage Fee	ment \$	10.00		\$ 80.00)r
03/03/2022	Account Manage Fee	ment \$	10.00		\$ 90.00 [)r
03/04/2022	Account Manage Fee	ment \$	10.00		\$ 100.00 [)r
03/05/2022	Account Manage Fee	ment \$	10.00		\$ 110.00 [)r
05/06/2022	Account Manage Fee	ment \$	10.00		\$ 120.00 [)r
Total AMP Loan a/c 39	8252346	\$	120.00	\$ 0.00	\$ (120.00 [Or Control of the Con
AMP Loan a/c 8322523	3 <mark>40</mark>					
01/07/2021	Opening Balance			\$ 0.00	\$ 0.00 0	Cr
04/07/2021	Account Manage Fee	ment \$	10.00		\$ 10.00 [Or
03/08/2021	Account Manage Fee	ment \$	10.00		\$ 20.00 [)r
05/09/2021	Account Manage Fee	ment \$	10.00		\$ 30.00 [)r
04/10/2021	Account Manage Fee	ment \$	10.00		\$ 40.00 [)r
03/11/2021	Account Manage Fee	ment \$	10.00		\$ 50.00 [)r
05/12/2021	Account Manage Fee	ment \$	10.00		\$ 60.00 [)r
03/01/2022	Account Manage Fee	ment \$	10.00		\$ 70.00 [)r
03/02/2022	Account Manage Fee	ment \$	10.00		\$ 80.00)r
03/03/2022	Account Manage Fee	ment \$	10.00		\$ 90.00 [Or
03/04/2022	Account Manage Fee	ment \$	10.00		\$ 100.00 [Or
03/05/2022	Account Manage	ment \$	10.00		\$ 110.00 [)r
05/06/2022		ment \$	10.00		\$ 120.00 [)r
00,00,2022	Account Manage	inciic ç				
Total AMP Loan a/c 83:	Fee	,,,,,,,,,,,,,,,,,,,,,,,,,,,,,,,,,,,,,,		\$ 0.00	\$ 120.00 E	Or)

Depreciation Worksheet

For the Period 1 July 2021 to 30 June 2022

Property Description:

44/10 Crayfish Street, Mountain Creek

Property Type:

Residential

Property Address:

44/10 Crayfish Street Mountain Creek QLD 4557

Description of Assets	Purchase	Original Opening			Balancing A	djustment Event	ts		Decline In	Value	Closing
	Date	Cost	Written Down ⁻ Value	Disposal Date	Termination Value	Assessable	Deductible	Rate	Method	Decline In Value	Written Down Value
Buildings	4-Mar-14	159,616.00	130,382.97					0.00%	PC *	3,990.40	126,392.57
Plant & Equipment	4-Mar-14	13,505.00	744.92					0.00%	DV	279.36	465.56
Land	4-Mar-14	190,387.57	190,387.57					0.00%	N/A	-	190,387.57
Property Total		363,508.57	321,515.46							4,269.76	317,245.70

Key: DV: Diminishing Value Method PC: Prime Cost Method

LV: Low value pool (year 2 or 3)

LV Y1: Low value pool - year 1

N/A: Non-depreciable asset

*: Capital work deduction

Total Capital Allowance Total Capital Work Deductions

279.36 3,990.40



"Maximising Your Return & Improving Your Cash Flow!"

Depreciation Summary - Diminishing Value

Diminishing Value Method								
Year	Tax	Year DV Division 40 Plant & Equip		Div 43 Construction Costs Including Structural/Capital Improvements		Total DV Depreciation Claim		
1	2013	2014	\$	1,751.43	\$	1,300.98	\$	3,052.41
2	2014	2015	\$	2,829.80	\$	3,990.40	\$	6,820.20
3	2015	2016	\$	2,383.75	\$	3,990.40	\$	6,374.15
4	2016	2017	\$	// 1,993.22	\$	3,990.40	\$	5,983.62
5	2017	2018	\$1	1,495.49	\$	3,990.40	\$	5,485.89
6	2018	2019	\$	1,144.24	\$	3,990.40	\$	5,134.64
7	2019	2020	\$	715.16	\$	3,990.40	\$	4,705.56
8	2020	2021	\$	446.99	\$		\$	4,437.39
9	2021	2022	\$	√ 279.36	\$	✓ 3,990.40	\$	4,269.76
10	2022	2023	\$	174.59	\$	3,990.40	\$	4,164.99
11	2023	2024	\$	109.11	\$	3,990.40	\$	4,099.51
12	2024	2025	\$	68.20	\$	3,990.40	\$	4,058.60
13	2025	2026	\$	47.72	\$	3,990.40	\$	4,038.12
14	2026	2027	\$	27.13	\$	3,990.40	\$	4,017.53
15	2027	2028	\$	15.65	\$	3,990.40	\$	4,006.05
16	2028	2029	\$	11.24	\$	3,990.40	\$	4,001.64
17	2029	2030	\$	6.83	\$	3,990.40	\$	3,997.23
18	2030	2031	\$	3.23	\$	3,990.40	\$	3,993.63
19	2031	2032	\$	1.85	\$	3,990.40	\$	3,992.26
20	2032	2033	\$	-	\$	3,990.40	\$	3,990.40
21	2033	2034	\$	-	\$	3,990.40	\$	3,990.40
22	2034	2035	\$	-	\$	3,990.40	\$	3,990.40
23	2035	2036	\$	_	\$	3,990.40	\$	3,990.40
24	2036	2037	\$	-	\$	3,990.40	\$	3,990.40
25	2037	2038	\$	_	\$	3,990.40	\$	3,990.40
26	2038	2039	\$	-	\$	3,990.40	\$	3,990.40
27	2039	2040	\$	-	\$	3,990.40	\$	3,990.40
28	2040	2041	\$		\$	3,990.40	\$	3,990.40
29	2041	2042	\$	-	\$	3,990.40	\$	3,990.40
30	2042	2043	\$	-	\$	3,990.40	\$	3,990.40
31	2043	2044	\$	-	\$	3,990.40	\$	3,990.40
32	2044	2045	\$	_	\$	3,990.40	\$	3,990.40
33	2045	2046	\$	-	\$	3,990.40	\$	3,990.40
34	2046	2047	\$		\$	3,990.40	\$	3,990.40
35	2047	2048	\$	<u> </u>	\$	3,990.40	\$	3,990.40
36	2048	2049	\$	-	\$	3,990.40	\$	3,990.40
37	2049	2050	\$		\$	3,990.40	\$	3,990.40
38	2050	2051	\$		\$	3,990.40	\$	3,990.40
39	2051	2052	\$		\$	3,990.40	\$	3,990.40
40	2052	2053	\$		\$	3,990.40	\$	3,990.40
41	2053	2054	\$		\$	2,689.42	\$	2,689.42
Total			\$	13,505.00	\$	159,616.00	\$	173,121.00





ABN 86 768 265 615

Inquiries

www.asic.gov.au/invoices 1300 300 630

TNAH CUSTODIAN PTY LTD INITIATIVE ACCOUNTING GROUP SE 2 10 LAKE KAWANA BVD BIRTINYA QLD 4575

INVOICE STATEMENT

Issue date 22 May 21

TNAH CUSTODIAN PTY LTD

ACN 163 889 334

Account No. 22 163889334

Summary

Opening Balance	\$0.00
New items	\$273.00
Payments & credits	\$0.00

T 30

=\$329

- Amounts are not subject to GST. (Treasurer's determination exempt taxes, fees and charges).
- Payment of your annual review fee will maintain your registration as an Australian company.

Transaction details are listed on the back of this page

Please pay

Immediately	\$0.00
By 22 Jul 21	\$273.00

If you have already paid please ignore this invoice statement.

- Late fees will apply if you do NOT
 - tell us about a change during the period that the law allows
 - bring your company or scheme details up to date within 28 days of the date of issue of the annual statement, or
 - pay your review fee within 2 months of the annual review date.
- Information on late fee amounts can be found on the ASIC website.





ASIC

Australian Securities & Investments Commission

PAYMENT SLIP

TNAH CUSTODIAN PTY LTD

ACN 163 889 334 Account No: 22 163889334



22 163889334

TOTAL DUE \$273.00 Immediately \$0.00 By 22 Jul 21 \$273.00

Payment options are listed on the back of this payment slip



Biller Code: 17301 **Ref:** 2291638893340





*814 129 0002291638893340 94

www.asic.gov.au/invoices

Inquiries

1300 300 630



ABN 86 768 265 615

TNAH PTY LTD
INITIATIVE ACCOUNTING GROUP
SE 2
10 LAKE KAWANA BVD BIRTINYA QLD 4575

INVOICE STATEMENT

Issue date 30 Jan 22 TNAH PTY LTD

ACN 162 152 703

Account No. 22 162152703

Summary

Opening Balance	\$0.00
New items	\$56.00
Payments & credits	\$0.00

TOTAL DUE \$56.00

- Amounts are not subject to GST. (Treasurer's determination exempt taxes, fees and charges).
- Payment of your annual review fee will maintain your registration as an Australian company.

Transaction details are listed on the back of this page

Please pay

Immediately	\$0.00
By 31 Mar 22	\$56.00

If you have already paid please ignore this invoice statement.

- · Late fees will apply if you do NOT
 - tell us about a change during the period that the law allows
 - bring your company or scheme details up to date within 28 days of the date of issue of the annual statement, or
 - pay your review fee within 2 months of the annual review date.
- Information on late fee amounts can be found on the ASIC website.





ASIC

Australian Securities & Investments Commission

PAYMENT SLIP

TNAH PTY LTD

ACN 162 152 703 Account No: 22 162152703



22 162152703

TOTAL DUE \$56.00 Immediately \$0.00 By 31 Mar 22 \$56.00

Payment options are listed on the back of this payment slip



Biller Code: 17301 Ref: 2291621527038





*814 129 0002291621527038 06

Inquires 1300 300 630

Issue date 30 Jan 22

Company Statement

Extract of particulars - s346A(1) Corporations Act 2001

CORPORATE KEY: 20876543

Check this statement carefully

You are legally obligated to ensure that all your company details listed on this company statement are complete and correct. This is required under s346C (1) and/or s346B and s346C (2) of the *Corporations Act 2001*.

You must check this statement carefully and inform ASIC of any changes or corrections immediately. Do not return this statement. You must notify ASIC within 28 days after the date of change, and within 28 days after the date of issue of your annual company statement. Late lodgement of changes will result in late fees. These requirements do not apply to the Additional company information.

ACN 162 152 703 FOR TNAH PTY LTD

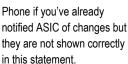
REVIEW DATE: 31 January 22

You must notify ASIC of any changes to company details — Do not return this statement



To make changes to company details or amend incorrect information

- go to www.asic.gov.au/changes
- log in to our online services and make the required updates
- first time users will need to use the corporate key provided on this company statement



Use your agent.

Ph: 1300 300 630

Company Statement

These are the current company details held by ASIC. You must check this statement carefully and inform ASIC of any changes or corrections immediately. Late fees apply. **Do not return this statement**.

1 Registered office

INITIATIVE ACCOUNTING PTY LTD SUITE 2 10 LAKE KAWANA BOULEVARD BIRTINYA QLD 4575

2 Principal place of business

13 GARDENIA CLOSE BOLWARRA HEIGHTS NSW 2320

3 Officeholders

Name: NICOLE LEANNE DEMNAR

Born: SYDNEY NSW Date of birth: 01/02/1972

Address: 13 GARDENIA CLOSE BOLWARRA HEIGHTS NSW 2320

Office(s) held: DIRECTOR, APPOINTED 31/01/2013; SECRETARY, APPOINTED 31/01/2013

Name: TERRENCE PATRICK DEMNAR

Born: BRISBANE QLD Date of birth: 29/12/1970

Address: 13 GARDENIA CLOSE BOLWARRA HEIGHTS NSW 2320

Office(s) held: DIRECTOR, APPOINTED 31/01/2013

4 Company share structure

Share class	Shares description	Number issued	Total amount paid on these shares	Total amount unpaid on these shares
ORD	ORDINARY	2	\$2.00	\$0.00

5 Members

These details continue on the next page

TNAH PTY LTD ACN 162 152 703 Page 1 of 2

Company statement continued

Name: NICOLE LEANNE DEMNAR

Address: 13 GARDENIA CLOSE BOLWARRA HEIGHTS NSW 2320

Share Class Total number held Fully paid Beneficially held
ORD 1 Yes Yes

Name: TERRENCE PATRICK DEMNAR

Address: 13 GARDENIA CLOSE BOLWARRA HEIGHTS NSW 2320

Share Class Total number held Fully paid Beneficially held
ORD 1 Yes Yes

You must notify ASIC within 28 days of the date of change, and within 28 days of the issue date of the annual company statement. Late lodgement of changes will result in late fees.

End of company statement

This concludes the information to which the company must respond (if incorrect) under s346C of the Corporations Act 2001.

Additional company information

This information is optional under the *Corporations Act 2001*. Late lodgement fees or late review fees do not apply to this information. To add, remove or change a contact address, see www.asic.gov.au/addresses.

6 Contact address for ASIC use only

Registered agent name: INITIATIVE ACCOUNTING GROUP

Registered agent number: 22813

Address: SUITE 2 10 LAKE KAWANA BOULEVARD BIRTINYA QLD 4575

TNAH PTY LTD ACN 162 152 703 Page 2 of 2

Inquires 1300 300 630

Issue date 22 May 22

Company Statement

Extract of particulars - s346A(1) Corporations Act 2001

CORPORATE KEY: 27764321

Check this statement carefully

You are legally obligated to ensure that all your company details listed on this company statement are complete and correct. This is required under s346C (1) and/or s346B and s346C (2) of the *Corporations Act 2001*.

You must check this statement carefully and inform ASIC of any changes or corrections immediately. Do not return this statement. You must notify ASIC within 28 days after the date of change, and within 28 days after the date of issue of your annual company statement. Late lodgement of changes will result in late fees. These requirements do not apply to the Additional company information.

ACN 163 889 334

FOR TNAH CUSTODIAN PTY LTD

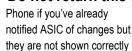
REVIEW DATE: 22 May 22

You must notify ASIC of any changes to company details — Do not return this statement



To make changes to company details or amend incorrect information

- go to www.asic.gov.au/changes
- log in to our online services and make the required updates
 first time users will need to use the corporate key provided on this company statement



Use your agent.

in this statement. Ph: 1300 300 630

Company Statement

These are the current company details held by ASIC. You must check this statement carefully and inform ASIC of any changes or corrections immediately. Late fees apply. **Do not return this statement**.

1 Registered office

INITIATIVE ACCOUNTING PTY LTD SUITE 2 10 LAKE KAWANA BOULEVARD BIRTINYA QLD 4575

2 Principal place of business

13 GARDENIA CLOSE BOLWARRA HEIGHTS NSW 2320

3 Officeholders

Name: NICOLE LEANNE DEMNAR

Born: SYDNEY NSW Date of birth: 01/02/1972

Address: 13 GARDENIA CLOSE BOLWARRA HEIGHTS NSW 2320

Office(s) held: DIRECTOR, APPOINTED 22/05/2013; SECRETARY, APPOINTED 22/05/2013

Name: TERRENCE PATRICK DEMNAR

Born: BRISBANE QLD Date of birth: 29/12/1970

Address: 13 GARDENIA CLOSE BOLWARRA HEIGHTS NSW 2320

Office(s) held: DIRECTOR, APPOINTED 22/05/2013

4 Company share structure

Share class	Shares description	Number issued	Total amount paid on these shares	Total amount unpaid on these shares
ORD	ORDINARY	2	\$2.00	\$0.00

5 Members

These details continue on the next page

Company statement continued

Name: NICOLE LEANNE DEMNAR

Address: 13 GARDENIA CLOSE BOLWARRA HEIGHTS NSW 2320

Share Class Total number held Fully paid Beneficially held
ORD 1 Yes Yes

Name: TERRENCE PATRICK DEMNAR

Address: 13 GARDENIA CLOSE BOLWARRA HEIGHTS NSW 2320

Share Class Total number held Fully paid Beneficially held
ORD 1 Yes Yes

You must notify ASIC within 28 days of the date of change, and within 28 days of the issue date of the annual company statement. Late lodgement of changes will result in late fees.

End of company statement

This concludes the information to which the company must respond (if incorrect) under s346C of the Corporations Act 2001.

Additional company information

This information is optional under the *Corporations Act 2001*. Late lodgement fees or late review fees do not apply to this information. To add, remove or change a contact address, see www.asic.gov.au/addresses.

6 Contact address for ASIC use only

Registered agent name: INITIATIVE ACCOUNTING GROUP

Registered agent number: 22813

Address: SUITE 2 10 LAKE KAWANA BOULEVARD BIRTINYA QLD 4575



LAKE HAVEN CTS 45603

Mail Address O Box 1191 /looloolaba Qld 4557

total=1327.75+1879.72=\$3,207.47

Telephone (07) 5458 4500 Fax (07) 5444 5595

> TAX INVOICE ABN 43 476 849 858

Level 1 35 Dalton Drive Maroochydore, Qld 4558

Body Corporate and Community Management Act 1997

NOTICE OF CONTRIBUTIONS

երլույուլուլովը**-իլիլ-երկ**ե

TNAH Custodian Pty Ltd as trustee for TNAH Custodian 13 Gardenia Close BOLWARRA HEIGHTS NSW 2320

Kind 22/12

Date of Notice		18 November 2021				
A/c No		44				
Lot No	44	Unit Number 44				
Contrib Ent.		263				
Interest	Ent.	349				

Body Corporate for

Totals

LAKE HAVEN CTS 45603

Account	Period	Due Date	Amount	Discount	If paid by	Net Amount
Administrative Fund	01/01/22 to 30/06/22	01/01/22	963.60	0.00		963.60
Sinking Fund	01/01/22 to 30/06/22	01/01/22	188.04	0.00		188.04
Insurance Fund	01/01/22 to 30/06/22	01/01/22	176.11	0.00		176.11
Totals (Levies include (GST)		1,327.75	0.00		\$1,327.75

(Levies include GST) GST component on levies of \$1,207.05 is \$120.70

If paying by DEFT Direct Debit, ensure payment covers amount due. Please make your cheque payable to The body corporate for, LAKE HAVEN CTS 45603 Please visit www.deft.com.au for any fees that may be applied when making payments via credit cards.

IMPORTANT NOTICE

If Levies are NOT received by the due date, any discounts will be lost and penalty interest incurred where applicable. The following arrears procedures will then apply:-

- * 1st Notice (payment not received within 10 days of Levy Notice Due Date) cost to owner \$27.50
- * 2nd Notice (payment not received within 24 days of Levy Notice Due Date) cost to owner \$38.50
- * Final Notice (payment not received within 40 days of Levy Notice Due Date) cost to owner \$60.50. If not paid within 7 days of the final notice being sent the matter may be referred to a debt collection agency at a cost to the owner in excess of \$99.00.





Biller Code: 96503

Ref: 305343113 1000 0000 442

*pre-registered bank a/c at www.deft.com.au. A surcharge may apply to credit card transactions By phone from your **Credit Card or *pre-

Pay over the Internet from your **Credit Card or

registered bank account. Call 1300 301 090 Int +612 8232 7395

*Payments by phone or internet from your cheque or savings account require registration. Please complete a Customer Initiated Direct Debit registration

form available at www.deft.com.au or call 1800 672 162 **PPOST** In person, pay by cash, cheque or EFTPOS at

billpay any Post Office in Australia. de at Australia Post will incur a \$2.75 DEFT processing fee



Contact your participating financial institution to make this payment from your cheque or savings account.



Pay by mailing this payment slip with your cheque to: **DEFT Payment Systems** GPO Box 141 Brisbane Qld 4001

> TOTAL AMOUNT DUE **DUE DATE 01/01/22**

DEFT Reference Number:

BODY CORPORATE FOR Account **LAKE HAVEN CTS 45603** ABN 43 476 849 858 44 Lot No. TNAH CUSTODIAN PTY LTD Owner

305343113 1000 0000 442

ARCHERS BODY CORPORATE M'MENT

All cheques must be made payable to: Body Corporate For Lake Haven CTS 45603 ABN 43 476 849 858

\$1,327.75



*442 305343113 10000000442

+30534311310000000442< 000132775<4+



/lail Address O Box 1191 /looloolaba Qld 4557

LAKE HAVEN CTS 45603

Telephone (07) 5458 4500 Fax (07) 5444 5595

> TAX INVOICE ABN 43 476 849 858

Level 1 35 Dalton Drive Maroochydore, Qld 4558

Body Corporate and Community Management Act 1997

NOTICE OF CONTRIBUTIONS

երրորություրի

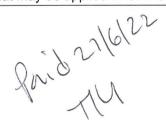
TNAH Custodian Pty Ltd as trustee for TNAH Custodian 13 Gardenia Close BOLWARRA HEIGHTS NSW 2320

Date of Notice		19 May 2022				
A/c No		44				
Lot No	44	Unit Number 44				
Contrib Ent.		263				
Interest Ent.		349				

Account	Period	Due Date	Amount	Discount	If paid by	Net Amoun
Administrative Fund	01/07/22 to 31/12/22	01/07/22	1,008.21	0.00		1,008.21
Sinking Fund	01/07/22 to 31/12/22	01/07/22	718.11	0.00		718.11
Insurance Fund	01/07/22 to 31/12/22	01/07/22	153.40	0.00		153.40

If paying by DEFT Direct Debit, ensure payment covers amount due.

Please make your cheque payable to The body corporate for, LAKE HAVEN CTS 45603 Please visit www.deft.com.au for any fees that may be applied when making payments via credit cards.





DEFT



7 Bill

Biller Code: 96503

Ref: 305343113 1000 0000 442

*pre-registered bank a/c at www.deft.com.au.

** A surcharge may apply to credit card transactions

By phone from your **Credit Card or *pre-

Contact your participating financial institution to make this payment from your cheque or savings account.

Call 1300 301 090 Int +612 8232 7395

*Payments by phone or internet from your cheque or savings account require registration. Please complete a Customer Initiated Direct Debit registration form available at www.deft.com.au or call 1300 30 10 90

registered bank account.



Pay in-store at Australia Post by cheque or EFTPOS



Pay by mailing this payment slip with your cheque to: DEFT Payment Systems GPO Box 141 Brisbane Qld 4001

ARCHERS BODY CORPORATE M'MENT

DEFT Reference Number: 305343113 1000 0000 442

Account BODY CORPORATE FOR LAKE HAVEN CTS 45603
ABN 43 476 849 858

Lot No. 44

Owner TNAH CUSTODIAN PTY LTD

All cheques must be made payable to:
Body Corporate For Lake Haven CTS 45603
ABN 43 476 849 858

TOTAL AMOUNT DUE **DUE DATE 01/07/22**

\$1,879.72



*496 305343113 10000000442

→ 002578

TNAH CUSTODIAN PTY LTD TTE 13 GARDENIA CL **BOLWARRA HEIGHTS NSW 2320**

CUSTOMER ENQUIRIES Phone: (07) 5475 7542

Email: rates@sunshinecoast.qld.gov.au

Live Chat via our website

ABN 37 876 973 913

HALF YEARLY RATE NOTICE FOR PERIOD

1 January 2022 to 30 June 2022

ISSUE DATE

25 January 2022

PROPERTY NO.

242505

VALUATION

\$34,848

PAYMENT REFERENCE NO.

DUE DATE FOR PAYMENT

101382074 25 February 2022

AMOUNT PAYABLE

\$1,171,84

PROPERTY LOCATION:

Lake Haven, 44/10 Crayfish St MOUNTAIN CREEK QLD 4557

PROPERTY DESCRIPTION:

Lot 44 SP 257700 - Lake Haven - Contribution Entitlement = 263/12566 - Interest Entitlement =

349/17526

total =1171.84+1171.30=\$2,343.14

RATES AND CHARGES	UNITS	RATE CHAI	RGED	AMOUNT
Overdue Rates and Charges General Rate - Category 29 Waste Bin - 240 Litre Brightwater Estate Landscaping Charge Heritage Levy Environment Levy Transport Levy State Emergency Management Levy: Class A Group 2	1 x 1 x 1 x 1 x 1 x	Minimur \$316.80 \$135.00 \$13.00 \$80.00 \$44.00 \$229.80	m Rate = x .5 =	0.54 762.00 158.40 67.50 6.50 40.00 22.00 114.90
TO	TAL:			\$1,171.8

Please review the enclosed Schedule of Rates to confirm your rate category. Did you know you can set up a payment arrangement to pay your rates over the 6 month rating period? Please email rates@sunshinecoast.qld.gov.au before the due date for payment to set up the arrangement.

PAYMENT OPTIONS

PROPERTY NO. 242505

TNAH CUSTODIAN PTY LTD TTE



Biller Code: Ref:

18259

101382074

Telephone & Internet Banking - BPAY®

Contact your bank or financial institution to make this payment from your cheque, savings, debit, credit card or transaction account. More info: www.bpay.com.au





Post Billpau

Pay in Person at any Post Office, Credit Card not accepted.



*214 101382074

Credit Card by Phone Phone 13 18 16 and follow the prompts



Billpay Code: 0214 1 0138 2074 MasterCard & Visa accepted

AMOUNT PAYABLE 1,171.84

> Pay using your smartphone

Download the Sniip App and scan the code to pay now.





25 February 2022

DUE DATE

Go to www.sunshinecoast.qld.gov.au, click on 'Pay and Apply' and follow the prompts



1 0138 2074 MasterCard & Visa accepted



06SCP0108

→ 002683

^{եգ}իինը հերթերգին իրի իրի իրի իրի հերթերի հերթե

TNAH CUSTODIAN PTY LTD TTE 13 GARDENIA CL **BOLWARRA HEIGHTS NSW 2320** **CUSTOMER ENQUIRIES**

Phone:

(07) 5475 7542

rates@sunshinecoast.qld.gov.au

Live Chat via our website

ABN 37 876 973 913

HALF YEARLY RATE NOTICE FOR PERIOD

1 July 2021 to 31 December 2021

ISSUE DATE

20 July 2021

PROPERTY NO.

242505

VALUATION

\$34,848

PAYMENT REFERENCE NO.

DUE DATE FOR PAYMENT

101382074

20 August 2021

AMOUNT PAYABLE

\$1,171.30

PROPERTY LOCATION:

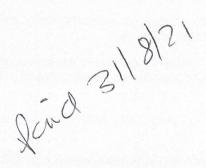
Lake Haven, 44/10 Crayfish St MOUNTAIN CREEK QLD 4557

PROPERTY DESCRIPTION:

Lot 44 SP 257700 - Lake Haven - Contribution Entitlement = 263/12566 - Interest Entitlement =

349/17526

RATES AND CHARGES	UNITS	RATE CHAI	RGED	AMOUNT
General Rate - Category 29		Minimur	m Rate =	762.00
Waste Bin - 240 Litre	1 x	\$316.80	x .5 =	158.40
Brightwater Estate Landscaping Charge	1 x	\$135.00	x .5 =	67.50
Heritage Levy	1 x	\$13.00	x .5 =	6.50
Environment Levy	1 x	\$80.00	x .5 =	40.00
Transport Levy	1 x	\$44.00	x .5 =	22.00
State Emergency Management Levy: Class A Group 2	1 x	\$229.80	x .5 =	114.90
ТО	TAL:			\$1 171 30



Please review the enclosed Schedule of Rates to confirm your rate category. Did you know you can set up a payment arrangement to pay your rates over the 6 month rating period? Please email rates@sunshinecoast.qld.gov.au before the due date for payment to set up the arrangement.

PAYMENT OPTIONS

PROPERTY NO. 242505

TNAH CUSTODIAN PTY LTD TTE



Biller Code:

18259

Ref:

101382074

Telephone & Internet Banking - BPAY®

Contact your bank or financial institution to make this payment from your cheque, savings, debit, credit card or transaction account. More info: www.bpay.com.au



If you wish to pay your rates by direct debit please contact Council for further information.



Post Billpay Pay in Person at any Post Office, Credit Card not accepted.



*214 101382074

Credit Card by Phone Phone 13 18 16 and follow the prompts

0214



Ref:

1 0138 2074 MasterCard & Visa accepted

AMOUNT PAYABLE 1.171.30

> Pay using your smartphone

Download the Sniip App and scan the code to pay now.





DUE DATE

20 August 2021

Go to www.sunshinecoast.gld.gov.au, click on 'Pay and Apply' and follow the prompts



Ref: 1 0138 2074 MasterCard & Visa accepted



06SCP0102_

RENEWAL INVITATION AND RENEWAL SCHEDULE **Rental Protection Plus**

CGU Centre 181 William Street Melbourne VIC 3000

<u> Իրկորդակակի</u> հիրկակի հուրակ NOVUS-7048357-17-Run9-ALB001-000191

13 GARDENIA CLOSE

TNAH CUSTODIAN PTY LTD ATF

(NICOLE & TERRENCE DEMNAR)

BOLWARRA HEIGHTS NSW 2320

R02

General Enquiries or Change of Details: 1300 134 256

24 Hour Claims: 1300 134 256

Page 1 of 6

Date of this notice:

16/01/22

Policy Number:

06L 1104402 08

Intermediary



Date Amount Due:

19/02/22

Your current policy expires at 4.00 p.m. on 19/02/22

Our philosophy is to provide you with cover that is easy to manage, and help ensure you get the right cover for your needs. We would just like to remind you of the many benefits we offer:

- A choice of different product options, tailored to your needs.
- Skilled, helpful customer service consultants.
- 24 hour online access.
- Easy payment methods direct debit, credit card, bill me, or cheque.
- Paperless claims.

If you have any questions about your policy, or there is something we could do to make managing your insurance even easier, you can contact us by phone on 1800 105 900, or by email via the Aon Personal Insurance website at www.aon.com.au/landlords.

IXX INSURED COPY 07

Insurer: Insurance Australia Limited ABN 11 000 016 722 AFSL 227681 trading as CGU Insurance.

WFS4933

NOVUS-7048357-17-Run9-ALB001-000191

Premium Payment



Biller Code: 30742 Ref: 06121104402085 Telephone & Internet Banking - BPAY®

Contact your bank, or financial institution to make this payment from your cheque, savings, debit or credit card or transaction account. More info: www.bpay.com.au



Billpay Code: 3020

Ref: 2211 0440 2080 1042 2327 0970

In person at any Post Office, phone 13 18 16 or go to postbillpay.com.au

POST billpay



*3020 22110440208 010422 327.09 70

[®] Registered to BPAY Pty Ltd ABN 69 079 137 518

Policy Number:

06L 1104402 08

Intermediary Details:

NAHC 1306568

Date Amount Due:

19/02/22

Amount Due:

\$327.09 🗸

CGU0210 REV5 11/14

Transactions: 44/10 Crayfish Street, Mountain Creek - T & N Growth Fund

Date Range: 01/07/2021 to 30/06/2022

44/10 Crayfish Street, Mountain Creek

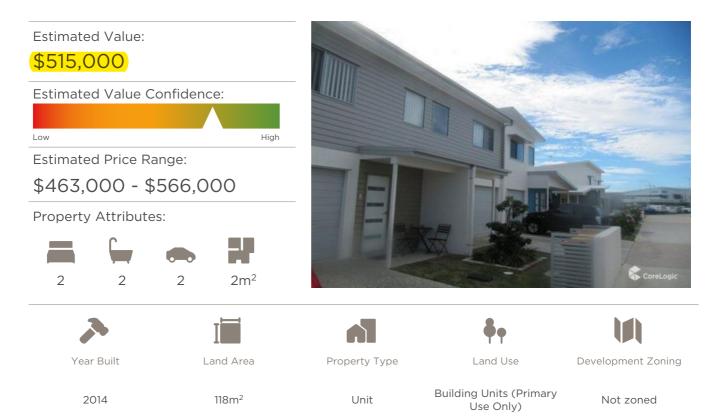
	Date	Narrative	Debit		Credit	Balance	Quantity
44/10 Crayfish Street, M				•	0.00	0.00.0	
01/07/2021	Opening Balance	٨	226 52	\$	0.00	0.00 Cr	
05/07/2021	Debit Interest to 4/07/2021	\$	236.52			\$ 236.52 Dr	
05/07/2021	Debit Interest to 4/07/2021	\$	1,102.44			\$ 1,338.96 Dr	
04/08/2021	Debit Interest to 3/08/2021	\$	1,065.03			\$ 2,403.99 Dr	
04/08/2021	Debit Interest to 3/08/2021	\$	228.43			\$ 2,632.42 Dr	
06/09/2021	Debit Interest to 5/09/2021	\$	1,169.29			\$ 3,801.71 Dr	
06/09/2021	Debit Interest to 5/09/2021	\$	250.72			\$ 4,052.43 Dr	
05/10/2021	Debit Interest to 4/10/2021	\$	219.95			\$ 4,272.38 Dr	
05/10/2021	Debit Interest to 4/10/2021	\$	1,026.09			\$ 5,298.47 Dr	
04/11/2021	Debit Interest to 3/11/2021	\$	1,059.26			\$ 6,357.73 Dr	
04/11/2021	Debit Interest to 3/11/2021	\$	227.00			\$ 6,584.73 Dr	
06/12/2021	Debit Interest to 5/12/2021	\$	1,127.67			\$ 7,712.40 Dr	
06/12/2021	Debit Interest to 5/12/2021	\$	241.59			\$ 7,953.99 Dr	
04/01/2022	Debit Interest to 3/01/2022	\$	1,020.29			\$ 8,974.28 Dr	
04/01/2022	Debit Interest to 3/01/2022	\$	218.52			\$ 9,192.80 Dr	
04/02/2022	Debit Interest to 3/02/2022	\$	233.03			\$ 9,425.83 Dr	
04/02/2022	Debit Interest to 3/02/2022	\$	1,088.33			\$ 10,514.16 Dr	
04/03/2022	Debit Interest to 3/03/2022	\$	981.22			\$ 11,495.38 Dr	
04/03/2022	Debit Interest to 3/03/2022	\$	210.03			\$ 11,705.41 Dr	
04/04/2022	Debit Interest to 3/04/2022	\$	231.93			\$ 11,937.34 Dr	
04/04/2022	Debit Interest to 3/04/2022	\$	1,083.84			\$ 13,021.18 Dr	
04/05/2022	Debit Interest to 3/05/2022	\$	1,046.93			\$ 14,068.11 Dr	
04/05/2022	Debit Interest to 3/05/2022	\$	223.96			\$ 14,292.07 Dr	
06/06/2022	Debit Interest to 5/06/2022	\$	1,180.18			\$ 15,472.25 Dr	
06/06/2022	Debit Interest to 5/06/2022	\$	252.39			\$ 15,724.64 Dr	
Total 44/10 Crayfish Str	eet, Mountain Cree	k \$	15,724.64	\$	0.00	\$ 15,724.64 Dr	
Total 44/10 Crayfish Street,	Mountain Creek	\$	15,724.64	\$	0.00	\$ 15,724.64 Dr	

IntelliVal Automated Valuation Estimate



Prepared on 19 October 2022

44/10 Crayfish Street Mountain Creek QLD 4557



Sales History

Sale Date	Sale Price	Sale Type
21 Jun 2013	\$349,000	Normal Sale

Estimated Value as at 17 October 2022. An automated valuation model estimate (Estimated Value) is a statistically derived estimate of the value of the subject property. An Estimated Value must not be relied upon as a professional valuation or an accurate representation of the market value of the subject property as determined by the valuer.

For further information about confidence levels, please refer to the end of this document.

CoreLogic*

44/10 Crayfish Street Mountain Creek QLD 4557

Prepared on 19 October 2022

Location Highlights













Queensland Titles Registry Pty Ltd ABN 23 648 568 101

Title Reference:	50938839
Date Title Created:	28/01/2014
Previous Title:	50914472

ESTATE AND LAND

Estate in Fee Simple

LOT 44 SURVEY PLAN 257700

Local Government: SUNSHINE COAST

COMMUNITY MANAGEMENT STATEMENT 45603

REGISTERED OWNER

Dealing No: 715650156 12/03/2014

TNAH CUSTODIAN PTY LTD A.C.N. 163 889 334

TRUSTEE

UNDER INSTRUMENT 715650156

EASEMENTS, ENCUMBRANCES AND INTERESTS

- Rights and interests reserved to the Crown by Deed of Grant No. 12990012 (POR 367)
- COVENANT No 713508302 08/10/2010 at 14:46 SUNSHINE COAST REGIONAL COUNCIL
- MORTGAGE No 715650157 12/03/2014 at 13:37
 AMP BANK LIMITED A.C.N. 081 596 009

ADMINISTRATIVE ADVICES

NIL

UNREGISTERED DEALINGS

NIL

Caution - Charges do not necessarily appear in order of priority

** End of Current Title Search **



MacroLend Pty Ltd ACN 122 386 109 PO Box 1577 Mooloolaba, Qld 4557

Australia

Taxation Statement

1/07/2021 to 30/06/2022

Name: TNAH Pty Ltd ATF T and N Growth Fund
Address: 13 Gardenia Close, Bolwarra Heights NSW 2320

Account #: T&N-01-70

Date	Reference	Interest Earned	Tax Withheld	Interest Paid	Principal	Ending Balance
1/07/2021	Balance Brought Fwd					\$70,000.00
30/09/2021	Quarterly Interest Q3	2,999.45	0.00	\$0.00		\$72,999.45
02/11/2021	Q3 Payment 15%			\$449.92	\checkmark	\$72,549.53
12/11/2021	Q3 Payment 15%			\$449.92	\checkmark	\$72,099.61
17/11/2021	Q3 Payment 15%			\$449.92		\$71,649.69
23/11/2021	Q3 Payment 15%			\$449.92	1	\$71,199.77
30/11/2021	Q3 Payment 15%			\$449.92	1	\$70,749.85
07/12/2021	Q3 Payment 25%			\$749.86		\$69,999.99
31/12/2021	Quarterly Interest Q4	2,999.45	0.00	\$0.00		\$72,999.44
16/03/2022	Q4 Payment 25%			\$749.86	\checkmark	\$72,249.58
31/03/2022	Quarterly Interest Q1	3,028.54	0.00	\$0.00		\$75,278.12
23/06/2021	Q4 Payment 15%			\$449.92	\checkmark	\$74,828.20
30/06/2022	Quarterly Interest Q2	3,171.49	0.00	\$0.00		\$77,999.69
TOTALS		\$12,198.93	\$0.00	\$4,199.23	\$0.00	\$77,999.69

+2,966.85 (Jun 21 interest received) =\$7,166.09 (total int paid out)

interest earned in 2022 =12,198.93 less amt paid out =4,199.23 less rounding =-0.01 amt reinvested =\$7,999.69

interest income per TB =7,999.69+7,166.09=\$15,165.78 ✓



enquiries 1800 806 310

account name TNAH PTY LTD ATF T & N GROWTH FUND account no. 962993226

transaction

description

debits

credits

balance

CLOSING BALANCE AS AT 30 JUN 22

15,555.73

19,247.57

54,879.70



* Stepped interest rates for the period 1 January to 16 June: balances \$0.00 to \$4,999.99 earned 0.00% balances \$5,000.00 and above earned 0.00%pa (167 days); 17 June to 30 June: balances \$0.00 to \$4,999.99 earned 0.25% balances \$5,000.00 and above earned 0.25% pa (14 days)



from 31 Dec 21 to 30 Jun 22



Macquarie Cash Management Account

enquiries 1800 806 310

	transaction	description	debits	credits	balance
03.06.22	Direct debit	TNAH PTY LTD ACN AMP A/c Mgmt Fee	10.00		55,619.30
03.06.22	Direct debit	TNAH PTY LTD ACN AMP A/c Mgmt Fee	10.00		55,609.30
06.06.22	Deposit	QUICKSUPER QUICKSPR3222379010		269.21	55,878.51
06.06.22	Direct debit	TNAH PTY LTD ACN	330.88		55,547.63
06.06.22	Direct debit	TNAH PTY LTD ACN	1,482.15		54,065.48
06.06.22	Direct debit	TAL Life Limited 1457757-C1852430	147.15		53,918.33
10.06.22	Deposit	QUICKSUPER QUICKSPR3226038854	300	1,324.12	55,242.45
13.06.22	Deposit	QUICKSUPER QUICKSPR3227510069		269,21	55,511.66
13.06.22	Funds transfer	TRANSACT FUNDS TFR TO INITIATIVE GROUP P	280.50	203,21	55,231.16
15.06.22	Deposit	PRECISION CH PASCH2206090007717	200.00	29.08	,
20.06.22	Deposit	QUICKSUPER QUICKSPR3232587997		269.21	55,260.24
21.06.22	Deposit	PRECISION CH PASCH2206160006721		1,000.00-00.00 (100.00 100 100 100 100 100 100 100 100 1	55,529.45
23.06.22	Deposit	MacroLendPtyLtd Q4-21 ML Interest		40.39	55,569.84
27.06.22	Deposit	QUICKSUPER QUICKSPR3237759645		449.92	56,019.76
27.06.22	BPAY			262.58	56,282.34
		BPAY TO DEFT PAYMENTS	1,879.72		54,402.62
28.06.22	Deposit	LHPM NRAS TRUST LHPM PMT CRAYFISH4		197.03	54,599.65
30.06.22	Interest	MACQUARIE CMA INTEREST PAID*		5.29	54,604.94
30.06.22	Deposit	QUICKSUPER QUICKSPR3240610670		274.76	54,879.70



enquiries 1800 806 310



	transaction	description	debits	credits	balance
28.03.22	BPAY	BPAY TO ASIC	56.00		52,246.25
04.04.22	Direct debit	TNAH PTY LTD ACN AMP A/c Mgmt Fee	10.00		52,236.25
04.04.22	Direct debit	TNAH PTY LTD ACN	330.88		51,905.37
04.04.22	Direct debit	TNAH PTY LTD ACN AMP A/c Mgmt Fee	10.00		51,895.37
	Direct debit	TNAH PTY LTD ACN	1,482.15		50,413.22
04.04.22	Direct debit	TAL Life Limited 1457757-C0633179	147.15		50,266.07
04.04.22	Deposit	QUICKSUPER QUICKSPR3183396563	9	269.21	50,535.28
11.04.22	Deposit	QUICKSUPER QUICKSPR3183396564		500.00	51,035.28
11.04.22		QUICKSUPER QUICKSPR3183396565		269.21	51,304.49
11.04.22	Deposit	QUICKSUPER QUICKSPR3188276388		269.21	51,573.70
19.04.22	Deposit	PRECISION CH PASCH2204130003952		150.89	51,724.59
20.04.22	Deposit	QUICKSUPER QUICKSPR3190149038		1,117.89	52,842.48
21.04.22	Deposit	QUICKSUPER QUICKSPR3192670863		258.14	53,100.62
26.04.22	Deposit			1,610.38	54,711.00
28.04.22	Deposit	LHPM NRAS TRUST LHPM PMT CRAYFISH4		289.13	55,000.13
02.05.22	Deposit	QUICKSUPER QUICKSPR3197078396	10.00		54,990.13
03.05.22	Direct debit	TNAH PTY LTD ACN AMP A/c Mgmt Fee	10.00		54,980.13
03.05.22	Direct debit	TNAH PTY LTD ACN AMP A/c Mgmt Fee	330.88		54,649.25
04.05.22	Direct debit	TNAH PTY LTD ACN	1,482.15		53,167.10
04.05.22	Direct debit	TNAH PTY LTD ACN			53,019.95
04.05.22	Direct debit	TAL Life Limited 1457757-C1222925	147.15	258.14	53,278.09
09.05.22	Deposit	QUICKSUPER QUICKSPR3202094832		269.21	53,547.30
16.05.22	Deposit	QUICKSUPER QUICKSPR3207316945		40.39	53,587.69
16.05.22	Deposit	PRECISION CH PASCH2205110003087		400000000 10	54,042.02
18.05.22	Deposit	QUICKSUPER QUICKSPR3209051824		454.33	
23.05.22	Deposit	QUICKSUPER QUICKSPR3212194968		269.21	54,311.23
30.05.22	Deposit	QUICKSUPER QUICKSPR3217195648		269.21	54,580.44
30.05.22	Deposit	LHPM NRAS TRUST LHPM PMT CRAYFISH4		1,048.86	55,629.30

enquiries 1800 806 310

31.01.22 Deposit QUICKSUPER QUICKSPR3134281321 269.21 03.02.22 Direct debit TNAH PTY LTD ACN AMP A/c Mgmt Fee 10.00	52,042.30 52,311.51
03.02.22 Direct debit TNAH PTY LTD ACN AMP A/c Mgmt Fee 10.00 03.02.22 Direct debit TNAH PTY LTD ACN AMP A/c Mgmt Fee 10.00	52,311.51
03.02.22 Direct debit TNAH PTY LTD ACN AMP A/c Mgmt Fee 10.00	
	52,301.51
04 02 22 Direct debit TNAH PTY LTD ACN 330 88	52,291.51
OT.UZ.ZZ DIIGOLUGUIL HVAITETT LID AUN 000.00	51,960.63
04.02.22 Direct debit TNAH PTY LTD ACN 1,482.15	50,478.48
04.02.22 Direct debit TAL Life Limited 1457757-B9475008 133.65	50,344.83
07.02.22 Deposit QUICKSUPER QUICKSPR3139227853 264.05	50,608.88
14.02.22 Deposit QUICKSUPER QUICKSPR3144108121 269.22	50,878.10
16.02.22 BPAY BPAY TO CGU INSUR 327.09	50,551.01
21.02.22 Deposit QUICKSUPER QUICKSPR3149069222 269.21	50,820.22
21.02.22 Deposit QUICKSUPER QUICKSPR3149070181 233.75	51,053.97
23.02.22 BPAY BPAY TO SUNSHINE COAST CNCL 1,171.84	49,882.13
28.02.22 Deposit QUICKSUPER QUICKSPR3153947077 269.21	50,151.34
28.02.22 Deposit LHPM NRAS TRUST LHPM PMT CRAYFISH4 1,489.33	51,640.67
03.03.22 Direct debit TNAH PTY LTD ACN AMP A/c Mgmt Fee 10.00	51,630.67
03.03.22 Direct debit TNAH PTY LTD ACN AMP A/c Mgmt Fee 10.00	51,620.67
04.03.22 Direct debit TNAH PTY LTD ACN 330.88	51,289.79
04.03.22 Direct debit TNAH PTY LTD ACN 1,482.15	49,807.64
04.03.22 Direct debit TAL Life Limited 1457757-C0049787 133.65	49,673.99
07.03.22 Deposit QUICKSUPER QUICKSPR3159135692 269.21	49,943.20
14.03.22 Deposit QUICKSUPER QUICKSPR3163975821 269.21	50,212.41
15.03.22 Deposit QUICKSUPER QUICKSPR3164870120 690.23	50,902.64
16.03.22 Deposit MacroLendPtyLtd Q4-21 ML Interest 749.86	51,652.50
24.03.22 Deposit QUICKSUPER QUICKSPR3171450109 227.16	51,879.66
28.03.22 Deposit QUICKSUPER QUICKSPR3173688169 269.21	52,148.87
28.03.22 Deposit LHPM NRAS TRUST LHPM PMT CRAYFISH4 153.38	52,302.25

A3



Macquarie Cash Management Account

MACQUARIE BANK LIMITED

ABN 46 008 583 542

AFSL 237502

enquiries 1800 806 310 transact@macquarie.com www.macquarie.com.au

> GPO Box 2520 Sydney, NSW 2001

1 Shelley Street Sydney, NSW 2000

ելիիլակրիիիիի-իկիլիուսուդավետ

TNAH PTY LTD 13 GARDENIA CLOSE **BOLWARRA HEIGHTS NSW 2320**

account balance \$54,879.70

as at 30 Jun 22

account name TNAH PTY LTD ATF T & N GROWTH FUND account no. 962993226

	transaction	description	debits	credits	balance
31.12.21	1	OPENING BALANCE			51,187.86
04.01.22	Deposit	QUICKSUPER QUICKSPR3116937570		269.21	51,457.07
04.01.22	Direct debit	TNAH PTY LTD ACN AMP A/c Mgmt Fee	10.00		51,447.07
04.01.22	Direct debit	TNAH PTY LTD ACN	330.88		51,116.19
04.01.22	Direct debit	TNAH PTY LTD ACN AMP A/c Mgmt Fee	10.00		51,106.19
04.01.22	Direct debit	TNAH PTY LTD ACN	1,482.15		49,624.04
05.01.22	Deposit	QUICKSUPER QUICKSPR3117816318		522.50	50,146.54
05.01.22	Direct debit	TAL Life Limited 1457757-B8827756	133.65		50,012.89
10.01.22	Deposit	QUICKSUPER QUICKSPR3120593148		247.07	50,259.96
17.01.22	Deposit	QUICKSUPER QUICKSPR3125332030		258.14	50,518.10
24.01.22	Deposit	QUICKSUPER QUICKSPR3129999059		269.21	50,787.31
25.01.22	Deposit	PRECISION CH PASCH2201200014118		206.13	50,993.44

how to make a transaction

online

Log in to www.macquarie.com.au/personal

by phone

Call 133 275 to make a phone transaction

transfers from another bank account

Transfer funds from another bank to this account: BSB 182 512

ACCOUNT NO. 962993226

deposits using BPay

From another bank



Biller code: 667022 Ref: 962 993 226

continued on next



enquiries 1800 806 310

	transaction	description	debits	credits	balance
30.11.21	Deposit	MacroLendPtyLtd Q3-21 ML Interest		449.92	50,696.69
03.12.21	Direct debit	TNAH PTY LTD ACN AMP A/c Mgmt Fee	10.00		50,686.69
03.12.21	Direct debit	TNAH PTY LTD ACN AMP A/c Mgmt Fee	10.00		50,676.69
06.12.21	Direct debit	TNAH PTY LTD ACN	330.88		50,345.81
06.12.21	Direct debit	TNAH PTY LTD ACN	1,482.15		48,863.66
06.12.21	Direct debit	TAL Life Limited 1457757-B8237212	133.65		48,730.01
07.12.21	Deposit	MacroLendPtyLtd Q3-21 ML Interest		749.86	49,479.87
08.12.21	Deposit	QUICKSUPER QUICKSPR3101380050		269.21	49,749.08
13.12.21	Deposit	QUICKSUPER QUICKSPR3104144572		269.21	50,018.29
20.12.21	Deposit	QUICKSUPER QUICKSPR3108876454		269.21	50,287.50
21.12.21	Deposit	QUICKSUPER QUICKSPR3109773289		438.63	50,726.13
22.12.21	Deposit	QUICKSUPER QUICKSPR3110545862		778.71	51,504.84
22.12.21	ВРАҮ	BPAY TO DEFT PAYMENTS	1,327.75		50,177.09
29.12.21	Deposit	QUICKSUPER QUICKSPR3113868346		269.21	50,446.30
31.12.21	Deposit	LHPM NRAS TRUST LHPM PMT CRAYFISH4		741.56	51,187.86

enquiries 1800 806 310

	transaction	description	debits	credits	balance
28.09.21	Deposit	LHPM NRAS TRUST LHPM PMT CRAYFISH4		554.29	47,013.70
04.10.21	Deposit	QUICKSUPER QUICKSPR3057522201		269.21	47,282.91
05.10.21	Direct debit	TNAH PTY LTD ACN AMP A/c Mgmt Fee	10.00		47,272.91
05.10.21	Direct debit	TNAH PTY LTD ACN	330.88		46,942.03
05.10.21	Direct debit	TNAH PTY LTD ACN AMP A/c Mgmt Fee	10.00		46,932.03
05.10.21	Direct debit	TNAH PTY LTD ACN	1,482.15		45,449.88
05.10.21	Direct debit	TAL Life Limited 1457757-B7002159	133.65		45,316.23
11.10.21	Deposit	QUICKSUPER QUICKSPR3061829320		269.21	45,585.44
18.10.21	Deposit	QUICKSUPER QUICKSPR3066682728		258.14	45,843.58
25.10.21	Deposit	QUICKSUPER QUICKSPR3071137320		269.21	46,112.79
25.10.21	Deposit	PRECISION CH PASCH2110200005450		295.69	46,408.48
29.10.21	Deposit	LHPM NRAS TRUST LHPM PMT CRAYFISH4		1,048.86	47,457.34
01.11.21	Deposit	QUICKSUPER QUICKSPR3075673562		269.21	47,726.55
02.11.21	Deposit	MacroLendPtyLtd Q3-21 ML Interest		449.92	48,176.47
03.11.21	Direct debit	TNAH PTY LTD ACN AMP A/c Mgmt Fee	10.00		48,166.47
03.11.21	Direct debit	TNAH PTY LTD ACN AMP A/c Mgmt Fee	10.00		48,156.47
04.11.21	Direct debit	TNAH PTY LTD ACN	330.88		47,825.59
04.11.21	Direct debit	TNAH PTY LTD ACN	1,482.15		46,343.44
04.11.21	Direct debit	TAL Life Limited 1457757-B7616533	133.65		46,209.79
08.11.21	Deposit	QUICKSUPER QUICKSPR3080211516		269.21	46,479.00
12.11.21	Deposit	MacroLendPtyLtd Q3-21 ML Interest		449.92	46,928.92
15.11.21	Deposit	QUICKSUPER QUICKSPR3085184576		269.21	47,198.13
17.11.21	Deposit	MacroLendPtyLtd Q3-21 ML Interest		449.92	47,648.05
22.11.21	Deposit	QUICKSUPER QUICKSPR3089834059		269.21	47,917.26
23.11.21	Deposit	MacroLendPtyLtd Q3-21 ML Interest		449.92	48,367.18
29.11.21	Deposit	QUICKSUPER QUICKSPR3094461327		269.21	48,636.39
29.11.21	Deposit	LHPM NRAS TRUST LHPM PMT CRAYFISH4		1,610.38	50,246.77



enquiries 1800 806 310

	transaction	description	debits	credits	balance
26.07.21	Deposit	QUICKSUPER QUICKSPR3012542637		269.21	58,821.74
28.07.21	Deposit	LHPM NRAS TRUST LHPM PMT CRAYFISH4		546.86	59,368.60
02.08.21	Deposit	QUICKSUPER QUICKSPR3017023217		269.21	59,637.81
03.08.21	Direct debit	TNAH PTY LTD ACN AMP A/c Mgmt Fee	10.00		59,627.81
03.08.21	Direct debit	TNAH PTY LTD ACN AMP A/c Mgmt Fee	10.00		59,617.81
04.08.21	Direct debit	TNAH PTY LTD ACN	330.88		59,286.93
04.08.21	Direct debit	TNAH PTY LTD ACN	1,482.15		57,804.78
04.08.21	Direct debit	TAL Life Limited 1457757-B5742639	1,587.49		56,217.29
09.08.21	Deposit	QUICKSUPER QUICKSPR3021521983		269.21	56,486.50
16.08.21	Deposit	QUICKSUPER QUICKSPR3026190137		269.21	56,755.71
23.08.21	Deposit	QUICKSUPER QUICKSPR3030700952		269.00	57,024.71
30.08.21	Deposit	QUICKSUPER QUICKSPR3035003276		269.21	57,293.92
30.08.21	Deposit	LHPM NRAS TRUST LHPM PMT CRAYFISH4		1,048.86	58,342.78
01.09.21	Deposit	NAHC LTD 1-KID-135		2,817.65	61,160.43
01.09.21	BPAY	BPAY TO SUNSHINE COAST CNCL	1,171.30		59,989.13
03.09.21	Direct debit	TNAH PTY LTD ACN AMP A/c Mgmt Fee	10.00		59,979.13
03.09.21	Direct debit	TNAH PTY LTD ACN AMP A/c Mgmt Fee	10.00		59,969.13
06.09.21	Deposit	QUICKSUPER QUICKSPR3039762761		269.21	60,238.34
06.09.21	Direct debit	TNAH PTY LTD ACN	330.88		59,907.46
06.09.21	Direct debit	TNAH PTY LTD ACN	1,482.15		58,425.31
06.09.21	Direct debit	TAL Life Limited 1457757-B6407791	1,587.49		56,837.82
07.09.21	Direct debit	ZURICH LIFE 2217043 3L06092021	3,488.45		53,349.37
07.09.21	Direct debit	ZURICH LIFE 8217043 3L06092021	6,516.12		46,833.25
09.09.21	Direct debit	AIA AUSTRALIA . 68527883 08/09/21	1,181.47		45,651.78
13.09.21	Deposit	QUICKSUPER QUICKSPR3044144135		269.21	45,920.99
20.09.21	Deposit	QUICKSUPER QUICKSPR3048768638		269.21	46,190.20
27.09.21	Deposit	QUICKSUPER QUICKSPR3052865926		269.21	46,459.41
					



MACQUARIE BANK LIMITED

ABN 46 008 583 542

AFSL 237502

enquiries 1800 806 310 transact@macquarie.com www.macquarie.com.au

> GPO Box 2520 Sydney, NSW 2001

- ԿլիլերՈՍիրեր-վիեկվիթի-իկիլիրի--------դրեսվիժՈւ

017

7 29580

TNAH PTY LTD 13 GARDENIA CLOSE BOLWARRA HEIGHTS NSW 2320 1 Shelley Street Sydney, NSW 2000

account balance \$51,187.86

as at 31 Dec 21

account name TNAH PTY LTD ATF T & N GROWTH FUND account no. 962993226

	transaction	description	debits	credits	balance
30.06.21		OPENING BALANCE			58,502.40
05.07.21	Deposit	QUICKSUPER QUICKSPR2998824315		230.39	58,732.79
05.07.21	Direct debit	TNAH PTY LTD ACN AMP A/c Mgmt Fee	10.00		58,722.79
05.07.21	Direct debit	TNAH PTY LTD ACN	330.88		58,391.91
05.07.21	Direct debit	TNAH PTY LTD ACN AMP A/c Mgmt Fee	10.00		58,381.91
05.07.21	Direct debit	TNAH PTY LTD ACN	1,482.15		56,899.76
05.07.21	Direct debit	TAL Life Limited 1457757-B5137122	1,587.49		55,312.27
12.07.21	Deposit	QUICKSUPER QUICKSPR3003506513		250.18	55,562.45
13.07.21	Deposit	MacroLendPtyLtd Jun21 ML Interest		2,966.85	58,529.30
13.07.21	BPAY	BPAY TO ASIC	273.00		58,256.30
19.07.21	Deposit	QUICKSUPER QUICKSPR3008172745		262.54	58,518.84
22.07.21	Deposit	PRECISION CH PASCH2107190002125		33.69	58,552.53

how to make a transaction

online

Log in to www.macquarie.com.au/personal

by phone

Call 133 275 to make a phone transaction

transfers from another bank account
Transfer funds from another bank to this account:

BSB 182 512

ACCOUNT NO. 962993226

deposits using BPay From another bank



Biller code: 667022 Ref: 962 993 226

continued on next

River East Financial Ltd Level 2, 6 Clayton Street Newmarket, Auckland 1023 New Zealand



REF Statement 2021-Jul-01 to 2022-Jun-30

TNAH Pty Ltd ATF T & N Growth Fund 13 Gardenia Close Bolwarra Heights NSW 2320 Australia Client #304
FROM TO PAGE
2021-Jul-01 2022-Jun-30 1

Account # 304-406: ERP Account AUD

DATE DESCRIPTION TRANSFER ACCT WITHDRAWAL DEPOSIT BALANCE

2021-Jul-01 Beginning Balance 2002,000,000

2022-Jun-30 Ending Balance 200,000,000

REF does not provide tax advice. It's your responsibility to seek advice from a licensed tax professional on your foreign financial account.

Your REF statement only provides a total for each individual account; it does not provide a grand total of all your combined accounts.





→ 008406 017 ANZ

TNAH PTY LTD <T & N GROWTH FUND A/C> 13 GARDENIA CLOSE BOLWARRA HEIGHTS NSW 2320

NEED ASSISTANCE?



shareholder.anz.com anzshareregistry@computershare.com.au



Computershare Investor Services Pty Limited GPO Box 2975 Melbourne Victoria 3001 Australia



1800 113 399 (within Australia) 0800 174 007 (within New Zealand) +61 3 9415 4010 (outside Australia)

Holder Identification Number (HIN)

X 0067172043

Share Class Record Date **DRP Election Date** Allocation Date TFN/ABN

Ordinary 12 November 2019 13 November 2019 18 December 2019 Quoted

DIVIDEND REINVESTMENT PLAN (DRP) ADVICE

DRP transaction details relating to ANZ's Final Dividend of A\$0.80 per share for the year ended 30 September 2019 are set out below.

FRANKING **FRANKED UNFRANKED** NET **PARTICIPATING** CREDIT SHARES **AMOUNT AMOUNT AMOUNT** A\$327.20 A\$98.16 A\$98.16 A\$229.04 409

Credit balance brought forward in your DRP account:

Total available for reinvestment:

Amount applied to the allocation of 13 shares at A\$25.03 each:

Credit balance carried forward in your DRP account:

A\$17.12 A\$344.32

A\$325.39

A\$18.93

The dividend is 70% franked at the Australian company tax rate of 30%. The unfranked portion of the dividend is declared to be conduit foreign

A NZ Imputation Credit of NZ\$36.81 has been attached to the above dividend. For NZ taxpayers, your NZ gross income will include the aggregate of the Net Amount and the NZ Imputation Credit which should be included in your income tax return.

Shareholders should obtain their own professional advice on the tax implications of the dividend and retain this document to assist in tax return preparation.

SHAREHOLDING



Number of shares held:

New DRP shares:

409 13

SHARES NOW HELD:

422



Dividend Reinvestment Plan (DRP)	
Residual amount carried forward from 3 July 2019	\$21.45
Dividend amount participating in the DRP	\$339.47
Total amount for reinvestment	\$360.92
13 ordinary share/s allotted @ \$25.79 per share	\$335.27
Residual amount to be carried forward to the next dividend	\$25.65

Date	Transaction description	Debits \$	Credits \$	Balance \$
03/05/2022	Account Management Fee		10.00	215,153.75 dr
03/05/2022	Account Management Fee	10.00		215,163.75 dr
04/05/2022	Debit Interest to 3/05/2022	1,046.93		216,210.68 dr
04/05/2022	Payment Direct Debit		1,482.15	214,728.53 dr
03/06/2022	Account Management Fee		10.00	214,718.53 dr
05/06/2022	Account Management Fee	10.00		214,728.53 dr
06/06/2022	Debit Interest to 5/06/2022	1,180.18		215,908.71 dr
06/06/2022	Payment Direct Debit		1,482.15	214,426.56 dr
	Closing balance			214,426.56 dr
Total		\$6,460.79	\$8,952.90	\$214,426.56 dr

Interest details

Interest period	Interest earned	Interest charged
This financial year	\$0.00	\$12,950.57
This statement period	\$0.00	\$6,400.79

Interest rates for your loan account for this period

Effective date	Interest rate p.a.
01/01/2022	5.92%
16/05/2022	6.17%
20/06/2022	6.67%

Reference Rate and Margin

Reference Rate name	Reference Rate (pa)	Margin (pa)
SMSF Reference Rate	6.67%	+0.00%

[•] This is the reference rate and margin that applied on the date we prepared this statement. For more details about the current reference rates, visit amp.com.au/bankreferencerate or call us.

If you want to dispute any transactions on your account

You should always check the transactions on your statement to make sure they're correct. If you'd like to dispute a transaction free of charge, contact us at **info@ampbanking.com.au** or on 13 30 30. You can also refer to our **Account access and operating terms and conditions**. It outlines our internal dispute resolution process and includes other details about using your account. You can get a copy at **amp.com.au/bankterms** or by calling us.

Dispute Resolution

We have a free dispute resolution mechanism that covers complaints you may have. You can access this by lodging a complaint at **amp.com.au/support/complaints**, by calling us or by writing to us at AMP Bank, Locked Bag 5059, Parramatta NSW 2124. We are also a member of the Australian Financial Complaints Authority, a free dispute resolution service.



1 July 2022

Եվիհրակոնթիկիկիկիկիկիկիակիսկիսութիկի

TNAH Pty Ltd ACN 162 152 703 ATF T & N Growth Fund 13 Gardenia Close Bolwarra Heights NSW 2320

Your contacts

E info@ampbanking.com.au

w amp.com.au

T 13 30 30 F 1300 555 503

AMP Bank

Reply Paid 79702 Parramatta NSW 2124

Account details

939 200 398252346 ACCOUNT NUMBER 398252346

AMP SuperEdge Variable Rate Loan - Principal & Interest

Account summary

Account name	TNAH Pty Ltd ACN 162 152 703 ATF T & N Growth Fund 🗸	
Statement period	1 January 2022 - 30 June 2022	
Statement number	17	

Transaction details

Date	Transaction description	Debits \$	Credits \$	Balance \$
	Opening balance			216,918.67 dr
03/01/2022	Account Management Fee	10.00		216,928.67 dr
04/01/2022	Debit Interest to 3/01/2022	1,020.29		217,948.96 dr
04/01/2022	Payment Direct Debit		1,482.15	216,466.81 dr
04/01/2022	Account Management Fee		10.00	216,456.81 dr
03/02/2022	Account Management Fee		10.00	216,446.81 dr
03/02/2022	Account Management Fee	10.00		216,456.81 dr
04/02/2022	Debit Interest to 3/02/2022	1,088.33		217,545.14 dr
04/02/2022	Payment Direct Debit		1,482.15	216,062.99 dr
03/03/2022	Account Management Fee		10.00	216,052.99 dr
03/03/2022	Account Management Fee	10.00		216,062.99 dr
04/03/2022	Debit Interest to 3/03/2022	981.22		217,044.21 dr
04/03/2022	Payment Direct Debit		1,482.15	215,562.06 dr
03/04/2022	Account Management Fee	10.00		215,572.06 dr
04/04/2022	Debit Interest to 3/04/2022	1,083.84		216,655.90 dr
04/04/2022	Payment Direct Debit		1,482.15	215,173.75 dr
04/04/2022	Account Management Fee		10.00	215,163.75 dr

Date	Transaction description	Debits \$	Credits \$	Balance \$
03/11/2021	Account Management Fee		10.00	217,686.04 dr
03/11/2021	Account Management Fee	10.00		217,696.04 dr
04/11/2021	Debit Interest to 3/11/2021	1,059.26		218,755.30 dr
04/11/2021	Payment Direct Debit		1,482.15	217,273.15 dr
03/12/2021	Account Management Fee		10.00	217,263.15 dr
05/12/2021	Account Management Fee	10.00		217,273.15 dr
06/12/2021	Debit Interest to 5/12/2021	1,127.67		218,400.82 dr
06/12/2021	Payment Direct Debit		1,482.15	216,918.67 dr
	Closing balance			216,918.67 dr
Total		\$6,609.78	\$8,952.90	\$216,918.67 dr

Interest details

Interest period	Interest earned	Interest charged
This financial year	\$0.00	\$6,549.78
This statement period	\$0.00	\$6,549.78

Interest rates for your loan account for this period

Effective date	Interest rate p.a.
01/07/2021	5.92%

Reference Rate and Margin

Reference Rate name	Reference Rate (pa)	Margin (pa)
SMSF Reference Rate	5.92%	+0.00%

[•] This is the reference rate and margin that applied on the date we prepared this statement. For more details about the current reference rates, visit **amp.com.au/bankreferencerate** or call us.

If you want to dispute any transactions on your account

You should always check the transactions on your statement to make sure they're correct. If you'd like to dispute a transaction free of charge, contact us at **info@ampbanking.com.au** or on 13 30 30. You can also refer to our **Account access and operating terms and conditions**. It outlines our internal dispute resolution process and includes other details about using your account. You can get a copy at **amp.com.au/bankterms** or by calling us.

Dispute Resolution

We have a free dispute resolution mechanism that covers complaints you may have. You can access this by lodging a complaint at **amp.com.au/support/complaints**, by calling us or by writing to us at AMP Bank, Locked Bag 5059, Parramatta NSW 2124. We are also a member of the Australian Financial Complaints Authority, a free dispute resolution service.



1 January 2022

Եվիքըակմութիկիիիիիրդինիկուիիելիելեն

TNAH Pty Ltd ACN 162 152 703 ATF T & N Growth Fund 13 Gardenia Close Bolwarra Heights NSW 2320

Your contacts

E info@ampbanking.com.au

w amp.com.au

T 13 30 30 F 1300 555 503

AMP Bank

Reply Paid 79702 Parramatta NSW 2124

Account details

BSB	ACCOUNT NUMBER	
939 200	398252346	

AMP SuperEdge Variable Rate Loan - Principal & Interest

Account summary

Account name	TNAH Pty Ltd ACN 162 152 703 ATF T & N Growth Fund	
Statement period	1 July 2021 - 31 December 2021	
Statement number	16	

Transaction details

Date	Transaction description	Debits \$	Credits \$	Balance \$
	Opening balance			219,261.79 dr
04/07/2021	Account Management Fee	10.00		219,271.79 dr
05/07/2021	Debit Interest to 4/07/2021	1,102.44		220,374.23 dr
05/07/2021	Payment Direct Debit		1,482.15	218,892.08 dr
05/07/2021	Account Management Fee		10.00	218,882.08 dr
03/08/2021	Account Management Fee		10.00	218,872.08 dr
03/08/2021	Account Management Fee	10.00		218,882.08 dr
04/08/2021	Debit Interest to 3/08/2021	1,065.03		219,947.11 dr
04/08/2021	Payment Direct Debit		1,482.15	218,464.96 dr
03/09/2021	Account Management Fee		10.00	218,454.96 dr
05/09/2021	Account Management Fee	10.00		218,464.96 dr
06/09/2021	Debit Interest to 5/09/2021	1,169.29		219,634.25 dr
06/09/2021	Payment Direct Debit		1,482.15	218,152.10 dr
04/10/2021	Account Management Fee	10.00		218,162.10 dr
05/10/2021	Debit Interest to 4/10/2021	1,026.09		219,188.19 dr
05/10/2021	Payment Direct Debit		1,482.15	217,706.04 dr
05/10/2021	Account Management Fee		10.00	217,696.04 dr

Date	Transaction description	Debits \$	Credits \$	Balance \$
04/04/2022	Account Management Fee		10.00	46,028.76 dr
03/05/2022	Account Management Fee		10.00	46,018.76 dr
03/05/2022	Account Management Fee	10.00		46,028.76 dr
04/05/2022	Debit Interest to 3/05/2022	223.96		46,252.72 dr
04/05/2022	Payment Direct Debit		330.88	45,921.84 dr
03/06/2022	Account Management Fee		10.00	45,911.84 dr
05/06/2022	Account Management Fee	10.00		45,921.84 dr
06/06/2022	Debit Interest to 5/06/2022	252.39		46,174.23 dr
06/06/2022	Payment Direct Debit		330.88	45,843.35 dr
	Closing balance			45,843.35 dr
Total		\$1,429.86	\$2,045.28	\$45,843.35 dr

Interest details

Interest period	Interest earned	Interest charged
This financial year	\$0.00	\$2,774.07
This statement period	\$0.00	\$1,369.86

Offset benefits

Account number	Offset benefit
809294267	\$0.00
Total offset benefit for this statement	\$0.00

Interest rates for your loan account for this period

Effective date	Interest rate p.a.
01/01/2022	5.92%
16/05/2022	6.17%
20/06/2022	6.67%

Reference Rate and Margin

Reference Rate name	Reference Rate (pa)	Margin (pa)
SMSF Reference Rate	6.67%	+0.00%

[•] This is the reference rate and margin that applied on the date we prepared this statement. For more details about the current reference rates, visit amp.com.au/bankreferencerate or call us.

If you want to dispute any transactions on your account

You should always check the transactions on your statement to make sure they're correct. If you'd like to dispute a transaction free of charge, contact us at **info@ampbanking.com.au** or on 13 30 30. You can also refer to our **Account access and operating terms and conditions**. It outlines our internal dispute resolution process and includes other details about using your account. You can get a copy at **amp.com.au/bankterms** or by calling us.

Account number: 832252340 Page 2 of 4



1 July 2022

<u>Եվիկոհոկուի իկիկիկիկիկիկիկիկի</u> օրկշիս են

TNAH Pty Ltd ACN 162 152 703 ATF T & N Growth Fund 13 Gardenia Close Bolwarra Heights NSW 2320

Your contacts

E info@ampbanking.com.au

w amp.com.au

T 13 30 30 F 1300 555 503

AMP Bank

Reply Paid 79702 Parramatta NSW 2124

Account details

BSB ACCOUNT NUMBER

939 200 832252340 ✓

AMP SuperEdge Variable Rate Loan - Principal & Interest

Account summary

Account name	TNAH Pty Ltd ACN 162 152 703 ATF T & N Growth Fund
Statement period	1 January 2022 - 30 June 2022 ✓
Statement number	17
Linked to offset deposit account	809294267

Transaction details

Date	Transaction description	Debits \$	Credits \$	Balance \$
	Opening balance			46,458.77 dr
03/01/2022	Account Management Fee	10.00		46,468.77 dr
04/01/2022	Debit Interest to 3/01/2022	218.52		46,687.29 dr
04/01/2022	Payment Direct Debit		330.88	46,356.41 dr
04/01/2022	Account Management Fee		10.00	46,346.41 dr
03/02/2022	Account Management Fee		10.00	46,336.41 dr
03/02/2022	Account Management Fee	10.00		46,346.41 dr
04/02/2022	Debit Interest to 3/02/2022	233.03		46,579.44 dr
04/02/2022	Payment Direct Debit		330.88	46,248.56 dr
03/03/2022	Account Management Fee		10.00	46,238.56 dr
03/03/2022	Account Management Fee	10.00		46,248.56 dr
04/03/2022	Debit Interest to 3/03/2022	210.03		46,458.59 dr
04/03/2022	Payment Direct Debit		330.88	46,127.71 dr
03/04/2022	Account Management Fee	10.00		46,137.71 dr
04/04/2022	Debit Interest to 3/04/2022	231.93		46,369.64 dr
04/04/2022	Payment Direct Debit		330.88	46,038.76 dr

Date	Transaction description	Debits \$	Credits \$	Balance \$
05/10/2021	Account Management Fee		10.00	46,651.94 dr
03/11/2021	Account Management Fee		10.00	46,641.94 dr
03/11/2021	Account Management Fee	10.00		46,651.94 dr
04/11/2021	Debit Interest to 3/11/2021	227.00		46,878.94 dr
04/11/2021	Payment Direct Debit		330.88	46,548.06 dr
03/12/2021	Account Management Fee		10.00	46,538.06 dr
05/12/2021	Account Management Fee	10.00		46,548.06 dr
06/12/2021	Debit Interest to 5/12/2021	241.59		46,789.65 dr
06/12/2021	Payment Direct Debit		330.88	46,458.77 dr
AND AND THE RESIDENCE OF THE PARTY OF THE PA	Closing balance			46,458.77 dr
Total		\$1,464.21	\$2,045.28	\$46,458.77 dr

Interest details

Interest period	Interest earned .	Interest charged
This financial year	\$0.00	\$1,404.21
This statement period	\$0.00	\$1,404.21

Offset benefits

Account number	Offset benefit
809294267	\$0.00
Total offset benefit for this statement	\$0.00

Interest rates for your loan account for this period

Effective date	Interest rate p.a.
	5.92%
01/07/2021	5.92%
01/01/2021	

Reference Rate and Margin

Reference Rate name	Reference Rate (pa)	Margin (pa)
SMSF Reference Rate	5.92%	+0.00%

This is the reference rate and margin that applied on the date we prepared this statement. For more details about the current
reference rates, visit amp.com.au/bankreferencerate or call us.

If you want to dispute any transactions on your account

You should always check the transactions on your statement to make sure they're correct. If you'd like to dispute a transaction free of charge, contact us at **info@ampbanking.com.au** or on 13 30 30. You can also refer to our **Account access and operating terms and conditions**. It outlines our internal dispute resolution process and includes other details about using your account. You can get a copy at **amp.com.au/bankterms** or by calling us.

Dispute Resolution

We have a free dispute resolution mechanism that covers complaints you may have. You can access this by lodging a complaint at **amp.com.au/support/complaints**, by calling us or by writing to us at AMP Bank, Locked Bag 5059, Parramatta NSW 2124. We are also a member of the Australian Financial Complaints Authority, a free dispute resolution service.



1 January 2022

017

բ^յՈրկավորթիցիկիկիկիկիկիկորկիրերի ակու

TNAH Pty Ltd ACN 162 152 703 ATF T & N Growth Fund 13 Gardenia Close Bolwarra Heights NSW 2320

Your contacts

E info@ampbanking.com.au

w amp.com.au

T 13 30 30

F 1300 555 503

AMP Bank

Reply Paid 79702 Parramatta NSW 2124

Account details

BSB

ACCOUNT NUMBER

939 200

832252340



AMP SuperEdge Variable Rate Loan - Principal & Interest

Account summary

Account name	TNAH Pty Ltd ACN 162 152 703 ATF T & N Growth Fund
Statement period	1 July 2021 - 31 December 2021
Statement number	16
Linked to offset deposit account	809294267

Transaction details

Date	Transaction description	Debits \$	Credits \$	Balance \$
	Opening balance			47,039.84 dr
04/07/2021	Account Management Fee	10.00		47,049.84 dr
05/07/2021	Debit Interest to 4/07/2021	236.52		47,286.36 dr
05/07/2021	Payment Direct Debit		330.88	46,955.48 dr
05/07/2021	Account Management Fee		10.00	46,945.48 dr
03/08/2021	Account Management Fee		10.00	46,935.48 dr
03/08/2021	Account Management Fee	10.00		46,945.48 dr
04/08/2021	Debit Interest to 3/08/2021	228.43	02179	47,173.91 dr
04/08/2021	Payment Direct Debit		330.88	46,843.03 dr
03/09/2021	Account Management Fee		10.00	46,833.03 dr
05/09/2021	Account Management Fee	10.00		46,843.03 dr
06/09/2021	Debit Interest to 5/09/2021	250.72		47,093.75 dr
06/09/2021	Payment Direct Debit		330.88	
04/10/2021	Account Management Fee	10.00	330.00	46,762.87 dr
05/10/2021	Debit Interest to 4/10/2021	219.95		46,772.87 dr
05/10/2021	Payment Direct Debit		220.00	46,992.82 dr
			330.88	46,661.94 dr



Agent INITIATIVE ACCOUNTING PTY LTD Client THE TRUSTEE FOR T & N

GROWTH FUND

ABN 48 168 021 926 **TFN** 944 646 989

Activity statement 001

Date generated	19/10/2022
Overdue	\$0.00
Not yet due	\$0.00
Balance	\$0.00

Transactions

3 results found - from 01 June 2021 to 19 October 2022 sorted by processed date ordered oldest to newest

Processed date	Effective date	Description	Debit (DR)	Credit (CR)	Balance
6 Jun 2021	28 Apr 2021	Original Activity Statement for the period ending 31 Mar 21 - PAYG Instalments	\$520.00		\$520.00 DR
22 Jun 2021	22 Jun 2021	General interest charge			\$520.00 DR
22 Jun 2021	28 Jul 2021	Original Activity Statement for the period ending 30 Jun 21 - PAYG Instalments		\$520.00	\$0.00

about:blank 1/1



Agent INITIATIVE ACCOUNTING PTY LTD Client THE TRUSTEE FOR T & N

GROWTH FUND

ABN 48 168 021 926 **TFN** 944 646 989

Income tax 551

Date generated	03/11/2022
Overdue	\$0.00
Not yet due	\$0.00
Balance	\$0.00

Transactions

4 results found - from 01 June 2021 to 03 November 2022 sorted by processed date ordered oldest to newest

Processed date	Effective date	Description	Debit (DR)	Credit (CR)	Balance
2 Nov 2022	30 Jun 2022	Tax return Self Man Superfund - Income Tax for the period from 01 Jul 20 to 30 Jun 21		\$8,193.94	\$8,193.94 CR
2 Nov 2022	30 Jun 2022	Credit transferred to Integrated Client Account	\$2,080.00		\$6,113.94 CR
2 Nov 2022	2 Nov 2022	Interest on overpayment for Income Tax for the period from 01 Jul 20 to 30 Jun 21		\$41.66	\$6,155.60 CR
2 Nov 2022	7 Nov 2022	EFT refund for Income Tax for the period from 01 Jul 20 to 30 Jun 21	\$6,155.60		\$0.00

about:blank 1/1