Financial statements and reports for the year ended 30 June 2023

AM Pak Cheong Super Fund

Prepared for: AM Pak Cheong Pty Ltd

1 Sands Street, Tweed Heads, NSW 2485

© 07 5651 6675 hello@uwpa.com.au

OOL Accounts Pty Ltd trading as UWP Accounting | IPA Professional Practice 17535

Liability limited by a scheme approved under Professional Standards Legislation

www.uwpa.com.au

AM Pak Cheong Super Fund Reports Index



Operating Statement
Statement of Taxable Income
Statement of Financial Position
Notes to the Financial Statements
Consolidated Members Statement
Investment Summary
Compilation Report
Trustees Declaration

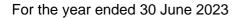
Operating Statement

For the year ended 30 June 2023



	Note	2023	2022
		\$	\$
Income			
Investment Income			
Trust Distributions	8	177,839	60,226
Dividends Received	7	26,286	50,533
Interest Received		2,701	53
Investment Gains			
Changes in Market Values	9	34,463	(250,294)
Contribution Income			
Employer Contributions		24,487	32,521
Personal Non Concessional		8,922	8,874
Total Income		274,698	(98,087)
Expenses			
Accountancy Fees		1,540	1,430
ATO Supervisory Levy		259	259
Auditor's Remuneration		275	275
ASIC Fees		59	56
Investment Expenses		21,420	36,232
Formation Expenses		1,300	0
		24,853	38,252
Member Payments			
Benefits Paid/Transfers Out		3,085,768	0
Total Expenses		3,110,621	38,252
Benefits accrued as a result of operations before income tax		(2,835,924)	(136,339)
Income Tax Expense	10	(16,596)	(28,589)
Benefits accrued as a result of operations		(2,819,329)	(107,750)

Statement of Taxable Income



Benefits accrued as a result of operations

Realised Accounting Capital Gains

Accounting Trust Distributions

Decrease in MV of investments

SMSF non deductible expenses

Franking Credits

Foreign Credits

Net Capital Gains

Taxable Income or Loss

Franking Credits

Foreign Credits

Distributed Foreign income

Benefits Paid/Transfers Out

SMSF Annual Return Rounding

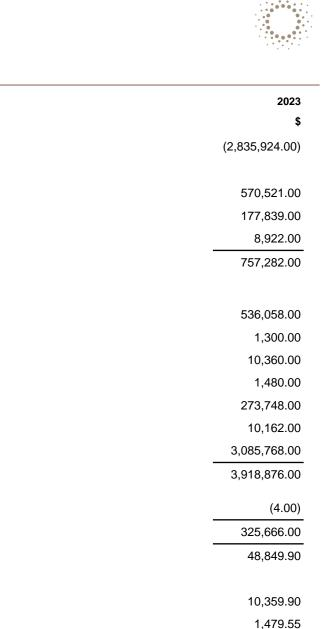
Income Tax on Taxable Income or Loss

Non Taxable Contributions

Less

Add

Less



CURRENT TAX OR REFUND	37,010.45
Supervisory Levy	259.00

Income Tax Instalments Raised (2,949.00)

34,320.45 **AMOUNT DUE OR REFUNDABLE**



^{*} Distribution tax components review process has not been completed for the financial year.



As at 30 June 2023

	Note	2023	2022
		\$	\$
Assets			
Investments			
Managed Investments (Australian)	2	0	2,866,935
Total Investments	_	0	2,866,935
Other Assets			
Commonwealth Bank Account		116,147	75,187
Formation Expenses		0	1,300
Income Tax Refundable		0	15,385
Total Other Assets	_	116,147	91,872
Total Assets	_	116,147	2,958,807
Less:			
Liabilities			
Income Tax Payable		34,320	0
Sundry Creditors		0	4,046
Deferred Tax Liability		0	53,606
Total Liabilities		34,320	57,652
Net assets available to pay benefits	_	81,827	2,901,155
Represented by:			
Liability for accrued benefits allocated to members' accounts	4, 5		
Lam, Alfred		33,630	1,252,492
Leung, Melissa		48,197	1,648,663
Total Liability for accrued benefits allocated to members' accounts		81,827	2,901,155

Notes to the Financial Statements

For the year ended 30 June 2023



Note 1: Summary of Significant Accounting Policies

The trustees have prepared the financial statements on the basis that the Superannuation Fund is not a reporting entity because it is not publicly accountable and is not required by law or governing document to prepare financial statements that comply with Australian Accounting Standards. The financial statements are therefore special purpose financial statements that have been prepared in order to meet the requirements of the Superannuation Industry (Supervision) Act 1993 and associated Regulations, the trust deed of the Fund and the needs of members.

The financial statements have been prepared on a cash basis and are based on historical costs, except for investments which have been measured at market value.

The following significant accounting policies, which are consistent with the policies applied in the previous period unless otherwise stated, have been adopted in the preparation of the financial statements.

The financial statements were authorised for issue by the Director(s).

a. Measurement of Investments

The Fund initially recognises:

- (i) an investment when it controls the future economic benefits expected to flow from the asset. For financial assets, the trade date is considered to be the date on which control of the future economic benefits attributable to the asset passes to the Fund; and
- (ii) a financial liability on the date it becomes a party to the contractual provisions of the instrument.

Investments of the Fund have been measured at market value, which refers to the amount that a willing buyer could reasonably be expected to pay to acquire an asset from a willing seller if the following assumptions were made:

- that the buyer and the seller deal with each other at arm's length in relation to the sale;
- that the sale occurred after proper marketing of the asset; and
- that the buyer and the seller acted knowledgeably and prudentially in relation to the sale.

Market value has been determined as follows:

- (i) shares and other securities listed on the Australian Securities Exchange by reference to the relevant market quotations at the end of the reporting period;
- (ii) units in managed funds by reference to the unit redemption price at the end of the reporting period;
- (iii) fixed-interest securities by reference to the redemption price at the end of the reporting period;
- (iv) unlisted investments are stated at trustees' assessment based on estimated market value at balance date or where necessary, an external valuer's opinion; and
- (v) investment properties at the trustees' assessment of the market value or where necessary a qualified independent valuer's opinion at the end of reporting period.

b. Cash and Cash Equivalents

Cash and cash equivalents include cash on hand and at call, deposits with banks and short-term, highly liquid investments that are readily convertible to cash and subject to an insignificant risk of change in value.

c. Revenue

Interest revenue

Interest revenue is recognised in respect of fixed-interest securities, and cash and cash equivalent balances. Interest revenue is recognised upon receipt.

Dividend revenue

Notes to the Financial Statements

For the year ended 30 June 2023



Dividend revenue is recognised when the dividend has been paid or, in the case of dividend reinvestment schemes, when the dividend is credited to the benefit of the fund.

Rental revenue

Upon entering into each contract as a lessor, the Fund assesses if the lease is a finance or operating lease. All leases have been assessed as operating leases. Rental revenue arising from operating leases on investment properties is recognised on straight-line basis over the term of the specific lease.

Distribution revenue

Distributions from unit trusts and managed funds are recognised as at the date the unit value is quoted ex-distribution and if not received at the end of the reporting period, are reflected in the statement of financial position as a receivable at market value.

Remeasurement changes in market values

Remeasurement changes in the market values of assets are recognised as income and determined as the difference between the market value at year-end or consideration received (if sold during the year) and the market value as at the prior year-end or cost (if acquired during the period).

Contributions

Contributions and transfers in are recognised when the control and the benefits from the revenue have been attained and are recorded by the Fund, gross of any taxes, in the period to which they relate.

d. Liability for Accrued Benefits

The liability for accrued benefits represents the Fund's present obligation to pay benefits to members and beneficiaries, and has been calculated as the difference between the carrying amount of the assets and the carrying amount of the other payables and income tax liabilities as at the end of the reporting period.

e. Trade and Other Payables

Financial liabilities, such as trade creditors and other payables, are measured at the gross value of the outstanding balance at the end of the reporting period. The trustees have determined that the gross value of the Fund's financial liabilities is equivalent to the market value. Any remeasurement changes in the gross value of non-current financial liabilities (including liabilities for members' accrued benefits) are recognised in the operating statement in the periods in which they occur.

f. Critical Accounting Estimates and Judgements

The preparation of financial statements requires the trustees to make judgements, estimates and assumptions that affect the application of accounting policies and the reported amounts of assets and liabilities, income and expenses. Actual results may differ from these estimates.

Estimates and underlying assumptions are reviewed on an ongoing basis. Revisions to accounting estimates are recognised in the period in which the estimate is revised and in any future period affected.

Note 2: Managed Investments (Australian)

	2023 \$	2022 \$
HUB 24 Managed Investment	0	2,866,935
	0	2,866,935

Note 3: Banks and Term Deposits

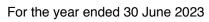
Notes to the Financial Statements



For the year ended 30 June 2023

	2023 \$	2022 \$
Banks	v	¥
Commonwealth Bank Account	116,147	75,187
	116,147	75,187
Note 4: Liability for Accrued Benefits		
	2023 \$	2022 \$
Liability for accrued benefits at beginning of year	2,901,155	3,008,904
Benefits accrued as a result of operations	(2,872,934)	(107,231)
Current year member movements	53,606	(518)
Liability for accrued benefits at end of year	81,826	2,901,155
Note 5: Vested Benefits		
rom the plan) and include benefits which members were entitled to re		
rom the plan) and include benefits which members were entitled to re	ceive had they terminated their fund me	embership as at the end
rom the plan) and include benefits which members were entitled to re	ceive had they terminated their fund me	embership as at the end
rom the plan) and include benefits which members were entitled to reof the reporting period. Vested Benefits	ceive had they terminated their fund me 2023 \$	embership as at the end 2022 \$
rom the plan) and include benefits which members were entitled to re of the reporting period. Vested Benefits Note 6: Guaranteed Benefits	ceive had they terminated their fund me 2023 \$ 81,826	embership as at the end 2022 \$
rom the plan) and include benefits which members were entitled to re of the reporting period. Vested Benefits Note 6: Guaranteed Benefits No guarantees have been made in respect of any part of the liability for	2023 \$ 81,826 or accrued benefits.	2022 \$ 2,901,155
om the plan) and include benefits which members were entitled to refithe reporting period. Vested Benefits lote 6: Guaranteed Benefits lo guarantees have been made in respect of any part of the liability for	ceive had they terminated their fund me 2023 \$ 81,826	embership as at the end 2022 \$
rom the plan) and include benefits which members were entitled to reinf the reporting period. Vested Benefits Note 6: Guaranteed Benefits No guarantees have been made in respect of any part of the liability for	2023 \$ 81,826 or accrued benefits.	2022 \$ 2,901,155
rom the plan) and include benefits which members were entitled to re if the reporting period. Vested Benefits Note 6: Guaranteed Benefits No guarantees have been made in respect of any part of the liability for	2023 \$ 81,826 or accrued benefits.	2022 \$ 2,901,155
rom the plan) and include benefits which members were entitled to ref the reporting period. Vested Benefits Note 6: Guaranteed Benefits So guarantees have been made in respect of any part of the liability for the control of the liability for liability for the liability for the liability for the liability for the liability for liability for the liability for liability for the liability for liability f	2023 \$ 81,826 or accrued benefits. 2023 \$ 2024 2024 2025 2026 2026 2027 2028 2028	2022 \$ 2,901,155 2022 \$ 50,533
rom the plan) and include benefits which members were entitled to re of the reporting period. Vested Benefits Note 6: Guaranteed Benefits No guarantees have been made in respect of any part of the liability for Note 7: Dividends HUB 24 Managed Investment	2023 \$ 81,826 or accrued benefits. 2023 \$ 2023 \$ 2023 \$ 2023 \$ \$	2022 \$ 2,901,155
Note 6: Guaranteed Benefits No guarantees have been made in respect of any part of the liability for Note 7: Dividends	2023 \$ 81,826 or accrued benefits. 2023 \$ 81,826 2023 \$ 9 9 9 9 9 9 9 9 9 9 9 9 9 9 9 9 9 9	2022 \$ 2,901,155 2033 50,533

Notes to the Financial Statements



Note 9: Changes in Market Values



Note 9. Changes in Market Values						
Unrealised Movements in Market Value	2023 \$	2022 \$				
Managed Investments (Australian) HUB 24 Managed Investment	(536,058)	(250,294)				
	(536,058)	(250,294)				
Total Unrealised Movement	(536,058)	(250,294)				
Realised Movements in Market Value	2023 \$	2022 \$				
Managed Investments (Australian) HUB 24 Managed Investment	570,521	0				
	570,521	0				
Total Realised Movement	570,521	0				
Changes in Market Values	34,463	(250,294)				
Note 10: Income Tax Expense						
The components of tax expense comprise	2023 \$	2022 \$				
Current Tax	37,010	(29,107)				
Deferred Tax Liability/Asset	(53,606)	(25,029)				
Prior Year Over/Under Provision for Income Tax	0	518				
Income Tax Expense	(16,596)	(53,618)				
The prima facie tax on benefits accrued before income tax is reconciled to the income tax as follows:						
Prima facie tax payable on benefits accrued before income tax at 15%	(425,389)	(20,451)				
Less: Tax effect of:						
Non Taxable Contributions	1,338	1,331				
Realised Accounting Capital Gains	85,578	0				
Accounting Trust Distributions	26,676	9,034				

Notes to the Financial Statements



Current Tax or Refund



(4,078)

Add: Tax effect of:		
Decrease in MV of Investments	80,409	37,544
SMSF Non-Deductible Expenses	195	0
Benefit Payments	462,865	0
Franking Credits	1,554	4,162
Foreign Credits	222	408
Net Capital Gains	41,062	7,514
Taxable Trust Distributions	0	4,944
Distributed Foreign Income	1,524	2,629
Rounding	0	(2)
Income Tax on Taxable Income or Loss	48,850	26,383
Less credits:		
Franking Credits	10,360	27,744
Foreign Credits	1,480	2,717

37,011

Members Statement



Alfred Lam
94 Observatory Drive
Reedy Creek, Queensland, 4227, Australia

Your Details

Date of Birth:

Age:
58

Tax File Number:
Provided
Date Joined Fund:
06/09/2018
Service Period Start Date:
10/05/2004

Date Left Fund:

Member Code: Consolidated
Account Start Date: 06/09/2018
Account Type: Consolidated
Account Description: Consolidated

Nominated Beneficiaries:

N/A

Nomination Type: N/A

Vested Benefits: 33,630

Total Death Benefit: 33,630

Your Balance

Total Benefits 33,630

Preservation Components

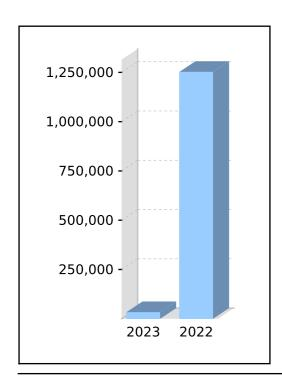
Preserved 33,630

Unrestricted Non Preserved Restricted Non Preserved

Tax Components

 Tax Free
 17,972

 Taxable
 15,658



Your Detailed Account Summary

This Year
Opening balance at 01/07/2022 1,252,492

Increases to Member account during the period

Employer Contributions 22,751

Personal Contributions (Concessional)

Personal Contributions (Non Concessional) 8,922

Government Co-Contributions

Other Contributions

Proceeds of Insurance Policies

Transfers In

Net Earnings 99,323

Internal Transfer In

Decreases to Member account during the period

Pensions Paid

Contributions Tax 3,413
Income Tax (3,625)

No TFN Excess Contributions Tax

Excess Contributions Tax

Refund Excess Contributions

Division 293 Tax

Insurance Policy Premiums Paid

Management Fees

Member Expenses

Benefits Paid/Transfers Out 1,350,070

Superannuation Surcharge Tax

Internal Transfer Out

Closing balance at 30/06/2023 33,630

AM Pak Cheong Super Fund Members Statement



Trustee's Disclaimer

This statement has been prepared by the Trustee for the member whose name appears at the top of this statement. Every effort has been made by the Trustee to ensure the accuracy and completeness of this Statement. The Trustee does not accept any liability for any error, omission or misprint. All amounts shown in relation to benefits do not take into account any amounts which may be withheld to satisfy the requirements imposed by the Income Tax Assessment Act 1936.

Signed by all the trustees of the fund

Alfred Lam

Alfred Lam

Alfred Lam Director

Molissa Loung
Melissa Leung (Nov 28, 2023 16:44 GMT+10)

Melissa Yuk Ying Leung

Director

Members Statement



Melissa Yuk Ying Leung 94 Observatory Dr Reedy Creek, Queensland, 4227, Australia

Your Details

Date of Birth:

Age:
59
Tax File Number:
Provided
Date Joined Fund:
06/09/2018
Service Period Start Date:
07/05/2002

Date Left Fund:

Member Code: Consolidated
Account Start Date: 06/09/2018
Account Type: Consolidated
Account Description: Consolidated

Nominated Beneficiaries:

Nomination Type: N/A
Vested Benefits: 48,197
Total Death Benefit: 48,197

Your Balance

Total Benefits 48,197

Preservation Components

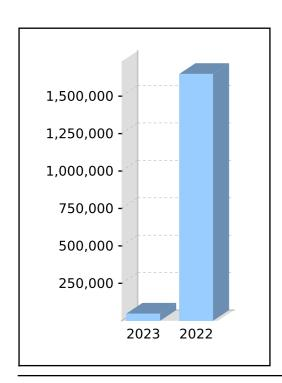
Preserved 48,197

Unrestricted Non Preserved Restricted Non Preserved

Tax Components

 Tax Free
 11,408

 Taxable
 36,789



Your Detailed Account Summary

This Year
Opening balance at 01/07/2022 1,648,663

N/A

Increases to Member account during the period

Employer Contributions 1,736

Personal Contributions (Concessional)
Personal Contributions (Non Concessional)

Government Co-Contributions

Other Contributions

Proceeds of Insurance Policies

Transfers In

Net Earnings 128,953

Internal Transfer In

Decreases to Member account during the period

Pensions Paid

Contributions Tax 260
Income Tax (4,804)

No TFN Excess Contributions Tax

Excess Contributions Tax
Refund Excess Contributions

Division 293 Tax

Insurance Policy Premiums Paid

Management Fees

Member Expenses

Benefits Paid/Transfers Out 1,735,699

Superannuation Surcharge Tax

Internal Transfer Out

Closing balance at 30/06/2023 48,197

AM Pak Cheong Super Fund Members Statement



Trustee's Disclaimer

This statement has been prepared by the Trustee for the member whose name appears at the top of this statement. Every effort has been made by the Trustee to ensure the accuracy and completeness of this Statement. The Trustee does not accept any liability for any error, omission or misprint. All amounts shown in relation to benefits do not take into account any amounts which may be withheld to satisfy the requirements imposed by the Income Tax Assessment Act 1936.

Signed by all the trustees of the fund

Alfred Lam

Alfred Lam Director

Molissa Leung Melissa Leung (Nov 28, 2023 16:44 GMT+10)

Melissa Yuk Ying Leung

Director



AM Pak Cheong Super Fund Investment Summary Report

As at 30 June 2023

Investment	Units	Market Price	Market Value	Average Cost	Accounting Cost	Unrealised Gain/(Loss)	Gain/ (Loss)%	Portfolio Weight%
Cash/Bank Accounts Commonwealth Bank Account		116,146.820000	116,146.82	116,146.82	116,146.82			100.00 %
		-	116,146.82		116,146.82			100.00 %
		•	116,146.82		116,146.82		0.00 %	100.00 %

AM Pak Cheong Super Fund Compilation Report

We have compiled the accompanying special purpose financial statements of the AM Pak Cheong Super Fund which comprise the statement of financial position as at 30 June 2023, the operating statement for the year then ended, a summary of significant

accounting policies and other explanatory notes. The specific purpose for which the special purpose financial statements have been

prepared is set out in Note 1 to the financial statements.

The Responsibility of the Trustee(s)

The Trustee(s) of AM Pak Cheong Super Fund are solely responsible for the information contained in the special purpose financial

statements, the reliability, accuracy and completeness of the information and for the determination that the financial reporting

framework used is appropriate to meet their needs and for the purpose that the financial statements were prepared.

Our Responsibility

On the basis of information provided by the Trustee(s), we have compiled the accompanying special purpose financial statements in

accordance with the financial reporting framework as described in Note 1 to the financial statements and APES 315: Compilation of

Financial Information.

We have applied our expertise in accounting and financial reporting to compile these financial statements in accordance with the

financial reporting framework described in Note 1 to the financial statements. We have complied with the relevant ethical

requirements of APES 110: Code of Ethics for Professional Accountants.

Assurance Disclaimer

Since a compilation engagement is not an assurance engagement, we are not required to verify the reliability, accuracy or

completeness of the information provided to us by management to compile these financial statements. Accordingly, we do not

express an audit opinion or a review conclusion on these financial statements.

The special purpose financial statements were compiled exclusively for the benefit of the directors of the trustee company who are

responsible for the reliability, accuracy and completeness of the information used to compile them. We do not accept responsibility

for the contents of the special purpose financial statements.

AKobells

Angela Roberts

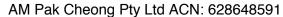
of

UWP Accounting Suite 14, 1 Sands Street, Tweed Heads, New South Wales 2485

Signed

Dated: 25/11/2023

AM Pak Cheong Super Fund Trustees Declaration





The directors of the trustee company have determined that the Fund is not a reporting entity and that these special purpose financial statements should be prepared in accordance with the accounting policies described in Note 1 to the financial statements.

The directors of the trustee company declare that:

- (i) the financial statements and notes to the financial statements for the year ended 30 June 2023 present fairly, in all material respects, the financial position of the Superannuation Fund at 30 June 2023 and the results of its operations for the year ended on that date in accordance with the accounting policies described in Note 1 to the financial statements;
- (ii) the financial statements and notes to the financial statements have been prepared in accordance with the requirements of the trust deed; and
- (iii) the operation of the superannuation fund has been carried out in accordance with its trust deed and in compliance with the requirements of the Superannuation Industry (Supervision) Act 1993 and associated Regulations during the year ended 30 June 2023.

Signed in accordance with a resolution of the directors of the trustee company by:

Alfred Lam

Alfred Lam AM Pak Cheong Pty Ltd Director

Molissa Loung
Melissa Leung (Nov 28, 2023 16:44 GMT+10)

Melissa Leung AM Pak Cheong Pty Ltd Director

25 November 2023