# **PORTFOLIO SUMMARY (AUD)**

1 July 2022 - 30 June 2023



| Account | num | ber |
|---------|-----|-----|
|         |     |     |

NT2160961

#### Account name

Trustee for Dinh Duc Minh

Value as at 30 June 2023

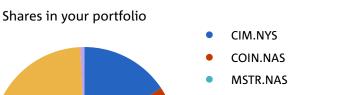
\$56,083.91

# Total portfolio value (AUD)

Allocation as at 30 June 2023

# \$56,083.91

\$54.85





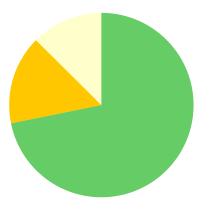
#### Valuation as at 30 June 2023

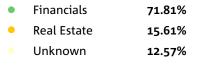
| Cash position          | \$5,417.46  |
|------------------------|-------------|
| Domestic holdings      | \$36,384.69 |
| International holdings | \$14,281.76 |
| Unsettled trades       | \$0.00      |
| Total                  | \$56,083.91 |
|                        |             |

## Estimated interest & dividends

| Interest earned                 | \$2.14     |
|---------------------------------|------------|
| Interest charged                | \$0.00     |
| Domestic dividends              | \$2,284.70 |
| Domestic interest distributions | \$0.00     |
| International dividends         | \$611.75   |
| Total                           | \$2,898.59 |

### Sectors in your portfolio





# Trading expenses

Brokerage

| Foreign trading fees                   | \$0.14  |
|--|---------|
| Toreign traumg rees                    | 30.14   |
| Other fees (GST, ACH, market fees etc) | \$0.00  |
| Total                                  | \$54.99 |

# DOMESTIC HOLDINGS 1 July 2022 - 30 June 2023



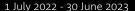


## Domestic Holdings as at 30 June 2023

| Code    | Description                                     | Quantity | Average Price <sup>(1)</sup> | Market Value | Gain / Loss | Gain / Loss % |
|---------|---|----------|------------------------------|--------------|-------------|---------------|
| WBC.ASX | WESTPAC BANKING CORPORATION ORDINARY FULLY PAID | 1,705    | \$27.075                     | \$36,384.69  | -\$9,779.06 | -21.18%       |

Domestic Holdings

# DOMESTIC TRANSACTIONS 1 July 2022 - 30 June 2023





No transactions to display

# DOMESTIC DIVIDENDS 1 July 2022 - 30 June 2023

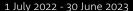


**Account type Account number** NT2160961-001 **Cash Account** 

#### Domestic Dividends as at 30 June 2023

| Date       | Description   | Value      |
|------------|---|------------|
| 20/12/2022 | FUNDS TRANSFER DIVIDEND - WBC DIVIDEND 001286392152 | \$1,091.20 |
| 27/06/2023 | FUNDS TRANSFER DIVIDEND - WBC DIVIDEND 001296294598 | \$1,193.50 |

# INTERNATIONAL HOLDINGS 1 July 2022 - 30 June 2023





### International Holdings as at 30 June 2023

| Code     | Description   | Quantity | Average Price<br>(Exch CCY) <sup>(1)</sup> | Market Value<br>(Exch CCY) | Market Value<br>(AUD) | Gain / Loss<br>(Exch CCY) | Gain / Loss<br>% <sup>(2)</sup> |
|----------|---|----------|--|----------------------------|-----------------------|---------------------------|---------------------------------|
| CIM.NYS  | CHIMERA INVESTMENT REIT<br>Common Stock: Real Estate<br>Investment Trust (REIT) | 900      | \$6.125                                    | \$5,265.00                 | \$7,910.51            | -\$248.03                 | -4.50%                          |
| XPEV.NYS | XPENG ADR REP 2 ORD<br>Depositary Receipt                                       | 20       | \$44.541                                   | \$235.90                   | \$354.43              | -\$654.93                 | -73.52%                         |
| COIN.NAS | COINBASE GLOBAL CL A ORD<br>Common Stock  | 15       | \$277.958                                  | \$1,061.85                 | \$1,595.40            | -\$3,107.51               | -74.53%                         |
| MSTR.NAS | MICROSTRATEGY CL A ORD<br>Common Stock  | 6        | \$781.920                                  | \$1,952.46                 | \$2,933.52            | -\$2,739.06               | -58.38%                         |
| PYPL.NAS | PAYPAL HOLDINGS ORD<br>Common Stock   | 15       | \$278.768                                  | \$990.30                   | \$1,487.90            | -\$3,191.22               | -76.32%                         |

# INTERNATIONAL TRANSACTIONS 1 July 2022 - 30 June 2023

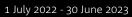




#### International Transactions as at 30 June 2023

| Date       | Code    | Description   | Туре | Quantity | Price<br>(Exch CCY) | Brokerage<br>(AUD) | Settlement<br>Amount<br>(AUD) | Contract<br>Note |
|------------|---------|---|------|----------|---------------------|--------------------|-------------------------------|------------------|
| 23/08/2022 | CIM.NYS | CHIMERA INVESTMENT REIT Common Stock: Real Estate Investment Trust (REIT)       | BUY  | 200      | \$8.90              | \$14.95            | \$2,599.53                    | 116795810        |
| 26/09/2022 | PFE.NYS | PFIZER ORD Common Stock   | SELL | -80      | \$44.05             | \$19.95            | -\$5,342.87                   | 118395219        |
| 30/09/2022 | CIM.NYS | CHIMERA INVESTMENT REIT Common<br>Stock: Real Estate Investment Trust<br>(REIT) | BUY  | 700      | \$5.30              | \$19.95            | \$5,828.71                    | 118639983        |

# **INTERNATIONAL DIVIDENDS**





NT2160961-004 Trading Account - Intl (AUD)

### International Dividends as at 30 June 2023

| Date       | Description  | Value (AUD) |
|------------|--|-------------|
| 09/09/2022 | DIVIDEND on PFE.US (WHT of USD -4.80) - USD to AUD @ 1.4787  | \$40.22     |
| 03/11/2022 | DIVIDEND on CIM.US (WHT of USD -6.90) - USD to AUD @ 1.5391  | \$60.18     |
| 03/02/2023 | DIVIDEND on CIM.US (WHT of USD -31.04) - USD to AUD @ 1.4091 | \$247.94    |
| 02/05/2023 | DIVIDEND on CIM.US (WHT of USD -31.04) - USD to AUD @ 1.4970 | \$263.41    |