## Financial Year Summary

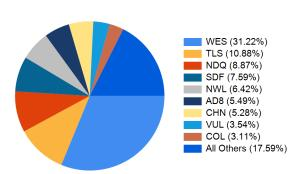
1 JULY 2022 - 30 JUNE 2023



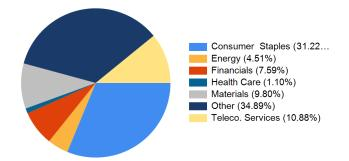
Portfolio Valuation	Account Number	Account Name	Value as at 30 June 2023
Shares	2999338	VISKOVICH NOMINEES PTY LTD <viskovich a="" c="" fund="" super=""></viskovich>	\$237,036.75
CDIA	23234242	VISKOVICH NOMINEES PTY LTD <viskovich a="" c="" fund="" super=""></viskovich>	\$76,271.68
TOTAL PORTFOLIO VAL	UE		\$313.308.43

#### Allocation as at 30 June 2023

### Shares in your portfolio



### Sectors in your portfolio



Estimated Interest & Dividends	2022-2023 Financial Year
Est. Franked Dividends	\$4,989.00
Est. Unfranked Dividends	\$523.57
Est. Franking Credits	\$2,138.14
Est. Interest Received from Interest Rate Securities	\$0.00
Interest Received from Cash Account(s)	\$188.00
TOTAL INCOME	\$5,700.57

Fees & Charges	2022-2023 Financial Year
Total Brokerage (inc. GST)	\$262.52
Total Subscriptions (inc. GST)	\$0.00
Other Fees (inc. GST)	\$0.00
TOTAL FEES & CHARGES	\$262.52

### **Financial Year Summary**

#### 1 JULY 2022 - 30 JUNE 2023



This statement only provides information for CDIA accounts that have been designated as the settlement account for your Commonwealth Securities Limited Share Trading account as at 30 June. Please refer to NetBank for interest income from all other CBA accounts.

The interest shown is net of any non-resident or TFN withholding tax (if applicable). Please refer to Netbank for bank fees paid on your designated CDIA settlement account in the financial year.

The total brokerage outlined does not include any rebates you may have received over the financial year. Refer to your transaction statement records for this information.

This report only includes an estimate of dividends paid for holdings held with Commonwealth Securities Limited as at the ex-dividend date. For instance, any dividends paid prior to holdings being transferred to Commonwealth Securities Limited are not included.

This statement is an estimated summary document only and it is not intended to replace any document which contains information that may be required for taxation purposes. You should therefore refer to your CHESS statements, dividend statements, confirmation contract notes and other investment or bank account statements for your records in this regard. This statement may not include information on accounts which have been closed, switched product type, transferred Holder Identification Number (HIN), or switched Participant Identification Number (PID) during the financial year.

This statement is issued by Commonwealth Securities Limited ABN 60 067 254 399 AFSL 238814 (CommSec), a wholly owned but non-guaranteed subsidiary of the Commonwealth Bank of Australia ABN 48 123 123 124 AFSL 234945. CommSec is a Market Participant of ASX Limited and Choe Australia Pty Limited, a Clearing Participant of ASX Clear Pty Limited and a Settlement Participant of ASX Settlement Pty Limited. Information contained in this statement is believed to be accurate at the time the statement is generated. CBA and its subsidiaries do not accept any liability for any errors or omissions contained in this statement, or any responsibility for any action taken in reliance on this statement. This document contains general information only and does not take into account your individual objectives, financial and taxation situations or needs. Before acting on the information, consider the appropriateness of your own objectives, needs, financial and taxation situation and, if necessary, seek appropriate independent financial and taxation advice. CBA is not a registered tax (financial) adviser under the Tax Agent Services Act 2009. If there are any errors in this statement, please contact us.

Address: Commonwealth Securities Limited, Locked Bag 22, Australia Square NSW 1215 | Phone: 13 15 19 | Website: www.commsec.com.au

If you are not satisfied with the service or advice you receive from us, you are entitled to complain. We have established procedures to ensure that all enquiries and complaints are properly dealt with. Please refer to our Financial Services Guide for more information. If an issue has not been resolved to your satisfaction, you can lodge a complaint with the Australian Financial Complaints Authority. AFCA provides fair and independent financial services complaint resolution that is free to consumers. Website: www.afca.org.au, Telephone: 1800 931 678 (free call), Email: info@afca.org.au, In writing to: Australian Financial Complaints Authority, GPO Box 3, Melbourne VIC 3001.

### **Portfolio Valuation**

**30 JUNE 2023** 



### SHARES - 2999338 - HIN 80548826

### VISKOVICH NOMINEES PTY LTD < VISKOVICH SUPER FUND A/C>

Portfolio	Units	Unit Price	Portfolio Value	% of Portfolio
AD8 - AUDINATEGROUPLTD FPO (ORDINARY FULLY PAID)	1,400	\$9.2900	\$13,006.00	4.15%
CHN - CHALICE MINING LTD FPO (ORDINARY FULLY PAID)	2,000	\$6.2600	\$12,520.00	4.00%
COL - COLES GROUP FPO (ORDINARY FULLY PAID)	400	\$18.4200	\$7,368.00	2.35%
EMN - EUROMANGANESE CDI 1:1 (CHESS DEPOSITARY INTERESTS 1:1)	10,000	\$0.1650	\$1,650.00	0.53%
GAL - GALILEO MINING LTD FPO (ORDINARY FULLY PAID)	10,000	\$0.5600	\$5,600.00	1.79%
GTR - GTI ENERGY LTD FPO (ORDINARY FULLY PAID)	100,000	\$0.0060	\$600.00	0.19%
KNI - KUNIKOLIMITED FPO (ORDINARY FULLY PAID)	10,625	\$0.4300	\$4,568.75	1.46%
LKE - LAKE RESOURCES FPO (ORDINARY FULLY PAID)	12,000	\$0.3000	\$3,600.00	1.15%
LNR - LANTHANEIN RESOURCES FPO (ORDINARY FULLY PAID)	100,000	\$0.0150	\$1,500.00	0.48%
MNB - MINBOS RESOURCES LTD FPO (ORDINARY FULLY PAID)	50,000	\$0.1300	\$6,500.00	2.07%
NDQ - BETASHARESNASDAQ100 ETF UNITS (BETASHARES NASDAQ 100 ETF)	600	\$35.0500	\$21,030.00	6.71%
NWL - NETWEALTH GROUP FPO (ORDINARY FULLY PAID)	1,100	\$13.8400	\$15,224.00	4.86%
ONE - ONEVIEW HEALTHCARE CDI 1:1 (CHESS DEPOSITARY INTERESTS 1:1)	10,000	\$0.2600	\$2,600.00	0.83%
PRL - PROVINCE RESOURCES FPO (ORDINARY FULLY PAID)	100,000	\$0.0410	\$4,100.00	1.31%
PUR - PURSUIT MINERALS FPO (ORDINARY FULLY PAID)	100,000	\$0.0140	\$1,400.00	0.45%
QPM - QUEENSLAND PACIFIC FPO (ORDINARY FULLY PAID)	20,000	\$0.1000	\$2,000.00	0.64%
SDF - STEADFAST GROUP LTD FPO (ORDINARY FULLY PAID)	3,000	\$6.0000	\$18,000.00	5.75%
STX - STRIKE ENERGY LTD FPO (ORDINARY FULLY PAID)	15,000	\$0.4400	\$6,600.00	2.11%
TLS - TELSTRA GROUP FPO (ORDINARY FULLY PAID)	6,000	\$4.3000	\$25,800.00	8.23%
TMR - TEMPUS RESOURCES LTD FPO (ORDINARY FULLY PAID)	20,000	\$0.0330	\$660.00	0.21%
VUL - VULCAN ENERGY FPO (ORDINARY FULLY PAID)	2,000	\$4.1900	\$8,380.00	2.67%
WES - WESFARMERS LIMITED FPO (ORDINARY FULLY PAID)	1,500	\$49.3400	\$74,010.00	23.62%
WHK - WHITEHAWK LIMITED FPO (ORDINARY FULLY PAID)	10,000	\$0.0320	\$320.00	0.10%
		Sub Total	\$237,036.75	75.66%
Cash Accounts			Portfolio Value	% of Portfolio

Cash Accounts		Portfolio Value	% of Portfolio
CDIA - 06716723234242		\$76,271.68	24.34%
	TOTAL	\$313,308.43	100.00%

### Portfolio Valuation

#### **30 JUNE 2023**



This statement only provides information for CDIA accounts that have been designated as the settlement account for your Commonwealth Securities Limited Share Trading account as at 30 June. Please refer to NetBank for interest income from all other CBA accounts.

The interest shown is net of any non-resident or TFN withholding tax (if applicable). Please refer to Netbank for bank fees paid on your designated CDIA settlement account in the financial year.

The total brokerage outlined does not include any rebates you may have received over the financial year. Refer to your transaction statement records for this information.

This report only includes an estimate of dividends paid for holdings held with Commonwealth Securities Limited as at the ex-dividend date. For instance, any dividends paid prior to holdings being transferred to Commonwealth Securities Limited are not included.

This statement is an estimated summary document only and it is not intended to replace any document which contains information that may be required for taxation purposes. You should therefore refer to your CHESS statements, dividend statements, confirmation contract notes and other investment or bank account statements for your records in this regard. This statement may not include information on accounts which have been closed, switched product type, transferred Holder Identification Number (HIN), or switched Participant Identification Number (PID) during the financial year.

This statement is issued by Commonwealth Securities Limited ABN 60 067 254 399 AFSL 238814 (CommSec), a wholly owned but non-guaranteed subsidiary of the Commonwealth Bank of Australia ABN 48 123 123 124 AFSL 234945. CommSec is a Market Participant of ASX Limited and Clobe Australia Pty Limited, a Clearing Participant of ASX Clear Pty Limited and a Settlement Participant of ASX Settlement Pty Limited. Information contained in this statement is believed to be accurate at the time the statement is generated. CBA and its subsidiaries do not accept any liability for any errors or omissions contained in this statement, or any responsibility for any action taken in reliance on this statement. This document contains general information only and does not take into account your individual objectives, financial and taxation situations or needs. Before acting on the information, consider the appropriateness of your own objectives, needs, financial and taxation situation and, if necessary, seek appropriate independent financial and taxation advice. CBA is not a registered tax (financial) adviser under the Tax Agent Services Act 2009. If there are any errors in this statement, please contact us.

Address: Commonwealth Securities Limited, Locked Bag 22, Australia Square NSW 1215 | Phone: 13 15 19 | Website: www.commsec.com.au

If you are not satisfied with the service or advice you receive from us, you are entitled to complain. We have established procedures to ensure that all enquiries and complaints are properly dealt with. Please refer to our Financial Services Guide for more information. If an issue has not been resolved to your satisfaction, you can lodge a complaint with the Australian Financial Complaints Authority. AFCA provides fair and independent financial services complaint resolution that is free to consumers. Website: www.afca.org.au, Telephone: 1800 931 678 (free call), Email: info@afca.org.au, In writing to: Australian Financial Complaints

## **Transaction Summary**

1 JULY 2022 - 30 JUNE 2023



VISKOVICH NOMINEES PTY LTD <VISKOVICH SUPER FUND A/C>

Total Buys and Sells2022 - 2023 Financial YearTotal Buys (inc. Brokerage + GST)\$7,459.95Total Sells (inc. Brokerage + GST)\$89,690.38

SHARES - 2999338 - HIN 80548826

**Date** 

16-May-2023 Sell

Data	T	0,,,,,,,	Unit Dais	Tuesda Mala	Duelle negre : 00T	007	01-1-	T-4-11/-1
Date	Туре	Quantity		Trade Value	Brokerage+GST	GST	CNote	Total Value
16-May-2	023 Sell	-200,000	\$.0080	-\$1,600.00	\$19.95		142980978	-\$1,580.05
				Sub Total	\$19.95	\$1.81		-\$1,580.05
AKN - AL	JKING MINING	LTD FPO (ORI	DINARY FULL	Y PAID)				
Date	Туре	Quantity	Unit Price	Trade Value	Brokerage+GST	GST	CNote	Total Value
16-Feb-20	023 Sell	-30,000	\$.0900	-\$2,700.99	\$19.95	\$1.81	140914452	-\$2,681.04
				Sub Total	\$19.95	\$1.81		-\$2,681.04
BRN - BF	RAINCHIP LTD	FPO (ORDINA	RY FULLY PA	AID)				
Date	Туре	Quantity	Unit Price	Trade Value	Brokerage+GST	GST	CNote	Total Value
16-May-2	023 Sell	-20,000	\$.4275	-\$8,550.00	\$19.95	\$1.81	142981060	-\$8,530.05
				Sub Total	\$19.95	\$1.81		-\$8,530.05
DTU . DI	CTINICAN HI D	GS LTD FPO (C	DDINARY EI	II I V DAID)				
Date	Туре	Quantity		Trade Value	Brokerage+GST	GST	CNote	Total Value
16-May-2		-25,615	\$.4961	-\$12,706.84	\$29.95		142981148	-\$12,676.89
. oa, _	0_0 00	20,010	ψσσ.	Sub Total	\$29.95	\$2.72		-\$12,676.89
					·			,
EML - EN	IL PAYMENTS	LTD FPO (ORI	DINARY FULL	Y PAID)				
Date	Туре	Quantity	Unit Price	Trade Value	Brokerage+GST	GST	CNote	Total Value
16-May-2	023 Sell	-4,000	\$.6363	-\$2,545.12	\$19.95	\$1.81	142980779	-\$2,525.17
				Sub Total	\$19.95	\$1.81		-\$2,525.17
EXR - EL	IXIR ENERGY	LTD FPO (ORD	INARY FULL	Y PAID)				
Date	Туре	Quantity	Unit Price	Trade Value	Brokerage+GST	GST	CNote	Total Value
16-May-2	023 Sell	-10,000	\$.0800	-\$800.00	\$10.00	\$0.91	142981519	-\$790.00
				Sub Total	\$10.00	\$0.91		-\$790.00

-\$680.00

Trade Value Brokerage+GST

\$10.00

**Quantity Unit Price** 

\$.0340

-20,000

**GST** 

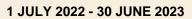
\$0.91 142981447

**CNote** 

**Total Value** 

-\$670.00

## **Transaction Summary**





				Sub Total	\$10.00	\$0.91		-\$670.00		
NTO - NITRO SOFTWARE LTD FPO (ORDINARY FULLY PAID)										
Date	Туре	Quantity	Unit Price	Trade Value	Brokerage+GST	GST	CNote	Total Value		
15-Mar-2023	Sell	-2,000	\$2.1900	-\$4,380.00	\$19.95	\$1.81	141594824	-\$4,360.05		
				Sub Total	\$19.95	\$1.81		-\$4,360.05		
SHL - SONIC	HEAL	THCARE FPO (OR	DINARY FUL	LY PAID)						
Date	Туре	Quantity	Unit Price	Trade Value	Brokerage+GST	GST	CNote	Total Value		
13-Feb-2023	Sell	-400	\$28.2500	-\$11,300.00	\$29.95	\$2.72	140823076	-\$11,270.05		
				Sub Total	\$29.95	\$2.72		-\$11,270.05		
VUL - VULC	AN ENE	ERGY FPO (ORDIN	ARY FULLY	PAID)						
Date	Туре	Quantity	Unit Price	Trade Value	Brokerage+GST	GST	CNote	Total Value		
02-Jun-2023	Buy	2,000	\$3.7200	\$7,440.00	\$19.95	\$1.81	143412136	\$7,459.95		
16-May-2023	Sell	-10,000	\$4.4100	-\$44,100.00	\$52.92	\$4.81	142980602	-\$44,047.08		
				Sub Total	\$72.87	\$6.62		-\$36,587.13		
WSP - WHIS	PIR LIN	MITED FPO (ORDIN	ARY FULLY	PAID)						
Date	Туре	Quantity	Unit Price	Trade Value	Brokerage+GST	GST	CNote	Total Value		
16-May-2023	Sell	-2,000	\$.2850	-\$570.00	\$10.00	\$0.91	142981631	-\$560.00		
				Sub Total	\$10.00	\$0.91		-\$560.00		

### **Transaction Summary**

#### 1 JULY 2022 - 30 JUNE 2023



The transaction summary is only able to display information available to Commonwealth Securities Limited. Certain transactions may not be displayed, including but not limited to transactions made off market such as Initial Public Offerings (IPOs) and Delivery vs Payment Settlements (DvP). Transactions regarding corporate actions or stock transfers are not included and can be found on your statements as issued by the company or the share registry. Transactions for Issuer Sponsored holdings placed outside of this account are not included in this summary. Links to some of the key share registries can be found below:

Computershare (http://www.computershare.com/au/Pages/default.aspx) Link Market Services (https://investorcentre.linkmarketservices.com.au/Login.aspx/Login) Boardroom Limited (https://boardroomlimited.com.au) Security Transfer Registrars (https://www.securitytransfer.com.au) Advanced Share Registry Services (http://www.advancedshare.com.au/Home.aspx)

The total brokerage outlined does not include any rebates you may have received over the financial year. Refer to your transaction statement records for this information.

This report only includes an estimate of dividends paid for holdings held with Commonwealth Securities Limited as at the ex-dividend date. For instance, any dividends paid prior to holdings being transferred to Commonwealth Securities Limited are not included.

This statement is an estimated summary document only and it is not intended to replace any document which contains information that may be required for taxation purposes. You should therefore refer to your CHESS statements, dividend statements, confirmation contract notes and other investment or bank account statements for your records in this regard. This statement may not include information on accounts which have been closed, switched product type, transferred Holder Identification Number (HIN), or switched Participant Identification Number (PID) during the financial year.

This statement is issued by Commonwealth Securities Limited ABN 60 067 254 399 AFSL 238814 (CommSec), a wholly owned but non-quaranteed subsidiary of the Commonwealth Bank of Australia ABN 48 123 123 124 AFSL 234945. CommSec is a Market Participant of ASX Limited and Coo a ustralia Pty Limited, a Clearing Participant of ASX Clear Pty Limited and a Settlement Pty Limited in this statement is believed to be accurate at the time the statement is generated. CBA and its subsidiaries do not accept any liability for any errors or omissions contained in this statement, or any responsibility for any action taken in reliance on this statement. This document contains general information only and does not take into account your individual objectives, financial and taxation situations or needs. Before acting on the information, consider the appropriateness of your own objectives, needs, financial and taxation situation and, if necessary, seek appropriate independent financial and taxation advice. CBA is not a registered tax (financial) adviser under the Tax Agent Services Act 2009. If there are any errors in this statement, please contact us.

Address: Commonwealth Securities Limited, Locked Bag 22, Australia Square NSW 1215 | Phone: 13 15 19 | Website: www.commsec.com.au

If you are not satisfied with the service or advice you receive from us, you are entitled to complain. We have established procedures to ensure that all enquiries and complaints are properly dealt with. Please refer to our Financial Services Guide for more information. If an issue has not been resolved to your satisfaction, you can lodge a complaint with the Australian Financial Complaints Authority. AFCA provides fair and independent financial services complaint resolution that is free to consumers. Website: www.afca.org.au, Telephone: 1800 931 678 (free call), Email: info@afca.org.au, In writing to: Australian Financial Complaints Authority, GPO Box 3, Melbourne VIC 3001.



1 JULY 2022 - 30 JUNE 2023

SHARES - 2999338 - HIN 80548826

VISKOVICH NOMINEES PTY LTD < VISKOVICH SUPER FUND A/C>

ESTIMATED DIVIDEND SUMMARY										
COL - COLES	GROUP FPO (	ORDINAR	Y FULLY PAID	))						
Ex-div date	Payment Date	Туре	Dividend per share	Units	Est. Unfranked Amount	Est. Franked Amount	Est. Total Dividend	Est. Franking Credit		
02-Mar-2023	30-Mar-2023	Interim	\$0.3600	400	\$0.00	\$144.00	\$144.00	\$61.71		
02-Sep-2022	28-Sep-2022	Final	\$0.3000	400	\$0.00	\$120.00	\$120.00	\$51.43		
				Sub Total	\$0.00	\$264.00	\$264.00	\$113.14		

NDQ - BETAS	NDQ - BETASHARESNASDAQ100 ETF UNITS (BETASHARES NASDAQ 100 ETF)											
Ex-div date	Payment Date	Туре	Dividend per share	Units	Est. Unfranked Amount	Est. Franked Amount	Est. Total Dividend	Est. Franking Credit				
03-Jan-2023	18-Jan-2023	Interim	\$0.0310	600	\$18.62	\$0.00	\$18.62	\$0.00				
01-Jul-2022	18-Jul-2022	Final	\$0.8416	600	\$504.95	\$0.00	\$504.95	\$0.00				
				Sub Total	\$523.57	\$0.00	\$523.57	\$0.00				

NWL - NETWE	NWL - NETWEALTH GROUP FPO (ORDINARY FULLY PAID)											
Ex-div date	Payment Date	Type	Dividend per share	Units	Est. Unfranked Amount	Est. Franked Amount	Est. Total Dividend	Est. Franking Credit				
22-Feb-2023	24-Mar-2023	Interim	\$0.1100	1,100	\$0.00	\$121.00	\$121.00	\$51.86				
30-Aug-2022	29-Sep-2022	Final	\$0.1000	1,100	\$0.00	\$110.00	\$110.00	\$47.14				
				Sub Total	\$0.00	\$231.00	\$231.00	\$99.00				

SDF - STEADI	FAST GROUP I	_TD FPO	(ORDINARY FU	LLY PAID)				
Ex-div date	Payment Date	Type	Dividend per share	Units	Est. Unfranked Amount	Est. Franked Amount	Est. Total Dividend	Est. Franking Credit
27-Feb-2023	22-Mar-2023	Interim	\$0.0600	3,000	\$0.00	\$180.00	\$180.00	\$77.14
22-Aug-2022	09-Sep-2022	Final	\$0.0780	3,000	\$0.00	\$234.00	\$234.00	\$100.29
				Sub Total	\$0.00	\$414.00	\$414.00	\$177.43

SHL - SONIC	SHL - SONIC HEALTHCARE FPO (ORDINARY FULLY PAID)										
Ex-div date	Payment Date	Туре	Dividend per share	Units	Est. Unfranked Amount	Est. Franked Amount	Est. Total Dividend	Est. Franking Credit			
06-Sep-2022	21-Sep-2022	Final	\$0.6000	400	\$0.00	\$240.00	\$240.00	\$102.86			
				Sub Total	\$0.00	\$240.00	\$240.00	\$102.86			

TLS - TELSTRA GROUP FPO (ORDINARY FULLY PAID)								
Ex-div date	Payment Date	Туре	Dividend per share	Units	Est. Unfranked Amount	Est. Franked Amount	Est. Total Dividend	Est. Franking Credit
01-Mar-2023	31-Mar-2023	Interim	\$0.0850	6,000	\$0.00	\$510.00	\$510.00	\$218.57
24-Aug-2022	21-Sep-2022	Final	\$0.0850	6,000	\$0.00	\$510.00	\$510.00	\$218.57
				Sub Total	\$0.00	\$1,020.00	\$1,020.00	\$437.14



1 JULY 2022 - 30 JUNE 2023

WES - WESFARMERS LIMITED FPO (ORDINARY FULLY PAID)								
Ex-div date	Payment Date	Туре	Dividend per share	Units	Est. Unfranked Amount	Est. Franked Amount	Est. Total Dividend	Est. Franking Credit
20-Feb-2023	28-Mar-2023	Interim	\$0.8800	1,500	\$0.00	\$1,320.00	\$1,320.00	\$565.71
31-Aug-2022	06-Oct-2022	Final	\$1.0000	1,500	\$0.00	\$1,500.00	\$1,500.00	\$642.86
				Sub Total	\$0.00	\$2,820.00	\$2,820.00	\$1,208.57
				TOTAL	\$523.57	\$4,989.00	\$5,512.57	\$2,138.14

### ESTIMATED INTEREST RECEIVED

There are no transactions on this account.

TOTAL \$0.00

INTEREST INCOME SUMMARY		
Account		Interest
CDIA - 23234242		\$188.00
	TOTAL	\$188.00

# CommSec

### 1 JULY 2022 - 30 JUNE 2023

This statement only provides information for CDIA accounts that have been designated as the settlement account for your Commonwealth Securities Limited Share Trading account as at 30 June. Please refer to NetBank for interest income from all other CBA accounts.

The interest shown is net of any non-resident or TFN withholding tax (if applicable). Please refer to Netbank for bank fees paid on your designated CDIA settlement account in the financial year.

(1) This is an estimate prepared by Commonwealth Securities Limited based upon units that you hold in accordance with our records and may not distinguish between cash dividends or dividends reinvested through any particular company's dividend reinvestment plan. Your actual entitlement will be determined by information recorded in the company's share registry at the relevant record dates. Amounts that may have been withheld for failing to provide your tax file number to your share registries are not disclosed on this report.

Dividends are estimated by CommSec based on the total registered Units held on the Record Date of the dividend. The following fields are estimated in accordance with the calculations outlined below: (a) Units = Total registered units of security held on the Record Date of the dividend

- (b) Est. Unfranked Amount = Units X Dividend per security X Unfranked %
- (c) Est. Franked Amount = Units X Dividend per security X Franked %
  (d) Est. Franking Credit = (Est. Franked Amount X company tax rate)/(100 company tax rate)
- (e) Est. Total Dividend = Units x Dividend per security

(2) In order to be eligible to claim the benefit of a franking credit, you must be a 'qualified person'. You will be a qualified person if you satisfy:

One of the specific concessions in the legislation (for example, you are an individual whose total franking credit entitlement for the income year does not exceed \$5,000); and/or The 45-day rule

The 45-day rule requires that if you are an Australian tax resident shareholder, you must have held the security 'at risk' for at least 45 consecutive days, not including date of purchase and date of sale. Where the 45 day holding requirement has not been satisfied, the 45-day rule may apply to deny the franking credits attached to the dividend received in respect of the particular security. The 45-day rule is complex. You should obtain your own taxation advice to understand how these provisions apply to you.

Please refer to the statements provided by the Share Registry for tax return purposes. These may include details of any foreign tax credits you may be entitled to and breakdown of any trust distribution you may

For details of the components of your ASX listed trust distributions you will need to refer to the Annual Tax Statement issued by the trust manager.

The total brokerage outlined does not include any rebates you may have received over the financial year. Refer to your transaction statement records for this information

This report only includes an estimate of dividends paid for holdings held with Commonwealth Securities Limited as at the ex-dividend date. For instance, any dividends paid prior to holdings being transferred to Commonwealth Securities Limited are not included.

This statement is an estimated summary document only and it is not intended to replace any document which contains information that may be required for taxation purposes. You should therefore refer to your CHESS statements, dividend statements, confirmation contract notes and other investment or bank account statements for your records in this regard. This statement may not include information on accounts which have been closed, switched product type, transferred Holder Identification Number (HIN), or switched Participant Identification Number (PID) during the financial year

This statement is issued by Commonwealth Securities Limited ABN 60 067 254 399 AFSL 238814 (CommSec), a wholly owned but non-guaranteed subsidiary of the Commonwealth Bank of Australia ABN 48 123 124 AFSL 234945. CommSec is a Market Participant of ASX Limited and Clove Australia Pty Limited, a Clearing Participant of ASX Clear Pty Limited and a Settlement Participant of ASX Settlement Pty Limited. Information contained in this statement is believed to be accurate at the time the statement is generated. CBA and its subsidiaries do not accept any liability for any errors or omissions contained in this statement, or any responsibility for any action taken in reliance on this statement. This document contains general information only and does not take into account your individual objectives, financial and taxation situations or needs. Before acting on the information, consider the appropriateness of your own objectives, needs, financial and taxation situation and, if necessary, seek appropriate independent financial and taxation advice. CBA is not a registered tax (financial) adviser under the Tax Agent Services Act 2009. If there are any errors in this statement, please contact us.

Address: Commonwealth Securities Limited, Locked Bag 22, Australia Square NSW 1215 | Phone: 13 15 19 | Website: www.commsec.com.au

If you are not satisfied with the service or advice you receive from us, you are entitled to complain. We have established procedures to ensure that all enquiries and complaints are properly dealt with. Please refer to our Financial Services Guide for more information. If an issue has not been resolved to your satisfaction, you can lodge a complaint with the Australian Financial Complaints Authority. AFCA provides fair and independent financial services complaint resolution that is free to consumers. Website: www.afca.org.au, Telephone: 1800 931 678 (free call), Email: info@afca.org.au, In writing to: Australian Financial Complaints Authority, GPO Box 3, Melbourne VIC 3001.



### 1 JULY 2022 - 30 JUNE 2023

GLOSSARY

Units The number of registered securities that you own.

Unit Price The Portfolio Valuation 'Unit Price' is calculated using a 'Reference' Price provided by the ASX which takes into account an adjustment to determine value at Close of

Market if the Security does not trade in the Closing Single Price Auction on the Valuation Date.

Brokerage The fee or charge that is paid by you when transacting a buy or sell.

When you are CHESS sponsored with a Broker you will be issued a unique number, called a HIN. Multiple holdings can be registered under the single HIN. A HIN starts Holder Identification Number (HIN)

with the letter X and usually followed by 10 numbers, e.g. X0001234567.

A dividend is a payment made to shareholders from the company. This payment is a portion of the company's profits. ASX listed companies typically pay dividends twice a year, usually as an 'interim' dividend and a 'final dividend'. From time to time, a company may also pay a 'special' dividend.

The ex-dividend date occurs two business days before the company's Record Date. To be entitled to a dividend a shareholder must have purchased the shares before Ex-dividend date

Interim dividend A dividend paid during the year, usually accompanying a company's interim financial statements.

Final dividend A dividend paid at the end of a company's financial year, representing a return based on the previous twelve months' financial performance and the future outlook.

Special dividend A dividend paid by the company outside typical recurring (interim and final) dividend cycle.

Record date The record date is the date the share registries use in determining who is entitled to a dividend or entitlement associated with a security. Those who held the security in

the company and were on the register on the record date are eligible for the entitlement.

Payment date The date on which a declared dividend is scheduled to be paid.

Unfranked dividend Dividends which do not carry a franking credit.

Franked dividend Franked dividends are paid to security holders out of profits on which the company has already paid tax

Franking /Imputation Credit A franking credit is your share of tax paid by a company on the profits from which your dividend is paid. They are also known as Imputation Credits.

Total subscription Total subscription can include, but is not limited to market data and research subscription fees and share trade alerts

Other fees Other fees can include, but are not limited to: Off market transfer fees, conditional trading fees, rejection fees, early and late settlement fees, fail fees, SRN query,

rebooking fees, cheque payment fee or cheque dishonour fees and the printing and posting of contract notes

Corporate action (CA) Any action initiated by the company or corporation, for the purpose of giving an entitlement to shareholders