THE JL & TL TURNER SUPERANNUATION FUND Create Entries Report

For the period 01 July 2022 to 30 June 2023

Total Profit	Amour
Income	107,300.9
Less Expense	10,278.3
Total Profit	97,022.5
Fax Summary	Amoun
Fund Tax Rate	15.00 %
Total Profit	97,022.55
Less Permanent Differences	47,069.02
Less Timing Differences	0.00
Less Exempt Pension Income	0.00
Less Other Non Taxable Income	0.00
Less LIC Deductions	0.00
Add SMSF Non Deductible Expenses	0.00
Add Other Non Deductible Expenses	0.00
Add Total Franking/Foreign/TFN/FRW Credits	2,478.3
Less Realised Accounting Capital Gains	(6,096.17
Less Accounting Trust Distributions	9,766.45
Add Taxable Trust Distributions	4,851.33
Add Distributed Foreign income	1,155.45
Less Tax Losses Deducted	0.00
Add SMSF Annual Return Rounding	(1.42)
Taxable Income	54,767.00
Income Tax on Taxable Income or Loss	8,215.05
Profit/(Loss) Available for Allocation	Amoun
Total Available Profit	42,022.59
Franking Credits	1,852.11
TFN Credits	0.00
Foreign Credits	626.24
FRW Credits	0.00
Total	43,874.70
ncome Tax Expense Available for Allocation	Amoun
Income Tax on Taxable Income or Loss	8,215.0
Member Specific Income Tax	(8,250.00)

Final Segment 1 from 01 July 2022 to 30 June 2023

Amount 07,300.96 10,278.37 97,022.59 Amount 15.00 % 97,022.59 17,069.02 0.00 0.00 0.00
Amount 15.00 % 97,022.59 15.00 % 97,022.59 17,069.02 0.00 0.00 0.00
Amount 15.00 % 97,022.59 17,069.02 0.00 0.00 0.00
Amount 15.00 % 97,022.59 47,069.02 0.00 0.00 0.00
15.00 % 97,022.59 47,069.02 0.00 0.00 0.00
97,022.59 \$7,069.02 0.00 0.00 0.00 0.00
17,069.02 0.00 0.00 0.00
0.00 0.00 0.00
0.00 0.00
0.00
0.00
0.00
2,478.35
6,096.17)
9,766.45
4,851.33
1,155.45
0.00
(1.42)
54,767.00
8,215.05
Amount
34,793.66
70,631.76
12,022.59
1,852.11
0.00
0.00
13,874.70
Amount
22,494.56
21,380.14
Amount
34,793.66
70,631.76
Amount
8,215.05

	-	ble for Allocation			Amour
	nber Specific I	come Tax			(8,250.00
Tett					(34.95
	to Members		Weighting%		Amour
-		er(TURJAY00001A)	51.27		(17.92
Tan	ia Louise Turn	er(TURTAN00001A)	48.73		(17.03
Calculation of	daily member	r weighted balances			
Jay Leonard T	urner (TURJA	Y00001A)			
Member Balanc	<u>e</u>				
01/07/2022	50010	Opening Balance		284,473.46	284,473.4
26/06/2023	52420	Contributions		27,500.00	376.7
26/06/2023	53800	Contributions Tax		(4,125.00)	(56.51
		Total Amount (Weig	hted)		284,793.6
Tania Louise T	urner (TURT	AN00001A)			
Member Balanc	<u>;e</u>				
01/07/2022	50010	Opening Balance		270,311.56	270,311.5
26/06/2023	52420	Contributions		27,500.00	376.7
26/06/2023	53800	Contributions Tax		(4,125.00)	(56.57
		Total Amount (Weig	hted)		270,631.7
Calculation of	Net Capital G	ains			
	-	Unsegregated Pool			177.9
Cap	ital gains from	Unsegregated Pool - Col	lectables		0.0
Сар	ital Gain Adjus	stment from prior segmen	ts		0.0
Rea	lised Notional	gains			0.0
Carr	ied forward los	sses from prior years			0.0
Curr	ent year capita	al losses from Unsegrega	ted Pool		6,248.5
Curr	ent year capita	al losses from Unsegrega	ted Pool - Collectables		0.0
Loss	ses Applied				177.9
Tota	I CGT Discour	nt Applied			0.0
Сар	ital Gain /(Los	sses carried forward)			0.0
CG1	allocated in	prior segments			0.0
Allo	cations of Ne	t Capital Gains to Pools	;		
Сар	ital Gain Propo	ortion - Unsegregated Poo	ol (0/0)=100.00%		0.0
Foreign Tax O	ffset Calculati	ions			
Segment	01 July 2022	2 to 30 June 2023			
Clair	mable FTO - U	Insegregated Pool			626.2
Clai	mable FTO				626.2

Total Claimable Foreign Credits for the Year	626.24
Foreign Tax Offset (Label C1)	626.24
Applied/Claimed FTO	626.24
Allocations of Foreign Tax Offset to Members	
Jay Leonard Turner(TURJAY00001A) - 51.27 %	321.07
Tania Louise Turner(TURTAN00001A) - 48.73 %	305.17
Total Foreign Tax Offset Allocated to Members	626.24

THE JL & TL TURNER SUPERANNUATION FUND **Trial Balance**

ast Year	Code	Account Name	Units	Debits ¢	Credit
	23800	Distributions Received		\$	
(113.28)	23800/ACM0011AU	AllianceBernstein Emrg Consumer Fd			501.8
(3,754.44)	23800/CFML.AX	Cfml Listed Property			
(11,008.03)	23800/CFMLANTIPO1	CFML Antipodes Global Fund			2,113.3
(5,779.63)	23800/CFMLFIRST	CFML First Sentier Inv Infras Fund			699.3
(4,307.62)	23800/CFMLFIXED1	CFML Fixed Interest Fund			
(6,617.24)	23800/CFMLSCHROD1	CFML Schroder Equity Opportunities Fund			3,875.40
(16,763.07)	23800/CFMLSTEWAR	CFML Aoris International SRI			0.78
(1,540.04)	23800/CMFLRARE1	CFML Rare Emerging Markets Fund			191.77
	23800/CVW1586AU	CFML Fairlight Global Fund			9.39
(1,415.01)	23800/HYPER.AX	Hyperion Aust Growth Companies Fund			158.94
(446.52)	23800/SFY.AX1	Spdr S&p/asx 50 Fund			1,106.2
(183.85)	23800/VAP.AX	Vanguard Australian Property Securities			1,109.4 ⁻
	24200	Index Etf Contributions			
(27,625.00)	24200/TURJAY00001A	(Contributions) Turner, Jay Leonard -			27,500.00
(27,625.00)	24200/TURTAN00001A	Accumulation (Contributions) Turner, Tania Louise -			27,500.00
83,264.22	24700	Accumulation Changes in Market Values of Investments			40,972.85
	25000	Interest Received			
(36.47)	25000/CBA10109944	Commonwealth Bank x944			758.20
	25000/ClearViewCASH	ClearView - Cash Account			803.46
2,750.00	30100	Accountancy Fees		2,838.00	
259.00	30400	ATO Supervisory Levy		259.00	
30.00	31500	Bank Charges		30.00	
	37500	Investment Expenses			
8,434.80	37500/00025	Investment Expenses		7,151.37	
6,409.63	48500	Income Tax Expense		5,736.70	
6,067.55	49000	Profit/Loss Allocation Account		91,285.89	
	50010	Opening Balance			
(282,008.13)	50010/TURJAY00001A	(Opening Balance) Turner, Jay Leonard -			284,473.46
(266,709.34)	50010/TURTAN00001A	Accumulation (Opening Balance) Turner, Tania Louise -			270,311.56
	52420	Accumulation Contributions			
(27,625.00)	52420/TURJAY00001A	(Contributions) Turner, Jay Leonard -			27,500.00
	52420/TURTAN00001A	Accumulation (Contributions) Turner, Tania Louise -			27,500.00
× 11/2023 12:19:2		Accumulation			,,

THE JL & TL TURNER SUPERANNUATION FUND **Trial Balance**

Last Year	Code	Account Name	Units	Debits	Credits
	53100	Share of Profit/(Loss)		\$	\$
20,576.69	53100/TURJAY00001A	(Share of Profit/(Loss)) Turner, Jay Leonard - Accumulation			22,815.63
19,463.56	53100/TURTAN00001A	- Accumulation (Share of Profit/(Loss)) Turner, Tania Louise - Accumulation			21,685.31
	53330	Income Tax			
439.23	53330/TURJAY00001A	(Income Tax) Turner, Jay Leonard - Accumulation			17.92
415.47	53330/TURTAN00001A	(Income Tax) Turner, Tania Louise - Accumulation			17.03
	53800	Contributions Tax			
4,143.75	53800/TURJAY00001A	(Contributions Tax) Turner, Jay Leonard - Accumulation		4,125.00	
4,143.75	53800/TURTAN00001A	(Contributions Tax) Turner, Tania Louise - Accumulation		4,125.00	
	60400	Bank Accounts			
89,133.36	60400/CBA10109944	Commonwealth Bank x944		70,321.93	
19,384.47	60400/ClearViewCASH	ClearView - Cash Account		9,098.97	
	60400/ClearViewMP	ClearView - Managed Portfolio		320.71	
	60800	Term Deposits			
	60800/MEB180	Members Equity Bank - 180 Day		20,000.00	
	61800	Distributions Receivable			
113.28	61800/ACM0011AU	AllianceBernstein Emrg Consumer Fd		475.36	
11,008.02	61800/CFMLANTIPO1	CFML Antipodes Global Fund		2,113.37	
5,779.64	61800/CFMLFIRST	CFML First Sentier Inv Infras Fund		699.31	
1,533.28	61800/CFMLFIXED1	CFML Fixed Interest Fund			0.00
4,658.75	61800/CFMLSCHROD1	CFML Schroder Equity Opportunities Fund		3,875.46	
11,740.41	61800/CFMLSTEWAR	CFML Aoris International SRI		0.78	
1,540.04	61800/CMFLRARE1	CFML Rare Emerging Markets Fund		191.77	
	61800/CVW1586AU	CFML Fairlight Global Fund		9.39	
1,366.67	61800/HYPER.AX	Hyperion Aust Growth Companies Fund		52.19	
446.52	61800/SFY.AX1	Spdr S&p/asx 50 Fund		308.12	
183.85	61800/VAP.AX	Vanguard Australian Property Securities Index Etf		414.95	
515.00	64000	Formation Expenses		515.00	
2,182.42	65700	Unsettled Transactions		1,890.05	
	78200	Units in Listed Unit Trusts (Australian)			
6,616.56	78200/ACM0011AU	AllianceBernstein Emrg Consumer Fd	17,216.5547	30,378.61	
69,438.30	78200/CFMLANTIPO1	CFML Antipodes Global Fund	79,692.5028	77,421.27	
32,566.55	78200/CFMLFIRST	CFML First Sentier Inv Infras Fund	39,085.0328	38,350.23	

THE JL & TL TURNER SUPERANNUATION FUND **Trial Balance**

As at 30 June 2023

ast Year	Code	Account Name	Units	Debits	Credits
				\$	\$
60,113.03	78200/CFMLFIXED1	CFML Fixed Interest Fund	78,824.7759	66,867.06	
64,513.08	78200/CFMLSCHROD1	CFML Schroder Equity Opportunities Fund	50,894.7356	72,845.64	
26,098.93	78200/CFMLSTEWAR	CFML Aoris International SRI	46,516.8391	43,679.31	
56,131.16	78200/CMFLRARE1	CFML Rare Emerging Markets Fund	48,073.6611	52,087.81	
52,198.92	78200/CVW1586AU	CFML Fairlight Global Fund	65,631.7563	58,871.69	
17,317.66	78200/HYPER.AX	Hyperion Aust Growth Companies Fund	6,070.6763	21,944.28	
19,583.73	78200/SFY.AX1	Spdr S&p/asx 50 Fund	698.0000	44,630.12	
6,224.02	78200/VAP.AX	Vanguard Australian Property Securities Index Etf	33,303.3286	28,604.23	
5,043.37	85000	Income Tax Payable/Refundable		798.30	
(10,646.00)	88000	Instalment Payable			695.00
			_		

Current Year Profit/(Loss): 97,022.59

762,316.87

762,316.87

26.45 26.45 C 475.36 501.81 C 501.81 501.81 C 2,113.37 2,113.37 C 2,113.37 2,113.37 C 2,113.37 2,113.37 C 2,113.37 2,113.37 C 2,113.37 2,113.37 C 2,113.37 C 3,875.46 3,875.46 C 4,930 3,930 C 3,330 3,930 C 3,340 C 3,420 C 3,			
26.45 26.45 C 475.36 501.81 C 501.81 501.81 C 2,113.37 2,113.37 C 3,875.46 3,875.46 C 4,975 3,975 3,975 2 4,975 3,975 3,975 3 4,975 3,975 3,975 3 4,		ceived (23800)	stributions Re
475.36 501.81 C 501.81 501.81 C 2,113.37 2,113.37 C,113.37 699.31 699.31 699.31 MLSCHROD1) 3,875.46 3,875.46 ewart) 0.78 0.78 ewart) 0.78 0.78 SE1) 191.77 191.77 191.77 191.77 191.77 9.39 9.39 0.39 9.39 9.39 0.39 9.39 9.39 0.39 SAX) 79.03 79.03		<u>ein Emrg Consumer Fd (ACM0011AU)</u>	AllianceBernste
501.81 501.81 C 2,113.37 2,113.37 2,113.37 C 2,113.37 2,113.37 C C 699.31 699.31 699.31 C 699.31 699.31 699.31 C MLSCHROD1) 3,875.46 3,875.46 C ewart) 0.78 0.78 C ewart) 0.78 0.78 C RE1) 191.77 191.77 C 9.39 9.39 C C SAX) 79.03 79.03 79.03 C		Distribution - ACM	24/01/2023
() () () () () () () () () ()		Distribution - ACM	30/06/2023
2,113.37 2,133.37 2,133.37 2,133.7			
2,113.37 2,113.37 2,113.37 C 699.31 699.31 699.31 C MLSCHROD1) 3,875.46 3,875.46 C automatical and and another ano		es Global Fund (CFMLANTIPO1)	CFML Antipode
D) MLSCHROD1) ALSCHROD1) ewart) 0.78 0.78 C 0.78 0.78 C 0.79 0.79 0.78 C 0.79 0.78 C 0.79 0.78 C 0.79 0.79 0.78 C 0.79 0.78 C		Distribution - CMFL Anti	30/06/2023
699.31 699.31 699.31 C MLSCHROD1) 3,875.46 3,875.46 3,875.46 C awart) 0.78 0.78 C C ewart) 0.78 0.78 C C SE1) 191.77 191.77 C <td></td> <td></td> <td></td>			
ALSCHROD1) MLSCHROD1) ewart) 0.78 0.78 C 0.78 0.78 C 0.79 0.79 0.78 C 0.79 0.78 C 0.79 0.70 C 0.79 0.70 C 0.79 0.7		ntier Inv Infras Fund (CFMLFIRST)	CFML First Se
MLSCHROD1) 3,875.46 3,875.46 3,875.46 C awart) 0.78 0.78 0.78 C awart) 0.78 0.78 C C Bewart) 0.78 0.78 C <td< td=""><td></td><td>Distribution - CMFL First</td><td>30/06/2023</td></td<>		Distribution - CMFL First	30/06/2023
3,875.46 3,875.46 3,875.46 C a,875.46 3,875.46 C C C ewart) 0.78 0.78 C			
ewart) 0.78 0.78 C ewart) 0.78 0.78 C 0.78 0.78 C 0.79 0.3 79.03 C		er Equity Opportunities Fund (CFMLSCHROD1)	CFML Schrode
ewart) 0.78 0.78 C 0.78 0.78 C 0.78 0.78 C 0.78 0.78 C 0.78 0.78 C 191.77 191.77 C 191.77 C 191.77 C 9.39 9.39 C 9.39 9.39 C 9.39 9.39 C 9.39 79.03 C		Distribution - CMFL Schroder	30/06/2023
0.78 0.78 C RE1) 191.77 191.77 C 191.77 191.77 C 191.77 C 9.39 9.39 C 9.39 C 9.39 9.39 C			
0.78 0.78 C RE1) 191.77 191.77 C 191.77 191.77 C 191.77 C 9.39 9.39 C 9.39 C 9.39 9.39 C		ternational SRI (CFMLSTEWAR)	CFML Aoris Int
RE1) 191.77 191.77 C 191.77 191.77 C 9.39 9.39 C 9.39 9.39 C 9.39 9.39 C 9.39 79.03 C		Distribution - CMFL Aoris (ex Stewart)	30/06/2023
191.77 191.77 C 191.77 191.77 C 9.39 9.39 C		· · · · · · · · · · · · · · · · · · ·	
191.77 191.77		merging Markets Fund (CMFLRARE1)	CFML Rare En
191.77 191.77		Distribution - CMFL Rare	30/06/2023
9.39 9.39 C 9.39 9.39 C 9.39 9.39 C 9.39 79.03 C			
9.39 9.39 C R.AX) 79.03 79.03 C		t Global Fund (CVW1586AU)	CEMI Fairlight
9.39 9.39 C R.AX) 79.03 79.03 C		Distribution - CMFL Fair	30/06/2023
79.03 79.03 C			00/00/2020
79.03 79.03 C		Growth Companies Fund (HYPER.AX)	Hyperion Aust
		Distribution - Hyper	15/10/2022
13.73 92.76 C		Distribution - Hyper	09/01/2023
13.99 106.75 C		Distribution - Hyper	11/04/2023
52.19 158.94 C		Distribution - Hyper	30/06/2023
158.94 158.94 C			
		50 Fund (SFY.AX1)	Spdr S&p/asx :
377.61 377.61 C		Distribution - SFY	15/10/2022
191.41 569.02 C		Distribution - SFY	12/01/2023
229.07 798.09 C		Distribution - SFY	14/04/2023
308.12 1,106.21 C		Distribution - SFY	30/06/2023
1,106.21 1,106.21 C			
Etf (VAP.AX)		tralian Property Securities Index Etf (VAP.AX)	Vanguard Aust
136.23 136.23 C		Distribution - VAP	10/10/2022
246.50 382.73 C		Distribution - VAP	11/01/2023
311.73 694.46 C		Distribution - VAP	12/04/2023
414.95 1,109.41 C		Distribution - VAP	30/06/2023
1,109.41 1,109.41 C			

Transaction Date	Description	Units	Debit	Credit	Balance
				27,500.00	27,500.00 C
(Contributions) Turner, Tania Louise - Accumulation (TURTAN00001A)				
26/06/2023	Super Contribution - JL & TL			27,500.00	27,500.00 C
				27,500.00	27,500.00 C
hanges in Mar	ket Values of Investments (24700)				
Changes in M	arket Values of Investments (24700)				
11/07/2022	Sell - CFML Anti (CFMLANTIPO)		521.61		521.61 D
11/07/2022	Sell - CFML Fixed (CFMLFIXED)		30.26		551.87 D
11/07/2022	Sell - CFML First (CFMLFIRST)		34.54		586.41 D
11/07/2022	Sell - CFML Rare (CMFLRARE)		741.76		1,328.17 D
11/07/2022	Unrealised Gain writeback as at 11/07/2022 (CMFLRARE)			54.90	1,273.27 D
11/07/2022	Unrealised Gain writeback as at 11/07/2022			25.74	1,247.53 D
11/07/2022	(CFMLFIXED) Unrealised Gain writeback as at 11/07/2022 (CFMLFIRST)			14.87	1,232.66 D
11/07/2022	Unrealised Gain writeback as at 11/07/2022 (CFMLANTIPO)			441.49	791.17 E
15/07/2022	Sell - CFML Anti (CFMLANTIPO)		9.77		800.94 E
15/07/2022	Sell - CFML Fixed (CFMLFIXED)		15.80		816.74 E
15/07/2022	Sell - CFML First (CFMLFIRST)		6.53		823.27 E
15/07/2022	Sell - CFML Rare (CMFLRARE)		10.61		833.88 E
15/07/2022	Unrealised Gain writeback as at 15/07/2022 (CMFLRARE)			0.90	832.98 [
15/07/2022	Unrealised Gain writeback as at 15/07/2022 (CFMLFIXED)			13.61	819.37
15/07/2022	Unrealised Gain writeback as at 15/07/2022 (CFMLFIRST)			2.31	817.06 [
15/07/2022	Unrealised Gain writeback as at 15/07/2022 (CFMLANTIPO)			8.92	808.14 [
09/08/2022	Sell - CFML Fair (CVW1586AU)		,913.06		2,721.20
09/08/2022	Sell - CFML Fixed (CFMLFIXED)		,021.37		3,742.57 [
09/08/2022	Unrealised Gain writeback as at 09/08/2022 (CFMLFIXED)			992.56	2,750.01
09/08/2022	Unrealised Gain writeback as at 09/08/2022 (CVW1586AU)			2,191.39	558.62
06/02/2023	Sell - Hyper (HYPER.AX)		388.31		946.93 [
06/02/2023	Unrealised Gain writeback as at 06/02/2023 (HYPER.AX)			271.14	675.79
07/02/2023	Sell - CFML Schroder (CFMLSCHROD)		24.01		699.80 I
07/02/2023	Unrealised Gain writeback as at 07/02/2023 (CFMLSCHROD)			86.74	613.06 [
08/02/2023	Sell - CFML Anti (CFMLANTIPO)		211.87		824.93 [
08/02/2023	Unrealised Gain writeback as at 08/02/2023 (CFMLANTIPO)		0.96	312.63	512.30 [
15/02/2023	Sell - Hyper (HYPER.AX)		0.86	0.00	513.16 [
15/02/2023	Unrealised Gain writeback as at 15/02/2023 (HYPER.AX) Sell - CFML Anti (CFMLANTIPO)		0.99	0.66	512.50 513.49
17/02/2023	Sell - CFML Schroder (CFMLSCHROD)		0.00	0.05	513.44 [
17/02/2023	Unrealised Gain writeback as at 17/02/2023			0.03	513.44
	(CFMLSCHROD)				
17/02/2023	Unrealised Gain writeback as at 17/02/2023 (CFMLANTIPO)			1.27	512.00 E
08/05/2023	Sell - CFML Anti (CFMLANTIPO)		755.00	2.92	509.08 E
08/05/2023	Sell - CFML Aoris (ex Stewart) (CFMLSTEWAR) Sell - CFML First (CFML FIRST)		755.26		1,264.34 C 1,273.74 C
08/05/2023 3/11/2023 12:"	Sell - CFML First (CFMLFIRST)		9.40		1,2/3./4

Transaction Date	Description	Units	Debit	Credit	Balance
08/05/2023	Unrealised Gain writeback as at 08/05/2023			5.68	1,268.06 DF
08/05/2023	(CFMLFIRST) Unrealised Gain writeback as at 08/05/2023 (CFMLANTIPO)			50.36	1,217.70 DF
08/05/2023	Unrealised Gain writeback as at 08/05/2023 (CFMLSTEWAR)			635.71	581.99 DF
29/06/2023	Sell - CFML Rare (CMFLRARE)			39.74	542.25 DR
29/06/2023	Unrealised Gain writeback as at 29/06/2023 (CMFLRARE)			105.93	436.32 DR
30/06/2023	(OWI LIXANC) Revaluation - 30/06/2022 @ \$3.007000 (Custom Firm (Exit)) - 6,070.676260 Units on hand (HYPER.AX)			103.05	333.27 DR
30/06/2023	Revaluation - 30/06/2022 @ \$0.968600 (Custom Firm (Exit)) - 48,073.661130 Units on hand (CMFLRARE)			1,192.60	859.33 CR
30/06/2023	Revaluation - 30/06/2022 @ \$0.964100 (Custom Firm (Exit)) - 39,085.032830 Units on hand (CFMLFIRST)		25.51		833.82 CR
30/06/2023	Revaluation - 30/06/2022 @ \$1.324500 (Custom Firm (Exit)) - 50,894.735650 Units on hand (CFMLSCHROD)		121.05		712.77 CR
30/06/2023	Revaluation - 30/06/2022 @ \$0.718900 (Custom Firm (Exit)) - 46,516.839140 Units on hand (CFMLSTEWAR)		148.69		564.08 CR
30/06/2023	Revaluation - 30/06/2023 @ \$0.897100 (System (Exit)) - 65,631.756300 Units on hand (CVW1586AU)			11,570.30	12,134.38 CR
30/06/2023	Revaluation - 30/06/2023 @ \$63.940000 (System) - 698.000000 Units on hand (SFY.AX)			1,112.59	13,246.97 CR
30/06/2023	Revaluation - 30/06/2022 @ \$0.832100 (Custom Firm (Exit)) - 78,824.775870 Units on hand (CFMLFIXED)		183.97		13,063.00 CR
30/06/2023	Revaluation - 30/06/2022 @ \$0.876000 (Custom Firm (Exit)) - 79,692.502810 Units on hand (CFMLANTIPO)			298.61	13,361.61 CR
30/06/2023	Revaluation - 30/06/2022 @ \$1.651900 (Custom Firm) - 17,216.554710 Units on hand (ACM0011AU)		676.53		12,685.08 CR
30/06/2023	(Activity 1787) Revaluation - 30/06/2023 @ \$77.300000 (System) - 33,303.328580 Units on hand (VAP.AX)			2,545,623.28	2,558,308.36 CR
30/06/2023	(Val. 200) Revaluation - 30/06/2023 @ \$0.858900 (Custom Firm) - 33,303.328580 Units on hand (VAP.AX)		2,545,743.07		12,565.29 CR
30/06/2023	Revaluation - 30/06/2023 @ \$3.614800 (Custom Firm (Exit)) - 6,070.676260 Units on hand (HYPER.AX)			3,689.76	16,255.05 CR
30/06/2023	Revaluation - 30/06/2023 @ \$1.083500 (Custom Firm (Exit)) - 48,073.661130 Units on hand (CMFLRARE)			5,523.66	21,778.71 CR
30/06/2023	Revaluation - 30/06/2023 @ \$0.981200 (Custom Firm (Exit)) - 39,085.032830 Units on hand (CFMLFIRST)			668.35	22,447.06 CR
30/06/2023	Revaluation - 30/06/2023 @ \$1.431300 (Custom Firm (Exit)) - 50,894.735650 Units on hand (CFMLSCHROD)			5,435.56	27,882.62 CR
30/06/2023	Revaluation - 30/06/2023 @ \$0.939000 (Custom Firm (Exit)) - 46,516.839140 Units on hand (CFMLSTEWAR)			10,238.35	38,120.97 CR
30/06/2023	Revaluation - 30/06/2023 @ \$0.897000 (Custom Firm) - 65,631.756300 Units on hand		6.56		38,114.41 CR
30/06/2023	(CVW1586AU) Revaluation - 30/06/2023 @ \$0.848300 (Custom Firm (Exit)) - 78,824.775870 Units on band (CEMLEIXED)			1,276.96	39,391.37 CR
30/06/2023	hand (CFMLFIXED) Revaluation - 30/06/2023 @ \$0.971500 (Custom Firm (Exit)) - 79,692.502810 Units on band (CFMLANTIPO)			7,610.64	47,002.01 CR
30/06/2023	hand (CFMLANTIPO) Revaluation - 30/06/2023 @ \$1.764500			1,938.58	48,940.59 CR

As at 30 June 2023

Transaction Date	Description	Units	Debit	Credit	Balance \$
	(Custom Firm) - 17,216.554710 Units on hand (ACM0011AU)				
30/06/2023	Sell - CMFL Fair (CVW1586AU)		151.11		48,789.48 CR
30/06/2023	Unrealised Gain writeback as at 30/06/2023 (CVW1586AU)			84.70	48,874.18 CR
30/06/2023	Sell - CFML Aoris (ex Stewart) (CFMLSTEWAR)		291.76		48,582.42 CR
30/06/2023	Unrealised Gain writeback as at 30/06/2023 (CFMLSTEWAR)			134.69	48,717.11 CR
30/06/2023	Revaluation - 30/06/2023 @ \$0.939000 (Custom Firm (Exit)) - 46,516.839140 Units on hand (CFMLSTEWAR)		3.74		48,713.37 CR
30/06/2023	Revaluation - 30/06/2023 @ \$0.897000 (Custom Firm) - 65,631.756300 Units on hand (CVW1586AU)			250.43	48,963.80 CR
30/06/2023	Revaluation - 30/06/2023 @ \$0.000000 (Custom Fund) - 0.000000 Units on hand (CFMLCASH)		7,990.95		40,972.85 CR
	· · · · · · · · · · · · · · · · · · ·		2,561,038.95	2,602,011.80	40,972.85 CR

Commonwealth Bank x944 (CBA10109944)

		758.20	758.20 CR
01/06/2023	Interest	51.72	758.20 CR
01/05/2023	Interest	57.15	706.48 CR
01/04/2023	Interest	66.74	649.33 CR
01/03/2023	Interest	67.46	582.59 CR
01/02/2023	Interest	80.64	515.13 CR
01/01/2023	Interest	80.29	434.49 CR
01/12/2022	Interest	85.83	354.20 CR
01/11/2022	Interest	89.47	268.37 CR
01/10/2022	Interest	85.50	178.90 CR
01/09/2022	Interest	56.37	93.40 CR
01/08/2022	Interest	29.14	37.03 CR
01/07/2022	Interest	7.89	7.89 CR
<u>commonwea</u>			

ClearView - Cash Account (ClearViewCASH)

		803.46	803.46 CR
03/06/2023	Interest - Jun23	29.24	803.46 CR
03/05/2023	Interest - May23	70.88	774.22 CR
05/04/2023	Interest - Apr23	127.20	703.34 CR
03/03/2023	Interest - Mar23	103.17	576.14 CR
01/02/2023	Interest - Feb23	94.75	472.97 CR
03/01/2023	Interest - Jan23	106.36	378.22 CR
01/12/2022	Interest - Dec22	87.13	271.86 CR
01/11/2022	Interest - Nov22	72.55	184.73 CR
03/10/2022	Interest - Oct22	63.86	112.18 CR
01/09/2022	Interest - Sep22	40.45	48.32 CR
01/08/2022	Interest - Aug22	7.87	7.87 CR

Accountancy Fees (30100)

Accountancy Fees (30100)		
30/11/2022 Accounting Fee	2,838.00	2,838.00 DR
-	2,838.00	2,838.00 DR

ATO Supervisory Levy (30400)

As at 30 June 2023

Transaction Date	Description	Units	Debit	Credit	Balance \$
ATO Supervis	ory Levy (30400)				
06/01/2023	l/Tax - 2022		259.00		259.00 DR
			259.00		259.00 DR
Bank Charges (<u></u>				
Bank Charges	<u>s (31500)</u>				
09/12/2022	Bank Audit Certificate Fee		30.00		30.00 DR
			30.00		30.00 DR
Investment Exp	enses (37500)				
Investment Ex	(penses (00025)				
03/07/2022	Fees - Jul22		577.65		577.65 DR
26/07/2022	Distribution FY22 - CMFL Anti			0.01	577.64 DR
26/07/2022	Distribution FY22 - CMFL Schroder			0.01	577.63 DR
26/07/2022	Distribution FY22 - CMFL Fisrt		0.01		577.64 DR
04/08/2022	Fees - Aug22		589.40		1,167.04 DR
07/09/2022	Fees - Sep22		596.68		1,763.72 DR
05/10/2022	Fees - Oct22		575.36		2,339.08 DR
06/11/2022	Fees - Nov22		593.67		2,932.75 DR
05/12/2022	Fees - Dec22		579.46		3,512.21 DR
06/01/2023	Fees - Jan23		600.88		4,113.09 DR
03/02/2023	Fees - Feb23		603.30		4,716.39 DR
03/02/2023	Fees - Mar23		548.19		4,710.39 DR 5,264.58 DR
05/04/2023			607.35		5,204.38 DR
05/04/2023	Fees - Apr23 Fees - May23		592.54		
					6,464.47 DR
05/06/2023	Fees - Jun23		686.90 7,151.39	0.02	7,151.37 DR 7,151.37 DR
Income Tax Exp			1,101.00	0.02	1,101.01 DK
-	xpense (48500)				
30/06/2023	Create Entries - Franking Credits Adjustment -			1,852.11	1,852.11 CR
	30/06/2023			626.24	2,478.35 CR
30/06/2023	Create Entries - Foreign Credits Adjustment - 30/06/2023			020.24	
30/06/2023	Create Entries - Income Tax Expense - 30/06/2023		8,215.05		5,736.70 DR
			8,215.05	2,478.35	5,736.70 DR
Profit/Loss Allo	cation Account (49000)				
Profit/Loss All	ocation Account (49000)				
26/06/2023	System Member Journals		23,375.00		23,375.00 DR
26/06/2023	System Member Journals		23,375.00		46,750.00 DR
30/06/2023	Create Entries - Profit/Loss Allocation -		22,815.63		69,565.63 DR
30/06/2023	30/06/2023 Create Entries - Profit/Loss Allocation -		21,685.31		91,250.94 DR
30/06/2023	30/06/2023 Create Entries - Income Tax Expense		17.92		91,268.86 DR
30/06/2023	Allocation - 30/06/2023 Create Entries - Income Tax Expense		17.03		91,285.89 DR
	Allocation - 30/06/2023		91,285.89		91,285.89 DR
			51,203.03		31,203.09 D

Opening Balance (50010)

(Opening Balance) Turner, Jay Leonard - Accumulation (TURJAY00001A)

Balance	Credit	Debit	Units	Description	Transaction Date
282,008.13 CF				Opening Balance	01/07/2022
284,473.46 CF	2,465.33			Close Period Journal	01/07/2022
284,473.46 CF	2,465.33				
			<u> N00001A)</u>	ance) Turner, Tania Louise - Accumulation (TUR	(Opening Bala
266,709.34 CF				Opening Balance	01/07/2022
270,311.56 CF	3,602.22			Close Period Journal	01/07/2022
270,311.56 CF	3,602.22				
				<u>52420)</u>	Contributions (5
			<u>001A)</u>) Turner, Jay Leonard - Accumulation (TURJAY	(Contributions)
27,625.00 CF				Opening Balance	01/07/2022
0.00 DF		27,625.00		Close Period Journal	01/07/2022
27,500.00 CF	27,500.00			System Member Journals	26/06/2023
27,500.00 CF	27,500.00	27,625.00			
			0001A)) Turner, Tania Louise - Accumulation (TURTAN	(Contributions)
27,625.00 CF				Opening Balance	01/07/2022
0.00 DF		27,625.00		Close Period Journal	01/07/2022
27,500.00 CF	27,500.00	·		System Member Journals	26/06/2023
27,500.00 CF	27,500.00	27,625.00			
				(1.055) (53100)	hare of Profit/(
				it/(Loss)) Turner, Jay Leonard - Accumulation (T	-
20,576.69 DF			<u>KJA 10000 (A)</u>		01/07/2022
20,370.09 DF	20,576.69			Opening Balance Close Period Journal	01/07/2022
22,815.63 CF	22,815.63			Create Entries - Profit/Loss Allocation -	30/06/2023
22,815.63 CF	43,392.32			30/06/2023	30/00/2023
22,015.05 01	45,552.52			it/(Loss)) Turner, Tania Louise - Accumulation ((Shara of Drof
10 462 FC DI			INTANOOOTA)		
19,463.56 DF	10 462 56			Opening Balance	01/07/2022
0.00 DF	19,463.56			Close Period Journal	01/07/2022
21,685.31 CF	21,685.31			Create Entries - Profit/Loss Allocation - 30/06/2023	30/06/2023
21,685.31 CF	41,148.87				
					ncome Tax (533
			<u>01A)</u>	Turner, Jay Leonard - Accumulation (TURJAY00	(Income Tax)
439.23 DF				Opening Balance	01/07/2022
0.00 DF	439.23			Close Period Journal	01/07/2022
17.92 CF	17.92			Create Entries - Income Tax Expense Allocation - 30/06/2023	30/06/2023
17.92 CF	457.15				
			<u>001A)</u>	Turner, Tania Louise - Accumulation (TURTANC	(Income Tax)
415.47 DF				Opening Balance	01/07/2022
0.00 DF	415.47			Close Period Journal	01/07/2022
17.03 CF	17.03			Create Entries - Income Tax Expense Allocation - 30/06/2023	30/06/2023
17.03 CF	432.50				
					Contributions Ta
			V00001A)	Text) Trumper level concerd. Accuracylation (TUD	
			<u>(100001A)</u>	s Tax) Turner, Jay Leonard - Accumulation (TUR	(Contributions

Date	Description	Units Debit	Credit	Balance
01/07/2022	Close Period Journal		4,143.75	0.00 DI
26/06/2023	System Member Journals	4,125.00		4,125.00 DI
		4,125.00	4,143.75	4,125.00 DI
(Contributions	Tax) Turner, Tania Louise - Accumulation (TURTAN00001A)			
01/07/2022	Opening Balance			4,143.75 DF
01/07/2022	Close Period Journal		4,143.75	0.00 DI
26/06/2023	System Member Journals	4,125.00		4,125.00 DF
		4,125.00	4,143.75	4,125.00 DI
nk Accounts	(60400)			
Commonweal	th Bank x944 (CBA10109944)			
01/07/2022	Opening Balance			89,133.36 DI
01/07/2022	Interest	7.89		89,141.25 DI
20/07/2022	Bank Transfer		5,000.00	84,141.25 DI
01/08/2022	Interest	29.14		84,170.39 DF
22/08/2022	Bank Transfer		5,000.00	79,170.39 DI
01/09/2022	Interest	56.37		79,226.76 DI
20/09/2022	Bank Transfer		5,000.00	74,226.76 Dł
01/10/2022	Interest	85.50		74,312.26 DI
03/10/2022	PAYGI - Jun22		10,646.00	63,666.26 DI
20/10/2022	Bank Transfer		5,000.00	58,666.26 DI
23/10/2022	PAYGI - Sep22		2,920.00	55,746.26 DI
23/10/2022	PAYGI - Dec22		2,920.00	52,826.26 DI
01/11/2022	Interest	89.47		52,915.73 DI
21/11/2022	Bank Transfer		5,000.00	47,915.73 DI
30/11/2022	Accounting Fee		2,838.00	45,077.73 DI
01/12/2022	Interest	85.83		45,163.56 DI
09/12/2022	Bank Audit Certificate Fee		30.00	45,133.56 DI
20/12/2022	Bank Transfer		5,000.00	40,133.56 DI
01/01/2023	Interest	80.29		40,213.85 DI
06/01/2023	l/Tax - 2022	4,784.37		44,998.22 DI
20/01/2023	Bank Transfer	.,	5,000.00	39,998.22 DI
01/02/2023	Interest	80.64	- ,	40,078.86 DI
20/02/2023	Bank Transfer		5,000.00	35,078.86 DI
01/03/2023	Interest	67.46	-,	35,146.32 DI
20/03/2023	Bank Transfer		5,000.00	30,146.32 DI
01/04/2023	Interest	66.74	-,	30,213.06 DI
20/04/2023	Bank Transfer	00.11	5,000.00	25,213.06 DF
01/05/2023	Interest	57.15	0,000.00	25,270.21 DI
22/05/2023	Bank Transfer	01.10	5,000.00	20,270.21 DF
01/06/2023	Interest	51.72		20,321.93 DF
20/06/2023	Bank Transfer	01.12	5,000.00	15,321.93 DI
26/06/2023	Super Contribution - JL & TL	55,000.00	0,000.00	70,321.93 DI
		60,542.57	79,354.00	70,321.93 DI
<u>Clear</u> View - Ca	ash Account (ClearViewCASH)			,
01/07/2022	Opening Balance			19,384.47 DI
03/07/2022	Fees - Jul22		577.65	18,806.82 DI

Balance	Credit	Units Debit	Description	Transaction Date
18,990.67 E		183.85	Distribution FY22 - VAP	08/07/2022
19,437.19 E		446.52	Distribution FY22 - SFY	12/07/2022
20,803.86 E		1,366.67	Distribution FY22 - Hyper	12/07/2022
25,803.86 E		5,000.00	Bank Transfer	20/07/2022
25,917.14 D		113.28	Distribution FY22 - ACM	20/07/2022
27,457.18 D		1,540.04	Distribution FY22 - CMFL Rare	26/07/2022
38,465.21 D		11,008.03	Distribution FY22 - CMFL Anti	26/07/2022
43,123.97 E		4,658.76	Distribution FY22 - CMFL Schroder	26/07/2022
48,903.60 E		5,779.63	Distribution FY22 - CMFL Fisrt	26/07/2022
50,436.88 E		1,533.28	Distribution FY22 - CMFL Fixed	26/07/2022
62,177.29 D		11,740.41	Distribution FY22 - CMFL Aoris (ex Stewart)	26/07/2022
57,177.29 D	5,000.00		Buy - VAP & ACM	26/07/2022
57,185.16 E		7.87	Interest - Aug22	01/08/2022
56,595.76 D	589.40		Fees - Aug22	04/08/2022
61,595.76 D		5,000.00	Bank Transfer	22/08/2022
56,595.76 D	5,000.00		Buy - VAP & ACM	26/08/2022
56,636.21 C		40.45	Interest - Sep22	01/09/2022
56,039.53 E	596.68		Fees - Sep22	07/09/2022
61,039.53 D		5,000.00	Bank Transfer	20/09/2022
56,039.53 E	5,000.00		Buy - VAP & ACM	27/09/2022
56,103.39 E		63.86	Interest - Oct22	03/10/2022
55,528.03 C	575.36		Fees - Oct22	05/10/2022
55,664.26 D		136.23	Distribution - VAP	10/10/2022
56,041.87 E		377.61	Distribution - SFY	15/10/2022
56,120.90 E		79.03	Distribution - Hyper	15/10/2022
61,120.90 E		5,000.00	Bank Transfer	20/10/2022
56,120.90 E	5,000.00		Buy - VAP & ACM	26/10/2022
56,193.45 E		72.55	Interest - Nov22	01/11/2022
55,599.78 D	593.67		Fees - Nov22	06/11/2022
60,599.78 E		5,000.00	Bank Transfer	21/11/2022
55,599.78 D	5,000.00		Buy - VAP & ACM	28/11/2022
55,686.91 D	-,	87.13	Interest - Dec22	01/12/2022
55,107.45 D	579.46		Fees - Dec22	05/12/2022
60,107.45 E		5,000.00	Bank Transfer	20/12/2022
55,107.45 E	5,000.00	-,	Buy - VAP & ACM	29/12/2022
55,213.81 D	0,000.00	106.36	Interest - Jan23	03/01/2023
54,612.93 E	600.88		Fees - Jan23	06/01/2023
54,626.66 D		13.73	Distribution - Hyper	09/01/2023
54,873.16 D		246.50	Distribution - VAP	11/01/2023
55,064.57 E		191.41	Distribution - SFY	12/01/2023
60,064.57 E		5,000.00	Bank Transfer	20/01/2023
60,091.02 E		26.45	Distribution - ACM	24/01/2023
55,091.02 E	5,000.00	20.40	Buy - VAP & ACM	27/01/2023
55,185.77 E	0,000.00	94.75	Interest - Feb23	01/02/2023
54,582.47 E	603.30	34.13	Fees - Feb23	01/02/2023
59,582.47 L	003.30	5,000.00	Bank Transfer	20/02/2023
J3,J02.47 L		3,000.00		28/02/2023

Transaction Date	Description	Units Debit	Credit	Balance
03/03/2023	Fees - Mar23		548.19	54,034.28 [
03/03/2023	Interest - Mar23	103.17		54,137.45 [
20/03/2023	Bank Transfer	5,000.00		59,137.45
28/03/2023	Buy - VAP & ACM		5,000.00	54,137.45
05/04/2023	Fees - Apr23		607.35	53,530.10
05/04/2023	Interest - Apr23	127.20		53,657.30
11/04/2023	Distribution - Hyper	13.99		53,671.29
12/04/2023	Distribution - VAP	311.73		53,983.02
14/04/2023	Buy - SFY		23,933.80	30,049.22
14/04/2023	Term Deposit - MEB		20,000.00	10,049.22
14/04/2023	Distribution - SFY	229.07		10,278.29
20/04/2023	Bank Transfer	5,000.00		15,278.29
27/04/2023	Bank Transfer		5,000.00	10,278.29
03/05/2023	Interest - May23	70.88		10,349.17
04/05/2023	Fees - May23		592.54	9,756.63
22/05/2023	Bank Transfer	5,000.00		14,756.63
26/05/2023	Bank Transfer		5,000.00	9,756.63
03/06/2023	Interest - Jun23	29.24		9,785.87
05/06/2023	Fees - Jun23		686.90	9,098.97
20/06/2023	Bank Transfer	5,000.00		14,098.97
27/06/2023	Bank Transfer		5,000.00	9,098.97
		100,799.68	111,085.18	9,098.97
ClearView - M	anaged Portfolio (ClearViewMP)			
11/07/2022	Sell - CFML Anti	3,911.04		3,911.04
11/07/2022	Sell - CFML Fixed	134.42		4,045.46
11/07/2022	Sell - CFML First	254.31		4,299.77
11/07/2022	Sell - CFML Rare	3,817.78		8,117.55
15/07/2022	Sell - CFML Anti	79.76		8,197.31
15/07/2022	Sell - CFML Fixed	71.45		8,268.76
15/07/2022	Sell - CFML First	38.24		8,307.00
15/07/2022	Sell - CFML Rare	61.50		8,368.50
15/07/2022	Buy - CFML Fair		2,007.97	6,360.53
15/07/2022	Buy - CFML Anti		104.56	6,255.97
15/07/2022	Buy - CFML Schroder		875.15	5,380.82
15/07/2022	Buy - CFML Fixed		94.04	5,286.78
15/07/2022	Buy - CFML Aoris (ex Stewart)		1,278.62	4,008.16
15/07/2022	Buy - CFML First		50.20	3,957.96
15/07/2022	Buy - CFML Rare		81.07	3,876.89
21/07/2022	Buy - Hyper		1,759.58	2,117.31
03/08/2022	Buy - CFML Aoris (ex Stewart)		2,117.31	0.00
09/08/2022	Sell - CFML Fair	7,207.91	_,	7,207.91
09/08/2022	Sell - CFML Fixed	5,322.46		12,530.37
15/08/2022	Buy - CFML Anti	0,022.40	6,088.11	6,442.26
15/08/2022	Buy - CFML Aoris (ex Stewart)		5,748.24	694.02
31/01/2023	Buy - CFML First		694.02	0.00
06/02/2023	Sell - Hyper	1,500.43	007.02	1,500.43
07/02/2023	Sell - CFML Schroder	4,733.58		6,234.01
01/02/2023		4,103.00		0,234.01

90922023 Buy - CFML First 1,600.43 7,660.43 10022023 Buy - CFML First 2,618.16 6,30.08 10022023 Buy - CFML First 1,97.77 5,223.23 10022023 Sui - CFML First 1,97.77 3,225.23 17022023 Seii - CFML Arti 3,14.30 3,242.25 17022023 Seii - CFML Schooler 9,11 3,251.36 17022023 Seii - CFML Schooler 9,11 3,251.36 17022023 Buy - CFML Schooler 9,14.90 7,68.44 12052023 Buy - CFML First 3,14.49 7,68.43 12052023 Buy - CFML First 1,14.65 2,005.27 12052023 Buy - CFML Artis (ex Stewart) 1,44.65 2,005.27 12052023 Buy - CFML Artis (ex Stewart) 1,44.65 2,005.27 12052023 Buy - CFML Artis (ex Stewart) 1,44.65 2,005.27 12052023 Buy - CFML Artis (ex Stewart) 1,44.65 2,005.27 10052023 Buy - CFML Artis (ex Stewart) 1,45.77 3,08.70 10052	Transaction Date	Description	Units Debit	Credit	Balance \$
10022023 Buy - CFML Fixed 2,618.16 5,340.98 10022023 Buy - CFML Fixed 11,977.5 5,222.33 10022023 Sell - CFML Aoris (ex Stewart) 13,02 3,225.55 17/022023 Sell - CFML Schooder 9,11 3,225.55 17/022023 Sell - CFML Schooder 9,11 3,225.55 17/022023 Sell - CFML Schooder 9,11 3,251.36 07/052023 Bay - CFML Fair 447.65 7,488.61 02/052023 Bay - CFML Rate 3,143.97 1,169.76 02/052023 Bay - CFML Rate 967.57 1182.19 02/052023 Bay - CFML Fixed 114.77 2,205.16 02/052023 Bay - CFML Fixed 114.77 2,205.19 02/052023 Bay - CFML Fixed 114.77 2,205.19 02/052023 Bay - CFML Fixed 114.77 2,205.19 02/052023 Bay - CFML Fixed 134.59 2,005.19 03/052023 Bay - CFML Fixed 2,005.00 7,001.19 03/052023 Bay - CFML Fixed	08/02/2023	Sell - CFML Anti	3,225.56		9,459.57 DR
10/02/2023 Buy - CFML First 1,97,75 5,223,23 10/02/2023 Buy - CFML First 1,97,67 3,225,56 15/02/2023 Sell - CFML Anti 13,02 3,224,25 17/02/2023 Sell - CFML Anti 13,02 3,224,25 17/02/2023 Sell - CFML Schooder 9,11 3,261,36 27/04/2023 Buy - CFML Schooder 3,14,40 7,936,46 02055/2023 Buy - CFML Fixed 3,14,40 7,936,46 02055/2023 Buy - CFML Fixed 3,14,47 1,169,76 02055/2023 Buy - CFML Fixed 3,14,47 1,169,76 02055/2023 Buy - CFML Fixed 3,144,68 4,304,137 02055/2023 Buy - CFML Fixed 2,005,42 3,144,77 1,219 04055/2023 Sell - CFML Anti 5,000,00 7,200,19 3,005,223 1005/2023 Buy - CFML Fixed 5,000,00 7,200,19 3,005,223 1005/2023 Buy - CFML Fixed 5,000,00 7,200,19 3,005,223 3,00,023 3,00,023 3,02,024 4,350,33	09/02/2023	Buy - CFML First		1,500.43	7,959.14 DR
1002/2023 Buy - CFML First 1,907,67 3,225,56 15/02/2023 Sail - CFML Anit 3,67 3,222,32 17/02/2023 Sail - CFML Anit 3,242,51 3,242,52 17/02/2023 Sail - CFML Anit 3,242,55 3,242,52 17/02/2023 Buy - CFML Schooder 9,11 3,242,55 27/04/2023 Buy - CFML Schooder 314,90 7,956,46 2005/2023 Buy - CFML Fish 314,90 7,956,46 2005/2023 Buy - CFML Schooder 314,90 7,956,46 2005/2023 Buy - CFML Anit 565,65 7,88,44 0805/2023 Sail - CFML Anit 5,000,00 7,200,19 2005/2023 Sail - CFML Anit 11,47,7 2,200,19 2005/2023 Bay - CFML First 11,47,7 2,200,19 2005/2023 Bay - CFML First 11,47,7 2,200,19 2005/2023 Bay - CFML Anit 5,000,00 7,200,19 2005/2023 Bay - CFML First 11,47,7 2,201,19 2005/2023 Bay - CFML First	10/02/2023	Buy - CFML Fixed		2,618.16	5,340.98 DR
15/02/2023 Seil - FML Arti 3,267 3,229,23 17/02/2023 Seil - CFML Arti 13,02 3,242,25 17/02/2023 Bank Transfer 5,000,00 8,251,36 01/05/2023 Buy, - FML Fair 447,65 7,488,81 02/05/2023 Buy, - CFML Fair 447,65 7,488,81 02/05/2023 Buy, - CFML Fair 3,184,68 4,304,13 02/05/2023 Buy, - CFML Fair 3,184,68 4,304,13 02/05/2023 Buy, - CFML Fair 3,184,65 -7,88,44 08/05/2023 Seil - CFML Arti 566,65 -7,88,44 08/05/2023 Seil - CFML Arti 566,65 -7,88,44 08/05/2023 Seil - CFML Arti 11,47 -2,006,19 20/05/2023 Buy, - CFML Arti 14,47 -2,006,19 20/05/2023 Buy, - CFML Arti 666,19 6,282,25 31/05/2023 Buy, - CFML Arti 666,19 6,282,25 31/05/2023 Buy, - CFML Arti 682,01 4,35,85 31/05/2023 Buy, - CFML Kird	10/02/2023	Buy - CFML Aoris (ex Stewart)		117.75	5,223.23 DR
17/02/2023 Sell - CFML Schroder 9.11 3.242.25 17/02/2023 Sell - CFML Schroder 9.11 3.251.36 07/05/2023 Buy - Hyper 3.14.30 7,966.46 02/05/2023 Buy - CFML Fair 3.14.30 7,966.46 02/05/2023 Buy - CFML Schroder 3.14.30 7,966.46 02/05/2023 Buy - CFML Schroder 3.14.30 7,966.46 02/05/2023 Buy - CFML Schroder 3.14.37 1.169.76 02/05/2023 Sell - CFML Anit 566.66 7.88.44 08/05/2023 Sell - CFML Anit 566.66 7.88.44 08/05/2023 Sell - CFML First 114.77 2.200.79 30/05/2023 Buy - CFML First 1.346.58 2.065.44 31/05/2023 Buy - CFML Anit 500.00.00 7.80.14 31/05/2023 Buy - CFML Anit 900.81 5.382.44 31/05/2023 Buy - CFML First 3.314.65 1.311.66 31/05/2023	10/02/2023	Buy - CFML First		1,997.67	3,225.56 DR
17/02/2023 Sell - CFML Schroder 9.11 3.251.36 27/04/2023 Bark Transfer 5,000.00 62,251.36 01/05/2023 Buy - CFML Schroder 3.14.90 7,368.46 02/05/2023 Buy - CFML Schroder 3.14.80 4.304.13 02/05/2023 Buy - CFML Schroder 3.14.86 4.304.13 02/05/2023 Buy - CFML Schroder 3.14.86 4.304.13 02/05/2023 Buy - CFML Rate 3.14.86 4.304.13 02/05/2023 Buy - CFML Rate 3.87.57 182.19 08/05/2023 Sell - CFML Antif 5.66.5 7.88.44 08/05/2023 Sell - CFML Antif 5.000.00 7.200.19 26/05/2023 Sell - CFML Antif 6.82.44 3.005/2023 Buy - CFML Fair 6.82.44 31/05/2023 Buy - CFML Schroder 2.47.75 6.82.44 31/05/2023 Buy - CFML Schroder 2.47.57 6.82.44 31/05/2023 Buy - CFML Schroder 2.47.57 3.08.76 31/05/2023 Buy - CFML Schroder 3.08.72 3.08.76 </td <td>15/02/2023</td> <td>Sell - Hyper</td> <td>3.67</td> <td></td> <td>3,229.23 DR</td>	15/02/2023	Sell - Hyper	3.67		3,229.23 DR
27/04/2023 Bark Transfer 5,000.00 8,251.36 01/05/2023 Buy - CFML Fair 314.90 7,936.46 02/05/2023 Buy - CFML Fair 3,184.68 4,304.13 02/05/2023 Buy - CFML Fixed 3,184.68 4,304.13 02/05/2023 Buy - CFML Fixed 3,184.68 4,304.13 02/05/2023 Seli - CFML Anti 556.65 738.84 08/05/2023 Seli - CFML Fair 11,47.7 2,200.19 08/05/2023 Seli - CFML Fair 114.77 2,200.19 08/05/2023 Buy - CFML Fair 5,000.00 7,200.19 08/05/2023 Buy - CFML Fair 5,000.00 7,200.19 08/05/2023 Buy - CFML Fair 5,000.00 7,200.19 08/05/2023 Buy - CFML Fixed 5,000.00 3,764.33 31/05/2023 Buy - CFML Anti 900.57 3,308.76 31/05/2023 Buy - CFML Anti 90.55 3,008.76 31/05/2023 Buy - CFML Anti 90.55 3,008.76 31/05/2023 Buy - CFML Anti	17/02/2023	Sell - CFML Anti	13.02		3,242.25 DR
01/05/2023 Buy - Hyper 314.90 7,936.46 02/05/2023 Buy - CFML Fair 447.65 7,488.41 02/05/2023 Buy - CFML Schoder 3,184.68 44,0413 02/05/2023 Buy - CFML Rare 987.57 182.19 08/05/2023 Seil - CFML Anti 556.65 738.84 08/05/2023 Seil - CFML Anti 1,445.58 2,005.42 08/05/2023 Seil - CFML Anti 114.77 2,200.19 26/05/2023 Buy - CFML First 114.77 2,200.19 20/05/2023 Buy - CFML Fair 5,000.00 7,20.19 20/05/2023 Buy - CFML Fair 5,000.00 7,20.19 20/05/2023 Buy - CFML Rati 90.61 5,382.44 31/05/2023 Buy - CFML Rati 90.61 5,382.44 31/05/2023 Buy - CFML Fixed 736.10 3,794.33 31/05/2023 Buy - CFML Rati 68.66 2,875.18 31/05/2023 Buy - CFML Rati 68.66 2,875.18 31/05/2023 Buy - CFML Rati 5,300.00 <td>17/02/2023</td> <td>Sell - CFML Schroder</td> <td>9.11</td> <td></td> <td>3,251.36 DR</td>	17/02/2023	Sell - CFML Schroder	9.11		3,251.36 DR
02052023 Buy - CFML Fair 447.65 7.488.81 02052023 Buy - CFML Schoder 3.184.68 4.304.13 02052023 Buy - CFML Rare 987.57 182.19 02052023 Sel - CFML Anit 556.65 7.88.4 02052023 Sel - CFML Anit 556.65 7.88.4 02052023 Sel - CFML Anit 1.346.58 2.085.42 02052023 Sel - CFML First 11.47.7 2.0019 26052023 Buy - CFML First 11.47.7 2.0019 30052023 Buy - CFML First 5.000.00 7.200.19 30052023 Buy - CFML First 14.7.7 5.852.44 31052023 Buy - CFML First 468.19 6.283.25 31052023 Buy - CFML First 430.65 2.47.75 31052023 Buy - CFML First 433.68 2.875.18 31052023 Buy - CFML Rare 688.66 2.186.52 31062023 Buy - CFML Rare 5.000.00 5.000.00 23062023 Buy - CFML Rare 5.331.186 133.01.8	27/04/2023	Bank Transfer	5,000.00		8,251.36 DR
0205/2023 Buy - CFML Schroder 3,184.68 4,304.13 0205/2023 Buy - CFML Fixed 3,134.37 1,169.76 0205/2023 Buy - CFML Rare 987.57 182.19 0805/2023 Sell - CFML Anti 556.65 738.84 0805/2023 Sell - CFML Anti 114.77 2200.19 2805/2023 Bank Transfer 5,000.00 7.200.19 3005/2023 Buy - CFML First 114.77 2208.25 3105/2023 Buy - CFML Rare 669.19 6.282.25 3105/2023 Buy - CFML Schroder 306.1 3.582.44 3105/2023 Buy - CFML Rare 862.01 4.504.33 3105/2023 Buy - CFML Rare 686.10 3.582.44 3105/2023 Buy - CFML Rare 862.01 4.504.33 3105/2023 Buy - CFML Rare 862.01 4.504.33 3105/2023 Buy - CFML Rare 2.186.52 0.00 2206/2023 Buy - CFML Rare 5.000.00 5.000.00 2906/2023 Buy - CFML Rare 8.311.66	01/05/2023	Buy - Hyper		314.90	7,936.46 DR
0205/2023 Buy - CFML Fixed 3.134.37 1.169.76 0205/2023 Buy - CFML Rare 987.57 182.19 0805/2023 Sell - CFML Anti 556.65 738.84 0805/2023 Sell - CFML Anti 1.346.58 2.085.24 0805/2023 Bank Transfer 5.000.00 7.200.19 2005/2023 Bank Transfer 5.000.00 7.200.19 3005/2023 Buy - CFML First 114.77 2.205.24 3105/2023 Buy - CFML First 900.81 5.322.44 3105/2023 Buy - CFML Anti 900.81 5.322.44 3105/2023 Buy - CFML Anti 900.81 5.322.43 3105/2023 Buy - CFML Anti 900.81 5.322.44 3105/2023 Buy - CFML Rare 868.61 2.868.62 3105/2023 Buy - CFML Rare 831.66 2.186.52 3105/2023 Buy - CFML Rare 5.000.00 5.000.00 2206/2023 Buy - CFML Rare 8.311.66 13.316.61 3006/2023 Buy - CFML Rare 2.455.70	02/05/2023	Buy - CFML Fair		447.65	7,488.81 DR
0205/2023 Buy - CFML Rare 987.57 182.19 0805/2023 Sell - CFML Anti 556.65 738.84 0805/2023 Sell - CFML Antis (ex Stewart) 1,346.58 2,085.42 0805/2023 Sell - CFML Antis (ex Stewart) 114.77 2,200.19 26/05/2023 Bank Transfer 5,000.00 7,200.19 30/05/2023 Buy - CFML Fair 68.91 6,283.25 31/05/2023 Buy - CFML Fair 900.81 5,382.44 31/05/2023 Buy - CFML Anti 900.81 5,382.44 31/05/2023 Buy - CFML Anti 900.81 3,878.43 31/05/2023 Buy - CFML Antis (ex Stewart) 433.58 2,875.18 31/05/2023 Buy - CFML Antis (ex Stewart) 433.58 2,875.18 31/05/2023 Buy - CFML Antis (ex Stewart) 5,000.00 2,186.52 0,000 29/06/2023 Buy - CFML Anti 688.66 2,186.52 0,000 29/06/2023 Buy - CFML Anti 133.05 13,311.66 3,006/2023 Buy - CFML Anti 8,311.65 3,31.95	02/05/2023	Buy - CFML Schroder		3,184.68	4,304.13 DR
08/05/2023 Sell - CFML Anti 556.65 738.84 08/05/2023 Sell - CFML Aoris (ex Stewart) 1,346.58 2,065.42 08/05/2023 Sell - CFML First 114.77 2,200.19 30/05/2023 Bank Transfer 5,000.00 7200.19 30/05/2023 Buy - CFML Fair 666.19 6,628.35 31/05/2023 Buy - CFML Schooder 862.01 4,520.43 31/05/2023 Buy - CFML Schooder 736.10 3,784.33 31/05/2023 Buy - CFML Schooder 475.57 3,308.76 31/05/2023 Buy - CFML Rotis (ex Stewart) 475.57 3,308.76 31/05/2023 Buy - CFML Rotis (ex Stewart) 475.57 3,308.76 31/05/2023 Buy - CFML Rote 2,186.52 0,00 29/06/2023 Buy - CFML Rate 8,311.66 1,311.66 30/06/2023 Buy - CFML Rate 8,311.66 1,311.82 30/06/2023 Buy - CFML Rate 2,455.71 3,90.95 30/06/2023 Buy - CFML First 5,713.90 320.71 20/06/2023 </td <td>02/05/2023</td> <td>Buy - CFML Fixed</td> <td></td> <td>3,134.37</td> <td>1,169.76 DR</td>	02/05/2023	Buy - CFML Fixed		3,134.37	1,169.76 DR
08/05/2023 Sell - CFML Aoris (ex Stewart) 1,346.58 2,085.42 08/05/2023 Sell - CFML First 114.77 2,200.19 26/05/2023 Buy - Transfer 5,000.00 7,200.19 30/05/2023 Buy - Hyper 247.75 6,952.44 31/05/2023 Buy - CFML Fair 666.19 6,283.25 31/05/2023 Buy - CFML Anti 900.81 5,382.44 31/05/2023 Buy - CFML Aoris (ex Stewart) 476.57 3,308.76 31/05/2023 Buy - CFML Aoris (ex Stewart) 476.57 3,308.76 31/05/2023 Buy - CFML Aoris (ex Stewart) 476.57 3,308.76 31/05/2023 Buy - CFML Aris 433.58 2,875.18 31/05/2023 Buy - CFML Rare 688.66 2,186.52 23/06/2023 Buy - CFML Rare 3,311.66 13,317.61 30/06/2023 Buy - CFML Rare 8,311.66 13,317.61 30/06/2023 Buy - CFML First 2,465.70 9,436.46 30/06/2023 Buy - CFML First 899.87 8,536.59 30/06	02/05/2023	Buy - CFML Rare		987.57	182.19 DR
08/05/2023 Sell - CFML First 114.77 2,200.19 26/05/2023 Buy + Hyper 2,47.75 6,952.44 30/05/2023 Buy - CFML Fair 669.19 6,283.25 31/05/2023 Buy - CFML Anti 900.81 5,382.44 31/05/2023 Buy - CFML Anti 900.81 5,382.44 31/05/2023 Buy - CFML Anti 900.81 4,520.43 31/05/2023 Buy - CFML Anti 900.81 3,784.33 31/05/2023 Buy - CFML Antis (ex Stewart) 476.57 3,308.76 31/05/2023 Buy - CFML Rare 688.66 2,186.52 0,00 21/06/2023 Buy - CFML Rare 5,000.00 5,000.00 5,000.00 21/06/2023 Buy - CFML Rare 8,311.66 13,317.66 13,317.66 29/06/2023 Buy - CFML Rare 5,000.00 5,000.00 5,000.00 29/06/2023 Buy - CFML Anti 698.57 9,33.65 13,317.66 30/06/2023 Buy - CFML Fixed 24.95.70 9,438.46 30/06/2023 Buy - CFML Fixed	08/05/2023	Sell - CFML Anti	556.65		738.84 DR
26/05/2023 Bank Transfer 5,000.00 7,200.19 30/06/2023 Buy - CPML Fair 669.19 6,852.44 31/05/2023 Buy - CFML Fair 609.19 6,852.44 31/05/2023 Buy - CFML Schroder 862.01 4,520.43 31/05/2023 Buy - CFML Schroder 862.01 4,520.43 31/05/2023 Buy - CFML Schroder 862.01 4,520.43 31/05/2023 Buy - CFML Fixed 736.10 3,784.33 31/05/2023 Buy - CFML Fixed 475.57 3,308.76 31/05/2023 Buy - CFML Rare 688.66 2,186.52 20/06/2023 Buy - CFML Rare 5,000.00 5,000.00 27/06/2023 Buy - CFML Rare 8,311.66 13,317.61 30/06/2023 Buy - CFML Anti 669.29 13,317.61 30/06/2023 Buy - CFML Anti 699.45 13,817.61 30/06/2023 Buy - CFML Rare 593.53 11,892.16 30/06/2023 Buy - CFML First 899.87 8,536.59 30/06/2023 Buy - CFML First	08/05/2023	Sell - CFML Aoris (ex Stewart)	1,346.58		2,085.42 DR
3005/2023 Buy - Hyper 247.75 6,952.44 31/05/2023 Buy - CFML Fair 669.19 6,283.25 31/05/2023 Buy - CFML Anti 900.81 5,382.44 31/05/2023 Buy - CFML Schroder 862.01 4,520.43 31/05/2023 Buy - CFML Fixed 736.10 3,784.33 31/05/2023 Buy - CFML Fixed 433.58 2,875.18 31/05/2023 Buy - CFML Fixed 433.58 2,875.18 31/05/2023 Buy - CFML Fixed 2,186.52 0.00 23/06/2023 Buy - CFML Rare 5,000.00 5,000.00 29/06/2023 Buy - CFML Rare 8,311.66 13,311.66 30/06/2023 Buy - CFML Schroder 593.53 11,892.16 30/06/2023 Buy - CFML Fixed 2,465.69 9,464.64 30/06/2023 Buy - CFML Rare 8,311.66 30,06/2023 8,99.87 8,535.59 30/06/2023 Buy - CFML Rare 2,490.57 3,20.71 Term Deposit - Geave 2,24.93 8,311.66 30/06/2023 <td>08/05/2023</td> <td>Sell - CFML First</td> <td>114.77</td> <td></td> <td>2,200.19 DR</td>	08/05/2023	Sell - CFML First	114.77		2,200.19 DR
31/05/2023 Buy - CFML Fair 669.19 6,283.25 31/05/2023 Buy - CFML Anti 900.81 5,382.44 31/05/2023 Buy - CFML Schroder 662.01 4,220.43 31/05/2023 Buy - CFML Fixed 736.10 3,784.33 31/05/2023 Buy - CFML Fixed 475.57 3,308.76 31/05/2023 Buy - CFML First 433.58 2,875.18 31/05/2023 Buy - CFML Rare 688.66 2,186.52 20/06/2023 Buy - CFML Rare 5,000.00 5,000.00 29/06/2023 Buy - CFML Rare 5,000.00 5,000.00 29/06/2023 Buy - CFML Rare 5,000.00 13,3176.61 30/06/2023 Buy - CFML Anti 692.92 12,486.69 30/06/2023 Buy - CFML Fixed 2,455.70 9,436.46 30/06/2023 Buy - CFML Fixed 2,455.70 9,436.46 30/06/2023 Buy - CFML Rare 22,493 8,311.66 30/06/2023 Buy - CFML Rare 22,493 3,311.61 30/06/2023 Buy - CFML Rare	26/05/2023	Bank Transfer	5,000.00		7,200.19 DR
31/05/2023 Buy - CFML Anti 90.81 5,382.44 31/05/2023 Buy - CFML Schroder 862.01 4,520.43 31/05/2023 Buy - CFML Fixed 736.10 3,784.33 31/05/2023 Buy - CFML Fixed 475.57 3,306.76 31/05/2023 Buy - CFML First 433.58 2,875.18 31/05/2023 Buy - CFML First 433.58 2,786.52 23/06/2023 Buy - CFML Rare 688.66 2,186.52 23/06/2023 Buy - CFML Rare 5,000.00 5,000.00 29/06/2023 Buy - CFML Rare 8,311.66 13,317.61 30/06/2023 Buy - CFML Antil 692.92 12,485.69 30/06/2023 Buy - CFML Rare 593.53 11,892.16 30/06/2023 Buy - CFML Rare 2,455.70 9,436.46 30/06/2023 Buy - CFML Rare 2,455.70 9,436.45 30/06/2023 Buy - CFML Rare 2,907.71 55,713.90 55,393.19 320.71 Term Deposit - MEB 20,000.00 20,000.00 20,000.00 2	30/05/2023	Buy - Hyper		247.75	6,952.44 DR
31/05/2023 Buy - CFML Schroder 862.01 4,520.43 31/05/2023 Buy - CFML Fixed 736.10 3,784.33 31/05/2023 Buy - CFML Fixed 433.58 2,875.18 31/05/2023 Buy - CFML Fixed 2,186.52 0.00 27/06/2023 Buy - CFML Fixed 5,000.00 5,000.00 29/06/2023 Buy - CFML Fixed 5,000.00 5,000.00 29/06/2023 Buy - CFML Fixed 5,000.00 133.05 13,176.61 30/06/2023 Buy - CFML Fixed 593.53 11,892.16 30/06/2023 80.9 CFML Fixed 899.87 8,536.59 30/06/2023 Buy - CFML Fixed 24.93 8,311.66 30/06/2023 80.9 CFML Fixed 30.20.71 Tem Deposits (6080) 7,90.95 320.71 Members Equity Bank - 180 Day (MEB180) 20	31/05/2023	Buy - CFML Fair		669.19	6,283.25 DR
31/05/2023 Buy - CFML Fixed 736.10 3.784.33 31/05/2023 Buy - CFML Aoris (ex Stewart) 475.57 3.308.76 31/05/2023 Buy - CFML First 433.58 2.875.18 31/05/2023 Buy - CFML Rare 688.66 2.186.52 23/06/2023 Buy - CFML Rare 688.66 2.186.52 23/06/2023 Buy - CFML Rare 8,311.66 5,000.00 29/06/2023 Buy - CFML Rare 8,311.66 13.3176.61 30/06/2023 Buy - CFML Anti 692.92 12.485.69 30/06/2023 Buy - CFML Anti 692.92 12.485.69 30/06/2023 Buy - CFML Schroder 593.53 11.892.16 30/06/2023 Buy - CFML Rare 2.455.70 9.436.46 30/06/2023 Buy - CFML Rare 2.455.70 9.436.46 30/06/2023 Buy - CFML Rare 3.20.71 55.713.90 55.333.19 320.71 30/06/2023 Buy - CFML Rare 2.0000.00 20.000.00 20.000.00 320.71	31/05/2023	Buy - CFML Anti		900.81	5,382.44 DR
31/05/2023 Buy - CFML Aoris (ex Stewart) 475.57 3,308.76 31/05/2023 Buy - CFML First 433.58 2,875.18 31/05/2023 Buy - CFML Rare 688.66 2,186.52 23/06/2023 Buy - CFML Rare 5,000.00 5,000.00 29/06/2023 Buy - CFML Rare 8,311.66 13,311.66 29/06/2023 Buy - CFML Anti 692.92 12,485.69 30/06/2023 Buy - CFML Anti 692.92 12,485.69 30/06/2023 Buy - CFML Anti 692.92 12,485.69 30/06/2023 Buy - CFML Schroder 593.53 11,892.16 30/06/2023 Buy - CFML First 899.87 8,536.59 30/06/2023 Buy - CFML Rare 22,493 8,311.66 30/06/2023 Buy - CFML Rare 7,990.95 320.71 50/06/2023 Buy - CFML Rare 20,000.00 20,000.00 30/06/2023 Buy - CFML Rare 20,000.00 20,000.00 14/04/2023 Reconcile Clear/view Cash Accounts 7,990.95 320.71 Members Equity Ba	31/05/2023	Buy - CFML Schroder		862.01	4,520.43 DR
31/05/2023 Buy - CFML First 433.58 2,875.18 31/05/2023 Buy - CFML Rare 688.66 2,186.52 23/06/2023 Buy - CFML Fixed 2,186.52 0.00 27/06/2023 Bank Transfer 5,000.00 5,000.00 29/06/2023 Bank Transfer 5,000.00 5,000.00 29/06/2023 Buy - CFML Rare 8,311.66 13,315.61 30/06/2023 Buy - CFML Schroder 593.53 11,892.16 30/06/2023 Buy - CFML First 899.87 8,536.59 30/06/2023 Buy - CFML First 899.87 8,536.59 30/06/2023 Buy - CFML Rare 224.93 8,311.66 30/06/2023 Buy - CFML Rare 224.93 8,311.66 30/06/2023 Buy - CFML Rare 224.93 8,311.66 30/06/2023 Reconcile ClearView Cash Accounts 7,990.95 320.71 Term Deposits (60800) Members Equity Bank - 180 Day (MEB180) 20,000.00 20,000.00 14/04/2023 Term Deposit - MEB 20,000.00 20,000.00 Distributions Receivable (61800) 20,000.00 20,000.0	31/05/2023	Buy - CFML Fixed		736.10	3,784.33 DR
31/05/2023 Buy - CFML Rare 688.66 2,186.52 23/06/2023 Buy - CFML Fixed 2,186.52 0.00 27/06/2023 Bank Transfer 5,000.00 5,000.00 29/06/2023 Sell - CFML Rare 8,311.66 13,311.66 29/06/2023 Buy - CFML Rare 8,311.66 13,315.61 30/06/2023 Buy - CFML Anti 692.92 12,485.69 30/06/2023 Buy - CFML Schroder 593.53 11,892.16 30/06/2023 Buy - CFML Fixed 2,455.70 9,436.46 30/06/2023 Buy - CFML First 899.87 8,536.59 30/06/2023 Buy - CFML Rare 2,455.70 9,436.46 30/06/2023 Buy - CFML Rare 2,455.70 9,436.46 30/06/2023 Buy - CFML Rare 2,455.70 9,436.46 30/06/2023 Reconcile ClearView Cash Accounts 7,990.95 320.71 Term Deposits (60800) 14/04/2023 Term Deposit - MEB 20,000.00 20,000.00 20000.00 20,000.00 20,000.00 20,000	31/05/2023	Buy - CFML Aoris (ex Stewart)		475.57	3,308.76 DR
23/06/2023 Buy - CFML Fixed 2,186.52 0.00 27/06/2023 Bank Transfer 5,000.00 5,000.00 29/06/2023 Sell - CFML Rare 8,311.66 13,311.66 29/06/2023 Buy - Hyper 133.05 13,178.61 30/06/2023 Buy - CFML Anti 692.92 12,485.69 30/06/2023 Buy - CFML Schroder 593.53 11,892.16 30/06/2023 Buy - CFML Fixed 2,455.70 9,436.46 30/06/2023 Buy - CFML First 899.87 8,536.59 30/06/2023 Buy - CFML Rare 224.93 8,311.66 30/06/2023 Reconcile ClearView Cash Accounts 7,990.95 320.71 Term Deposits (60800) Members Equity Bank - 180 Day (MEB180) 14/04/2023 Term Deposit - MEB 20,000.00 20,000.00 20,000.00 20,000.00 Distributions Receivable (61800) AllianceBernstein Emrg Consumer Fd (ACM0011AU) 01/07/2022 Opening Balance 113.28 20/07/2022 Distribution FY22 - ACM 113.28 0.00	31/05/2023	Buy - CFML First		433.58	2,875.18 DR
27/06/2023 Bank Transfer 5,000.00 29/06/2023 Sell - CFML Rare 8,311.66 13,311.66 29/06/2023 Buy - Hyper 133.05 13,178.61 30/06/2023 Buy - CFML Anti 692.92 12,485.69 30/06/2023 Buy - CFML Schroder 593.53 11,892.16 30/06/2023 Buy - CFML Fixed 2,455.70 9,436.46 30/06/2023 Buy - CFML Rare 224.93 8,311.66 30/06/2023 Buy - CFML Rare 7,990.95 320.71 Journe 7,990.95 320.71 55,713.90 55,393.19 320.71 Junce Berustein Emrog Consumer Fd (ACM0011AU) 20,000.00	31/05/2023	Buy - CFML Rare		688.66	2,186.52 DR
29/06/2023 Sell - CFML Rare 8,311.66 13,317.61 29/06/2023 Buy - Hyper 133.05 13,178.61 30/06/2023 Buy - CFML Anti 692.92 12,485.69 30/06/2023 Buy - CFML Schroder 593.53 11,892.16 30/06/2023 Buy - CFML Fixed 2,455.70 9,436.46 30/06/2023 Buy - CFML First 899.87 8,536.59 30/06/2023 Buy - CFML Rare 224.93 8,311.66 30/06/2023 Buy - CFML Rare 7,990.95 320.71 Jumbers Equity Bank - 180 Day (MEB180) 7,900.95 320.71 14/04/2023 Term Deposit - MEB 20,000.00 20,000.00 20,000.00 20,000.00 20,000.00 20,000.00 Distributions Receivable (61800) 113.28 113.28 20/07/2022 Distribution FY22 - ACM 113.28 0.00	23/06/2023	Buy - CFML Fixed		2,186.52	0.00 DR
29/06/2023 Buy - Hyper 133.05 13,178.61 30/06/2023 Buy - CFML Anti 692.92 12,485.69 30/06/2023 Buy - CFML Schroder 593.53 11,892.16 30/06/2023 Buy - CFML Fixed 2,455.70 9,436.46 30/06/2023 Buy - CFML First 899.87 8,536.59 30/06/2023 Buy - CFML Rare 224.93 8,311.66 30/06/2023 Buy - CFML Rare 7,990.95 320.71 Term Deposits (60800) 7,990.95 55,393.19 320.71 Members Equity Bank - 180 Day (MEB180) 14/04/2023 Term Deposit - MEB 20,000.00 20,000.00 20,000.00 20,000.00 20,000.00 20,000.00 14/04/2023 Term Deposit - MEB 20,000.00 20,000.00 0 20,000.00 20,000.00 20,000.00 Distributions Receivable (61800) 113.28 113.28 01/07/2022 Distribution FY22 - ACM 113.28 0.00	27/06/2023	Bank Transfer	5,000.00		5,000.00 DR
30/06/2023 Buy - CFML Anti 692.92 12,485.69 30/06/2023 Buy - CFML Schroder 593.53 11,892.16 30/06/2023 Buy - CFML Fixed 2,455.70 9,436.46 30/06/2023 Buy - CFML First 899.87 8,536.59 30/06/2023 Buy - CFML Rare 224.93 8,311.66 30/06/2023 Reconcile ClearView Cash Accounts 7,990.95 320.71 Term Deposits (60800) Members Equity Bank - 180 Day (MEB180) 14/04/2023 Term Deposit - MEB 20,000.00 20,000.00 20,000.00 20,000.00 Distributions Receivable (61800) AllianceBernstein Emrg Consumer Fd (ACM0011AU) 113.28 0.00 01/07/2022 Opening Balance 113.28 0.00 20/07/2022 Distribution FY22 - ACM 113.28 0.00	29/06/2023	Sell - CFML Rare	8,311.66		13,311.66 DR
30/06/2023 Buy - CFML Schroder 593.53 11,892.16 30/06/2023 Buy - CFML Fixed 2,455.70 9,436.46 30/06/2023 Buy - CFML First 899.87 8,536.59 30/06/2023 Buy - CFML Rare 224.93 8,311.66 30/06/2023 Reconcile ClearView Cash Accounts 7,990.95 320.71 30/06/2023 Reconcile ClearView Cash Accounts 7,990.95 320.71 Term Deposits (60800) 7,990.95 320.71 Members Equity Bank - 180 Day (MEB180) 14/04/2023 Term Deposit - MEB 20,000.00 Distributions Receivable (61800) 20,000.00 20,000.00 20,000.00 AllianceBernstein Emrg Consumer Fd (ACM0011AU) 113.28 113.28 01/07/2022 Distribution FY22 - ACM 113.28 0.00	29/06/2023	Buy - Hyper		133.05	13,178.61 DR
30/06/2023 Buy - CFML Fixed 2,455.70 9,436.46 30/06/2023 Buy - CFML First 899.87 8,536.59 30/06/2023 Buy - CFML Rare 224.93 8,311.66 30/06/2023 Reconcile ClearView Cash Accounts 7,990.95 320.71 55,713.90 55,393.19 320.71 Term Deposits (60800) Members Equity Bank - 180 Day (MEB180) 14/04/2023 Term Deposit - MEB 20,000.00 20,000.00 14/04/2023 Term Deposit - MEB 20,000.00 20,000.00 20,000.00 Distributions Receivable (61800) AllianceBernstein Emrg Consumer Fd (ACM0011AU) 113.28 0.00 01/07/2022 Distribution FY22 - ACM 113.28 0.00	30/06/2023	Buy - CFML Anti		692.92	12,485.69 DR
30/06/2023 Buy - CFML First 899.87 8,536.59 30/06/2023 Buy - CFML Rare 224.93 8,311.66 30/06/2023 Reconcile ClearView Cash Accounts 7,990.95 320.71 55,713.90 55,393.19 320.71 Term Deposits (60800) Members Equity Bank - 180 Day (MEB180) 14/04/2023 Term Deposit - MEB 20,000.00 20,000.00 14/04/2023 Term Deposit - MEB 20,000.00 20,000.00 20,000.00 Distributions Receivable (61800) 1113.28 1113.28 1113.28 20/07/2022 Distribution FY22 - ACM 113.28 0.00	30/06/2023	Buy - CFML Schroder		593.53	11,892.16 DR
30/06/2023 Buy - CFML Rare 224.93 8,311.66 30/06/2023 Reconcile ClearView Cash Accounts 7,990.95 320.71 55,713.90 55,393.19 320.71 Term Deposits (60800) Members Equity Bank - 180 Day (MEB180) 14/04/2023 Term Deposit - MEB 20,000.00 20,000.00 Distributions Receivable (61800) AllianceBernstein Emrg Consumer Ed (ACM0011AU) 01/07/2022 Opening Balance 113.28 20/07/2022 Distribution FY22 - ACM 113.28 0.00	30/06/2023	Buy - CFML Fixed		2,455.70	9,436.46 DR
30/06/2023 Reconcile ClearView Cash Accounts 7,990.95 320.71 55,713.90 55,393.19 320.71 Term Deposits (60800) Members Equity Bank - 180 Day (MEB180) 20,000.00 20,000.00 14/04/2023 Term Deposit - MEB 20,000.00 20,000.00 Distributions Receivable (61800) 20,000.00 20,000.00 AllianceBernstein Emrg Consumer Ed (ACM0011AU) 01/07/2022 Opening Balance 113.28 20/07/2022 Distribution FY22 - ACM 113.28 0.00	30/06/2023	Buy - CFML First		899.87	8,536.59 DR
Term Deposits (60800) 55,713.90 55,393.19 320.71 Members Equity Bank - 180 Day (MEB180)	30/06/2023	Buy - CFML Rare		224.93	8,311.66 DR
Term Deposits (60800) Members Equity Bank - 180 Day (MEB180) 14/04/2023 Term Deposit - MEB 20,000.00 20,000.00 20,000.00 20,000.00 Distributions Receivable (61800) 20,000.00 AllianceBernstein Emrg Consumer Fd (ACM0011AU) 113.28 01/07/2022 Opening Balance 113.28 20/07/2022 Distribution FY22 - ACM 113.28	30/06/2023	Reconcile ClearView Cash Accounts		7,990.95	320.71 DR
Members Equity Bank - 180 Day (MEB180) 20,000.00			55,713.90	55,393.19	320.71 DR
14/04/2023 Term Deposit - MEB 20,000.00 20,000.00 20,000.00 20,000.00 20,000.00 20,000.00 Distributions Receivable (61800) AllianceBernstein Emrg Consumer Fd (ACM0011AU) 113.28 113.28 01/07/2022 Distribution FY22 - ACM 113.28 0.00	Term Deposits	(<u>60800)</u>			
14/04/2023 Term Deposit - MEB 20,000.00 20,000.00 20,000.00 20,000.00 20,000.00 Distributions Receivable (61800) AllianceBernstein Emrg Consumer Fd (ACM0011AU) 113.28 01/07/2022 Opening Balance 113.28 20/07/2022 Distribution FY22 - ACM 113.28	Members Equ	ity Bank - 180 Day (MEB180)			
20,000.0020,000.00Distributions Receivable (61800)AllianceBernstein Emrg Consumer Fd (ACM0011AU)01/07/2022Opening Balance20/07/2022Distribution FY22 - ACM113.280.00			20,000,00		20,000.00 DR
AllianceBernstein Emrg Consumer Fd (ACM0011AU)01/07/2022Opening Balance20/07/2022Distribution FY22 - ACM113.28			· · · · ·		20,000.00 DR
01/07/2022 Opening Balance 113.28 20/07/2022 Distribution FY22 - ACM 113.28	Distributions Re	<u>eceivable (61800)</u>			
01/07/2022 Opening Balance 113.28 20/07/2022 Distribution FY22 - ACM 113.28					
20/07/2022 Distribution FY22 - ACM 113.28 0.00					113.28 DR
				113.28	0.00 DR
			475.36		475.36 DR

Transaction Date	Description	Units	Debit	Credit	Balance
			475.36	113.28	475.36 DI
CFML Antipod	des Global Fund (CFMLANTIPO1)				
01/07/2022	Opening Balance				11,008.02 DI
26/07/2022	Distribution FY22 - CMFL Anti			11,008.02	0.00 DI
30/06/2023	Distribution - CMFL Anti		2,113.37		2,113.37 DI
			2,113.37	11,008.02	2,113.37 DI
CFML First Se	entier Inv Infras Fund (CFMLFIRST)				
01/07/2022	Opening Balance				5,779.64 DI
26/07/2022	Distribution FY22 - CMFL Fisrt			5,779.64	0.00 DF
30/06/2023	Distribution - CMFL First		699.31		699.31 DF
			699.31	5,779.64	699.31 DI
CFML Fixed Ir	nterest Fund (CFMLFIXED1)				
01/07/2022	Opening Balance				1,533.28 DF
26/07/2022	Distribution FY22 - CMFL Fixed			1,533.28	0.00 DF
				1,533.28	0.00 DI
CFML Schrode	er Equity Opportunities Fund (CFMLSCHROD1)				
01/07/2022	Opening Balance				4,658.75 DF
26/07/2022	Distribution FY22 - CMFL Schroder			4,658.75	0.00 DF
30/06/2023	Distribution - CMFL Schroder		3,875.46		3,875.46 DI
			3,875.46	4,658.75	3,875.46 DF
CFML Aoris In	ternational SRI (CFMLSTEWAR)				
01/07/2022	Opening Balance				11,740.41 DF
26/07/2022	Distribution FY22 - CMFL Aoris (ex Stewart)			11,740.41	0.00 DF
30/06/2023	Distribution - CMFL Aoris (ex Stewart)		0.78		0.78 DF
	· · · · · · · · · · · · · · · · · · ·		0.78	11,740.41	0.78 DF
CFML Rare E	merging Markets Fund (CMFLRARE1)				
01/07/2022	Opening Balance				1,540.04 DF
26/07/2022	Distribution FY22 - CMFL Rare			1,540.04	0.00 DF
30/06/2023	Distribution - CMFL Rare		191.77		191.77 DF
			191.77	1,540.04	191.77 DF
CFML Fairligh	t Global Fund (CVW1586AU)				
30/06/2023	Distribution - CMFL Fair		9.39		9.39 DF
			9.39		9.39 DF
Hyperion Aust	Growth Companies Fund (HYPER.AX)				
01/07/2022	Opening Balance				1,366.67 DF
12/07/2022	Distribution FY22 - Hyper			1,366.67	0.00 DF
30/06/2023	Distribution - Hyper		52.19		52.19 DF
			52.19	1,366.67	52.19 DF
Spdr S&p/asx	50 Fund (SFY.AX1)				
01/07/2022	Opening Balance				446.52 DF
12/07/2022	Distribution FY22 - SFY			446.52	0.00 DF
30/06/2023	Distribution - SFY		308.12		308.12 DF
			308.12	446.52	308.12 DF
Vanguard Aug	stralian Property Securities Index Etf (VAP.AX)				
<u>vanguar</u> u Aus					

Transaction Date	Description	Units	Debit	Credit	Balance
08/07/2022	Distribution FY22 - VAP			183.85	0.00 DF
30/06/2023	Distribution - VAP		414.95		414.95 DF
			414.95	183.85	414.95 DF
Formation Expe	enses (64000)				
Formation Exp	<u> </u>				
01/07/2022	Opening Balance				515.00 DF
					515.00 DF
Unsettled Trans	actions (65700)				
Unsettled Trai	nsactions (65700)				
01/07/2022	Opening Balance				2,182.42 DF
05/07/2022	Buy - CFML Schroder (FY22)			2,182.42	0.00 DF
30/06/2023	Sell - CMFL Fair		1,270.22		1,270.22 DF
30/06/2023	Sell - CFML Aoris (ex Stewart)		619.83		1,890.05 DF
			1,890.05	2,182.42	1,890.05 DF
Units in Listed l	<u> Jnit Trusts (Australian) (78200)</u>				
AllianceBerns	tein Emrg Consumer Fd (ACM0011AU)				
01/07/2022	Opening Balance	4,005.43			6,616.56 DF
26/07/2022	Buy - VAP & ACM	1,462.50	2,500.00		9,116.56 DF
26/08/2022	Buy - VAP & ACM	1,476.84	2,500.00		11,616.56 DF
27/09/2022	Buy - VAP & ACM	1,559.38	2,500.00		14,116.56 DF
26/10/2022	Buy - VAP & ACM	1,513.13	2,500.00		16,616.56 DF
28/11/2022	Buy - VAP & ACM	1,445.09	2,500.00		19,116.56 DF
29/12/2022	Buy - VAP & ACM	1,457.72	2,500.00		21,616.56 DF
27/01/2023	Buy - VAP & ACM	1,434.72	2,500.00		24,116.56 DF
28/02/2023	Buy - VAP & ACM	1,439.51	2,500.00		26,616.56 DF
28/03/2023	Buy - VAP & ACM	1,422.23	2,500.00		29,116.56 DF
30/06/2023	Revaluation - 30/06/2022 @ \$1.651900 (Custom Firm) - 17,216.554710 Units on hand			676.53	28,440.03 DF
30/06/2023	Revaluation - 30/06/2023 @ \$1.764500 (Custom Firm) - 17,216.554710 Units on hand		1,938.58		30,378.61 DF
		17,216.55	24,438.58	676.53	30,378.61 DF
CFML Antipod	les Global Fund (CFMLANTIPO1)				
01/07/2022	Opening Balance	79,267.47			69,438.30 DF
11/07/2022	Sell - CFML Anti	(4,381.86)		4,432.65	65,005.65 DF
11/07/2022	Unrealised Gain writeback as at 11/07/2022		441.49		65,447.14 DF
15/07/2022	Sell - CFML Anti	(88.68)		89.53	65,357.61 DF
15/07/2022	Buy - CFML Anti	117.71	104.56		65,462.17 DF
15/07/2022	Unrealised Gain writeback as at 15/07/2022		8.92		65,471.09 DF
15/08/2022	Buy - CFML Anti	7,160.71	6,088.11		71,559.20 DF
08/02/2023	Sell - CFML Anti	(3,404.86)	0,000.11	3,437.43	68,121.77 DF
08/02/2023	Unrealised Gain writeback as at 08/02/2023	(0,101.00)	312.63	0,101110	68,434.40 DF
17/02/2023	Sell - CFML Anti	(13.88)		14.01	68,420.39 DF
17/02/2023	Unrealised Gain writeback as at 17/02/2023	(10.00)	1.27	14.01	68,421.66 DF
08/05/2023	Sell - CFML Anti	(548.48)		553.73	67,867.93 DF

Transaction Date	Description	Units	Debit	Credit	Balance
08/05/2023	Unrealised Gain writeback as at 08/05/2023		50.36		67,918.29 DI
31/05/2023	Buy - CFML Anti	896.78	900.81		68,819.10 DF
30/06/2023	Buy - CFML Anti	687.60	692.92		69,512.02 DI
30/06/2023	Revaluation - 30/06/2022 @ \$0.876000 (Custom Firm (Exit)) - 79,692.502810 Units on		298.61		69,810.63 DI
30/06/2023	hand Revaluation - 30/06/2023 @ \$0.971500 (Custom Firm (Exit)) - 79,692.502810 Units on		7,610.64		77,421.27 DI
	hand	79,692.50	16,510.32	8,527.35	77,421.27 DF
CFML First Se	entier Inv Infras Fund (CFMLFIRST)				
01/07/2022	Opening Balance	33,779.23			32,566.55 DI
11/07/2022	Sell - CFML First	(255.45)		288.85	32,277.70 DF
11/07/2022	Unrealised Gain writeback as at 11/07/2022		14.87		32,292.57 DF
15/07/2022	Sell - CFML First	(39.70)		44.77	32,247.80 DI
15/07/2022	Buy - CFML First	51.88	50.20		32,298.00 DI
15/07/2022	Unrealised Gain writeback as at 15/07/2022		2.31		32,300.31 DF
31/01/2023	Buy - CFML First	719.61	694.02		32,994.33 DI
09/02/2023	Buy - CFML First	1,538.12	1,500.43		34,494.76 DI
10/02/2023	Buy - CFML First	2,066.62	1,997.67		36,492.43 DI
08/05/2023	Sell - CFML First	(110.39)		124.17	36,368.26 DI
08/05/2023	Unrealised Gain writeback as at 08/05/2023		5.68		36,373.94 DI
31/05/2023	Buy - CFML First	436.55	433.58		36,807.52 DI
30/06/2023	Buy - CFML First	898.57	899.87		37,707.39 DI
30/06/2023	Revaluation - 30/06/2022 @ \$0.964100 (Custom Firm (Exit)) - 39,085.032830 Units on hand			25.51	37,681.88 DF
30/06/2023	Revaluation - 30/06/2023 @ \$0.981200 (Custom Firm (Exit)) - 39,085.032830 Units on hand		668.35		38,350.23 DI
		39,085.03	6,266.98	483.30	38,350.23 DF
CFML Fixed In	nterest Fund (CFMLFIXED1)				
01/07/2022	Opening Balance	72,242.56			60,113.03 DF
11/07/2022	Sell - CFML Fixed	(161.12)		164.68	59,948.35 DF
11/07/2022	Unrealised Gain writeback as at 11/07/2022		25.74		59,974.09 DF
15/07/2022	Sell - CFML Fixed	(85.36)		87.25	59,886.84 DI
15/07/2022	Buy - CFML Fixed	111.74	94.04		59,980.88 DI
15/07/2022	Unrealised Gain writeback as at 15/07/2022		13.61		59,994.49 DI
09/08/2022	Sell - CFML Fixed	(6,223.20)		6,343.83	53,650.66 DI
09/08/2022	Unrealised Gain writeback as at 09/08/2022		992.56		54,643.22 DI
10/02/2023	Buy - CFML Fixed	3,061.94	2,618.16		57,261.38 DI
02/05/2023	Buy - CFML Fixed	3,604.64	3,134.37		60,395.75 DI
31/05/2023	Buy - CFML Fixed	856.93	736.10		61,131.85 DI
23/06/2023	Buy - CFML Fixed	2,567.59	2,186.52		63,318.37 DI
30/06/2023	Buy - CFML Fixed	2,849.07	2,455.70		65,774.07 DI
30/06/2023	Revaluation - 30/06/2022 @ \$0.832100 (Custom Firm (Exit)) - 78,824.775870 Units on hand			183.97	65,590.10 DI
30/06/2023	Revaluation - 30/06/2023 @ \$0.848300 (Custom Firm (Exit)) - 78,824.775870		1,276.96		66,867.06 DF

Transaction Date	Description	Units	Debit	Credit	Balance
	Units on hand				
		78,824.78	13,533.76	6,779.73	66,867.06 D
CFML Schrode	er Equity Opportunities Fund (CFMLSCHROD1)				
01/07/2022	Opening Balance	48,707.50			64,513.08 D
05/07/2022	Buy - CFML Schroder (FY22)	1,645.55	2,182.42		66,695.50 D
15/07/2022	Buy - CFML Schroder	663.43	875.15		67,570.65 D
07/02/2023	Sell - CFML Schroder	(3,180.05)		4,757.59	62,813.06 D
07/02/2023	Unrealised Gain writeback as at 07/02/2023		86.74		62,899.80 D
17/02/2023	Sell - CFML Schroder	(6.10)		9.06	62,890.74 D
17/02/2023	Unrealised Gain writeback as at 17/02/2023		0.17		62,890.91 D
02/05/2023	Buy - CFML Schroder	2,097.98	3,184.68		66,075.59 D
31/05/2023	Buy - CFML Schroder	573.51	862.01		66,937.60 D
30/06/2023	Buy - CFML Schroder	392.92	593.53		67,531.13 D
30/06/2023	Revaluation - 30/06/2022 @ \$1.324500 (Custom Firm (Exit)) - 50,894.735650 Units on hand			121.05	67,410.08 D
30/06/2023	Revaluation - 30/06/2023 @ \$1.431300 (Custom Firm (Exit)) - 50,894.735650 Units on hand		5,435.56		72,845.64 D
		50,894.74	13,220.26	4,887.70	72,845.64 D
CFML Aoris In	ternational SRI (CFMLSTEWAR)				
01/07/2022	Opening Balance	36,303.97			26,098.93 D
15/07/2022	Buy - CFML Aoris (ex Stewart)	1,703.28	1,278.62		27,377.55 D
03/08/2022	Buy - CFML Aoris (ex Stewart)	2,665.71	2,117.31		29,494.86 D
15/08/2022	Buy - CFML Aoris (ex Stewart)	7,343.91	5,748.24		35,243.10 D
10/02/2023	Buy - CFML Aoris (ex Stewart)	143.03	117.75		35,360.85 D
08/05/2023	Sell - CFML Aoris (ex Stewart)	(1,498.85)		2,101.84	33,259.01 D
08/05/2023	Unrealised Gain writeback as at 08/05/2023		635.71		33,894.72 D
31/05/2023	Buy - CFML Aoris (ex Stewart)	520.77	475.57		34,370.29 D
30/06/2023	Revaluation - 30/06/2022 @ \$0.718900 (Custom Firm (Exit)) - 46,516.839140 Units on hand			148.69	34,221.60 D
30/06/2023	Revaluation - 30/06/2023 @ \$0.939000 (Custom Firm (Exit)) - 46,516.839140 Units on hand		10,238.35		44,459.95 D
30/06/2023	Sell - CFML Aoris (ex Stewart)	(664.99)		911.59	43,548.36 D
30/06/2023	Unrealised Gain writeback as at 30/06/2023		134.69		43,683.05 D
30/06/2023	Revaluation - 30/06/2023 @ \$0.939000 (Custom Firm (Exit)) - 46,516.839140 Units on hand			3.74	43,679.31 D
		46,516.84	20,746.24	3,165.86	43,679.31 D
ClearView - Ca	ash Reserves (ClearViewRES)				
30/06/2023	Reconcile ClearView Cash Accounts		7,990.95		7,990.95 D
30/06/2023	Revaluation - 30/06/2023 @ \$0.000000			7,990.95	0.00 D
	(Custom Fund) - 0.000000 Units on hand	0.00	7,990.95	7,990.95	0.00 D
CFML Rare Er	merging Markets Fund (CMFLRARE1)				
01/07/2022	Opening Balance	57,950.82			56,131.16 D
11/07/2022	Sell - CFML Rare	(3,914.86)		4,559.54	51,571.62 D
11/07/2022	Unrealised Gain writeback as at 11/07/2022		54.90		51,626.52 D

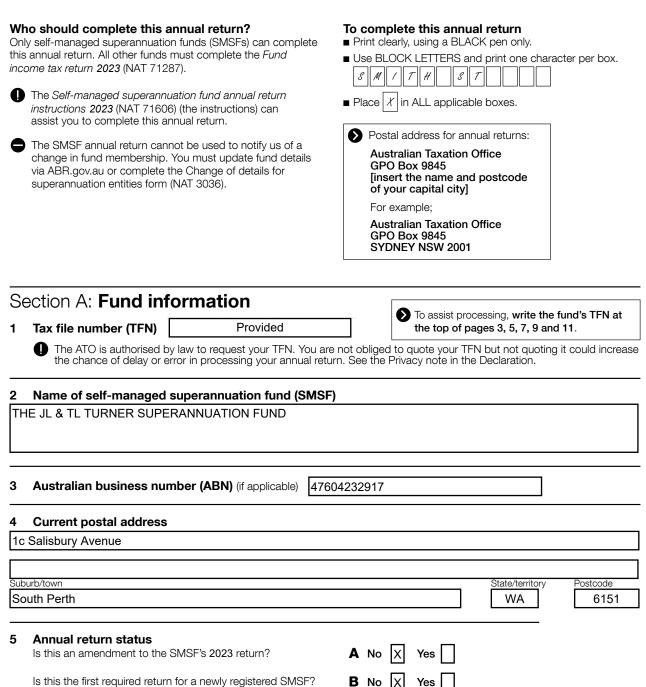
Balanc	Credit	Debit	Units	Description	Transaction Date
51,554.41	72.11		(64.00)	Sell - CFML Rare	15/07/2022
51,635.48		81.07	85.25	Buy - CFML Rare	15/07/2022
51,636.38		0.90		Unrealised Gain writeback as at 15/07/2022	15/07/2022
52,623.95		987.57	945.99	Buy - CFML Rare	02/05/2023
53,312.61		688.66	652.92	Buy - CFML Rare	31/05/2023
45,040.69	8,271.92		(7,790.00)	Sell - CFML Rare	29/06/2023
45,146.62		105.93		Unrealised Gain writeback as at 29/06/2023	29/06/2023
45,371.55		224.93	207.53	Buy - CFML Rare	30/06/2023
46,564.15		1,192.60		Revaluation - 30/06/2022 @ \$0.968600 (Custom Firm (Exit)) - 48,073.661130 Units on hand	30/06/2023
52,087.81		5,523.66		Revaluation - 30/06/2023 @ \$1.083500 (Custom Firm (Exit)) - 48,073.661130 Units on hand	30/06/2023
52,087.81	12,903.57	8,860.22	48,073.66		
				t Global Fund (CVW1586AU)	CFML Fairligh
52,198.92			72,207.67	Opening Balance	01/07/2022
54,206.89		2,007.97	2,689.96	Buy - CFML Fair	15/07/2022
45,085.92	9,120.97		(9,117.50)	Sell - CFML Fair	09/08/2022
47,277.31		2,191.39		Unrealised Gain writeback as at 09/08/2022	09/08/2022
47,724.96		447.65	517.59	Buy - CFML Fair	02/05/2023
48,394.15		669.19	755.35	Buy - CFML Fair	31/05/2023
59,964.45		11,570.30		Revaluation - 30/06/2023 @ \$0.897100 (System (Exit)) - 65,631.756300 Units on hand	30/06/2023
59,957.89	6.56			Revaluation - 30/06/2023 @ \$0.897000 (Custom Firm) - 65,631.756300 Units on hand	30/06/2023
58,536.56	1,421.33		(1,421.33)	Sell - CMFL Fair	30/06/2023
58,621.26		84.70		Unrealised Gain writeback as at 30/06/2023	30/06/2023
58,871.69		250.43		Revaluation - 30/06/2023 @ \$0.897000 (Custom Firm) - 65,631.756300 Units on hand	30/06/2023
58,871.69	10,548.86	17,221.63	65,631.76		
				t Growth Companies Fund (HYPER.AX)	Hyperion Aust
17,317.66			5,759.12	Opening Balance	01/07/2022
19,077.24		1,759.58	546.76	Buy - Hyper	21/07/2022
17,188.50	1,888.74		(426.54)	Sell - Hyper	06/02/2023
17,459.64		271.14		Unrealised Gain writeback as at 06/02/2023	06/02/2023
17,455.11	4.53		(1.04)	Sell - Hyper	15/02/2023
17,455.77		0.66		Unrealised Gain writeback as at 15/02/2023	15/02/2023
17,770.67		314.90	87.04	Buy - Hyper	01/05/2023
18,018.42		247.75	68.25	Buy - Hyper	30/05/2023
18,151.47		133.05	37.09	Buy - Hyper	29/06/2023
18,254.52		103.05		Revaluation - 30/06/2022 @ \$3.007000 (Custom Firm (Exit)) - 6,070.676260 Units on	30/06/2023
21,944.28		3,689.76		hand Revaluation - 30/06/2023 @ \$3.614800 (Custom Firm (Exit)) - 6,070.676260 Units on	30/06/2023
				hand	

As at 30 June 2023

Balance	Credit	Debit	Units	Description	Transaction Date
				50 Fund (SFY.AX1)	Spdr S&p/asx
19,583.73 D			333.00	Opening Balance	01/07/2022
43,517.53 D		23,933.80	365.00	Buy - SFY	14/04/2023
44,630.12 D		1,112.59		Revaluation - 30/06/2023 @ \$63.940000 (System) - 698.000000 Units on hand	30/06/2023
44,630.12 D		25,046.39	698.00	_	
				stralian Property Securities Index Etf (VAP.AX)	Vanguard Aus
6,224.02 D			7,411.32	Opening Balance	01/07/2022
8,724.02 D		2,500.00	2,760.91	Buy - VAP & ACM	26/07/2022
11,224.02 D		2,500.00	2,779.01	Buy - VAP & ACM	26/08/2022
13,724.02 D		2,500.00	3,217.50	Buy - VAP & ACM	27/09/2022
16,224.02 D		2,500.00	3,020.05	Buy - VAP & ACM	26/10/2022
18,724.02 D		2,500.00	2,819.12	Buy - VAP & ACM	28/11/2022
21,224.02 D		2,500.00	2,899.22	Buy - VAP & ACM	29/12/2022
23,724.02 D		2,500.00	2,685.28	Buy - VAP & ACM	27/01/2023
26,224.02 D		2,500.00	2,770.08	Buy - VAP & ACM	28/02/2023
28,724.02 D		2,500.00	2,940.83	Buy - VAP & ACM	28/03/2023
2,574,347.30 D		2,545,623.28		Revaluation - 30/06/2023 @ \$77.300000 (System) - 33,303.328580 Units on hand	30/06/2023
28,604.23 D	2,545,743.07			Revaluation - 30/06/2023 @ \$0.858900 (Custom Firm) - 33,303.328580 Units on hand	30/06/2023
28,604.23 D	2,545,743.07	2,568,123.28	33,303.33	—	
				able/Refundable (85000)	come Tax Paya
				ayable/Refundable (85000)	Income Tax Pa
				Opening Balance	01/07/2022
5.043.37 D					23/10/2022
5,043.37 D 7.963.37 D		2.920.00		PAYGI - Sep22	
7,963.37 D		2,920.00 2,920.00		PAYGI - Sep22 PAYGI - Dec22	23/10/2022
7,963.37 D 10,883.37 D	5 043 37	2,920.00 2,920.00		PAYGI - Dec22	23/10/2022
7,963.37 D 10,883.37 D 5,840.00 D	5,043.37	2,920.00		PAYGI - Dec22 I/Tax - 2022	06/01/2023
7,963.37 D 10,883.37 D	5,043.37			PAYGI - Dec22 I/Tax - 2022 PAYGI - Jun23 Create Entries - Franking Credits Adjustment -	
7,963.37 D 10,883.37 D 5,840.00 D 6,535.00 D	5,043.37	2,920.00		PAYGI - Dec22 I/Tax - 2022 PAYGI - Jun23 Create Entries - Franking Credits Adjustment - 30/06/2023 Create Entries - Foreign Credits Adjustment -	06/01/2023 30/06/2023
7,963.37 D 10,883.37 D 5,840.00 D 6,535.00 D 8,387.11 D	5,043.37 8,215.05	2,920.00 695.00 1,852.11		PAYGI - Dec22 I/Tax - 2022 PAYGI - Jun23 Create Entries - Franking Credits Adjustment - 30/06/2023	06/01/2023 30/06/2023 30/06/2023
7,963.37 D 10,883.37 D 5,840.00 D 6,535.00 D 8,387.11 D 9,013.35 D		2,920.00 695.00 1,852.11		PAYGI - Dec22 I/Tax - 2022 PAYGI - Jun23 Create Entries - Franking Credits Adjustment - 30/06/2023 Create Entries - Foreign Credits Adjustment - 30/06/2023 Create Entries - Income Tax Expense -	06/01/2023 30/06/2023 30/06/2023 30/06/2023
7,963.37 D 10,883.37 D 5,840.00 D 6,535.00 D 8,387.11 D 9,013.35 D 798.30 D	8,215.05	2,920.00 695.00 1,852.11 626.24		PAYGI - Dec22 I/Tax - 2022 PAYGI - Jun23 Create Entries - Franking Credits Adjustment - 30/06/2023 Create Entries - Foreign Credits Adjustment - 30/06/2023 Create Entries - Income Tax Expense - 30/06/2023	06/01/2023 30/06/2023 30/06/2023 30/06/2023
7,963.37 D 10,883.37 D 5,840.00 D 6,535.00 D 8,387.11 D 9,013.35 D 798.30 D	8,215.05	2,920.00 695.00 1,852.11 626.24		PAYGI - Dec22 I/Tax - 2022 PAYGI - Jun23 Create Entries - Franking Credits Adjustment - 30/06/2023 Create Entries - Foreign Credits Adjustment - 30/06/2023 Create Entries - Income Tax Expense - 30/06/2023	06/01/2023 30/06/2023 30/06/2023 30/06/2023 30/06/2023
7,963.37 D 10,883.37 D 5,840.00 D 6,535.00 D 8,387.11 D 9,013.35 D 798.30 D	8,215.05	2,920.00 695.00 1,852.11 626.24		PAYGI - Dec22 I/Tax - 2022 PAYGI - Jun23 Create Entries - Franking Credits Adjustment - 30/06/2023 Create Entries - Foreign Credits Adjustment - 30/06/2023 Create Entries - Income Tax Expense - 30/06/2023	06/01/2023 30/06/2023 30/06/2023 30/06/2023 30/06/2023 stalment Paya Instalment Paya
7,963.37 D 10,883.37 D 5,840.00 D 6,535.00 D 8,387.11 D 9,013.35 D 798.30 D	8,215.05	2,920.00 695.00 1,852.11 626.24		PAYGI - Dec22 I/Tax - 2022 PAYGI - Jun23 Create Entries - Franking Credits Adjustment - 30/06/2023 Create Entries - Foreign Credits Adjustment - 30/06/2023 Create Entries - Income Tax Expense - 30/06/2023 Main and American American Adjustment - 30/06/2023 Create Entries - Income Tax Expense - 30/06/2023	06/01/2023 30/06/2023 30/06/2023 30/06/2023 30/06/2023 stalment Paya
7,963.37 D 10,883.37 D 5,840.00 D 6,535.00 D 8,387.11 D 9,013.35 D 798.30 D 798.30 D	8,215.05	2,920.00 695.00 1,852.11 626.24 9,013.35		PAYGI - Dec22 I/Tax - 2022 PAYGI - Jun23 Create Entries - Franking Credits Adjustment - 30/06/2023 Create Entries - Foreign Credits Adjustment - 30/06/2023 Create Entries - Income Tax Expense - 30/06/2023 	06/01/2023 30/06/2023 30/06/2023 30/06/2023 30/06/2023 stalment Paya Instalment Pay 01/07/2022

Total Debits: 5,729,543.03 Total Credits: 5,729,543.03

Self-managed superannuation 2023 fund annual return



Is this the first required return for a newly registered SMSF?

Tax File Number Provided

SMSF auditor 6

Auditor's name	
Title: Mr X Mrs Miss Ms Other	
Family name	
Boys	
First given name Other given name	3
Anthony	
SMSF Auditor Number Auditor's phone number	
100014140 1300283486	
Postal address	
PO Box 3376	
Suburb/town	State/territory Postcode
Rundle Mall	SA 5000
Date audit was completed A A A A A A A A A A A A A A A A A A A	
Was Part A of the audit report qualified? B No X Yes	
Was Part B of the audit report qualified? C No X Yes	
If Part B of the audit report was qualified, basis the reported issues here restified? D No Yes	

7 Electronic funds transfer (EFT)

We need your self-managed super fund's financial institution details to pay any super payments and tax refunds owing to you.

Fund's financial institution account details Α

This account is used for super contributions and rollovers. Do not provide a tax agent account here.

8	Financial institution account details for tax refunds	
	I would like my tax refunds made to this account. X Go to C.	
	THE JL & TL TURNER SUPERANNUATION FUND	
	Fund account name	
	Fund BSB number Fund account number	

Account number

В

This account is used for tax refunds. You can provide a tax agent account here.

С Electronic service address alias

BSB number

Account name

Provide the electronic service address alias (ESA) issued by your SMSF messaging provider. (For example, SMSFdataESAAlias). See instructions for more information.

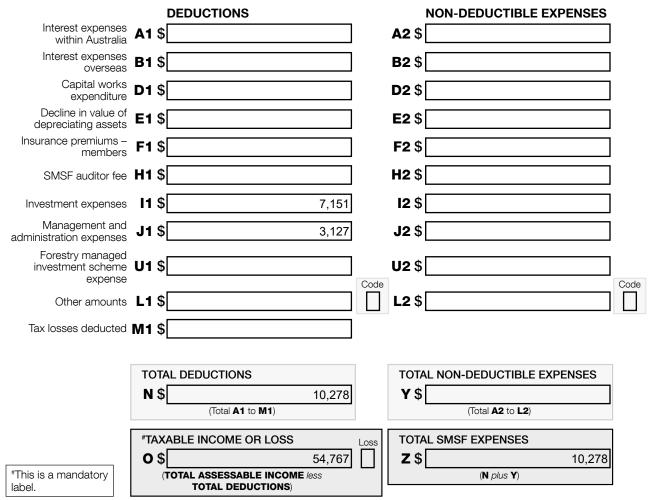
				Тах	File Number	Provided	
8	Status of SMSF	Australian superannuation fund	A No	Yes X	Fund benefit	structure	B A Code
		e fund trust deed allow acceptance of /ernment's Super Co-contribution and Low Income Super Amounts?	C No	Yes 🗙			
9	Was the fund wo	ound up during the income year?	2				
	No 🗙 Yes 🚺	If yes, provide the date on which the fund was wound up	Month	Year	Have all tax lod and pa obligations beer	iyment No	Yes
10	Exempt current	pension income					
	Did the fund pay ret	irement phase superannuation income	stream benefit	ts to one or	more members ir	n the income	e year?
		exemption for current pension income, ot current pension income at Label A .	you must pay	at least the	minimum benefit	payment ur	nder the law.
	No X) Go to Sec	tion B: Income.					
	Yes D Exempt c	urrent pension income amount A\$					
	Which me	thod did you use to calculate your exer	npt current pe	ension incom	ie?		
		Segregated assets method B					
		Unsegregated assets method C	Was an actu	arial certifica	te obtained?	Yes	
	Did the fund have a	ny other income that was assessable?					
	E Yes Go to	Section B: Income.					
		sing 'No' means that you do not have a Section C: Deductions and non-deduc					butions.
		led to claim any tax offsets, you can lis on D: Income tax calculation statement					

Section B: Inco	me				
the retirement phase for the e	entire year, there was i	o other incom	ne that v	were supporting superannuation incon vas assessable, and you have not real ese at Section D: Income tax calculatio	ised a deferred
11 Income Did you have a capita (CGT) event during		Yes X)	\$10,00 2017 a	otal capital loss or total capital gain is gre 0 or you elected to use the transitional 0 nd the deferred notional gain has been the and attach a <i>Capital gains tax (CGT)</i>	CGT relief in realised,
Have you exemption of	applied an M No	X Yes	Code		
	Ν	et capital gain	A \$		
Gross rent	t and other leasing and	hiring income	В\$		
		Gross interest	C \$	1,561	
	Forestry manag	ed investment heme income	X \$		
Gross foreign inco					Loss
D1 \$	1,781 Net f	oreign income	D \$	1,781	
Australian franking c	redits from a New Zea	and company	E \$		
		Fransfers from	F \$		Number 0
		foreign funds yments where	Н\$		
Calculation of assessable of	ontributions	3N not quoted ss distribution	I\$		
Assessable employer co	tron	n partnerships nked dividend			
plus Assessable personal co	ntributions	amount	J \$		
R2 \$	55,000	nked dividend amount	K \$		
plus #*No-TFN-quoted cont	ributions *Div	dend franking credit	L \$		Code
(an amount must be included	l even if it is zero)	*Gross trust distributions	М\$	6,703	P
less Transfer of liability to life in company or PST	-	Assessable			
R6 \$		Contributions (R1 plus R2 plus R3 less R6)	R \$	55,000	
Calculation of non-arm's le	•				Code
*Net non-arm's length private cor		Other income	S \$		
plus *Net non-arm's length trust		sable income changed tax	Т\$		
U2 \$		status of fund			
plus *Net other non-arm's leng U3 \$	(subject	to 45% tax rate) blus U2 plus U3)	U \$		
"This is a mandatory label.		DSS INCOME f labels A to U)	W \$	65,045	
*If an amount is entered at this label,	Exempt current pe	ension income	Y \$		
check the instructions to ensure the correct tax treatment has been applied.	TOTAL ASSESSA INCOME (W /			65,045	
Page 4	OFFICIAL:	Sensitive (v	vhen co	ompleted)	

Section C: Deductions and non-deductible expenses

12 Deductions and non-deductible expenses

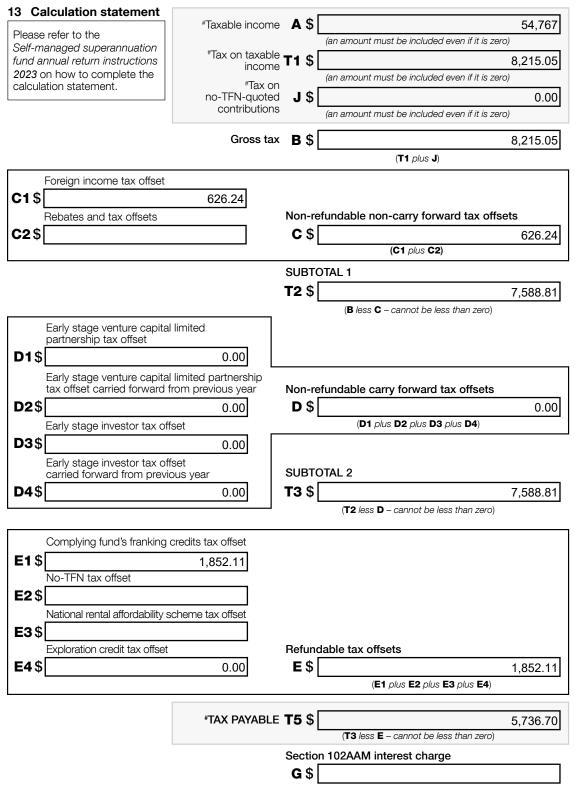
Under 'Deductions' list all expenses and allowances you are entitled to claim a deduction for. Under 'Non-deductible expenses', list all other expenses or normally allowable deductions that you cannot claim as a deduction (for example, all expenses related to exempt current pension income should be recorded in the 'Non-deductible expenses' column).



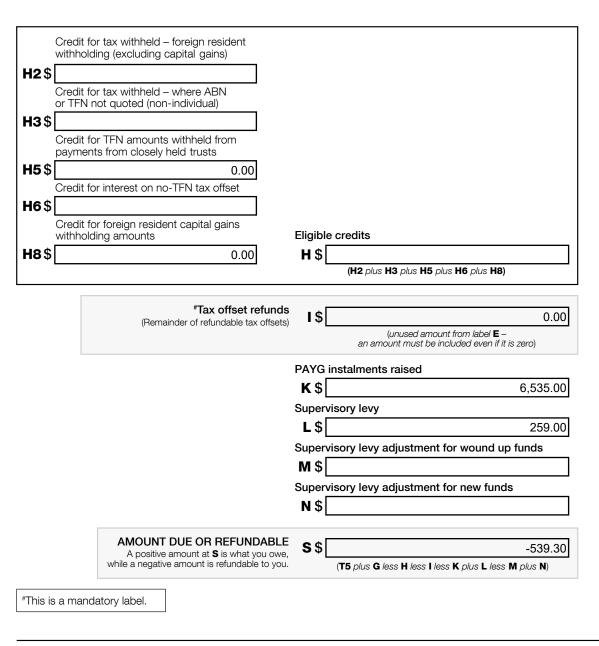
Section D: Income tax calculation statement

#Important:

Section B label R3, Section C label O and Section D labels A,T1, J, T5 and I are mandatory. If you leave these labels blank, you will have specified a zero amount.




Tax File Number Provided



Section E: Losses

14 Losses

If total loss is greater than \$100,000, complete and attach a Losses schedule 2023. Tax losses carried forward to later income years Net capital losses carried forward to later income years



Section F: Member information	<u> </u>
MEMBER 1 Title: Mr X Mrs Miss Other	
Title: Mr Miss Ms Other Family name	
Turner	
	ven names
Jay Leonard	Day Month Year
Member's TFN See the Privacy note in the Declaration. Provided	Date of birth Provided
Contributions OPENING ACCOUNT BALANCE \$	
Refer to instructions for completing these labels.	Proceeds from primary residence disposal
Employer contributions	Day Month Year
A \$	H1 Receipt date / / /
ABN of principal employer	Assessable foreign superannuation fund amount
A1 Personal contributions	
B \$ 27,500.00	Non-assessable foreign superannuation fund amount
CGT small business retirement exemption	Transfer from reserve: assessable amount
C \$	К \$
CGT small business 15-year exemption amount	Transfer from reserve: non-assessable amount
	L \$
Personal injury election E \$	Contributions from non-complying funds and previously non-complying funds
Spouse and child contributions	Т \$
F \$	Any other contributions (including Super Co-contributions
Other third party contributions	and Low Income Super Amounts)
G \$ I	М \$
TOTAL CONTRIBUTIONS	N \$ 27,500.00
	(Sum of labels A to M)
Othersteiner	Allocated earnings or losses
Other transactions	O \$18,708.55
Accumulation phase account balance	Inward rollovers and transfers
S1 \$ 330,682.01	P \$ Outward rollovers and transfers
Retirement phase account balance	Q \$
- Non CDBIS S2 \$ 0.00	Lump Sum payments Code
Retirement phase account balance	1 \$
- CDBIS	Income stream payments Code
S3 \$ 0.00 R	2 \$
0 TRIS Count CLOSING ACCOUNT BALANCE	S \$ 330,682.01 (S1 plus S2 plus S3)
Accumulation phase value 🗙	1 \$
Retirement phase value X	2 \$
Outstanding limited recourse borrowing arrangement amount	Υ\$

Tax File Number Provided

I

				Tax File Num	ber Provided	
	Miss Ms Other					
Family name						
First given name		Other give	n na	imes		
Tania Louise						
				D	ay Month Year	
Member's TFN See the Privacy note in	the Declaration. Provided			Date of birth	Provided	
Contributions	OPENING ACCOUNT BAL	ANCE \$		27	0,311.56	
Refer to instruction	ons for completing these labels	s.	1\$	Proceeds from primary residence	e disposal	
Employer cont	ributions		ΙŢ	Day Month	Year	
A \$		F	11	Receipt date / /		
ABN of princip	al employer			Assessable foreign superannuatic	on fund amount	
A1			\$			
Personal contr	ibutions			Non-assessable foreign superani	nuation fund amount	
В\$	27,500.00	J	J \$			
	siness retirement exemption			Transfer from reserve: assessable	e amount	
	vinces 15 year evention and		\$			
D\$	siness 15-year exemption amo		. \$	Transfer from reserve: non-asses	sable amount	
Personal injury	election			Contributions from non-complyin	na funds	
E\$				and previously non-complying ful		
Spouse and ch	nild contributions	Т	\$			
F \$				Any other contributions (including Super Co-contribution)	9	
	ty contributions			(including Super Co-contribution and Low Income Super Amounts	5)	
G \$		M	\$			
			\$		7 500 00	
	TOTAL CONTRIBU		Φ	(Sum of labels A to M)	7,500.00	
				Allocated earnings or losses		
Other transactions		0			7,577.34	
		1		Inward rollovers and transfers		
	phase account balance	Р	\$			
S1 \$	315,388.90			Outward rollovers and transfers		
Retirement pha – Non CDBIS	ase account balance	Q	\$			
S2 \$	0.00			Lump Sum payments	Code	
	ase account balance	R1	\$			
– CDBIS				Income stream payments	Code	
S3 \$	0.00	R2	\$			
0 TRIS Count	CLOSING ACCOUNT BAL	ANCE S	\$		5,388.90	
				(S1 plus S2 plus S3)		
	Accumulation phase	e value X1	\$			
	Retirement phase					
	Outstanding limited re borrowing arrangement a	course amount	′\$			

Tax File Number Provided

Section H: Assets and lia	abilities		
5 Australian managed investments	Listed trusts	A \$	491,358
	Unlisted trusts	B \$	
	Insurance policy	c \$	
C	Other managed investments		
5b Australian direct investments	Cash and term deposits	E \$	99,741
Limited recourse borrowing arrangemen			
Australian residential real property J1 \$	Loans	G \$	
Australian non-residential real property	Listed shares	н \$	44,630
J2 \$ Overseas real property	Unlisted shares	I \$	
J3 \$	Limited recourse		
J4 \$ Overseas shares J5 \$ Other J6 \$ Property count J7	Non-residential real property Residential real property Collectables and personal use assets Other assets	K \$ L \$ M \$	11,035
5c Other investments	Crypto-Currency	N \$	
5d Overseas direct investments	Overseas shares	Р\$	
Overseas r	non-residential real property	Q \$	
Overse	eas residential real property	R \$	
Overs	seas managed investments	S \$	
	Other overseas assets	Т\$	
	AND OVERSEAS ASSETS abels A to T)	U \$	646,764
5e In-house assets Did the fund have a loan to, lease t or investment in, related partie (known as in-house assets at the end of the income year	es Ano 🛆 res 🔐 s)	\$	

				Tax File Number	Provided	
15f	Limited recourse borrowing arrangements If the fund had an LRBA were the LRBA borrowings from a licensed financial institution? Did the members or related parties of the fund use personal guarantees or other security for the LRBA?	A No Yes B No Yes				
16	LIABILITIES Borrowings for limited recourse borrowing arrangements V1 \$ Permissible temporary borrowings V2 \$ Other barrowings					
	Other borrowings	Borrowings	v \$[
	Total member clos (total of all CLOSING ACCOUNT BALANCEs fro		v \$[x\$[646,069	
			Υ\$[ァ ¢[695	
		TOTAL LIABILITIES	z \$[646,764	

Section I: Taxation of financial arrangements Taxation of financial arrangements (TOFA) Total TOFA gains H \$ Total TOFA losses I \$

Section J: Other information

Family trust election status

If the trust or fund has made, or is making, a family trust election, write the four-digit income year specified of the election (for example, for the 2022–23 income year, write 2023).	A	
If revoking or varying a family trust election, print R for revoke or print V for variation, and complete and attach the <i>Family trust election, revocation or variation</i> 2023.	В	
Interposed entity election status If the trust or fund has an existing election, write the earliest income year specified. If the trust or fund is making one or more elections this year, write the earliest income year being specified and complete an <i>Interposed entity election or revocation 2023</i> for each election.	С	
If you also an integrated antity election, which \mathbf{D}_{i} and example to		

If revoking an interposed entity election, print **R**, and complete and attach the *Interposed entity election or revocation 2023*. Section K: Declarations



Penalties may be imposed for false or misleading information in addition to penalties relating to any tax shortfalls.

Important

Before making this declaration check to ensure that all income has been disclosed and the annual return, all attached schedules and any additional documents are true and correct in every detail. If you leave labels blank, you will have specified a zero amount or the label was not applicable to you. If you are in doubt about any aspect of the annual return, place all the facts before the ATO.

Privacy

The ATO is authorised by the *Taxation Administration Act 1953* to request the provision of tax file numbers (TFNs). We will use the TFN to identify the entity in our records. It is not an offence not to provide the TFN. However if you do not provide the TFN, the processing of this form may be delayed.

Taxation law authorises the ATO to collect information and disclose it to other government agencies. For information about your privacy go to **ato.gov.au/privacy**

TRUSTEE'S OR DIRECTOR'S DECLARATION:

I declare that, the current trustees and directors have authorised this annual return and it is documented as such in the SMSF's records. I have received a copy of the audit report and are aware of any matters raised therein. The information on this annual return, including any attached schedules and additional documentation is true and correct.

Authorised trustee's, director's or public officer's signatur	е
---	---

	Day Month Year
	Date / /
Preferred trustee or director contact details:	
Title: Mr X Mrs Miss Ms Other	
Family name	
Turner	
First given name Other given names	
Jay Leonard	
Phone number	
Email address	
jay.turner@bigpond.com.au	
Non-individual trustee name (if applicable)	
Louisa Vale Pty Ltd	
ABN of non-individual trustee	
Time taken to prepare and complete this annual re	turn Hrs
The Commissioner of Taxation, as Registrar of the Australian Business Register provide on this annual return to maintain the integrity of the register. For further	r, may use the ABN and business details which you information, refer to the instructions.
TAX AGENT'S DECLARATION: I declare that the <i>Self-managed superannuation fund annual return</i> 2023 has bee provided by the trustees, that the trustees have given me a declaration stating the correct, and that the trustees have authorised me to lodge this annual return. Tax agent's signature	n prepared in accordance with information at the information provided to me is true and
	Date / Month Year
Tax agent's contact details	
Title: Mr X Mrs Miss Ms Other	
Family name	
Carter	
First given name Other given names	
Lindsay Raymond	
Tax agent's practice	
Carter Woodgate Pty Ltd	
Tax agent's phone number Reference number	Tax agent number
0892502144 TURNERJL	64104000

THE JL & TL TURNER SUPERANNUATION FUND Detailed Purchase and Disposal Report

For The Period 01 July 2022 - 30 June 2023

Transaction Date	Description	Units	Unit Price \$	Amoun \$
Jnits in Listed	<u>Unit Trusts (Australian) (78200)</u>			
AllianceBernst	ein Emrg Consumer Fd (ACM0011AU)			
26/07/2022	Buy - VAP & ACM	1,462.50	1.71	2,500.00
26/08/2022	Buy - VAP & ACM	1,476.84	1.69	2,500.00
27/09/2022	Buy - VAP & ACM	1,559.38	1.60	2,500.00
26/10/2022	Buy - VAP & ACM	1,513.13	1.65	2,500.00
28/11/2022	Buy - VAP & ACM	1,445.09	1.73	2,500.00
29/12/2022	Buy - VAP & ACM	1,457.72	1.72	2,500.00
27/01/2023	Buy - VAP & ACM	1,434.72	1.74	2,500.00
28/02/2023	Buy - VAP & ACM	1,439.51	1.74	2,500.00
28/03/2023	Buy - VAP & ACM	1,422.23	1.76	2,500.00
		13,211.13		22,500.00
CFML Antipode	es Global Fund (CFMLANTIPO1)			
11/07/2022	Sell - CFML Anti	(4,381.86)	1.01	(4,432.65)
15/07/2022	Sell - CFML Anti	(88.68)	1.01	(89.53
15/07/2022	Buy - CFML Anti	117.71	0.89	104.56
15/08/2022	Buy - CFML Anti	7,160.71	0.85	6,088.12
08/02/2023	Sell - CFML Anti	(3,404.86)	1.01	(3,437.43
17/02/2023	Sell - CFML Anti	(13.88)	1.01	(14.01
08/05/2023	Sell - CFML Anti	(548.48)	1.01	(553.73
31/05/2023	Buy - CFML Anti	896.78	1.00	900.8
30/06/2023	Buy - CFML Anti	687.60	1.01	692.92
		425.04		(740.95
CFML First Se	ntier Inv Infras Fund (CFMLFIRST)			
11/07/2022	Sell - CFML First	(255.45)	1.13	(288.85
15/07/2022	Sell - CFML First	(39.70)	1.13	(44.77
15/07/2022	Buy - CFML First	51.88	0.97	50.20
31/01/2023	Buy - CFML First	719.61	0.96	694.02
09/02/2023	Buy - CFML First	1,538.12	0.98	1,500.43
10/02/2023	Buy - CFML First	2,066.62	0.97	1,997.67
08/05/2023	Sell - CFML First	(110.39)	1.12	(124.17
31/05/2023	Buy - CFML First	436.55	0.99	433.58
30/06/2023	Buy - CFML First	898.57	1.00	899.87
		5,305.80		5,117.98
CFML Fixed In	terest Fund (CFMLFIXED1)			
11/07/2022	Sell - CFML Fixed	(161.12)	1.02	(164.68
15/07/2022	Sell - CFML Fixed	(85.36)	1.02	(87.25
15/07/2022	Buy - CFML Fixed	111.74	0.84	94.04
09/08/2022	Sell - CFML Fixed	(6,223.20)	1.02	(6,343.83
10/02/2023	Buy - CFML Fixed	3,061.94	0.86	2,618.16
02/05/2023	Buy - CFML Fixed	3,604.64	0.87	3,134.37
31/05/2023	Buy - CFML Fixed	856.93	0.86	736.10
23/06/2023	Buy - CFML Fixed	2,567.59	0.85	2,186.52
30/06/2023	Buy - CFML Fixed	2,849.07	0.86	2,455.70
		6,582.22		4,629.13

CFML Schroder Equity Opportunities Fund (CFMLSCHROD1)

THE JL & TL TURNER SUPERANNUATION FUND Detailed Purchase and Disposal Report

For The Period 01 July 2022 - 30 June 2023

Transaction Date	Description	Units	Unit Price \$	Amount \$
05/07/2022	Buy - CFML Schroder (FY22)	1,645.55	1.33	2,182.42
15/07/2022	Buy - CFML Schroder	663.43	1.32	875.15
07/02/2023	Sell - CFML Schroder	(3,180.05)	1.50	(4,757.59)
17/02/2023	Sell - CFML Schroder	(6.10)	1.48	(9.06)
02/05/2023	Buy - CFML Schroder	2,097.98	1.52	3,184.68
31/05/2023	Buy - CFML Schroder	573.51	1.50	862.01
30/06/2023	Buy - CFML Schroder	392.92	1.51	593.53
		2,187.24		2,931.14
CFML Aoris In	ternational SRI (CFMLSTEWAR)			
15/07/2022	Buy - CFML Aoris (ex Stewart)	1,703.28	0.75	1,278.62
03/08/2022	Buy - CFML Aoris (ex Stewart)	2,665.71	0.79	2,117.31
15/08/2022	Buy - CFML Aoris (ex Stewart)	7,343.91	0.78	5,748.24
10/02/2023	Buy - CFML Aoris (ex Stewart)	143.03	0.82	117.75
08/05/2023	Sell - CFML Aoris (ex Stewart)	(1,498.85)	1.40	(2,101.84)
31/05/2023	Buy - CFML Aoris (ex Stewart)	520.77	0.91	475.57
30/06/2023	Sell - CFML Aoris (ex Stewart)	(664.99)	1.37	(911.59)
		10,212.87		6,724.06
CEMI Daro En	nerging Markets Fund (CMFLRARE1)			-,
11/07/2022	Sell - CFML Rare	(2.014.86)	1 16	(1 550 54)
		(3,914.86)	1.16	(4,559.54)
15/07/2022	Sell - CFML Rare	(64.00)	1.13	(72.11)
15/07/2022	Buy - CFML Rare	85.25	0.95	81.07
02/05/2023	Buy - CFML Rare	945.99	1.04	987.57
31/05/2023	Buy - CFML Rare	652.92	1.05	688.66
29/06/2023	Sell - CFML Rare	(7,790.00)	1.06	(8,271.92)
30/06/2023	Buy - CFML Rare	207.53	1.08	224.93
		(9,877.16)		(10,921.34)
-	<u>: Global Fund (CVW1586AU)</u>			
15/07/2022	Buy - CFML Fair	2,689.96	0.75	2,007.97
09/08/2022	Sell - CFML Fair	(9,117.50)	1.00	(9,120.97)
02/05/2023	Buy - CFML Fair	517.59	0.86	447.65
31/05/2023	Buy - CFML Fair	755.35	0.89	669.19
30/06/2023	Sell - CMFL Fair	(1,421.33)	1.00	(1,421.33)
		(6,575.91)		(7,417.49)
ClearView - Ca	ash Reserves (ClearViewRES)			
30/06/2023	Reconcile ClearView Cash Accounts			7,990.95
		0.00		7,990.95
Hyperion Aust	Growth Companies Fund (HYPER.AX)			
21/07/2022	Buy - Hyper	546.76	3.22	1,759.58
06/02/2023	Sell - Hyper	(426.54)	4.43	(1,888.74)
15/02/2023	Sell - Hyper	(1.04)	4.36	(4.53)
01/05/2023	Buy - Hyper	87.04	3.62	314.90
30/05/2023	Buy - Hyper	68.25	3.63	247.75
29/06/2023	Buy - Hyper	37.09	3.59	133.05
	· · · · · · · ·	311.56	0.00	562.01
Spdr Sen/com	50 Fund (SEV AV1)	011.00		562.01
	50 Fund (SFY.AX1)	005.00		00.000.00
14/04/2023	Buy - SFY	365.00	65.57	23,933.80

THE JL & TL TURNER SUPERANNUATION FUND Detailed Purchase and Disposal Report

For The Period 01 July 2022 - 30 June 2023


Transaction Date	Description	Units	Unit Price \$	Amount \$
		365.00		23,933.80
Vanguard Aust	ralian Property Securities Index Etf (VAP.AX)			
26/07/2022	Buy - VAP & ACM	2,760.91	0.91	2,500.00
26/08/2022	Buy - VAP & ACM	2,779.01	0.90	2,500.00
27/09/2022	Buy - VAP & ACM	3,217.50	0.78	2,500.00
26/10/2022	Buy - VAP & ACM	3,020.05	0.83	2,500.00
28/11/2022	Buy - VAP & ACM	2,819.12	0.89	2,500.00
29/12/2022	Buy - VAP & ACM	2,899.22	0.86	2,500.00
27/01/2023	Buy - VAP & ACM	2,685.28	0.93	2,500.00
28/02/2023	Buy - VAP & ACM	2,770.08	0.90	2,500.00
28/03/2023	Buy - VAP & ACM	2,940.83	0.85	2,500.00
		25,892.01		22,500.00

2023

Capital gains tax (CGT) schedule

When completing this form

Print clearly, using a black or dark blue pen only.



Do not use correction fluid or covering stickers.

Sign next to any corrections with your full signature (not initials).

- Use in conjunction with company, trust, fund income tax return or the self-managed superannuation fund annual return.
- Refer to the Guide to capital gains tax 2023 available on our website at ato.gov.au for instructions on how to complete this schedule.

Tax file number (TFN) Provided

We are authorised by law to request your TFN. You do not have to quote your TFN. However, if you don't it could increase the chance of delay or error in processing your form.

Australian business number (ABN) 47604232917

Taxpayer's name

THE JL & TL TURNER SUPERANNUATION FUND

1 Current year capital gains and capital losses

Shares in companies			Capital gain		Capital loss
listed on an Australian securities exchange	A	\$		K	\$
Other shares	В	\$		LS	5
Units in unit trusts listed on an Australian securities exchange	С	\$[177	M	6,248
Other units	D	\$		NS	6
Real estate situated in Australia	Е	\$		0 9	\$
Other real estate	F	\$[PS	\$
Amount of capital gains from a trust (including a managed fund)	G	\$			
Collectables	Η	\$[Q	5
Other CGT assets and any other CGT events	I	\$		R	\$
Amount of capital gain previously deferred under transitional CGT relief for superannuation funds	S	\$[0	the	t the amounts at labels K to R and write total in item 2 label A – Total current year ital losses .
Total current year capital gains	J	\$	177		

100017996BW

		Tax File Number	Provided
2	Capital losses		
	Total current year capital losses	A \$	6,248
	Total current year capital losses applied	в\$	177
	Total prior year net capital losses applied	C \$	
	Total capital losses transferred in applied (only for transfers involving a foreign bank branch or permanent establishment of a foreign financial entity)		
	Total capital losses applied	E \$	177
		Add amounts at B , C and	d D .
3	Unapplied net capital losses carried forward		
	Net capital losses from collectables carried forward to later income years	A \$	
	Other net capital losses carried forward to later income years	В\$	6,070
		Add amounts at A and B to label V – Net capital I to later income years or	osses carried forward
4	CGT discount		
	Total CGT discount applied	A \$	
5	CGT concessions for small business		
	Small business active asset reduction	A \$	
	Small business retirement exemption	в\$	
	Small business rollover	С\$	
	Total small business concessions applied	D \$	
6	Net capital gain		
	Net capital gain	A \$	
		1J less 2E less 4A less 5 zero). Transfer the amour capital gain on your tax	nt at A to label A – Net

100017996BW

	Tax File	e Number	Provided	
7	7 Earnout arrangements			_
	Are you a party to an earnout arrangement? A Yes, as a buyer Yes, as (Print \mathcal{X} in the appropriate box.)	a seller	No	
	If you are a party to more than one earnout arrangement, copy and attach a separat details requested here for each additional earnout arrangement.	e sheet to this	s schedule providing the	;
	How many years does the earnout arrangement run for?			
	What year of that arrangement are you in?			
	If you are the seller, what is the total estimated capital proceeds from the earnout arrangement?			
	Amount of any capital gain or loss you made under E \$			SS
	Request for amendment If you received or provided a financial benefit under a look-through earnout right creativity wish to seek an amendment to that earlier income year, complete the following:	ated in an earl	lier income year and you	r
	Income year earnout right created F]		
	Amended net capital gain or capital losses carried forward G			OSS
8	8 Other CGT information required (if applicable)		C	DDE
	Small business 15 year exemption – exempt capital gains A \$		/	
	Capital gains disregarded by a foreign resident B \$			
	Capital gains disregarded as a result of a scrip for scrip rollover C\$			
	Capital gains disregarded as a result of an inter-company asset rollover D\$			
	Capital gains disregarded by a demerging entity E \$			

Tax File Number Prov

Provided

Taxpayer's declaration

If the schedule is not lodged with the income tax return you are required to sign and date the schedule.

Important

Before making this declaration check to ensure that all the information required has been provided on this form and any attachments to this form, and that the information provided is true and correct in every detail. If you are in doubt about any aspect of the tax return, place all the facts before the ATO. The income tax law imposes heavy penalties for false or misleading statements.

Privacy

Taxation law authorises the ATO to collect information and disclose it to other government agencies. This includes personal information of the person authorised to sign the declaration. For information about your privacy go to ato.gov.au/privacy

I declare that the information on this form is true and correct.	
Signature	
	Date Day Month Year / / /
Contact name	
Jay Leonard Turner	
Daytime contact number (include area code)	

SMSF Audit - Document Checklist

	Yes	No	N/A
Copy of signed Audit Engagement Letter by the Trustees			
Copy of signed Trustee Representation Letter			
Copy of Financial Statements			
Copy of Tax Return completed			
Proof of Trustees (individual – document signed by Trustees accepting to act as Trustees or Company Trustee confirmation of Directors)			
Copy of signed Pension Documentations			
Copy of signed Bare Trust if there is a LRBA in the Fund			
Actuarial Certificate (if Fund is partially in Accumulation and Pension phase)			
Life Insurance Statements			
Corporate Trustee Annual Statement - ASIC			
ATO Portal Reports			
Investment Summary Report			
Members Statements			
Notes to Financial Statements			
Statement of Taxable Income / Income Tax Provision			
Change of Trustee (signed)			
Members added / resigned (signed)			
Latest version of Trust Deed (signed)			
Amended Investment Strategy (signed)			

	Yes	No	N/A
Change in tax status i.e.: Member moved from accumulation to pension phase			
ATO correspondence received relating to any significant events			
Prior year Audit Management Letter points addressed			
Minutes in place or drafted for actions taken during income year .			
Copy of signed Fund Trust Deed			
Copy of signed Member applications and Trustee consents			
Copy of signed ATO Trustee Declarations (appointments after 1 July 2007)			
Any ATO correspondence received relating to any significant events			
Copy of signed Latest Binding Death Benefit Nominations on files			
General authority (should external verifications required for bank, employer or insurance company)			
Copy of signed Engagement Letter and Audit Representation Letter			
Copy of signed Financial Statements (including notes), Member Statements, Trial Balance, General Ledger for current year			
Is Corporate Trustee a sole purpose SMSF Trustee			
Minutes in place or drafted for actions taken during income year			
Bank statements which show full details such as account name, closing balances as at 30 June			
Bank confirmation recommended for balances > 10% of asset value and/or where originals not received			

Share in Listed and Unlisted Companies / Trusts

Dividend notices and trust distributions/annual tax statements		
SRN/HIN details (including holding name and postcode)		
Acquisition and disposal documentation		
Financials and Tax Return for Unlisted Unit Trust		
Share holding statement / Portfolio statement		

	Yes	No	N/A
Annual Tax Statements and transaction reports			
Annual portfolio / holding statement			

Related Party Investments

Financial statements (property in related entities–also complete the Property section)		
Evidence of ownership		
Market value calculations / Trustee valuation calculations		

Investment Property

Copy of property Title Deeds documents e.g. title search		
Documentation to support value of the property		
Copy of most recent lease agreements, including details on lessee		
Evidence of rental being at market rates		
Insurance policy		
Acquisition and disposal documentation		
Bare Trust Documentations (if SMSF has borrowings)		

Other Assets (e.g.: artwork, jewellery, wine, sundry debtors, loans)

Acquisition documentation to support ownership, and disposal documentation		
Documentation to support value		
Lease / loan agreements, including details on lessee / recipient		
Evidence of rental / interest being at market rates		
Details of asset location and insurance policy		
Confirmation asset not for private use and/or enjoyment by Members or related parties		

Other Liabilities

	Yes	No	N/A
Supporting documentation			
Member benefit calculate			

Income & Expenditure

Contributions - confirmation from employer for concessional contributions, work test confirmation for Member who is over 65 and wants to make contributions.		
Insurance – copy of policy confirming ownership, life insured, cover type and premiums		
Pension / benefit payments – condition of release (under 65), PAYG summary (under 60)		
Other income and expenses documentation		
Pension Minute for Fund with balance over \$1.6m		
CGT relief calculation		

Tax

Annual return completed for the current year		
Tax losses, both Revenue and Capital, carried over from previous year tax return to		
the current year correctly		
Income tax calculation / work papers		
Payment documentation - including PAYG and Supervisory Levy		
Actuarial certificate, if applicable		