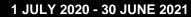
Financial Year Summary

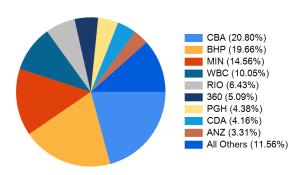




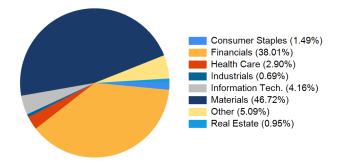
Portfolio Valuation	Account Number	Account Name	Value as at 30 June 2021
Shares	3037408	PRINCESS ADITI PTY LTD <cole sf<br="">A/C></cole>	\$295,279.05
CDIA	21736492	PRINCESS ADITI PTY LTD <cole a="" c="" sf=""></cole>	\$5,827.56
TOTAL PORTFOLIO VALU	E		\$301,106.61

Allocation as at 30 June 2021

Shares in your portfolio



Sectors in your portfolio



Estimated Interest & Dividends	2020-2021 Financial Year
Est. Franked Dividends	\$8,625.11
Est. Unfranked Dividends	\$310.92
Est. Franking Credits	\$3,696.48
Est. Interest Received from Interest Rate Securities	\$0.00
TOTAL INCOME	\$8,936.03

Fees & Charges	2020-2021 Financial Year
Total Brokerage (inc. GST)	\$79.80
Total Subscriptions (inc. GST)	\$0.00
Other Fees (inc. GST)	\$0.00
TOTAL FEES & CHARGES	\$79.80

Financial Year Summary





This statement only provides information for CDIA accounts that have been designated as the settlement account for your CommSec Share trading account as at 30 June. Please refer to NetBank for interest

The Interest shown is net of any non-resident or TFN withholding tax (if applicable). Please refer to Netbank for bank fees paid on your designated CDIA settlement account in the financial year.

This statement is issued by Commonwealth Securities Limited ABN 60 067 254 399 AFSL 238814 ("CommSec"), a market participant of ASX and Chi-X Australia, a clearing participant of ASX Clear Pty Limited and a settlement participant of ASX Settlement Pty Limited. CommSec is a wholly owned but non-guaranteed subsidiary of the Commonwealth Bank of Australia ABN 48 123 124 AFSL 234945 ("CBA"). Information contained in this statement is believed to be accurate at the time the statement is generated. CBA and its subsidiaries do not accept any liability for any errors or omissions contained in this statement, or any responsibility for any action taken in reliance on this statement. This statement is a summary document only and it is not intended to replace any document which contains information that may be required for taxation purposes. You should therefore retain your CHESS statements, dividend statements, confirmation contract notes and bank account statements for your records in this regard. If there are any errors in this statement, please contact us on 13 15 19. The total brokerage outlined does not include any rebates you may have received over the financial year. Please refer to your transaction statement records for any rebates you may have received for the report period. This report only includes dividends paid for holdings held with CommSec. Any dividends paid (based on the ex-dividend date) prior to holdings being transferred to CommSec are not included in this report. This report may not include information on some accounts if you have switched products, transferred Holder Identification Numbers (HIN) or switched Participant Identification Number (PID) during the financial year. CommSec is not a registered tax practitioner and the information provided in this report does not constitute tax advice. The above information whilst based upon your holdings only takes into account those of your circumstances of which we are aware. It is recommended that you provide the report to your tax adviser or accountant in order that your particular circumstances can be properly addressed.

Address Commonwealth Securities Locked Bag 22, Australia Square NSW 1215 | Enquiries 13 15 19 | www.commsec.com.au

Portfolio Valuation

30 JUNE 2021



SHARES - 3037408 - HIN 51151607 PRINCESS ADITI PTY LTD <COLE SF A/C>

Portfolio	Units	Unit Price	Portfolio Value	% of Portfolio
360 - LIFE360 INC. CDI FORUS (CDI 3:1 US PERSON PROHIBITED EXCLUDING QIB)	2,250	\$6.6800	\$15,030.00	4.99%
ADN - ANDROMEDA METALS LTD FPO (ORDINARY FULLY PAID)	10,000	\$0.1500	\$1,500.00	0.50%
AMP - AMP LIMITED FPO (ORDINARY FULLY PAID)	1,000	\$1.1250	\$1,125.00	0.37%
ANZ - ANZ BANKING GRP LTD FPO (ORDINARY FULLY PAID)	347	\$28.1500	\$9,768.05	3.24%
BEN - BENDIGO AND ADELAIDE FPO (ORDINARY FULLY PAID)	500	\$10.4900	\$5,245.00	1.74%
BHP - BHP GROUP LIMITED FPO (ORDINARY FULLY PAID)	1,195	\$48.5700	\$58,041.15	19.28%
CBA - COMMONWEALTH BANK. FPO (ORDINARY FULLY PAID)	615	\$99.8700	\$61,420.05	20.40%
CDA - CODAN LIMITED FPO (ORDINARY FULLY PAID)	681	\$18.0300	\$12,278.43	4.08%
CSL - CSL LIMITED FPO (ORDINARY FULLY PAID)	30	\$285.1900	\$8,555.70	2.84%
GPT - GPT GROUP STAPLED (FULLY PAID ORDINARY/UNITS STAPLED SECURITIES)	571	\$4.9000	\$2,797.90	0.93%
MIN - MINERAL RESOURCES. FPO (ORDINARY FULLY PAID)	800	\$53.7300	\$42,984.00	14.28%
NAB - NATIONAL AUST. BANK FPO (ORDINARY FULLY PAID)	190	\$26.2200	\$4,981.80	1.65%
PGH - PACT GROUP HLDGS LTD FPO (ORDINARY FULLY PAID)	3,496	\$3.7000	\$12,935.20	4.30%
RIO - RIO TINTO LIMITED FPO (ORDINARY FULLY PAID)	150	\$126.6400	\$18,996.00	6.31%
S32 - SOUTH32 LIMITED FPO (ORDINARY FULLY PAID)	1,195	\$2.9300	\$3,501.35	1.16%
SSM - SERVICE STREAM FPO (ORDINARY FULLY PAID)	2,352	\$0.8700	\$2,046.24	0.68%
TWE - TREASURY WINE ESTATE FPO (ORDINARY FULLY PAID)	376	\$11.6800	\$4,391.68	1.46%
WBC - WESTPAC BANKING CORP FPO (ORDINARY FULLY PAID)	1,150	\$25.8100	\$29,681.50	9.86%
		Sub Total	\$295,279.05	98.06%
Cash Accounts			Portfolio Value	% of Portfolio
CDIA - 06716721736492			\$5,827.56	1.94%
		TOTAL	\$301,106.61	100.00%

Portfolio Valuation

30 JUNE 2021



This statement only provides information for CDIA accounts that have been designated as the settlement account for your CommSec Share trading account as at 30 June. Please refer to NetBank for interest income from all other CBA accounts.

The Interest shown is net of any non-resident or TFN withholding tax (if applicable). Please refer to Netbank for bank fees paid on your designated CDIA settlement account in the financial year.

This statement is issued by Commonwealth Securities Limited ABN 60 067 254 399 AFSL 238814 ("CommSec"), a market participant of ASX and Chi-X Australia, a clearing participant of ASX Clear Pty Limited and a settlement participant of ASX Settlement Pty Limited. CommSec is a wholly owned but non-guaranteed subsidiary of the Commonwealth Bank of Australia ABN 48 123 123 124 AFSL 234945 ("CBA"). Information contained in this statement is believed to be accurate at the time the statement is generated. CBA and its subsidiaries do not accept any liability for any errors or omissions contained in this statement, or any responsibility for any action taken in reliance on this statement. This statement is a summary document only and it is not intended to replace any document which contains information that may be required for taxation purposes. You should therefore retain your CHESS statements, confirmation contract notes and bank account statements for your records in this regard. If there are any errors in this statement, please contact us on 13 15 19. The total brokerage outlined does not include any rebates you may have received over the financial year. Please refer to your transaction statement records for any rebates you may have received for the report period. This report only includes dividends paid for holdings held with CommSec. Any dividends paid (based on the ex-dividend date) prior to holdings being transferred to CommSec are not included in this report. This report may not include information on some accounts if you have switched products, transferred Holder Identification Numbers (HIN) or switched Participant Identification Number (PID) during the financial year. CommSec is not a registered tax practitioner and the information provided in this report to your tax adviser or accountant in order that your particular circumstances can be properly addressed.

Address Commonwealth Securities Locked Bag 22, Australia Square NSW 1215 | Enquiries 13 15 19 | www.commsec.com.au

Transaction Summary

1 JULY 2020 - 30 JUNE 2021



SHARES - 3037408 - HIN 51151607
PRINCESS ADITI PTY LTD <COLE SF A/C>

Total Buys and Sells	2020 - 2021 Financial Year
Total Buys (inc. Brokerage + GST)	\$8,069.85
Total Sells (inc. Brokerage + GST)	\$4,950.69

ADN - AN	IDROMEDA M	ETALS LTD FP	O (ORDINAR)	Y FULLY PAID)				
Date	Type	Quantity	Unit Price	Trade Value	Brokerage+GST	GST	CNote	Total Value
19-Nov-20	020 Buy	10,000	\$.3200	\$3,200.00	\$19.95	\$1.81	109413537	\$3,219.9
				Sub Total	\$19.95	\$1.81		\$3,219.95
AMP - AN	MP LIMITED FF	PO (ORDINARY	FULLY PAID)				
Date	Type	Quantity	Unit Price	Trade Value	Brokerage+GST	GST	CNote	Total Value
06-Apr-20	21 Buy	1,000	\$1.3000	\$1,300.00	\$19.95	\$1.81	116554804	\$1,319.95
				Sub Total	\$19.95	\$1.81		\$1,319.95
				Sub Total	\$19.95	\$1.81		\$1,319.95
BEN - BE	NDIGO AND A	ADELAIDE FPO	(ORDINARY		\$19.95	\$1.81		\$1,319.95
	ENDIGO AND A	ADELAIDE FPO Quantity	(ORDINARY Unit Price		\$19.95 Brokerage+GST	\$1.81 GST	CNote	\$1,319.95 Total Value
Date	Туре		•	FULLY PAID)		GST	CNote 104426170	
Date	Туре	Quantity	Unit Price	FULLY PAID) Trade Value	Brokerage+GST	GST		Total Value \$3,529.98
BEN - BE Date 14-Aug-20	Туре	Quantity	Unit Price	FULLY PAID) Trade Value \$3,510.00	Brokerage+GST \$19.95	GST \$1.81		Total Value \$3,529.98
Date 14-Aug-20	Type 020 Buy	Quantity	Unit Price \$7.0200	FULLY PAID) Trade Value \$3,510.00 Sub Total	Brokerage+GST \$19.95	GST \$1.81		Total Value
Date 14-Aug-20	Type 020 Buy	Quantity 500	Unit Price \$7.0200	FULLY PAID) Trade Value \$3,510.00 Sub Total	Brokerage+GST \$19.95	GST \$1.81		Total Value \$3,529.98
Date 14-Aug-20 COH - CO	Type D20 Buy DCHLEAR LIMI Type	Quantity 500 ITED FPO (ORE	Unit Price \$7.0200	FULLY PAID) Trade Value \$3,510.00 Sub Total	\$19.95 \$19.95	GST \$1.81 \$1.81	104426170	Total Value \$3,529.96 \$3,529.95

Transaction Summary

1 JULY 2020 - 30 JUNE 2021



The transaction summary is only able to display information available to us, certain transactions may not be displayed, including but not limited to transactions made off market such as Initial Public Offerings (IPOs) and Delivery vs Payment Settlements (DvP). Transactions regarding corporate actions or stock transfers are not included and can be found on your statements as issued by the company or the share registry. Transactions for Issuer Sponsored holdings placed outside of this account are not included in this summary. Links to some of the key share registries can be found below:

Computershare (http://www.computershare.com/au/Pages/default.aspx)
Link Market Services (https://investorcentre.linkmarketservices.com.au/Login.aspx/Login)
Boardroom Limited (https://boardroomlimited.com.au/)
Security Transfer Registrars (https://www.securitytransfer.com.au/)
Advanced Share Registry Services (http://www.advancedshare.com.au/Home.aspx)

This statement is issued by Commonwealth Securities Limited ABN 60 067 254 399 AFSL 238814 ("CommSec"), a market participant of ASX and Chi-X Australia, a clearing participant of ASX Clear Pty Limited and a settlement participant of ASX Settlement Pty Limited. CommSec is a wholly owned but non-guaranteed subsidiary of the Commonwealth Bank of Australia ABN 48 123 123 124 AFSL 234945 ("CBA"). Information contained in this statement is believed to be accurate at the time the statement is generated. CBA and its subsidiaries do not accept any liability for any errors or omissions contained in this statement, or any responsibility for any action taken in reliance on this statement. This statement is a summary document only and it is not intended to replace any document which contains information that may be required for taxation purposes. You should therefore retain your CHESS statements, dividend statements, confirmation contract notes and bank account statements for your records in this regard. If there are any errors in this statement, please contact us on 13 15 19. The total brokerage outlined does not include any rebates you may have received over the financial year. Please refer to your transaction statement records for any rebates you may have received for the report period. This report only includes dividends paid for holdings held with CommSec. Any dividends paid (based on the ex-dividend date) prior to holdings being transferred to CommSec are not included in this report. This report may not include information on some accounts if you have switched products, transferred Holder Identification Numbers (HIN) or switched Participant Identification Number (PID) during the financial year. CommSec is not a registered tax practitioner and the information provided in this report to your tax adviser or accountant in order that your particular circumstances can be properly addressed.

Address Commonwealth Securities Locked Bag 22, Australia Square NSW 1215 | Enquiries 13 15 19 | www.commsec.com.au

Interest & Estimated Dividend Summary

1 JULY 2020 - 30 JUNE 2021



SHARES - 3037408 - HIN 51151607 PRINCESS ADITI PTY LTD <COLE SF A/C>

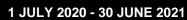
Distance	PRINCESS A	ADITI PTY LTI) <cole< th=""><th>SF A/C></th><th></th><th></th><th></th><th></th><th></th></cole<>	SF A/C>					
Payment Payment Type Dividend per share Dividend per share Dividend per share Dividend Dividend Dividend Dividend Dividend Dividend Dividend Set. Total Set.	ESTIMATE	D DIVIDEND	SUMM	ARY					
Part	ANZ - ANZ BA	NKING GRP L	TD FPO (ORDINARY FU	ILLY PAID)				
24-Aug-2020 30-Sep-2020 Interim \$0.2500 347 \$0.00 \$88.75 \$88.76 \$37.15 Sub Total \$0.00 \$208.20 \$208.20 \$89.20 Sub Total \$0.00 \$1.00 \$1.00 Sub Total \$0.00 \$1.00 \$1.00 \$1.00 Sub Total \$0.00 \$1.00	Ex-div date	•	Туре		Units				Est. Franking Credi
Sub Total Sub	09-Nov-2020	16-Dec-2020	Final	\$0.3500	347	\$0.00	\$121.45	\$121.45	\$52.05
BEN - BENDIGO AND ADELAIDE FPO (ORDINARY FULLY PAID)	24-Aug-2020	30-Sep-2020	Interim	\$0.2500	347	\$0.00	\$86.75	\$86.75	\$37.18
Ex-div date Payment Date Dividend per share So. 2800 So. 0. So. 0. S. 140.00					Sub Total	\$0.00	\$208.20	\$208.20	\$89.23
Park	BEN - BENDIO	O AND ADEL	AIDE FPO	(ORDINARY I	FULLY PAID)				
Sub Total Sub	Ex-div date		Туре		Units				Est. Franking Credit
BHP - BHP GROUP LIMITED FPO (ORDINARY FULLY PAID)	18-Feb-2021	31-Mar-2021	Interim	\$0.2800	500	\$0.00	\$140.00	\$140.00	\$60.00
Ex-div date Payment Date Dividend per share Units Est. Unfranked Amount Est. Franked Dividend D					Sub Total	\$0.00	\$140.00	\$140.00	\$60.00
Date Per share Amount Amount Dividend Cred	BHP - BHP GI	ROUP LIMITED	FPO (OR	DINARY FULL	Y PAID)				
CBA - COMMONWEALTH BANK. FPO (ORDINARY FULLY PAID) Ex-div date Payment Date Dividend per share Dividend sub Dividend Sub Total Su	Ex-div date	-	Туре		Units				Est. Franking Credit
Sub Total \$0.00	04-Mar-2021	23-Mar-2021	Interim	\$1.3113	1,195	\$0.00	\$1,567.06	\$1,567.06	\$671.60
CBA - COMMONWEALTH BANK. FPO (ORDINARY FULLY PAID) Ex-div date	03-Sep-2020	22-Sep-2020	Final	\$0.7546	1,195	\$0.00	\$901.70	\$901.70	\$386.44
Ex-div date Payment Date Dividend per share Dividend Per share Dividend Per share Dividend Per share Dividend Dividend Dividend Dividend Dividend Dividend Dividend Credit Dividend					Sub Total	\$0.00	\$2,468.76	\$2,468.76	\$1,058.04
Ex-div date Payment Date Type Dividend per share Units Per share Est. Unfranked Amount Est. Franked Amount Est. Total Dividend Dividend Per share Est. Franking Cred 16-Feb-2021 30-Mar-2021 Interim \$1.5000 615 \$0.00 \$922.50 \$922.50 \$395.3 19-Aug-2020 30-Sep-2020 Final \$0.9800 615 \$0.00 \$602.70 \$602.70 \$258.3 Sub Total \$0.00 \$1,525.20 \$1,525.20 \$653.6 CDA - CODAN LIMITED FPO (ORDINARY FULLY PAID) Ex-div date Payment Date Type Dividend Per share Units Set. Unfranked Amount Amount Dividend Poividend Poividend Set. \$71.51 \$71.51 \$30.6 27-Aug-2020 11-Sep-2020 Final \$0.1100 681 \$0.00 \$74.91 \$74.91 \$32.1 Sub Total \$0.00 \$146.42 \$146.42 \$62.7 CSL - CSL LIMITED FPO (ORDINARY FULLY PAID) Ex-div date Payment Date Type Dividend Park Payment Park Payment Payme									
Date Per share Amount Amount Dividend Cred				•	•				
19-Aug-2020 30-Sep-2020 Final \$0.9800 615 \$0.00 \$602.70 \$602.70 \$258.3 Sub Total \$0.00 \$1,525.20 \$1,525.20 \$653.6 CDA - CODAN LIMITED FPO (ORDINARY FULLY PAID) Ex-div date Payment Date per share Payment Politim \$0.1050 681 \$0.00 \$71.51 \$71.51 \$30.6 24-Feb-2021 11-Mar-2021 Interim \$0.1050 681 \$0.00 \$74.91 \$74.91 \$32.1 Sub Total \$0.00 \$146.42 \$146.42 \$62.7 CSL - CSL LIMITED FPO (ORDINARY FULLY PAID) Ex-div date Payment Date Por (ORDINARY FULLY PAID) Ex-div date Payment Date Payment Date Payment Date Payment Date Payment Date Payment Share Payment Date Payment Share Payment Date Payment Share Paymen	Ex-div date		Туре		Units				Est. Franking Credit
Sub Total \$0.00	16-Feb-2021	30-Mar-2021	Interim	\$1.5000	615	\$0.00	\$922.50	\$922.50	\$395.36
CDA - CODAN LIMITED FPO (ORDINARY FULLY PAID)	19-Aug-2020	30-Sep-2020	Final	\$0.9800	615	\$0.00	\$602.70	\$602.70	\$258.30
Ex-div date Payment Date Type Dividend per share Units Payment Por Share Est. Unfranked Amount Est. Franked Amount Est. Total Dividend Dividend Est. Franking Cred 24-Feb-2021 11-Mar-2021 Interim \$0.1050 681 \$0.00 \$71.51 \$71.51 \$30.6 27-Aug-2020 11-Sep-2020 Final \$0.1100 681 \$0.00 \$74.91 \$74.91 \$32.1 Sub Total \$0.00 \$146.42 \$146.42 \$62.7 CSL - CSL LIMITED FPO (ORDINARY FULLY PAID) Ex-div date Payment Date Type Dividend Per share Units Units Providend Amount Est. Franked Amount Est. Total Dividend Providend Prov					Sub Total	\$0.00	\$1,525.20	\$1,525.20	\$653.66
Ex-div date Payment Date Type Dividend per share Units Payment Por share Est. Unfranked Amount Est. Franked Amount Est. Total Dividend Est. Franking Cred 24-Feb-2021 11-Mar-2021 Interim \$0.1050 681 \$0.00 \$71.51 \$71.51 \$30.6 27-Aug-2020 11-Sep-2020 Final \$0.1100 681 \$0.00 \$74.91 \$74.91 \$32.1 Sub Total \$0.00 \$146.42 \$146.42 \$62.7 CSL - CSL LIMITED FPO (ORDINARY FULLY PAID) Ex-div date Payment Date Type Dividend Per share Units Post Colspan="6">Units Est. Unfranked Amount Amount Dividend Post Cred 04-Mar-2021 01-Apr-2021 Interim \$1.3491 30 \$40.47 \$0.00 \$40.47 \$0.00 10-Sep-2020 09-Oct-2020 Final \$1.4696 30 \$44.09 \$0.00 \$44.09 \$0.00	CDA - CODAN	I I IMITED EPO	(ORDINA	RY FIII I Y PA	וח)				
24-Feb-2021 11-Mar-2021 Interim \$0.1050 681 \$0.00 \$71.51 \$71.51 \$30.6 27-Aug-2020 11-Sep-2020 Final \$0.1100 681 \$0.00 \$74.91 \$74.91 \$32.1 Sub Total \$0.00 \$146.42 \$146.42 \$62.7 CSL - CSL LIMITED FPO (ORDINARY FULLY PAID) Ex-div date Payment Date Payment Date Payment Date Payment Date Payment Potential Park Payment Date Payment Potential Park Payment Potential Payment Potential Payment Date Payment State Payment Potential Payment Potential Payment Potential Payment Potential Payment Payment Potential Payment Potential Payment Payment Potential Payment Payment Potential Payment		Payment	•	Dividend					Est. Franking Credit
27-Aug-2020 11-Sep-2020 Final \$0.1100 681 \$0.00 \$74.91 \$74.91 \$32.1 Sub Total \$0.00 \$146.42 \$146.42 \$62.7 CSL - CSL LIMITED FPO (ORDINARY FULLY PAID) Ex-div date Payment Date Type Type Dividend per share Units Per Share Est. Unfranked Amount Amount Polividend Amount Dividend Sidend Dividend Sidend Credit Cred	24-Feb-2021		Interim	•	681				\$30.65
Sub Total \$0.00 \$146.42 \$146.42 \$62.7 CSL - CSL LIMITED FPO (ORDINARY FULLY PAID) Ex-div date Payment Date Type Type Type Share Units Amount Amount Amount Amount Dividend Poividend Str. Franking Dividend President Str. Franking Dividend Str. Franking Dividend President Str. Franking Dividend Str. Franking Dividend President Str. Franking Dividend President Str. Franking Dividend President Str. Franking Dividend Str. Franking Dividend President Str. Franked Amount Dividend President Str. Franked Amount Dividend President Str. Franked Presid	27-Aug-2020	11-Sep-2020	Final	\$0.1100	681	\$0.00	\$74.91	\$74.91	\$32.10
Ex-div date Payment Date Type per share Units per share Est. Unfranked Amount Est. Franked Amount Est. Total Dividend Dividend Est. Franking Cred 04-Mar-2021 01-Apr-2021 Interim \$1.3491 30 \$40.47 \$0.00 \$40.47 \$0.00 10-Sep-2020 09-Oct-2020 Final \$1.4696 30 \$44.09 \$0.00 \$44.09 \$0.00		·			Sub Total	\$0.00	\$146.42	\$146.42	\$62.75
Ex-div date Payment Date Type per share Units per share Est. Unfranked Amount Est. Franked Amount Est. Total Dividend Dividend Est. Franking Cred 04-Mar-2021 01-Apr-2021 Interim \$1.3491 30 \$40.47 \$0.00 \$40.47 \$0.0 10-Sep-2020 09-Oct-2020 Final \$1.4696 30 \$44.09 \$0.00 \$44.09 \$0.0									
Date per share Amount Amount Dividend Cred 04-Mar-2021 01-Apr-2021 Interim \$1.3491 30 \$40.47 \$0.00 \$40.47 \$0.0 10-Sep-2020 09-Oct-2020 Final \$1.4696 30 \$44.09 \$0.00 \$44.09 \$0.0	CSL - CSL LIN	MITED FPO (OF	RDINARY	FULLY PAID)					
10-Sep-2020 09-Oct-2020 Final \$1.4696 30 \$44.09 \$0.00 \$44.09 \$0.0	Ex-div date	-	Туре		Units				Est. Franking Credit
	04-Mar-2021	01-Apr-2021	Interim	\$1.3491	30	\$40.47	\$0.00	\$40.47	\$0.00
Sub Total \$84.56 \$0.00 \$84.56 \$0.0	10-Sep-2020	09-Oct-2020	Final	\$1.4696	30	\$44.09	\$0.00	\$44.09	\$0.00
, , , , , , , , , , , , , , , , , , , ,					Sub Total	\$84.56	\$0.00	\$84.56	\$0.00

Interest & Estimated Dividend Summary



I JULI 20)20 - 30 JUNE	2021						
GPT - GPT GF	OUP STAPLE	D (FULLY	PAID ORDINA	RY/UNITS S	TAPLED SECURIT	ES)		
Ex-div date	Payment Date	Туре	Dividend per share	Units	Est. Unfranked Amount	Est. Franked Amount	Est. Total Dividend	Est. Franking Credit
18-Feb-2021	26-Feb-2021	Final	\$0.1320	571	\$75.37	\$0.00	\$75.37	\$0.00
13-Aug-2020	28-Aug-2020	Interim	\$0.0930	571	\$53.10	\$0.00	\$53.10	\$0.00
				Sub Total	\$128.47	\$0.00	\$128.47	\$0.00
MIN - MINERA	L RESOURCE	S. FPO (O	RDINARY FUL	LY PAID)				
Ex-div date	Payment Date	Туре	Dividend per share	Units	Est. Unfranked Amount	Est. Franked Amount	Est. Total Dividend	Est. Franking Credit
16-Feb-2021	09-Mar-2021	Interim	\$1.0000	800	\$0.00	\$800.00	\$800.00	\$342.86
25-Aug-2020	15-Sep-2020	Final	\$0.7700	800	\$0.00	\$616.00	\$616.00	\$264.00
				Sub Total	\$0.00	\$1,416.00	\$1,416.00	\$606.86
NAD NATION	NAL AUST. BA	NK EDO ((DDINADV EI	ILLY BAID)				
Ex-div date		· ·	Dividend	Units	Est. Unfranked	Est. Franked	Est. Total	Est. Franking
Ex-div date	Payment Date	Туре	per share	Units	Amount	Amount	Dividend	Credit
12-Nov-2020	10-Dec-2020	Final	\$0.3000	190	\$0.00	\$57.00	\$57.00	\$24.43
01-May-2020	03-Jul-2020	Interim	\$0.3000	190	\$0.00	\$57.00	\$57.00	\$24.43
				Sub Total	\$0.00	\$114.00	\$114.00	\$48.86
PGH - PACT O	ROUP HLDGS	LTD FPO	(ORDINARY	FULLY PAID))			
Ex-div date	Payment Date	Туре	Dividend per share	Units	Est. Unfranked Amount	Est. Franked Amount	Est. Total Dividend	Est. Franking Credit
25-Feb-2021	07-Apr-2021	Interim	\$0.0500	3,496	\$61.18	\$113.62	\$174.80	\$48.69
27-Aug-2020	07-Oct-2020	Final	\$0.0300	3,496	\$36.71	\$68.17	\$104.88	\$29.22
				Sub Total	\$97.89	\$181.79	\$279.68	\$77.91
RIO - RIO TIN	TO LIMITED FF	O (ORDIN	IARY FUI I Y F	PAID)				
Ex-div date	Payment Date	Туре	Dividend per share	Units	Est. Unfranked Amount	Est. Franked Amount	Est. Total Dividend	Est. Franking Credit
04-Mar-2021	15-Apr-2021	Final	\$5.1711	150	\$0.00	\$775.67	\$775.67	\$332.43
06-Aug-2020	17-Sep-2020	Interim	\$2.1647	150	\$0.00	\$324.71	\$324.71	\$139.16
				Sub Total	\$0.00	\$1,100.38	\$1,100.38	\$471.59
S32 - SOUTH3	32 LIMITED FP	O (ORDINA	ARY FULLY P	AID)				
Ex-div date	Payment Date	Туре	Dividend per share	Units	Est. Unfranked Amount	Est. Franked Amount	Est. Total Dividend	Est. Franking Credit
11-Mar-2021	08-Apr-2021	Interim	\$0.0181	1,195	\$0.00	\$21.62	\$21.62	\$9.26
10-Sep-2020	08-Oct-2020	Final	\$0.0137	1,195	\$0.00	\$16.36	\$16.36	\$7.01
				Sub Total	\$0.00	\$37.98	\$37.98	\$16.27

Interest & Estimated Dividend Summary





SSM - SERVIC	CE STREAM FP	O (ORDII	NARY FULLY P	AID)				
Ex-div date	Payment Date	Туре	Dividend per share	Units	Est. Unfranked Amount	Est. Franked Amount	Est. Total Dividend	Est. Franking Credit
25-Mar-2021	14-Apr-2021	Interim	\$0.0250	2,352	\$0.00	\$58.80	\$58.80	\$25.20
15-Sep-2020	01-Oct-2020	Final	\$0.0500	2,352	\$0.00	\$117.60	\$117.60	\$50.40
				Sub Total	\$0.00	\$176.40	\$176.40	\$75.60

TWE - TREAS	TWE - TREASURY WINE ESTATE FPO (ORDINARY FULLY PAID)									
Ex-div date	Payment Date	Туре	Dividend per share	Units	Est. Unfranked Amount	Est. Franked Amount	Est. Total Dividend	Est. Franking Credit		
03-Mar-2021	01-Apr-2021	Interim	\$0.1500	376	\$0.00	\$56.40	\$56.40	\$24.17		
02-Sep-2020	02-Oct-2020	Final	\$0.0800	376	\$0.00	\$30.08	\$30.08	\$12.89		
				Sub Total	\$0.00	\$86.48	\$86.48	\$37.06		

WBC - WESTF	WBC - WESTPAC BANKING CORP FPO (ORDINARY FULLY PAID)									
Ex-div date	Payment Date	Туре	Dividend per share	Units	Est. Unfranked Amount	Est. Franked Amount	Est. Total Dividend	Est. Franking Credit		
13-May-2021	25-Jun-2021	Interim	\$0.5800	1,150	\$0.00	\$667.00	\$667.00	\$285.86		
11-Nov-2020	18-Dec-2020	Final	\$0.3100	1,150	\$0.00	\$356.50	\$356.50	\$152.79		
				Sub Total	\$0.00	\$1,023.50	\$1,023.50	\$438.65		
				TOTAL	\$310.92	\$8,625.11	\$8,936.03	\$3,696.48		

ESTIMATED INTEREST RECEIVED

There are no transactions on this account.

TOTAL \$0.00

INTEREST INCOME SUMMARY		
Account		Interest
CDIA - 21736492		\$0.00
	TOTAL	\$0.00

Interest & Estimated Dividend Summary

1 JULY 2020 - 30 JUNE 2021



This statement only provides information for CDIA accounts that have been designated as the settlement account for your CommSec Share trading account as at 30 June. Please refer to NetBank for interest income from all other CBA accounts.

The Interest shown is net of any non-resident or TFN withholding tax (if applicable). Please refer to Netbank for bank fees paid on your designated CDIA settlement account in the financial year.

(1) This is an estimate prepared by CommSec based upon units that you hold in accordance with our records. Your actual entitlement will be determined by whether or not a company's share registry shows you as owning shares at the relevant record dates. Amounts that may have been withheld for failing to provide your tax file number to your share registries are not disclosed on this report.

Dividends are estimated by CommSec based on the total registered Units held on the Record Date of the dividend. The following fields are estimated in accordance with the calculations outlined below:

- (a) Units = Total registered units of security held on the Record Date of the dividend
- (b) Est. Unfranked Amount = Units X Dividend per security X Unfranked % (c) Est. Franked Amount = Units X Dividend per security X Franked %
- (d) Est. Franking Credit = (Est. Franked Amount X company tax rate)/(100 company tax rate)
- (e) Est. Total Dividend = Units x Dividend per security

(2) If you have total franking credit amounts greater than \$5,000, in order to be eligible to claim the benefit of the franking credit, you must have held the security for at least 45 consecutive days, not including date of purchase and date of sale. Where the 45 day holding requirement has not been satisfied, the holding period rule (also known as the 45 day rule) may apply to deny the franking credits attached to the dividend received in respect of the particular security. If you have bought shares in the special 2 day trading period that is available after a company's shares go 'ex-dividend' then you may not be entitled to franking credits on these shares. If that situation applies to you please speak to your tax adviser.

Please refer to your dividend statement provided by the Share Registry for any foreign tax credits you may be entitled to and breakdown of any trust distribution you may have received.

For details of the components of your ASX listed trust distributions you will need to refer to the Annual Tax Statement issued by the trust manager.

This statement is issued by Commonwealth Securities Limited ABN 60 067 254 399 AFSL 238814 ("CommSec"), a market participant of ASX and Chi-X Australia, a clearing participant of ASX Clear Pty Limited and a settlement participant of ASX Settlement Pty Limited. CommSec is a wholly owned but non-guaranteed subsidiary of the Commonwealth Bank of Australia ABN 48 123 123 124 AFSL 234945 ("CBA"). Information contained in this statement is believed to be accurate at the time the statement is generated. CBA and its subsidiaries do not accept any liability for any errors or omissions contained in this statement, or any responsibility for any action taken in reliance on this statement. This statement is a summary document only and it is not intended to replace any document which contains information that may be required for taxation purposes. You should therefore retain your CHESS statements, dividend statements, confirmation contract notes and bank account statements for your records in this regard. If there are any errors in this statement, please contact us on 13 15 19. The total brokerage outlined does not include any rebates you may have received over the financial year. Please refer to your transaction statement records for any rebates you may have received for the report period. This report only includes dividends paid for holdings held with CommSec. Any dividends paid (based on the ex-dividend date) prior to holdings being transferred to CommSec are not included in this report. This report may not include information on some accounts if you have switched products, transferred Holder Identification Numbers (HINI) or switched Participant Identification Number (PID) during the financial year. CommSec is not a registered tax practitioner and the information provided in this report to your tax adviser or accountant in order that your particular circumstances can be properly addressed.

Address Commonwealth Securities Locked Bag 22, Australia Square NSW 1215 | Enquiries 13 15 19 | www.commsec.com.au

Interest & Estimated Dividend Summary

1 JULY 2020 - 30 JUNE 2021



GLOSSARY

Ex-dividend date

Units The number of registered securities that you own.

Unit Price The Portfolio Valuation 'Unit Price' is calculated using a 'Reference' Price provided by the ASX which takes into account an adjustment to determine value at Close of

Market if the Security does not trade in the Closing Single Price Auction on the Valuation Date.

Brokerage The fee or charge that is paid by you when transacting a buy or sell.

Holder Identification Number (HIN) When you are CHESS sponsored with a Broker you will be issued a unique number, called a HIN. Multiple holdings can be registered under the single HIN. A HIN starts

with the letter X and usually followed by 10 numbers, e.g. X0001234567.

A dividend is a payment made to shareholders from the company. This payment is a portion of the company's profits. ASX listed companies typically pay dividends twice a year, usually as an 'interim' dividend and a 'final dividend'. From time to time, a company may also pay a 'special' dividend.

The ex-dividend date occurs two business days before the company's Record Date. To be entitled to a dividend a shareholder must have purchased the shares before

Interim dividend A dividend paid during a year representing a return based on the previous six months' financial performance and the outlook for the future.

Final dividend A dividend paid during a year representing a return based on the previous twelve months' financial performance.

Special dividend A dividend paid by the company outside typical recurring (interim and final) dividend cycle.

Record date The record date is the date the share registries use in determining who is entitled to a dividend or entitlement associated with a security. Those who held the security in

the company and were on the register on the record date are eligible for the entitlement.

Payment date The date on which a declared dividend is scheduled to be paid.

Unfranked dividend Dividends which do not carry a franking credit.

Franked dividend Franked dividends are paid to security holders out of profits on which the company has already paid tax

Franking /Imputation Credit A franking credit is your share of tax paid by a company on the profits from which your dividend are paid. They are also known as Imputation Credits.

Total subscription Total subscription can include, but are not limited to: CommSecIRESS fees, Morningstar research subscription fees and CommSec share trade alerts.

Other fees Other fees can include, but are not limited to: Off market transfer fees, conditional trading fees, rejection fees, early and late settlement fees, fail fees, SRN query,

rebooking fees, cheque payment fee or cheque dishonour fees and the printing and posting of contract notes.

Corporate action (CA) Any action initiated by the company or corporation, for the purpose of giving an entitlement to shareholders