# Green Family Super Fund Trial Balance

Credits	Debits	Units	Account Name	Code	st Year
\$	\$				
			Contributions	24200	
15,157.67			(Contributions) Green, Rebecca - Accumulation	24200/GREREB00001A	(13,213.64)
115,745.85			Changes in Market Values of Investments	24700	(7.00)
			Interest Received	25000	
106.36			Cash at Bank - NAB	25000/NAB202841676	(15.74)
			Property Income	28000	
27,271.23			8/244 New Cleveland Road, Tingalpa	28000/8/244	(27,272.75)
	3,472.00		Accountancy Fees	30100	3,820.00
	340.00		Administration Costs	30200	290.91
	259.00		ATO Supervisory Levy	30400	518.00
	385.00		Auditor's Remuneration	30700	385.00
	349.00		ASIC Fees	30800	743.00
	395.00		Bank Charges	31500	395.00
			Depreciation	33400	
	1,769.60		CCTV	33400/CCTV	14.57
	115.22		Fit Out Painting	33400/FITPAINT	118.18
	345.31		Heavy Duty Air Conditioner	33400/HDAIR	406.25
	1,126.05		Industrial Fans	33400/INDFANS	1,407.56
	289.58		Office Fit Out	33400/OFFICE FIT	297.00
			Property Expenses - Interest on Loans	42010	
	23,090.43		8/244 New Cleveland Road, Tingalpa QLD, Australia	42010/8/244	16,336.76
			Property Expenses - Repairs Maintenance	42060	
			8/244 New Cleveland Road, Tingalpa QLD, Australia	42060/8/244	318.18
			Property Expenses - Sundry Expenses	42110	
	359.60		Borrowing Expenses	42110/8/244	359.60
	1,508.70		Income Tax Expense	48500	2,263.95
	124,476.62		Profit/Loss Allocation Account	49000	12,835.17
			Opening Balance	50010	
115,579.5 <sup>2</sup>			(Opening Balance) Green, Darryl - Accumulation	50010/GREDAR00001A	(114,877.63)
155,896.15			(Opening Balance) Green, Rebecca - Accumulation	50010/GREREB00001A	(143,762.86)
			Contributions	52420	
15,157.67			(Contributions) Green, Rebecca -	52420/GREREB00001A	(13 213 64)

# Green Family Super Fund Trial Balance

As at 30 June 2023

Year	Code	Account Name	Units	Debits	Credits
				\$	\$
	53100	Share of Profit/(Loss)			
(825.27)	53100/GREDAR00001A	(Share of Profit/(Loss)) Green, Darryl - Accumulation			46,174.55
(1,060.21)	53100/GREREB00001A	(Share of Profit/(Loss)) Green, Rebecca - Accumulation			64,662.10
	53330	Income Tax			
123.39	53330/GREDAR00001A	(Income Tax) Green, Darryl - Accumulation			306.74
158.52	53330/GREREB00001A	(Income Tax) Green, Rebecca - Accumulation			429.56
	53800	Contributions Tax			
1,982.04	53800/GREREB00001A	(Contributions Tax) Green, Rebecca - Accumulation		2,254.00	
	60400	Bank Accounts			
21,179.46	60400/NAB202841676	Cash at Bank - NAB		19,596.30	
1,306.14	64000	Formation Expenses		1,306.14	
1,223.63	66003	Borrowing Costs		864.03	
	76550	Plant and Equipment (at written down value) - Unitised			
7,078.40	76550/CCTV	CCTV	1.0000	5,308.80	
4,608.92	76550/FITPAINT	Fit Out Painting	1.0000	4,493.70	
2,309.09	76550/HDAIR	Heavy Duty Air Conditioner	1.0000	1,963.78	
5,630.26	76550/INDFANS	Industrial Fans	1.0000	4,504.21	
11,583.00	76550/OFFICE FIT	Office Fit Out	1.0000	11,293.42	
	77250	Real Estate Properties (Australian - Non Residential)			
514,254.15	77250/Tingalpa8/244	8/244 New Cleveland Road.Tingalpa	1.0000	630,000.00	
88.77	84000	GST Payable/Refundable			682.00
(1,662.95)	85000	Income Tax Payable/Refundable		798.30	
	85500	Limited Recourse Borrowing Arrangements			
(295,522.21)	85500/MortgageMart	Loan - Mortgage Mart			282,917.40
(601.00)	86000	PAYG Instalment Payable			577.00
			-	840,663.79	840,663.79
			-	0 10,000110	0.0,000.10

Current Year Profit/(Loss): 125,985.32

# Green Family Super Fund Interest Reconciliation Report

For The Period 01 July 2022 - 30 June 2023

Date	Payment Amount	Gross Interest	TFN Withheld	Foreign Income	Foreign Credits	
Bank Accounts						
NAB202841676 Cash at Bank - NAB						
29/07/2022	5.03	5.03				
31/08/2022	6.31	11.31	5.00			
30/09/2022	9.54	9.54				
31/10/2022	9.67	9.67				
30/11/2022	9.36	9.36				
30/12/2022	6.00	10.00	4.00			
31/01/2023	10.81	10.81				
28/02/2023	9.39	9.39				
31/03/2023	10.26	10.26				
28/04/2023	9.56	9.56				
31/05/2023	10.63	10.63				
30/06/2023	9.80	9.80				
	106.36	115.36	9.00			
	106.36	115.36	9.00			
TOTAL	106.36	115.36	9.00			

Tax Return Reconciliation

	Totals	Tax Return Label
Gross Interest	115.36	11C

# Green Family Super Fund Depreciation Schedule

For The Period 01 July 2022 - 30 June 2023

					Adjustments			Deprecia	tion		
Investment	Purchase Date	Cost	Opening Written Down Value	Disposals/ Decrease	Additions/ Increase	Total Value For Depreciation <sup>1</sup>	Method	Rate	Calculated Depreciation <sup>2</sup>	Posted Depreciation <sup>3</sup>	Closing Written Down Value
Plant and Equi	ipment (at written o	lown value) - l	Jnitised								
CCTV											
	28/06/2022	7,092.97	7,078.40			7,078.40	Diminishing Value	25.00 %	1,769.60	1,769.60	5,308.80
Fit Out Pai	inting										
	28/09/2020	4,818.18	4,608.92			4,608.92	Diminishing Value	2.50 %	115.22	115.22	4,493.70
Heavy Duty	y Air Conditioner										
	25/09/2020	3,059.09	2,302.09			2,302.09	Diminishing Value	15.00 %	345.31	345.31	1,956.78
Industrial F	ans										
	08/11/2020	8,078.00	5,630.26			5,630.26	Diminishing Value	20.00 %	1,126.05	1,126.05	4,504.21
Office Fit O	Dut										
	05/02/2021	12,000.00	11,583.00			11,583.00	Diminishing Value	2.50 %	289.58	289.58	11,293.42
		35,048.24	31,202.67			31,202.67				3,645.76	27,556.91
		35,048.24	31,202.67			31,202.67				3,645.76	27,556.91

1 Amounts have been pro rated based on number of days in the year

<sup>2</sup> Depreciation/Capital Works calculated as per depreciation method

<sup>3</sup> Depreciation amounts posted to the ledger

# Green Family Super Fund Contributions Breakdown Report

For The Period 01 July 2022 - 30 June 2023

#### Summary

Member	D.O.B	Age (at 30/06/2022)	Total Super Balance (at 30/06/2022) *1	Concessional	Non-Concessional	Other	Reserves	Total
Green, Darryl	24/11/1966	55	115,579.51	0.00	0.00	0.00	0.00	0.00
Green, Rebecca	06/04/1976	46	155,896.15	15,026.55	131.12	0.00	0.00	15,157.67
All Members			-	15,026.55	131.12	0.00	0.00	15,157.67

\*1 TSB can include information external to current fund's transaction records. The amount is per individual across all funds.

#### **Contribution Caps**

Member	Contribution Type	Contributions	Сар	Current Position
Green, Darryl	Concessional	0.00	125,000.00	125,000.00 Below Cap
	(5 year carry forward cap available)			
	Non-Concessional	0.00	110,000.00	110,000.00 Below Cap
Green, Rebecca	Concessional	15,026.55	107,400.24	92,373.69 Below Cap
	(5 year carry forward cap available)			
	Non-Concessional	131.12	110,000.00	109,868.88 Below Cap

#### Carry Forward Unused Concessional Contribution Cap

Member	2018	2019	2020	2021	2022	2023	<b>Current Position</b>
Green, Darryl							
Concessional Contribution Cap	25,000.00	25,000.00	25,000.00	25,000.00	27,500.00	27,500.00	
Concessional Contribution	0.00	0.00	0.00	5,000.00	0.00	0.00	
Unused Concessional Contribution	0.00	25,000.00	25,000.00	20,000.00	27,500.00	27,500.00	
Cumulative Carry Forward Unused	N/A	0.00	25,000.00	50,000.00	70,000.00	97,500.00	
Maximum Cap Available	25,000.00	25,000.00	50,000.00	75,000.00	97,500.00	125,000.00	125,000.00 Below Cap
Total Super Balance	0.00	0.00	0.00	0.00	114,877.63	115,579.51	
Green, Rebecca							
Concessional Contribution Cap	25,000.00	25,000.00	25,000.00	25,000.00	27,500.00	27,500.00	
Concessional Contribution	0.00	0.00	0.00	9,386.12	13,213.64	15,026.55	
Unused Concessional Contribution	0.00	25,000.00	25,000.00	15,613.88	14,286.36	12,473.45	
Cumulative Carry Forward Unused	N/A	0.00	25,000.00	50,000.00	65,613.88	79,900.24	
Maximum Cap Available	25,000.00	25,000.00	50,000.00	75,000.00	93,113.88	107,400.24	92,373.69 Below Cap
Total Super Balance	0.00	0.00	0.00	0.00	143,762.86	155,896.15	

#### NCC Bring Forward Caps

Member	Bring Forward Cap	2020	2021	2022	2023	Total	Current Position
Green, Darryl	N/A	0.00	0.00	0.00	0.00	N/A	Bring Forward Not Triggered
Green, Rebecca	N/A	0.00	0.00	0.00	131.12	N/A	Bring Forward Not Triggered

#### Green, Rebecca

			Ledger I	Data				SuperStream	Data		
Date	Transaction Description	Contribution Type	Concessional	Non- Concession	Other	Reserves	Contribution	Employer	Concessional	Non- Concess	Othe
29/07/2022	PASCH2207260000 494PRECISION CH 301500	Employer	1,038.90				Employer	JABIRU COM YTH/CHILD SERV ASSO	1,038.90		
11/08/2022	PASCH2208080002 865PRECISION CH 301500	Employer	1,237.61				Employer	JABIRU COM YTH/CHILD SERV ASSO	1,237.61		
26/08/2022	QUICKSPR3284267 152QUICKSUPER 361578	Employer	26.05								
23/09/2022	QUICKSPR3305426 060QUICKSUPER 361578	Employer	612.60								
26/10/2022	QUICKSPR3331311 478QUICKSUPER 361578	Employer	612.60								
07/11/2022	PC011122- 106740024SuperCh oice PL 481471	Employer	210.00				Employer	Edge TKD Brisbane	210.00		
22/11/2022	PC161122- 024931034SuperCh oice PL 481471	Employer	334.34				Employer	QUEENSLAND POLICE SERVICE	334.34		
22/11/2022	PC161122- 024931034SuperCh oice PL 481471	Personal - Non- Concessional		131.12			Personal - Non- Concessional	QUEENSLAND POLICE SERVICE		131.12	
25/11/2022	QUICKSPR3354352 584QUICKSUPER 361578	Employer	656.80								
06/12/2022	PC301122- 024944650SuperCh oice PL 481471	Employer	615.46				Employer	QUEENSLAND POLICE SERVICE	615.46		
20/12/2022	PC141222- 024963251SuperCh oice PL 481471	Employer	615.46				Employer	QUEENSLAND POLICE SERVICE	615.46		
23/12/2022	QUICKSPR3374796	Employer	540.75								

	361578					
04/01/2023	PC281222- 024983314SuperCh oice PL 481471	Employer	615.46	Employer	QUEENSLAND POLICE SERVICE	615.46
17/01/2023	PC110123- 024996429SuperCh oice PL 481471	Employer	615.46	Employer	QUEENSLAND POLICE SERVICE	615.46
01/02/2023	PC250123- 025010657SuperCh oice PL 481471	Employer	615.46	Employer	QUEENSLAND POLICE SERVICE	615.46
14/02/2023	PC080223- 025029606SuperCh oice PL 481471	Employer	615.46	Employer	QUEENSLAND POLICE SERVICE	615.46
17/02/2023	PC130223- 165857961SuperCh oice PL 481471	Employer	315.00	Employer	Edge TKD Brisbane	315.00
28/02/2023	PC220223- 025043787SuperCh oice PL 481471	Employer	615.46	Employer	QUEENSLAND POLICE SERVICE	615.46
14/03/2023	PC080323- 049921261SuperCh oice PL 481471	Employer	615.46	Employer	QUEENSLAND POLICE SERVICE	615.46
28/03/2023	PC220323- 049936721SuperCh oice PL 481471	Employer	615.46	Employer	QUEENSLAND POLICE SERVICE	615.46
13/04/2023	PC050423- 005230562SuperCh oice PL 481471	Employer	615.46	Employer	QUEENSLAND POLICE SERVICE	615.46
18/04/2023	PC110423- 159541366SuperCh oice PL 481471	Employer	210.00			
19/04/2023				Employer	Edge TKD Brisbane	210.00
26/04/2023	PC190423- 005247767SuperCh oice PL 481471	Employer	615.46	Employer	QUEENSLAND POLICE SERVICE	615.46
09/05/2023	PC030523- 083982253SuperCh oice PL 481471	Employer	615.46	Employer	QUEENSLAND POLICE SERVICE	615.46
23/05/2023	PC170523- 084000740SuperCh oice PL 481471	Employer	615.46	Employer	QUEENSLAND POLICE SERVICE	615.46
06/06/2023	PC310523- 084017258SuperCh oice PL 481471	Employer	615.46	Employer	QUEENSLAND POLICE SERVICE	615.46
20/06/2023	PC140623- 081195328SuperCh oice PL 481471	Employer	615.46	Employer	QUEENSLAND POLICE SERVICE	615.46

Fotal - Green, Rebecca	15,026.55	131.12	0.00	0.00		12,577.75	131.12
otal for All Members	15,026.55	131.12	0.00	0.00			

# Green Family Super Fund Contributions Summary Report

For The Period 01 July 2022 - 30 June 2023

#### **Rebecca Green**

Date of Birth: Age: Member Code:	06/04/1976 47 (at year end) GREREB00001A	
Total Super Balance <sup>*1</sup> as at 30/06/2022:	155,896.15	
Contributions Summary Concessional Contribution		2023
Employer		15,026.55
		15,026.55
Non-Concessional Contribution		
Personal - Non-Concessional		131.12
		131.12
Total Contributions		15,157.67

\*1 TSB can include information external to current fund's transaction records. The amount is per individual across all funds.

# Green Family Super Fund Investment Summary Report

Investment	Units	Market Price	Market Value	Average Cost	Accounting Cost	Unrealised Gain/(Loss)	Gain/ (Loss)%	Portfolio Weight%
Cash/Bank Accounts								
Cash at Bank - NAB		19,596.300000	19,596.30	19,596.30	19,596.30			2.89 %
			19,596.30		19,596.30			2.89 %
Plant and Equipment (at written dowr	n value) - Unitised	1						
76550/CCTV CCTV	1.00	5,308.800000	5,308.80	7,092.97	7,092.97	(1,784.17)	(25.15) %	0.78 %
FITPAINT Fit Out Painting	1.00	4,493.700000	4,493.70	4,818.18	4,818.18	(324.48)	(6.73) %	0.66 %
HDAIR Heavy Duty Air Conditioner	1.00	1,963.780000	1,963.78	3,059.09	3,059.09	(1,095.31)	(35.81) %	0.29 %
INDFANS Industrial Fans	1.00	4,504.210000	4,504.21	8,078.00	8,078.00	(3,573.79)	(44.24) %	0.67 %
8/244 Office Fit Out	1.00	11,293.420000	11,293.42	12,000.00	12,000.00	(706.58)	(5.89) %	1.67 %
			27,563.91		35,048.24	(7,484.33)	(21.35) %	4.07 %
Real Estate Properties (Australian - N	lon Residential)							
Tingalpa8/248/244 New Cleveland4Road.Tingalpa	1.00	630,000.000000	630,000.00	514,254.15	514,254.15	115,745.85	22.51 %	93.04 %
			630,000.00		514,254.15	115,745.85	22.51 %	93.04 %
			677,160.21		568,898.69	108,261.52	19.03 %	100.00 %

# Green Family Super Fund Investment Summary with Market Movement

Investment	Units	Market Price	Market Value	Average Cost	Accounting Cost	Overall	Unrealised Current Year	Realised Movement
Cash/Bank Accounts								
Cash at Bank - NAB		19,596.300000	19,596.30	19,596.30	19,596.30			
			19,596.30		19,596.30			
Plant and Equipment (at written down valu	e) - Unitised							
76550/CCTV CCTV	1.00	5,308.800000	5,308.80	7,092.97	7,092.97	(1,784.17)	0.00	0.00
FITPAINT Fit Out Painting	1.00	4,493.700000	4,493.70	4,818.18	4,818.18	(324.48)	0.00	0.00
HDAIR Heavy Duty Air Conditioner	1.00	1,963.780000	1,963.78	3,059.09	3,059.09	(1,095.31)	0.00	0.00
INDFANS Industrial Fans	1.00	4,504.210000	4,504.21	8,078.00	8,078.00	(3,573.79)	0.00	0.00
8/244 Office Fit Out	1.00	11,293.420000	11,293.42	12,000.00	12,000.00	(706.58)	0.00	0.00
			27,563.91		35,048.24	(7,484.33)	0.00	0.00
Real Estate Properties (Australian - Non Re	esidential)							
Tingalpa8/24 8/244 New Cleveland Road.Tingalpa	1.00	630,000.000000	630,000.00	514,254.15	514,254.15	115,745.85	115,745.85	0.00
			630,000.00		514,254.15	115,745.85	115,745.85	0.00
			677,160.21		568,898.69	108,261.52	115,745.85	0.00

# Green Family Super Fund Investment Movement Report

Investment	Opening Ba	alance	Additio	าร		Disposals		C	losing Balance	
	Units	Cost	Units	Cost	Units	Cost	Accounting Profit/(Loss)	Units	Cost	Market Value
Bank Accounts										
Cash at Bank	- NAB									
		21,179.46		45,264.03		(46,847.19)			19,596.30	19,596.30
		21,179.46		45,264.03		(46,847.19)			19,596.30	19,596.30
Plant and Equipr	nent (at written	down value) - Unitis	sed							
CCTV - CCTV	1									
	1.00	7,092.97						1.00	7,092.97	5,308.80
FITPAINT - Fi	t Out Painting									
	1.00	4,818.18						1.00	4,818.18	4,493.70
HDAIR - Heav	y Duty Air Cond	tioner								
	1.00	3,059.09						1.00	3,059.09	1,963.78
INDFANS - In	dustrial Fans									
	1.00	8,078.00						1.00	8,078.00	4,504.21
OFFICE FIT -	Office Fit Out									
	1.00	12,000.00						1.00	12,000.00	11,293.42
	-	35,048.24							35,048.24	27,563.91
Real Estate Prop	erties (Australia	an - Non Residential	)							
Tingalpa8/244	- 8/244 New Cle	eveland Road.Tingalp	a							
<b>.</b>	1.00	514,254.15						1.00	514,254.15	630,000.00
		514,254.15							514,254.15	630,000.00
	-	570,481.85		45,264.03		(46,847.19)			568,898.69	677,160.21

# Green Family Super Fund Capital Gains Reconciliation Report

For The Period 01 July 2022 - 30 June 2023

	Total	Discounted	Indexed	Other	Notional
Losses available to offset					
Carried forward from prior losses Carried forward from prior losses - Collectables Current year capital losses Current year capital losses - Collectables Total Losses Available Total Losses Available - Collectables	0.00 0.00 0.00 0.00 0.00 0.00				
Capital Gains					
Capital gains from disposal of assets Capital gains from disposal of assets - Collectables Capital gains from trust distributions	0.00 0.00 0.00	0.00 0.00 0.00	0.00 0.00 0.00	0.00 0.00 0.00	0.00 0.00 0.00
Capital Gains Before Losses applied	0.00	0.00	0.00	0.00	0.00
Losses and discount applied					
Losses applied Losses applied - Collectables Capital gains after losses applied Capital gains after losses applied - Collectables	0.00 0.00 0.00 0.00	0.00 0.00 0.00 0.00	0.00 0.00 0.00 0.00	0.00 0.00 0.00 0.00	0.00 0.00 0.00 0.00
CGT Discount applied CGT Discount applied - Collectables	0.00 0.00				

# Green Family Super Fund Capital Gains Reconciliation Report

For The Period 01 July 2022 - 30 June 2023

	Total	Discounted	Indexed	Other	Notional
Net Capital Gain					
Net capital gain	0.00				
Net capital gain - Collectables	0.00				
Total Net Capital Gain (11A)	0.00				
Net Capital Losses Carried Forward to later income					
Net Capital Losses Carried Forward to later income years	0.00				
Net Capital Losses Carried Forward to later income years - Collectables	0.00				
Total Net Capital Losses Carried Forward to later income years (14V)	0.00				

<u>Note</u>

Refer to Realised Gains Report for details of Disposals at a Security level

Refer to Distribution Reconciliation Report for Trust Distribution details at a Security level

# Green Family Super Fund Members Summary Report As at 30 June 2023

		Increas	es				Decr	eases			
Opening Balance	Contributions	Transfers In	Net Earnings	Insurance Proceeds	Pensions Paid	Contributions Tax	Taxes Paid	Benefits Paid/ Transfers Out	Insurance Premiums	Member Expenses	Closing Balance
Darryl Green (Ag	je: 56)										
GREDAR00001A	- Accumulation										
115,579.51			46,174.55				(306.74)				162,060.80
115,579.51			46,174.55				(306.74)				162,060.80
Rebecca Green	(Age: 47)										
GREREB00001A	- Accumulation										
155,896.15	15,157.67		64,662.10			2,254.00	(429.56)				233,891.48
155,896.15	15,157.67		64,662.10			2,254.00	(429.56)				233,891.48
271,475.66	15,157.67		110.836.65			2,254.00	(736.30)				395,952.28

# Green Family Super Fund **Members Statement**

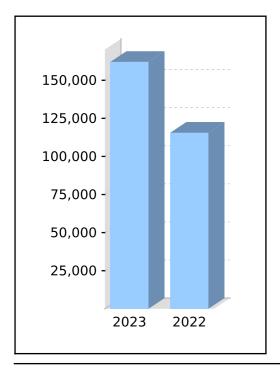
#### Darryl Green

17 Sutton Avenue Sandgate, Queensland, 4017, Australia

## Your Details

Your Details		Nominated Beneficiaries:	N/A
Date of Birth :	24/11/1966	Nomination Type:	N/A
Age:	56	Vested Benefits:	162,060.80
Tax File Number:	489105662	Total Death Benefit:	162,060.80
Date Joined Fund:	01/07/2020		
Service Period Start Date:			
Date Left Fund:			
Member Code:	GREDAR00001A		
Account Start Date:	01/07/2020		
Account Phase:	Accumulation Phase		
Account Description:	Accumulation		

Your Balance		Your Detailed Account Summary
Total Benefits	162,060.80	This Year
Preservation Components		Opening balance at 01/07/2022 115,579.51
Preserved	117,565.07	Increases to Member account during the period
Unrestricted Non Preserved		Employer Contributions
Restricted Non Preserved	44,495.73	Personal Contributions (Concessional)
<u>Tax Components</u> Tax Free Taxable	3,523.72 158,537.08	Personal Contributions (Non Concessional) Government Co-Contributions Other Contributions Proceeds of Insurance Policies
		Transfers In



Opening balance at 01/07/2022	115,579.51	
Increases to Member account during the period		
Employer Contributions		
Personal Contributions (Concessional)		
Personal Contributions (Non Concessional)		
Government Co-Contributions		
Other Contributions		
Proceeds of Insurance Policies		
Transfers In		
Net Earnings	46,174.55	
Internal Transfer In		
Decreases to Member account during the period		
Pensions Paid		
Contributions Tax		
Income Tax	(306.74)	
No TFN Excess Contributions Tax		
Excess Contributions Tax		
Refund Excess Contributions		
Division 293 Tax		
Insurance Policy Premiums Paid		
Management Fees		
Member Expenses		
Benefits Paid/Transfers Out		
Superannuation Surcharge Tax		
Internal Transfer Out		
Closing balance at 30/06/2023	162,060.80	

# **Green Family Super Fund Members Statement**

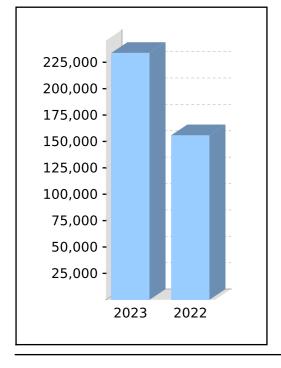
#### Rebecca Green

17 Sutton Avenue Sandgate, Queensland, 4017, Australia

#### Your Details

Your Details		Nominated Beneficiaries:	N/A
Date of Birth :	06/04/1976	Nomination Type:	N/A
Age:	47	Vested Benefits:	233,891.48
Tax File Number:	206212654	Total Death Benefit:	233,891.48
Date Joined Fund:	01/07/2020		
Service Period Start Date:			
Date Left Fund:			
Member Code:	GREREB00001A		
Account Start Date:	01/07/2020		
Account Phase:	Accumulation Phase		
Account Description:	Accumulation		

Your Balance		Your Detailed Account Summary		
Total Benefits	233,891.48		This Year	
Preservation Components		Opening balance at 01/07/2022	155,896.15	
Preserved	233,891.48	Increases to Member account during the period		
Unrestricted Non Preserved		Employer Contributions	15,026.55	
Restricted Non Preserved		Personal Contributions (Concessional)		
Tax Components		Personal Contributions (Non Concessional)	131.12	
Tax Free	9,343.62	Government Co-Contributions		
		Other Contributions		
Taxable	224,547.86	Proceeds of Insurance Policies		
		Transfers In		
			04,000,40	



Employer Contributions	15,026.55	
Personal Contributions (Concessional)		
Personal Contributions (Non Concessional)	131.12	
Government Co-Contributions		
Other Contributions		
Proceeds of Insurance Policies		
Transfers In		
Net Earnings	64,662.10	
Internal Transfer In		
Decreases to Member account during the period		
Pensions Paid		
Contributions Tax	2,254.00	
Income Tax	(429.56)	
No TFN Excess Contributions Tax		
Excess Contributions Tax		
Refund Excess Contributions		
Division 293 Tax		
Insurance Policy Premiums Paid		
Management Fees		
Member Expenses		
Benefits Paid/Transfers Out		
Superannuation Surcharge Tax		
Internal Transfer Out		
Closing balance at 30/06/2023	233,891.48	

# Green Family Super Fund Statement of Taxable Income

For the year ended 30 June 2023

Less       Increase in MV of investments       115,745.85         Non Taxable Contributions       131.12         115,876.97       115,876.97         Add       TFN Credits - Interest       9.00         SMSF Annual Return Rounding       0.65         Taxable Income or Loss       10,118.00         Income Tax on Taxable Income or Loss       1,517.70         TAX PAYABLE       1,517.70         Less       9.00         CURRENT TAX OR REFUND       1,508.70         Supervisory Levy       259.00         Income Tax Instalments Raised       (2,307.00)		2023
Less       Increase in MV of investments       115,745.85         Non Taxable Contributions       131.12         115,876.97       115,876.97         Add       TFN Credits - Interest       9.00         SMSF Annual Return Rounding       0.65         Taxable Income or Loss       10,118.00         Income Tax on Taxable Income or Loss       1,517.70         TAX PAYABLE       1,517.70         Less       1         TFN Credits       9.00         CURRENT TAX OR REFUND       1,508.70         Supervisory Levy       259.00         Income Tax Instalments Raised       (2,307.00)		\$
Increase in MV of investments 115,745.85 Non Taxable Contributions 131.12 115,876.97 Add TFN Credits - Interest 9.00 SMSF Annual Return Rounding 0.65 Taxable Income or Loss 10,118.00 Income Tax on Taxable Income or Loss 11,517.70 TAX PAYABLE 1,517.70 Less TFN Credits 9.00 CURRENT TAX OR REFUND 9.00 CURRENT TAX OR REFUND 1,508.70 Supervisory Levy 259.00 Income Tax Instalments Raised (2,307.00)	Benefits accrued as a result of operations	125,985.32
Non Taxable Contributions131.12Non Taxable Contributions131.12115,876.97AddTFN Credits - Interest9.00SMSF Annual Return Rounding0.65Taxable Income or Loss10,118.00Income Tax on Taxable Income or Loss1,517.70TAX PAYABLE1,517.70Less1TFN Credits9.00CURRENT TAX OR REFUND1,508.70Supervisory Levy259.00Income Tax Instalments Raised(2,307.00)	Less	
Add115,876.97Add9.00TFN Credits - Interest9.00SMSF Annual Return Rounding0.65Taxable Income or Loss10,118.00Income Tax on Taxable Income or Loss1,517.70TAX PAYABLE1,517.70Less1TFN Credits9.00CURRENT TAX OR REFUND1,508.70Supervisory Levy259.00Income Tax Instalments Raised(2,307.00)	Increase in MV of investments	115,745.85
AddTFN Credits - Interest9.009.009.00SMSF Annual Return Rounding0.65Taxable Income or Loss10,118.00Income Tax on Taxable Income or Loss1,517.70TAX PAYABLE1,517.70Less1TFN Credits9.00CURRENT TAX OR REFUND1,508.70Supervisory Levy259.00Income Tax Instalments Raised(2,307.00)	Non Taxable Contributions	131.12
TFN Credits - Interest9.00SMSF Annual Return Rounding0.65Taxable Income or Loss10,118.00Income Tax on Taxable Income or Loss1,517.70TAX PAYABLE1,517.70Less1TFN Credits9.00CURRENT TAX OR REFUND1,508.70Supervisory Levy259.00Income Tax Instalments Raised(2,307.00)		115,876.97
SMSF Annual Return Rounding0.65Taxable Income or Loss10,118.00Income Tax on Taxable Income or Loss1,517.70TAX PAYABLE1,517.70Less1TFN Credits9.00CURRENT TAX OR REFUND1,508.70Supervisory Levy259.00Income Tax Instalments Raised(2,307.00)	Add	
SMSF Annual Return Rounding0.65Taxable Income or Loss10,118.00Income Tax on Taxable Income or Loss1,517.70TAX PAYABLE1,517.70Less9.00CURRENT TAX OR REFUND9.00Supervisory Levy259.00Income Tax Instalments Raised(2,307.00)	TFN Credits - Interest	9.00
Taxable Income or Loss10,118.00Income Tax on Taxable Income or Loss1,517.70TAX PAYABLE1,517.70Less9.00CURRENT TAX OR REFUND9.00Supervisory Levy1,508.70Income Tax Instalments Raised(2,307.00)		9.00
Income Tax on Taxable Income or Loss 1,517.70 TAX PAYABLE 1,517.70 Less TFN Credits 9.00 CURRENT TAX OR REFUND 1,508.70 Supervisory Levy 259.00 Income Tax Instalments Raised (2,307.00)	SMSF Annual Return Rounding	0.65
TAX PAYABLE1,517.70LessYEN Credits9.00CURRENT TAX OR REFUND1,508.70Supervisory Levy259.00Income Tax Instalments Raised(2,307.00)	Taxable Income or Loss	10,118.00
LessTFN CreditsQURRENT TAX OR REFUNDSupervisory LevyIncome Tax Instalments Raised(2,307.00)	Income Tax on Taxable Income or Loss	1,517.70
TFN Credits9.00CURRENT TAX OR REFUND1,508.70Supervisory Levy259.00Income Tax Instalments Raised(2,307.00)	TAX PAYABLE	1,517.70
CURRENT TAX OR REFUND1,508.70Supervisory Levy259.00Income Tax Instalments Raised(2,307.00)	Less	
Supervisory Levy259.00Income Tax Instalments Raised(2,307.00)	TFN Credits	9.00
Income Tax Instalments Raised (2,307.00)	CURRENT TAX OR REFUND	1,508.70
	Supervisory Levy	259.00
AMOUNT DUE OR REFUNDABLE (539.30)	Income Tax Instalments Raised	(2,307.00)
	AMOUNT DUE OR REFUNDABLE	(539.30)

# **Create Entries Report**

For the period 01 July 2022 to 30 June 2023

ate Entries Financial Year Summary 01 July 2022 - 30 June 2023	
Total Profit	Amoun
Income	158,281.17
Less Expense	32,295.79
Total Profit	125,985.32
Tax Summary	Amount
Fund Tax Rate	15.00 %
Total Profit	125,985.32
Less Permanent Differences	115,745.85
Less Timing Differences	0.00
Less Exempt Pension Income	0.00
Less Other Non Taxable Income	131.12
Less LIC Deductions	0.00
Add SMSF Non Deductible Expenses	0.00
Add Other Non Deductible Expenses	0.00
Add Total Franking/Foreign/TFN/FRW Credits	9.00
Less Realised Accounting Capital Gains	0.00
Less Tax Losses Deducted	0.00
Add SMSF Annual Return Rounding	0.65
Taxable Income	10,118.00
Income Tax on Taxable Income or Loss	1,517.70
Profit/(Loss) Available for Allocation	Amount
Total Available Profit	110,827.65
Franking Credits	0.00
TFN Credits	9.00
Foreign Credits	0.00
FRW Credits	0.00
Total	110,836.65
Income Tax Expense Available for Allocation	Amount
Income Tax on Taxable Income or Loss	1,517.70
	(2,254.00)
Member Specific Income Tax	(2,254.00)

#### Final Segment 1 from 01 July 2022 to 30 June 2023

Total Profit		Amou
Income		158,281.
Less Expense		32,295.
Total Profit		125,985.3
Create Entries Summary		Amou
Fund Tax Rate		15.00
Total Profit		125,985.3
Less Permanent Differences		115,745.0
Less Timing Differences		0.0
Less Exempt Pension Income		0.0
Less Other Non Taxable Income		131.
Add SMSF Non Deductible Expenses		0.0
Add Other Non Deductible Expenses		0.0
Add Total Franking/Foreign/TFN/FRW Ci	redits	9.0
Less Realised Accounting Capital Gains		0.0
Less Tax Losses Deducted		0.0
Add Taxable Income Adjustment		0.0
Taxable Income		10,118.0
Income Tax on Taxable Income or Los	s	1,517.
Member Weighted Balance Summary	Weighting%	Amou
Darryl Green(GREDAR00001A)	41.66	115,579.5
Rebecca Green(GREREB00001A)	58.34	161,828.9
Profit/(Loss) Available for Allocation		
Total Available Profit		110,827.0
Franking Credits		0.0
TFN Credits		9.0
FRW Credits		0.0
Total		110,836.
Allocation to Members	Weighting%	Amou
Darryl Green(GREDAR00001A)	41.66	46,174.
Rebecca Green(GREREB00001A)	58.34	64,662.1
Accumulation Weighted Balance Summary	Weighting%	Amou
Darryl Green(GREDAR00001A)	41.66	115,579.8
Rebecca Green(GREREB00001A)	58.34	161,828.9
Income Tax Expense Available for Allocation		Amou
Income Tax on Taxable Income or Loss		1,517.
Member Specific Income Tax		(2,254.0
Total Income Tax Expense Allocation		(736.3
Allocation to Members	Weighting%	Amou
Darryl Green(GREDAR00001A)	41.66	(306.7

Allocation to Members	Weighting%	Amount
Rebecca Green(GREREB00001A)	58.34	(429.56)

#### Calculation of daily member weighted balances

#### Darryl Green (GREDAR00001A)

#### Member Balance

01/07/2022	50010	Opening Balance	115,579.51	115,579.51
		Total Amount (Weighted)		115,579.51

#### Rebecca Green (GREREB00001A)

#### Member Balance

01/07/2022	50010	Opening Balance	155,896.15	155,896.15
29/07/2022	53800	Contributions Tax	(155.84)	(143.89)
29/07/2022	52420	Contributions	1,038.90	959.20
11/08/2022	53800	Contributions Tax	(185.64)	(164.79)
11/08/2022	52420	Contributions	1,237.61	1,098.59
26/08/2022	53800	Contributions Tax	(3.91)	(3.31)
26/08/2022	52420	Contributions	26.05	22.05
23/09/2022	53800	Contributions Tax	(91.89)	(70.74)
23/09/2022	52420	Contributions	612.60	471.62
26/10/2022	53800	Contributions Tax	(91.89)	(62.43)
26/10/2022	52420	Contributions	612.60	416.23
07/11/2022	53800	Contributions Tax	(31.50)	(20.37)
07/11/2022	52420	Contributions	210.00	135.78
22/11/2022	53800	Contributions Tax	(50.15)	(30.36)
22/11/2022	52420	Contributions	465.46	281.83
25/11/2022	53800	Contributions Tax	(98.52)	(58.84)
25/11/2022	52420	Contributions	656.80	392.28
06/12/2022	53800	Contributions Tax	(92.32)	(52.36)
06/12/2022	52420	Contributions	615.46	349.04
20/12/2022	53800	Contributions Tax	(92.32)	(48.82)
20/12/2022	52420	Contributions	615.46	325.44
23/12/2022	53800	Contributions Tax	(81.11)	(42.22)
23/12/2022	52420	Contributions	540.75	281.49
04/01/2023	53800	Contributions Tax	(92.32)	(45.02)
04/01/2023	52420	Contributions	615.46	300.14
17/01/2023	53800	Contributions Tax	(92.32)	(41.73)
17/01/2023	52420	Contributions	615.46	278.22
01/02/2023	53800	Contributions Tax	(92.32)	(37.94)
01/02/2023	52420	Contributions	615.46	252.93
14/02/2023	53800	Contributions Tax	(92.32)	(34.65)
14/02/2023	52420	Contributions	615.46	231.01
17/02/2023	53800	Contributions Tax	(47.25)	(17.35)
17/02/2023	52420	Contributions	315.00	115.64
28/02/2023	53800	Contributions Tax	(92.32)	(31.11)
28/02/2023	52420	Contributions	615.46	207.40

#### Calculation of daily member weighted balances

		Total Amount (Weighted)		161,828.97
20/06/2023	52420	Contributions	615.46	18.55
20/06/2023	53800	Contributions Tax	(92.32)	(2.78)
06/06/2023	52420	Contributions	615.46	42.15
06/06/2023	53800	Contributions Tax	(92.32)	(6.32)
23/05/2023	52420	Contributions	615.46	65.76
23/05/2023	53800	Contributions Tax	(92.32)	(9.86)
09/05/2023	52420	Contributions	615.46	89.37
09/05/2023	53800	Contributions Tax	(92.32)	(13.41)
26/04/2023	52420	Contributions	615.46	111.29
26/04/2023	53800	Contributions Tax	(92.32)	(16.69)
18/04/2023	52420	Contributions	210.00	42.58
18/04/2023	53800	Contributions Tax	(31.50)	(6.39)
13/04/2023	52420	Contributions	615.46	133.21
13/04/2023	53800	Contributions Tax	(92.32)	(19.98)
28/03/2023	52420	Contributions	615.46	160.19
28/03/2023	53800	Contributions Tax	(92.32)	(24.03)
14/03/2023	52420	Contributions	615.46	183.79
14/03/2023	53800	Contributions Tax	(92.32)	(27.57)
		<b>J</b>		

#### **Calculation of Net Capital Gains**

Capital	I gains from Unsegregated Pool	0.00
Capital	I gains from Unsegregated Pool - Collectables	0.00
Capital	I Gain Adjustment from prior segments	0.00
Realise	ed Notional gains	0.00
Carried	d forward losses from prior years	0.00
Curren	t year capital losses from Unsegregated Pool	0.00
Curren	t year capital losses from Unsegregated Pool - Collectables	0.00
Total C	CGT Discount Applied	0.00
Capita	I Gain /(Losses carried forward)	0.00
CGT a	Ilocated in prior segments	0.00
Alloca	tions of Net Capital Gains to Pools	
Capital	I Gain Proportion - Unsegregated Pool (0/0)=100.00%	0.00
Foreign Tax Offs	et Calculations	

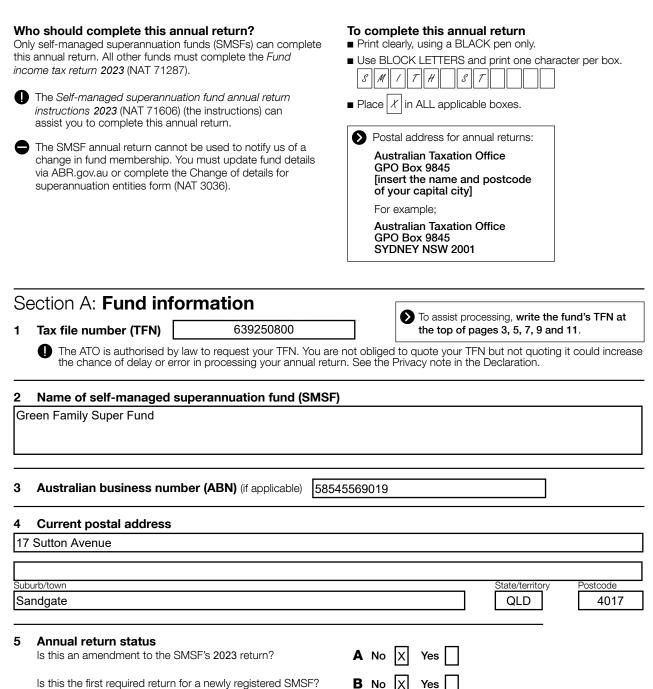
Segment 01 July 2022 to 30 June 2023	
Claimable FTO - Unsegregated Pool	0.00
Claimable FTO	0.00
Total Claimable Foreign Credits for the Year	0.00
Foreign Tax Offset (Label C1)	0.00
Applied/Claimed FTO	0.00

#### Allocations of Foreign Tax Offset to Members

Total Foreign Tax Offset Allocated to Members	0.00
Rebecca Green(GREREB00001A) - 0.00 %	0.00
Darryl Green(GREDAR00001A) - 100.00 %	0.00

Calculation of Outstanding Limited Recourse Borrowing Arrangements

#### Self-managed superannuation 2023 fund annual return



Is this the first required return for a newly registered SMSF?

Tax File Number 639250800

#### 6 SMSF auditor

Auditor's name		
Title: Mr Mrs Miss Ms Other		
Family name		
First given name Other given names		
SMSF Auditor Number Auditor's phone number		
Postal address		
Suburb/town	State/territory	Postcode
Day Month Year		
Date audit was completed A A A A A A A A A A A A A A A A A A A		
Was Part A of the audit report qualified? <b>B</b> No X Yes		
Was Part B of the audit report qualified? C No X Yes		

#### 7 Electronic funds transfer (EFT)

We need your self-managed super fund's financial institution details to pay any super payments and tax refunds owing to you.

#### A Fund's financial institution account details

This account is used for super contributions and rollovers. Do not provide a tax agent account here.

Fund BSB number	084365	Fund account number	202841676		
Fund account name					
Green Family Super Fund					

I would like my tax refunds made to this account.  $\mathbf{X}$  Go to C.

#### B Financial institution account details for tax refunds

This account is used for tax refunds. You can provide a tax agent account here.

BSB number Account name Account number

#### C Electronic service address alias

Provide the electronic service address alias (ESA) issued by your SMSF messaging provider. (For example, SMSFdataESAAlias). See instructions for more information.

BGLSF360

				Тах	File Number	6392508	00
8	Status of SMSF	Australian superannuation fund	<b>A</b> No	Yes X	Fund benet	fit structure	B A Code
		e fund trust deed allow acceptance of rernment's Super Co-contribution and Low Income Super Amounts?	<b>C</b> No	Yes X			
9	Was the fund wo	bund up during the income year?	Month	Year	Have all tax lo	dament	
	No X Yes	f yes, provide the date on which the fund was wound up /				ayment No.	Yes
10	Exempt current	pension income					
	Did the fund pay ret	rement phase superannuation income	stream benefi	ts to one or	more members	in the incom	e year?
		exemption for current pension income, of current pension income at Label <b>A</b> .	you must pay	at least the	minimum benet	fit payment u	nder the law.
	No X) Go to Sec	tion B: Income.					
	Yes D Exempt cu	irrent pension income amount A\$					
	Which me	thod did you use to calculate your exer	npt current pe	ension incom	ne?		
		Segregated assets method <b>B</b>					
		Unsegregated assets method C	Was an actu	arial certifica	te obtained?	D Yes	
	Did the fund have ar	ny other income that was assessable?					
	E Yes Go to	Section B: Income.					
		ing 'No' means that you do not have a Section C: Deductions and non-deduc					ibutions.
		led to claim any tax offsets, you can lis on D: Income tax calculation statement					

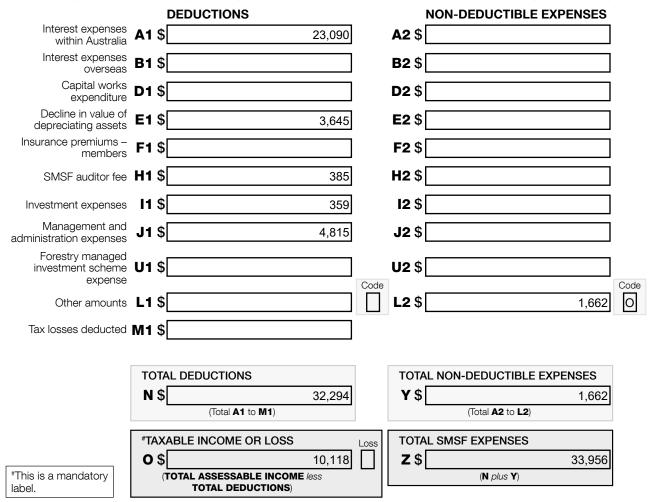
Section B: Inco	me		
the retirement phase for the e	ntire year, there was no other incon	ne that was asse	pporting superannuation income streams in essable, and you <b>have not</b> realised a deferred ection D: Income tax calculation statement.
11 Income Did you have a capita (CGT) event during		\$10,000 or you 2017 and the de	al loss or total capital gain is greater than elected to use the transitional CGT relief in eferred notional gain has been realised, ttach a <i>Capital gains tax (CGT) schedule</i> <b>2023</b> .
Have you exemption of		Code	
	Net capital gain	A \$	
Gross rent	and other leasing and hiring income	B \$	27,271
	Gross interest	<b>C</b> \$	115
	Forestry managed investment scheme income		
Gross foreign inco	me		Loss
D1 \$	Net foreign income	D \$	
Australian franking c	redits from a New Zealand company	E \$	
	Transfers from		Number
	foreign funds Gross payments where	нс	
Calculation of assessable c Assessable employer cor	Gross distribution		
R1 \$	from partnerships 15,026 *Unfranked dividend		
plus Assessable personal cor	omount	1.0	
R2 \$	*Franked dividend amount		
plus #*No-TFN-quoted contr	ributions *Dividend franking	L \$	
R3 \$	0 credit		Code
less Transfer of liability to life in	distributions		
company or PST	Assessable contributions		
R6 \$	(R1 plus R2 plus R3 less R6)	κͽ	15,026
Calculation of non-arm's ler	•		Code
*Net non-arm's length private con	*Other income	S \$	
plus *Net non-arm's length trust	distributions due to changed tox		
U2 \$	distributions due to changed tax status of fund		
plus *Net other non-arm's leng	th income Net non-arm's length income		
U3 \$	(subject to 45% tax rate) (U1 plus U2 plus U3)	00	
#This is a mandatory	GROSS INCOME	· + [	Loss
label.	(Sum of labels A to U)		42,412
*If an amount is entered at this label,	Exempt current pension income	Y \$	
to ensure the correct	TOTAL ASSESSABLE INCOME (W /ess Y)		42,412
tax treatment has been applied.			

Page 4

### Section C: Deductions and non-deductible expenses

12 Deductions and non-deductible expenses

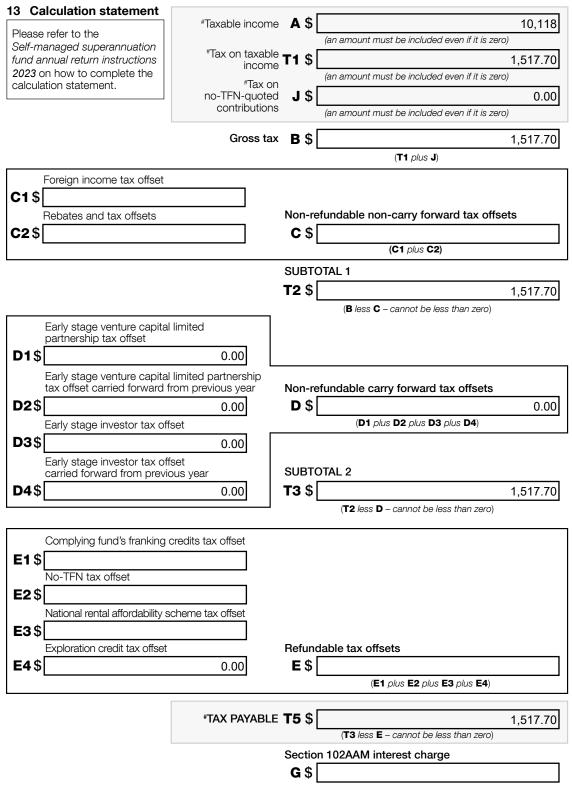
Under 'Deductions' list all expenses and allowances you are entitled to claim a deduction for. Under 'Non-deductible expenses', list all other expenses or normally allowable deductions that you cannot claim as a deduction (for example, all expenses related to exempt current pension income should be recorded in the 'Non-deductible expenses' column).



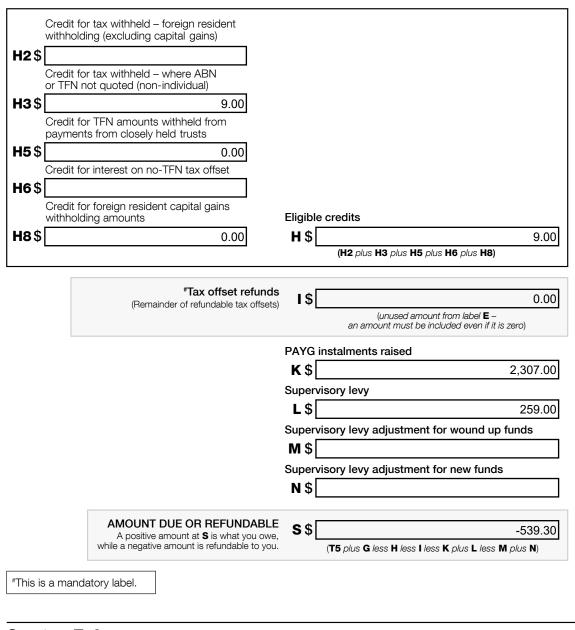
#### Section D: Income tax calculation statement

#### #Important:

Section B label R3, Section C label O and Section D labels A,T1, J, T5 and I are mandatory. If you leave these labels blank, you will have specified a zero amount.




Tax File Number 639250800



# Section E: Losses

#### 14 Losses

If total loss is greater than \$100,000, complete and attach a Losses schedule 2023. Tax losses carried forward to later income years Net capital losses carried forward to later income years



Section F: Member inform	nation	
Title: Mr X Mrs Miss Ms Other		
Family name Green		
First given name	Other giver	n names
Darryl		
Member's TFN		Day Month Year
See the Privacy note in the Declaration. 489105662	2	Date of birth 24/11/1966
Contributions OPENING ACCOUNT BAL	ANCE \$	115,579.51
Refer to instructions for completing these label	s.	Proceeds from primary residence disposal
Employer contributions	— п	Day Month Year
A \$	н	1 Receipt date
ABN of principal employer		Assessable foreign superannuation fund amount
A1	I	\$
Personal contributions	_	Non-assessable foreign superannuation fund amount
B \$	J	\$
CGT small business retirement exemption	V	Transfer from reserve: assessable amount
CGT small business 15-year exemption amo	K Nunt	▶ Transfer from reserve: non-assessable amount
D \$		\$
Personal injury election	_	Contributions from non-complying funds
E \$	-	and previously non-complying funds
Spouse and child contributions	I	\$
F \$		Any other contributions (including Super Co-contributions
Other third party contributions G \$	м	and Low Income Super Amounts)
		Ψ
TOTAL CONTRIBU	TIONS N	\$
		(Sum of labels <b>A</b> to <b>M</b> )
Other transactions		Allocated earnings or losses
	, 0	\$46,481.29
Accumulation phase account balance	Ь	Inward rollovers and transfers
<b>S1 \$</b> 162,060.80		Outward rollovers and transfers
Retirement phase account balance	Q	\$
- Non CDBIS <b>S2 \$</b> 0.00		Lump Sum payments Code
	R1	
Retirement phase account balance – CDBIS		Income stream payments Code
<b>S3</b> \$ 0.00	R2	
0 TRIS Count CLOSING ACCOUNT BAL	LANCE <b>S</b>	\$ <u>162,060.80</u>
		( <b>S1</b> <i>plus</i> <b>S2</b> <i>plus</i> <b>S3</b> )
Accumulation phas	e value <b>X1</b>	\$
Retirement phas	e value <b>X2</b>	\$
Outstanding limited re	ecourse 🗸	\$
borrowing arrangement a	annount	· L

Tax File Number 639250800

Tax File Number 639250800 **MEMBER 2** Mrs X Miss Ms Other Title: Mr Family name Green First given name Other given names Rebecca Day Month Year Member's TFN See the Privacy note in the Declaration. 206212654 Date of birth 06/04/1976 Contributions OPENING ACCOUNT BALANCE \$ 155,896.15 Proceeds from primary residence disposal Refer to instructions for completing these labels. **H**\$ Employer contributions Day Month Year **A** \$ 15,026.55 H1 Receipt date ABN of principal employer Assessable foreign superannuation fund amount A1 1\$ Personal contributions Non-assessable foreign superannuation fund amount В\$ 131.12 **J**\$ CGT small business retirement exemption Transfer from reserve: assessable amount **C** \$ **K**\$ CGT small business 15-year exemption amount Transfer from reserve: non-assessable amount **D** \$ L \$ Personal injury election Contributions from non-complying funds and previously non-complying funds **E** \$ Т\$ Spouse and child contributions Any other contributions **F** \$ (including Super Co-contributions Other third party contributions and Low Income Super Amounts) **G** \$ **M** \$ TOTAL CONTRIBUTIONS 15,157.67 N \$ (Sum of labels A to M) Allocated earnings or losses Loss Other transactions **O** \$ 62,837.66 Inward rollovers and transfers Accumulation phase account balance Р\$ **S1**\$ 233,891.48 Outward rollovers and transfers Retirement phase account balance **Q** \$ - Non CDBIS Lump Sum payments Code **S2** \$ 0.00 **R1**\$ Retirement phase account balance CDBIS Income stream payments Code **S3**\$ 0.00 **R2** \$ 0 TRIS Count CLOSING ACCOUNT BALANCE **S** \$ 233,891.48 (S1 plus S2 plus S3) Accumulation phase value X1 \$ Retirement phase value X2 \$ Outstanding limited recourse **Y** \$ borrowing arrangement amount

15	Section H: Assets and liab	ilities			
-	Australian managed investments	Listed trusts	<b>A</b> \$		
		Unlisted trusts	в\$		
		Insurance policy	c s 🗆		
	Other	managed investments	D \$		
15b	Australian direct investments	Cash and term deposits	E \$	19,596	
	Limited recourse borrowing arrangements Australian residential real property	Debt securities	F \$		
	J1\$	Loans	G \$		
	Australian non-residential real property	Listed shares	Н\$		
	J2 \$ 630,000 Overseas real property	Unlisted shares	I \$		
	J3 \$	Limited recourse	J \$	657,563	7
	J4 \$       Overseas shares       J5 \$       Other       J6 \$	Non-residential real property Residential real property Collectables and personal use assets Other assets	K \$ L \$ M \$	2,968	
	Property count         J7         Other investments	Crypto-Currency			
15d	Overseas direct investments	Overseas shares	Р\$		
	Overseas non-	residential real property	Q \$		
	Overseas	residential real property	R \$		
	Overseas	managed investments	s \$ [		
		Other overseas assets	т \$		
	TOTAL AUSTRALIAN AND (Sum of labels		U \$	680,127	
15e	In-house assets Did the fund have a loan to, lease to or investment in, related parties (known as in-house assets) at the end of the income year?	No X Yes	\$		

Tax File Number	639250800
-----------------	-----------

16 LIABILITIES	
Borrowings for limited recourse borrowing arrangements	
<b>V1 \$</b> 282,917	
Permissible temporary borrowings	
V2 \$	
Other borrowings	-
V3 \$         Borrowings         V \$         282,917	
Total member closing account balances (total of all CLOSING ACCOUNT BALANCEs from Sections F and G)	
Reserve accounts X \$	
Other liabilities Y \$ 1,259	
TOTAL LIABILITIES <b>Z</b> \$ 680,127	

# Section I: Taxation of financial arrangements 17 Taxation of financial arrangements (TOFA) Total TOFA gains H \$ Total TOFA losses I \$

# Section J: Other information

#### Family trust election status

If the trust or fund has made, or is making, a family trust election, write the four-digit <b>income year</b> <b>specified</b> of the election (for example, for the 2022–23 income year, write 2023).	Α
If revoking or varying a family trust election, print <b>R</b> for revoke or print <b>V</b> for variation, and complete and attach the <i>Family trust election, revocation or variation 2023.</i>	в
Interposed entity election status If the trust or fund has an existing election, write the earliest income year specified. If the trust or fund is making one or more elections this year, write the earliest income year being specified and complete an <i>Interposed entity election or revocation 2023</i> for each election.	c

If revoking an interposed entity election, print R, and complete and attach the Interposed entity election or revocation 2023.  $\hfill D$ 

## Section K: Declarations



Penalties may be imposed for false or misleading information in addition to penalties relating to any tax shortfalls.

#### Important

Before making this declaration check to ensure that all income has been disclosed and the annual return, all attached schedules and any additional documents are true and correct in every detail. If you leave labels blank, you will have specified a zero amount or the label was not applicable to you. If you are in doubt about any aspect of the annual return, place all the facts before the ATO.

#### Privacy

The ATO is authorised by the *Taxation Administration Act 1953* to request the provision of tax file numbers (TFNs). We will use the TFN to identify the entity in our records. It is not an offence not to provide the TFN. However if you do not provide the TFN, the processing of this form may be delayed.

Taxation law authorises the ATO to collect information and disclose it to other government agencies. For information about your privacy go to **ato.gov.au/privacy** 

#### TRUSTEE'S OR DIRECTOR'S DECLARATION:

I declare that, the current trustees and directors have authorised this annual return and it is documented as such in the SMSF's records. I have received a copy of the audit report and are aware of any matters raised therein. The information on this annual return, including any attached schedules and additional documentation is true and correct.

Authorised trustee's	, director's or	<sup>r</sup> public officer's signa	ture
----------------------	-----------------	-------------------------------------	------

Date Day Month Year
Preferred trustee or director contact details:
Green
First given name Other given names
Darryl
Phone number Email address
dj_green@bigpond.net.au
Non-individual trustee name (if applicable)
Ryker Green Super Pty Ltd
ABN of non-individual trustee
The Commissioner of Taxation, as Registrar of the Australian Business Register, may use the ABN and business details which you provide on this annual return to maintain the integrity of the register. For further information, refer to the instructions.
<b>TAX AGENT'S DECLARATION:</b> I declare that the <i>Self-managed superannuation fund annual return</i> <b>2023</b> has been prepared in accordance with information provided by the trustees, that the trustees have given me a declaration stating that the information provided to me is true and correct, and that the trustees have authorised me to lodge this annual return.
Tax agent's signature
Date Day Month Year
Tax agent's contact details
Title:         Mr         Miss         Ms         Other           Family name
Greco
First given name Other given names
Sam
Tax agent's practice
Sam Greco & Co
Tax agent's phone number Tax agent number Tax agent number
07 32635200 GREE0030 74856004

## Capital gains tax (CGT) schedule

# 2023

#### When completing this form

Print clearly, using a black or dark blue pen only.



Do not use correction fluid or covering stickers.

Sign next to any corrections with your full signature (not initials).

- Use in conjunction with company, trust, fund income tax return or the self-managed superannuation fund annual return.
- Refer to the Guide to capital gains tax 2023 available on our website at ato.gov.au for instructions on how to complete this schedule.

 Tax file number (TFN)
 639250800

We are authorised by law to request your TFN. You do not have to quote your TFN. However, if you don't it could increase the chance of delay or error in processing your form.

#### Australian business number (ABN) 58545569019

Taxpayer's name

#### Green Family Super Fund

#### 1 Current year capital gains and capital losses

Shares in companies	Capital gain	Capital loss
listed on an Australian securities exchange	A \$	К\$
Other shares	в\$	L \$
Units in unit trusts listed on an Australian securities exchange	C \$	M\$
Other units	D \$	N \$
Real estate situated in Australia	E \$	O \$
Other real estate	F \$	P \$
Amount of capital gains from a trust (including a managed fund)	G \$	
Collectables	Н\$	Q \$
Other CGT assets and any other CGT events	I \$	R \$
Amount of capital gain previously deferred under transitional CGT relief for superannuation funds	<b>S \$</b> 0	Add the amounts at labels <b>K</b> to <b>R</b> and write the total in item <b>2</b> label <b>A – Total current year</b> <b>capital losses</b> .
Total current year capital gains	J \$	

#### 100017996BW

		Tax File Number	639250800
2	Capital losses		
	Total current year capital losses	A \$	
	Total current year capital losses applied	в\$	
	Total prior year net capital losses applied	C \$	
	Total capital losses transferred in applied (only for transfers involving a foreign bank branch or permanent establishment of a foreign financial entity)	D \$	
	Total capital losses applied	E \$	
		Add amounts at <b>B</b> , <b>C</b> and	D.
3	Unapplied net capital losses carried forward		
	Net capital losses from collectables carried forward to later income years	A \$	
	Other net capital losses carried forward to later income years	В\$	
		Add amounts at <b>A</b> and <b>B</b> to label <b>V</b> – <b>Net capital lo to later income years</b> or	osses carried forward
4	CGT discount		
	Total CGT discount applied	A \$	
5	CGT concessions for small business		
	Small business active asset reduction	A \$	
	Small business retirement exemption	в\$	
	Small business rollover	C \$	
	Total small business concessions applied	D \$	
6	Net capital gain		
	Net capital gain	A \$	
		1J less 2E less 4A less 5 zero). Transfer the amoun capital gain on your tax	it at A to label A – Net

#### 100017996BW

	Tax File Number 639250800
7	Earnout arrangements
	Are you a party to an earnout arrangement? A Yes, as a buyer Yes, as a seller No
	If you are a party to more than one earnout arrangement, copy and attach a separate sheet to this schedule providing the details requested here for each additional earnout arrangement.
	How many years does the earnout arrangement run for?
	What year of that arrangement are you in?
	If you are the seller, what is the total estimated capital proceeds from the earnout arrangement? <b>D</b> \$
	Amount of any capital gain or loss you made under <b>E \$</b>
	Request for amendment If you received or provided a financial benefit under a look-through earnout right created in an earlier income year and you wish to seek an amendment to that earlier income year, complete the following:
	Income year earnout right created <b>F</b>
	Amended net capital gain or capital losses carried forward <b>G</b> \$
8	Other CGT information required (if applicable)
	Small business 15 year exemption – exempt capital gains A \$
	Capital gains disregarded by a foreign resident <b>B</b> \$
	Capital gains disregarded as a result of a scrip for scrip rollover <b>C</b> \$
	Capital gains disregarded as a result of an inter-company asset rollover <b>D</b> \$
	Capital gains disregarded by a demerging entity <b>E</b> \$

Tax File Number 639250800

### Taxpayer's declaration

If the schedule is not lodged with the income tax return you are required to sign and date the schedule.

#### Important

Before making this declaration check to ensure that all the information required has been provided on this form and any attachments to this form, and that the information provided is true and correct in every detail. If you are in doubt about any aspect of the tax return, place all the facts before the ATO. The income tax law imposes heavy penalties for false or misleading statements.

#### Privacy

Taxation law authorises the ATO to collect information and disclose it to other government agencies. This includes personal information of the person authorised to sign the declaration. For information about your privacy go to ato.gov.au/privacy

I declare that the information on this form is true and correct.	
Signature	
Contact name	Date Day Month Year /
Darryl Green	
Daytime contact number (include area code)	

100017996BP

2023

### Losses schedule

Companies and trusts that do not join consolidated groups should complete and attach this schedule to their 2023 tax return. Superannuation funds should complete and attach this schedule to their 2023 tax return. Print neatly in BLOCK LETTERS with a black or blue ballpoint pen only. Print one letter or number in each box. Do not use correction fluid or tape. Place  $\chi$  in all applicable boxes. Refer to *Losses schedule instructions 2023*, available on our website **ato.gov.au** for instructions on how to complete this schedule. Tax file number (TFN) 639250800 Name of entity Green Family Super Fund

Australian business number

58545569019

#### Part A - Losses carried forward to the 2023-24 income year - excludes film losses

1 Tax losses carried forward to later income years Year of loss G022–23 **B** 2021–G2 **C** 2020–21 **D** 2019–20 **E** 2018–19 F 2017–18 and earlier income years G Total U Transfer the amount at U to the Tax losses carried forward to later income years label on your tax return.

2 Net capital losses carried forward to later income years

tear or loss	
2022–23	н
2021–22	Ι
2020–21	J
2019–20	К
2018–19	L
2017–18 and earlier income years	м
Total	v
Transfer the amount at V to the Net capital losses carried for	orward to later income years label on your tax return.

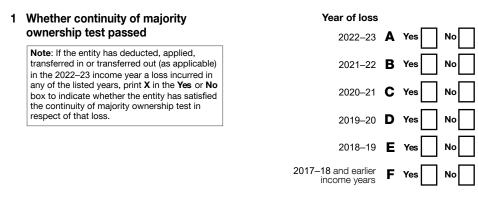
**OFFICIAL: Sensitive** (when completed)

Tax File Number 639250800

#### Part B - Ownership and business continuity test - company and listed widely held trust only

Complete item 3 of Part B if a loss is being carried forward to later income years and the business continuity test has to be satis ied in relation to that loss.

Do not complete items 1 or 2 of Part B if, in the 2022-23 income year, no loss has been claimed as a deduction, applied against a net capital gain or, in the case of companies, losses have not been transferred in or out.



2 Amount of losses deducted/applied for which the continuity of majority ownership test is not passed but the business continuity test is satisfied - excludes film losses

Tax losses	G	
Net capital losses	Н	

3 Losses carried forward for which the business continuity test must be satisfied before they can be deducted/ applied in later years - excludes film losses

	Tax losses	ן י	
	Net capital losses	J[	
4	<b>Do current year loss provisions apply?</b> Is the company required to calculate its taxable income or tax loss for the year under Subdivision 165-B or its net capital gain or net capital loss for the year under Subdivision 165-CB of the <i>Income Tax Assessment Act</i> <i>1997</i> (ITAA 1997)?	к	Yes No
P	art C – Unrealised losses – company only		

Note: These questions relate to the operation of Subdivision 165-CC of ITAA 1997	7.
Has a changeover time occurred in relation to the company after 1.00pm by legal time in the Australian Capital Territory on 11 November 1999?	
If you printed <b>X</b> in the <b>No</b> box at <b>L</b> , do not complete <b>M</b> , <b>N</b> or <b>O</b> .	
At the changeover time did the company satisfy the maximum net asset value test under section 152-15 of ITAA 1997?	
If you printed <b>X</b> in the <b>No</b> box at <b>M</b> , has the company determined it had an unrealised net loss at the changeover time?	N Yes No
If you printed <b>X</b> in the <b>Yes</b> box at <b>N</b> , what was the amount of unrealised net loss calculated under section 165-115E of ITAA 1997?	0

**OFFICIAL: Sensitive** (when completed)

		Та	x File Number	639250800
Part D – Life insuran	ce companies			
Com	plying superannuation class tax losses carried forward to later income years	Ρ		
Comp	lying superannuation net capital losses carried forward to later income years	Q		
Part E - Controlled f	oreign company losses			
	breigh company losses			
	Current year CFC losses	Μ		
	CFC losses deducted	Ν		
	CFC losses carried forward	0		
Part F – Tax losses re	econciliation statement			
Balance of	tax losses brought forward from the prior income year	A		
ADD Uplift o	f tax losses of designated infrastructure project entities	В		
	SUBTRACT Net forgiven amount of debt	С		
	ADD Tax loss incurred (if any) during current year	D		
ADD Tax I	oss amount from conversion of excess franking offsets	E		
	SUBTRACT Net exempt income	F		
	SUBTRACT Tax losses forgone	G		
	SUBTRACT Tax losses deducted	Η		
	CT Tax losses transferred out under Subdivision 170-A oreign bank branch or a PE of a foreign financial entity)	I		
	Total tax losses carried forward to later income years	J		
	Transfer the amount at ${\bf J}$ to the Tax losses carried for	rward	d to later income ye	ears label on your tax return.

Tax File Number	639250800
If the schedule is not lodged with the income tax return you are required to sign and date the sche	dule.
Important	

## Before making this declaration check to ensure that all the information required has been provided on this form and any attachments to this form, and that the information provided is true and correct in every detail. If you are in doubt about any aspect of the tax return, place all the facts before the ATO. The income tax law imposes heavy penalties for false or misleading statements.

#### Privacy

Taxation law authorises the ATO to collect information and disclose it to other government agencies. This includes personal information of the person authorised to sign the declaration. For information about your privacy go to **ato.gov.au/privacy** 

#### Taxpayer's declaration

I declare that the information on this form is true and correct.

Signature

olghadaro		_				
		Date	Day	Month	]/[	Year
Contact person	Dayt	ime contact	number	(include a	area cc	ode)
Darryl Green						

Contributions (24200)           (Contributions) Green, Rebecca - Accumulation (GREREB00001A)           29/07/2022         PASCH2207260000494PRECISION CH         1,038.90           301500         11/08/2022         PASCH2208080002865PRECISION CH         1,237.61           301500         1,237.61         301500           26/08/2022         QUICKSPR3284267152QUICKSUPER         26.05           361578         26/09/2022         QUICKSPR3305426060QUICKSUPER         612.60           361578         612.60         361578         612.60           26/10/2022         QUICKSPR3331311478QUICKSUPER         612.60         361578           26/11/2022         PC011122-106740024SuperChoice PL         210.00         481471           22/11/2022         PC161122-024931034SuperChoice PL         465.46         481471           25/11/2022         QUICKSPR3354352584QUICKSUPER         656.80         361578	2,302.56 CR 2,915.16 CR 3,527.76 CR 3,737.76 CR 4,203.22 CR 4,860.02 CR 5,475.48 CR
29/07/2022       PASCH2207260000494PRECISION CH 301500       1,038.90         11/08/2022       PASCH2208080002865PRECISION CH 301500       1,237.61         26/08/2022       QUICKSPR3284267152QUICKSUPER 361578       26.05         23/09/2022       QUICKSPR3305426060QUICKSUPER 361578       612.60         26/10/2022       QUICKSPR3331311478QUICKSUPER 361578       612.60         26/10/2022       QUICKSPR3331311478QUICKSUPER 361578       612.60         27/11/2022       PC0111122-106740024SuperChoice PL 481471       210.00         22/11/2022       PC161122-024931034SuperChoice PL 481471       465.46         25/11/2022       QUICKSPR3354352584QUICKSUPER       656.80	2,276.51 CF 2,302.56 CF 2,915.16 CF 3,527.76 CF 3,737.76 CF 4,203.22 CF 4,860.02 CF 5,475.48 CF
301500         11/08/2022       PASCH2208080002865PRECISION CH 301500       1,237.61         26/08/2022       QUICKSPR3284267152QUICKSUPER 361578       26.05         23/09/2022       QUICKSPR3305426060QUICKSUPER 361578       612.60         26/10/2022       QUICKSPR3331311478QUICKSUPER 361578       612.60         26/10/2022       QUICKSPR3331311478QUICKSUPER 361578       612.60         27/11/2022       PC011122-106740024SuperChoice PL 481471       210.00         22/11/2022       PC161122-024931034SuperChoice PL 481471       465.46         25/11/2022       QUICKSPR3354352584QUICKSUPER       656.80	2,276.51 CR 2,302.56 CR 2,915.16 CR 3,527.76 CR 3,737.76 CR 4,203.22 CR 4,860.02 CR 5,475.48 CR
11/08/2022       PASCH2208080002865PRECISION CH       1,237.61         301500       26/08/2022       QUICKSPR3284267152QUICKSUPER       26.05         361578       2100       361578       612.60         26/10/2022       QUICKSPR3331311478QUICKSUPER       612.60       612.60         361578       26/10/2022       QUICKSPR3331311478QUICKSUPER       612.60         361578       210.00       361578       210.00         481471       465.46       481471         22/11/2022       PC161122-024931034SuperChoice PL       465.46         481471       25/11/2022       QUICKSPR3354352584QUICKSUPER       656.80	4,860.02 CR 5,475.48 CR
26/08/2022       QUICKSPR3284267152QUICKSUPER       26.05         361578       612.60         23/09/2022       QUICKSPR3305426060QUICKSUPER       612.60         361578       26/10/2022       QUICKSPR3331311478QUICKSUPER       612.60         361578       612.60       361578         26/10/2022       QUICKSPR3331311478QUICKSUPER       612.60         361578       210.00         481471       210.00         22/11/2022       PC161122-024931034SuperChoice PL       465.46         481471       465.46         25/11/2022       QUICKSPR3354352584QUICKSUPER       656.80	2,915.16 CR 3,527.76 CR 3,737.76 CR 4,203.22 CR 4,860.02 CR 5,475.48 CR
361578         26/10/2022       QUICKSPR3331311478QUICKSUPER       612.60         361578       210.00         07/11/2022       PC011122-106740024SuperChoice PL       210.00         481471       465.46         22/11/2022       PC161122-024931034SuperChoice PL       465.46         481471       465.46         25/11/2022       QUICKSPR3354352584QUICKSUPER       656.80	3,527.76 CR 3,737.76 CR 4,203.22 CR 4,860.02 CR 5,475.48 CR
26/10/2022       QUICKSPR3331311478QUICKSUPER       612.60         361578       210.00         481471       22/11/2022         PC161122-024931034SuperChoice PL       465.46         481471       451.46         25/11/2022       QUICKSPR3354352584QUICKSUPER       656.80	3,737.76 CR 4,203.22 CR 4,860.02 CR 5,475.48 CR
07/11/2022       PC011122-106740024SuperChoice PL 481471       210.00         22/11/2022       PC161122-024931034SuperChoice PL 481471       465.46         25/11/2022       QUICKSPR3354352584QUICKSUPER       656.80	4,203.22 CR 4,860.02 CR 5,475.48 CR
22/11/2022         PC161122-024931034SuperChoice PL         465.46           481471         25/11/2022         QUICKSPR3354352584QUICKSUPER         656.80	4,203.22 CR 4,860.02 CR 5,475.48 CR 6,090.94 CR
25/11/2022 QUICKSPR3354352584QUICKSUPER 656.80	5,475.48 CR
06/12/2022 PC301122-024944650SuperChoice PL 615.46	6,090.94 CR
481471 20/12/2022 PC141222-024963251SuperChoice PL 615.46	
481471 23/12/2022 QUICKSPR3374796588QUICKSUPER 540.75	6,631.69 CR
361578 04/01/2023 PC281222-024983314SuperChoice PL 615.46	7,247.15 CR
481471 17/01/2023 PC110123-024996429SuperChoice PL 615.46	7,862.61 CR
481471 01/02/2023 PC250103-025010657SuperChoice PL 615.46	8,478.07 CR
481471 14/02/2023 PC080223-025029606SuperChoice PL 615.46	9,093.53 CR
481471 17/02/2023 PC130223-165857961SuperChoice PL 315.00	9,408.53 CR
481471 28/02/2023 PC220223-025043787SuperChoice PL 615.46	10,023.99 CR
481471 14/03/2023 PC080323-049921261SuperChoice PL 615.46	10,639.45 CR
481471 28/03/2023 PC220323-049936721SuperChoice PL 615.46	11,254.91 CR
481471 13/04/2023 PC050423-005230562SuperChoice PL 615.46	11,870.37 CR
481471 18/04/2023 PC110423-159541366SuperChoice PL 210.00	12,080.37 CR
481471 26/04/2023 PC190423-005247767SuperChoice PL 615.46	12,695.83 CR
481471 09/05/2023 PC030523-083982253SuperChoice PL 615.46	13,311.29 CR
481471 23/05/2023 PC170523-084000740SuperChoice PL 615.46	13,926.75 CR
481471 06/06/2023 PC310523-084017258SuperChoice PL 615.46	14,542.21 CR
481471 20/06/2023 PC140623-081195328SuperChoice PL 615.46	15,157.67 CR
481471	15,157.67 CR
Changes in Market Values of Investments (24700)	
Changes in Market Values of Investments (24700)	
30/06/2023         Revaluation - 30/06/2023 @ \$630,000.000000         115,745.85           (Exit) - 1.000000 Units on hand         115,745.85	115,745.85 CR
(Tingalpa8/244)	115,745.85 CR
nterest Received (25000)	
Cash at Bank - NAB (NAB202841676)	
29/07/2022 Credit Interest 5.03	5.03 CR

### As at 30 June 2023

Transaction Date	Description	Units	Debit	Credit	Balance \$	
31/08/2022	INTEREST \$11.31CRWHT \$5.00DR			6.31	11.34 CR	
30/09/2022	Credit Interest			9.54	20.88 CR	
31/10/2022	Credit Interest			9.67	30.55 CR	
30/11/2022	Credit Interest			9.36	39.91 CR	
30/12/2022	INTEREST \$10.00CRWHT \$4.00DR			6.00	45.91 CR	
31/01/2023	Credit Interest			10.81	56.72 CR	
28/02/2023	Credit Interest			9.39	66.11 CR	
31/03/2023	Credit Interest			10.26	76.37 CR	
28/04/2023	Credit Interest			9.56	85.93 CR	
31/05/2023	Credit Interest			10.63	96.56 CR	
30/06/2023	Credit Interest			9.80	106.36 CR	
				106.36	106.36 CR	
Property Income	roperty Income (28000)					

		1.53	27,272.76	27,271.23 CR
30/06/2023	rounding	1.53		27,271.23 CR
20/06/2023	Rent GREEN DJ 128594		2,272.73	27,272.76 CR
22/05/2023	Rent GREEN DJ 128594		2,272.73	25,000.03 CR
20/04/2023	Rent GREEN DJ 128594		2,272.73	22,727.30 CR
20/03/2023	Rent GREEN DJ 128594		2,272.73	20,454.57 CR
20/02/2023	Rent GREEN DJ 128594		2,272.73	18,181.84 CR
20/01/2023	Rent GREEN DJ 128594		2,272.73	15,909.11 CR
20/12/2022	Rent GREEN DJ 128594		2,272.73	13,636.38 CR
21/11/2022	Rent GREEN DJ 128594		2,272.73	11,363.65 CR
20/10/2022	Rent GREEN DJ 128594		2,272.73	9,090.92 CR
20/09/2022	Rent GREEN DJ 128594		2,272.73	6,818.19 CR
22/08/2022	Rent GREEN DJ 128594		2,272.73	4,545.46 CR
20/07/2022	Rent GREEN DJ 128594		2,272.73	2,272.73 CR
<u>8/244 New Cl</u>	<u>eveland Road, Tingalpa (8/244)</u>			

#### Accountancy Fees (30100)

		3,472.00	3.472.00 DR
27/06/2023	INTERNET TRANSFER INTERNET TRANSFER INV 213089	240.00	3,472.00 DR
	TRANSFER INV 213090		
27/06/2023	INTERNET TRANSFER INTERNET	240.00	3,232.00 DR
04/05/2023	INTERNET TRANSFER INTERNET TRANSFER GREE0030	198.00	2,992.00 DR
22/02/2023	INTERNET TRANSFER INTERNET TRANSFER INV 212288	198.00	2,794.00 DR
10/11/2022	INTERNET TRANSFER INTERNET TRANSFER Inv 211733	198.00	2,596.00 DR
31/08/2022	SENRICO PTY LTD N8517011589 Inv 211019	2,200.00	2,398.00 DR
16/08/2022	SENRICO PTY LTD B3253140678 Inv 210916	198.00	198.00 DR

Administration Costs (30200) Administration Costs (30200)

<u>/ (arrine for a f</u>			
22/06/2023	INTERNET TRANSFER INTERNET TRANSFER TAI-26816750	340.00	340.00 DR
		340.00	340.00 DR

#### ATO Supervisory Levy (30400)

Transaction Date	Description	Units	Debit	Credit	Balance \$
ATO Supervis	ory Levy (30400)				
01/05/2023	INTERNET BILL PAYMNT INTERNET BPAY TAX OFFICE PAYMENTS 002006392508008721	2	259.00		259.00 DR
		2	259.00		259.00 DR
Auditor's Remu	<u>neration (30700)</u>				
Auditor's Rem	uneration (30700)				
09/11/2022	Super Audits M5506165691 Green Family SMSF	3	85.00		385.00 DR
		3	85.00		385.00 DR
ASIC Fees (308)	 00)				
ASIC Fees (30	0800)				
28/06/2023	INTERNET BILL PAYMNT INTERNET BPAY	2	90.00		290.00 DR
28/06/2023	ASIC 2296417794288 INTERNET BILL PAYMNT INTERNET BPAY ASIC 2296417793116		59.00		349.00 DR
		3	49.00		349.00 DR
Bank Charges (	<u>31500)</u>				
Bank Charges	<u>s (31500)</u>				
30/06/2023	taking up fees and interest for year on loan	3	95.00		395.00 DR
		:	95.00		395.00 DR
Depreciation (33	<u> </u>				
CCTV (CCTV	)				
30/06/2023	Depreciation for the period {2023}	1,7	69.60		1,769.60 DR
		1,7	69.60		1,769.60 DR
Fit Out Painti	ng (FITPAINT)				
30/06/2023	Depreciation for the period {2023}	1	15.22		115.22 DR
		1	15.22		115.22 DR
<u>Heavy Duty A</u>	ir Conditioner (HDAIR)				
30/06/2023	Depreciation for the period {2023}	3	345.31		345.31 DR
		:	45.31		345.31 DR
Industrial Fan	s (INDFANS)				
30/06/2023	Depreciation for the period {2023}	1,1	26.05		1,126.05 DR
		1,1	26.05		1,126.05 DR
Office Fit Out	(OFFICE FIT)				
30/06/2023	Depreciation for the period {2023}	2	89.58		289.58 DR
		2	89.58		289.58 DR
Property Expen	<u>ses - Interest on Loans (42010)</u>				
8/244 New Cl	eveland Road, Tingalpa QLD, Australia (8/244)				
30/06/2023	taking up fees and interest for year on loan	23,0	90.43		23,090.43 DR
		23,0	90.43		23,090.43 DR
Property Expen	ses - Sundry Expenses (42110)				
	benses (8/244)				
30/06/2023	taking up borrowing costs for year	3	59.60		359.60 DR
			59.60		359.60 DR
Income Tax Exp					

As at 30 June 2023

Transaction Date	Description	Units	Debit	Credit	Balance
Income Tax E	xpense (48500)				
30/06/2023	Create Entries - TFN Credits Adjustment - 30/06/2023			9.00	9.00 CF
30/06/2023	Create Entries - Income Tax Expense - 30/06/2023		1,517.70		1,508.70 DI
			1,517.70	9.00	1,508.70 D
ofit/Loss Allo	cation Account (49000)				
Profit/Loss All	ocation Account (49000)				
29/07/2022	System Member Journals		883.06		883.06 DI
11/08/2022	System Member Journals		1,051.97		1,935.03 DI
26/08/2022	System Member Journals		22.14		1,957.17 DI
23/09/2022	System Member Journals		520.71		2,477.88 DI
26/10/2022	System Member Journals		520.71		2,998.59 DI
07/11/2022	System Member Journals		178.50		3,177.09 DI
22/11/2022	System Member Journals		415.31		3,592.40 D
25/11/2022	System Member Journals		558.28		4,150.68 DI
06/12/2022	System Member Journals		523.14		4,673.82 D
20/12/2022	System Member Journals		523.14		5,196.96 D
23/12/2022	System Member Journals		459.64		5,656.60 D
04/01/2023	System Member Journals		523.14		6,179.74 D
17/01/2023	System Member Journals		523.14		6,702.88 D
01/02/2023	System Member Journals		523.14		7,226.02 D
14/02/2023	System Member Journals		523.14		7,749.16 D
17/02/2023	System Member Journals		267.75		8,016.91 D
28/02/2023	System Member Journals		523.14		8,540.05 D
14/03/2023	System Member Journals		523.14		9,063.19 D
28/03/2023	System Member Journals		523.14		9,586.33 D
13/04/2023	System Member Journals		523.14		10,109.47 D
18/04/2023	System Member Journals		178.50		10,287.97 D
26/04/2023	System Member Journals		523.14		10,811.11 D
09/05/2023	System Member Journals		523.14		11,334.25 D
23/05/2023	System Member Journals		523.14		11,857.39 D
06/06/2023	System Member Journals		523.14		12,380.53 D
20/06/2023	System Member Journals		523.14		12,903.67 D
30/06/2023	Profit/Loss Allocation - 30/06/2023		4,017.67		16,921.34 D
30/06/2023	Profit/Loss Allocation - 30/06/2023		5,795.89		22,717.23 D
30/06/2023	Create Entries - Profit/Loss Allocation - 30/06/2023		42,156.88		64,874.11 D
30/06/2023	Create Entries - Profit/Loss Allocation - 30/06/2023		58,866.21		123,740.32 D
30/06/2023	Create Entries - Income Tax Expense Allocation - 30/06/2023		306.74		124,047.06 D
30/06/2023	Create Entries - Income Tax Expense Allocation - 30/06/2023		429.56		124,476.62 D
			124,476.62		124,476.62 DF

Opening Balance (50010)

(Opening Balance) Green, Darryl - Accumulation (GREDAR00001A)

01/07/2022	Opening Balance	701.88	114,877.63 CR
01/07/2022	Close Period Journal		115.579.51 CR
01/07/2022	Close Period Journal	701.88	115,579.51 CR

### As at 30 June 2023

Transaction Date	Description	Units	Debit	Credit	Balance \$
(Opening Bala	ance) Green, Rebecca - Accumulation (GREREB00001A)				
01/07/2022	Opening Balance				143,762.86 CR
01/07/2022	Close Period Journal			12,133.29	155,896.15 CR
				12,133.29	155,896.15 CR

#### Contributions (52420)

(Contributions) Green, Rebecca - Accumulation (GREREB00001A)

01/07/2022	Opening Balance			13,213.64 CR
01/07/2022	Close Period Journal	13,213.64		0.00 DR
29/07/2022	System Member Journals		1,038.90	1,038.90 CR
11/08/2022	System Member Journals		1,237.61	2,276.51 CR
26/08/2022	System Member Journals		26.05	2,302.56 CR
23/09/2022	System Member Journals		612.60	2,915.16 CR
26/10/2022	System Member Journals		612.60	3,527.76 CR
07/11/2022	System Member Journals		210.00	3,737.76 CR
22/11/2022	System Member Journals		465.46	4,203.22 CR
25/11/2022	System Member Journals		656.80	4,860.02 CR
06/12/2022	System Member Journals		615.46	5,475.48 CR
20/12/2022	System Member Journals		615.46	6,090.94 CR
23/12/2022	System Member Journals		540.75	6,631.69 CR
04/01/2023	System Member Journals		615.46	7,247.15 CR
17/01/2023	System Member Journals		615.46	7,862.61 CR
01/02/2023	System Member Journals		615.46	8,478.07 CR
14/02/2023	System Member Journals		615.46	9,093.53 CR
17/02/2023	System Member Journals		315.00	9,408.53 CR
28/02/2023	System Member Journals		615.46	10,023.99 CR
14/03/2023	System Member Journals		615.46	10,639.45 CR
28/03/2023	System Member Journals		615.46	11,254.91 CR
13/04/2023	System Member Journals		615.46	11,870.37 CR
18/04/2023	System Member Journals		210.00	12,080.37 CR
26/04/2023	System Member Journals		615.46	12,695.83 CR
09/05/2023	System Member Journals		615.46	13,311.29 CR
23/05/2023	System Member Journals		615.46	13,926.75 CR
06/06/2023	System Member Journals		615.46	14,542.21 CR
20/06/2023	System Member Journals		615.46	15,157.67 CR
		13,213.64	15,157.67	15,157.67 CR

#### Share of Profit/(Loss) (53100)

(Share of Profit/(Loss)) Green, Darryl - Accumulation (GREDAR00001A)

01/07/2022	Opening Balance			825.27 CR
01/07/2022	Close Period Journal	825.27		0.00 DR
30/06/2023	Profit/Loss Allocation - 30/06/2023		4,017.67	4,017.67 CR
30/06/2023	Create Entries - Profit/Loss Allocation - 30/06/2023		42,156.88	46,174.55 CR
		825.27	46,174.55	46,174.55 CR
(Share of Prof	it/(Loss)) Green, Rebecca - Accumulation (GRERE	<u>B00001A)</u>		
01/07/2022	Opening Balance			1,060.21 CR
01/07/2022	Close Period Journal	1,060.21		0.00 DR
30/06/2023	Profit/Loss Allocation - 30/06/2023		5,795.89	5,795.89 CR

#### As at 30 June 2023

Transaction Date	Description	Units	Debit	Credit	Balance \$
30/06/2023	Create Entries - Profit/Loss Allocation - 30/06/2023			58,866.21	64,662.10 CR
			1,060.21	64,662.10	64,662.10 CR
Income Tax (53	330)				
(Income Tax)	Green, Darryl - Accumulation (GREDAR00001A)				
01/07/2022	Opening Balance				123.39 DR
01/07/2022	Close Period Journal			123.39	0.00 DR
30/06/2023	Create Entries - Income Tax Expense Allocation - 30/06/2023			306.74	306.74 CR
				430.13	306.74 CR
<u>(Income Tax)</u>	Green, Rebecca - Accumulation (GREREB00001A)				
01/07/2022	Opening Balance				158.52 DR
01/07/2022	Close Period Journal			158.52	0.00 DR
30/06/2023	Create Entries - Income Tax Expense Allocation - 30/06/2023			429.56	429.56 CR
				588.08	429.56 CR

#### Contributions Tax (53800)

(Contributions Tax) Green, Rebecca - Accumulation (GREREB00001A)

01/07/2022	Opening Balance			1,982.04 DR
01/07/2022	Close Period Journal		1,982.04	0.00 DR
29/07/2022	System Member Journals	155.84		155.84 DR
11/08/2022	System Member Journals	185.64		341.48 DR
26/08/2022	System Member Journals	3.91		345.39 DR
23/09/2022	System Member Journals	91.89		437.28 DR
26/10/2022	System Member Journals	91.89		529.17 DR
07/11/2022	System Member Journals	31.50		560.67 DR
22/11/2022	System Member Journals	50.15		610.82 DR
25/11/2022	System Member Journals	98.52		709.34 DR
06/12/2022	System Member Journals	92.32		801.66 DR
20/12/2022	System Member Journals	92.32		893.98 DR
23/12/2022	System Member Journals	81.11		975.09 DR
04/01/2023	System Member Journals	92.32		1,067.41 DR
17/01/2023	System Member Journals	92.32		1,159.73 DR
01/02/2023	System Member Journals	92.32		1,252.05 DR
14/02/2023	System Member Journals	92.32		1,344.37 DR
17/02/2023	System Member Journals	47.25		1,391.62 DR
28/02/2023	System Member Journals	92.32		1,483.94 DR
14/03/2023	System Member Journals	92.32		1,576.26 DR
28/03/2023	System Member Journals	92.32		1,668.58 DR
13/04/2023	System Member Journals	92.32		1,760.90 DR
18/04/2023	System Member Journals	31.50		1,792.40 DR
26/04/2023	System Member Journals	92.32		1,884.72 DR
09/05/2023	System Member Journals	92.32		1,977.04 DR
23/05/2023	System Member Journals	92.32		2,069.36 DR
06/06/2023	System Member Journals	92.32		2,161.68 DR
20/06/2023	System Member Journals	92.32		2,254.00 DR
		2,254.00	1,982.04	2,254.00 DR

Bank Accounts (60400)

Balanc	Credit	Debit	Units	Description	Transaction Date
				NAB (NAB202841676)	Cash at Bank
21,179.46				Opening Balance	01/07/2022
23,679.46		2,500.00		Rent GREEN DJ 128594	20/07/2022
22,779.46	900.00			INTERNET TRANSFER INTERNET TRANSFER Funds trns	21/07/2022
20,994.53	1,784.93			52616280-400075304Origin MMS 460095	25/07/2022
20,999.56		5.03		Credit Interest	29/07/2022
22,038.46		1,038.90		PASCH2207260000494PRECISION CH 301500	29/07/2022
23,276.07		1,237.61		PASCH2208080002865PRECISION CH 301500	11/08/2022
23,078.07	198.00			SENRICO PTY LTD B3253140678 Inv 210916	16/08/2022
25,578.07		2,500.00		Rent GREEN DJ 128594	22/08/2022
24,678.07	900.00			INTERNET TRANSFER INTERNET	22/08/2022
22,843.89	1,834.18			TRANSFER Funds trns 53123970-400075304Origin MMS 460095	24/08/2022
22,869.94		26.05		QUICKSPR3284267152QUICKSUPER 361578	26/08/2022
22,876.25		6.31		INTEREST \$11.31CRWHT \$5.00DR	31/08/2022
20,676.25	2,200.00			SENRICO PTY LTD N8517011589 Inv 211019	31/08/2022
23,176.25		2,500.00		Rent GREEN DJ 128594	20/09/2022
22,276.25	900.00			INTERNET TRANSFER INTERNET TRANSFER Funds trns	21/09/2022
22,888.85		612.60		QUICKSPR3305426060QUICKSUPER 361578	23/09/2022
20,965.50	1,923.35			53672039-400075304Origin MMS 460095	26/09/2022
20,452.50	513.00			INTERNET BILL PAYMNT INTERNET BPAY TAX OFFICE PAYMENTS 004585455690194660	29/09/2022
20,462.04		9.54		Credit Interest	30/09/2022
22,962.04		2,500.00		Rent GREEN DJ 128594	20/10/2022
22,062.04	900.00			INTERNET TRANSFER INTERNET TRANSFER Funds trns	21/10/2022
20,047.84	2,014.20			54168130-400075304Origin MMS 460095	24/10/2022
20,660.44		612.60		QUICKSPR3331311478QUICKSUPER 361578	26/10/2022
20,670.11		9.67		Credit Interest	31/10/2022
20,880.11		210.00		PC011122-106740024SuperChoice PL 481471	07/11/2022
20,495.11	385.00			Super Audits M5506165691 Green Family SMSF	09/11/2022
20,297.11	198.00			INTERNET TRANSFER INTERNET TRANSFER Inv 211733	10/11/2022
22,797.11		2,500.00		Rent GREEN DJ 128594	21/11/2022
21,897.11	900.00			INTERNET TRANSFER INTERNET TRANSFER Funds trns	21/11/2022
22,362.57		465.46		PC161122-024931034SuperChoice PL 481471	22/11/2022
20,213.00	2,149.57			54725211-400075304Origin MMS 460095	24/11/2022
20,869.80		656.80		QUICKSPR3354352584QUICKSUPER 361578	25/11/2022
20,879.16		9.36		Credit Interest	30/11/2022
21,494.62		615.46		PC301122-024944650SuperChoice PL 481471	06/12/2022
23,994.62		2,500.00		Rent GREEN DJ 128594	20/12/2022
24,610.08		615.46		PC141222-024963251SuperChoice PL	20/12/2022

Balance	Credit	Debit	Units	Description	Transaction Date
				481471	
23,710.08	900.00			INTERNET TRANSFER INTERNET TRANSFER Funds trns	21/12/2022
24,250.83 I		540.75		QUICKSPR3374796588QUICKSUPER 361578	23/12/2022
22,057.50 I	2,193.33			55326497-400075304Origin MMS 460095	28/12/2022
22,063.50 I		6.00		INTEREST \$10.00CRWHT \$4.00DR	30/12/2022
22,678.96		615.46		PC281222-024983314SuperChoice PL 481471	04/01/2023
23,294.42		615.46		PC110123-024996429SuperChoice PL 481471	17/01/2023
21,999.42	1,295.00			INTERNET BILL PAYMNT INTERNET BPAY TAX OFFICE PAYMENTS 004585455690194660	17/01/2023
24,499.42		2,500.00		Rent GREEN DJ 128594	20/01/2023
23,599.42	900.00			INTERNET TRANSFER INTERNET TRANSFER Funds trns	23/01/2023
21,359.42	2,240.00			55792646-400075304Origin MMS 460095	24/01/2023
21,370.23		10.81		Credit Interest	31/01/2023
21,985.69 I		615.46		PC250123-025010657SuperChoice PL 481471	01/02/2023
22,601.15 I		615.46		461471 PC080223-025029606SuperChoice PL 481471	14/02/2023
22,916.15 I		315.00		PC130223-165857961SuperChoice PL 481471	17/02/2023
25,416.15 I		2,500.00		Rent GREEN DJ 128594	20/02/2023
24,516.15 I	900.00			INTERNET TRANSFER INTERNET TRANSFER Funds trns	21/02/2023
23,294.15	1,222.00			INTERNET BILL PAYMNT INTERNET BPAY TAX OFFICE PAYMENTS 004585455690194660	22/02/2023
23,096.15 I	198.00			INTERNET TRANSFER INTERNET TRANSFER INV 212288	22/02/2023
20,856.15 I	2,240.00			56340619-400075304Origin MMS 460095	24/02/2023
20,865.54 I		9.39		Credit Interest	28/02/2023
21,481.00		615.46		PC220223-025043787SuperChoice PL 481471	28/02/2023
22,096.46 I		615.46		PC080323-049921261SuperChoice PL 481471	14/03/2023
24,596.46 I		2,500.00		Rent GREEN DJ 128594	20/03/2023
23,696.46 I	900.00			INTERNET TRANSFER INTERNET TRANSFER Funds trns	21/03/2023
21,420.20	2,276.26			56861837-400075304Origin MMS 460095	24/03/2023
22,035.66 I		615.46		PC220323-049936721SuperChoice PL 481471	28/03/2023
22,045.92 I		10.26		Credit Interest	31/03/2023
22,661.38 I		615.46		PC050423-005230562SuperChoice PL 481471	13/04/2023
22,871.38 I		210.00		PC110423-159541366SuperChoice PL 481471	18/04/2023
25,371.38 I		2,500.00		Rent GREEN DJ 128594	20/04/2023
24,471.38 I	900.00			INTERNET TRANSFER INTERNET TRANSFER Funds trns	21/04/2023
22,151.74	2,319.64			57354930-400075304Origin MMS 460095	24/04/2023
22,767.20		615.46		PC190423-005247767SuperChoice PL 481471	26/04/2023
22,776.76 I		9.56		Credit Interest	28/04/2023
20,854.81	1,921.95			INTERNET BILL PAYMNT INTERNET BPAY TAX OFFICE PAYMENTS 002006392508008721	01/05/2023

Transaction Date	Description	Units	Debit	Credit	Balance
04/05/2023	INTERNET TRANSFER INTERNET			198.00	20,656.81 DI
09/05/2023	TRANSFER GREE0030 PC030523-083982253SuperChoice PL 481471		615.46		21,272.27 D
22/05/2023	Rent GREEN DJ 128594		2,500.00		23,772.27 D
22/05/2023	INTERNET TRANSFER INTERNET TRANSFER Funds trns			900.00	22,872.27 D
23/05/2023	PC170523-084000740SuperChoice PL 481471		615.46		23,487.73 D
24/05/2023	57899067-400075304Origin MMS 460095			2,319.64	21,168.09 D
31/05/2023	Credit Interest		10.63		21,178.72 D
06/06/2023	PC310523-084017258SuperChoice PL 481471		615.46		21,794.18 D
20/06/2023	Rent GREEN DJ 128594		2,500.00		24,294.18 D
20/06/2023	PC140623-081195328SuperChoice PL 481471		615.46		24,909.64 D
21/06/2023	INTERNET TRANSFER INTERNET TRANSFER Funds trns			900.00	24,009.64 D
22/06/2023	INTERNET BILL PAYMNT INTERNET BPAY TAX OFFICE PAYMENTS 004585455690194660			1,259.00	22,750.64 D
22/06/2023	INTERNET TRANSFER INTERNET TRANSFER TAI-26816750			340.00	22,410.64 D
26/06/2023	58466268-400075304Origin MMS 460095			1,995.14	20,415.50 D
27/06/2023	INTERNET TRANSFER INTERNET TRANSFER INV 213090			240.00	20,175.50 E
27/06/2023	INTERNET TRANSFER INTERNET TRANSFER INV 213089			240.00	19,935.50 E
28/06/2023	INTERNET BILL PAYMNT INTERNET BPAY ASIC 2296417794288			290.00	19,645.50 E
28/06/2023	INTERNET BILL PAYMNT INTERNET BPAY ASIC 2296417793116			59.00	19,586.50 E
30/06/2023	Credit Interest		9.80		19,596.30 E
			45,264.03	46,847.19	19,596.30 D
ormation Expe	enses (64000)				
Formation Exp	<u>penses (64000)</u>				
01/07/2022	Opening Balance				1,306.14 D
					1,306.14 D
prrowing Cost					
Borrowing Co					_
01/07/2022	Opening Balance				1,223.63 D
30/06/2023	taking up borrowing costs for year			359.60 <b>359.60</b>	864.03 D 864.03 D
ant and Equip	oment (at written down value) - Unitised (76550)				
CCTV (CCTV					
01/07/2022	- Opening Balance	1.00			7,078.40 D
30/06/2023	Depreciation for the period {2023}			1,769.60	5,308.80 D
30/00/2023		1.00		1,769.60	5,308.80 D
Fit Out Painti	ng (FITPAINT)				,
01/07/2022	Opening Balance	1.00			4,608.92 D
30/06/2023	Depreciation for the period {2023}			115.22	4,493.70 D
	· · · ·	1.00		115.22	4,493.70 D
Heavy Duty A	ir Conditioner (HDAIR)				

Transaction Date	Description	Units	Debit	Credit	Balance
30/06/2023	Depreciation for the period {2023}			345.31	1,963.78 DF
		1.00		345.31	1,963.78 DF
Industrial Fans	<u>s (INDFANS)</u>				
01/07/2022	Opening Balance	1.00			5,630.26 DF
30/06/2023	Depreciation for the period {2023}			1,126.05	4,504.21 DF
		1.00		1,126.05	4,504.21 DF
Office Fit Out	(OFFICE FIT)				
01/07/2022	Opening Balance	1.00			11,583.00 DI
30/06/2023	Depreciation for the period {2023}			289.58	11,293.42 DF
		1.00		289.58	11,293.42 DF
eal Estate Prop					
8/244 New Cle	eveland Road.Tingalpa (Tingalpa8/244)				
01/07/2022	Opening Balance	1.00			514,254.15 DF
30/06/2023	Revaluation - 30/06/2023 @ \$630,000.000000 (Exit) - 1.000000 Units on hand		115,745.85		630,000.00 DF
		1.00	115,745.85		630,000.00 DF
ST Payable/Re	fundable (84000)				
GST Payable/	Refundable (84000)				
01/07/2022	Opening Balance				88.77 DF
20/07/2022	Rent GREEN DJ 128594			227.27	138.50 CI
22/08/2022	Rent GREEN DJ 128594			227.27	365.77 CI
20/09/2022	Rent GREEN DJ 128594			227.27	593.04 CI
29/09/2022	INTERNET BILL PAYMNT INTERNET BPAY TAX OFFICE PAYMENTS 004585455690194660			88.00	681.04 CF
20/10/2022	Rent GREEN DJ 128594			227.27	908.31 CF
21/11/2022	Rent GREEN DJ 128594			227.27	1,135.58 CF
20/12/2022	Rent GREEN DJ 128594			227.27	1,362.85 CI
17/01/2023	INTERNET BILL PAYMNT INTERNET BPAY TAX OFFICE PAYMENTS 004585455690194660		682.00		680.85 CF
20/01/2023	Rent GREEN DJ 128594			227.27	908.12 CF
20/02/2023	Rent GREEN DJ 128594			227.27	1,135.39 CF
22/02/2023	INTERNET BILL PAYMNT INTERNET BPAY TAX OFFICE PAYMENTS 004585455690194660		682.00		453.39 CF
20/03/2023	Rent GREEN DJ 128594			227.27	680.66 CF
20/04/2023	Rent GREEN DJ 128594			227.27	907.93 CF
22/05/2023	Rent GREEN DJ 128594			227.27	1,135.20 CF
20/06/2023	Rent GREEN DJ 128594			227.27	1,362.47 CF
22/06/2023	INTERNET BILL PAYMNT INTERNET BPAY TAX OFFICE PAYMENTS 004585455690194660		682.00		680.47 CF
30/06/2023	rounding			1.53	682.00 CF
			2,046.00	2,816.77	682.00 CF
come Tax Pay	able/Refundable (85000)				
Income Tax Pa	ayable/Refundable (85000)				
01/07/2022	Opening Balance				1,662.95 CF
17/01/2023	INTERNET BILL PAYMNT INTERNET BPAY TAX OFFICE PAYMENTS		613.00		1,049.95 CF

Transaction Date	Description	Units	Debit	Credit	Balance \$
	004585455690194660				
22/02/2023	INTERNET BILL PAYMNT INTERNET BPAY TAX OFFICE PAYMENTS 004585455690194660		540.00		509.95 CR
01/05/2023	INTERNET BILL PAYMNT INTERNET BPAY TAX OFFICE PAYMENTS		1,662.95		1,153.00 DR
22/06/2023	002006392508008721 INTERNET BILL PAYMNT INTERNET BPAY TAX OFFICE PAYMENTS		577.00		1,730.00 DR
30/06/2023	004585455690194660 June payg instalment paid august		577.00		2,307.00 DR
30/06/2023	Create Entries - TFN Credits Adjustment -		9.00		2,316.00 DR
30/06/2023	30/06/2023 Create Entries - Income Tax Expense - 30/06/2023			1,517.70	798.30 DR
			3,978.95	1,517.70	798.30 DR
imited Recours	se Borrowing Arrangements (85500)				
8/244 New Cle	eveland Road, Tingalpa QLD, Australia (8/244)				
25/07/2022	52616280-400075304Origin MMS 460095		1,784.93		1,784.93 DR
24/08/2022	53123970-400075304Origin MMS 460095		1,834.18		3,619.11 DR
26/09/2022	53672039-400075304Origin MMS 460095		1,923.35		5,542.46 DR
24/10/2022	54168130-400075304Origin MMS 460095		2,014.20		7,556.66 DR
24/11/2022	54725211-400075304Origin MMS 460095		2,149.57		9,706.23 DR
28/12/2022	55326497-400075304Origin MMS 460095		2,193.33		11,899.56 DR
24/01/2023	55792646-400075304Origin MMS 460095		2,240.00		14,139.56 DR
24/02/2023	56340619-400075304Origin MMS 460095		2,240.00		16,379.56 DR
24/03/2023	56861837-400075304Origin MMS 460095		2,276.26		18,655.82 DR
24/04/2023	57354930-400075304Origin MMS 460095		2,319.64		20,975.46 DR
24/05/2023	57899067-400075304Origin MMS 460095		2,319.64		23,295.10 DR
26/06/2023	58466268-400075304Origin MMS 460095		1,995.14		25,290.24 DR
30/06/2023	re allocation			25,290.24	0.00 DR
			25,290.24	25,290.24	0.00 DR
Loan - Mortga	<u>ge Mart (MortgageMart)</u>				
01/07/2022	Opening Balance				295,522.21 CR
21/07/2022	INTERNET TRANSFER INTERNET TRANSFER Funds trns		900.00		294,622.21 CR
22/08/2022	INTERNET TRANSFER INTERNET TRANSFER Funds trns		900.00		293,722.21 CR
21/09/2022	INTERNET TRANSFER INTERNET TRANSFER Funds trns		900.00		292,822.21 CR
21/10/2022	INTERNET TRANSFER INTERNET TRANSFER Funds trns		900.00		291,922.21 CR
21/11/2022	INTERNET TRANSFER INTERNET TRANSFER Funds trns		900.00		291,022.21 CR
21/12/2022	INTERNET TRANSFER INTERNET TRANSFER Funds trns		900.00		290,122.21 CR
23/01/2023	INTERNET TRANSFER INTERNET TRANSFER Funds trns		900.00		289,222.21 CR
21/02/2023	INTERNET TRANSFER INTERNET TRANSFER Funds trns		900.00		288,322.21 CR
21/03/2023	INTERNET TRANSFER INTERNET TRANSFER Funds trns		900.00		287,422.21 CR

### As at 30 June 2023

Transaction Date	Description	Units	Debit	Credit	Balance \$
21/04/2023	INTERNET TRANSFER INTERNET TRANSFER Funds trns		900.00		286,522.21 CR
22/05/2023	INTERNET TRANSFER INTERNET TRANSFER Funds trns		900.00		285,622.21 CR
21/06/2023	INTERNET TRANSFER INTERNET TRANSFER Funds trns		900.00		284,722.21 CR
30/06/2023	re allocation	25	,290.24		259,431.97 CR
30/06/2023	taking up fees and interest for year on loan			23,485.43	282,917.40 CR
		36	,090.24	23,485.43	282,917.40 CR
AYG Instalmer	<u>nt Payable (86000)</u>				
PAYG Instalm	ent Payable (86000)				
01/07/2022	Opening Balance				601.00 CR
29/09/2022	INTERNET BILL PAYMNT INTERNET BPAY TAX OFFICE PAYMENTS 004585455690194660		601.00		0.00 DR
30/06/2023	June payg instalment paid august			577.00	577.00 CR
			601.00	577.00	577.00 CR

Total Debits: 404,661.07

Total Credits: 404,661.07

### Green Family Super Fund Statement of Financial Position

As at 30 June 2023

Note	2023	2022
Assets	\$	\$
Investments		
Plant and Equipment (at written down value) - Unitised 2	27,563.91	31,209.67
Real Estate Properties (Australian - Non Residential) 3	630,000.00	514,254.15
Total Investments	657,563.91	545,463.82
Other Assets		
Cash at Bank - NAB	19,596.30	21,179.46
Borrowing Costs	864.03	1,223.63
Formation Expenses	1,306.14	1,306.14
GST Refundable	0.00	88.77
Income Tax Refundable	798.30	0.00
Total Other Assets	22,564.77	23,798.00
Total Assets	680,128.68	569,261.82
Less:		
Liabilities		
GST Payable	682.00	0.00
Income Tax Payable		
-	0.00	1,662.95
PAYG Instalment Payable	0.00 577.00	1,662.95 601.00
-		
PAYG Instalment Payable	577.00	601.00
PAYG Instalment Payable Limited Recourse Borrowing Arrangements	577.00 282,917.40	601.00 295,522.21
PAYG Instalment Payable Limited Recourse Borrowing Arrangements Total Liabilities	577.00 282,917.40 284,176.40	601.00 295,522.21 297,786.16
PAYG Instalment Payable Limited Recourse Borrowing Arrangements Total Liabilities Net assets available to pay benefits	577.00 282,917.40 284,176.40	601.00 295,522.21 297,786.16
PAYG Instalment Payable Limited Recourse Borrowing Arrangements Total Liabilities Net assets available to pay benefits Represented by:	577.00 282,917.40 284,176.40	601.00 295,522.21 297,786.16
PAYG Instalment Payable Limited Recourse Borrowing Arrangements Total Liabilities Net assets available to pay benefits Represented by: Liability for accrued benefits allocated to members' accounts 5, 6	577.00 282,917.40 284,176.40 395,952.28	601.00 295,522.21 297,786.16 271,475.66

The accompanying notes form part of these financial statements.

Refer to compilation report

### Green Family Super Fund Operating Statement

For the year ended 30 June 2023

	Note	2023	2022
		\$	\$
Income			
Investment Income			
Interest Received		106.36	15.74
Property Income	8	27,271.23	27,272.75
Investment Gains			
Changes in Market Values	9	115,745.85	7.00
Contribution Income			
Employer Contributions		15,026.55	13,213.64
Personal Non Concessional		131.12	0.00
Total Income	-	158,281.11	40,509.13
Expenses			
Accountancy Fees		3,472.00	3,820.00
Administration Costs		340.00	290.91
ATO Supervisory Levy		259.00	518.00
Auditor's Remuneration		385.00	385.00
ASIC Fees		349.00	743.00
Bank Charges		395.00	395.00
Depreciation		3,645.76	2,243.56
Property Expenses - Interest on Loans		23,090.43	16,336.76
Property Expenses - Repairs Maintenance		0.00	318.18
Property Expenses - Sundry Expenses		359.60	359.60
	-	32,295.79	25,410.01
Total Expenses	-	32,295.79	25,410.01
Benefits accrued as a result of operations before income tax	-	125,985.32	15,099.12
Income Tax Expense	10	1,508.70	2,263.95
Benefits accrued as a result of operations	-	124,476.62	12,835.17

The accompanying notes form part of these financial statements.

Refer to compilation report

#### **Green Family Super Fund**

### **Fund Summary Report**

As at 30/06/2023

#### **Fund Details**

Date Formed: 01/07/2020 Tax File Number: 639250800 ABN: 58545569019

#### **Postal Address:**

17 Sutton Avenue Sandgate, Queensland 4017 Period: 01/07/2022 - 30/06/2023 Fund Type: SMSF

#### **Physical Address:**

17 Sutton Avenue Sandgate, Queensland 4017

#### Members

Number of Members: 2

Name	Age	Member Accounts	Pension Accounts	Tax File Number	Beneficiary Details
Green, Darryl	56	1	0	489105662	Not Provided
Green, Rebecca	47	1	0	206212654	Not Provided

#### **Fund Relationships**

Relationship Type	Contact
Error -	Error - «item_RelationShips.RelationShipTypeContact» - Variable does
«item_RelationShips.RelationShipType»	not exist
- Variable does not exist	
Error -	Error - «item_RelationShips.RelationShipTypeContact» - Variable does
«item_RelationShips.RelationShipType»	not exist
- Variable does not exist	
Error -	Error - «item_RelationShips.RelationShipTypeContact» - Variable does
«item_RelationShips.RelationShipType»	not exist
- Variable does not exist	
Error -	Error - «item_RelationShips.RelationShipTypeContact» - Variable does
«item_RelationShips.RelationShipType»	not exist
- Variable does not exist	
Error -	Error - «item_RelationShips.RelationShipTypeContact» - Variable does
«item_RelationShips.RelationShipType»	not exist
- Variable does not exist	

### Green Family Super Fund

# Fund Summary Report As at 30/06/2023

Cannot generate Dividend Reconciliation report. ERROR - There is no data. Dividend Reconciliation Report cannot be displayed.

Cannot generate Distribution Reconciliation report. ERROR - There is no data. Distribution Reconciliation Report cannot be displayed.

Cannot generate Realised Capital Gains report. Realised Capital Gains has no data to prepare

Cannot generate Investment Income Comparison report. ERROR - There is no data. Investment Income Comparison cannot be displayed.

Cannot generate Pension Summary report, no pension member accounts available for the report in selected period.