### **Create Entries Report**

For the period 01 July 2022 to 30 June 2023

Total Profit	Amou
Income	379,954.
Less Expense	65,371.
Total Profit	314,583.0
Tax Summary	Amou
Fund Tax Rate	15.00
Total Profit	314,583.0
Less Permanent Differences	232,541.4
Less Timing Differences	0.0
Less Exempt Pension Income	124,838.0
Less Other Non Taxable Income	(62,120.0
Less LIC Deductions	0.0
Add SMSF Non Deductible Expenses	2,961.0
Add Other Non Deductible Expenses	0.0
Add Total Franking/Foreign/TFN/FRW Credits	33,739.7
Less Realised Accounting Capital Gains	0.0
Less Tax Losses Deducted	0.0
Add SMSF Annual Return Rounding	(1.3
Taxable Income	56,023.0
Income Tax on Taxable Income or Loss	8,403.4
Profit/(Loss) Available for Allocation	Amou
Total Available Profit	321,703.
Franking Credits	33,739.
TFN Credits	0.0
Foreign Credits	0.0
FRW Credits	0.
Total	355,442.
Income Tax Expense Available for Allocation	Amou
Income Tax on Taxable Income or Loss	8,403.
	(9.250.0
Member Specific Income Tax	(8,250.0

### Final Segment 1 from 01 July 2022 to 30 June 2023

Pool Name	Unsegregated Pool		
Total Pr			Amount
	Income		379,954.57
	Less Expense		65,371.50
	Total Profit		314,583.07
Create I	Entries Summary		Amount
	Fund Tax Rate		15.00 %
	Total Profit		314,583.07
	Less Permanent Differences		232,541.49
	Less Timing Differences		0.00
	Less Exempt Pension Income		124,840.84
	Less Other Non Taxable Income		(62,120.00)
	Add SMSF Non Deductible Expenses		2,961.38
	Add Other Non Deductible Expenses		0.00
	Add Total Franking/Foreign/TFN/FRW Crec	its	33,739.75
	Less Realised Accounting Capital Gains		0.00
	Less Tax Losses Deducted		0.00
	Add Taxable Income Adjustment		1.13
	Taxable Income		56,023.00
	Income Tax on Taxable Income or Loss		8,403.45
Member	r Weighted Balance Summary	Weighting%	Amount
	Douglas Brian Kelly(KELDOU00001A)	0.57	16,576.78
	Douglas Brian Kelly(KELDOU00002P)	54.39	1,581,052.12
	Denise Maree Kelly(KELDEN00001A)	0.47	13,631.63
	Denise Maree Kelly(KELDEN00006P)	44.57	1,295,586.60
Profit/(L	oss) Available for Allocation		
	Total Available Profit		321,703.07
	Franking Credits		33,739.75
	TFN Credits		0.00
	FRW Credits		0.00
	Total		355,442.82
Allo	ocation to Members	Weighting%	Amount
	Douglas Brian Kelly(KELDOU00001A)	0.57	2,026.02
	Douglas Brian Kelly(KELDOU00002P)	54.39	193,325.36
	Denise Maree Kelly(KELDEN00001A)	0.47	1,670.58
	Denise Maree Kelly(KELDEN00006P)	44.57	158,420.86
Accum	ulation Weighted Balance Summary	Weighting%	Amount
	Douglas Brian Kelly(KELDOU00001A)	54.87	16,576.78
	Douglas Brian Kelly(KELDOU00002P)	0.00	1,581,052.12
	Denise Maree Kelly(KELDEN00001A)	45.13	13,631.63
	Denise Maree Kelly(KELDEN00006P)	0.00	1,295,586.60

Income	Tax Expense Available for Allocation		Amount
	Income Tax on Taxable Income or Loss		8,403.45
	Member Specific Income Tax		(8,250.00)
	Total Income Tax Expense Allocation		153.45
Allo	cation to Members	Weighting%	Amount
	Douglas Brian Kelly(KELDOU00001A)	54.87	84.20
	Douglas Brian Kelly(KELDOU00002P)	0.00	0.00

69.25 0.00

45.13

0.00

#### Calculation of daily member weighted balances

Denise Maree Kelly(KELDEN00001A)

Denise Maree Kelly(KELDEN00006P)

#### Douglas Brian Kelly (KELDOU00001A)

#### Member Balance

01/07/2022	50010	Opening Balance	16,256.58	16,256.58
26/06/2023	52420	Contributions	27,500.00	376.71
26/06/2023	53800	Contributions Tax	(4,125.00)	(56.51)
		Total Amount (Weighted)		16,576.78

### Douglas Brian Kelly (KELDOU00002P)

Member Balance				
01/07/2022	50010	Opening Balance	1,583,625.24	1,583,625.24
17/10/2022	54160	Pensions Paid	(1,670.00)	(1,175.86)
14/06/2023	54160	Pensions Paid	(30,000.00)	(1,397.26)
		Total Amount (Weighted)		1,581,052.12

#### Denise Maree Kelly (KELDEN00001A)

Member Balance				
01/07/2022	50010	Opening Balance	13,311.43	13,311.43
26/06/2023	52420	Contributions	27,500.00	376.71
26/06/2023	53800	Contributions Tax	(4,125.00)	(56.51)
		Total Amount (Weighted)		13,631.63

#### Denise Maree Kelly (KELDEN00006P)

Member Balance

01/07/2022	50010	Opening Balance	1,297,300.71	1,297,300.71
17/10/2022	54160	Pensions Paid	(450.00)	(316.85)
14/06/2023	54160	Pensions Paid	(30,000.00)	(1,397.26)
		Total Amount (Weighted)		1,295,586.60

#### **Calculation of Net Capital Gains**

Capital gains from Unsegregated Pool	0.00
Capital gains from Unsegregated Pool - Collectables	0.00
Capital Gain Adjustment from prior segments	0.00
Realised Notional gains	0.00
Carried forward losses from prior years	64,258.28
Current year capital losses from Unsegregated Pool	0.00
Current year capital losses from Unsegregated Pool - Collectables	0.00
Total CGT Discount Applied	0.00
Capital Gain /(Losses carried forward)	0.00
CGT allocated in prior segments	0.00
Allocations of Net Capital Gains to Pools	
Capital Gain Proportion - Unsegregated Pool (0/0)=100.00%	0.00
Foreign Tax Offset Calculations	
Segment 01 July 2022 to 30 June 2023	
Claimable FTO - Unsegregated Pool	0.00
Claimable FTO	0.00
Total Claimable Foreign Credits for the Year	0.00
Foreign Tax Offset (Label C1)	0.00
Applied/Claimed FTO	0.00
Allocations of Foreign Tax Offset to Members	
Douglas Brian Kelly(KELDOU00001A) - 100.00 %	0.00
Douglas Brian Kelly(KELDOU00002P) - 0.00 %	0.00
Denise Maree Kelly(KELDEN00001A) - 0.00 %	0.00
Denise Maree Kelly(KELDEN00006P) - 0.00 %	0.00
Total Foreign Tax Offset Allocated to Members	0.00

.ast Year	Code	Account Name	Units	Debits ¢	Credits
	23900	Dividends Received		\$	\$
(2,258.73)	23900/AMC.AX	Amcor Limited			2,498.84
(8,906.24)	23900/ANZ.AX	Anz Banking Group			9,467.18
(38,678.87)	23900/BHP.AX	BHP Group Limited			14,886.64
(12,807.25)	23900/CBA.AX	Commonwealth Bank Of Australia.			14,914.20
(1,719.59)	23900/COL.AX	Coles Group			1,860.54
	23900/CPU.AX	Computershare Limited			300.00
(6,031.14)	23900/CSL.AX	CSL Limited			6,766.29
(1,005.00)	23900/HLS.AX	Healius Limited			360.00
	23900/IGO.AX	IGO Limited			285.00
(540.02)	23900/MPL.AX	Medibank Private Limited			564.94
(1,274.70)	23900/MQG.AX	Macquarie Group Limited			1,365.00
(419.25)	23900/NST.AX	Northern Star Resources Ltd			483.75
(757.50)	23900/RHC.AX	Ramsay Health Care			492.50
(230.86)	23900/RMD.AX	Resmed Inc			253.36
(2,394.00)	23900/SHL.AX	Sonic Healthcare Limited			2,570.40
(1,501.69)	23900/STO.AX	Santos Limited			2,563.36
(1,051.20)	23900/TLS.AX	Telstra Corporation			1,116.90
(2,664.42)	23900/WBC.AX	Westpac Banking Corp			2,950.68
	23900/WDS.AX	Woodside Energy Group Ltd			19,328.98
(5,812.30)	23900/WES.AX	Wesfarmers Limited			6,427.72
(2,011.60)	23900/WOW.AX	Woolworths Ltd			2,118.60
(8,352.52)	23900/WPL.AX	Woodside Petroleum Ltd			
	24200	Contributions			
	24200/KELDEN00001A	(Contributions) Kelly, Denise Maree -			27,500.00
	24200/KELDOU00001A	Accumulation (Contributions) Kelly, Douglas Brian - Accumulation			27,500.00
144,860.64	24700	Changes in Market Values of Investments			232,541.49
	25000	Interest Received			
(1,126.88)	25000/00008	Cash at Bank			
	25000/ANZ259050744	Cash at Bank/Bank Overdraft			838.20
2,562.50	30100	Accountancy Fees		2,992.50	
259.00	30400	ATO Supervisory Levy		259.00	
50.00	30901	Bank Charges			

Credits	Debits	Units	Account Name	Code	st Year
\$	\$		Densions Daid	44.000	
			Pensions Paid	41600	
	30,450.00		(Pensions Paid) Kelly, Denise Maree - Pension (Account Based Pension)	41600/KELDEN00006P	13,150.00
	31,670.00		(Pensions Paid) Kelly, Douglas Brian - Pension (Account Based Pension)	41600/KELDOU00002P	16,850.00
25,336.30			Income Tax Expense	48500	(37,873.84)
	339,919.37		Profit/Loss Allocation Account	49000	(40,314.54)
			Opening Balance	50010	
13,311.43			(Opening Balance) Kelly, Denise Maree - Accumulation	50010/KELDEN00001A	(1,328,405.75)
1,297,300.71			(Opening Balance) Kelly, Denise Maree - Pension (Account Based Pension)	50010/KELDEN00006P	
16,256.58			(Opening Balance) Kelly, Douglas Brian - Accumulation	50010/KELDOU00001A	(1,622,402.75)
1,583,625.24			(Opening Balance) Kelly, Douglas Brian - Pension (Account Based Pension)	50010/KELDOU00002P	
			Contributions	52420	
27,500.00			(Contributions) Kelly, Denise Maree - Accumulation	52420/KELDEN00001A	0.00
27,500.00			(Contributions) Kelly, Douglas Brian - Accumulation	52420/KELDOU00001A	0.00
			Share of Profit/(Loss)	53100	
1,670.58			(Share of Profit/(Loss)) Kelly, Denise Maree - Accumulation	53100/KELDEN00001A	46.69
158,420.86			(Share of Profit/(Loss)) Kelly, Denise Maree - Pension (Account Based Pension)	53100/KELDEN00006P	4,522.23
2,026.02			(Share of Profit/(Loss)) Kelly, Douglas Brian - Accumulation	53100/KELDOU00001A	56.83
193,325.36			(Share of Profit/(Loss)) Kelly, Douglas Brian - Pension (Account Based Pension)	53100/KELDOU00002P	5,522.89
			Income Tax	53330	
	69.25		(Income Tax) Kelly, Denise Maree - Accumulation	53330/KELDEN00001A	74.69
	84.20		(Income Tax) Kelly, Douglas Brian - Accumulation	53330/KELDOU00001A	91.21
			Contributions Tax	53800	
	4,125.00		(Contributions Tax) Kelly, Denise Maree - Accumulation	53800/KELDEN00001A	0.00
	4,125.00		(Contributions Tax) Kelly, Douglas Brian - Accumulation	53800/KELDOU00001A	0.00
			Pensions Paid	54160	
	30,450.00		(Pensions Paid) Kelly, Denise Maree - Pension (Account Based Pension)	54160/KELDEN00006P	13,150.00
	31,670.00		(Pensions Paid) Kelly, Douglas Brian - Pension (Account Based Pension)	54160/KELDOU00002P	16,850.00
			Internal Transfers In	56100	
0.00			(Internal Transfers In) Kelly, Denise Maree - Pension (Account Based Pension)	56100/KELDEN00006P	(1,314,972.94)
			(Internal Transfers In) Kelly, Douglas Brian -		(1,605,998.13)

Last Year	Code	Account Name	Units	Debits	Credits
				\$	\$
	57100	Internal Transfers Out			
1,314,972.94	57100/KELDEN00001A	(Internal Transfers Out) Kelly, Denise Maree - Accumulation			0.00
1,605,998.13	57100/KELDOU00001A	(Internal Transfers Out) Kelly, Douglas Brian - Accumulation			0.00
	60400	Bank Accounts			
557,539.58	60400/ANZ259050744	Cash at Bank/Bank Overdraft		556,765.49	
15.41	62500	Dividend Reinvestment - Residual Account			0.00
	62550	Reinvestment Residual Account			
	62550/CBA.AX	Commonwealth Bank Of Australia.		63.00	
655.65	64000	Formation Expenses		655.65	
	77600	Shares in Listed Companies (Australian)			
62,238.00	77600/AMC.AX	Amcor Limited	3,450.0000	51,267.00	
138,172.16	77600/ANZ.AX	Anz Banking Group	6,691.0000	158,643.61	
4,324.00	77600/ATC.AX	Altech Chemicals	94,000.0000	8,178.00	
156,832.50	77600/BHP.AX	BHP Group Limited	3,802.0000	171,051.98	
20,400.00	77600/BMN.AX	Bannerman Energy Ltd	12,000.0000	19,800.00	
317,504.94	77600/CBA.AX	Commonwealth Bank Of Australia.	3,667.0000	367,690.09	
50,206.39	77600/COL.AX	Coles Group	2,819.0000	51,925.98	
	77600/CPU.AX	Computershare Limited	1,000.0000	23,380.00	
538,658.12	77600/CSL.AX	CSL Limited	2,002.0000	555,314.76	
226,757.35	77600/EL8.AX	Elevate Uranium Ltd	1,147,569.0000	355,746.39	
22,020.00	77600/HLS.AX	Healius Limited	6,000.0000	19,080.00	
30.00	77600/HOG.AX	Hawkley Oil & Gas	10,000.0000	30.00	
	77600/IGO.AX	IGO Limited	1,500.0000	22,800.00	
13,500.50	77600/MPL.AX	Medibank Private Limited	4,154.0000	14,622.08	
34,547.10	77600/MQG.AX	Macquarie Group Limited	210.0000	37,300.20	
14,706.00	77600/NST.AX	Northern Star Resources Ltd	2,150.0000	25,972.00	
11,890.00	77600/PDN.AX	Paladin Energy Ltd	20,500.0000	14,965.00	
36,620.00	77600/RHC.AX	Ramsay Health Care	500.0000	28,145.00	
35,293.50	77600/RMD.AX	Resmed Inc	1,150.0000	37,731.50	
83,185.20	77600/SHL.AX	Sonic Healthcare Limited	2,520.0000	89,636.40	
18,150.00	77600/SLR.AX	Silver Lake Resources Limited	15,000.0000	14,475.00	
57,134.00	77600/STO.AX	Santos Limited	7,700.0000	57,904.00	
20,400.00	77600/STX.AX	Strike Energy Limited	80,000.0000	35,200.00	

As at 30 June 2023

Last Year	Code	Account Name	Units	Debits	Credits
				\$	\$
23,177.00	77600/TLS.AX	Telstra Corporation	6,570.0000	28,251.00	
2,117.50	77600/TLSCB.AX	Telstra Corporation	0.0000		0.00
42,939.00	77600/WBC.AX	Westpac Banking Corp	2,202.0000	46,990.68	
142,070.08	77600/WDS.AX	Woodside Energy Group Ltd	5,149.0000	177,331.56	
143,290.29	77600/WES.AX	Wesfarmers Limited	3,419.0000	168,693.46	
76,184.00	77600/WOW.AX	Woolworths Ltd	2,140.0000	85,022.20	
21,874.08	77600/WPL.AX	Woodside Petroleum Ltd	0.0000		0.00
187.50	84000	GST Payable/Refundable			0.00
37,874.11	85000	Income Tax Payable/Refundable		25,781.30	
				3,726,227.65	3,726,227.65

Current Year Profit/(Loss): 314,583.07

Transaction Date	Description	Units	Debit	Credit	Balance \$
Dividends Recei	ved (23900)				
Amcor Limited	(AMC.AX)				
28/09/2022	Div - AMC			595.47	595.47 CR
13/12/2022	Div - AMC			670.68	1,266.15 CR
21/03/2023	Div - AMC			596.85	1,863.00 CR
20/06/2023	Div - AMC			635.84	2,498.84 CR
				2,498.84	2,498.84 CR
Anz Banking G	Group (ANZ.AX)				
01/07/2022	Div - ANZ			4,515.84	4,515.84 CR
15/12/2022	Div - ANZ			4,951.34	9,467.18 CR
				9,467.18	9,467.18 CR
BHP Group Lir	<u>mited (BHP.AX)</u>				
23/09/2022	Div - BHP			9,702.09	9,702.09 CR
30/03/2023	Div - BHP			5,184.55	14,886.64 CR
				14,886.64	14,886.64 CR
Commonwealt	h Bank Of Australia. (CBA.AX)				
29/09/2022	Div Reinvest - CBA			7,146.30	7,146.30 CR
29/09/2022	Div Reinvest - CBA			231.00	7,377.30 CR
30/03/2023	Div Reinvest - CBA			7,536.90	14,914.20 CR
				14,914.20	14,914.20 CR
Coles Group (0	COL AX)			· · · · · · · · · · · · · · · · · · ·	
28/09/2022	Div - COL			845.70	845.70 CR
30/03/2023	Div - COL			1,014.84	1,860.54 CR
				1,860.54	1,860.54 CR
Computershar	e Limited (CPU.AX)			· ·	
21/03/2023	Div - CPU			300.00	300.00 CR
, 00, _0_0	2			300.00	300.00 CR
CSL Limited (C	CSL AX)				
05/10/2022	Div - CSL			3,520.13	3,520.13 CR
05/04/2023	Div - CSL			3,246.16	6,766.29 CR
00/04/2020				6,766.29	6,766.29 CR
Healius Limited				0,100120	0,100120 011
03/10/2022	Div - HLS			360.00	360.00 CR
03/10/2022				360.00	360.00 CR
				300.00	300.00 CN
IGO Limited (I				75.00	
13/01/2023 31/03/2023	Div - IGO			75.00	75.00 CR
31/03/2023	Div - IGO			210.00 285.00	285.00 CR 285.00 CR
				203.00	203.00 CK
	ate Limited (MPL.AX)				
29/09/2022	Div - MPL			303.24	303.24 CR
22/03/2023	Div - MPL			261.70	564.94 CR
				564.94	564.94 CR
	bup Limited (MQG.AX)				
04/07/2022	Div - MQG			735.00	735.00 CR
13/12/2022	Div - MQG 11:37			630.00	1,365.00 CR

As at 30 June 2023

Transaction Date	Description	Units	Debit	Credit	Balance
				1,365.00	1,365.00 C
Northern Star	Resources Ltd (NST.AX)				
29/09/2022	Div - NST			247.25	247.25 C
29/03/2023	Div - NST			236.50	483.75 C
				483.75	483.75 C
Ramsay Healt	th Care (RHC.AX)				
29/09/2022	Div - RHC			242.50	242.50 C
30/03/2023	Div - RHC			250.00	492.50 C
				492.50	492.50 C
Resmed Inc (F	RMD.AX)				
21/09/2022	Div - RMD			62.20	62.20 C
15/12/2022	Div - RMD			64.99	127.19 CI
16/03/2023	Div - RMD			62.00	189.19 CI
15/06/2023	Div - RMD			64.17	253.36 CI
				253.36	253.36 CI
Sonic Healthc	are Limited (SHL.AX)				
21/09/2022	Div - SHL			1,512.00	1,512.00 CI
22/03/2023	Div - SHL			1,058.40	2,570.40 CI
				2,570.40	2,570.40 CI
Santos Limited	d (STO.AX)				
21/09/2022	Div - STO			841.37	841.37 C
29/03/2023	Div - STO			1,721.99	2,563.36 CI
				2,563.36	2,563.36 C
Telstra Corpor	ration (TLS.AX)				
21/09/2022	Div - TLS			558.45	558.45 C
31/03/2023	Div - TLS			558.45	1,116.90 CI
				1,116.90	1,116.90 CF
Westpac Bank	king Corp (WBC.AX)				
20/12/2022	Div - WBC			1,409.28	1,409.28 CI
27/06/2023	Div - WBC			1,541.40	2,950.68 CI
				2,950.68	2,950.68 CI
Woodside Ene	ergy Group Ltd (WDS.AX)				
06/10/2022	Div - WDS			8,235.98	8,235.98 CI
05/04/2023	Div - WDS			11,093.00	19,328.98 CI
				19,328.98	19,328.98 CI
Wesfarmers L	imited (WES.AX)				
06/10/2022	Div - WES			3,419.00	3,419.00 CF
28/03/2023	Div - WES			3,008.72	6,427.72 CI
				6,427.72	6,427.72 Cl
Woolworths Lt	td (WOW.AX)				
27/09/2022	Div - WOW			1,134.20	1,134.20 Cl
13/04/2023	Div - WOW			984.40	2,118.60 CF
				2,118.60	2,118.60 CF

### Contributions (24200)

(Contributions) Kelly, Denise Maree - Accumulation (KELDEN00001A)

Transaction Date	Description	Units	Debit	Credit	Balance
26/06/2023	Contribution - DB & DM			27,500.00	27,500.00 CF
				27,500.00	27,500.00 C
(Contributions)	<u>) Kelly, Douglas Brian - Accumulation (KELDOU00001A)</u>	1			
26/06/2023	Contribution - DB & DM			27,500.00	27,500.00 C
				27,500.00	27,500.00 C
anges in Marl	<u>ket Values of Investments (24700)</u>				
Changes in Ma	arket Values of Investments (24700)				
01/07/2022	Amend Dividend Reinvestment Account			57.69	57.69 CI
30/06/2023	Rounding		0.27		57.42 CI
30/06/2023	Revaluation - 30/06/2023 @ \$21.340000 (Custom) - 2,202.000000 Units on hand (WBC.AX)			4,051.68	4,109.10 CF
30/06/2023	(WDC.AA) Revaluation - 30/06/2023 @ \$277.380000 (System Price) - 2,002.000000 Units on hand (CSL.AX)			16,656.64	20,765.74 CF
30/06/2023	(System Price) - 6,570.000000 Units on hand (TLS.AX)			2,599.00	23,364.74 CF
30/06/2023	(120.7X) Revaluation - 30/06/2023 @ \$35.570000 (System Price) - 2,520.000000 Units on hand (SHLAX)			6,451.20	29,815.94 CF
30/06/2023	Revaluation - 30/06/2023 @ \$7.520000 (System Price) - 7,700.000000 Units on hand (STO.AX)			770.00	30,585.94 CF
30/06/2023	Revaluation - 30/06/2023 @ \$23.380000 (System Price) - 1,000.000000 Units on hand (CPU.AX)		1,387.39		29,198.55 CF
30/06/2023	Revaluation - 30/06/2023 @ \$18.420000 (System Price) - 2,819.000000 Units on hand (COL.AX)			1,719.59	30,918.14 CI
30/06/2023	Revaluation - 30/06/2023 @ \$0.087000 (System Price) - 94,000.000000 Units on hand (ATC.AX)			3,854.00	34,772.14 CI
30/06/2023	Revaluation - 30/06/2023 @ \$14.860000 (System Price) - 3,450.000000 Units on hand (AMC.AX)		10,971.00		23,801.14 CF
30/06/2023	Revaluation - 30/06/2023 @ \$0.310000 (System Price) - 1,147,569.000000 Units on hand (EL8.AX)			76,357.44	100,158.58 CF
30/06/2023	Revaluation - 30/06/2023 @ \$0.000000 - 0.000000 Units on hand (TLSCB.AX)			357.50	100,516.08 C
30/06/2023	Revaluation - 30/06/2023 @ \$49.340000 (Custom) - 3,419.000000 Units on hand (WES.AX)			25,403.17	125,919.25 CF
30/06/2023	Revaluation - 30/06/2023 @ \$177.620000 (System Price) - 210.000000 Units on hand (MQG.AX)			2,753.10	128,672.35 CF
30/06/2023	Revaluation - 30/06/2023 @ \$32.810000 (System Price) - 1,150.000000 Units on hand (RMD.AX)			2,438.00	131,110.35 CI
30/06/2023	Revaluation - 30/06/2023 @ \$0.730000 (System Price) - 20,500.000000 Units on hand (PDN.AX)			3,075.00	134,185.35 CI
30/06/2023	Revaluation - 30/06/2023 @ \$34.440000 (System Price) - 5,149.000000 Units on hand (WDS.AX)			14,816.36	149,001.71 CI
30/06/2023	Revaluation - 30/06/2023 @ \$100.270000 (Custom) - 3,667.000000 Units on hand (CBA.AX)			35,260.85	184,262.56 CI
30/06/2023	Revaluation - 30/06/2023 @ \$56.290000 (System Price) - 500.000000 Units on hand (RHC.AX)		8,475.00		175,787.56 CF
30/06/2023	Revaluation - 30/06/2023 @ \$39.730000 (System Price) - 2,140.000000 Units on hand (WOW.AX)			8,838.20	184,625.76 CF

### As at 30 June 2023

Transaction Date	Description	Units	Debit	Credit	Balance \$
30/06/2023	Revaluation - 30/06/2023 @ \$44.990000 (Custom) - 3,802.000000 Units on hand (BHP.AX)			14,219.48	198,845.24 CR
30/06/2023	Revaluation - 30/06/2023 @ \$0.965000 (System Price) - 15,000.000000 Units on hand (SLR.AX)		3,675.00		195,170.24 CR
30/06/2023	Revaluation - 30/06/2023 @ \$3.520000 (Custom) - 4,154.000000 Units on hand (MPL.AX)			1,121.58	196,291.82 CR
30/06/2023	Revaluation - 30/06/2023 @ \$3.180000 (System Price) - 6,000.000000 Units on hand (HLS.AX)		2,940.00		193,351.82 CR
30/06/2023	Revaluation - 30/06/2023 @ \$0.440000 (System Price) - 80,000.000000 Units on hand (STX.AX)			14,800.00	208,151.82 CR
30/06/2023	Revaluation - 30/06/2023 @ \$1.650000 (System Price) - 12,000.000000 Units on hand (BMN.AX)		600.00		207,551.82 CR
30/06/2023	Revaluation - 30/06/2023 @ \$12.080000 (System Price) - 2,150.000000 Units on hand (NST.AX)			11,266.00	218,817.82 CR
30/06/2023	Revaluation - 30/06/2023 @ \$23.710000 (System Price) - 6,691.000000 Units on hand (ANZ.AX)			12,552.35	231,370.17 CR
30/06/2023	Revaluation - 30/06/2023 @ \$15.200000 (System Price) - 1,500.000000 Units on hand (IGO.AX)			2,600.28	233,970.45 CR
30/06/2023	Revaluation - 30/06/2023 @ \$0.000000 - 0.000000 Units on hand (WPL.AX)		1,428.96		232,541.49 CR
			29,477.62	262,019.11	232,541.49 CR

### Interest Received (25000)

### Cash at Bank/Bank Overdraft (ANZ259050744)

		838.20	838.20 CR
30/06/2023	Interest	63.80	838.20 CR
31/05/2023	Interest	83.00	774.40 CR
28/04/2023	Interest	70.07	691.40 CR
31/03/2023	Interest	74.33	621.33 CR
28/02/2023	Interest	66.98	547.00 CR
31/01/2023	Interest	71.75	480.02 CR
30/12/2022	Interest	66.84	408.27 CR
30/11/2022	Interest	66.50	341.43 CR
31/10/2022	Interest	68.50	274.93 CR
30/09/2022	Interest	63.66	206.43 CR
31/08/2022	Interest	75.74	142.77 CR
29/07/2022	Interest	67.03	67.03 CR

### Accountancy Fees (30100)

		2,992.50	2,992.50 DR
19/12/2022	Accounting Fee	2,805.00	2,992.50 DR
01/07/2022	Amend GST Error - FY22	187.50	187.50 DR
Accountancy	<u>Fees (30100)</u>		

### ATO Supervisory Levy (30400)

ATO Supervisory Levy (30400)		
30/01/2023 I/Tax - 2022	259.00	259.00 DR
—	259.00	259.00 DR

#### Pensions Paid (41600)

### As at 30 June 2023

Transaction Date	Description	Units Debit	Credit	Balance
(Pensions Pai	d) Kelly, Denise Maree - Pension (Account Based Pens	on) (KELDEN00006P)		
17/10/2022	Pension - DW & DM	450.00		450.00 DF
14/06/2023	Pension - DB & DM	30,000.00		30,450.00 DI
		30,450.00		30,450.00 DI
(Pensions Pai	d) Kelly, Douglas Brian - Pension (Account Based Pens	ion) (KELDOU00002P)		
17/10/2022	Pension - DW & DM	1,670.00		1,670.00 DF
14/06/2023	Pension - DB & DM	30,000.00		31,670.00 DF
		31,670.00		31,670.00 DI
come Tax Exp	ense (48500)			
Income Tax F	xpense (48500)			
30/06/2023	Create Entries - Franking Credits Adjustment -		33,739.75	33,739.75 CF
	30/06/2023			·
30/06/2023	Create Entries - Income Tax Expense - 30/06/2023	8,403.45		25,336.30 CF
		8,403.45	33,739.75	25,336.30 CF
ofit/Loss Allo	cation Account (49000)			
Profit/Loss Alle	ocation Account (49000)			
01/07/2022	Profit/Loss Allocation - 01/07/2022		70.90	70.90 CF
01/07/2022	Profit/Loss Allocation - 01/07/2022		86.32	157.22 CI
01/07/2022	Profit/Loss Allocation - 01/07/2022		6,869.86	7,027.08 C
01/07/2022	Profit/Loss Allocation - 01/07/2022		8,386.57	15,413.65 C
01/07/2022	Profit/Loss Allocation - 01/07/2022		0.03	15,413.68 CI
01/07/2022	Profit/Loss Allocation - 01/07/2022		0.03	15,413.71 CF
01/07/2022	Profit/Loss Allocation - 01/07/2022		2.46	15,416.17 CF
01/07/2022	Profit/Loss Allocation - 01/07/2022		2.98	15,419.15 CF
17/10/2022	System Member Journals		450.00	15,869.15 CF
17/10/2022	System Member Journals		1,670.00	17,539.15 CF
14/06/2023	System Member Journals		30,000.00	47,539.15 CF
14/06/2023	System Member Journals		30,000.00	77,539.15 CF
26/06/2023	System Member Journals	23,375.00		54,164.15 CF
26/06/2023	System Member Journals	23,375.00		30,789.15 CI
30/06/2023	Create Entries - Profit/Loss Allocation - 30/06/2023	2,112.37		28,676.78 CF
30/06/2023	Create Entries - Profit/Loss Allocation - 30/06/2023	201,714.91		173,038.13 DF
30/06/2023	Create Entries - Profit/Loss Allocation - 30/06/2023	1,741.51		174,779.64 DF
30/06/2023	Create Entries - Profit/Loss Allocation - 30/06/2023	165,293.18		340,072.82 DF
30/06/2023	Create Entries - Income Tax Expense Allocation - 30/06/2023		84.20	339,988.62 DF
30/06/2023	Create Entries - Income Tax Expense Allocation - 30/06/2023		69.25	339,919.37 DF
		417,611.97	77,692.60	339,919.37 DF
pening Balanc	e (50010)			
_	nce) Kelly, Denise Maree - Accumulation (KELDEN000	<u>01A)</u>		
01/07/2022	Opening Balance			1,328,405.75 CF

		1,315,094.32	13,311.43 CR
01/07/2022	Close Period Journal	1,315,094.32	13,311.43 CR
01/07/2022	Opening Balance		1,328,405.75 CR

(Opening Balance) Kelly, Denise Maree - Pension (Account Based Pension) (KELDEN00006P)

Transaction Date	Description	Units De	bit Credit	Balance
01/07/2022	Close Period Journal		1,297,300.71	1,297,300.71 C
	-		1,297,300.71	1,297,300.71 C
(Opening Bala	nce) Kelly, Douglas Brian - Accumulation (KELDC	<u>DU00001A)</u>		
01/07/2022	Opening Balance			1,622,402.75 C
01/07/2022	Close Period Journal	1,606,146.	17	16,256.58 C
	-	1,606,146.	17	16,256.58 C
(Opening Bala	nce) Kelly, Douglas Brian - Pension (Account Bas	sed Pension) (KELDOU00002P)		
01/07/2022	Close Period Journal		1,583,625.24	1,583,625.24 C
	-		1,583,625.24	1,583,625.24 C
ontributions (5	-			
-	) Kelly, Denise Maree - Accumulation (KELDEN00	00014)		
26/06/2023	System Member Journals		27,500.00	27,500.00 C
20/00/2023			27,500.00	27,500.00 C
(O a ratella set) as a		0004.4)	21,500.00	21,300.00 C
	) Kelly, Douglas Brian - Accumulation (KELDOU0	<u>uuu i A)</u>	07 500 00	07 F00 00 0
26/06/2023	System Member Journals		27,500.00	27,500.00 C
	-		27,500.00	27,500.00 C
hare of Profit/(	<u>Loss) (53100)</u>			
(Share of Profi	it/(Loss)) Kelly, Denise Maree - Accumulation (KE	LDEN00001A)		
01/07/2022	Opening Balance			46.69 D
01/07/2022	Close Period Journal		46.69	0.00 D
01/07/2022	Profit/Loss Allocation - 01/07/2022	70.	90	70.90 D
01/07/2022	Profit/Loss Allocation - 01/07/2022	0.	03	70.93 D
30/06/2023	Create Entries - Profit/Loss Allocation - 30/06/2023	70.	1,741.51 93 1,788.20	1,670.58 C
(Chana of Duof)			55 1,700.20	1,070.50 C
•	it/(Loss)) Kelly, Denise Maree - Pension (Account	Based Pension) (KELDEN00006P)		
01/07/2022	Opening Balance		4 500 00	4,522.23 D
01/07/2022	Close Period Journal	0.000	4,522.23	0.00 D
01/07/2022	Profit/Loss Allocation - 01/07/2022	6,869.		6,869.86 D
01/07/2022	Profit/Loss Allocation - 01/07/2022	2.	46	6,872.32 D
30/06/2023	Create Entries - Profit/Loss Allocation - 30/06/2023		165,293.18	158,420.86 C
		6,872.	32 169,815.41	158,420.86 C
(Share of Profi	it/(Loss)) Kelly, Douglas Brian - Accumulation (KE	LDOU00001A)		
01/07/2022	Opening Balance			56.83 D
01/07/2022	Close Period Journal		56.83	0.00 D
01/07/2022	Profit/Loss Allocation - 01/07/2022	86.	32	86.32 D
01/07/2022	Profit/Loss Allocation - 01/07/2022	0.	03	86.35 D
30/06/2023	Create Entries - Profit/Loss Allocation -		2,112.37	2,026.02 C
	30/06/2023	86.	35 2,169.20	2,026.02 C
(Chana of Duof)			2,103.20	2,020.02 0
	it/(Loss)) Kelly, Douglas Brian - Pension (Account	Dased Fension) (NELDOUUUU2P)		
01/07/2022	Opening Balance		E 500.00	5,522.89 D
01/07/2022	Close Period Journal	0.000	5,522.89	0.00 D
01/07/2022	Profit/Loss Allocation - 01/07/2022	8,386.		8,386.57 D
01/07/2022	Profit/Loss Allocation - 01/07/2022	2.	98	8,389.55 D
30/06/2023	Create Entries - Profit/Loss Allocation - 30/06/2023		201,714.91	193,325.36 C

Transaction Date	Description	Units Debit	Credit	Balance
		8,389.55	207,237.80	193,325.36 CF
ncome Tax (53	<u>330)</u>			
(Income Tax)	Kelly, Denise Maree - Accumulation (KELDEN	<u>100001A)</u>		
01/07/2022	Opening Balance			74.69 DF
01/07/2022	Close Period Journal		74.69	0.00 DF
30/06/2023	Create Entries - Income Tax Expense Allocation - 30/06/2023	69.25		69.25 DF
		69.25	74.69	69.25 DR
<u>(Income Tax)</u>	Kelly, Douglas Brian - Accumulation (KELDOL	<u>J00001A)</u>		
01/07/2022	Opening Balance			91.21 DR
01/07/2022	Close Period Journal		91.21	0.00 DR
30/06/2023	Create Entries - Income Tax Expense Allocation - 30/06/2023	84.20	04.04	84.20 DR
Contributions T		84.20	91.21	84.20 DR
Contributions T				
	s Tax) Kelly, Denise Maree - Accumulation (KE			
26/06/2023	System Member Journals	4,125.00		4,125.00 DR
		4,125.00		4,125.00 DR
(Contributions	Tax) Kelly, Douglas Brian - Accumulation (KE	<u>LDOU00001A)</u>		
26/06/2023	System Member Journals	4,125.00		4,125.00 DF
		4,125.00		4,125.00 DR
Pensions Paid (	<u>(54160)</u>			
(Pensions Pai	d) Kelly, Denise Maree - Pension (Account Ba	sed Pension) (KELDEN00006P)		
01/07/2022	Opening Balance			13,150.00 DR
01/07/2022	Close Period Journal		13,150.00	0.00 DR
17/10/2022	System Member Journals	450.00		450.00 DR
14/06/2023	System Member Journals	30,000.00		30,450.00 DR
		30,450.00	13,150.00	30,450.00 DR
(Pensions Pai	d) Kelly, Douglas Brian - Pension (Account Ba	sed Pension) (KELDOU00002P)		
01/07/2022	Opening Balance			16,850.00 DR
01/07/2022	Close Period Journal		16,850.00	0.00 DR
17/10/2022	System Member Journals	1,670.00		1,670.00 DR
14/06/2023	System Member Journals	30,000.00		31,670.00 DR
	-,	31,670.00	16,850.00	31,670.00 DR
Internal Transfe	ars In (56100)		· ·	· ·
		int Record Repaired (KELDEN00006D)		
	sfers In) Kelly, Denise Maree - Pension (Accou	In based Pension) (RELDEN00000P)		4 04 4 070 04 05
01/07/2022	Opening Balance	4 04 4 070 04		1,314,972.94 CR
01/07/2022	Close Period Journal	1,314,972.94 		0.00 DR
(Internal Trans	<u>sfers In) Kelly, Douglas Brian - Pension (Accou</u>			
01/07/2022	Opening Balance			1,605,998.13 CR
01/07/2022	Close Period Journal	1,605,998.13		0.00 DR
01/01/2022		1,605,998.13		0.00 DR
Internal Transfe	ers Out (57100)			
	sfers Out) Kelly, Denise Maree - Accumulation	(KELDEN00001A)		
01/07/2022	Opening Balance	(=- <b>/=</b>		1,314,972.94 DR
	41:37			.,

Balance	Credit	Debit	Units	Description	Transaction Date
0.00 E	1,314,972.94			Close Period Journal	01/07/2022
0.00 [	1,314,972.94				
			_DOU00001A)	fers Out) Kelly, Douglas Brian - Accumulation (KELD	(Internal Trans
1,605,998.13 E				Opening Balance	01/07/2022
0.00 E	1,605,998.13			Close Period Journal	01/07/2022
0.00 [	1,605,998.13				
				(60400)	ank Accounts
				Bank Overdraft (ANZ259050744)	Cash at Bank/
557,539.58 E				Opening Balance	01/07/2022
562,055.42 E		4,515.84		Div - ANZ	01/07/2022
562,790.42 E		735.00		Div - MQG	04/07/2022
562,721.42 E	69.00			PAYGI - Jun22	14/07/2022
562,788.45 E		67.03		Interest	29/07/2022
554,869.35 E	7,919.10			Buy - ANZ	15/08/2022
554,945.09 E		75.74		Interest	31/08/2022
509,977.98 E	44,967.11			BUY - CPU & IGO	02/09/2022
510,040.18 E		62.20		Div - RMD	21/09/2022
510,598.63 E		558.45		Div - TLS	21/09/2022
511,440.00 E		841.37		Div - STO	21/09/2022
512,952.00 E		1,512.00		Div - SHL	21/09/2022
522,654.09 E		9,702.09		Div - BHP	23/09/2022
523,788.29 E		1,134.20		Div - WOW	27/09/2022
524,383.76 E		595.47		Div - AMC	28/09/2022
525,229.46 E		845.70		Div - COL	28/09/2022
525,476.71 E		247.25		Div - NST	29/09/2022
525,779.95 E		303.24		Div - MPL	29/09/2022
526,022.45 E		242.50		Div - RHC	29/09/2022
526,086.11 E		63.66		Interest	30/09/2022
526,446.11 E		360.00		Div - HLS	03/10/2022
529,966.24 E		3,520.13		Div - CSL	05/10/2022
533,385.24 E		3,419.00		Div - WES	06/10/2022
541,621.22 E		8,235.98		Div - WDS	06/10/2022
541,408.22 E	213.00	-,		PAYGI - Sep22	17/10/2022
539,288.22 E	2,120.00			Pension - DW & DM	17/10/2022
539,356.72 E	_,0.00	68.50		Interest	31/10/2022
539,423.22 E		66.50		Interest	30/11/2022
540,053.22 E		630.00		Div - MQG	13/12/2022
540,723.90 E		670.68		Div - AMC	13/12/2022
540,788.89 E		64.99		Div - RMD	15/12/2022
545,740.23 E		4,951.34		Div - ANZ	15/12/2022
542,935.23 E	2,805.00	.,		Accounting Fee	19/12/2022
544,344.51 E	_,000.00	1,409.28		Div - WBC	20/12/2022
544,411.35 E		66.84		Interest	30/12/2022
544,486.35 E		75.00		Div - IGO	13/01/2023
582,170.19 E		37,683.84		I/Tax - 2022	30/01/2023
582,170.19 E		71.75		Interest	31/01/2023
582,009.94 E	232.00	11.10		PAYGI - Dec22	14/02/2023

Transaction Date	Description	Units	Debit	Credit	Balance \$
28/02/2023	Interest		66.98		582,076.92 DR
16/03/2023	Div - RMD		62.00		582,138.92 DR
21/03/2023	Div - CPU		300.00		582,438.92 DR
21/03/2023	Div - AMC		596.85		583,035.77 DR
22/03/2023	Div - MPL		261.70		583,297.47 DR
22/03/2023	Div - SHL		1,058.40		584,355.87 DR
28/03/2023	Div - WES		3,008.72		587,364.59 DR
29/03/2023	Div - NST		236.50		587,601.09 DR
29/03/2023	Div - STO		1,721.99		589,323.08 DR
30/03/2023	Div - COL		1,014.84		590,337.92 DR
30/03/2023	Div - BHP		5,184.55		595,522.47 DR
30/03/2023	Div - RHC		250.00		595,772.47 DR
31/03/2023	Div - IGO		210.00		595,982.47 DR
31/03/2023	Div - TLS		558.45		596,540.92 DR
31/03/2023	Interest		74.33		596,615.25 DR
05/04/2023	Div - CSL		3,246.16		599,861.41 DR
05/04/2023	Div - WDS		11,093.00		610,954.41 DR
13/04/2023	Div - WOW		984.40		611,938.81 DR
28/04/2023	Interest		70.07		612,008.88 DR
31/05/2023	Interest		83.00		612,091.88 DR
14/06/2023	Pension - DB & DM			60,000.00	552,091.88 DR
15/06/2023	Div - RMD		64.17		552,156.05 DR
15/06/2023	Options - EL8			40,000.00	512,156.05 DR
16/06/2023	Options - EL8			12,631.60	499,524.45 DR
20/06/2023	Div - AMC		635.84		500,160.29 DR
26/06/2023	Contribution - DB & DM		55,000.00		555,160.29 DR
27/06/2023	Div - WBC		1,541.40		556,701.69 DR
30/06/2023	Interest		63.80		556,765.49 DR
			170,182.72	170,956.81	556,765.49 DR
Dividend Reinve	estment - Residual Account (62500)				
Dividend Rein	vestment - Residual Account (62500)				
01/07/2022	Opening Balance				15.41 DR
01/07/2022	Amend Dividend Reinvestment Account			15.41	0.00 DR
				15.41	0.00 DR
Reinvestment R	esidual Account (62550)				
<u>Commonweal</u>	th Bank Of Australia. (CBA.AX)				
01/07/2022	Amend Dividend Reinvestment Account		15.41		15.41 DR
01/07/2022	Amend Dividend Reinvestment Account		57.69		73.10 DR
29/09/2022	Div Reinvest - CBA		9.74		82.84 DR
29/09/2022	Div Reinvest - CBA		38.12		120.96 DR
30/03/2023	Div Reinvest - CBA			57.96	63.00 DR
			120.96	57.96	63.00 DR
Formation Expe	enses (64000)				
Formation Exp	<u>benses (64000)</u>				
01/07/2022	Opening Balance				655.65 DR
					655.65 DR

Transaction Date	Description	Units	Debit	Credit	Balance
nares in Listed	l Companies (Australian) (77600)				
Amcor Limited	L (AMC.AX)				
01/07/2022	Opening Balance	3,450.00			62,238.00 DI
30/06/2023	Revaluation - 30/06/2023 @ \$14.860000 (System Price) - 3,450.000000 Units on hand			10,971.00	51,267.00 DF
		3,450.00		10,971.00	51,267.00 DI
Anz Banking C	Group (ANZ.AX)				
01/07/2022	Opening Balance	6,272.00			138,172.16 D
15/08/2022	Buy - ANZ	419.00	7,919.10		146,091.26 DI
30/06/2023	Revaluation - 30/06/2023 @ \$23.710000 (System Price) - 6,691.000000 Units on hand		12,552.35		158,643.61 DI
		6,691.00	20,471.45		158,643.61 DI
Altech Chemic	cals (ATC.AX)				
01/07/2022	Opening Balance	94,000.00			4,324.00 DF
30/06/2023	Revaluation - 30/06/2023 @ \$0.087000 (System Price) - 94,000.000000 Units on hand		3,854.00		8,178.00 DF
		94,000.00	3,854.00		8,178.00 DI
BHP Group Li	mited (BHP.AX)				
01/07/2022	Opening Balance	3,802.00			156,832.50 DI
30/06/2023	Revaluation - 30/06/2023 @ \$44.990000 (Custom) - 3,802.000000 Units on hand		14,219.48		171,051.98 DI
		3,802.00	14,219.48		171,051.98 DI
Bannerman Ei	<u>nergy Ltd (BMN.AX)</u>				
01/07/2022	Opening Balance	120,000.00			20,400.00 DF
21/07/2022	1 for 10 share consolidation of BMN.AX	(108,000.00)			20,400.00 DI
30/06/2023	Revaluation - 30/06/2023 @ \$1.650000 (System Price) - 12,000.000000 Units on hand			600.00	19,800.00 DF
		12,000.00	0.00	600.00	19,800.00 DF
Commonwealt	th Bank Of Australia. (CBA.AX)				
01/07/2022	Opening Balance	3,513.00			317,504.94 DF
29/09/2022	Div Reinvest - CBA	74.00	7,136.56		324,641.50 DF
29/09/2022	Div Reinvest - CBA	2.00	192.88		324,834.38 DF
30/03/2023	Div Reinvest - CBA	78.00	7,594.86		332,429.24 DF
30/06/2023	Revaluation - 30/06/2023 @ \$100.270000 (Custom) - 3,667.000000 Units on hand		35,260.85		367,690.09 DF
		3,667.00	50,185.15		367,690.09 DF
Coles Group (	COL.AX)				
01/07/2022	Opening Balance	2,819.00			50,206.39 DF
30/06/2023	Revaluation - 30/06/2023 @ \$18.420000 (System Price) - 2,819.000000 Units on hand		1,719.59		51,925.98 DF
		2,819.00	1,719.59		51,925.98 DF
Computershar	e Limited (CPU.AX)				
<u>oompatoron</u> ai	BUY - CPU & IGO	1,000.00	24,767.39		24,767.39 DF
02/09/2022		,	,		,
	Revaluation - 30/06/2023 @ \$23.380000 (System Price) - 1,000.000000 Units on hand			1,387.39	23,380.00 DF

Transaction Date	Description	Units	Debit	Credit	Balance
CSL Limited (	CSL.AX)				
01/07/2022	Opening Balance	2,002.00			538,658.12 DI
30/06/2023	Revaluation - 30/06/2023 @ \$277.380000 (System Price) - 2,002.000000 Units on hand		16,656.64		555,314.76 DI
		2,002.00	16,656.64		555,314.76 DI
Elevate Uranii	um Ltd (EL8.AX)				
01/07/2022	Opening Balance	621,253.00			226,757.35 DF
15/06/2023	Options - EL8	400,000.00	40,000.00		266,757.35 DI
16/06/2023	Options - EL8	126,316.00	12,631.60		279,388.95 DF
30/06/2023	Revaluation - 30/06/2023 @ \$0.310000 (System Price) - 1,147,569.000000 Units on hand		76,357.44		355,746.39 DF
		1,147,569.00	128,989.04		355,746.39 DF
Healius Limite	ed (HLS.AX)				
01/07/2022	Opening Balance	6,000.00			22,020.00 DF
30/06/2023	Revaluation - 30/06/2023 @ \$3.180000 (System Price) - 6,000.000000 Units on hand			2,940.00	19,080.00 DF
		6,000.00		2,940.00	19,080.00 DF
Hawkley Oil &	Gas (HOG.AX)				
01/07/2022	Opening Balance	10,000.00			30.00 DF
		10,000.00			30.00 DF
IGO Limited (I	GO.AX)				
02/09/2022	BUY - CPU & IGO	1,500.00	20,199.72		20,199.72 DF
30/06/2023	Revaluation - 30/06/2023 @ \$15.200000 (System Price) - 1,500.000000 Units on hand		2,600.28		22,800.00 DF
		1,500.00	22,800.00		22,800.00 DF
Medibank Priv	vate Limited (MPL.AX)				
01/07/2022	Opening Balance	4,154.00			13,500.50 DF
30/06/2023	Revaluation - 30/06/2023 @ \$3.520000 (Custom) - 4,154.000000 Units on hand	- -	1,121.58		14,622.08 DF
		4,154.00	1,121.58		14,622.08 DF
Macquarie Gr	oup Limited (MQG.AX)				
01/07/2022	Opening Balance	210.00			34,547.10 DF
30/06/2023	Revaluation - 30/06/2023 @ \$177.620000 (System Price) - 210.000000 Units on hand		2,753.10		37,300.20 DF
		210.00	2,753.10		37,300.20 DF
Northern Star	Resources Ltd (NST.AX)				
01/07/2022	Opening Balance	2,150.00			14,706.00 DF
30/06/2023	Revaluation - 30/06/2023 @ \$12.080000 (System Price) - 2,150.000000 Units on hand		11,266.00		25,972.00 DF
		2,150.00	11,266.00		25,972.00 DF
Paladin Energ	<u>y Ltd (PDN.AX)</u>				
01/07/2022	Opening Balance	20,500.00			11,890.00 DF
30/06/2023	Revaluation - 30/06/2023 @ \$0.730000 (System Price) - 20,500.000000 Units on hand		3,075.00		14,965.00 DF

Transaction Date	Description	Units	Debit	Credit	Balance
01/07/2022	Opening Balance	500.00			36,620.00 DF
30/06/2023	Revaluation - 30/06/2023 @ \$56.290000 (System Price) - 500.000000 Units on hand			8,475.00	28,145.00 DF
		500.00		8,475.00	28,145.00 DI
Resmed Inc (F	 RMD.AX)				
01/07/2022	Opening Balance	1,150.00			35,293.50 DF
30/06/2023	Revaluation - 30/06/2023 @ \$32.810000 (System Price) - 1,150.000000 Units on hand		2,438.00		37,731.50 DF
		1,150.00	2,438.00		37,731.50 DF
Sonic Healthc	are Limited (SHL.AX)				
01/07/2022	Opening Balance	2,520.00			83,185.20 DF
30/06/2023	Revaluation - 30/06/2023 @ \$35.570000 (System Price) - 2,520.000000 Units on hand		6,451.20		89,636.40 DF
		2,520.00	6,451.20		89,636.40 DF
Silver Lake Re	esources Limited (SLR.AX)				
01/07/2022	Opening Balance	15,000.00			18,150.00 DF
30/06/2023	Revaluation - 30/06/2023 @ \$0.965000 (System Price) - 15,000.000000 Units on hand			3,675.00	14,475.00 DF
		15,000.00		3,675.00	14,475.00 DF
Santos Limited	d (STO.AX)				
01/07/2022	Opening Balance	7,700.00			57,134.00 DF
30/06/2023	Revaluation - 30/06/2023 @ \$7.520000 (System Price) - 7,700.000000 Units on hand		770.00		57,904.00 DF
		7,700.00	770.00		57,904.00 DF
Strike Energy	Limited (STX.AX)				
01/07/2022	Opening Balance	80,000.00			20,400.00 DF
30/06/2023	Revaluation - 30/06/2023 @ \$0.440000 (System Price) - 80,000.000000 Units on hand		14,800.00		35,200.00 DF
		80,000.00	14,800.00		35,200.00 DF
Telstra Corpor	ration (TLS.AX)				
01/07/2022	Opening Balance	6,020.00			23,177.00 DF
01/07/2022	Code/Class Change - TLSCB.AX to TLS.AX	550.00	2,475.00		25,652.00 DF
30/06/2023	Revaluation - 30/06/2023 @ \$4.300000 (System Price) - 6,570.000000 Units on hand		2,599.00		28,251.00 DF
		6,570.00	5,074.00		28,251.00 DF
Telstra Corpor	ration (TLSCB.AX)				
01/07/2022	Opening Balance	550.00			2,117.50 DF
01/07/2022	Code/Class Change - TLSCB.AX to TLS.AX	(550.00)			2,117.50 DF
01/07/2022	Code/Class Change - TLSCB.AX to TLS.AX	0.00		2,475.00	357.50 CF
30/06/2023	Revaluation - 30/06/2023 @ \$0.000000 - 0.000000 Units on hand		357.50		0.00 DF
		0.00	357.50	2,475.00	0.00 DF
	<u>king Corp (WBC.AX)</u>				
01/07/2022	Opening Balance	2,202.00			42,939.00 DF
30/06/2023	Revaluation - 30/06/2023 @ \$21.340000 (Custom) - 2,202.000000 Units on hand 41:37		4,051.68		46,990.68 DF

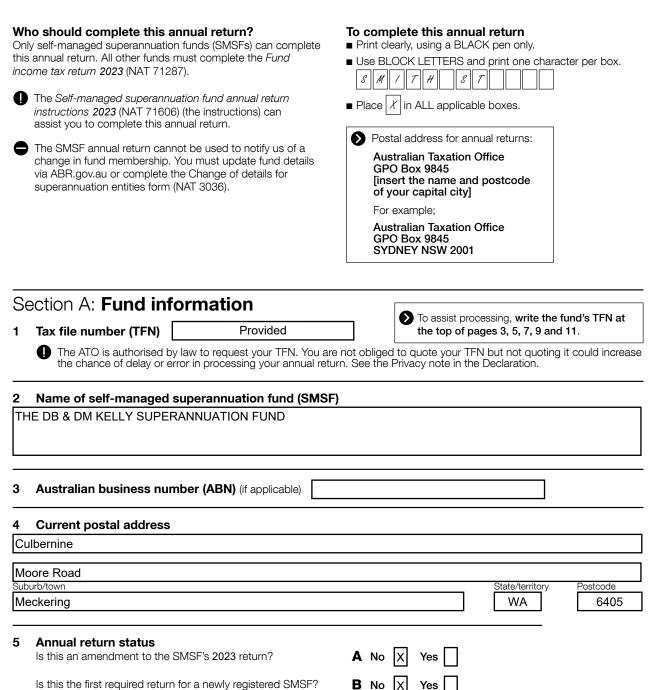
### As at 30 June 2023

Balance \$	Credit	Debit	Units	Description	Transaction Date
46,990.68 DR		4,051.68	2,202.00	-	
				ergy Group Ltd (WDS.AX)	Woodside Ene
142,070.08 DR			4,462.00	Opening Balance	01/07/2022
162,515.20 DR		20,445.12	687.00	Code/Class Change - WPL.AX to WDS.AX	01/07/2022
177,331.56 DR		14,816.36		Revaluation - 30/06/2023 @ \$34.440000 (System Price) - 5,149.000000 Units on hand	30/06/2023
177,331.56 DR		35,261.48	5,149.00	-	
					Wesfarmers L
143,290.29 DR			3,419.00	Opening Balance	01/07/2022
168,693.46 DR		25,403.17		Revaluation - 30/06/2023 @ \$49.340000 (Custom) - 3,419.000000 Units on hand	30/06/2023
168,693.46 DR		25,403.17	3,419.00	-	
				td (WOW.AX)	Woolworths Lt
76,184.00 DR			2,140.00	Opening Balance	01/07/2022
85,022.20 DR		8,838.20		Revaluation - 30/06/2023 @ \$39.730000 (System Price) - 2,140.000000 Units on hand	30/06/2023
85,022.20 DR		8,838.20	2,140.00	-	
				roleum Ltd (WPL.AX)	Woodside Pet
21,874.08 DR			687.00	Opening Balance	01/07/2022
21,874.08 DR			(687.00)	Code/Class Change - WPL.AX to WDS.AX	01/07/2022
1,428.96 DR	20,445.12		0.00	Code/Class Change - WPL.AX to WDS.AX	01/07/2022
0.00 DR	1,428.96			Revaluation - 30/06/2023 @ \$0.000000 -	30/06/2023
0.00 DR	21,874.08	0.00	0.00	0.000000 Units on hand	
				efundable (84000)	ST Payable/Re
				Refundable (84000)	GST Pavable/
187.50 DR				Opening Balance	01/07/2022
0.00 DR	187.50			Amend GST Error - FY22	01/07/2022
0.00 DR	187.50			-	
				able/Refundable (85000)	come Tax Pay
				avable/Refundable (85000)	Income Tax P
37,874.11 DR				Opening Balance	01/07/2022
37,943.11 DR		69.00		PAYGI - Jun22	14/07/2022
38,156.11 DR		213.00		PAYGI - Sep22	17/10/2022
213.27 DR	37,942.84			I/Tax - 2022	30/01/2023
445.27 DR		232.00		PAYGI - Dec22	14/02/2023
445.00 DR	0.27			Rounding	30/06/2023
34,184.75 DR		33,739.75		Create Entries - Franking Credits Adjustment - 30/06/2023	30/06/2023
25,781.30 DR	8,403.45			Create Entries - Income Tax Expense - 30/06/2023	30/06/2023

### Total Debits: 7,058,899.78

Total Credits: 7,058,899.78

#### Self-managed superannuation 2023 fund annual return



Is this the first required return for a newly registered SMSF?

Tax File Number Provided

#### 6 SMSF auditor

Auditor's name		
Title: Mr X Mrs Miss Ms Other		
Family name		
Boys		
First given name Other given names		
Anthony		
SMSF Auditor Number Auditor's phone number		
100014140 1300283486		
Postal address		
PO Box 3376		
Suburb/town	State/territory	Postcode
Rundle Mall	SA	5000
Date audit was completed A A A A A A A A A A A A A A A A A A A		
Was Part A of the audit report qualified? <b>B</b> No X Yes		
Was Part B of the audit report qualified?   C   No   X   Yes		
If Part B of the audit report was qualified,		

#### 7 Electronic funds transfer (EFT)

We need your self-managed super fund's financial institution details to pay any super payments and tax refunds owing to you.

#### A Fund's financial institution account details

This account is used for super contributions and rollovers. Do not provide a tax agent account here.

	Fund BSB number	016780	Fund account number	259050744
	Fund account name			
	THE DB & DM KE	LLY SUPERANNU	ATION FUND	
	I would like my tax re	funds made to this a	ccount. 🗙 Go to C.	
_				
В	Financial instituti	on account detai	is for tax refunds	
	This account is used	for tax refunds. You	can provide a tax agent account	t here.
	BSB number		Account number	
	Account name			

#### C Electronic service address alias

Provide the electronic service address alias (ESA) issued by your SMSF messaging provider. (For example, SMSFdataESAAlias). See instructions for more information.

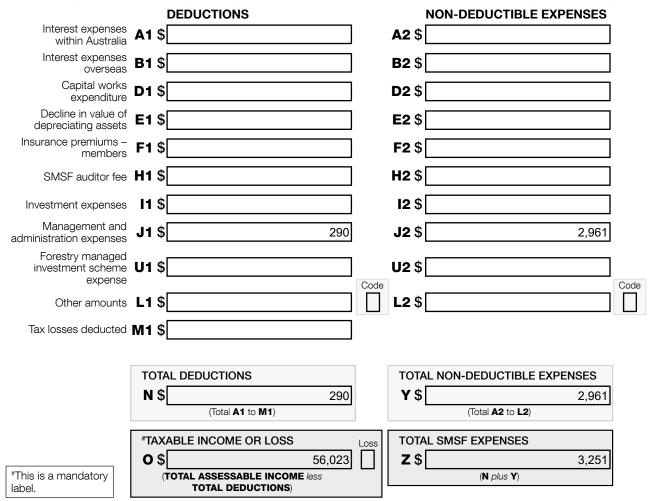
				Тах	File Number Provid	ded
8	Status of SMSF	Australian superannuation fund	<b>A</b> No	Yes X	Fund benefit structu	ure <b>B</b> A Code
		e fund trust deed allow acceptance of rernment's Super Co-contribution and Low Income Super Amounts?	<b>C</b> No	Yes X		
9	Was the fund wo	ound up during the income year	?			
	No X Yes )	f yes, provide the date on which the fund was wound up	Month	Year	Have all tax lodgment and payment obligations been met?	No Yes
10	Exempt current	pension income				
	Did the fund pay ret	irement phase superannuation income	stream benef	its to one or	more members in the inc	come year?
		exemption for current pension income of current pension income at Label <b>A</b> .	, you must pa	y at least the	minimum benefit payme	ent under the law.
	No ) Go to Sec	tion B: Income.				
	Yes X Exempt cu	urrent pension income amount <b>A \$</b>	12	24,838		
	Which me	thod did you use to calculate your exe	mpt current p	ension incom	ne?	
		Segregated assets method <b>B</b>				
		Unsegregated assets method CX	Was an actu	uarial certifica	ate obtained? <b>D</b> Yes	X
	Did the fund have a	ny other income that was assessable?				
	E Yes X Go to	Section B: Income.				
	No Choose Go to	ing 'No' means that you do not have a Section C: Deductions and non-deduc	any assessable stible expense	e income, inc s. (Do <b>not</b> co	cluding no-TFN quoted complete Section B: Incom	ontributions. ne.)
	• ·	led to claim any tax offsets, you can lis on D: Income tax calculation statemer				

	Section B: Inc	ome					
ť	ne retirement phase for the	entire year, there	was <b>no</b> other in	come th	iat w	were supporting superannuation incom ras assessable, and you <b>have not</b> realisuse at Section D: Income tax calculation	sed a deferred
11 I	ncome Did you have a capi (CGT) event duri		No 🗙 Yes [	) \$10 201	),000 7 an	al capital loss or total capital gain is gre ) or you elected to use the transitional C Ind the deferred notional gain has been r le and attach a <i>Capital gains tax (CGT)</i> s	GT relief in ealised,
		u applied an <b>M</b> or rollover?	No 🗙 Yes [		de		
			Net capital (	gain 🗛	\$		
	Gross re	nt and other leasin	ng and hiring inco	ome <b>B</b>	\$[		
			Gross inte	rest C	\$[	838	
		Forestry n	nanaged investm scheme inco		:\$[		
	Gross foreign ind	come			_		Loss
D1	\$	253	Net foreign inco	ome <b>D</b>	\$	253	
	Australian franking	credits from a Nev	w Zealand comp	any <b>E</b>	\$		Ni, una la au
			Transfers f foreign fu		\$		Number 0
		Gro	oss payments wh ABN not quo		\$		
C	alculation of assessable Assessable employer c		Gross distribu	tion	\$		Loss
R1	\$	ĩ	*Unfranked divid	end J	\$[	12,595	
plus		ontributions	amo Franked divid*	ond	· L		
R2		55,000	amo	ount <b>N</b>	\$[	78,726	
plus R3			Dividend franl* cr	<sup>king</sup> L	\$	33,739	
	(an amount must be include	0 ed even if it is zero)	*Gross t	171	\$		
less			distributi	ons	ΨL		
R	company or PS		Assessa contributi (R1 plus plus R3 less		\$[	55,000	
	alculation of non-arm's l	enath income					Code
	non-arm's length private co	-	*Other inco	ome S	\$[		
	s*Net non-arm's length true	st distributions	*Assessable inco due to changed		`\$Г		
U2	2 \$		status of f		۴L		
plus	*Net other non-arm's le	5	Net non-ar length inco	me 💵	\$F		
U3	\$	(:	subject to 45% tax ( <b>U1</b> plus <b>U2</b> plus	rate) 🛡	٦L		
	<sup>#</sup> This is a mandatory label.	(5	GROSS INCO Sum of labels <b>A</b> to		\$[	181,151	
	*If an amount is entered at this label,	Exempt curr	rent pension inco	ome Y	\$	124,838	
	check the instructions to ensure the correct tax treatment has been applied.	TOTAL ASS INCOM	SESSABLE E (W less Y) V	\$		56,313	

### Section C: Deductions and non-deductible expenses

### 12 Deductions and non-deductible expenses

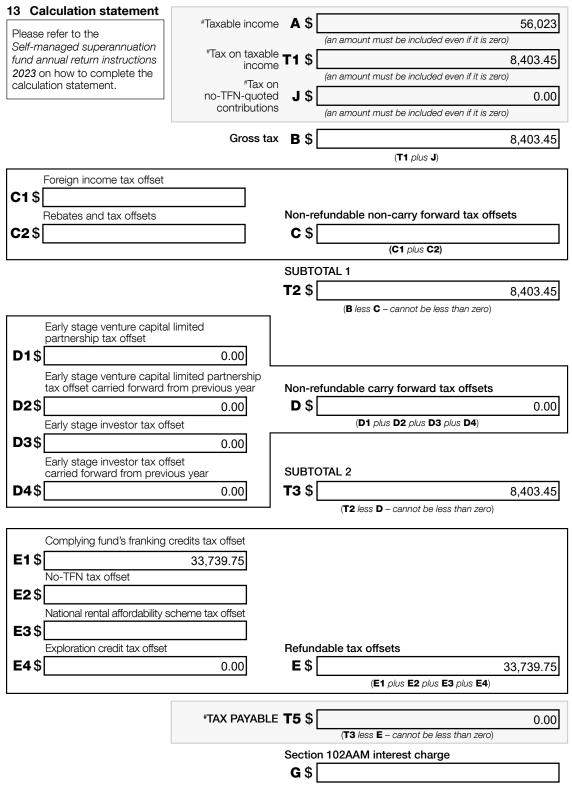
Under 'Deductions' list all expenses and allowances you are entitled to claim a deduction for. Under 'Non-deductible expenses', list all other expenses or normally allowable deductions that you cannot claim as a deduction (for example, all expenses related to exempt current pension income should be recorded in the 'Non-deductible expenses' column).



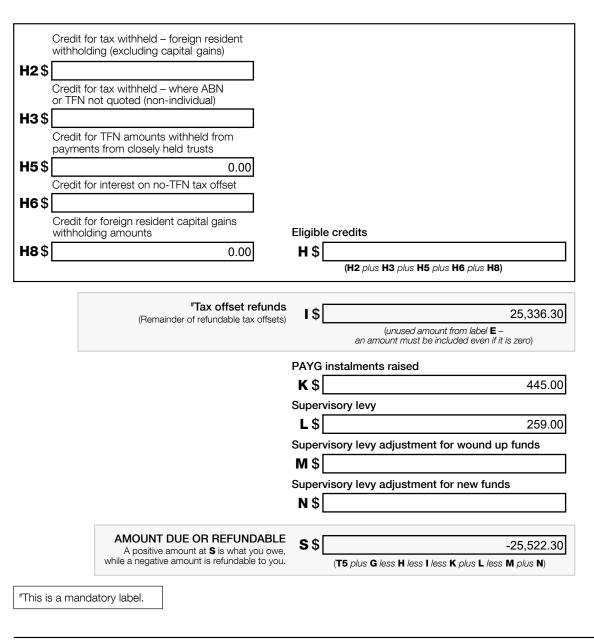
### Section D: Income tax calculation statement

#### #Important:

Section B label R3, Section C label O and Section D labels A,T1, J, T5 and I are mandatory. If you leave these labels blank, you will have specified a zero amount.




Tax File Number Provided



### Section E: Losses

### 14 Losses

If total loss is greater than \$100,000, complete and attach a Losses schedule 2023. Tax losses carried forward to later income years Net capital losses carried forward to later income years



Section F: Member informa	ation		
MEMBER 1           Title:         Mr         Miss         Ms         Other			
Family name			
Kelly			
First given name Douglas Brian	Other giver	names	
		Day Month Year	
Member's TFN See the Privacy note in the Declaration. Provided		Date of birth Provided	
Contributions OPENING ACCOUNT BALAN		1,599,881.82	
Refer to instructions for completing these labels.	7	Proceeds from primary residence disposal	
Employer contributions	H	Day Month Year	
A \$	н	1 Receipt date / / / / /	
ABN of principal employer	_	Assessable foreign superannuation fund amount	
	I	\$	
Personal contributions B \$ 27,500.00	J	Non-assessable foreign superannuation fund amount	
CGT small business retirement exemption	J	Transfer from reserve: assessable amount	
C \$	κ		
CGT small business 15-year exemption amou		Transfer from reserve: non-assessable amount	
D \$	L		
Personal injury election  E \$		Contributions from non-complying funds and previously non-complying funds	
Spouse and child contributions	т	\$	
F \$		Any other contributions (including Super Co-contributions	
Other third party contributions		and Low Income Super Amounts)	
G \$	Μ	\$	
TOTAL CONTRIBUTI	ons <b>N</b>	· · · · · · · · · · · · · · · · · · ·	
		(Sum of labels A to M)	
Other transactions	0	Allocated earnings or losses	
	•	Inward rollovers and transfers	
Accumulation phase account balance <b>S1 \$</b> 41.573.40	Р	\$	
S1 \$ 41,573.40 Retirement phase account balance		Outward rollovers and transfers	
– Non CDBIS	Q		
<b>S2</b> \$ 1,745,280.60	R1	Lump Sum payments	
Retirement phase account balance – CDBIS			
<b>S3</b> \$ 0.00	R2	Income stream payments     Code       \$ 31,670.00     M	
	n2		
0 TRIS Count CLOSING ACCOUNT BALA	NCE S	,,	
		( <b>S1</b> plus <b>S2</b> plus <b>S3</b> )	
Accumulation phase v	value <b>X1</b>	\$	
Retirement phase v	value <b>X2</b>	\$	
Outstanding limited recc borrowing arrangement am		\$	

Tax File Number Provided

I

				Tax File N	umber [	Provided	
MEMBER 2					Ŀ		
Title: Mr Mrs X Miss Ms Other							
Family name Kelly							
First given name	Other giver	n name	es				
Denise Maree			-				
Member's TFN					Day	Month	Year
See the Privacy note in the Declaration. Provided				Date of birth		Provided	
Contributions OPENING ACCOUNT BAL	ANCE <b>\$</b>			1.	,310,612.1	14	
	· <b>L</b>					—	
Refer to instructions for completing these labels	3. <b>ப</b>		oceeds fro	m primary reside	nce dispos	al	
Employer contributions		<u>م</u>		Day Monti	1	Year	
A \$	н	1 Re	eceipt date		۰ ۱/۲		
ABN of principal employer		As	ssessable fo	preign superannu	ation fund a	amount	
A1		\$					
Personal contributions		No	on-assessa	ble foreign supe	rannuation	fund amount	
<b>B</b> \$ 27,500.00	J	_\$ (					
CGT small business retirement exemption			ansfer from	reserve: assess	able amoui	nt	
		\$					
CGT small business 15-year exemption amo		Ira \$	anster from	reserve: non-as	sessable a	mount	
Personal injury election	L		ontributions	s from non-comp	lvina funds		
E \$				ly non-complying		5	
Spouse and child contributions	т	`\$					
F \$		An (inc	ny other co	ntributions	tions		
Other third party contributions			nd Low Inco	per Co-contribut ome Super Amo	unts)	_	
G \$	Μ	\$					
		_ <b>م</b> [_			07 500 0		
TOTAL CONTRIBUT		\$	(Sum (	of labels <b>A</b> to <b>M</b> )	27,500.0		
				mings or losses		_	
Other transactions	ο	. —			155,897.1		
[]	•		ward rollov	ers and transfers			
Accumulation phase account balance	Р	\$ [					
S1 \$38,287.76		Ou	utward rollo	overs and transfe	ers		
Retirement phase account balance – Non CDBIS	Q	\$					
<b>S2</b> \$ 1,425,271.57		Lu	imp Sum p	ayments		Code	
Retirement phase account balance	R1	\$					
- CDBIS		Inc	come strea	m payments		Code	
<b>S3 \$</b> 0.00	R2	\$			30,450.0	00 M	
0 TRIS Count CLOSING ACCOUNT BAL	ANCE <b>S</b>	\$			463,559.3	33	
			(51 /	olus <b>S2</b> plus <b>S3</b> )			
Accumulation phase	e value <b>X1</b>	\$					
Retirement phase	avalue <b>Y</b> o	• • □					
Outstanding limited rec borrowing arrangement a	mount Y	′\$					

Tax File Number Provided

15	Section H: Assets and li	abilities			
15a	Australian managed investments	Listed trusts	<b>A</b> \$		
		Unlisted trusts	в\$		
		Insurance policy	<b>C</b> \$		
	C	Other managed investments	D \$[		
15b	Australian direct investments	Cash and term deposits	E \$	556,765	
	Limited recourse borrowing arrangement Australian residential real property	Debt securities	F \$[		
	J1 \$	Loans	<b>G</b> \$		
	Australian non-residential real property	Listed shares	Н\$	2,667,147	
	J2 \$ Overseas real property	Unlisted shares	1\$		
	J3 \$	Limited recourse	[		
	Australian shares	borrowing arrangements	J \$		
	J4 \$	Non-residential real property			
	Overseas shares J5 \$	Residential real property			
	Other	Collectables and	M \$		
	J6 \$	Other assets		26.400	
	Property count	Other assets	υφį	26,499	
15c	Other investments	Crypto-Currency	N \$		
15d	Overseas direct investments	Overseas shares	P \$		
100					
		non-residential real property			
		eas residential real property	. r		
	Over	seas managed investments	<b>S</b> \$		
		Other overseas assets	Т\$		
		AND OVERSEAS ASSETS abels <b>A</b> to <b>T</b> )	U \$[	3,250,411	
15e	In-house assets Did the fund have a loan to, lease or investment in, related partie (known as in-house asset at the end of the income year	es Ano A res/ (s)	\$		

				Tax File Number	Provided
15f	Limited recourse borrowing arrangements If the fund had an LRBA were the LRBA borrowings from a licensed financial institution? Did the members or related parties of the fund use personal guarantees or other security for the LRBA?	<b>A</b> No Yes <b>B</b> No Yes	]		
16	LIABILITIES Borrowings for limited recourse borrowing arrangements V1 \$ Permissible temporary borrowings V2 \$ Other borrowings				
	V3 \$	Borrowings	V	\$	
	Total member clos (total of all CLOSING ACCOUNT BALANCEs fro		W		3,250,411
		Reserve accounts Other liabilities	X Y	\$	
		TOTAL LIABILITIES	Z	\$	3,250,411

### Section I: Taxation of financial arrangements 17 Taxation of financial arrangements (TOFA) Total TOFA gains H \$ Total TOFA losses I \$ Section J: Other information Family trust election status If the trust or fund has made, or is making, a family trust election, write the four-digit income year

Α	If the trust or fund has made, or is making, a family trust election, write the four-digit <b>income year</b> <b>specified</b> of the election (for example, for the 2022–23 income year, write 2023).			
в	If revoking or varying a family trust election, print <b>R</b> for revoke or print <b>V</b> for variation, and complete and attach the <i>Family trust election, revocation or variation</i> <b>2023</b> .			
and complete and attach the <i>Family trust election, revocation or variation 2023.</i> <b>B L</b> <b>iterposed entity election status</b> If the trust or fund has an existing election, write the earliest income year specified. If the trust				
c	If the trust or fund has an existing election, write the earliest income year specified. If the trust or fund is making one or more elections this year, write the earliest income year being specified and complete an <i>Interposed entity election or revocation 2023</i> for each election.			
D 🗌	If revoking an interposed entity election, print <b>R</b> , and complete and attach the <i>Interposed entity election or revocation</i> 2023.			

Section K: Declarations



Penalties may be imposed for false or misleading information in addition to penalties relating to any tax shortfalls.

#### Important

Before making this declaration check to ensure that all income has been disclosed and the annual return, all attached schedules and any additional documents are true and correct in every detail. If you leave labels blank, you will have specified a zero amount or the label was not applicable to you. If you are in doubt about any aspect of the annual return, place all the facts before the ATO.

#### Privacy

The ATO is authorised by the *Taxation Administration Act 1953* to request the provision of tax file numbers (TFNs). We will use the TFN to identify the entity in our records. It is not an offence not to provide the TFN. However if you do not provide the TFN, the processing of this form may be delayed.

Taxation law authorises the ATO to collect information and disclose it to other government agencies. For information about your privacy go to **ato.gov.au/privacy** 

#### TRUSTEE'S OR DIRECTOR'S DECLARATION:

I declare that, the current trustees and directors have authorised this annual return and it is documented as such in the SMSF's records. I have received a copy of the audit report and are aware of any matters raised therein. The information on this annual return, including any attached schedules and additional documentation is true and correct.

Date Day Month Year
Preferred trustee or director contact details:
Kelly
First given name Other given names
Douglas Brian
Phone number
Email address
dbkelly@activ8.net.au
Non-individual trustee name (if applicable)
Valor (1982) Pty Ltd
ABN of non-individual trustee
Time taken to prepare and complete this annual return Hrs
The Commissioner of Taxation, as Registrar of the Australian Business Register, may use the ABN and business details which you provide on this annual return to maintain the integrity of the register. For further information, refer to the instructions.
TAX AGENT'S DECLARATION: declare that the <i>Self-managed superannuation fund annual return</i> 2023 has been prepared in accordance with information provided by the trustees, that the trustees have given me a declaration stating that the information provided to me is true and correct, and that the trustees have authorised me to lodge this annual return. Tax agent's signature
Date Day Month Year
Tax agent's contact details
Family name
Carter
First given name Other given names
Lindsay Raymond
Tax agent's practice
Carter Woodgate Pty Ltd
Tax agent's phone number Tax agent number Tax agent number
0892502144 KELLYSUP 64104000

### THE DB & DM KELLY SUPERANNUATION FUND Detailed Purchase and Disposal Report

For The Period 01 July 2022 - 30 June 2023

Transaction Date	Description	Units	Unit Price \$	Amount \$
Shares in Liste	<u>d Companies (Australian) (77600)</u>			
Anz Banking G	roup (ANZ.AX)			
15/08/2022	Buy - ANZ	419.00	18.90	7,919.10
		419.00		7,919.10
Bannerman En	ergy Ltd (BMN.AX)			
21/07/2022	1 for 10 share consolidation of BMN.AX	(108,000.00)	0.00	0.00
		(108,000.00)		0.00
Commonwealth	n Bank Of Australia. (CBA.AX)			
29/09/2022	Div Reinvest - CBA	74.00	96.44	7,136.56
29/09/2022	Div Reinvest - CBA	2.00	96.44	192.88
30/03/2023	Div Reinvest - CBA	78.00	97.37	7,594.86
		154.00		14,924.30
Computershare	e Limited (CPU.AX)			
02/09/2022	BUY - CPU & IGO	1,000.00	24.77	24,767.39
		1,000.00		24,767.39
Elevate Uraniu	m Ltd (EL8.AX)			
15/06/2023	Options - EL8	400,000.00	0.10	40,000.00
16/06/2023	Options - EL8	126,316.00	0.10	12,631.60
		526,316.00		52,631.60
IGO Limited (IC	<u>GO.AX)</u>			
02/09/2022	BUY - CPU & IGO	1,500.00	13.47	20,199.72
		1,500.00		20,199.72
Telstra Corpora	ation (TLS.AX)			
01/07/2022	Code/Class Change - TLSCB.AX to TLS.AX	550.00	4.50	2,475.00
		550.00		2,475.00
Telstra Corpora	ation (TLSCB.AX)			
01/07/2022	Code/Class Change - TLSCB.AX to TLS.AX	(550.00)	0.00	0.00
01/07/2022	Code/Class Change - TLSCB.AX to TLS.AX	0.00		(2,475.00)
		(550.00)		(2,475.00)
Woodside Ener	rgy Group Ltd (WDS.AX)			
01/07/2022	Code/Class Change - WPL.AX to WDS.AX	687.00	29.76	20,445.12
		687.00		20,445.12
Woodside Petr	oleum Ltd (WPL.AX)			
01/07/2022	Code/Class Change - WPL.AX to WDS.AX	(687.00)	0.00	0.00
01/07/2022	Code/Class Change - WPL.AX to WDS.AX	0.00		(20,445.12)
		(687.00)		(20,445.12)