Credits \$	Debits \$	Units	Account Name	Code	.ast Year
φ	Ψ		Dividends Received	23900	
45.00			Gold Road Resources Limited	23900/GOR.AX	(80.00)
54.00			Perseus Mining Limited	23900/PRU.AX	(62.20)
20.00			Ramelius Resources Limited	23900/RMS.AX	(50.00)
			Regis Resources Limited	23900/RRL.AX	(90.00)
			Contributions	24200	
7,292.11			(Contributions) Ketels, Andre - Accumulation	24200/KETAND00002A	
68,578.95			Changes in Market Values of Investments	24700	(91,061.13)
			Interest Received	25000	
127.30			CBA Direct Investment Acct 18222394	25000/CBA18222394	(9.06)
8.47			WBC DIY Super Working 308368	25000/WBC308368	(0.14)
60.31			WBC DIY Super Savings 328174	25000/WBC328174	(1.84)
1.88			Interest Received ATO	25100	
			Property Income	28000	
25,640.90			3/5a Oleander Street, Daisy Hill QLD, Australia	28000/50LEANDER	(22,500.00)
	2,970.00		Accountancy Fees	30100	5,980.00
	259.00		ATO Supervisory Levy	30400	259.00
	550.00		Auditor's Remuneration	30700	1,100.00
	59.00		ASIC Fees	30800	56.00
			Advisor Fees	30900	299.00
			Depreciation	33400	
	264.22		Air Conditioner	33400/3/5AOLEANDER1	330.27
			Investment expenses	37500	
			Fat Tail Microcaps	37500/FATTAIL	2,999.00
	661.00		Insurance	38000	320.00
			Pensions Paid	41600	
	27,020.00		(Pensions Paid) Ketels, Andre - Pension (Account Based Pension)	41600/KETAND00003P	58,500.00
			Property Expenses - Council Rates & Taxes	41960	
	3,687.93		3/5a Oleander Street, Daisy Hill QLD, Australia	41960/5OLEANDER	3,727.23
			Property Expenses - Garden and Lawn	41970	
			3/5a Oleander Street, Daisy Hill QLD, Australia	41970/50LEANDER	1,528.65
			Australia Property Expenses - Insurance Premium	41980	

ast Year	Code	Account Name	Units	Debits	Credits
564.68	41980/50LEANDER	3/5a Oleander Street, Daisy Hill QLD,		\$ 256.49	\$
	42060	Australia Property Expenses - Repairs			
957 62		Maintenance			
857.63	42060/5OLEANDER	3/5a Oleander Street, Daisy Hill QLD, Australia			
	42100	Property Expenses - Strata Levy Fees			
1,723.03	42100/5OLEANDER	3/5a Oleander Street, Daisy Hill QLD, Australia		2,061.12	
(94.28)	48500	Income Tax Expense		1,036.69	
35,704.16	49000	Profit/Loss Allocation Account		63,003.47	
	50010	Opening Balance			
(679,046.94)	50010/KETAND00003P	(Opening Balance) Ketels, Andre - Pension (Account Based Pension)			714,751.10
	52420	Contributions			
	52420/KETAND00002A	(Contributions) Ketels, Andre - Accumulation			7,292.11
	53100	Share of Profit/(Loss)			
	53100/KETAND00002A	(Share of Profit/(Loss)) Ketels, Andre - Accumulation			310.04
(94,204.16)	53100/KETAND00003P	(Share of Profit/(Loss)) Ketels, Andre - Pension (Account Based Pension)			83,485.87
	53330	Income Tax			
	53330/KETAND00002A	(Income Tax) Ketels, Andre - Accumulation			29.28
	53800	Contributions Tax			
	53800/KETAND00002A	(Contributions Tax) Ketels, Andre - Accumulation		1,093.83	
	54160	Pensions Paid			
58,500.00	54160/KETAND00003P	(Pensions Paid) Ketels, Andre - Pension (Account Based Pension)		27,020.00	
	60400	Bank Accounts			
12,520.60	60400/CBA18222394	CBA Direct Investment Acct 18222394		1,837.05	
2,283.04	60400/WBC308368	WBC DIY Super Working 308368		4,196.14	
1,581.79	60400/WBC328174	WBC DIY Super Savings 328174		242.10	
	72650	Fixtures and Fittings (at written down value) - Unitised			
1,321.08	72650/3/5AOLEANDER1	Air Conditioner	1.0000	1,056.86	
	76100	Other Investments			
42,776.40	76100/WELLGOLD250g	Gold Bullion 250g	2.0000	45,949.84	
42,776.41	76100/WELLGOLD500g	Gold Bullion 500g	1.0000	45,949.85	
	77200	Real Estate Properties (Australian - Residential)			
567,500.00	77200/50LEANDER	3/5a Oleander Street, Daisy Hill QLD, Australia	1.0000	630,000.00	
	77600	Shares in Listed Companies (Australian)			

Last Year	Code	Account Name	Units	Debits	Credits
	77600/ALC.AX	Alcidion Group Limited	5,000.0000	\$ 475.00	\$
	77600/AEC.AX	Appen Limited	500.0000	1,195.00	
	77600/AR3.AX	Australian Rare Earths Limited		620.00	
0.00			2,000.0000		
) 77600/ARU.AX	Arafura Rare Earths Ltd	6,000.0000	1,830.00	
) 77600/BC8.AX	Black Cat Syndicate Limited	7,500.0000	2,812.50	
640.00) 77600/BGL.AX	Bellevue Gold Limited	2,000.0000	2,540.00	
	77600/BTR.AX	Brightstar Resources Limited	78,947.0000	868.42	
	77600/CNB.AX	Carnaby Resources Limited	2,000.0000	2,100.00	
850.00) 77600/COI.AX	Comet Ridge Limited	5,000.0000	825.00	
17.50) 77600/CPT.AX	Cipherpoint Limited	1,000.0000	6.00	
3,220.00) 77600/DEG.AX	De Grey Mining Limited	2,000.0000	2,690.00	
	77600/DLI.AX	Delta Lithium Limited	2,000.0000	1,710.00	
595.00) 77600/DYL.AX	Deep Yellow Limited	0.0000		0.00
2,025.00	77600/FME.AX	Future Metals NI	15,000.0000	495.00	
	77600/GBR.AX	Great Boulder Resources Limited	20,000.0000	1,440.00	
7,910.00) 77600/GOR.AX	Gold Road Resources Limited	2,000.0000	2,970.00	
615.00) 77600/GSR.AX	Greenstone Resources Limited	15,000.0000	255.00	
	77600/HFR.AX	Highfield Resources Limited	2,000.0000	1,090.00	
1,340.00) 77600/HRZ.AX	Horizon Minerals Limited	50,000.0000	2,000.00	
2,660.00) 77600/KCN.AX	Kingsgate Consolidated Limited.	2,000.0000	3,010.00	
1,620.00) 77600/KSN.AX	Kingston Resources Limited	0.0000		0.00
750.00) 77600/KWR.AX	Kingwest Resources Limited	0.0000		0.00
640.00) 77600/KZR.AX	Kalamazoo Resources Limited	8,000.0000	920.00	
	77600/MGV.AX	Musgrave Minerals Limited	8,000.0000	2,280.00	
	77600/MTC.AX	Metalstech Limited	4,500.0000	1,012.50	
540.00) 77600/MZZ.AX	Matador Mining Limited	4,000.0000	220.00	
1,075.00) 77600/NML.AX	Navarre Minerals Limited	0.0000		0.00
3,170.00) 77600/PRU.AX	Perseus Mining Limited	2,000.0000	3,300.00	
1,740.00) 77600/RMS.AX	Ramelius Resources Limited	0.0000		0.00
1,350.00) 77600/RXM.AX	Rex Minerals Limited	10,000.0000	2,300.00	
) 77600/SLR.AX	Silver Lake Resources Limited	2,000.0000	1,930.00	
	77600/TIE.AX	Tietto Minerals Limited	8,000.0000	3,720.00	
0.00) 77600/TLG.AX	Talga Group Ltd	1,000.0000	1,485.00	
0.00			1,000.0000	1,100.00	

Last Year	Code	Account Name	Units	Debits	Credits
				\$	\$
6,05	0.00 77600/WAF.AX	West African Resources Limited	4,000.0000	3,460.00	
9	4.28 85000	Income Tax Payable/Refundable			1,036.69
			-	908,734.01	908,734.01

Current Year Profit/(Loss): 64,040.16

Wellspring Super Fund Interest Reconciliation Report

Date	Payment Amount	Gross Interest	TFN Withheld	Foreign Income	Foreign Credits
Bank Accounts					
CBA18222394 CBA Direct Investment Acct 18222394					
30/06/2023	127.30	127.30			
	127.30	127.30			
NBC308368 WBC DIY Super Working 308368					
30/06/2023	8.47	8.47			
	8.47	8.47			
WBC328174 WBC DIY Super Savings 328174					
30/06/2023	60.31	60.31			
	60.31	60.31			
	196.08	196.08			
Interest Received ATO					
30/06/2023		1.88			
		1.88			
		1.00			
TOTAL	196.08	197.96			
Tax Return Reconciliation					
	Totals	Tax Return Label			
Gross Interest	197.96	11C			

Wellspring Super Fund Dividend Reconciliation Report

	_	A	ustralian Income			Foreign Income		Withh	eld	
Date	Net Payment Received	Unfranked	Franked	Franking Credits	Foreign Income	Foreign Credits	NZ Credits	TFN Withheld	Non-Resident	LIC Deduction
Shares in Listed Compa	anies (Australian)									
GOR.AX Gold Road Re	esources Limited									
04/10/2022	30.00	0.00	30.00	12.86						
27/03/2023	15.00	0.00	15.00	6.43						
	45.00	0.00	45.00	19.29						
PRU.AX Perseus Minin	g Limited									
12/10/2022	32.80	32.80								
06/04/2023	21.20	21.20								
	54.00	54.00								
RMS.AX Ramelius Res	ources Limited									
11/10/2022	20.00	0.00	20.00	8.57						
	20.00	0.00	20.00	8.57						
_	119.00	54.00	65.00	27.86						

Wellspring Super Fund Dividend Reconciliation Report

For The Period 01 July 2022 - 30 June 2023

	_	Australian Income			Foreign Income			Withh	eld	
Date	Net Payment Received	Unfranked	Franked	Franking Credits	Foreign Income	Foreign Credits	NZ Credits	TFN Withheld	Non-Resident	LIC Deduction
TOTAL	119.00	54.00	65.00	27.86						

Tax Return Reconciliation

	Totals	Tax Return Label
Unfranked	54.00	J
Franked Dividends	65.00	К
Franking Credits	27.86	L

Wellspring Super Fund **Depreciation Schedule**

For The Period 01 July 2022 - 30 June 2023

Investment Purchase Date				Adjustments				Depreciation			
		Cost	Opening Written Down Value	Disposals/ Decrease	Additions/ Increase	Total Value For Depreciation ¹	Method	Rate	Calculated Depreciation ²	Posted Depreciation ³	Closing Written Down Value
Fixtures and Fi	ittings (at written d oner	own value) - l	Jnitised								
	23/04/2021	1,716.24	1,321.08			1,321.08	Diminishing Value	20.00 %	264.22	264.22	1,056.86
		1,716.24	1,321.08			1,321.08	C C			264.22	1,056.86

Amounts have been pro rated based on number of days in the year
 Depreciation/Capital Works calculated as per depreciation method

³ Depreciation amounts posted to the ledger

Wellspring Super Fund Contributions Breakdown Report

For The Period 01 July 2022 - 30 June 2023

Summary

(at 30/06/2022) (at 30/06/2022) *1				
Ketels, Andre 21/04/1939 83 *4 714,751.10 7,292.11	0.00	0.00	0.00	7,292.11
All Members 7,292.11	0.00	0.00	0.00	7,292.11

*1 TSB can include information external to current fund's transaction records. The amount is per individual across all funds.

*4 Members aged 75 or over generally can't accept non-mandated contributions. Only mandated employer contribution can be accepted.

N/A

Contribution Caps

Ketels, Andre

Member	Contribution Type	Contributions	Сар	Current Position	
Ketels, Andre	Concessional	7,292.11	27,500.00	20,207.89	Below Cap
	Non-Concessional	0.00	0.00		Age 75 Or Above

Carry Forward Unused Concessional Contribution Cap

Member	2018	2019	2020	2021	2022	2023	Current Position
Ketels, Andre							
Concessional Contribution Cap	25,000.00	25,000.00	25,000.00	25,000.00	27,500.00	27,500.00	
Concessional Contribution	0.00	0.00	0.00	0.00	0.00	7,292.11	
Unused Concessional Contribution	0.00	25,000.00	25,000.00	25,000.00	27,500.00	20,207.89	
Cumulative Carry Forward Unused	N/A	0.00	0.00	0.00	0.00	0.00	
Maximum Cap Available	25,000.00	25,000.00	25,000.00	25,000.00	27,500.00	27,500.00	20,207.89 Below Cap
Total Super Balance	751,734.00	722,779.27	716,786.41	747,449.94	679,046.94	714,751.10	
NCC Bring Forward Caps							
Member	Bring Forward Cap	2020	2021	2022	2023	Total Currer	t Position

0.00

0.00

0.00

N/A

Bring Forward Not Triggered

0.00

Ketels, Andre

			Ledger	Data		SuperStream Data						
Date	Transaction Description	Contribution Type	Concessional	Non- Concession	Other	Reserves	Contribution	Employer	Concessional	Non- Concess	Other	
07/10/2022	TAKING UP CONTRIBUTION	Employer	422.84									
26/10/2022							Employer	ALL METRO HOMES PTY LTD	422.84			
24/01/2023	TAKING UP CONTRIBUTION	Employer	6,283.57									
31/01/2023							Employer	ALL METRO HOMES PTY LTD	6,283.57			
12/04/2023	TAKING UP CONTRIBUTION	Employer	585.70									
20/04/2023							Employer	ALL METRO HOMES PTY LTD	585.70			
Total - Ketel	s, Andre		7,292.11	0.00	0.00	0.00			7,292.11	0.00	0.00	

Total for All Members	7,292.11	0.00	0.00	0.00

Wellspring Super Fund Contributions Summary Report

For The Period 01 July 2022 - 30 June 2023

Andre Ketels

Date of Birth:	21/04/1939	
Age:	84 (at year end)	
Member Code:	KETAND00002A	
Total Super Balance ^{*1} as at 30/06/2022:	714,751.10	
Contributions Summary		2023
Concessional Contribution		
Employer		7,292.11
		7,292.11
Total Contributions		7,292.11

*1 TSB can include information external to current fund's transaction records. The amount is per individual across all funds.

Wellspring Super Fund Investment Summary Report

Investment		Units	Market Price	Market Value	Average Cost	Accounting Cost	Unrealised Gain/(Loss)	Gain/ (Loss)%	Portfolio Weight%
Cash/Bank A	ccounts								
	BA Direct Investment Acct 8222394		1,837.050000	1,837.05	1,837.05	1,837.05			0.24 %
	/BC DIY Super Savings 28174		242.100000	242.10	242.10	242.10			0.03 %
	/BC DIY Super Working 08368		4,196.140000	4,196.14	4,196.14	4,196.14			0.54 %
				6,275.29		6,275.29			0.81 %
Fixtures and	Fittings (at written down v	value) - Unitised							
3/5AOLEAN Ai DER	ir Conditioner	1.00	0.000000	0.00	1,716.24	1,716.24	(1,716.24)	(100.00) %	0.00 %
				0.00		1,716.24	(1,716.24)	(100.00) %	0.00 %
Other Investn	nents								
WELLGOLD2G 50g	iold Bullion 250g	2.00	22,974.920000	45,949.84	13,783.00	27,566.00	18,383.84	66.69 %	5.91 %
WELLGOLD5 G 00g	old Bullion 500g	1.00	45,949.850000	45,949.85	27,634.16	27,634.16	18,315.69	66.28 %	5.91 %
				91,899.69		55,200.16	36,699.53	66.48 %	11.82 %
Real Estate P	Properties (Australian - Re	sidential)							
	/5a Oleander Street, Daisy Hill LD, Australia	1.00	630,000.000000	630,000.00	492,460.44	492,460.44	137,539.56	27.93 %	81.00 %
				630,000.00		492,460.44	137,539.56	27.93 %	81.00 %
Shares in List	ted Companies (Australiar	n)							
ALC.AX AI	Icidion Group Limited	5,000.00	0.095000	475.00	0.10	510.00	(35.00)	(6.86) %	0.06 %
APX.AX A	ppen Limited	500.00	2.390000	1,195.00	2.89	1,444.95	(249.95)	(17.30) %	0.15 %
ARU.AX A	rafura Rare Earths Ltd	6,000.00	0.305000	1,830.00	0.47	2,790.01	(960.01)	(34.41) %	0.24 %
AR3.AX A	ustralian Rare Earths Limited	2,000.00	0.310000	620.00	0.50	1,010.00	(390.00)	(38.61) %	0.08 %
BGL.AX Be	ellevue Gold Limited	2,000.00	1.270000	2,540.00	1.35	2,699.96	(159.96)	(5.92) %	0.33 %
BC8.AX BI	lack Cat Syndicate Limited	7,500.00	0.375000	2,812.50	0.39	2,902.40	(89.90)	(3.10) %	0.36 %
BTR.AX B	rightstar Resources Limited	78,947.00	0.011000	868.42	0.01	868.42	0.00	0.00 %	0.11 %
CNB.AX C	arnaby Resources Limited	2,000.00	1.050000	2,100.00	1.55	3,109.95	(1,009.95)	(32.47) %	0.27 %
CPT.AX Ci	ipherpoint Limited	1,000.00	0.006000	6.00	1.01	1,009.98	(1,003.98)	(99.41) %	0.00 %

Wellspring Super Fund Investment Summary Report

Investme	nt	Units	Market Price	Market Value	Average Cost	Accounting Cost	Unrealised Gain/(Loss)	Gain/ (Loss)%	Portfolio Weight%
COI.AX	Comet Ridge Limited	5,000.00	0.165000	825.00	0.19	935.00	(110.00)	(11.76) %	0.11 %
DEG.AX	De Grey Mining Limited	2,000.00	1.345000	2,690.00	1.50	3,009.95	(319.95)	(10.63) %	0.35 %
DLI.AX	Delta Lithium Limited	2,000.00	0.855000	1,710.00	0.57	1,139.95	570.05	50.01 %	0.22 %
FME.AX	Future Metals NI	15,000.00	0.033000	495.00	0.17	2,494.95	(1,999.95)	(80.16) %	0.06 %
GOR.AX	Gold Road Resources Limited	2,000.00	1.485000	2,970.00	1.94	3,889.96	(919.96)	(23.65) %	0.38 %
GBR.AX	Great Boulder Resources Limited	20,000.00	0.072000	1,440.00	0.10	2,079.95	(639.95)	(30.77) %	0.19 %
GSR.AX	Greenstone Resources Limited	15,000.00	0.017000	255.00	0.03	454.99	(199.99)	(43.95) %	0.03 %
HFR.AX	Highfield Resources Limited	2,000.00	0.545000	1,090.00	0.66	1,328.58	(238.58)	(17.96) %	0.14 %
HRZ.AX	Horizon Minerals Limited	50,000.00	0.040000	2,000.00	0.08	3,999.90	(1,999.90)	(50.00) %	0.26 %
KZR.AX	Kalamazoo Resources Limited	8,000.00	0.115000	920.00	0.26	2,089.95	(1,169.95)	(55.98) %	0.12 %
KCN.AX	Kingsgate Consolidated Limited.	2,000.00	1.505000	3,010.00	1.41	2,819.95	190.05	6.74 %	0.39 %
MZZ.AX	Matador Mining Limited	4,000.00	0.055000	220.00	0.23	910.00	(690.00)	(75.82) %	0.03 %
MTC.AX	Metalstech Limited	4,500.00	0.225000	1,012.50	0.43	1,944.95	(932.45)	(47.94) %	0.13 %
MGV.AX	Musgrave Minerals Limited	8,000.00	0.285000	2,280.00	0.24	1,899.95	380.05	20.00 %	0.29 %
PRU.AX	Perseus Mining Limited	2,000.00	1.650000	3,300.00	1.71	3,427.44	(127.44)	(3.72) %	0.42 %
RXM.AX	Rex Minerals Limited	10,000.00	0.230000	2,300.00	0.22	2,229.93	70.07	3.14 %	0.30 %
SLR.AX	Silver Lake Resources Limited	2,000.00	0.965000	1,930.00	1.44	2,888.54	(958.54)	(33.18) %	0.25 %
TLG.AX	Talga Group Ltd	1,000.00	1.485000	1,485.00	1.27	1,269.95	215.05	16.93 %	0.19 %
TIE.AX	Tietto Minerals Limited	8,000.00	0.465000	3,720.00	0.54	4,324.90	(604.90)	(13.99) %	0.48 %
WAF.AX	West African Resources Limited	4,000.00	0.865000	3,460.00	1.04	4,144.88	(684.88)	(16.52) %	0.44 %
				49,559.42		63,629.34	(14,069.92)	(22.11) %	6.37 %
				777,734.40		619,281.47	158,452.93	25.59 %	100.00 %

Wellspring Super Fund Investment Summary with Market Movement

Investmer	nt	Units	Market	Market	Average	Accounting		Unrealised	Realised
			Price	Value	Cost	Cost	Overall	Current Year	Movement
Cash/Ban	k Accounts								
	CBA Direct Investment Acct 18222394		1,837.050000	1,837.05	1,837.05	1,837.05			
	WBC DIY Super Savings 328174		242.100000	242.10	242.10	242.10			
	WBC DIY Super Working 308368		4,196.140000	4,196.14	4,196.14	4,196.14			
				6,275.29		6,275.29			
	nd Fittings (at written down valu	•							
3/5AOLEAN DER	Air Conditioner	1.00	0.000000	0.00	1,716.24	1,716.24	(1,716.24)	0.00	0.00
				0.00		1,716.24	(1,716.24)	0.00	0.00
	estments D2 Gold Bullion 250g	2.00	22,974.920000	45,949.84	13,783.00	27,566.00	18,383.84	3,173.44	0.00
50g WELLGOL[00g	D5 Gold Bullion 500g	1.00	45,949.850000	45,949.85	27,634.16	27,634.16	18,315.69	3,173.44	0.00
-				91,899.69		55,200.16	36,699.53	6,346.88	0.00
	e Properties (Australian - Resid	•							
OLEANDE	R 3/5a Oleander Street, Daisy Hill QLD, Australia	1.00	630,000.000000	630,000.00	492,460.44	492,460.44	137,539.56	62,500.00	0.00
				630,000.00		492,460.44	137,539.56	62,500.00	0.00
Shares in	Listed Companies (Australian)								
ALC.AX	Alcidion Group Limited	5,000.00	0.095000	475.00	0.10	510.00	(35.00)	(35.00)	0.00
APX.AX	Appen Limited	500.00	2.390000	1,195.00	2.89	1,444.95	(249.95)	(249.95)	0.00
ARU.AX	Arafura Rare Earths Ltd	6,000.00	0.305000	1,830.00	0.47	2,790.01	(960.01)	(960.00)	0.00
AR3.AX	Australian Rare Earths Limited	2,000.00	0.310000	620.00	0.51	1,010.00	(390.00)	(390.00)	0.00
BGL.AX	Bellevue Gold Limited	2,000.00	1.270000	2,540.00	1.35	2,699.96	(159.96)	33.37	1,506.78
BC8.AX	Black Cat Syndicate Limited	7,500.00	0.375000	2,812.50	0.39	2,902.40	(89.90)	562.50	0.00
BTR.AX	Brightstar Resources Limited	78,947.00	0.011000	868.42	0.01	868.42	0.00	0.00	0.00
CNB.AX	Carnaby Resources Limited	2,000.00	1.050000	2,100.00	1.55	3,109.95	(1,009.95)	(1,009.95)	0.00
CPT.AX	Cipherpoint Limited	1,000.00	0.006000	6.00	1.01	1,009.98	(1,003.98)	(11.50)	0.00
COI.AX	Comet Ridge Limited	5,000.00	0.165000	825.00	0.19	935.00	(110.00)	(25.00)	0.00
DEG.AX	De Grey Mining Limited	2,000.00	1.345000	2,690.00	1.50	3,009.95	(319.95)	(35.01)	3,075.1 <i>°</i>
DYL.AX	Deep Yellow Limited	0.00	0.755000	0.00	0.00	0.00	0.00	(141.01)	251.17
	•							· · · ·	0.00

Wellspring Super Fund Investment Summary with Market Movement

Investmer	nt	Units	Market Price	Market Value	Average Cost	Accounting Cost	Overall	Unrealised Current Year	Realised Movement
FME.AX	Future Metals NI	15,000.00	0.033000	495.00	0.17	2,494.95	(1,999.95)	(1,530.00)	0.00
GOR.AX	Gold Road Resources Limited	2,000.00	1.485000	2,970.00	1.94	3,889.96	(919.96)	(705.08)	2,555.22
GBR.AX	Great Boulder Resources Limited	20,000.00	0.072000	1,440.00	0.10	2,079.95	(639.95)	(639.95)	0.00
GSR.AX	Greenstone Resources Limited	15,000.00	0.017000	255.00	0.03	454.99	(199.99)	(360.00)	0.00
HFR.AX	Highfield Resources Limited	2,000.00	0.545000	1,090.00	0.66	1,328.58	(238.58)	(238.58)	0.00
HRZ.AX	Horizon Minerals Limited	50,000.00	0.040000	2,000.00	0.08	3,999.90	(1,999.90)	(1,119.95)	0.00
KZR.AX	Kalamazoo Resources Limited	8,000.00	0.115000	920.00	0.26	2,089.95	(1,169.95)	(330.00)	0.00
KCN.AX	Kingsgate Consolidated Limited.	2,000.00	1.505000	3,010.00	1.41	2,819.95	190.05	350.00	0.00
KSN.AX	Kingston Resources Limited	0.00	0.078000	0.00	0.00	0.00	0.00	2,019.90	(1,739.85)
KWR.AX	Kingwest Resources Limited	0.00	0.029000	0.00	0.00	0.00	0.00	160.00	(591.58)
MZZ.AX	Matador Mining Limited	4,000.00	0.055000	220.00	0.23	910.00	(690.00)	(320.00)	0.00
MTC.AX	Metalstech Limited	4,500.00	0.225000	1,012.50	0.43	1,944.95	(932.45)	(932.45)	0.00
MGV.AX	Musgrave Minerals Limited	8,000.00	0.285000	2,280.00	0.24	1,899.95	380.05	380.05	0.00
NML.AX	Navarre Minerals Limited	0.00	0.019000	0.00	0.00	0.00	0.00	1,444.95	(1,414.90)
PRU.AX	Perseus Mining Limited	2,000.00	1.650000	3,300.00	1.71	3,427.44	(127.44)	130.00	0.00
RMS.AX	Ramelius Resources Limited	0.00	1.260000	0.00	0.00	0.00	0.00	1,589.95	(1,737.58)
RXM.AX	Rex Minerals Limited	10,000.00	0.230000	2,300.00	0.22	2,229.93	70.07	950.00	0.00
SLR.AX	Silver Lake Resources Limited	2,000.00	0.965000	1,930.00	1.44	2,888.54	(958.54)	1.40	(381.35)
TLG.AX	Talga Group Ltd	1,000.00	1.485000	1,485.00	1.27	1,269.95	215.05	215.05	0.00
TIE.AX	Tietto Minerals Limited	8,000.00	0.465000	3,720.00	0.54	4,324.90	(604.90)	(604.90)	0.00
WAF.AX	West African Resources Limited	4,000.00	0.865000	3,460.00	1.04	4,144.88	(684.88)	(1,195.94)	636.08
				49,559.42		63,629.34	(14,069.92)	(2,427.05)	2,159.11
				777,734.40		619,281.47	158,452.93	66,419.83	2,159.11

Opening Bal	ance	Additions	i		Disposals		C	losing Balance	
Units	Cost	Units	Cost	Units	Cost	Accounting Profit/(Loss)	Units	Cost	Market Value
vestment Acct 18	222394								
	12,520.60		34,699.23		(45,382.78)			1,837.05	1,837.05
er Savings 32817	74								
	1,581.79		19,960.31		(21,300.00)			242.10	242.10
er Working 3083	68								
	2,283.04		55,243.36		(53,330.26)			4,196.14	4,196.14
_	16,385.43		109,902.90		(120,013.04)			6,275.29	6,275.29
ings (at written o	lown value) - Unitis	ed							
ER1 - Air Conditio	oner								
1.00	1,716.24						1.00	1,716.24	0.00
	1,716.24							1,716.24	0.00
ts									
50g - Gold Bullior	n 250g								
2.00	27,566.00						2.00	27,566.00	45,949.84
00g - Gold Bullior	n 500g								
1.00	27,634.16						1.00	27,634.16	45,949.85
	55,200.16							55,200.16	91,899.69
erties (Australia	an - Residential)								
- 3/5a Oleander S	Street, Daisy Hill QL), Australia							
1.00	492,460.44						1.00	492,460.44	630,000.00
	492,460.44							492,460.44	630,000.00
	Units vestment Acct 18: er Savings 32817 er Working 30836 ngs (at written of 1.00 2.00 00g - Gold Bullior 1.00 00g - Gold Bullior 1.00 erties (Australia - 3/5a Oleander S	Units Cost vestment Acct 18222394 12,520.60 er Savings 328174 1,581.79 er Working 308368 2,283.04 2,283.04 16,385.43 ngs (at written down value) - Unitis ER1 - Air Conditioner 1.00 1,716.24 1,716.24 1,716.24 is 50g - Gold Bullion 250g 2.00 27,566.00 00g - Gold Bullion 500g 1.00 1.00 27,634.16 55,200.16 55,200.16 erties (Australian - Residential) - 3/5a Oleander Street, Daisy Hill QLE	UnitsCostUnitsunitsCostUnitsvestment Acct 18222394 12,520.6012,520.60er Savings 328174 1,581.791,581.79er Working 308368 2,283.042,283.0416,385.4316,385.43ngs (at written down value) - UnitisedER1 - Air Conditioner 1.001,716.241.001,716.24is50g - Gold Bullion 250g 2.0027,566.0000g - Gold Bullion 500g 1.0027,634.1655,200.16erties (Australian - Residential)- 3/5a Oleander Street, Daisy Hill QLD, Australia	Units Cost Units Cost restment Acct 18222394 12,520.60 34,699.23 er Savings 328174 1,581.79 19,960.31 er Working 308368 2,283.04 55,243.36 16,385.43 109,902.90 ngs (at written down value) - Unitised 1,716.24 ER1 - Air Conditioner 1,716.24 1.00 1,716.24 50g - Gold Bullion 250g 2.00 2.00 27,566.00 D0g - Gold Bullion 500g 1.00 1.00 27,634.16 55,200.16 55,200.16	Units Cost Units Cost Units restment Acct 18222394 12,520.60 34,699.23 34,699.23 er Savings 328174 1,581.79 19,960.31 er Working 308368 2,283.04 55,243.36 16,385.43 109,902.90 ngs (at written down value) - Unitised 34,699.23 ER1 - Air Conditioner 1,716.24 1.00 1,716.24 50g - Gold Bullion 250g 2.00 2.00 27,566.00 00g - Gold Bullion 500g 1.00 1.00 27,634.16 55,200.16 55,200.16 erties (Australian - Residential) - 3/5a Oleander Street, Daisy Hill QLD, Australia	Units Cost Units Cost Units Cost restment Acct 18222394 12,520.60 34,699.23 (45,382.78) er Savings 328174 1,581.79 19,960.31 (21,300.00) er Working 308368 2,283.04 55,243.36 (53,330.26) 16,385.43 109,902.90 (120,013.04) ngs (at written down value) - Unitised 1,716.24 1 1.00 1,716.24 1 1 1.00 27,566.00 27,566.00 100 00g - Gold Bullion 250g 2.00 27,634.16 55,200.16 erties (Australian - Residential) - 3/5a Oleander Street, Daisy Hill QLD, Australia 5300.00 100 100	Units Cost Units Cost Units Cost Accounting Profit/(Loss) restment Acct 18222394 12,520.60 34,699.23 (45,382.78) er restment Acct 18222394 12,520.60 34,699.23 (45,382.78) er er Savings 328174 1,581.79 19,960.31 (21,300.00) er er Working 308368 2,283.04 55,243.36 (53,330.26) 16,385.43 109,902.90 (120,013.04) ngs (at written down value) - Unitised ER1 - Air Conditioner 1.00 1,716.24 1.716.24 is 50g - Gold Bullion 250g 2.00 27,566.00 200 27,684.16 sts 55,200.16 55,200.16 55,200.16 55,200.16 55,200.16	Units Cost Units Cost Units Cost Accounting Profit/(Loss) Units restment Acct 18222394 12,520.60 34,699.23 (45,382.78) Units Units er Savings 328174 1,581.79 19,960.31 (21,300.00) Units Units	Units Cost Units Cost Units Cost Accounting Profit/(Loss) Units Cost restment Acct 18222394 12,520.60 34,699.23 (45,382.78) 1,837.05 er Savings 328174 1,581.79 19,960.31 (21,300.00) 242.10 er Working 308368 2.283.04 55,243.36 (53,330.26) 4,196.14 16,385.43 109,902.90 (120,013.04) 6,275.29 ngs (at written down value) - Unitised 1.00 1.716.24 1,716.24 1.00 1,716.24 1.00 1.716.24 s 30g - Gold Bullion 250g 2.00 27,566.00 2.00 27,566.00 2.00 27,566.00 00g - Gold Bullion 500g 1.00 27,654.16 55,200.16 st 55,200.16 55,200.16 55,200.16

Opening Balar		Addition	5		Disposals			osing Balance	
Units	Cost	Units	Cost	Units	Cost	Accounting Profit/(Loss)	Units	Cost	Market Value
companies (Aust	ralian)								
on Group Limited									
		5,000.00	510.00				5,000.00	510.00	475.00
n Limited									
		500.00	1,444.95				500.00	1,444.95	1,195.00
ıra Rare Earths Lt	d								
0.00	0.01	6,000.00	2,790.00				6,000.00	2,790.01	1,830.00
alian Rare Earths	Limited								
		2,000.00	1,010.00				2,000.00	1,010.00	620.00
vue Gold Limited									
1,000.00	833.33	4,000.00	4,539.90	(3,000.00)	(2,673.27)	1,506.78	2,000.00	2,699.96	2,540.00
Cat Syndicate Lir	mited								
7,500.00	2,902.40						7,500.00	2,902.40	2,812.50
tstar Resources L	imited								
		78,947.00	868.42			0.00	78,947.00	868.42	868.42
aby Resources Lir	mited								
		2,000.00	3,109.95				2,000.00	3,109.95	2,100.00
erpoint Limited									
1,000.00	1,009.98						1,000.00	1,009.98	6.00
et Ridge Limited									
5,000.00	935.00						5,000.00	935.00	825.00
rey Mining Limite	d								
4,000.00	3,504.94	2,000.00	3,009.95	(4,000.00)	(3,504.94)	3,075.11	2,000.00	3,009.95	2,690.00
Yellow Limited									
	companies (Aust on Group Limited in Limited ira Rare Earths Lt 0.00 alian Rare Earths vue Gold Limited 1,000.00 Cat Syndicate Lii 7,500.00 tstar Resources Li aby Resources Li aby Resources Li crpoint Limited 1,000.00 t Ridge Limited 5,000.00 rey Mining Limite 4,000.00	companies (Australian) on Group Limited in Limited ara Rare Earths Ltd 0.00 0.01 alian Rare Earths Limited vue Gold Limited 1,000.00 833.33 Cat Syndicate Limited 7,500.00 2,902.40 tstar Resources Limited aby Resources Limited 1,000.00 1,009.98 t Ridge Limited 5,000.00 935.00 rey Mining Limited 4,000.00 3,504.94	Companies (Australian) on Group Limited 5,000.00 In Limited 500.00 In Limited 500.00 In Limited 500.00 Ira Rare Earths Ltd 0.00 0.00 0.01 6,000.00 alian Rare Earths Limited 2,000.00 Vue Gold Limited 2,000.00 1,000.00 833.33 4,000.00 Cat Syndicate Limited 78,947.00 Aby Resources Limited 2,000.00 aby Resources Limited 2,000.00 1,000.00 1,009.98 t Ridge Limited 5,000.00 5,000.00 935.00 rey Mining Limited 4,000.00 4,000.00 3,504.94 2,000.00	Companies (Australian) on Group Limited 5,000.00 n Limited 500.00 n Limited 500.00 n Limited 500.00 n Limited 500.00 1,444.95 ra Rare Earths Ltd 0.00 0.01 6,000.00 2,790.00 alian Rare Earths Limited 2,000.00 1,000.00 833.33 4,000.00 4,539.90 Cat Syndicate Limited 78,947.00 7,500.00 2,902.40 tstar Resources Limited 2,000.00 1,000.00 1,009.98 t Ridge Limited 3,109.95 repoint Limited 2,000.00 1,000.00 1,009.98 t Ridge Limited 5,000.00 5,000.00 935.00 rey Mining Limited 2,000.00 3,009.95	Sompanies (Australian) on Group Limited 5,000.00 510.00 n Limited 500.00 1,444.95 ra Rare Earths Ltd 0.00 0.01 6,000.00 2,790.00 alian Rare Earths Limited 2,000.00 1,010.00 1,010.00 rue Gold Limited 2,000.00 1,010.00 (3,000.00) rus Gold Limited 2,000.00 4,539.90 (3,000.00) rus Gold Limited 7,500.00 2,902.40 (3,000.00) Cat Syndicate Limited 78,947.00 868.42 aby Resources Limited 2,000.00 3,109.95 propoint Limited 1,009.98 1 1,000.00 1,009.98 1 t Ridge Limited 5,000.00 935.00 rey Mining Limited 2,000.00 3,009.95 (4,000.00)	Sompanies (Australian) 5,000.00 510.00 on Group Limited 5,000.00 510.00 n Limited 500.00 1,444.95 ra Rare Earths Ltd 0.00 0.01 0.00 0.01 6,000.00 2,790.00 alian Rare Earths Limited 2,000.00 1,010.00 rue Gold Limited 2,000.00 1,010.00 1,000.00 833.33 4,000.00 4,539.90 (3,000.00) (2,673.27) Cat Syndicate Limited 78,947.00 868.42 2,000.00 3,109.95 aby Resources Limited 2,000.00 3,109.95 4,000.00 3,504.94 2,000.00 3,009.95 (4,000.00) (3,504.94)	Profit/Loss) companies (Australian) on Group Limited 5,000.00 510.00 n Limited 500.00 1 Limited 500.00 1 Limited 500.00 0.00 0.01 0.00 0.01 0.00 0.01 0.00 0.01 0.00 0.01 0.00 1,010.00 rue Gold Limited 2,000.00 1,000.00 833.33 4,000.00 833.33 4,000.00 833.33 4,000.00 833.33 4,000.00 834.2 0.00 75,947.00 868.42 0.00 aby Resources Limited 75,947.00 1,000.00 1,009.98 erpoint Limited 2,000.00 1,000.00 1,009.98 erpoint Limited 2,000.00 1,000.00 935.00 rey Mining Limited 2,000.00 0,000.00 3,504.94 2,000.00 3,099.95	Profit/Loss) companies (Australian) on Group Limited 5,000.00 510.00 5,000.00 n Limited 500.00 1,444.95 500.00 na Rare Earths Ltd 500.00 2,790.00 6,000.00 0.00 0.01 6,000.00 2,790.00 6,000.00 alian Rare Earths Ltd 2,000.00 1,010.00 2,000.00 cue Gold Limited 2,000.00 1,010.00 2,000.00 cue Gold Limited 2,000.00 4,539.90 (3,000.00) (2,673.27) 1,506.78 2,000.00 cue Gold Limited 75.90.00 2,902.40 7,500.00 76,947.00 2,000.00 cat Syndicate Limited 78,947.00 868.42 0.00 78,947.00 2,000.00 aby Resources Limited 2,000.00 3,109.95 2,000.00 1,000.00 1,000.00 repoint Limited 1,000.00 3,009.98 5,000.00 5,000.00 5,000.00 repoint Limited 1,000.00 350.0 5,000.00 5,000.00 5,000.00 <	Profit/(Loss) isongenies (Australian) on Group Limited 5,000.00 510.00 5,000.00 510.00 n Limited 500.00 1,444.95 500.00 1,444.95 ra Rare Earths Lid 0.00 0.01 6,000.00 2,790.00 6,000.00 2,790.00 alian Rare Earths Limited 2,000.00 1,010.00 2,000.00 1,010.00 2,000.00 1,010.00 vie God Limited 2,000.00 1,010.00 2,000.00 2,699.90 2,000.00 2,699.90 1,000.00 833.33 4,000.00 4,539.90 (3,000.00) (2,673.27) 1,506.78 2,000.00 2,699.90 2,550.00 2,902.40 7,500.00 7,500.00 2,902.40 3,109.95 3,109.95 3,109.95 3,109.95 3,109.95 3,109.95 3,000.00 7,694.00 3,609.40 3,009.95 3,009.95 3,009.95 3,009.95 3,009.95 3,009.95 3,009.95 3,009.95 3,009.95 3,009.95 3,009.95 3,009.95 3,009.95 3,00

Investment	Opening Bala	nce	Addition	IS		Disposals		CI	osing Balance	
_	Units	Cost	Units	Cost	Units	Cost	Accounting Profit/(Loss)	Units	Cost	Market Value
	1,000.00	453.99			(1,000.00)	(453.99)	251.17		0.00	
DLI.AX - D	Delta Lithium Limited									
			2,000.00	1,139.95				2,000.00	1,139.95	1,710.00
FME.AX -	Future Metals NI									
	15,000.00	2,494.95						15,000.00	2,494.95	495.00
GOR.AX -	Gold Road Resources	s Limited								
	7,000.00	8,124.88	2,000.00	3,889.95	(7,000.00)	(8,124.87)	2,555.23	2,000.00	3,889.96	2,970.00
GBR.AX -	Great Boulder Resour	ces Limited								
			20,000.00	2,079.95				20,000.00	2,079.95	1,440.00
GSR.AX -	Greenstone Resource	s Limited								
	15,000.00	454.99						15,000.00	454.99	255.00
HFR.AX -	Highfield Resources L	imited								
			2,000.00	1,328.58				2,000.00	1,328.58	1,090.00
HRZ.AX -	Horizon Minerals Limit	ed								
	20,000.00	2,219.95	30,000.00	1,779.95				50,000.00	3,999.90	2,000.00
KZR.AX - I	Kalamazoo Resources	Limited								
	4,000.00	1,479.95	4,000.00	610.00				8,000.00	2,089.95	920.00
KCN.AX -	Kingsgate Consolidate	ed Limited.								
	2,000.00	2,819.95						2,000.00	2,819.95	3,010.00
KSN.AX -	Kingston Resources L	imited								
	20,000.00	3,639.90			(20,000.00)	(3,639.90)	(1,739.85)		0.00	
KWR.AX -	Kingwest Resources	Limited								
	15,000.00	910.00	15,000.00	550.00	(30,000.00)	(1,460.00)	(591.58)		0.00	
MZZ.AX -	Matador Mining Limite	d								
	5									

/estment	Opening Bal	ance	Addition	s		Disposals		Closing Balance			
	Units	Cost	Units	Cost	Units	Cost	Accounting Profit/(Loss)	Units	Cost	Market Value	
	4,000.00	910.00						4,000.00	910.00	220.0	
MTC.AX - N	Metalstech Limited										
			4,500.00	1,944.95				4,500.00	1,944.95	1,012.5	
MGV.AX - N	Musgrave Minerals L	imited									
			8,000.00	1,899.95				8,000.00	1,899.95	2,280.0	
NML.AX - N	Navarre Minerals Lim	nited									
	25,000.00	2,519.95			(25,000.00)	(2,519.95)	(1,414.90)		0.00		
PRU.AX - P	Perseus Mining Limit	ed									
	2,000.00	3,427.44						2,000.00	3,427.44	3,300.00	
RMS.AX - F	Ramelius Resources	Limited									
	2,000.00	3,329.95			(2,000.00)	(3,329.95)	(1,737.58)		0.00		
RXM.AX - F	Rex Minerals Limited	I									
	10,000.00	2,229.93						10,000.00	2,229.93	2,300.00	
SLR.AX - S	Silver Lake Resource	s Limited									
	4,000.00	5,799.94			(2,000.00)	(2,911.40)	(381.35)	2,000.00	2,888.54	1,930.00	
TLG.AX - T	alga Group Ltd										
			1,000.00	1,269.95				1,000.00	1,269.95	1,485.00	
TIE.AX - Tie	etto Minerals Limited	ł									
			8,000.00	4,324.90				8,000.00	4,324.90	3,720.00	
WAF.AX - V	West African Resour	ces Limited									
	5,000.00	5,538.94	3,000.00	3,149.90	(4,000.00)	(4,543.96)	636.09	4,000.00	4,144.88	3,460.00	
		55,540.37		41,251.20		(33,162.23)	2,159.12		63,629.34	49,559.42	
	_	621,302.64		151,154.10		(153,175.27)	2,159.12		619,281.47	777,734.40	

Wellspring Super Fund Realised Capital Gains Report

nvestment		Acc	ounting Treatme	nt					Tax Treatme	ent		
urchase contract Date	Disposal Contract Date	Units	Cost	Proceeds	Accounting Profit/(Loss)	Adjusted Cost Base	Reduced Cost Base	Indexed Cost Base	Indexed Gains	Discounted Gains (Gross)	Other Gains	Capita Loss
hares in List	ted Companies ((Australian)										
BGL.AX - B	Bellevue Gold Lim	iited										
18/11/2022	08/05/2023	2,000.00	1,839.95	2,786.70	946.75	1,839.95	1,839.95	0.00	0.00	0.00	946.75	0.00
24/09/2021	08/05/2023	1,000.00	833.33	1,393.35	560.03	833.33	833.33	0.00	0.00	560.03	0.00	0.00
		3,000.00	2,673.28	4,180.05	1,506.78	2,673.28	2,673.28	0.00	0.00	560.03	946.75	0.00
DEG.AX - D	De Grey Mining L	imited										
20/06/2022	08/05/2023	3,000.00	2,719.95	4,935.04	2,215.09	2,719.95	2,719.95	0.00	0.00	0.00	2,215.09	0.00
20/08/2020	08/05/2023	1,000.00	784.99	1,645.01	860.03	784.99	784.99	0.00	0.00	860.03	0.00	0.00
		4,000.00	3,504.94	6,580.05	3,075.12	3,504.94	3,504.94	0.00	0.00	860.03	2,215.09	0.00
DYL.AX - D	Deep Yellow Limit	ed										
18/09/2018	24/11/2022	1,000.00	453.99	705.16	251.17	453.99	453.99	0.00	0.00	251.17	0.00	0.00
		1,000.00	453.99	705.16	251.17	453.99	453.99	0.00	0.00	251.17	0.00	0.00
GOR.AX - (Gold Road Resou	rces Limited										
27/06/2022	26/07/2022	4,000.00	4,699.95	4,850.05	150.10	4,699.95	4,699.95	0.00	0.00	0.00	150.10	0.00
24/06/2022	08/05/2023	2,000.00	2,419.95	3,886.70	1,466.75	2,419.95	2,419.95	0.00	0.00	0.00	1,466.75	0.00
19/03/2020	08/05/2023	1,000.00	1,004.98	1,943.35	938.38	1,004.98	1,004.98	0.00	0.00	938.38	0.00	0.00
		7,000.00	8,124.88	10,680.10	2,555.23	8,124.88	8,124.88	0.00	0.00	938.38	1,616.85	0.00
KSN.AX - K	Kingston Resourc	es Limited										
07/06/2022	18/11/2022	10,000.00	1,419.95	950.03	(469.93)	1,419.95	1,419.95	0.00	0.00	0.00	0.00	(469.93
18/11/2021	18/11/2022	10,000.00	2,219.95	950.03	(1,269.93)	2,219.95	2,219.95	0.00	0.00	0.00	0.00	(1,269.93
		20,000.00	3,639.90	1,900.06	(1,739.86)	3,639.90	3,639.90	0.00	0.00	0.00	0.00	(1,739.86

Wellspring Super Fund Realised Capital Gains Report

Investment		Acc	ounting Treatme	nt					Tax Treatme	ent		
Purchase Contract Date	Disposal Contract Date	Units	Cost	Proceeds	Accounting Profit/(Loss)	Adjusted Cost Base	Reduced Cost Base	Indexed Cost Base	Indexed Gains	Discounted Gains (Gross)	Other Gains	Capital Loss
Shares in List	ed Companies ((Australian)										
23/06/2022	29/05/2023	15,000.00	910.00	434.21	(475.79)	910.00	910.00	0.00	0.00	0.00	0.00	(475.79)
11/04/2023	29/05/2023	15,000.00	550.00	434.21	(115.79)	550.00	550.00	0.00	0.00	0.00	0.00	(115.79)
		30,000.00	1,460.00	868.42	(591.58)	1,460.00	1,460.00	0.00	0.00	0.00	0.00	(591.58)
NML.AX - N	lavarre Minerals	Limited										
21/10/2021	18/11/2022	25,000.00	2,519.95	1,105.05	(1,414.90)	2,519.95	2,519.95	0.00	0.00	0.00	0.00	(1,414.90)
		25,000.00	2,519.95	1,105.05	(1,414.90)	2,519.95	2,519.95	0.00	0.00	0.00	0.00	(1,414.90)
RMS.AX - F	Ramelius Resour	ces Limited										
09/07/2021	18/11/2022	2,000.00	3,329.95	1,592.37	(1,737.58)	3,329.95	3,329.95	0.00	0.00	0.00	0.00	(1,737.58)
		2,000.00	3,329.95	1,592.37	(1,737.58)	3,329.95	3,329.95	0.00	0.00	0.00	0.00	(1,737.58)
SLR.AX - S	ilver Lake Resou	rces Limited										
21/06/2022	08/05/2023	2,000.00	2,911.40	2,530.05	(381.35)	2,911.40	2,911.40	0.00	0.00	0.00	0.00	(381.35)
		2,000.00	2,911.40	2,530.05	(381.35)	2,911.40	2,911.40	0.00	0.00	0.00	0.00	(381.35)
WAF.AX - V	Vest African Res	ources Limited	l									
29/11/2021	17/01/2023	2,000.00	2,500.00	2,590.03	90.03	2,500.00	2,500.00	0.00	0.00	90.03	0.00	0.00
15/04/2021	17/01/2023	1,000.00	1,048.99	1,295.01	246.02	1,048.99	1,048.99	0.00	0.00	246.02	0.00	0.00
14/01/2021	17/01/2023	1,000.00	994.98	1,295.01	300.04	994.98	994.98	0.00	0.00	300.04	0.00	0.00
		4,000.00	4,543.97	5,180.05	636.09	4,543.97	4,543.97	0.00	0.00	636.09	0.00	0.00
		98,000.00	33,162.26	35,321.36	2,159.12	33,162.26	33,162.26	0.00	0.00	3,245.70	4,778.69	(5,865.27)
		98,000.00	33,162.26	35,321.36	2,159.12	33,162.26	33,162.26	0.00	0.00	3,245.70	4,778.69	(5,865.27)

Wellspring Super Fund Capital Gains Reconciliation Report

	Total	Discounted	Indexed	Other	Notional
Losses available to offset					
Carried forward from prior losses Carried forward from prior losses - Collectables Current year capital losses Current year capital losses - Collectables	0.00 0.00 5,865.26 0.00				
Total Losses Available Total Losses Available - Collectables	5,865.26 0.00				
Capital Gains					
Capital gains from disposal of assets Capital gains from disposal of assets - Collectables Capital gains from trust distributions	8,024.37 0.00 0.00	3,245.68 0.00 0.00	0.00 0.00 0.00	4,778.69 0.00 0.00	0.00 0.00 0.00
Capital Gains Before Losses applied	8,024.37	3,245.68	0.00	4,778.69	0.00
Losses and discount applied					
Losses applied Losses applied - Collectables Capital gains after losses applied Capital gains after losses applied - Collectables	5,865.26 0.00 2,159.11 0.00	1,086.57 0.00 2,159.11 0.00	0.00 0.00 0.00 0.00	4,778.69 0.00 0.00 0.00	0.00 0.00 0.00 0.00
CGT Discount applied CGT Discount applied - Collectables	719.70 0.00				

Wellspring Super Fund Capital Gains Reconciliation Report

For The Period 01 July 2022 - 30 June 2023

	Total	Discounted	Indexed	Other	Notional
Net Capital Gain					
Net capital gain Net capital gain - Collectables	1,439.41 0.00				
Total Net Capital Gain (11A)	1,439.41				
Net Capital Losses Carried Forward to later income					
Net Capital Losses Carried Forward to later income years Net Capital Losses Carried Forward to later income years - Collectables	0.00 0.00				
Total Net Capital Losses Carried Forward to later income years (14V)	0.00				

<u>Note</u>

Refer to Realised Gains Report for details of Disposals at a Security level

Refer to Distribution Reconciliation Report for Trust Distribution details at a Security level

Wellspring Super Fund Investment Income Comparison Report

As at 30 June 2023

			Ledger Data					ASX & UU	T Data		
Investment		Transaction Date	Income Amount	Franking Credit	Date Payab	e Ex Div/Dist Date	Units On Hand	45 Day Qualified	Amount per share/unit	Estimated Income	Estimated Franking*
Reconciled											
Shares in Lis	sted Companies (Australian)										
GOR.AX	Gold Road Resources Limited	04/10/2022	30.00	12.86	04/10/2022	05/09/2022	3,000.00	3,000.00	0.0100	30.00	12.86
GOR.AX	Gold Road Resources Limited	27/03/2023	15.00	6.43	27/03/2023	01/03/2023	3,000.00	3,000.00	0.0050	15.00	6.43
PRU.AX	Perseus Mining Limited	12/10/2022	32.80	0.00	12/10/2022	12/09/2022	2,000.00	2,000.00	0.0164	32.80	0.00
PRU.AX	Perseus Mining Limited	06/04/2023	21.20	0.00	06/04/2023	07/03/2023	2,000.00	2,000.00	0.0106	21.20	0.00
RMS.AX	Ramelius Resources Limited	11/10/2022	20.00	8.57	11/10/2022	15/09/2022	2,000.00	2,000.00	0.0100	20.00	8.57
		-	119.00	27.86					0.0520	119.00	27.86
		=	119.00	27.86					0.0520	119.00	27.86

*Franking credit is estimated using 45 day qualified units. The estimation might not be accurate for preference shares and hedging arrangements.

Wellspring Super Fund Members Summary Report As at 30 June 2023

		Increas	es				Decre	eases			
Opening Balance	Contributions	Transfers In	Net Earnings	Insurance Proceeds	Pensions Paid	Contributions Tax	Taxes Paid	Benefits Paid/ Transfers Out	Insurance Premiums	Member Expenses	Closing Balance
Andre Francisco	us Ketels (Age: 84)										
KETAND00002A	- Accumulation										
	7,292.11		310.04			1,093.83	(29.28)				6,537.60
KETAND00003P	- Account Based Pe	nsion - Tax Free: 0	.00%								
714,751.10			83,485.87		27,020.00						771,216.97
714,751.10	7,292.11		83,795.91		27,020.00	1,093.83	(29.28)				777,754.57
714,751.10	7,292.11		83,795.91		27,020.00	1,093.83	(29.28)				777,754.57

Wellspring Super Fund **Members Statement**

Andre Franciscus Ketels 3 Grantsell Street Aspley, Queensland, 4034, Australia

Your Details

Your Details		Nominated Beneficiaries:	N/A
Date of Birth :	21/04/1939	Nomination Type:	N/A
Age:	84	Vested Benefits:	6,537.60
Tax File Number:	475473585	Total Death Benefit:	6,537.60
Date Joined Fund:	22/10/2007		
Service Period Start Date:	22/10/2007		
Date Left Fund:			
Member Code:	KETAND00002A		
Account Start Date:	22/10/2007		
Account Phase:	Accumulation Phase		
Account Description:	Accumulation		

Your Balance		Your Detailed Account Summary	
Total Benefits	6,537.60	Т	his Year
		Opening balance at 01/07/2022	
Preservation Components			
Preserved		Increases to Member account during the period	
Unrestricted Non Preserved	6,537.60	Employer Contributions	7,292.11
Restricted Non Preserved		Personal Contributions (Concessional)	
Tax Components		Personal Contributions (Non Concessional)	
Tax Free		Government Co-Contributions	
Taxable	6,537.60	Other Contributions	
Taxable	0,557.00	Proceeds of Insurance Policies	
		Transfers In	
r		Net Earnings	310.04
		Internal Transfer In	
		Decreases to Member account during the period	
		Pensions Paid	
6,000 -		Contributions Tax	1,093.83
		Income Tax	(29.28)
5,000 -		No TFN Excess Contributions Tax	(23.20)
		Excess Contributions Tax	
4,000 -		Refund Excess Contributions	
		Division 293 Tax	
3,000 -			
		Insurance Policy Premiums Paid Management Fees	
2,000 -			
		Member Expenses Benefits Paid/Transfers Out	
1,000 -			
		Superannuation Surcharge Tax	
		Internal Transfer Out	
2023	2022	Closing balance at 30/06/2023	6,537.60

Wellspring Super Fund **Members Statement**

Andre Franciscus Ketels 3 Grantsell Street Aspley, Queensland, 4034, Australia

Your Details

Your Details		Nominated Beneficiaries:	N/A
Date of Birth :	21/04/1939	Nomination Type:	N/A
Age:	84	Vested Benefits:	771,216.97
Tax File Number:	475473585	Total Death Benefit:	771,216.97
Date Joined Fund:	22/10/2007		
Service Period Start Date:	22/10/2007		
Date Left Fund:			
Member Code:	KETAND00003P		
Account Start Date:	31/10/2007		
Account Phase:	Retirement Phase		
Account Description:	Account Based Pension		

Your Balance		Your Detailed Account Summary	
	774 040 07		
Total Benefits	771,216.97	ר ו	This Year
		Opening balance at 01/07/2022	714,751.10
Preservation Components			
Preserved		Increases to Member account during the period	
Unrestricted Non Preserved	771,216.97	Employer Contributions	
Restricted Non Preserved		Personal Contributions (Concessional)	
Tay Components		Personal Contributions (Non Concessional)	
Tax Components		Government Co-Contributions	
Tax Free (0.00%)		Other Contributions	
Taxable	771,216.97	Proceeds of Insurance Policies	
		Transfers In	
		Net Earnings	83,485.87
		Internal Transfer In	
800,000 -			
800,000		Decreases to Member account during the period	
700,000 -		Pensions Paid	27,020.00
,		Contributions Tax	
600,000 -		Income Tax	
		No TFN Excess Contributions Tax	
500,000 -		Excess Contributions Tax	
		Refund Excess Contributions	
400,000 -		Division 293 Tax	
300,000 -		Insurance Policy Premiums Paid	
300,000		Management Fees	
200,000 -		Member Expenses	
		Benefits Paid/Transfers Out	
100,000 -		Superannuation Surcharge Tax	
		Internal Transfer Out	
2023	2022		
2023	2022	Closing balance at 30/06/2023	771,216.97

Wellspring Super Fund **Pension Summary**

As at 30 June 2023

Member Name : Ketels, Andre

Member Age : 83* (Date of Birth : 21/04/1939)

Member Code	Pension Type	Pension Start Date	Tax Free	Min / PF	Minimum	Maximum	Gross Pension Payments	PAYG	Net Pension Payment	Amount to reach Minimum
KETAND 00003P	Account Based Pension	31/10/2007	0.00%	3.50%	\$25,020.00*	N/A	\$27,020.00	\$0.00	\$27,020.00	NIL

*COVID-19 50% reduction has been applied to the minimum pension amount.

			\$25,020.00	\$0.00	\$27,020.00	\$0.00	\$27,020.00	\$0.00
Total :								

				\$25,020.00	\$0.00	\$27,020.00	\$0.00	\$27,020.00	\$0.00
*Ago as at 01/07	7/2022 or poncion	start data for now	noncione						

*Age as at 01/07/2022 or pension start date for new pensions.

Wellspring Super Fund Statement of Taxable Income

For the year ended 30 June 2023

	2023 \$
Benefits accrued as a result of operations	¢ 64,040.16
Less	
Increase in MV of investments	66,419.83
Exempt current pension income	27,321.00
Realised Accounting Capital Gains	2,159.12
	95,899.95
Add	
SMSF non deductible expenses	10,469.00
Pension Payments	27,020.00
Franking Credits	27.86
Net Capital Gains	1,439.00
	38,955.86
SMSF Annual Return Rounding	0.93
Taxable Income or Loss	7,097.00
Income Tax on Taxable Income or Loss	1,064.55
Less	
Franking Credits	27.86
CURRENT TAX OR REFUND	1,036.69
Supervisory Levy	259.00

1,295.69

AMOUNT DUE OR REFUNDABLE

* Distribution tax components review process has not been completed for the financial year.

eate Entries Financial Year Summary 01 July 2022 - 30 June 2023	
Total Profit	Amount
Income	101,828.92
Less Expense	37,788.76
Total Profit	64,040.16
Tax Summary	Amount
Fund Tax Rate	15.00 %
Total Profit	64,040.16
Less Permanent Differences	66,419.83
Less Timing Differences	0.00
Less Exempt Pension Income	27,321.00
Less Other Non Taxable Income	(27,020.00)
Less LIC Deductions	0.00
Add SMSF Non Deductible Expenses	10,469.00
Add Other Non Deductible Expenses	0.00
Add Total Franking/Foreign/TFN/FRW Credits	27.86
Less Realised Accounting Capital Gains	2,159.12
Add Total Net Capital Gains	1,439.41
Less Tax Losses Deducted	0.00
Add SMSF Annual Return Rounding	0.52
Taxable Income	7,097.00
Income Tax on Taxable Income or Loss	1,064.55
Profit/(Loss) Available for Allocation	Amount
Total Available Profit	83,768.05
Franking Credits	27.86
TFN Credits	0.00
Foreign Credits	0.00
FRW Credits	0.00
Total	83,795.91
Income Tax Expense Available for Allocation	Amoun
Income Tax on Taxable Income or Loss	1,064.55
Member Specific Income Tax	(1,093.83)
Total Income Tax Expense Allocation	(29.28)

Final Segment 1 from 01 July 2022 to 30 June 2023

Total Profit		Amou
Income		101,828.9
Less Expense		37,788.7
Total Profit		64,040.1
Create Entries Summary		Amou
Fund Tax Rate		15.00
Total Profit		64,040.2
Less Permanent Differences		66,419.8
Less Timing Differences		0.0
Less Exempt Pension Income		27,323.6
Less Other Non Taxable Income		(27,020.0
Add SMSF Non Deductible Expenses		10,470.8
Add Other Non Deductible Expenses		0.0
Add Total Franking/Foreign/TFN/FRW C	credits	27.8
Less Realised Accounting Capital Gains		2,159.7
Add Capital Gains Adjustment		1,439.4
Less Tax Losses Deducted		0.0
Add Taxable Income Adjustment		1.:
Taxable Income		7,097.
Income Tax on Taxable Income or Los	SS	1,064.
Member Weighted Balance Summary	Weighting%	Amou
Andre Ketels(KETAND00002A)	0.37	2,684.
Andre Ketels(KETAND00003P)	99.63	714,677.
Profit/(Loss) Available for Allocation		
Total Available Profit		83,768.
Franking Credits		27.
TFN Credits		0.
FRW Credits		0.
Total		83,795.
Allocation to Members	Weighting%	Αποι
Andre Ketels(KETAND00002A)	0.37	310.
Andre Ketels(KETAND00003P)	99.63	83,485.
Accumulation Weighted Balance Summary	Weighting%	Αποι
Andre Ketels(KETAND00002A)	100.00	2,684.
Andre Ketels(KETAND00003P)	0.00	714,677.
Income Tax Expense Available for Allocation		Amou
Income Tax on Taxable Income or Loss		1,064.
		(1,093.8
Member Specific Income Tax		
Member Specific Income Tax Total Income Tax Expense Allocation		(29.2

Allocation to Members	Weighting%	Amount
Andre Ketels(KETAND00002A)	100.00	(29.28)
Andre Ketels(KETAND00003P)	0.00	0.00

Calculation of daily member weighted balances

Andre Ketels (KETAND00002A)

Member Balance

01/07/2022	50010	Opening Balance	0.00	0.00
07/10/2022	52420	Contributions	422.84	309.31
07/10/2022	53800	Contributions Tax	(63.43)	(46.40)
24/01/2023	52420	Contributions	6,283.57	2,720.01
24/01/2023	53800	Contributions Tax	(942.54)	(408.00)
12/04/2023	52420	Contributions	585.70	128.37
12/04/2023	53800	Contributions Tax	(87.86)	(19.26)
		Total Amount (Weighted)		2,684.03

Andre Ketels (KETAND00003P)

Member Balance				
01/07/2022	50010	Opening Balance	714,751.10	714,751.10
30/06/2023	54160	Pensions Paid	(27,020.00)	(74.03)
		Total Amount (Weighted)		714,677.07

Calculation of Net Capital Gains

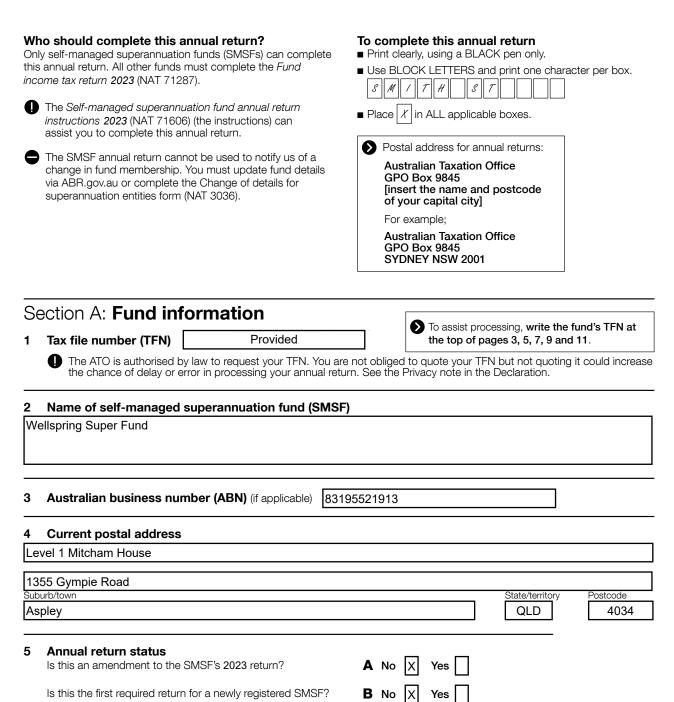
Capital gains from Unsegregated Pool	8,024.37			
Capital gains from Unsegregated Pool - Collectables	0.00			
Capital Gain Adjustment from prior segments	0.00			
Realised Notional gains	0.00			
Carried forward losses from prior years	0.00			
Current year capital losses from Unsegregated Pool	5,865.26			
Current year capital losses from Unsegregated Pool - Collectables	0.00			
Losses Applied	5,865.26			
Total CGT Discount Applied	719.70			
Capital Gain /(Losses carried forward)	1,439.41			
CGT allocated in prior segments	0.00			
Allocations of Net Capital Gains to Pools				
Capital Gain Proportion - Unsegregated Pool (2159.11/2159.11)=100.00%	1,439.41			
Foreign Tax Offset Calculations				
Segment 01 July 2022 to 30 June 2023				
Claimable FTO - Unsegregated Pool	0.00			

0.00

Claimable FTO

Total Claimable Foreign Credits for the Year	0.00
Foreign Tax Offset (Label C1)	0.00
Applied/Claimed FTO	0.00
Allocations of Foreign Tax Offset to Members	
Andre Ketels(KETAND00002A) - 100.00 %	0.00
Andre Ketels(KETAND00003P) - 0.00 %	0.00
Total Foreign Tax Offset Allocated to Members	0.00

Self-managed superannuation 2023



Tax File Number Provided

6 SMSF auditor

Auditor's name		
Title: Mr X Mrs Miss Ms Other		
Family name		
Nasmyth		
First given name Other given names		
Thomas Brodie		
SMSF Auditor Number Auditor's phone number		
100197984 0414598925		
Postal address		
P O Box 945		
Suburb/town	State/territory	Postcode
Hamilton	QLD	4007
Date audit was completed A A A A A A A A A A A A A A A A A A A		
Was Part A of the audit report qualified? B No X Yes		
Was Part B of the audit report qualified? C No X Yes		
If Part B of the audit report was qualified, have the reported issues been rectified? D No Yes		

7 Electronic funds transfer (EFT)

We need your self-managed super fund's financial institution details to pay any super payments and tax refunds owing to you.

A Fund's financial institution account details

This account is used for super contributions and rollovers. Do not provide a tax agent account here.

Fund BSB number	Fund account number	
Fund account name		
	— 1	

I would like my tax refunds made to this account. **X** Go to C.

B Financial institution account details for tax refunds

This account is used for tax refunds. You can provide a tax agent account here.

BSB number
Account name

Account number

C Electronic service address alias

Provide the electronic service address alias (ESA) issued by your SMSF messaging provider. (For example, SMSFdataESAAlias). See instructions for more information.

BGLSF360

				Тах	File Number Prov	/ided	
8	Status of SMSF	Australian superannuation fund	A No	Yes X	Fund benefit struc	ture	B A Code
		e fund trust deed allow acceptance of rernment's Super Co-contribution and Low Income Super Amounts?	C No	Yes X			
9	Was the fund wo	ound up during the income year	?				
	No 🗙 Yes 🚺 🖁	f yes, provide the date on /	Month	Year	Have all tax lodgmen and paymen obligations been met		Yes
10	Exempt current	pension income					
	Did the fund pay reti	rement phase superannuation income	stream benefi	its to one or	more members in the i	ncome y	/ear?
		exemption for current pension income of current pension income at Label A .	, you must pa <u>y</u>	y at least the	minimum benefit payn	nent unc	ler the law.
	No Go to Sec	tion B: Income.					
	Yes X Exempt cu	irrent pension income amount A\$	27	7,321			
	Which met	thod did you use to calculate your exe	mpt current pe	ension incom	ne?		
		Segregated assets method B					
		Unsegregated assets method CX	Was an actu	arial certifica	te obtained? D Yes	×	
	Did the fund have ar	ny other income that was assessable?					
	E Yes X Go to 3	Section B: Income.					
	No Choos Go to s	ing 'No' means that you do not have a Section C: Deductions and non-deduc	ny assessable tible expenses	e income, inc s. (Do not co	luding no-TFN quoted	contribu ome.)	utions.
		led to claim any tax offsets, you can lis on D: Income tax calculation statemen					

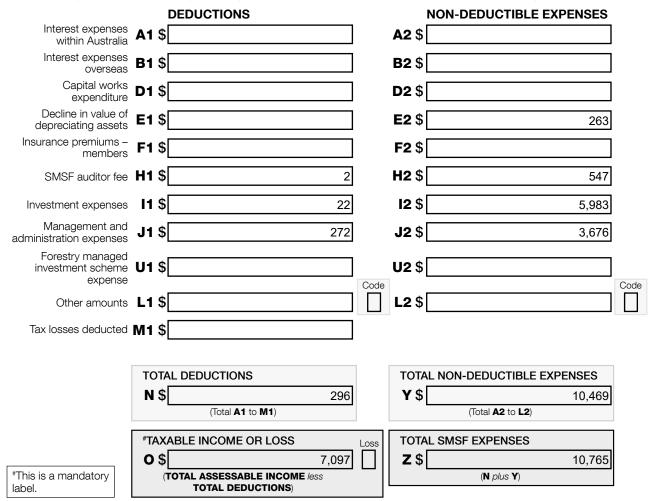
Section B: Income								
th	e retirement phase for the	entire year, ther	e was no d	other incom you can re	e tha cord	t w the	were supporting superannuation income as assessable, and you have not realis se at Section D: Income tax calculation	ed a deferred statement.
11 h	Did you have a cap (CGT) event duri		No	Yes X	\$10,0 2017	000 Tan	al capital loss or total capital gain is grea) or you elected to use the transitional CO Id the deferred notional gain has been re e and attach a <i>Capital gains tax (CGT)</i> s	GT relief in alised,
	Have yo exemption	u applied an n or rollover?	No X	Yes	Code	Э		
			Net c	capital gain	A :	\$[1,439	
Gross rent and other leasing and hiring income						\$[25,640	
			Gro	oss interest	C	\$[197	
		Forestry		investment me income	X	\$ [
	Gross foreign ind	come						Loss
D1	\$		Net forei	ign income	D	\$[
	Australian franking	credits from a Ne	ew Zealand	d company	E	\$[Number
				nsfers from reign funds	F	\$[0
		Gr	ross payme	ents where not quoted	н	\$[
C	alculation of assessable Assessable employer o		Gross	distribution		s ſ		
R1		7,292		artnerships ed dividend		՝ ∟ ሐ [
plus	Assessable personal c	ontributions		amount	J] ھ -	54	
R2	\$		^Franke	ed dividend amount	K	\$[65	
plus		ntributions	*Divider	nd franking credit	L	\$[27	
R3	(an amount must be include	0 ed even if it is zero)	*(Gross trust	M	۔ ¢۲		Code
less	Transfer of liability to life	insurance	d	istributions		₽ [
R6	company or PS			ssessable tributions	R	фГ	7 202	
RO	φ			(R1 plus R2 R3 less R6)	<u>п</u>	₽∟	7,292	
	alculation of non-arm's l	-]					Code
*Net	non-arm's length private co	ompany dividends	*Oth	ner income	S	\$[
	*Net non-arm's length true	st distributions		ble income	Т	ተ Г		
U2	-			hanged tax tus of fund	1	٦¢		
plus		ngth income		non-arm's		. г		
U3	\$	_	(subject to 4	th income 45% tax rate) U2 plus U3)	U	\$[
	[#] This is a mandatory		GPOS			-		Loss
	label.			pels A to U)	W	\$[34,714	
	*If an amount is entered at this label,	Exempt cu	rrent pensi	ion income	Y	\$[27,321	
	check the instructions to ensure the correct	TOTAL AS					7,393	
	tax treatment has been applied.	INCON	/IE (W less `	T) L			.,000	

Page 4

Section C: Deductions and non-deductible expenses

12 Deductions and non-deductible expenses

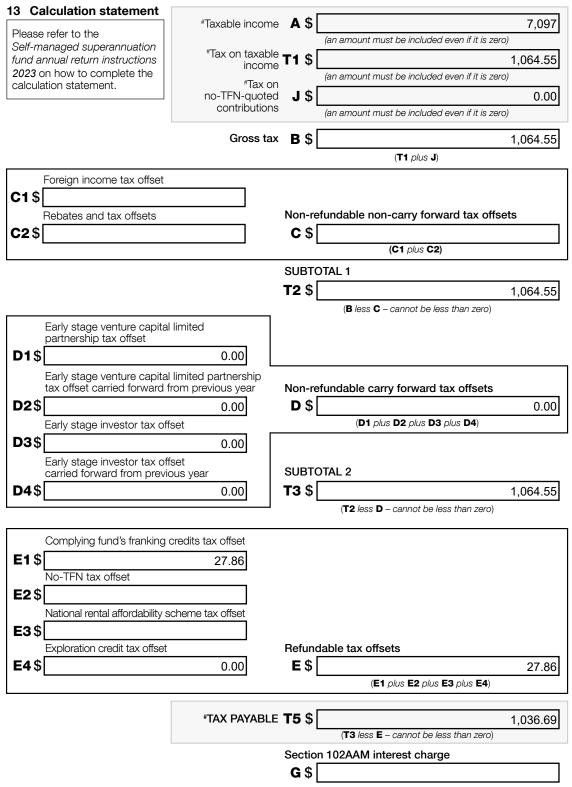
Under 'Deductions' list all expenses and allowances you are entitled to claim a deduction for. Under 'Non-deductible expenses', list all other expenses or normally allowable deductions that you cannot claim as a deduction (for example, all expenses related to exempt current pension income should be recorded in the 'Non-deductible expenses' column).



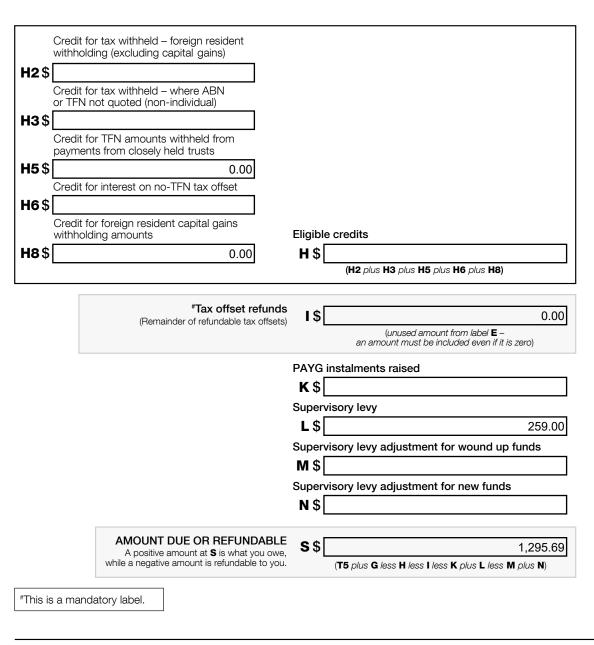
Section D: Income tax calculation statement

#Important:

Section B label R3, Section C label O and Section D labels A,T1, J, T5 and I are mandatory. If you leave these labels blank, you will have specified a zero amount.




Tax File Number Provided



Section E: Losses

14 Losses

If total loss is greater than \$100,000, complete and attach a Losses schedule 2023. Tax losses carried forward to later income years Net capital losses carried forward to later income years



Section F: Member information						
MEMBER 1 Title: Mr X Mrs Miss Other						
Family name						
Ketels						
	ner giver					
Andre	ancis	cus	S Day Month Year			
Member's TFN See the Privacy note in the Declaration. Provided			Date of birth Provided			
Contributions OPENING ACCOUNT BALANCE	≡ \$[714,751.10			
Refer to instructions for completing these labels.	ы		Proceeds from primary residence disposal			
Employer contributions	п	\$	Day Month Year			
A \$ 7,292.11	н	1	Receipt date / / / /			
ABN of principal employer			Assessable foreign superannuation fund amount			
	I	\$				
Personal contributions B \$			Non-assessable foreign superannuation fund amount			
CGT small business retirement exemption	J	\$	Transfer from reserve: assessable amount			
C \$	к	\$				
CGT small business 15-year exemption amount			Transfer from reserve: non-assessable amount			
D \$	L	\$				
Personal injury election E \$			Contributions from non-complying funds and previously non-complying funds			
► ♥ Spouse and child contributions	т	\$				
F\$			Any other contributions (including Super Co-contributions			
Other third party contributions			and Low Income Super Amounts)			
G \$	Μ	\$				
TOTAL CONTRIBUTION	s N	\$	7,292.11			
			(Sum of labels A to M)			
Other transactions	-		Allocated earnings or losses			
	0	\$	82,731.36			
Accumulation phase account balance	Б	\$	Inward rollovers and transfers			
S1 \$ 6,537.60	F	φ	Outward rollovers and transfers			
Retirement phase account balance – Non CDBIS	Q	\$				
S2 \$ 771,216.97			Lump Sum payments Code			
Retirement phase account balance	R1	\$				
- CDBIS			Income stream payments Code			
S3 \$0.00	R2	\$	27,020.00 M			
0 TRIS Count CLOSING ACCOUNT BALANCE	e S	\$	777,754.57 (S1 plus S2 plus S3)			
Accumulation phase valu	e X1	\$				
Retirement phase valu	e X2	\$				
Outstanding limited recours borrowing arrangement amour	e Y	\$				

Tax File Number Provided

I

Tax File Number Provided

15	Section H: Assets and liabilities						
15a	Australian managed investments	Listed trusts	A \$				
		Unlisted trusts	в\$				
		Insurance policy	c \$				
	\circ	ther managed investments					
15b	Australian direct investments	Cash and term deposits	Е\$	6,275			
	Limited recourse borrowing arrangemen	ts Debt securities	F \$				
	Australian residential real property J1 \$	Loans	G \$				
	Australian non-residential real property						
	J2\$	Listed shares	н\$	49,559			
	Overseas real property	Unlisted shares	I\$				
	J3 \$	Limited recourse	J \$				
	Australian shares	borrowing arrangements	••				
	J4 \$	Non-residential real property	К\$				
	Overseas shares J5 \$	Residentia	L\$	630,000			
	Other	real property Collectables and personal use assets	M ¢				
	J6 \$						
	Property count	Other assets	0 \$	92,956			
	J7						
15c	Other investments	Crypto-Currency	N \$				
15d	Overseas direct investments	Overseas shares	Р\$				
	Overseas n	on-residential real property	Q \$				
	Overse	eas residential real property	R \$				
	Overs	seas managed investments	S \$				
		Other overseas assets	т \$				
		ND OVERSEAS ASSETS libels A to T)	U \$	778,790			
15e	In-house assets Did the fund have a loan to, lease to or investment in, related partie (known as in-house assets at the end of the income year	s Ano Xi yes/ B)	\$				

				Tax File Nun	nber	Provided
15f	Limited recourse borrowing arrangements If the fund had an LRBA were the LRBA borrowings from a licensed financial institution? Did the members or related parties of the fund use personal guarantees or other security for the LRBA?	A No Yes B No Yes				
16	LIABILITIES Borrowings for limited recourse borrowing arrangements V1 \$ Permissible temporary borrowings V2 \$ Other borrowings					
	V3 \$	Borrowings	V	\$		
	Total member clos (total of all CLOSING ACCOUNT BALANCE s fro	Reserve accounts Other liabilities	X Y	\$		777,754 1,036
		TOTAL LIABILITIES	Z	\$		778,790

Section I: Taxation of financial arrangements 17 Taxation of financial arrangements (TOFA) Total TOFA gains H \$ Total TOFA losses I \$ Section J: Other information

Family trust election status		
If the trust or fund has made, or is making, a family trust election, write the four-di specified of the election (for example, for the 2022–23 income y		
If revoking or varying a family trust election, print R for revoke or prir and complete and attach the <i>Family trust election, revocation o</i>		
Interposed entity election status		
If the trust or fund has an existing election, write the earliest income year spe or fund is making one or more elections this year, write the earliest in specified and complete an <i>Interposed entity election or revocation</i> 2023 f	come year being C	
If revoking an interposed entity election, print and attach the <i>Interposed entity election or i</i>	R, and complete revocation 2023.	

Section K: Declarations



Penalties may be imposed for false or misleading information in addition to penalties relating to any tax shortfalls.

Important

Before making this declaration check to ensure that all income has been disclosed and the annual return, all attached schedules and any additional documents are true and correct in every detail. If you leave labels blank, you will have specified a zero amount or the label was not applicable to you. If you are in doubt about any aspect of the annual return, place all the facts before the ATO.

Privacy

The ATO is authorised by the *Taxation Administration Act 1953* to request the provision of tax file numbers (TFNs). We will use the TFN to identify the entity in our records. It is not an offence not to provide the TFN. However if you do not provide the TFN, the processing of this form may be delayed.

Taxation law authorises the ATO to collect information and disclose it to other government agencies. For information about your privacy go to **ato.gov.au/privacy**

TRUSTEE'S OR DIRECTOR'S DECLARATION:

I declare that, the current trustees and directors have authorised this annual return and it is documented as such in the SMSF's records. I have received a copy of the audit report and are aware of any matters raised therein. The information on this annual return, including any attached schedules and additional documentation is true and correct.

Authorised trustee's, director's or public officer's signatu	re
--	----

		Day Month Year
		Date / /
Preferred trustee or director conta	ct details:	
	Other	
Family name		
Ketels		
First given name	Other given names	
Andre	Franciscus	
Phone number 61403464049 Email address		
francis@allmetrohomes.com.au		
Non-individual trustee name (if applicable)		
Wellspring Investments Pty Ltd		
ABN of non-individual trustee	o prepare and complete this annual retu	ırn Hrs
	istrar of the Australian Business Register, in the integrity of the register. For further in	may use the ABN and business details which you formation, refer to the instructions.
TAX AGENT'S DECLARATION: I declare that the <i>Self-managed superannu</i> provided by the trustees, that the trustees correct, and that the trustees have authoris	have given me a declaration stating that	prepared in accordance with information the information provided to me is true and
Tax agent's signature		
		Day Month Year
Tax agent's contact details		
Title: Mr X Mrs Miss Ms O	Other	
Family name	-	
Greco		
First given name	Other given names	
Sam		
Tax agent's practice		
Sam Greco & Co		
Tax agent's phone number	Reference number	Tax agent number
07 32635200	WELL0012	74856004

Capital gains tax (CGT) schedule

2023

When completing this form

Print clearly, using a black or dark blue pen only.



Do not use correction fluid or covering stickers.

Sign next to any corrections with your full signature (not initials).

- Use in conjunction with company, trust, fund income tax return or the self-managed superannuation fund annual return.
- Refer to the Guide to capital gains tax 2023 available on our website at ato.gov.au for instructions on how to complete this schedule.

Tax file number (TFN) Provided

We are authorised by law to request your TFN. You do not have to quote your TFN. However, if you don't it could increase the chance of delay or error in processing your form.

Australian business number (ABN) 83195521913

Taxpayer's name

Wellspring Super Fund

Current year capital gains and capital losses 1

Shares in companies listed on an Australian	• •	Capital gain	Capital loss
securities exchange	A 3	8,023	K \$ 5,865
Other shares	в\$		L \$
Units in unit trusts listed on an Australian securities exchange	C \$;	M\$
Other units	D \$		N \$
Real estate situated in Australia	Е\$		O \$
Other real estate	F \$		Р\$
Amount of capital gains from a trust (including a managed fund)	G\$; 	
Collectables	Н\$		Q \$
Other CGT assets and any other CGT events	I \$		R \$
Amount of capital gain previously deferred under transitional CGT relief for superannuation funds	S \$	0	Add the amounts at labels K to R and write the total in item 2 label A – Total current year capital losses .
Total current year capital gains	J \$	8,023	

100017996BW

		Tax File Number	Provided
2	Capital losses		
	Total current year capital losses	A \$	5,865
	Total current year capital losses applied	в\$	5,865
	Total prior year net capital losses applied	C \$	
	Total capital losses transferred in applied (only for transfers involving a foreign bank branch or permanent establishment of a foreign financial entity)	D \$	
	Total capital losses applied	E \$	5,865
		Add amounts at B , C and	d D .
3	Unapplied net capital losses carried forward		
	Net capital losses from collectables carried forward to later income years	A \$	
	Other net capital losses carried forward to later income years	В\$	
		Add amounts at A and E to label V – Net capital I to later income years o	osses carried forward
4	CGT discount		
	Total CGT discount applied	A \$	719
5	CGT concessions for small business		
	Small business active asset reduction	A \$	
	Small business retirement exemption	в\$	
	Small business rollover	C \$	
	Total small business concessions applied	D \$	
6	Net capital gain		
	Net capital gain	A \$	1,439
		1J less 2E less 4A less 5 zero). Transfer the amour capital gain on your tax	nt at A to label A – Net

100017996BW

	r	Tax File Number	Provided
7	7 Earnout arrangements		
	Are you a party to an earnout arrangement? A Yes, as a buyer (Print \mathcal{X} in the appropriate box.)	Yes, as a seller	No
	If you are a party to more than one earnout arrangement, copy and attach a details requested here for each additional earnout arrangement.	separate sheet to thi	s schedule providing the
	How many years does the earnout arrangement run for?]	
	What year of that arrangement are you in?]	
	If you are the seller, what is the total estimated capital proceeds from the earnout arrangement?		
	Amount of any capital gain or loss you made under E \$		
	Request for amendment If you received or provided a financial benefit under a look-through earnout r wish to seek an amendment to that earlier income year, complete the follow		lier income year and you
	Income year earnout right created		
	Amended net capital gain or capital losses carried forward G \$		
8	8 Other CGT information required (if applicable)		CODE
	Small business 15 year exemption – exempt capital gains 🛛 🗚 💲		/
	Capital gains disregarded by a foreign resident B		
	Capital gains disregarded as a result of a scrip for scrip rollover C\$		
	Capital gains disregarded as a result of an inter-company asset rollover D\$		
	Capital gains disregarded by a demerging entity E \$		

Tax File Number Prov

Provided

Taxpayer's declaration

If the schedule is not lodged with the income tax return you are required to sign and date the schedule.

Important

Before making this declaration check to ensure that all the information required has been provided on this form and any attachments to this form, and that the information provided is true and correct in every detail. If you are in doubt about any aspect of the tax return, place all the facts before the ATO. The income tax law imposes heavy penalties for false or misleading statements.

Privacy

Taxation law authorises the ATO to collect information and disclose it to other government agencies. This includes personal information of the person authorised to sign the declaration. For information about your privacy go to ato.gov.au/privacy

I declare that the information on this form is true and correct.	
Signature	
Contact name	Date Day Month Year
Andre Franciscus Ketels	
Daytime contact number (include area code)	
61403464049	

100017996BP

2023

Losses schedule

Companies and trusts that do not join consolidated groups should complete and attach this schedule to their 2023 tax return. Superannuation funds should complete and attach this schedule to their 2023 tax return. Print neatly in BLOCK LETTERS with a black or blue ballpoint pen only. Print one letter or number in each box. Do not use correction fluid or tape. Place X in all applicable boxes. Refer to *Losses schedule instructions 2023*, available on our website **ato.gov.au** Tax file number (TFN) Provided Name of entity Wellspring Super Fund

Australian business number

83195521913

Part A - Losses carried forward to the 2023-24 income year - excludes film losses

1 Tax losses carried forward to later income years

 Year of loss

 G022-23
 B

 2021-Q
 C

 2020-21
 D

 2019-20
 E

 2018-19
 F

 2017-18 and earlier income years
 G

 Total
 U

Iransfer the amount at U to the Tax losses carried forward to later income years label on your tax ref

2 Net capital losses carried forward to later income years

Tear of 1055	
2022–23	н
2021–22	I
2020–21	J
2019–20	κ
2018–19	L
2017–18 and earlier income years	М
Total	V
Transfer the amount at V to the Net capital losses carried for	orward to later income years label on your tax return.

			Tax File Number Provided
Part B – Ownership and I	business continuity	/ te	est – company and listed widely held trust only
Complete item 3 of Part B if a loss is being	carried forward to later income ye	ears	and the business continuity test has to be
satis ied in relation to that loss. Do not complete items 1 or 2 of Part B if, in			
against a net capital gain or, in the case of c	companies, losses have not been	tran	isterred in or out.
1 Whether continuity of majority	Year of loss		
ownership test passed	2022–23	A	Yes No
Note: If the entity has deducted, applied, transferred in or transferred out (as applicable) in the 2022–23 income year a loss incurred in	2021–22	В	Yes No
any of the listed years, print X in the Yes or No box to indicate whether the entity has satisfied the continuity of majority ownership test in	2020–21	С	Yes No
respect of that loss.	2019–20	D	Yes No
	2018–19	Е	Yes No
	2017–18 and earlier income years	F	Yes No
2 Amount of losses deducted/applied f business continuity test is satisfied –		orit	y ownership test is not passed but the
	Tax losses	G	
	Net capital losses	н	
3 Losses carried forward for which the applied in later years – excludes film loss		t be	satisfied before they can be deducted/
	Tax losses	I	
	Net capital losses	J	
	•		
4 Do current year loss provisions apply Is the company required to calculate its tax	able income or tax loss for		
the year under Subdivision 165-B or its net ca for the year under Subdivision 165-CB of the		K	
1997 (ITAA 1997)?			
Part C – Unrealised losses - a	company only		
Note: These questions relate to the operation of	f Subdivision 165-CC of ITAA 1997.		
Has a changeover time occurred in relation to after 1.00pm by legal time in the Australian Ca 11 November 1999?		L	Yes No
If you printed X in the No box at L , do not comp	blete M , N or O .		
At the changeover time did the company satis net asset value test under section 152-15 of I		М	Yes No
If you printed X in the No box at M , has the co it had an unrealised net loss at the changeove		N	Yes No
If you printed X in the Yes box at N , what was unrealised net loss calculated under section 1		0	

	Та	x File Number	Provided
Part D – Life insurance companies			
Complying superannuation class tax losses carried forward to later income years	Ρ		
Complying superannuation net capital losses carried forward to later income years	Q		
Part E – Controlled foreign company losses			
Current year CFC losses	м		
CFC losses deducted	Ν		
CFC losses carried forward	0		
Part F – Tax losses reconciliation statement			
Balance of tax losses brought forward from the prior income year	Α		
ADD Uplift of tax losses of designated infrastructure project entities	в		
SUBTRACT Net forgiven amount of debt	_		
	_		
ADD Tax loss incurred (if any) during current year	D		
ADD Tax loss amount from conversion of excess franking offsets	Ε		
SUBTRACT Net exempt income	F		
SUBTRACT Tax losses forgone	G		
SUBTRACT Tax losses deducted	H		
SUBTRACT Tax losses transferred out under Subdivision 170-A (only for transfers involving a foreign bank branch or a PE of a foreign financial entity)	I		
Total tax losses carried forward to later income years	J		
Transfer the amount at J to the Tax losses carried for	ware	d to later income yea	rs label on your tax return.

Tax File Numbe	r Provided					
If the schedule is not lodged with the income tax return you are required to sign and date the schedule.						
Important Before making this declaration check to ensure that all the information required has been provided on th to this form, and that the information provided is true and correct in every detail. If you are in doubt about place all the facts before the ATO. The income tax law imposes heavy penalties for false or misleading s	it any aspect of the tax return,					
Privacy Taxation law authorises the ATO to collect information and disclose it to other government agencies. Thi information of the person authorised to sign the declaration. For information about your privacy go to at						
Taxpayer's declaration						
I declare that the information on this form is true and correct.						

Signature	
	Day Month Year
	Date / / /
Contact person	Daytime contact number (include area code)
Andre Franciscus Ketels	61403464049

Transaction Date	Description	Units	Debit	Credit	Balance \$
Dividends Rece	ived (23900)				
Gold Road Re	esources Limited (GOR.AX)				
04/10/2022	DIV RECEIVED			30.00	30.00 CR
27/03/2023	DIVIDEND RECEIVED			15.00	45.00 CR
				45.00	45.00 CR
Perseus Minin	ng Limited (PRU.AX)				
12/10/2022	DIV RECEIVED			32.80	32.80 CR
06/04/2023	DIVIDEND			21.20	54.00 CR
				54.00	54.00 CR
Ramelius Res	ources Limited (RMS.AX)				
11/10/2022	DIV RECEIVED			20.00	20.00 CR
				20.00	20.00 CR
Contributions (2	24200)				
(Contributions) Ketels, Andre - Accumulation (KETAND00002A)				
07/10/2022	TAKING UP CONTRIBUTION			422.84	422.84 CR
24/01/2023	TAKING UP CONTRIBUTION			6,283.57	6,706.41 CR
12/04/2023	TAKING UP CONTRIBUTION			585.70	7,292.11 CR
				7,292.11	7,292.11 CR
Changes in Mar	ket Values of Investments (24700)				
<u>Changes in M</u>	arket Values of Investments (24700)				
26/07/2022	SALE OF SHARES (GOR.AX)			150.10	150.10 CR
26/07/2022	Unrealised Gain writeback as at 26/07/2022			122.79	272.89 CR
18/11/2022	(GOR.AX) SALE OF SHARES (NML.AX)		4,892.33		4,619.44 DR
18/11/2022	Unrealised Gain writeback as at 18/11/2022			1,444.95	3,174.49 DR
18/11/2022	(NML.AX) Unrealised Gain writeback as at 18/11/2022 (RMS.AX)			1,589.95	1,584.54 DR
18/11/2022	Unrealised Gain writeback as at 18/11/2022			2,019.90	435.36 CR
24/11/2022	(KSN.AX) SALE OF SHARES (DYL.AX)			251.17	686.53 CR
24/11/2022	Unrealised Gain writeback as at 24/11/2022		141.01		545.52 CR
47/04/0000				c2c 00	4 404 64 60
17/01/2023 17/01/2023	SALE OF SHARES (WAF.AX) Unrealised Gain writeback as at 17/01/2023		408.85	636.09	1,181.61 CR 772.76 CR
17/01/2023	(WAF.AX)		400.05		
08/05/2023	SALE OF SHARES (BGL.AX)			6,605.67	7,378.43 CR
08/05/2023	Unrealised Gain writeback as at 08/05/2023 (GOR.AX)			92.09	7,470.52 CR
08/05/2023	Unrealised Gain writeback as at 08/05/2023 (BGL.AX)			193.33	7,663.85 CR
08/05/2023	Unrealised Gain writeback as at 08/05/2023 (DEG.AX)			284.94	7,948.79 CR
08/05/2023	Unrealised Gain writeback as at 08/05/2023 (SLR.AX)			479.97	8,428.76 CR
29/05/2023	(KWR.AX) (KWR.AX)		591.58		7,837.18 CR
29/05/2023	(KWR.AX) Unrealised Gain writeback as at 29/05/2023 (KWR.AX)			160.00	7,997.18 CR
30/06/2023	Revaluation - 30/06/2023 @ \$1.485000 (System) - 1,000.000000 Units on hand			215.05	8,212.23 CR
30/06/2023	(TLG.AX) Revaluation - 30/06/2023 @ \$0.375000 (System) - 7,500.000000 Units on hand (BC8.AX)			562.50	8,774.73 CR

Transaction Date	Description	Units	Debit	Credit	Balance
80/06/2023	Revaluation - 30/06/2023 @ \$0.072000 (System) - 20,000.000000 Units on hand		639.95		8,134.78 CF
80/06/2023	(GBR.AX) Revaluation - 30/06/2023 @ \$0.545000 (System) - 2,000.000000 Units on hand		238.58		7,896.20 CF
80/06/2023	(HFR.AX) Revaluation - 30/06/2023 @ \$0.855000 (System) - 2,000.000000 Units on hand			570.05	8,466.25 CF
80/06/2023	(DLI.AX) Revaluation - 30/06/2023 @ \$0.040000 (System) - 50,000.000000 Units on hand (HRZ.AX)		1,119.95		7,346.30 CF
80/06/2023	Revaluation - 30/06/2023 @ \$1.270000 (System) - 2,000.000000 Units on hand (BGL.AX)		159.96		7,186.34 CF
80/06/2023	Revaluation - 30/06/2023 @ \$0.095000 (System) - 5,000.000000 Units on hand (ALC.AX)		35.00		7,151.34 CF
80/06/2023	Revaluation - 30/06/2023 @ \$1.485000 (System) - 2,000.000000 Units on hand (GOR.AX)		919.96		6,231.38 CF
80/06/2023	Revaluation - 30/06/2023 @ \$1.650000 (System) - 2,000.000000 Units on hand (PRU.AX)			130.00	6,361.38 CF
80/06/2023	Revaluation - 30/06/2023 @ \$1.050000 (System) - 2,000.000000 Units on hand (CNB.AX)		1,009.95		5,351.43 CF
80/06/2023	Revaluation - 30/06/2023 @ \$0.965000 (System) - 2,000.000000 Units on hand (SLR.AX)		478.57		4,872.86 CF
80/06/2023	Revaluation - 30/06/2023 @ \$0.033000 (System) - 15,000.000000 Units on hand (FME.AX)		1,530.00		3,342.86 CF
80/06/2023	Revaluation - 30/06/2023 @ \$0.017000 (System) - 15,000.000000 Units on hand (GSR.AX)		360.00		2,982.86 CF
80/06/2023	Revaluation - 30/06/2023 @ \$2.390000 (System) - 500.000000 Units on hand (APX.AX)		249.95		2,732.91 CF
80/06/2023	Revaluation - 30/06/2023 @ \$22,974.920000 (Custom Firm (Exit)) - 2.000000 Units on hand (WELLGOLD250g)			3,173.44	5,906.35 CF
80/06/2023	Revaluation - 30/06/2023 @ \$1.505000 (System) - 2,000.000000 Units on hand (KCN.AX)			350.00	6,256.35 CF
80/06/2023	Revaluation - 30/06/2023 @ \$0.305000 (System) - 6,000.000000 Units on hand (ARU.AX)		960.00		5,296.35 CF
80/06/2023	Revaluation - 30/06/2023 @ \$0.310000 (System) - 2,000.000000 Units on hand (AR3.AX)		390.00		4,906.35 CF
80/06/2023	Revaluation - 30/06/2023 @ \$0.865000 (System) - 4,000.000000 Units on hand (WAF.AX)		787.09		4,119.26 CF
80/06/2023	Revaluation - 30/06/2023 @ \$1.345000 (System) - 2,000.000000 Units on hand (DEG.AX)		319.95		3,799.31 CF
80/06/2023	Revaluation - 30/06/2023 @ \$0.006000 (System) - 1,000.000000 Units on hand (CPT.AX)		11.50		3,787.81 CF
80/06/2023	Revaluation - 30/06/2023 @ \$45,949.850000 (Custom Firm (Exit)) - 1.000000 Units on hand (WELLGOLD500g)			3,173.44	6,961.25 CF
80/06/2023	Revaluation - 30/06/2023 @ \$0.055000 (System) - 4,000.000000 Units on hand (MZZ.AX)		320.00		6,641.25 CF
80/06/2023	(MZ2.AX) Revaluation - 30/06/2023 @ \$0.225000 (System) - 4,500.000000 Units on hand (MTC.AX)		932.45		5,708.80 CF

As at 30 June 2023

Transaction D Date	escription	Units	Debit	Credit	Balance \$
(5	evaluation - 30/06/2023 @ \$0.465000 System) - 8,000.000000 Units on hand		604.90		5,103.90 CR
30/06/2023 R (\$	FIE.AX) tevaluation - 30/06/2023 @ \$0.165000 System) - 5,000.000000 Units on hand		25.00		5,078.90 CR
30/06/2023 R (0	COI.AX) evaluation - 30/06/2023 @ \$630,000.000000 Custom Firm (Exit)) - 1.000000 Units on hand			62,500.00	67,578.90 CR
30/06/2023 R (S	5OLEANDER) tevaluation - 30/06/2023 @ \$0.285000 System) - 8,000.000000 Units on hand MGV.AX)			380.05	67,958.95 CR
30/06/2023 R (§	Revaluation - 30/06/2023 @ \$0.115000 System) - 8,000.000000 Units on hand KZR.AX)		330.00		67,628.95 CR
30/06/2023 R (S	evaluation - 30/06/2023 @ \$0.230000 System) - 10,000.000000 Units on hand RXM.AX)			950.00	68,578.95 CR
(.			17,456.53	86,035.48	68,578.95 CR
<u>nterest Received (</u>	<u>25000)</u>				
CBA Direct Inves	tment Acct 18222394 (CBA18222394)				
30/06/2023 IN	NTEREST INCOME			127.30	127.30 CR
				127.30	127.30 CR
WBC DIY Super	Working 308368 (WBC308368)				
30/06/2023 R	ECEIPT AND PAYMENTS WBC BANK 8368			8.47	8.47 CR
				8.47	8.47 CR
WBC DIY Super	<u>Savings 328174 (WBC328174)</u>				
	ECEIPTS AND PAYMENTS FOR YEAR ANK WBC 8174			60.31 60.31	60.31 CR
				00.51	00.31 CK
nterest Received A					
Interest Received					
30/06/2023 R	ECEIPT AND PAYMENTS WBC BANK 8368			1.88 1.88	1.88 CR
Proporty Incomo (1					
Property Income (2					
	reet, Daisy Hill QLD, Australia (50LEANDER)			4 000 00	4 000 00 CB
В	ECEIPTS AND PAYMENTS FOR YEAR ANK WBC 8174			4,000.00	4,000.00 CR
30/06/2023 R	ECEIPT AND PAYMENTS WBC BANK 8368			21,640.90 25,640.90	25,640.90 CR
	(22422)			25,640.90	25,640.90 CR
Accountancy Fees	<i>r</i>				
Accountancy Fee					
30/06/2023 R	ECEIPT AND PAYMENTS WBC BANK 8368		2,970.00		2,970.00 DR
ATO Supervisory L	<u></u>		2,070.00		2,570.00 DR
ATO Supervisory	Levy (30400)				
30/06/2023 R	ECEIPT AND PAYMENTS WBC BANK 8368		259.00		259.00 DR
			259.00		259.00 DR
Auditor's Remuner	ration (30700)				
Auditor's Remune					

Balance	Credit	Debit	Units	Description	Transaction Date
550.00 DF		550.00		RECEIPT AND PAYMENTS WBC BANK 8368	30/06/2023
550.00 DF		550.00		-	
					ASIC Fees (3080
				<u>1800)</u>	ASIC Fees (30
59.00 DF		59.00		RECEIPT AND PAYMENTS WBC BANK 8368	30/06/2023
59.00 DF		59.00		-	
					Depreciation (33
				r (3/5AOLEANDER1)	
264.22 DF		264.22		Depreciation for the period {2023}	30/06/2023
264.22 DF		264.22		_	
					Insurance (3800
				000)	Insurance (380
661.00 DF		661.00		RECEIPT AND PAYMENTS WBC BANK 8368	30/06/2023
661.00 DF		661.00		-	
				41600)	Pensions Paid (4
				d) Ketels, Andre - Pension (Account Based Pensio	
27,020.00 DF		27,020.00		RECEIPT AND PAYMENTS WBC BANK 8368	<u>(1 ensions 1 arc</u> 30/06/2023
				-	
27,020.00 DF		27,020.00		-	
				ses - Council Rates & Taxes (41960)	
		0.007.00		Street, Daisy Hill QLD, Australia (50LEANDER)	
3,687.93 DF		3,687.93		RECEIPT AND PAYMENTS WBC BANK 8368	30/06/2023
3,687.93 DF		3,687.93		_	
				<u>ses - Insurance Premium (41980)</u>	Property Expens
				Street, Daisy Hill QLD, Australia (50LEANDER)	<u>3/5a Oleander</u>
256.49 DF		256.49		RECEIPT AND PAYMENTS WBC BANK 8368	30/06/2023
256.49 DF		256.49		-	
				ses - Strata Levy Fees (42100)	Property Expens
				Street, Daisy Hill QLD, Australia (50LEANDER)	<u>3/5a Oleander</u>
2,061.12 DF		2,061.12		RECEIPT AND PAYMENTS WBC BANK 8368	30/06/2023
2,061.12 DF		2,061.12		-	
				ense (48500)	Income Tax Exp
				<u>(48500)</u>	-
27.86 CF	27.86			Create Entries - Franking Credits Adjustment -	30/06/2023
1,036.69 DF		1,064.55		30/06/2023 Create Entries - Income Tax Expense -	30/06/2023
	07.96			30/06/2023	30/00/2023
1,036.69 DF	27.86	1,064.55			Drefit/Less Aller
				cation Account (49000)	
359.41 DF		359.41		ocation Account (49000) System Member Journals	07/10/2022
5,700.44 DF		5,341.03		System Member Journals	24/01/2023
5,. 55. T DI		-,		-,	

Transaction Date	Description	Units	Debit	Credit	Balance
30/06/2023	System Member Journals			27,020.00	20,821.72 C
30/06/2023	Create Entries - Profit/Loss Allocation - 30/06/2023		310.04		20,511.68 C
30/06/2023	Create Entries - Profit/Loss Allocation - 30/06/2023		83,485.87		62,974.19 DI
30/06/2023	Create Entries - Income Tax Expense Allocation - 30/06/2023		29.28		63,003.47 DF
	_		90,023.47	27,020.00	63,003.47 DF
Opening Baland					
	ance) Ketels, Andre - Pension (Account Based Pe	<u>nsion) (KETAND00003P)</u>			
01/07/2022	Opening Balance				679,046.94 CF
01/07/2022	Close Period Journal			35,704.16 35,704.16	714,751.10 CF 714,751.10 CF
Contributions (52420)			00,704.10	114,101.10 01
) Ketels, Andre - Accumulation (KETAND00002A)	1			
07/10/2022	System Member Journals	-		422.84	422.84 CF
24/01/2023	System Member Journals			6,283.57	6,706.41 CF
12/04/2023	System Member Journals			585.70	7,292.11 CF
12/01/2020				7,292.11	7,292.11 CF
Share of Profit/					
(Share of Prot	fit/(Loss)) Ketels, Andre - Accumulation (KETAND	<u>00002A)</u>			
30/06/2023	Create Entries - Profit/Loss Allocation - 30/06/2023			310.04	310.04 CF
				310.04	310.04 CF
(Share of Prot	fit/(Loss)) Ketels, Andre - Pension (Account Based	l Pension) (KETAND00003P)			
01/07/2022	Opening Balance				94,204.16 CF
01/07/2022	Close Period Journal		94,204.16		0.00 DF
30/06/2023	Create Entries - Profit/Loss Allocation - 30/06/2023			83,485.87	83,485.87 CF
			94,204.16	83,485.87	83,485.87 CF
Income Tax (53					
<u>(Income Tax)</u>	Ketels, Andre - Accumulation (KETAND00002A)				
30/06/2023	Create Entries - Income Tax Expense Allocation - 30/06/2023			29.28	29.28 CF
	-			29.28	29.28 CF
Contributions T					
•	Tax) Ketels, Andre - Accumulation (KETAND000	<u>02A)</u>			
07/10/2022	System Member Journals		63.43		63.43 DF
24/01/2023	System Member Journals		942.54		1,005.97 DF
12/04/2023	System Member Journals		87.86 1,093.83		1,093.83 DF
Poncione Paid (-,		-,
Pensions Paid ((Pensions Pai	id) Ketels, Andre - Pension (Account Based Pensi	on) (KETAND00003P)			
01/07/2022	Opening Balance	, <u></u>			58,500.00 DF
01/07/2022	Close Period Journal			58,500.00	0.00 DF
30/06/2023	System Member Journals		27,020.00	- 2,000,00	27,020.00 DF
			27,020.00	58,500.00	27,020.00 DF
	-		-		-

Balance	Credit	Debit	Units	Description	Transaction Date
				vestment Acct 18222394 (CBA18222394)	CBA Direct Inv
12,520.60 E				Opening Balance	01/07/2022
10,675.65 E	1,844.95			PURCHASE OF SHARES	06/07/2022
15,525.70 E		4,850.05		SALE OF SHARES	26/07/2022
14,255.75 E	1,269.95			PURCHASE OF SHARES	10/08/2022
14,285.75 E		30.00		DIV RECEIVED	04/10/2022
14,305.75 E		20.00		DIV RECEIVED	11/10/2022
14,338.55 E		32.80		DIV RECEIVED	12/10/2022
13,138.60 E	1,199.95			PURCHASE OF SHARES	10/11/2022
8,758.70 E	4,379.90			PURCHASE OF SHARES	10/11/2022
6,918.75 E	1,839.95			PURCHASE OF SHARES	18/11/2022
11,516.22 E		4,597.47		SALE OF SHARES	18/11/2022
12,221.38 E		705.16		SALE OF SHARES	24/11/2022
11,381.38 E	840.00			PURCHASE OF SHARES	07/12/2022
16,561.43 E		5,180.05		SALE OF SHARES	17/01/2023
15,501.48 E	1,059.95			PURCHASE OF SHARES	31/01/2023
14,691.48 E	810.00			purchase of shares	21/02/2023
14,706.48 E		15.00		DIVIDEND RECEIVED	27/03/2023
13,377.90 E	1,328.58			PURCHASE OF SHARES	31/03/2023
12,347.95 E	1,029.95			PURCHASE OF SHARES	06/04/2023
12,369.15 E		21.20		DIVIDEND	06/04/2023
11,239.15 E	1,130.00				11/04/2023
10,229.15 E	1,010.00			PURCHASE OF SHARES	14/04/2023
6,179.20 E	4,049.95			PURCHASE OF SHARES	18/04/2023
4,059.25 E	2,119.95			PURCHASE OF SHARES	19/04/2023
3,049.25 E	1,010.00			PURCHASE OF SHARES	21/04/2023
22,169.45 E		19,120.20		SALE OF SHARES	08/05/2023
19,024.50 E	3,144.95			PURCHASE OF SHARES	11/05/2023
9,424.65 E	9,599.85			PURCHASE OF SHARES	15/05/2023
8,154.70 E	1,269.95			PURCHASE OF SHARES	02/06/2023
6,709.75 E	1,444.95			PURCHASE OF SHARES	14/06/2023
6,837.05 E		127.30		INTEREST INCOME	30/06/2023
1,837.05 E	5,000.00			TRANSFER	30/06/2023
1,837.05 E	45,382.78	34,699.23			
				er Working 308368 (WBC308368)	WBC DIY Sup
2,283.04 E				Opening Balance	01/07/2022
57,526.40 E		55,243.36		RECEIPT AND PAYMENTS WBC BANK 8368	30/06/2023
4,196.14 E	53,330.26			RECEIPT AND PAYMENTS WBC BANK 8368	30/06/2023
4,196.14 E	53,330.26	55,243.36			
				<u>er Savings 328174 (WBC328174)</u>	
1,581.79 E				Opening Balance	01/07/2022
21,542.10 E		19,960.31		RECEIPTS AND PAYMENTS FOR YEAR BANK WBC 8174	30/06/2023
242.10 E	21,300.00			RECEIPTS AND PAYMENTS FOR YEAR BANK WBC 8174	30/06/2023
242.10 E	21,300.00	19,960.31			

Transaction Date	Description	Units	Debit	Credit	Balance \$
Air Conditione	er (3/5AOLEANDER1)				
01/07/2022	Opening Balance	1.00			1,321.08 DR
30/06/2023	Depreciation for the period {2023}			264.22	1,056.86 DR
		1.00		264.22	1,056.86 DR
Other Investme	<u>nts (76100)</u>				
Gold Bullion 2	50g (WELLGOLD250g)				
01/07/2022	Opening Balance	2.00			42,776.40 DR
30/06/2023	Revaluation - 30/06/2023 @ \$22,974.920000 (Custom Firm (Exit)) - 2.000000 Units on hand		3,173.44		45,949.84 DR
		2.00	3,173.44		45,949.84 DR
Gold Bullion 5	00g (WELLGOLD500g)				
01/07/2022	Opening Balance	1.00			42,776.41 DR
30/06/2023	Revaluation - 30/06/2023 @ \$45,949.850000 (Custom Firm (Exit)) - 1.000000 Units on hand		3,173.44		45,949.85 DR
		1.00	3,173.44		45,949.85 DR
Real Estate Pro	perties (Australian - Residential) (77200)				
<u>3/5a Oleande</u>	<u>r Street, Daisy Hill QLD, Australia (5OLEANDER)</u>				
01/07/2022	Opening Balance	1.00			567,500.00 DR
30/06/2023	Revaluation - 30/06/2023 @ \$630,000.000000 (Custom Firm (Exit)) - 1.000000 Units on hand		62,500.00		630,000.00 DR
		1.00	62,500.00		630,000.00 DR
Shares in Listed	d Companies (Australian) (77600)				
Alcidion Grou	p Limited (ALC.AX)				
11/05/2023	PURCHASE OF SHARES	5,000.00	510.00		510.00 DR
30/06/2023	Revaluation - 30/06/2023 @ \$0.095000			35.00	475.00 DR
	(System) - 5,000.000000 Units on hand	5.000.00	510.00	35.00	475.00 DR
Appen Limited		0,000.00	010.00	00.00	470.00 DR
14/06/2023	PURCHASE OF SHARES	500.00	1,444.95		1,444.95 DR
30/06/2023	Revaluation - 30/06/2023 @ \$2.390000	500.00	1,444.95	249.95	1,195.00 DR
30/00/2023	(System) - 500.000000 Units on hand			249.95	1,195.00 DR
		500.00	1,444.95	249.95	1,195.00 DR
Australian Rai	re Earths Limited (AR3.AX)				
21/04/2023	PURCHASE OF SHARES	2,000.00	1,010.00		1,010.00 DR
30/06/2023	Revaluation - 30/06/2023 @ \$0.310000 (System) - 2,000.000000 Units on hand	2 000 00	1 010 00	390.00	620.00 DR
		2,000.00	1,010.00	390.00	620.00 DR
	Earths Ltd (ARU.AX)				
07/12/2022	PURCHASE OF SHARES	2,000.00	840.00		840.00 DR
14/04/2023	PURCHASE OF SHARES	2,000.00	1,010.00		1,850.00 DR
18/04/2023		2,000.00	940.00	000 00	2,790.00 DR
30/06/2023	Revaluation - 30/06/2023 @ \$0.305000 (System) - 6,000.000000 Units on hand			960.00	1,830.00 DR
		6,000.00	2,790.00	960.00	1,830.00 DR
Black Cat Syn	dicate Limited (BC8.AX)				
01/07/2022	Opening Balance	7,500.00			2,250.00 DR
30/06/2023	Revaluation - 30/06/2023 @ \$0.375000 (System) - 7,500.000000 Units on hand		562.50		2,812.50 DR

Transaction Date	Description	Units	Debit	Credit	Balance
		7,500.00	562.50		2,812.50 DF
Bellevue Gold	Limited (BGL.AX)				
01/07/2022	Opening Balance	1,000.00			640.00 DF
18/11/2022	PURCHASE OF SHARES	2,000.00	1,839.95		2,479.95 DF
08/05/2023	SALE OF SHARES	(3,000.00)		2,673.27	193.32 CF
08/05/2023	Unrealised Gain writeback as at 08/05/2023		193.33		0.01 DF
15/05/2023	PURCHASE OF SHARES	2,000.00	2,699.95		2,699.96 DF
30/06/2023	Revaluation - 30/06/2023 @ \$1.270000			159.96	2,540.00 DF
	(System) - 2,000.000000 Units on hand	2,000.00	4,733.23	2,833.23	2,540.00 DI
Brightstar Res	ources Limited (BTR.AX)				
29/05/2023	KWR.AX merger / takeover as at 29/05/2023	78,947.00	868.42		868.42 DF
		78,947.00	868.42		868.42 DF
Carnaby Resc	urces Limited (CNB.AX)				
18/04/2023	PURCHASE OF SHARES	2,000.00	3,109.95		3,109.95 DF
30/06/2023	Revaluation - 30/06/2023 @ \$1.050000 (System) - 2,000.000000 Units on hand			1,009.95	2,100.00 DF
		2,000.00	3,109.95	1,009.95	2,100.00 DF
Comet Ridge	Limited (COI.AX)				
01/07/2022	Opening Balance	5,000.00			850.00 DF
30/06/2023	Revaluation - 30/06/2023 @ \$0.165000			25.00	825.00 DF
	(System) - 5,000.000000 Units on hand	5,000.00		25.00	825.00 DF
Cipherpoint Li	mited (CPT.AX)	· · · · · · · · · · · · · · · · · · ·			
01/07/2022	Opening Balance	1,000.00			17.50 DF
30/06/2023	Revaluation - 30/06/2023 @ \$0.006000	.,		11.50	6.00 DF
	(System) - 1,000.000000 Units on hand	1,000.00		11.50	6.00 DF
De Grev Minin	ug Limited (DEG.AX)				
01/07/2022	Opening Balance	4,000.00			3,220.00 DF
08/05/2023	SALE OF SHARES	(4,000.00)		3,504.94	284.94 CF
08/05/2023	Unrealised Gain writeback as at 08/05/2023	(4,000.00)	284.94	3,304.34	0.00 DF
15/05/2023	PURCHASE OF SHARES	2,000.00	3,009.95		3,009.95 DF
30/06/2023	Revaluation - 30/06/2023 @ \$1.345000	·		319.95	2,690.00 DF
	(System) - 2,000.000000 Units on hand	2 000 00	2 204 20	2 024 00	2 000 00 00
-		2,000.00	3,294.89	3,824.89	2,690.00 DF
	Limited (DLI.AX)				
11/05/2023	PURCHASE OF SHARES	2,000.00	1,139.95		1,139.95 DF
30/06/2023	Revaluation - 30/06/2023 @ \$0.855000 (System) - 2,000.000000 Units on hand		570.05		1,710.00 DF
		2,000.00	1,710.00		1,710.00 DF
	<u>imited (DYL.AX)</u>				
01/07/2022	Opening Balance	1,000.00			595.00 DF
24/11/2022	SALE OF SHARES	(1,000.00)		453.99	141.01 DF
24/11/2022	Unrealised Gain writeback as at 24/11/2022			141.01	0.00 DF
		0.00		595.00	0.00 DF
Future Metals	<u>NI (FME.AX)</u>				
01/07/2022	Opening Balance	15,000.00			2,025.00 DF

Transaction Date	Description	Units	Debit	Credit	Balance
30/06/2023	Revaluation - 30/06/2023 @ \$0.033000 (System) - 15,000.000000 Units on hand			1,530.00	495.00 DI
		15,000.00		1,530.00	495.00 D
Great Boulder	Resources Limited (GBR.AX)				
10/08/2022	PURCHASE OF SHARES	10,000.00	1,269.95		1,269.95 DI
21/02/2023	purchase of shares	10,000.00	810.00		2,079.95 D
30/06/2023	Revaluation - 30/06/2023 @ \$0.072000 (System) - 20,000.000000 Units on hand			639.95	1,440.00 D
		20,000.00	2,079.95	639.95	1,440.00 D
Gold Road Re	sources Limited (GOR.AX)				
01/07/2022	Opening Balance	7,000.00			7,910.00 D
26/07/2022	SALE OF SHARES	(4,000.00)		4,699.95	3,210.05 D
26/07/2022	Unrealised Gain writeback as at 26/07/2022		122.79		3,332.84 D
08/05/2023	SALE OF SHARES	(3,000.00)		3,424.92	92.08 C
08/05/2023	Unrealised Gain writeback as at 08/05/2023		92.09		0.01 D
15/05/2023	PURCHASE OF SHARES	2,000.00	3,889.95		3,889.96 DI
30/06/2023	Revaluation - 30/06/2023 @ \$1.485000			919.96	2,970.00 D
	(System) - 2,000.000000 Units on hand	2,000.00	4 4 0 4 9 2	0.044.82	2 070 00 0
_		2,000.00	4,104.83	9,044.83	2,970.00 D
Greenstone R	esources Limited (GSR.AX)				
01/07/2022	Opening Balance	15,000.00			615.00 D
30/06/2023	Revaluation - 30/06/2023 @ \$0.017000 (System) - 15,000.000000 Units on hand			360.00	255.00 D
		15,000.00		360.00	255.00 D
Highfield Reso	burces Limited (HFR.AX)				
31/03/2023	PURCHASE OF SHARES	2,000.00	1,328.58		1,328.58 D
30/06/2023	Revaluation - 30/06/2023 @ \$0.545000 (System) - 2,000.000000 Units on hand	2 000 00	1,328.58	238.58 238.58	1,090.00 D
		2,000.00	1,320.30	230.30	1,090.00 D
Horizon Miner	als Limited (HRZ.AX)				
01/07/2022	Opening Balance	20,000.00			1,340.00 D
10/11/2022	PURCHASE OF SHARES	20,000.00	1,199.95		2,539.95 D
11/04/2023		10,000.00	580.00		3,119.95 D
30/06/2023	Revaluation - 30/06/2023 @ \$0.040000 (System) - 50,000.000000 Units on hand	50,000.00	1,779.95	1,119.95	2,000.00 D
		50,000.00	1,179.95	1,113.35	2,000.00 D
	nsolidated Limited. (KCN.AX)				
01/07/2022	Opening Balance	2,000.00			2,660.00 D
30/06/2023	Revaluation - 30/06/2023 @ \$1.505000 (System) - 2,000.000000 Units on hand		350.00		3,010.00 D
		2,000.00	350.00		3,010.00 D
Kingston Reso	purces Limited (KSN.AX)				
01/07/2022	Opening Balance	20,000.00			1,620.00 D
18/11/2022	SALE OF SHARES	(20,000.00)		3,639.90	2,019.90 CI
18/11/2022	Unrealised Gain writeback as at 18/11/2022		2,019.90		0.00 DI
		0.00	2,019.90	3,639.90	0.00 DI
Kingwest Reso	ources Limited (KWR.AX)				
01/07/2022	Opening Balance	15,000.00			750.00 DF

Transaction Date	Description	Units	Debit	Credit	Balance
29/05/2023	KWR.AX merger / takeover as at 29/05/2023	(30,000.00)		1,460.00	160.00 CF
29/05/2023	Unrealised Gain writeback as at 29/05/2023		160.00		0.00 DF
	—	0.00	710.00	1,460.00	0.00 DF
Kalamazoo Re	esources Limited (KZR.AX)				
01/07/2022	Opening Balance	4,000.00			640.00 DF
11/05/2023	PURCHASE OF SHARES	4,000.00	610.00		1,250.00 DF
30/06/2023	Revaluation - 30/06/2023 @ \$0.115000			330.00	920.00 DF
	(System) - 8,000.000000 Units on hand	8,000.00	610.00	330.00	920.00 DF
Musgrave Min	erals Limited (MGV.AX)				
10/11/2022	PURCHASE OF SHARES	8,000.00	1,899.95		1,899.95 DF
30/06/2023	Revaluation - 30/06/2023 @ \$0.285000 (System) - 8,000.000000 Units on hand		380.05		2,280.00 DF
		8,000.00	2,280.00		2,280.00 DF
Metalstech Lir	nited (MTC.AX)				
31/01/2023	PURCHASE OF SHARES	2,000.00	1,059.95		1,059.95 DF
11/05/2023	PURCHASE OF SHARES	2,500.00	885.00		1,944.95 DF
30/06/2023	Revaluation - 30/06/2023 @ \$0.225000			932.45	1,012.50 DF
	(System) - 4,500.000000 Units on hand	4,500.00	1,944.95	932.45	1,012.50 DF
Matador Minin	ng Limited (MZZ.AX)				
01/07/2022	Opening Balance	4,000.00			540.00 DF
30/06/2023	Revaluation - 30/06/2023 @ \$0.055000			320.00	220.00 DF
	(System) - 4,000.000000 Units on hand	4,000.00		320.00	220.00 DF
Navarre Miner	rals Limited (NML.AX)				
01/07/2022	Opening Balance	25,000.00			1,075.00 DF
18/11/2022	SALE OF SHARES	(25,000.00)		2,519.95	1,444.95 CF
18/11/2022	Unrealised Gain writeback as at 18/11/2022		1,444.95		0.00 DF
		0.00	1,444.95	2,519.95	0.00 DF
Perseus Minin	ng Limited (PRU.AX)				
01/07/2022	Opening Balance	2,000.00			3,170.00 DF
30/06/2023	Revaluation - 30/06/2023 @ \$1.650000 (System) - 2.000.000000 Units on hand		130.00		3,300.00 DF
		2,000.00	130.00		3,300.00 DF
Ramelius Res	ources Limited (RMS.AX)				
01/07/2022	Opening Balance	2,000.00			1,740.00 DF
18/11/2022	SALE OF SHARES	(2,000.00)		3,329.95	1,589.95 CF
18/11/2022	Unrealised Gain writeback as at 18/11/2022		1,589.95		0.00 DF
		0.00	1,589.95	3,329.95	0.00 DF
Rex Minerals	Limited (RXM.AX)				
01/07/2022	Opening Balance	10,000.00			1,350.00 DF
30/06/2023	Revaluation - 30/06/2023 @ \$0.230000 (System) - 10,000.000000 Units on hand		950.00		2,300.00 DF
		10,000.00	950.00		2,300.00 DF
Silver Lake Re	esources Limited (SLR.AX)				
01/07/2022	Opening Balance	4,000.00			4,840.00 DF
08/05/2023	SALE OF SHARES	(2,000.00)		2,911.40	1,928.60 DF

	Credit	Debit	Units	Description	Transaction Date
2,408.57 DF		479.97		Unrealised Gain writeback as at 08/05/2023	08/05/2023
1,930.00 DI	478.57			Revaluation - 30/06/2023 @ \$0.965000	30/06/2023
1,930.00 DI	3,389.97	479.97	2,000.00	(System) - 2,000.000000 Units on hand	
				s Limited (TIE.AX)	Tietto Minerals
1,844.95 DI		1,844.95	5,000.00	PURCHASE OF SHARES	06/07/2022
4,324.90 DI		2,479.95	3,000.00	PURCHASE OF SHARES	10/11/2022
3,720.00 DI	604.90			Revaluation - 30/06/2023 @ \$0.465000 (System) - 8,000.000000 Units on hand	30/06/2023
3,720.00 DF	604.90	4,324.90	8,000.00		
					Talga Group L
1,269.95 DF		1,269.95	1,000.00	PURCHASE OF SHARES	02/06/2023
1,485.00 DF		215.05	,	Revaluation - 30/06/2023 @ \$1.485000 (System) - 1,000.000000 Units on hand	30/06/2023
1,485.00 DF		1,485.00	1,000.00		
				Resources Limited (WAF.AX)	West African F
6,050.00 DF			5,000.00	Opening Balance	01/07/2022
1,506.04 DF	4,543.96		(4,000.00)	SALE OF SHARES	17/01/2023
1,097.19 DF	408.85			Unrealised Gain writeback as at 17/01/2023	17/01/2023
2,127.14 DI		1,029.95	1,000.00	PURCHASE OF SHARES	06/04/2023
4,247.09 DI		2,119.95	2,000.00	PURCHASE OF SHARES	19/04/2023
3,460.00 DI	787.09	·		Revaluation - 30/06/2023 @ \$0.865000	30/06/2023
3,460.00 DF	5,739.90	3,149.90	4,000.00	(System) - 4,000.000000 Units on hand	
				vable/Refundable (85000)	come Tax Pay
				ayable/Refundable (85000)	Income Tax Pa
94.28 DF				Opening Balance	01/07/2022
0.00 DF	94.28			RECEIPT AND PAYMENTS WBC BANK 8368	30/06/2023
		27.86		Create Entries - Franking Credits Adjustment -	30/06/2023
27.86 DF				30/06/2023	
27.86 DF 1,036.69 CF	1,064.55			Create Entries - Income Tax Expense -	30/06/2023
1,036.69 CF	1,064.55 1,158.83	27.86		Create Entries - Income Tax Expense - 30/06/2023	30/06/2023
1,036.69 CF		27.86		•	
		27.86		30/06/2023	anual Suspens
1,036.69 CF 1,036.69 CF		27.86 422.84		30/06/2023	anual Suspens
1,036.69 CF 1,036.69 CF 422.84 DF				30/06/2023	anual Suspens Manual Suspe
1,036.69 CF 1,036.69 CF 422.84 DF 6,706.41 DF		422.84		30/06/2023	anual Suspens Manual Suspe 07/10/2022
1,036.69 CF 1,036.69 CF 422.84 DF 6,706.41 DF 7,292.11 DF		422.84 6,283.57		30/06/2023	anual Suspens Manual Suspe 07/10/2022 24/01/2023 12/04/2023
1,036.69 CF 1,036.69 CF 422.84 DF 6,706.41 DF 7,292.11 DF 12,292.11 DF		422.84 6,283.57 585.70		30/06/2023 se Account (99900) Ense Account (99900) TAKING UP CONTRIBUTION TAKING UP CONTRIBUTION TAKING UP CONTRIBUTION TAKING UP CONTRIBUTION TRANSFER RECEIPTS AND PAYMENTS FOR YEAR	Anual Suspens Manual Suspe 07/10/2022 24/01/2023 12/04/2023 30/06/2023
1,036.69 CF 1,036.69 CF 422.84 DF 6,706.41 DF 7,292.11 DF 12,292.11 DF 3,607.89 CF	1,158.83	422.84 6,283.57 585.70		30/06/2023	Anual Suspense Manual Suspense 07/10/2022 24/01/2023 12/04/2023 30/06/2023 30/06/2023
1,036.69 CF 1,036.69 CF 422.84 DF 6,706.41 DF 7,292.11 DF 12,292.11 DF 3,607.89 CF 17,692.11 DF	1,158.83	422.84 6,283.57 585.70 5,000.00		30/06/2023	anual Suspens Manual Suspe 07/10/2022 24/01/2023
1,036.69 CF 1,036.69 CF 422.84 DF 6,706.41 DF 7,292.11 DF 12,292.11 DF 3,607.89 CF 17,692.11 DF 3,607.89 CF	1,158.83 15,900.00	422.84 6,283.57 585.70 5,000.00		30/06/2023	Anual Suspense Manual Suspense 07/10/2022 24/01/2023 12/04/2023 30/06/2023 30/06/2023 30/06/2023 30/06/2023
1,036.69 CF	1,158.83 15,900.00 21,300.00	422.84 6,283.57 585.70 5,000.00		30/06/2023 se Account (99900) Ense Account (99900) TAKING UP CONTRIBUTION TAKING UP CONTRIBUTION TAKING UP CONTRIBUTION TRANSFER RECEIPTS AND PAYMENTS FOR YEAR BANK WBC 8174 RECEIPTS AND PAYMENTS FOR YEAR BANK WBC 8174 RECEIPT AND PAYMENTS WBC BANK 8368	Anual Suspense Manual Suspense 07/10/2022 24/01/2023 12/04/2023 30/06/2023 30/06/2023 30/06/2023
1,036.69 CF 1,036.69 CF 422.84 DF 6,706.41 DF 7,292.11 DF 12,292.11 DF 3,607.89 CF 17,692.11 DF 3,607.89 CF 8,607.89 CF	1,158.83 15,900.00 21,300.00 5,000.00	422.84 6,283.57 585.70 5,000.00		30/06/2023 se Account (99900) Ense Account (99900) TAKING UP CONTRIBUTION TAKING UP CONTRIBUTION TAKING UP CONTRIBUTION TRANSFER RECEIPTS AND PAYMENTS FOR YEAR BANK WBC 8174 RECEIPTS AND PAYMENTS FOR YEAR BANK WBC 8174 RECEIPT AND PAYMENTS WBC BANK 8368 RECEIPT AND PAYMENTS WBC BANK 8368	Anual Suspens Manual Suspe 07/10/2022 24/01/2023 12/04/2023 30/06/2023 30/06/2023 30/06/2023 30/06/2023 30/06/2023

Total Debits:	547,717.82
Total Credits:	547,717.82

Wellspring Super Fund Statement of Financial Position

As at 30 June 2023

	Note	2023	2022
		\$	\$
Assets			
Investments			
Fixtures and Fittings (at written down value) - Unitised	2	1,056.86	1,321.08
Other Investments	3	91,899.69	85,552.81
Real Estate Properties (Australian - Residential)	4	630,000.00	567,500.00
Shares in Listed Companies (Australian)	5	49,559.42	43,897.50
Total Investments	_	772,515.97	698,271.39
Other Assets			
CBA Direct Investment Acct 18222394		1,837.05	12,520.60
WBC DIY Super Savings 328174		242.10	1,581.79
WBC DIY Super Working 308368		4,196.14	2,283.04
Income Tax Refundable		0.00	94.28
Total Other Assets	_	6,275.29	16,479.71
Total Assets	-	778,791.26	714,751.10
Less:			
Liabilities			
Income Tax Payable		1,036.69	0.00
Total Liabilities	_	1,036.69	0.00
Net assets available to pay benefits	_	777,754.57	714,751.10
Represented by:			
Lightlife for approved homefite allogeted to memberal approves	7, 8		
Liability for accrued benefits allocated to members' accounts			
Ketels, Andre - Accumulation		6,537.60	0.00
		6,537.60 771,216.97	0.00 714,751.10

The accompanying notes form part of these financial statements.

Refer to compilation report

Wellspring Super Fund Operating Statement

For the year ended 30 June 2023

	Note	2023	2022
		\$	\$
Income			
Investment Income			
Dividends Received	10	119.00	282.20
Interest Received		196.08	11.04
Property Income	11	25,640.90	22,500.00
Investment Gains			
Changes in Market Values	12	68,578.95	91,061.13
Contribution Income			
Employer Contributions		7,292.11	0.00
Other Income			
Interest Received ATO		1.88	0.00
Total Income		101,828.92	113,854.37
Expenses			
Accountancy Fees		2,970.00	5,980.00
ATO Supervisory Levy		259.00	259.00
Auditor's Remuneration		550.00	1,100.00
ASIC Fees		59.00	56.00
Advisor Fees		0.00	299.00
Depreciation		264.22	330.27
Investment expenses		0.00	2,999.00
Insurance		661.00	320.00
Property Expenses - Council Rates & Taxes		3,687.93	3,727.23
Property Expenses - Garden and Lawn		0.00	1,528.65
Property Expenses - Insurance Premium		256.49	564.68
Property Expenses - Repairs Maintenance		0.00	857.63
Property Expenses - Strata Levy Fees		2,061.12	1,723.03
		10,768.76	19,744.49
Member Payments			
Pensions Paid		27,020.00	58,500.00
Total Expenses		37,788.76	78,244.49
Benefits accrued as a result of operations before income tax		64,040.16	35,609.88
Income Tax Expense	13	1,036.69	(94.28)
Benefits accrued as a result of operations		63,003.47	35,704.16

The accompanying notes form part of these financial statements.

Refer to compilation report

Wellspring Super Fund

Fund Summary Report

As at 30/06/2023

Fund Details

Date Formed: 22/10/2007 Tax File Number: 870578387 ABN: 83195521913

Postal Address:

PO Box 1276 Aspley, Queensland 4034 Period: 01/07/2022 - 30/06/2023 Fund Type: SMSF

Physical Address:

141 Barokee Drive Tanah Merah, Queensland 4128

Members

Number of Members: 1

Name	Age	Member Accounts	Pension Accounts	Tax File Number	Beneficiary Details
Ketels, Andre	84	2	1	475473585	Not Provided

Fund Relationships

Contact
Error - «item_RelationShips.RelationShipTypeContact» - Variable does
not exist
Error - «item_RelationShips.RelationShipTypeContact» - Variable does
not exist
Error - «item_RelationShips.RelationShipTypeContact» - Variable does
not exist
Error - «item_RelationShips.RelationShipTypeContact» - Variable does
not exist
Error - «item_RelationShips.RelationShipTypeContact» - Variable does
not exist
Error - «item_RelationShips.RelationShipTypeContact» - Variable does
not exist

Wellspring Super Fund

Fund Summary Report As at 30/06/2023

Cannot generate Distribution Reconciliation report. ERROR - There is no data. Distribution Reconciliation Report cannot be displayed.