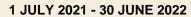
### **Financial Year Summary**

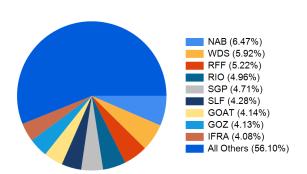




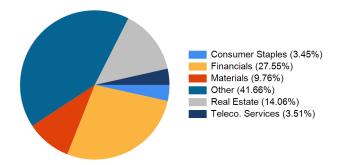
Portfolio Valuation	Account Number	Account Name	Value as at 30 June 2022
Shares	2616248	DILLENBECK HOLDINGS PTY LTD <dillenbeck a="" c="" fund="" super=""></dillenbeck>	\$1,371,637.87
CDIA	17626020	DILLENBECK HOLDINGS PTY LTD <dillenbeck a="" c="" fund="" super=""></dillenbeck>	\$1,736.31
TOTAL PORTFOLIO VALU	JE		\$1,373,374.18

#### Allocation as at 30 June 2022

#### Shares in your portfolio



#### Sectors in your portfolio



Estimated Interest & Dividends	2021-2022 Financial Year
Est. Franked Dividends	\$40,208.75
Est. Unfranked Dividends	\$24,985.68
Est. Franking Credits	\$17,232.33
Est. Interest Received from Interest Rate Securities	\$0.00
TOTAL INCOME	\$65,194.43

Fees & Charges	2021-2022 Financial Year
Total Brokerage (inc. GST)	\$367.59
Total Subscriptions (inc. GST)	\$0.00
Other Fees (inc. GST)	\$0.00
TOTAL FEES & CHARGES	\$367.59

#### **Financial Year Summary**

#### 1 JULY 2021 - 30 JUNE 2022



This statement only provides information for CDIA accounts that have been designated as the settlement account for your Commonwealth Securities Limited Share Trading account as at 30 June. Please refer to NetBank for interest income from all other CBA accounts.

The interest shown is net of any non-resident or TFN withholding tax (if applicable). Please refer to Netbank for bank fees paid on your designated CDIA settlement account in the financial year.

The total brokerage outlined does not include any rebates you may have received over the financial year. Refer to your transaction statement records for this information.

This report only includes an estimate of dividends paid for holdings held with Commonwealth Securities Limited as at the ex-dividend date. For instance, any dividends paid prior to holdings being transferred to Commonwealth Securities Limited are not included.

This statement is an estimated summary document only and it is not intended to replace any document which contains information that may be required for taxation purposes. You should therefore refer to your CHESS statements, dividend statements, confirmation contract notes and other investment or bank account statements for your records in this regard. This statement may not include information on accounts which have been closed, switched product type, transferred Holder Identification Number (HIN), or switched Participant Identification Number (PID) during the financial year.

This statement is issued by Commonwealth Securities Limited ABN 60 067 254 399 AFSL 238814, a market participant of ASX and Cboe Australia Pty Ltd (formerly Chi-X Australia Pty Limited), a clearing participant of ASX Clear Pty Limited and a settlement participant of ASX Settlement Pty Limited. Commonwealth Securities Limited is a wholly owned but non-guaranteed subsidiary of the Commonwealth Bank of Australia ABN 48 123 123 124 AFSL 234945 ("CBA"). Information contained in this statement is believed to be accurate at the time the statement is generated. CBA and its subsidiaries do not accept any liability for any errors or omissions contained in this statement, or any responsibility for any action taken in reliance on this statement. This document contains general information only and does not take into account your individual objectives, financial and taxation situations or needs. Before acting on the information, consider the appropriateness of your own objectives, needs, financial and taxation situations and, if necessary, seek appropriate independent financial and taxation advice. CBA is not a registered tax (financial) adviser under the Tax Agent Services Act 2009. If there are any errors in this statement, please contact us.

Address: Commonwealth Securities Limited, Locked Bag 22, Australia Square NSW 1215 | Phone: 13 15 19 | Website: www.commsec.com.au

If you are not satisfied with the service or advice you receive from us, you are entitled to complain. We have established procedures to ensure that all enquiries and complaints are properly dealt with. Please refer to our Financial Services Guide for more information. If an issue has not been resolved to your satisfaction, you can lodge a complaint with the Australian Financial Complaints Authority. AFCA provides fair and independent financial services complaint resolution that is free to consumers. Website: www.afca.org.au, Telephone: 1800 931 678 (free call), Email: info@afca.org.au, In writing to: Australian Financial Complaints Authority, GPO Box 3, Melbourne VIC 3001.

### **Portfolio Valuation**

**30 JUNE 2022** 



## SHARES - 2616248 - HIN 68593166 DILLENBECK HOLDINGS PTY LTD <DILLENBECK SUPER FUND A/C>

Portfolio	Units	Unit Price	Portfolio Value	% of Portfolio
AMP - AMP LIMITED FPO (ORDINARY FULLY PAID)	20,300	\$0.9550	\$19,386.50	1.41%
ANZ - ANZ BANKING GRP LTD FPO (ORDINARY FULLY PAID)	2,005	\$22.0300	\$44,170.15	3.22%
AWC - ALUMINA LIMITED FPO (ORDINARY FULLY PAID)	23,250	\$1.4650	\$34,061.25	2.48%
BOQ - BANK OF QUEENSLAND. FPO (ORDINARY FULLY PAID)	4,050	\$6.6700	\$27,013.50	1.97%
COL - COLES GROUP FPO (ORDINARY FULLY PAID)	1,850	\$17.8100	\$32,948.50	2.40%
CRYP - BETACRYPTOINNOVETF ETF UNITS (BETASHARES CRYPTO INNOVATORS ETF)	1,100	\$2.2300	\$2,453.00	0.18%
DJRE - SPDR DJ GBL REIT ESG ETF UNITS (SPDR DOW JONES GLOBAL REAL ESTATE ESG FUND)	2,750	\$19.9300	\$54,807.50	3.99%
ETHI - BETASUSTAINABILITY ETF UNITS (BETASHARES GLOBAL SUSTAINABILITY LEADERS ETF)	4,800	\$10.5700	\$50,736.00	3.69%
GOAT - VANECK DEV XAU MOAT ETF UNITS (VANECK MORNINGSTAR INTERNATIONAL WIDE MOAT ETF)	2,500	\$22.7200	\$56,800.00	4.14%
GOZ - GROWTHPOINT PROPERTY STAPLED (FULLY PAID ORDINARY/UNITS STAPLED SECURITIES)	16,600	\$3.4100	\$56,606.00	4.12%
HACK - BETA GLOBAL CYBER ETF UNITS (BETASHARES GLOBAL CYBERSECURITY ETF)	5,600	\$8.7100	\$48,776.00	3.55%
IAG - INSURANCE AUSTRALIA FPO (ORDINARY FULLY PAID)	7,952	\$4.3600	\$34,670.72	2.52%
IFL - INSIGNIA FINANCIAL FPO (ORDINARY FULLY PAID)	10,500	\$2.6900	\$28,245.00	2.06%
IFRA - VANECK INFRASTRUCT ETF UNITS (VANECK FTSE GLOBAL INFRASTRUCTURE (HEDGED) ETF)	2,600	\$21.5000	\$55,900.00	4.07%
MIN - MINERAL RESOURCES. FPO (ORDINARY FULLY PAID)	660	\$48.2700	\$31,858.20	2.32%
MPL - MEDIBANK PRIVATE LTD FPO (ORDINARY FULLY PAID)	12,850	\$3.2500	\$41,762.50	3.04%
NAB - NATIONAL AUST. BANK FPO (ORDINARY FULLY PAID)	3,242	\$27.3900	\$88,798.38	6.47%
RBTZ - BETA ROBOTICS & AI ETF UNITS (BETASHARES GLOBAL ROBOTICS & ARTIFICIAL INTELL ETF)	3,800	\$9.0200	\$34,276.00	2.50%
RFF - RURAL FUNDS GROUP STAPLED (FULLY PAID UNITS STAPLED SECURITIES)	28,535	\$2.5100	\$71,622.85	5.22%
RIO - RIO TINTO LIMITED FPO (ORDINARY FULLY PAID)	662	\$102.7000	\$67,987.40	4.95%
SGP - STOCKLAND STAPLED (FULLY PAID ORDINARY/UNITS STAPLED SECURITIES)	17,900	\$3.6100	\$64,619.00	4.71%
SLF - SPDR S&P/ASX PROP FU ETF UNITS (SPDR S&P/ASX 200 LISTED PROPERTY FUND)	5,570	\$10.5300	\$58,652.10	4.27%
SUN - SUNCORP GROUP LTD FPO (ORDINARY FULLY PAID)	4,244	\$10.9800	\$46,599.12	3.39%
TLS - TELSTRA CORPORATION. FPO (ORDINARY FULLY PAID)	12,500	\$3.8500	\$48,125.00	3.50%
VAE - VGD FTSE ASIA EX JPN ETF UNITS (VANGUARD FTSE ASIA EX JAPAN SHARES INDEX ETF)	690	\$68.2100	\$47,064.90	3.43%
VAP - VNGD AUS PROP SEC ETF UNITS (VANGUARD AUSTRALIAN PROPERTY SECURITIES INDEX ETF)	630	\$76.0000	\$47,880.00	3.49%
WBC - WESTPAC BANKING CORP FPO (ORDINARY FULLY PAID)	2,424	\$19.5000	\$47,268.00	3.44%
WDS - WOODSIDE ENERGY FPO (ORDINARY FULLY PAID)	2,550	\$31.8400	\$81,192.00	5.91%
WES - WESFARMERS LIMITED FPO (ORDINARY FULLY PAID)	1,130	\$41.9100	\$47,358.30	3.45%
		Sub Total	\$1,371,637.87	99.87%

### **Portfolio Valuation**





Cash Accounts		Portfolio Value	% of Portfolio
CDIA - 06716717626020		\$1,736.31	0.13%
	TOTAL	\$1,373,374.18	100.00%

#### Portfolio Valuation





This statement only provides information for CDIA accounts that have been designated as the settlement account for your Commonwealth Securities Limited Share Trading account as at 30 June. Please refer to NetBank for interest income from all other CBA accounts.

The interest shown is net of any non-resident or TFN withholding tax (if applicable). Please refer to Netbank for bank fees paid on your designated CDIA settlement account in the financial year.

The total brokerage outlined does not include any rebates you may have received over the financial year. Refer to your transaction statement records for this information.

This report only includes an estimate of dividends paid for holdings held with Commonwealth Securities Limited as at the ex-dividend date. For instance, any dividends paid prior to holdings being transferred to Commonwealth Securities Limited are not included.

This statement is an estimated summary document only and it is not intended to replace any document which contains information that may be required for taxation purposes. You should therefore refer to your CHESS statements, dividend statements, confirmation contract notes and other investment or bank account statements for your records in this regard. This statement may not include information on accounts which have been closed, switched product type, transferred Holder Identification Number (HIN), or switched Participant Identification Number (PID) during the financial year.

This statement is issued by Commonwealth Securities Limited ABN 60 067 254 399 AFSL 238814, a market participant of ASX and Cboe Australia Pty Ltd (formerly Chi-X Australia Pty Limited), a clearing participant of ASX Clear Pty Limited and a settlement participant of ASX Settlement Pty Limited. Commonwealth Securities Limited is a wholly owned but non-guaranteed subsidiary of the Commonwealth Bank of Australia ABN 48 123 123 124 AFSL 234945 ("CBA"). Information contained in this statement is believed to be accurate at the time the statement is generated. CBA and its subsidiaries do not accept any liability for any errors or omissions contained in this statement, or any responsibility for any action taken in reliance on this statement. This document contains general information only and does not take into account your individual objectives, financial and taxation situations or needs. Before acting on the information, consider the appropriateness of your own objectives, needs, financial and taxation situation and, if necessary, seek appropriate independent financial and taxation advice. CBA is not a registered tax (financial) adviser under the Tax Agent Services Act 2009. If there are any errors in this statement, please contact us.

Address: Commonwealth Securities Limited, Locked Bag 22, Australia Square NSW 1215 | Phone: 13 15 19 | Website: www.commsec.com.au

If you are not satisfied with the service or advice you receive from us, you are entitled to complain. We have established procedures to ensure that all enquiries and complaints are properly dealt with. Please refer to our Financial Services Guide for more information. If an issue has not been resolved to your satisfaction, you can lodge a complaint with the Australian Financial Complaints Authority. AFCA provides fair and independent financial services complaint resolution that is free to consumers. Website: www.afca.org.au, Telephone: 1800 931 678 (free call), Email: info@afca.org.au, In writing to: Australian Financial Complaints

### **Transaction Summary**

1 JULY 2021 - 30 JUNE 2022



DILLENBECK HOLDINGS PTY LTD <DILLENBECK SUPER FUND A/C>

Total Buys and Sells2021 - 2022 Financial YearTotal Buys (inc. Brokerage + GST)\$294,108.33Total Sells (inc. Brokerage + GST)\$0.00

SHARES - 2616248 - HIN 68593166

CRYP - BET	ACRYP1	FOINNOVETF ETF	UNITS (BET	ASHARES CRYF	TO INNOVATORS	S ETF)		
Date	Type	Quantity	Unit Price	Trade Value	Brokerage+GST	GST	CNote	Total Value
05-Nov-2021	Buy	1,100	\$11.2500	\$12,375.00	\$29.95	\$2.72	125939626	\$12,404.95
				Sub Total	\$29.95	\$2.72		\$12,404.95
ETHI - BETA	ASUSTAI	INABILITY ETF UN	IITS (BETAS	HARES GLOBAL	SUSTAINABILIT	Y LEADERS E	TF)	
Date	Type	Quantity	Unit Price	Trade Value	Brokerage+GST	GST	CNote	Total Value
05-Nov-2021	Buy	4,800	\$13.0400	\$62,592.00	\$75.11	\$6.83	125938582	\$62,667.11
				Sub Total	\$75.11	\$6.83		\$62,667.11
GOAT - VAN	NECK DE	V XAU MOAT ETF	UNITS (VAN	NECK MORNING	STAR INTERNATI	ONAL WIDE	MOAT ETF)	
Date	Type	Quantity	Unit Price	Trade Value	Brokerage+GST	GST	CNote	Total Value
05-Nov-2021	Buy	2,500	\$25.5400	\$63,850.00	\$76.62	\$6.97	125938436	\$63,926.62
				Sub Total	\$76.62	\$6.97		\$63,926.62
HACK - BET	TA GLOB	BAL CYBER ETF U	NITS (BETA	SHARES GLOBA	L CYBERSECURI	ITY ETF)		
Date	Туре	Quantity	Unit Price	Trade Value	Brokerage+GST	GST	CNote	Total Value
05-Nov-2021	Buy	5,600	\$11.0400	\$61,824.00	\$74.18	\$6.74	125938829	\$61,898.18
				Sub Total	\$74.18	\$6.74		\$61,898.18
MIN - MINEF	RAL RES	OURCES. FPO (O	RDINARY FU	JLLY PAID)				
Date	Type	Quantity	Unit Price	Trade Value	Brokerage+GST	GST	CNote	Total Value
09-Dec-2021	Buy	660	\$47.0632	\$31,061.70	\$37.28	\$3.39	127437935	\$31,098.98
				Sub Total	\$37.28	\$3.39		\$31,098.98
RBTZ - BET		TICS & AI ETF UN	•				•	
Date	Type	Quantity	Unit Price	Trade Value	Brokerage+GST	GST	CNote	Total Value
05-Nov-2021	Buy	3,800	\$16.3258	\$62,038.04	\$74.45		125939086	\$62,112.49
				Sub Total	\$74.45	\$6.77		\$62,112.49

### **Transaction Summary**

#### 1 JULY 2021 - 30 JUNE 2022



The transaction summary is only able to display information available to Commonwealth Securities Limited. Certain transactions may not be displayed, including but not limited to transactions made off market such as Initial Public Offerings (IPOs) and Delivery vs Payment Settlements (DvP). Transactions regarding corporate actions or stock transfers are not included and can be found on your statements as issued by the company or the share registry. Transactions for Issuer Sponsored holdings placed outside of this account are not included in this summary. Links to some of the key share registries can be found below:

Computershare (http://www.computershare.com/au/Pages/default.aspx) Link Market Services (https://investorcentre.linkmarketservices.com.au/Login.aspx/Login) Boardroom Limited (https://boardroomlimited.com.au) Security Transfer Registrars (https://www.securitytransfer.com.au) Advanced Share Registry Services (http://www.advancedshare.com.au/Home.aspx)

The total brokerage outlined does not include any rebates you may have received over the financial year. Refer to your transaction statement records for this information.

This report only includes an estimate of dividends paid for holdings held with Commonwealth Securities Limited as at the ex-dividend date. For instance, any dividends paid prior to holdings being transferred to Commonwealth Securities Limited are not included.

This statement is an estimated summary document only and it is not intended to replace any document which contains information that may be required for taxation purposes. You should therefore refer to your CHESS statements, dividend statements, confirmation contract notes and other investment or bank account statements for your records in this regard. This statement may not include information on accounts which have been closed, switched product type, transferred Holder Identification Number (HIN), or switched Participant Identification Number (PID) during the financial year.

This statement is issued by Commonwealth Securities Limited ABN 60 067 254 399 AFSL 238814, a market participant of ASX and Close Australia Ptv Ltd (formerly Chi-X Australia Ptv Limited), a clearing participant of ASX Clear Pty Limited and a settlement participant of ASX Settlement Pty Limited. Commonwealth Securities Limited is a wholly owned but non-guaranteed subsidiary of the Commonwealth Bank of Australia ABN 48 123 124 AFSL 234945 ("CBA"). Information contained in this statement is believed to be accurate at the time the statement is generated. CBA and its subsidiaries do not accept any liability for any errors or omissions contained in this statement, or any responsibility for any action taken in reliance on this statement. This document contains general information only and does not take into account your individual objectives, financial and taxation situations or needs. Before acting on the information, consider the appropriateness of your own objectives, needs, financial and taxation situation and, if necessary, seek appropriate independent financial and taxation advice. CBA is not a registered tax (financial) adviser under the Tax Agent Services Act 2009. If there are any errors in this statement, please contact us.

Address: Commonwealth Securities Limited, Locked Bag 22, Australia Square NSW 1215 | Phone: 13 15 19 | Website: www.commsec.com.au

If you are not satisfied with the service or advice you receive from us, you are entitled to complain. We have established procedures to ensure that all enquiries and complaints are properly dealt with. Please refer to our Financial Services Guide for more information. If an issue has not been resolved to your satisfaction, you can lodge a complaint with the Australian Financial Complaints Authority. AFCA provides fair and independent financial services complaint resolution that is free to consumers. Website: www.afca.org.au, Telephone: 1800 931 678 (free call), Email: info@afca.org.au, In writing to: Australian Financial Complaints Authority, GPO Box 3, Melbourne VIC 3001.



1 JULY 2021 - 30 JUNE 2022

SHARES - 2616248 - HIN 68593166

DILLENBECK HOLDINGS PTY LTD < DILLENBECK SUPER FUND A/C>

ESTIMATE	ESTIMATED DIVIDEND SUMMARY									
ANZ - ANZ BA	ANZ - ANZ BANKING GRP LTD FPO (ORDINARY FULLY PAID)									
Ex-div date	Payment Date	Type	Dividend per share	Units	Est. Unfranked Amount	Est. Franked Amount	Est. Total Dividend	Est. Franking Credit		
08-Nov-2021	16-Dec-2021	Final	\$0.7200	2,005	\$0.00	\$1,443.60	\$1,443.60	\$618.69		
10-May-2021	01-Jul-2021	Interim	\$0.7000	2,005	\$0.00	\$1,403.50	\$1,403.50	\$601.50		
				Sub Total	\$0.00	\$2,847.10	\$2,847.10	\$1,220.19		

AWC - ALUMI	AWC - ALUMINA LIMITED FPO (ORDINARY FULLY PAID)										
Ex-div date	Payment Date	Туре	Dividend per share	Units	Est. Unfranked Amount	Est. Franked Amount	Est. Total Dividend	Est. Franking Credit			
25-Feb-2022	17-Mar-2022	Final	\$0.0390	23,250	\$0.00	\$906.75	\$906.75	\$388.61			
27-Aug-2021	15-Sep-2021	Interim	\$0.0465	23,250	\$0.00	\$1,080.73	\$1,080.73	\$463.17			
				Sub Total	\$0.00	\$1,987.48	\$1,987.48	\$851.78			

BOQ - BANK	OF QUEENSLA	ND. FPO	(ORDINARY F	JLLY PAID)				
Ex-div date	Payment Date	Type	Dividend per share	Units	Est. Unfranked Amount	Est. Franked Amount	Est. Total Dividend	Est. Franking Credit
04-May-2022	26-May-2022	Interim	\$0.2200	4,050	\$0.00	\$891.00	\$891.00	\$381.86
28-Oct-2021	18-Nov-2021	Final	\$0.2200	4,050	\$0.00	\$891.00	\$891.00	\$381.86
				Sub Total	\$0.00	\$1,782.00	\$1,782.00	\$763.72

COL - COLES	GROUP FPO (	ORDINA	RY FULLY PAID)	)				
Ex-div date	Payment Date	Type	Dividend per share	Units	Est. Unfranked Amount	Est. Franked Amount	Est. Total Dividend	Est. Franking Credit
03-Mar-2022	31-Mar-2022	Interim	\$0.3300	1,850	\$0.00	\$610.50	\$610.50	\$261.64
26-Aug-2021	28-Sep-2021	Final	\$0.2800	1,850	\$0.00	\$518.00	\$518.00	\$222.00
				Sub Total	\$0.00	\$1,128.50	\$1,128.50	\$483.64

DJRE - SPDR DJ GBL REIT ESG ETF UNITS (SPDR DOW JONES GLOBAL REAL ESTATE ESG FUND)									
Ex-div date	Payment Date	Туре	Dividend per share	Units	Est. Unfranked Amount	Est. Franked Amount	Est. Total Dividend	Est. Franking Credit	
30-Dec-2021	13-Jan-2022	Interim	\$0.3418	2,750	\$938.70	\$1.38	\$940.08	\$0.59	
29-Jun-2021	12-Jul-2021	Final	\$0.3654	2,750	\$1,004.86	\$0.00	\$1,004.86	\$0.00	
				Sub Total	\$1,943.56	\$1.38	\$1,944.94	\$0.59	

ETHI - BETASUSTAINABILITY ETF UNITS (BETASHARES GLOBAL SUSTAINABILITY LEADERS ETF)									
Ex-div date	Payment Date	Туре	Dividend per share	Units	Est. Unfranked Amount	Est. Franked Amount	Est. Total Dividend	Est. Franking Credit	
04-Jan-2022	19-Jan-2022	Interim	\$0.0187	4,800	\$89.76	\$0.00	\$89.76	\$0.00	
				Sub Total	\$89.76	\$0.00	\$89.76	\$0.00	



1 JULY 2021 - 30 JUNE 2022

1 JULY 20	021 - 30 JUNE	2022						
GOZ - GROW	THPOINT PRO	PERTY ST	APLED (FULL	Y PAID ORD	INARY/UNITS STA	PLED SECURITIE	ES)	
Ex-div date	Payment Date	Туре	Dividend per share	Units	Est. Unfranked Amount	Est. Franked Amount	Est. Total Dividend	Est. Franking Credit
30-Dec-2021	28-Feb-2022	Interim	\$0.1040	16,600	\$1,726.40	\$0.00	\$1,726.40	\$0.00
29-Jun-2021	31-Aug-2021	Final	\$0.1000	16,600	\$1,660.00	\$0.00	\$1,660.00	\$0.00
				Sub Total	\$3,386.40	\$0.00	\$3,386.40	\$0.00
IAG - INSURA	NCE AUSTRAI	LIA FPO (C	ORDINARY FU	LLY PAID)				
Ex-div date	Payment Date	Туре	Dividend per share	Units	Est. Unfranked Amount	Est. Franked Amount	Est. Total Dividend	Est. Franking Credit
16-Feb-2022	24-Mar-2022	Interim	\$0.0600	7,952	\$477.12	\$0.00	\$477.12	\$0.00
17-Aug-2021	22-Sep-2021	Final	\$0.1300	7,952	\$1,033.76	\$0.00	\$1,033.76	\$0.00
				Sub Total	\$1,510.88	\$0.00	\$1,510.88	\$0.00
IFI INCIONI	A FINIANCIAL F	'DO (ODDI	NARY FULLY	DAID)				
Ex-div date	A FINANCIAL F  Payment	Type	Dividend	Units	Est. Unfranked	Est. Franked	Est. Total	Est. Franking
10.14 0000	Date		per share	10.500	Amount	Amount	Dividend	Credit
10-Mar-2022	01-Apr-2022	Interim	\$0.1180	10,500	\$0.00	\$1,239.00	\$1,239.00	\$531.00
07-Sep-2021	22-Sep-2021	Final	\$0.1150	10,500	\$0.00	\$1,207.50	\$1,207.50	\$517.50
				Sub Total	\$0.00	\$2,446.50	\$2,446.50	\$1,048.50
IFRA - VANEO	CK INFRASTRU	ICT ETF U	NITS (VANEC	K FTSE GLO	BAL INFRASTRUC	TURE (HEDGED)	) ETF)	
Ex-div date	Payment Date	Туре	Dividend per share	Units	Est. Unfranked Amount	Est. Franked Amount	Est. Total Dividend	Est. Franking Credit
01-Apr-2022	20-Apr-2022	Interim	\$0.1600	2,600	\$411.84	\$4.16	\$416.00	\$1.78
04-Jan-2022	19-Jan-2022	Interim	\$0.1600	2,600	\$416.00	\$0.00	\$416.00	\$0.00
01-Oct-2021	18-Oct-2021	Interim	\$0.1600	2,600	\$411.84	\$4.16	\$416.00	\$1.78
01-Jul-2021	23-Jul-2021	Final	\$0.1600	2,600	\$416.00	\$0.00	\$416.00	\$0.00
				Sub Total	\$1,655.68	\$8.32	\$1,664.00	\$3.56
MPL - MEDIB	ANK PRIVATE	LTD FPO	ORDINARY F	ULLY PAID)				
Ex-div date	Payment Date	Туре	Dividend per share	Units	Est. Unfranked Amount	Est. Franked Amount	Est. Total Dividend	Est. Franking Credit
04-Mar-2022	24-Mar-2022	Interim	\$0.0610	12,850	\$0.00	\$783.85	\$783.85	\$335.94
08-Sep-2021	30-Sep-2021	Final	\$0.0690	12,850	\$0.00	\$886.65	\$886.65	\$379.99
				Sub Total	\$0.00	\$1,670.50	\$1,670.50	\$715.93
NAR MATIO	NAL AUST. BA	NK EDO /C		I I V DAID)				
Ex-div date	Payment	•	Dividend	Units	Est. Unfranked	Est. Franked	Est. Total	Est. Franking
LA-div date	Date	Туре	per share	Oilles	Amount	Amount	Dividend	Credit
15-Nov-2021	15-Dec-2021	Final	\$0.6700	3,242	\$0.00	\$2,172.14	\$2,172.14	\$930.92
13-May-2021	02-Jul-2021	Interim	\$0.6000	3,242	\$0.00	\$1,945.20	\$1,945.20	\$833.66
				Sub Total	\$0.00	\$4,117.34	\$4,117.34	\$1,764.58



1 JULY 2021 - 30 JUNE 2022

1 JULY 20	021 - 30 JUNE	2022					·	
RFF - RURAL	FUNDS GROU	P STAPLE	ED (FULLY PA	ID UNITS ST	APLED SECURITIE	ES)		
Ex-div date	Payment Date	Туре	Dividend per share	Units	Est. Unfranked Amount	Est. Franked Amount	Est. Total Dividend	Est. Franking Credit
30-Mar-2022	29-Apr-2022	Interim	\$0.0293	28,535	\$836.96	\$0.00	\$836.96	\$0.00
30-Dec-2021	31-Jan-2022	Interim	\$0.0293	28,535	\$836.96	\$0.00	\$836.96	\$0.00
29-Sep-2021	29-Oct-2021	Interim	\$0.0293	28,535	\$836.96	\$0.00	\$836.96	\$0.00
29-Jun-2021	30-Jul-2021	Final	\$0.0282	25,500	\$719.18	\$0.00	\$719.18	\$0.00
				Sub Total	\$3,230.06	\$0.00	\$3,230.06	\$0.00
RIO - RIO TIN	TO LIMITED FF	PO (ORDIN	IARY FULLY F	PAID)				
Ex-div date	Payment Date	Туре	Dividend per share	Units	Est. Unfranked Amount	Est. Franked Amount	Est. Total Dividend	Est. Franking Credit
10-Mar-2022	21-Apr-2022	Final	\$6.6284	662	\$0.00	\$4,388.00	\$4,388.00	\$1,880.57
12-Aug-2021	23-Sep-2021	Interim	\$7.6006	662	\$0.00	\$5,031.60	\$5,031.60	\$2,156.40
				Sub Total	\$0.00	\$9,419.60	\$9,419.60	\$4,036.97
SGP - STOCK	LAND STAPLE	D (FULLY	PAID ORDIN	ARY/UNITS S	TAPLED SECURIT	TES)		
Ex-div date	Payment Date	Туре	Dividend per share	Units	Est. Unfranked Amount	Est. Franked Amount	Est. Total Dividend	Est. Franking Credit
30-Dec-2021	28-Feb-2022	Interim	\$0.1200	17,900	\$2,148.00	\$0.00	\$2,148.00	\$0.00
29-Jun-2021	31-Aug-2021	Final	\$0.1330	17,900	\$2,380.70	\$0.00	\$2,380.70	\$0.00
				Sub Total	\$4,528.70	\$0.00	\$4,528.70	\$0.00
SLF - SPDR S	&P/ASX PROP	FU ETF U	INITS (SPDR S	S&P/ASX 200	LISTED PROPERT	TY FUND)		
Ex-div date	Payment Date	Туре	Dividend per share	Units	Est. Unfranked Amount	Est. Franked Amount	Est. Total Dividend	Est. Franking Credit
30-Mar-2022	30-May-2022	Interim	\$0.1401	5,570	\$709.35	\$70.74	\$780.09	\$30.32
30-Dec-2021	01-Mar-2022	Interim	\$0.0853	5,570	\$475.30	\$0.00	\$475.30	\$0.00
29-Sep-2021	29-Nov-2021	Interim	\$0.0603	5,570	\$306.50	\$29.52	\$336.02	\$12.65
29-Jun-2021	27-Aug-2021	Final	\$0.5630	5,570	\$3,135.93	\$0.00	\$3,135.93	\$0.00
				Sub Total	\$4,627.08	\$100.26	\$4,727.34	\$42.97
SUN - SUNCO	RP GROUP L1	D FPO (O	RDINARY FUL	LY PAID)				
Ex-div date	Payment Date	Туре	Dividend per share	Units	Est. Unfranked Amount	Est. Franked Amount	Est. Total Dividend	Est. Franking Credit
14-Feb-2022	01-Apr-2022	Interim	\$0.2300	4,244	\$0.00	\$976.12	\$976.12	\$418.34
13-Aug-2021	22-Sep-2021	Final	\$0.4800	4,244	\$0.00	\$2,037.12	\$2,037.12	\$873.05
				Sub Total	\$0.00	\$3,013.24	\$3,013.24	\$1,291.39
TLS - TELSTE	RA CORPORAT	ION, FPO	(ORDINARY F	FULLY PAID)				
Ex-div date	Payment Date	Туре	Dividend per share	Units	Est. Unfranked Amount	Est. Franked Amount	Est. Total Dividend	Est. Franking Credit
02-Mar-2022	01-Apr-2022	Interim	\$0.0800	12,500	\$0.00	\$1,000.00	\$1,000.00	\$428.57
25-Aug-2021	23-Sep-2021	Final	\$0.0800	12,500	\$0.00	\$1,000.00	\$1,000.00	\$428.57
				Sub Total	\$0.00	\$2,000.00	\$2,000.00	\$857.14



1 JULY 2021 - 30 JUNE 2022

VAE - VGD FTSE ASIA EX JPN ETF UNITS (VANGUARD FTSE ASIA EX JAPAN SHARES INDEX ETF)								
Ex-div date	Payment Date	Туре	Dividend per share	Units	Est. Unfranked Amount	Est. Franked Amount	Est. Total Dividend	Est. Franking Credit
01-Apr-2022	20-Apr-2022	Interim	\$0.1668	690	\$115.11	\$0.00	\$115.11	\$0.00
04-Jan-2022	19-Jan-2022	Interim	\$0.2503	690	\$172.72	\$0.00	\$172.72	\$0.00
01-Oct-2021	18-Oct-2021	Interim	\$0.6028	690	\$415.91	\$0.00	\$415.91	\$0.00
01-Jul-2021	16-Jul-2021	Final	\$0.4039	690	\$278.66	\$0.00	\$278.66	\$0.00
				Sub Total	\$982.40	\$0.00	\$982.40	\$0.00

VAP - VNGD A	VAP - VNGD AUS PROP SEC ETF UNITS (VANGUARD AUSTRALIAN PROPERTY SECURITIES INDEX ETF)								
Ex-div date	Payment Date	Туре	Dividend per share	Units	Est. Unfranked Amount	Est. Franked Amount	Est. Total Dividend	Est. Franking Credit	
01-Apr-2022	20-Apr-2022	Interim	\$1.0374	630	\$631.04	\$22.55	\$653.59	\$9.67	
04-Jan-2022	19-Jan-2022	Interim	\$0.5334	630	\$319.61	\$16.44	\$336.05	\$7.05	
01-Oct-2021	18-Oct-2021	Interim	\$0.5916	630	\$352.64	\$20.10	\$372.74	\$8.61	
01-Jul-2021	16-Jul-2021	Final	\$2.7427	630	\$1,727.87	\$0.00	\$1,727.87	\$0.00	
				Sub Total	\$3,031.16	\$59.09	\$3,090.25	\$25.33	

WBC - WESTPAC BANKING CORP FPO (ORDINARY FULLY PAID)								
Ex-div date	Payment Date	Type	Dividend per share	Units	Est. Unfranked Amount	Est. Franked Amount	Est. Total Dividend	Est. Franking Credit
19-May-2022	24-Jun-2022	Interim	\$0.6100	2,424	\$0.00	\$1,478.64	\$1,478.64	\$633.70
05-Nov-2021	21-Dec-2021	Final	\$0.6000	2,424	\$0.00	\$1,454.40	\$1,454.40	\$623.31
				Sub Total	\$0.00	\$2,933.04	\$2,933.04	\$1,257.01

WES - WESFA	WES - WESFARMERS LIMITED FPO (ORDINARY FULLY PAID)									
Ex-div date	Payment Date	Type	Dividend per share	Units	Est. Unfranked Amount	Est. Franked Amount	Est. Total Dividend	Est. Franking Credit		
22-Feb-2022	30-Mar-2022	Interim	\$0.8000	1,130	\$0.00	\$904.00	\$904.00	\$387.43		
01-Sep-2021	07-Oct-2021	Final	\$0.9000	1,130	\$0.00	\$1,017.00	\$1,017.00	\$435.86		
				Sub Total	\$0.00	\$1,921.00	\$1,921.00	\$823.29		

WPL - WOOD	SIDE FPO [WP	L]						
Ex-div date	Payment Date	Туре	Dividend per share	Units	Est. Unfranked Amount	Est. Franked Amount	Est. Total Dividend	Est. Franking Credit
24-Feb-2022	23-Mar-2022	Final	\$1.4616	2,550	\$0.00	\$3,727.03	\$3,727.03	\$1,597.30
30-Aug-2021	24-Sep-2021	Interim	\$0.4103	2,550	\$0.00	\$1,046.37	\$1,046.37	\$448.44
				Sub Total	\$0.00	\$4,773.40	\$4,773.40	\$2,045.74
				TOTAL	\$24,985.68	\$40,208.75	\$65,194.43	\$17,232.33

#### **ESTIMATED INTEREST RECEIVED**

There are no transactions on this account.

TOTAL \$0.00



1 JULY 2021 - 30 JUNE 2022

INTEREST INCOME SUMMARY		
Account		Interest
CDIA - 17626020		\$0.00
	TOTAL	\$0.00



#### 1 JULY 2021 - 30 JUNE 2022

This statement only provides information for CDIA accounts that have been designated as the settlement account for your Commonwealth Securities Limited Share Trading account as at 30 June. Please refer to NetBank for interest income from all other CBA accounts.

The interest shown is net of any non-resident or TFN withholding tax (if applicable). Please refer to Netbank for bank fees paid on your designated CDIA settlement account in the financial year.

(1) This is an estimate prepared by Commonwealth Securities Limited based upon units that you hold in accordance with our records and may not distinguish between cash dividends or dividends reinvested through any particular company's dividend reinvestment plan. Your actual entitlement will be determined by information recorded in the company's share registry at the relevant record dates. Amounts that may have been withheld for failing to provide your tax file number to your share registries are not disclosed on this report.

Dividends are estimated by CommSec based on the total registered Units held on the Record Date of the dividend. The following fields are estimated in accordance with the calculations outlined below: (a) Units = Total registered units of security held on the Record Date of the dividend

- (b) Est. Unfranked Amount = Units X Dividend per security X Unfranked %
- (c) Est. Franked Amount = Units X Dividend per security X Franked %
  (d) Est. Franking Credit = (Est. Franked Amount X company tax rate)/(100 company tax rate)
- (e) Est. Total Dividend = Units x Dividend per security
- (2) In order to be eligible to claim the benefit of a franking credit, you must be a 'qualified person'. You will be a qualified person if you satisfy:
- One of the specific concessions in the legislation (for example, you are an individual whose total franking credit entitlement for the income year does not exceed \$5,000); and/or The 45-day rule

The 45-day rule requires that if you are an Australian tax resident shareholder, you must have held the security 'at risk' for at least 45 consecutive days, not including date of purchase and date of sale. Where the 45 day holding requirement has not been satisfied, the 45-day rule may apply to deny the franking credits attached to the dividend received in respect of the particular security. The 45-day rule is complex. You should obtain your own taxation advice to understand how these provisions apply to you.

Please refer to the statements provided by the Share Registry for tax return purposes. These may include details of any foreign tax credits you may be entitled to and breakdown of any trust distribution you may

For details of the components of your ASX listed trust distributions you will need to refer to the Annual Tax Statement issued by the trust manager.

The total brokerage outlined does not include any rebates you may have received over the financial year. Refer to your transaction statement records for this information

This report only includes an estimate of dividends paid for holdings held with Commonwealth Securities Limited as at the ex-dividend date. For instance, any dividends paid prior to holdings being transferred to Commonwealth Securities Limited are not included.

This statement is an estimated summary document only and it is not intended to replace any document which contains information that may be required for taxation purposes. You should therefore refer to your CHESS statements, dividend statements, confirmation contract notes and other investment or bank account statements for your records in this regard. This statement may not include information on accounts which have been closed, switched product type, transferred Holder Identification Number (HIN), or switched Participant Identification Number (PID) during the financial year

This statement is issued by Commonwealth Securities Limited ABN 60 067 254 399 AFSL 238814, a market participant of ASX and Cloe Australia Pty Ltd (formerly Chi-X Australia Pty Limited), a clearing participant of ASX Clear Pty Limited and a settlement participant of ASX Settlement Pty Limited. Commonwealth Securities Limited is a wholly owned but non-guaranteed subsidiary of the Commonwealth Bank of Australia ABN 48 123 124 AFSL 234945 ("CBA"). Information contained in this statement is believed to be accurate at the time the statement is generated. CBA and its subsidiaries do not accept any liability for any errors or omissions contained in this statement, or any responsibility for any action taken in reliance on this statement. This document contains general information only and does not take into account your individual objectives, financial and taxation situations or needs. Before acting on the information, consider the appropriateness of your own objectives, needs, financial and taxation situation and, if necessary, seek appropriate independent financial and taxation advice. CBA is not a registered tax (financial) adviser under the Tax Agent Services Act 2009. If there are any errors in this statement, please contact us.

Address: Commonwealth Securities Limited, Locked Bag 22, Australia Square NSW 1215 | Phone: 13 15 19 | Website: www.commsec.com.au

If you are not satisfied with the service or advice you receive from us, you are entitled to complain. We have established procedures to ensure that all enquiries and complaints are properly dealt with. Please refer to our Financial Services Guide for more information. If an issue has not been resolved to your satisfaction, you can lodge a complaint with the Australian Financial Complaints Authority. AFCA provides fair and independent financial services complaint resolution that is free to consumers. Website: www.afca.org.au, Telephone: 1800 931 678 (free call), Email: info@afca.org.au, In writing to: Australian Financial Complaints Authority, GPO Box 3, Melbourne VIC 3001.

# CommSec

#### 1 JULY 2021 - 30 JUNE 2022

GLOSSARY

Units The number of registered securities that you own.

Unit Price The Portfolio Valuation 'Unit Price' is calculated using a 'Reference' Price provided by the ASX which takes into account an adjustment to determine value at Close of

Market if the Security does not trade in the Closing Single Price Auction on the Valuation Date.

Brokerage The fee or charge that is paid by you when transacting a buy or sell.

When you are CHESS sponsored with a Broker you will be issued a unique number, called a HIN. Multiple holdings can be registered under the single HIN. A HIN starts Holder Identification Number (HIN)

with the letter X and usually followed by 10 numbers, e.g. X0001234567.

A dividend is a payment made to shareholders from the company. This payment is a portion of the company's profits. ASX listed companies typically pay dividends twice a year, usually as an 'interim' dividend and a 'final dividend'. From time to time, a company may also pay a 'special' dividend.

The ex-dividend date occurs two business days before the company's Record Date. To be entitled to a dividend a shareholder must have purchased the shares before Ex-dividend date

Interim dividend A dividend paid during the year, usually accompanying a company's interim financial statements.

Final dividend A dividend paid at the end of a company's financial year, representing a return based on the previous twelve months' financial performance and the future outlook.

Special dividend A dividend paid by the company outside typical recurring (interim and final) dividend cycle.

Record date The record date is the date the share registries use in determining who is entitled to a dividend or entitlement associated with a security. Those who held the security in

the company and were on the register on the record date are eligible for the entitlement.

Payment date The date on which a declared dividend is scheduled to be paid.

Unfranked dividend Dividends which do not carry a franking credit.

Franked dividend Franked dividends are paid to security holders out of profits on which the company has already paid tax

Franking /Imputation Credit A franking credit is your share of tax paid by a company on the profits from which your dividend is paid. They are also known as Imputation Credits.

Total subscription Total subscription can include, but is not limited to market data and research subscription fees and share trade alerts

Other fees Other fees can include, but are not limited to: Off market transfer fees, conditional trading fees, rejection fees, early and late settlement fees, fail fees, SRN query,

rebooking fees, cheque payment fee or cheque dishonour fees and the printing and posting of contract notes.

Corporate action (CA) Any action initiated by the company or corporation, for the purpose of giving an entitlement to shareholders