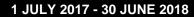
Financial Year Summary



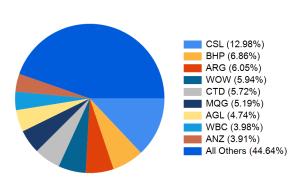


Portfolio Valuation	Account Number	Account Name	Value as at 30 June 2018
Shares	4094269	DR EGANATH KRISHNAPPA + MRS CHARMAINE KRISHNAPPA <krishnappa a="" c="" fund="" super=""></krishnappa>	\$1,335,618.78

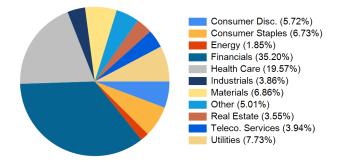
TOTAL PORTFOLIO VALUE \$1,335,618.78

Allocation as at 30 June 2018

Shares in your portfolio



Sectors in your portfolio



Estimated Interest & Dividends	2017-2018 Financial Year
Est. Franked Dividends	\$38,642.80
Est. Unfranked Dividends	\$14,222.12
Est. Franking Credits	\$16,561.23
Est. Interest Received from Interest Rate Securities	\$0.00
TOTAL INCOME	\$52,864.92

Fees & Charges	2017-2018 Financial Year
Total Brokerage (inc. GST)	\$390.37
Total Subscriptions (inc. GST)	\$0.00
Other Fees (inc. GST)	\$0.00
TOTAL FEES & CHARGES	\$390.37

Financial Year Summary



1 JULY 2017 - 30 JUNE 2018

This statement only provides information for CDIA accounts that have been designated as the settlement account for your trading account as at 30 June. Please refer to NetBank for interest income from all other CBA accounts.

The Interest shown is net of any non-resident or TFN withholding tax (if applicable). Please refer to Netbank for bank fees paid on your designated CDIA settlement account in the financial year.

Portfolio Valuation

30 JUNE 2018



SHARES - 4094269 - HIN 43262483 DR EGANATH KRISHNAPPA + MRS CHARMAINE KRISHNAPPA <KRISHNAPPA SUPER FUND A/C>

Portfolio	Units	Unit Price	Portfolio Value	% of Portfolio
A2M - THE A2 MILK COMPANY FPO NZ (ORDINARY FULLY PAID)	1,000	\$10.5200	\$10,520.00	0.79%
AGL - AGL ENERGY LIMITED. FPO (ORDINARY FULLY PAID)	2,817	\$22.4800	\$63,326.16	4.74%
AMP - AMP LIMITED FPO (ORDINARY FULLY PAID)	651	\$3.5600	\$2,317.56	0.17%
ANZ - ANZ BANKING GRP LTD FPO (ORDINARY FULLY PAID)	1,850	\$28.2400	\$52,244.00	3.91%
ARG - ARGO INVESTMENTS FPO (ORDINARY FULLY PAID)	10,131	\$7.9700	\$80,744.07	6.05%
ASX - ASX LIMITED FPO (ORDINARY FULLY PAID)	553	\$64.3900	\$35,607.67	2.67%
BHP - BHP BILLITON LIMITED FPO (ORDINARY FULLY PAID)	2,700	\$33.9100	\$91,557.00	6.86%
CBA - COMMONWEALTH BANK. FPO (ORDINARY FULLY PAID)	220	\$72.8700	\$16,031.40	1.20%
CBAPD - COMMONWEALTH BANK. NYR3QUT (CAP NOTE 3-BBSW+2.80% PERP NON-CUM RED T-12-24)	400	\$96.5000	\$38,600.00	2.89%
CSL - CSL LIMITED FPO (ORDINARY FULLY PAID)	900	\$192.6200	\$173,358.00	12.98%
CTD - CORP TRAVEL LIMITED FPO (ORDINARY FULLY PAID)	2,796	\$27.3000	\$76,330.80	5.72%
HPI - HOTEL PROPERTY STAPLED (STAPLED SECURITY FULLY PAID)	15,000	\$3.1600	\$47,400.00	3.55%
HSO - HEALTHSCOPE LIMITED. FPO (ORDINARY FULLY PAID)	4,760	\$2.2100	\$10,519.60	0.79%
MPL - MEDIBANK PRIVATE LTD FPO (ORDINARY FULLY PAID)	15,371	\$2.9200	\$44,883.32	3.36%
MQG - MACQUARIE GROUP LTD FPO (ORDINARY FULLY PAID)	561	\$123.6500	\$69,367.65	5.19%
NAB - NATIONAL AUST. BANK FPO (ORDINARY FULLY PAID)	1,084	\$27.4100	\$29,712.44	2.22%
OMN - ONEMARKET FPO (ORDINARY FULLY PAID)	260	\$1.2800	\$332.80	0.02%
PPT - PERPETUAL LIMITED FPO (ORDINARY FULLY PAID)	222	\$41.6000	\$9,235.20	0.69%
PTM - PLATINUM ASSET FPO (ORDINARY FULLY PAID)	8,750	\$5.7600	\$50,400.00	3.77%
RHC - RAMSAY HEALTH CARE FPO (ORDINARY FULLY PAID)	300	\$53.9800	\$16,194.00	1.21%
SHL - SONIC HEALTHCARE FPO (ORDINARY FULLY PAID)	2,031	\$24.5300	\$49,820.43	3.73%
SKI - SPARK INFRASTRUCTURE FORUS (STAPLED \$0.65 LOAN NOTE AND UNIT US PROHIBITED)	17,500	\$2.2800	\$39,900.00	2.99%
SYD - SYD AIRPORT FORUS (FULLY PAID STAPLED SECURITIES US PROHIBITED)	7,195	\$7.1600	\$51,516.20	3.86%
TLS - TELSTRA CORPORATION. FPO (ORDINARY FULLY PAID)	14,264	\$2.6200	\$37,371.68	2.80%
URW - UNIBAILRODAWESTFIELD CDI 20:1 (CHESS DEPOSITARY INTERESTS 20:1)	1,900	\$14.6700	\$27,873.00	2.09%
VOC - VOCUS GROUP LTD FPO (ORDINARY FULLY PAID)	6,606	\$2.3100	\$15,259.86	1.14%
VRT - VIRTUS HEALTH LTD FPO (ORDINARY FULLY PAID)	2,000	\$5.7500	\$11,500.00	0.86%
WAA - WAM ACTIVE LIMITED FPO (ORDINARY FULLY PAID)	23,894	\$1.1050	\$26,402.87	1.98%
WAAO - WAM ACTIVE LIMITED OPT SEP18 (OPTION EXPIRING 17 -SEP-2018)	23,373	\$0.0050	\$116.87	0.01%
WBC - WESTPAC BANKING CORP FPO (ORDINARY FULLY PAID)	1,815	\$29.3000	\$53,179.50	3.98%
WOW - WOOLWORTHS GROUP LTD FPO (ORDINARY FULLY PAID)	2,600	\$30.5200	\$79,352.00	5.94%
WPL - WOODSIDE PETROLEUM FPO (ORDINARY FULLY PAID)	695	\$35.4600	\$24,644.70	1.85%
		Sub Total	\$1,335,618.78	100.00%

Portfolio Valuation

30 JUNE 2018



Transaction Summary

1 JULY 2017 - 30 JUNE 2018



SHARES - 4094269 - HIN 43262483

DR EGANATH KRISHNAPPA + MRS CHARMAINE KRISHNAPPA <KRISHNAPPA SUPER FUND A/C>

Total Buys and Sells	2017 - 2018 Financial Year
Total Buys (inc. Brokerage + GST)	\$92,866.74
Total Sells (inc. Brokerage + GST)	\$44,388.09

A2M - TH	IE A2 MILK CC	MPANY FPO N	Z (ORDINAR	Y FULLY PAID)				
Date	Туре	Quantity	Unit Price	Trade Value	Brokerage+GST	GST	CNote	Total Value
18-May-2	018 Buy	1,000	\$10.6000	\$10,600.00	\$32.86	\$2.99	84148129	\$10,632.86
				Sub Total	\$32.86	\$2.99		\$10,632.86
AGL - AG	SL ENERGY LI	MITED. FPO (O	RDINARY FU	LLY PAID)				
Date	Туре	Quantity	Unit Price	Trade Value	Brokerage+GST	GST	CNote	Total Value
22-Aug-20	017 Buy	750	\$23.4696	\$17,602.17	\$54.56	\$4.96	79099198	\$17,656.73
				Sub Total	\$54.56	\$4.96		\$17,656.73
CBA - CC	OMMONWEAL'	TH BANK. FPO	(ORDINARY	FULLY PAID)				
Date	Туре	Quantity	Unit Price	Trade Value	Brokerage+GST	GST	CNote	Total Value
05-Sep-20	017 Sell	-150	\$74.2200	-\$11,133.00	\$0.00	\$0.00	79338333	-\$11,133.00
05-Sep-20	017 Sell	-150	\$74.1100	-\$11,116.50	\$34.46	\$3.13	79337655	-\$11,082.04
05-Sep-20	017 Sell	-300	\$74.1400	-\$22,242.00	\$68.95	\$6.27	79337593	-\$22,173.05
				Sub Total	\$103.41	\$9.40		-\$44,388.09
CSL - CS	L LIMITED FP	O (ORDINARY I	FULLY PAID)					
Date	Туре	Quantity	Unit Price	Trade Value	Brokerage+GST	GST	CNote	Total Value
16-Aug-20	017 Buy	200	\$120.0000	\$24,000.00	\$74.39	\$6.76	78989100	\$24,074.39
				Sub Total	\$74.39	\$6.76		\$24,074.39
CTD - CC	ORP TRAVEL L	IMITED FPO (C	RDINARY FL	JLLY PAID)				
Date	Туре	Quantity	Unit Price	Trade Value	Brokerage+GST	GST	CNote	Total Value
22-Aug-20	017 Buy	700	\$21.8690	\$15,308.27	\$47.45	\$4.31	79112532	\$15,355.72
				Sub Total	\$47.45	\$4.31		\$15,355.72
HPI - HO	TEL PROPERT	TY STAPLED (S	TAPLED SEC	CURITY FULLY I	PAID)			
Date	Туре	•	Unit Price		Brokerage+GST	GST	CNote	Total Value
13-Feb-20		5,000	\$2.8959	\$14,479.34	\$44.88	\$4.08	82536641	\$14,524.22
				Sub Total	\$44.88	\$4.08		\$14,524.22

Transaction Summary

1 JULY 2017 - 30 JUNE 2018



TLS - TELSTRA CORPORATION. FPO (ORDINARY FULLY PAID)									
Date	Туре	Quantity	Unit Price	Trade Value	Brokerage+GST	GST	CNote	Total Value	
21-Sep-20	17 Buy	3,000	\$3.5300	\$10,590.00	\$32.82	\$2.98	79589137	\$10,622.82	
				Sub Total	\$32.82	\$2.98		\$10,622.82	

Transaction Summary

1 JULY 2017 - 30 JUNE 2018



The transaction summary is only able to display information available to us. Transactions regarding corporate actions or stock transfers are not included and can be found on your statements as issued by the company or the share registry. Transactions for Issuer Sponsored holdings placed outside of this account are not included in this summary. Links to some of the key share registries can be found below:

Computershare (http://www.computershare.com/au/Pages/default.aspx)
Link Market Services (https://investorcentre.linkmarketservices.com.au/Login.aspx/Login)
Security Transfer Registrars (https://www.securitytransfer.com.au/)
Advanced Share Registry Services (http://www.advancedshare.com.au/Home.aspx)

1 JULY 2017 - 30 JUNE 2018



SHARES - 4094269 - HIN 43262483

DR EGANATH KRISHNAPPA + MRS CHARMAINE KRISHNAPPA <KRISHNAPPA SUPER FUND A/C>

AGL - AGL E	NERGY LIMITE	D. FPO (O	RDINARY FUL	LY PAID)				
Ex-div date	Payment Date	Туре	Dividend per share	Units	Est. Unfranked Amount	Est. Franked Amount	Est. Total Dividend	Est. Franking Credi
22-Feb-2018	26-Mar-2018	Interim	\$0.5400	2,817	\$304.24	\$1,216.94	\$1,521.18	\$521.55
23-Aug-2017	22-Sep-2017	Final	\$0.5000	2,817	\$281.70	\$1,126.80	\$1,408.50	\$482.91
				Sub Total	\$585.94	\$2,343.74	\$2,929.68	\$1,004.46
AMP - AMP L	MITED FPO (O	RDINARY	FULLY PAID)					
Ex-div date	Payment Date	Туре	Dividend per share	Units	Est. Unfranked Amount	Est. Franked Amount	Est. Total Dividend	Est. Franking Credit
21-Feb-2018	28-Mar-2018	Final	\$0.1450	651	\$9.44	\$84.96	\$94.40	\$36.41
23-Aug-2017	29-Sep-2017	Interim	\$0.1450	651	\$9.44	\$84.96	\$94.40	\$36.41
				Sub Total	\$18.88	\$169.92	\$188.80	\$72.82
ΛΝ7 - ΛΝ7 R/	ANKING GRP L	TD EDO ((DDINADY EII	I I V DAID)				
Ex-div date	Payment Date	Туре	Dividend per share	Units	Est. Unfranked Amount	Est. Franked Amount	Est. Total Dividend	Est. Franking Credit
13-Nov-2017	18-Dec-2017	Final	\$0.8000	1,850	\$0.00	\$1,480.00	\$1,480.00	\$634.29
08-May-2017	03-Jul-2017	Interim	\$0.8000	1,850	\$0.00	\$1,480.00	\$1,480.00	\$634.29
				Sub Total	\$0.00	\$2,960.00	\$2,960.00	\$1,268.58
	INVESTMENTS Payment Date	FPO (OR Type	DINARY FULL Dividend per share		\$0.00 Est. Unfranked Amount	\$2,960.00 Est. Franked Amount	\$2,960.00 Est. Total Dividend	Est. Franking
ARG - ARGO	Payment	•	Dividend	Y PAID)	Est. Unfranked	Est. Franked	Est. Total	\$1,268.58 Est. Franking
ARG - ARGO Ex-div date	Payment Date	Туре	Dividend per share	Y PAID) Units	Est. Unfranked Amount	Est. Franked Amount	Est. Total Dividend	Est. Franking Credit \$660.17
ARG - ARGO Ex-div date 16-Feb-2018	Payment Date 09-Mar-2018	Type Interim	Dividend per share \$0.1550	Y PAID) Units 9,938	Est. Unfranked Amount \$0.00	Est. Franked Amount \$1,540.39	Est. Total Dividend \$1,540.39	Est. Franking Credit \$660.17
ARG - ARGO Ex-div date 16-Feb-2018 25-Aug-2017	Payment Date 09-Mar-2018 15-Sep-2017	Type Interim Final	Dividend per share \$0.1550 \$0.1600	Y PAID) Units 9,938 9,734	Est. Unfranked Amount \$0.00	Est. Franked Amount \$1,540.39 \$1,557.44	Est. Total Dividend \$1,540.39 \$1,557.44	Est. Franking Credit \$660.17
ARG - ARGO Ex-div date 16-Feb-2018 25-Aug-2017	Payment Date 09-Mar-2018	Type Interim Final	Dividend per share \$0.1550 \$0.1600	Y PAID) Units 9,938 9,734	Est. Unfranked Amount \$0.00	Est. Franked Amount \$1,540.39 \$1,557.44	Est. Total Dividend \$1,540.39 \$1,557.44	Est. Franking Credit \$660.17 \$667.47 \$1,327.64
ARG - ARGO Ex-div date 16-Feb-2018 25-Aug-2017	Payment Date 09-Mar-2018 15-Sep-2017 MITED FPO (OF	Type Interim Final	Dividend per share \$0.1550 \$0.1600 FULLY PAID) Dividend	Y PAID) Units 9,938 9,734 Sub Total	Est. Unfranked Amount \$0.00 \$0.00	Est. Franked Amount \$1,540.39 \$1,557.44 \$3,097.83	Est. Total Dividend \$1,540.39 \$1,557.44 \$3,097.83	Est. Franking Credit \$660.17 \$667.47 \$1,327.64
ARG - ARGO Ex-div date 16-Feb-2018 25-Aug-2017 ASX - ASX LII Ex-div date	Payment Date 09-Mar-2018 15-Sep-2017 MITED FPO (OF Payment Date	Type Interim Final RDINARY Type	Dividend per share \$0.1550 \$0.1600 FULLY PAID) Dividend per share	Y PAID) Units 9,938 9,734 Sub Total Units	Est. Unfranked Amount \$0.00 \$0.00 \$0.00	Est. Franked Amount \$1,540.39 \$1,557.44 \$3,097.83 Est. Franked Amount	Est. Total Dividend \$1,540.39 \$1,557.44 \$3,097.83	Est. Franking Credit \$660.17 \$667.47 \$1,327.64 Est. Franking Credit \$254.06
ARG - ARGO Ex-div date 16-Feb-2018 25-Aug-2017 ASX - ASX LII Ex-div date 08-Mar-2018	Payment Date 09-Mar-2018 15-Sep-2017 MITED FPO (OF Payment Date 28-Mar-2018	Type Interim Final RDINARY Type Interim	Dividend per share \$0.1550 \$0.1600 FULLY PAID) Dividend per share \$1.0720	Y PAID) Units 9,938 9,734 Sub Total Units 553	Est. Unfranked Amount \$0.00 \$0.00 \$0.00 Est. Unfranked Amount \$0.00	Est. Franked Amount \$1,540.39 \$1,557.44 \$3,097.83 Est. Franked Amount \$592.82	Est. Total Dividend \$1,540.39 \$1,557.44 \$3,097.83 Est. Total Dividend \$592.82	Est. Franking Credit \$660.17 \$667.47 \$1,327.64 Est. Franking Credit \$254.06
ARG - ARGO Ex-div date 16-Feb-2018 25-Aug-2017 ASX - ASX LII Ex-div date 08-Mar-2018 07-Sep-2017	Payment Date 09-Mar-2018 15-Sep-2017 MITED FPO (OF Payment Date 28-Mar-2018	Type Interim Final RDINARY Type Interim Final	Solution per share \$0.1550 \$0.1600 \$0.1600 \$0.1600 \$0.1600 \$0.9980	Y PAID) Units 9,938 9,734 Sub Total Units 553 553 Sub Total	Est. Unfranked Amount \$0.00 \$0.00 \$0.00 Est. Unfranked Amount \$0.00 \$0.00	Est. Franked Amount \$1,540.39 \$1,557.44 \$3,097.83 Est. Franked Amount \$592.82 \$551.89	Est. Total Dividend \$1,540.39 \$1,557.44 \$3,097.83 Est. Total Dividend \$592.82 \$551.89	Est. Franking Credit \$660.17 \$667.47 \$1,327.64 Est. Franking Credit \$254.06
ARG - ARGO Ex-div date 16-Feb-2018 25-Aug-2017 ASX - ASX LII Ex-div date 08-Mar-2018 07-Sep-2017	Payment Date 09-Mar-2018 15-Sep-2017 MITED FPO (OF Payment Date 28-Mar-2018 27-Sep-2017	Type Interim Final RDINARY Type Interim Final	Solution per share \$0.1550 \$0.1600 \$0.1600 \$0.1600 \$0.1600 \$0.9980	Y PAID) Units 9,938 9,734 Sub Total Units 553 553 Sub Total	Est. Unfranked Amount \$0.00 \$0.00 \$0.00 Est. Unfranked Amount \$0.00 \$0.00	Est. Franked Amount \$1,540.39 \$1,557.44 \$3,097.83 Est. Franked Amount \$592.82 \$551.89	Est. Total Dividend \$1,540.39 \$1,557.44 \$3,097.83 Est. Total Dividend \$592.82 \$551.89	Est. Franking
ARG - ARGO Ex-div date 16-Feb-2018 25-Aug-2017 ASX - ASX LII Ex-div date 08-Mar-2018 07-Sep-2017	Payment Date 09-Mar-2018 15-Sep-2017 MITED FPO (OF Payment Date) 28-Mar-2018 27-Sep-2017	Type Interim Final RDINARY Type Interim Final	Dividend per share \$0.1550 \$0.1600 FULLY PAID) Dividend per share \$1.0720 \$0.9980 RDINARY FUL Dividend	Y PAID) Units 9,938 9,734 Sub Total Units 553 553 Sub Total	Est. Unfranked Amount \$0.00 \$0.00 \$0.00 \$0.00 \$0.00 \$0.00 \$0.00 \$0.00	Est. Franked Amount \$1,540.39 \$1,557.44 \$3,097.83 Est. Franked Amount \$592.82 \$551.89 \$1,144.71	Est. Total Dividend \$1,540.39 \$1,557.44 \$3,097.83 Est. Total Dividend \$592.82 \$551.89 \$1,144.71	Est. Franking
ARG - ARGO Ex-div date 16-Feb-2018 25-Aug-2017 ASX - ASX LII Ex-div date 08-Mar-2018 07-Sep-2017 BHP - BHP BI Ex-div date	Payment Date 09-Mar-2018 15-Sep-2017 MITED FPO (OF Payment Date) 28-Mar-2018 27-Sep-2017 LLITON LIMITE Payment Date	Type Interim Final RDINARY Type Interim Final ED FPO (O	Dividend per share \$0.1550 \$0.1600 FULLY PAID) Dividend per share \$1.0720 \$0.9980 RDINARY FUL Dividend per share	Y PAID) Units 9,938 9,734 Sub Total Units 553 553 Sub Total LY PAID) Units	Est. Unfranked Amount \$0.00 \$0.00 \$0.00 Est. Unfranked Amount \$0.00 \$0.00 \$0.00	Est. Franked Amount \$1,540.39 \$1,557.44 \$3,097.83 Est. Franked Amount \$592.82 \$551.89 \$1,144.71	Est. Total Dividend \$1,540.39 \$1,557.44 \$3,097.83 Est. Total Dividend \$592.82 \$551.89 \$1,144.71	Est. Franking Credit

Interest & Estimated Dividend Summary 1 JULY 2017 - 30 JUNE 2018



	Daymant		,		Fat Unfrankad	Fat Frankad	Fat Tatal	Fot Frankins
Ex-div date	Payment Date	Type	Dividend per share	Units	Est. Unfranked Amount	Est. Franked Amount	Est. Total Dividend	Est. Franking Credit
14-Feb-2018	28-Mar-2018	Interim	\$2.0000	220	\$0.00	\$440.00	\$440.00	\$188.57
16-Aug-2017	29-Sep-2017	Final	\$2.3000	820	\$0.00	\$1,886.00	\$1,886.00	\$808.29
				Sub Total	\$0.00	\$2,326.00	\$2,326.00	\$996.86
CBAPD - CON	MONWEALTH	BANK. N	YR3QUT (CAF	NOTE 3-BB	SW+2.80% PERP N	ION-CUM RED 1	Г-12-24)	
Ex-div date	Payment Date	Type	Dividend per share	Units	Est. Unfranked Amount	Est. Franked Amount	Est. Total Dividend	Est. Franking Credit
06-Jun-2018	15-Jun-2018	Interim	\$0.8390	400	\$0.00	\$335.60	\$335.60	\$143.83
06-Mar-2018	15-Mar-2018	Interim	\$0.7888	400	\$0.00	\$315.52	\$315.52	\$135.22
06-Dec-2017	15-Dec-2017	Interim	\$0.7888	400	\$0.00	\$315.52	\$315.52	\$135.22
06-Sep-2017	15-Sep-2017	Interim	\$0.7975	400	\$0.00	\$319.00	\$319.00	\$136.71
				Sub Total	\$0.00	\$1,285.64	\$1,285.64	\$550.98
CSI - CSI I II	MITED FPO (OF	DINADV	EIII I V DAID)					
Ex-div date	Payment	Туре	Dividend	Units	Est. Unfranked	Est. Franked	Est. Total	Est. Franking
	Date		per share		Amount	Amount	Dividend	Credit
14-Mar-2018	13-Apr-2018	Interim	\$1.0050	900	\$904.46	\$0.00	\$904.46	\$0.00
12-Sep-2017	13-Oct-2017	Final	\$0.9153	900	\$823.74	\$0.00	\$823.74	\$0.00
				Sub Total	\$1,728.20	\$0.00	\$1,728.20	\$0.00
CTD - CORP 1	TRAVEL LIMITE	ED FPO (C	RDINARY FU	LLY PAID)				
Ex-div date	Payment Date	Туре	Dividend per share	Units	Est. Unfranked Amount	Est. Franked Amount	Est. Total Dividend	Est. Franking Credit
07-Mar-2018	11-Apr-2018	Interim	\$0.1500	2,796	\$0.00	\$419.40	\$419.40	\$179.74
07-Sep-2017	05-Oct-2017	Final	\$0.1800	2,796	\$0.00	\$503.28	\$503.28	\$215.69
				Sub Total	\$0.00	\$922.68	\$922.68	\$395.43
HPI - HOTEL I	PROPERTY ST	APLED (S	TAPLED SEC	URITY FULLY	Y PAID)			
Ex-div date	Payment Date	Туре	Dividend per share	Units	Est. Unfranked Amount	Est. Franked Amount	Est. Total Dividend	Est. Franking Credit
28-Dec-2017	05-Mar-2018	Interim	\$0.0980	10,000	\$980.00	\$0.00	\$980.00	\$0.00
29-Jun-2017	06-Sep-2017	Final	\$0.0990	10,000	\$990.00	\$0.00	\$990.00	\$0.00
				Sub Total	\$1,970.00	\$0.00	\$1,970.00	\$0.00
HSO - HEALT	HSCOPE LIMIT	ED. FPO	ORDINARY F	ULLY PAID)				
Ex-div date	Payment Date	Туре	Dividend per share	Units	Est. Unfranked Amount	Est. Franked Amount	Est. Total Dividend	Est. Franking Credit
01-Mar-2018	23-Mar-2018	Interim	\$0.0320	4,760	\$152.32	\$0.00	\$152.32	\$0.00
06-Sep-2017	28-Sep-2017	Final	\$0.0350	4,760	\$166.60	\$0.00	\$166.60	\$0.00
				Sub Total	\$318.92	\$0.00	\$318.92	\$0.00

Interest & Estimated Dividend Summary 1 JULY 2017 - 30 JUNE 2018

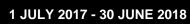


	ANK PRIVATE	I TO FPO	ORDINARYE	III I Y PAID)				
Ex-div date	Payment	Type	Dividend	Units	Est. Unfranked	Est. Franked	Est. Total	Est. Franking
00 May 0010	Date 28-Mar-2018	lanta viva	per share	15.071	Amount	Amount	Dividend	Credit
06-Mar-2018		Interim	\$0.0550	15,371	\$0.00	\$845.41	\$845.41	\$362.32
06-Sep-2017	28-Sep-2017	Final	\$0.0675	15,371	\$0.00	\$1,037.54	\$1,037.54	\$444.66
				Sub Total	\$0.00	\$1,882.95	\$1,882.95	\$806.98
MQG - MACQI	UARIE GROUP	LTD FPO	(ORDINARY I	FULLY PAID)				
Ex-div date	Payment	Туре	Dividend	Units	Est. Unfranked	Est. Franked	Est. Total	Est. Franking
	Date		per share		Amount	Amount	Dividend	Credit
07-Nov-2017	13-Dec-2017	Interim	\$2.0500	561	\$632.53	\$517.52	\$1,150.05	\$221.80
16-May-2017	03-Jul-2017	Final	\$2.8000	561	\$863.94	\$706.86	\$1,570.80	\$302.94
				Sub Total	\$1,496.47	\$1,224.38	\$2,720.85	\$524.74
NAR - NATION	NAL AUST. BA	NK EDO (C	DDINADV EU	I I V DAID)				
Ex-div date	Payment	Type	Dividend	Units	Est. Unfranked	Est. Franked	Est. Total	Est. Franking
Ex-div date	Date	туре	per share	Offics	Amount	Amount	Dividend	Credit
09-Nov-2017	13-Dec-2017	Final	\$0.9900	1,084	\$0.00	\$1,073.16	\$1,073.16	\$459.93
16-May-2017	05-Jul-2017	Interim	\$0.9900	1,084	\$0.00	\$1,073.16	\$1,073.16	\$459.93
				Sub Total	\$0.00	\$2,146.32	\$2,146.32	\$919.86
PPT - PERPET	TUAL LIMITED	FPO (ORE	INARY FULL	Y PAID)				
Ex-div date	Payment Date	Туре	Dividend per share	Units	Est. Unfranked Amount	Est. Franked Amount	Est. Total Dividend	Est. Franking Credit
28-Feb-2018	26-Mar-2018	Interim	\$1.3500	216	\$0.00	\$291.60	\$291.60	\$124.97
06-Sep-2017	29-Sep-2017	Final	\$1.3500	210	\$0.00	\$283.50	\$283.50	\$121.50
				Sub Total	\$0.00	\$575.10	\$575.10	\$246.47
PTM - PLATIN	UM ASSET FP	O (ORDIN		AID)				
PTM - PLATIN Ex-div date	UM ASSET FP Payment Date	O (ORDIN Type	Dividend per share	AID) Units	Est. Unfranked Amount	Est. Franked Amount	Est. Total Dividend	Est. Franking Credit
	Payment	•	Dividend					
Ex-div date	Payment Date	Туре	Dividend per share	Units	Amount	Amount	Dividend	Credit
Ex-div date 01-Mar-2018	Payment Date 19-Mar-2018	Type Interim	Dividend per share \$0.1600	Units 8,750	Amount \$0.00	Amount \$1,400.00	Dividend \$1,400.00	\$600.00 \$562.50
Ex-div date 01-Mar-2018	Payment Date 19-Mar-2018	Type Interim	Dividend per share \$0.1600	Units 8,750 8,750	\$0.00 \$0.00	\$1,400.00 \$1,312.50	\$1,400.00 \$1,312.50	\$600.00 \$562.50
Ex-div date 01-Mar-2018 30-Aug-2017	Payment Date 19-Mar-2018	Type Interim Final	Dividend per share \$0.1600 \$0.1500	8,750 8,750 Sub Total	\$0.00 \$0.00	\$1,400.00 \$1,312.50	\$1,400.00 \$1,312.50	\$600.00 \$562.50
Ex-div date 01-Mar-2018 30-Aug-2017	Payment Date 19-Mar-2018 22-Sep-2017	Type Interim Final	Dividend per share \$0.1600 \$0.1500	8,750 8,750 Sub Total	\$0.00 \$0.00	\$1,400.00 \$1,312.50	\$1,400.00 \$1,312.50	\$600.00 \$562.50 \$1,162.50 Est. Franking
Ex-div date 01-Mar-2018 30-Aug-2017 RHC - RAMSA	Payment Date 19-Mar-2018 22-Sep-2017 AY HEALTH CA Payment	Type Interim Final	Dividend per share \$0.1600 \$0.1500 DRDINARY FU	Units 8,750 8,750 Sub Total	\$0.00 \$0.00 \$0.00	\$1,400.00 \$1,312.50 \$2,712.50 Est. Franked	\$1,400.00 \$1,312.50 \$2,712.50 Est. Total	\$600.00 \$562.50 \$1,162.50 Est. Franking
Ex-div date 01-Mar-2018 30-Aug-2017 RHC - RAMSA Ex-div date	Payment Date 19-Mar-2018 22-Sep-2017 AY HEALTH CA Payment Date	Type Interim Final RE FPO (0	Dividend per share \$0.1600 \$0.1500 DRDINARY FU Dividend per share	Units 8,750 8,750 Sub Total ULLY PAID) Units	\$0.00 \$0.00 \$0.00 \$0.00 Est. Unfranked Amount	\$1,400.00 \$1,312.50 \$2,712.50 Est. Franked Amount	\$1,400.00 \$1,312.50 \$2,712.50 Est. Total Dividend	\$600.00 \$562.50 \$1,162.50 Est. Franking Credit

1 JULY 2017 - 30 JUNE 2018



	HEALTHCARE	FPO (ORE	INARY FULL	Y PAID)				
Ex-div date	Payment Date	Туре	Dividend per share	Units	Est. Unfranked Amount	Est. Franked Amount	Est. Total Dividend	Est. Franking Credit
06-Mar-2018	10-Apr-2018	Interim	\$0.3200	2,031	\$519.94	\$129.98	\$649.92	\$55.71
08-Sep-2017	11-Oct-2017	Final	\$0.4600	2,031	\$747.41	\$186.85	\$934.26	\$80.08
				Sub Total	\$1,267.35	\$316.83	\$1,584.18	\$135.79
SKI - SDVDK I	NEDASTRICT	TIPE EOD	IIS (STADI ED	\$0.65 L OAN	NOTE AND UNIT	IIS DDOUIRITED!		
Ex-div date	Payment	Type	Dividend	Units	Est. Unfranked	Est. Franked	Est. Total	Est. Franking
Ex-uiv date	Date	Type	per share	Offics	Amount	Amount	Dividend	Credit
05-Mar-2018	15-Mar-2018	Final	\$0.0763	17,500	\$1,334.38	\$0.00	\$1,334.38	\$0.00
05-Sep-2017	15-Sep-2017	Interim	\$0.0763	17,500	\$1,334.38	\$0.00	\$1,334.38	\$0.00
				Sub Total	\$2,668.76	\$0.00	\$2,668.76	\$0.00
SYD - SYD AIF	RPORT FORUS	(FIII I Y F	PAID STAPI FI	SECURITIE	S US PROHIBITED	n)		
Ex-div date	Payment	Type	Dividend	Units	Est. Unfranked	Est. Franked	Est. Total	Est. Franking
LA-div date	Date	туре	per share	Office	Amount	Amount	Dividend	Credit
28-Dec-2017	14-Feb-2018	Final	\$0.1800	7,195	\$1,295.10	\$0.00	\$1,295.10	\$0.00
29-Jun-2017	14-Aug-2017	Interim	\$0.1650	7,195	\$1,187.18	\$0.00	\$1,187.18	\$0.00
				Sub Total	\$2,482.28	\$0.00	\$2,482.28	\$0.00
TLS - TELSTR	A CORPORAT	ION. FPO	(ORDINARY F	ULLY PAID)				
Ex-div date	Payment Date	Туре	Dividend per share	Units	Est. Unfranked Amount	Est. Franked Amount	Est. Total Dividend	Est. Franking Credit
28-Feb-2018	29-Mar-2018	Interim	\$0.1100	14,264	\$0.00	\$1,569.04	\$1,569.04	\$672.45
30-Aug-2017	28-Sep-2017	Final	\$0.1550	11,264	\$0.00	\$1,745.92	\$1,745.92	\$748.25
00 / lag 20 / 1	20 000 2011	Tirica	ψο.1000	Sub Total	\$0.00	\$3,314.96	\$3,314.96	\$1,420.70
VRT - VIRTUS	HEALTH LTD	FPO (ORD	INARY FULLY	(PAID)				
VRT - VIRTUS Ex-div date	HEALTH LTD Payment Date	FPO (ORD	DINARY FULLY Dividend per share	(PAID) Units	Est. Unfranked Amount	Est. Franked Amount	Est. Total Dividend	
	Payment	•	Dividend					Est. Franking Credit \$120.00
Ex-div date	Payment Date	Туре	Dividend per share	Units	Amount	Amount	Dividend	Credit
Ex-div date 28-Mar-2018	Payment Date 17-Apr-2018	Type Interim	Dividend per share \$0.1400	Units 2,000	Amount \$0.00	Amount \$280.00	Dividend \$280.00	\$120.00 \$102.86
Ex-div date 28-Mar-2018 14-Sep-2017	Payment Date 17-Apr-2018	Type Interim Final	Dividend per share \$0.1400 \$0.1200	2,000 2,000 Sub Total	\$0.00 \$0.00	Amount \$280.00 \$240.00	\$280.00 \$240.00	\$120.00 \$102.86
Ex-div date 28-Mar-2018 14-Sep-2017	Payment Date 17-Apr-2018 13-Oct-2017	Type Interim Final	Dividend per share \$0.1400 \$0.1200	2,000 2,000 Sub Total	\$0.00 \$0.00	Amount \$280.00 \$240.00	\$280.00 \$240.00	\$120.00 \$102.86 \$222.86
Ex-div date 28-Mar-2018 14-Sep-2017	Payment Date 17-Apr-2018 13-Oct-2017 ACTIVE LIMITE Payment	Type Interim Final D FPO (OF	Dividend per share \$0.1400 \$0.1200	2,000 2,000 Sub Total	\$0.00 \$0.00 \$0.00	\$280.00 \$240.00 \$520.00 \$520.00	\$280.00 \$240.00 \$520.00	\$120.00 \$102.86 \$222.86 Est. Franking Credit
Ex-div date 28-Mar-2018 14-Sep-2017 WAA - WAM A Ex-div date	Payment Date 17-Apr-2018 13-Oct-2017 ACTIVE LIMITE Payment Date	Type Interim Final D FPO (OF	Dividend per share \$0.1400 \$0.1200 RDINARY FUL Dividend per share	Units 2,000 2,000 Sub Total LY PAID) Units	\$0.00 \$0.00 \$0.00 \$0.00 Est. Unfranked Amount	\$280.00 \$240.00 \$520.00 Est. Franked Amount	\$280.00 \$240.00 \$520.00 \$520.00	Credit \$120.00





WBC - WESTPAC BANKING CORP FPO (ORDINARY FULLY PAID)									
Ex-div date	Payment Date	Туре	Dividend per share	Units	Est. Unfranked Amount	Est. Franked Amount	Est. Total Dividend	Est. Franking Credit	
13-Nov-2017	22-Dec-2017	Final	\$0.9400	1,815	\$0.00	\$1,706.10	\$1,706.10	\$731.19	
18-May-2017	04-Jul-2017	Interim	\$0.9400	1,815	\$0.00	\$1,706.10	\$1,706.10	\$731.19	
				Sub Total	\$0.00	\$3,412.20	\$3,412.20	\$1,462.38	

WFD - WESTFIELDC STAPLED [
Ex-div date	Payment Date	Type	Dividend per share	Units	Est. Unfranked Amount	Est. Franked Amount	Est. Total Dividend	Est. Franking Credit	
13-Feb-2018	28-Feb-2018	Final	\$0.1625	5,200	\$845.23	\$0.00	\$845.23	\$0.00	
11-Aug-2017	31-Aug-2017	Interim	\$0.1616	5,200	\$840.09	\$0.00	\$840.09	\$0.00	
				Sub Total	\$1,685.32	\$0.00	\$1,685.32	\$0.00	

WOW - WOOLWORTHS GROUP LTD FPO (ORDINARY FULLY PAID)									
Ex-div date	Payment Date	Type	Dividend per share	Units	Est. Unfranked Amount	Est. Franked Amount	Est. Total Dividend	Est. Franking Credit	
01-Mar-2018	06-Apr-2018	Interim	\$0.4300	2,600	\$0.00	\$1,118.00	\$1,118.00	\$479.14	
07-Sep-2017	06-Oct-2017	Final	\$0.5000	2,600	\$0.00	\$1,300.00	\$1,300.00	\$557.14	
				Sub Total	\$0.00	\$2,418.00	\$2,418.00	\$1,036.28	

WPL - WOODSIDE PETROLEUM FPO (ORDINARY FULLY PAID)									
Ex-div date	Payment Date	Туре	Dividend per share	Units	Est. Unfranked Amount	Est. Franked Amount	Est. Total Dividend	Est. Franking Credit	
22-Feb-2018	22-Mar-2018	Final	\$0.6261	625	\$0.00	\$391.32	\$391.32	\$167.71	
24-Aug-2017	21-Sep-2017	Interim	\$0.6195	625	\$0.00	\$387.22	\$387.22	\$165.95	
				Sub Total	\$0.00	\$778.54	\$778.54	\$333.66	
				TOTAL	\$14,222.12	\$38,642.80	\$52,864.92	\$16,561.23	

ESTIMATED INTEREST RECEIVED

No data available

TOTAL \$0.00

1 JULY 2017 - 30 JUNE 2018



(1) This is an estimate prepared by CommSec based upon units that you hold in accordance with our records. Your actual entitlement will be determined by whether or not a company's share registry shows you as owning shares at the relevant record dates. Amounts that may have been withheld for failing to provide your tax file number to your share registries are not disclosed on this report.

Dividends are estimated by CommSec based on the total registered Units held on the Record Date of the dividend. The following fields are estimated in accordance with the calculations outlined below:

- (a) Units = Total registered units of security held on the Record Date of the dividend (b) Est. Unfranked Amount = Units X Dividend per security X Unfranked %
- (c) Est, Franked Amount = Units X Dividend per security X Franked %
- (d) Est. Franking Credit = (Est. Franked Amount X company tax rate)/(100 company tax rate)
- (e) Est, Total Dividend = Units x Dividend per security

(2) If you have total franking credit amounts greater than \$5,000, in order to be eligible to claim the benefit of the franking credit, you must have held the security for at least 45 consecutive days, not including date of purchase and date of sale. Where the 45 day holding requirement has not been satisfied, the holding period rule (also known as the 45 day rule) may apply to deny the franking credits attached to the dividend received in respect of the particular security. If you have bought shares in the special 2 day trading period that is available after a company's shares go 'ex-dividend' then you may not be entitled to franking credits on these shares. If that situation applies to you please speak to your tax adviser.

Please refer to your dividend statement provided by the Share Registry for any foreign tax credits you may be entitled to and breakdown of any trust distribution you may have received.

For details of the components of your ASX listed trust distributions you will need to refer to the Annual Tax Statement issued by the trust manager.

This statement is issued by Commonwealth Securities Limited ABN 60 067 254 399 AFSL 238814 ("CommSec"), a participant of the ASX Group and Chi-X Australia. CommSec is a wholly owned but non-guaranteed subsidiary of Commonwealth Bank of Australia Group ("CBA"). Information contained in this statement is believed to be accurate at the time the statement is generated. CBA and its subsidiaries do not accept any liability for any errors or omissions contained in this statement, or any responsibility for any action taken in reliance on this statement is a summary document only and it is not intended to replace any document which contains information that may be required for taxation purposes. You should therefore retain your CHESS statements, dividend statements, confirmation contract notes and bank account statements for your records in this regard. If there are any errors in this statement, please contact us on 13 15 19. The total brokerage outlined does not include any rebates you may have received over the financial year. Please refer to your transaction statement records for any rebates you may have received for the report period. This report only includes dividends paid for holdings held with CommSec. Any dividends paid (based on the ex-dividend date) prior to holdings being transferred to CommSec are not included in this report. This report may not include information on some accounts if you have switched products during the financial year. CommSec is not a registered tax practitioner and the information provided in this report does not constitute tax advice. The above information whilst based upon your holdings only takes into account those of your circumstances of which we are aware. It is recommended that you provide the report to your tax adviser or accountant in order that your particular circumstances can be properly addressed.

Address Commonwealth Securities Locked Bag 22, Australia Square NSW 1215 | Enquiries 13 15 19 | www.commsec.com.au

1 JULY 2017 - 30 JUNE 2018



GLOSSARY

Units