Workpapers - 2020 Financial Year Joben Superannuation Fund Preparer: Kelly Fu Reviewer: Kelly Fu Printed: 13 January 2021

Lead Schedule

2020 Financial Year

Code	Workpaper	CY Balance	LY Balance	Change	Status
23800	Distributions Received	(\$82,404.40)	(\$65,672.00)	25.48%	Completed
23900	Dividends Received	(\$3,736.88)	(\$7,984.00)	(53.2)%	Completed
24200	Contributions	(\$30,043.01)	(\$37,325.73)	(19.51)%	Completed
24700	Changes in Market Values of Investments	(\$101,173.34)	(\$116,679.63)	(13.29)%	Completed
25000	Interest Received	(\$64.56)	(\$317.91)	(79.69)%	Completed
30100	Accountancy Fees	\$1,540.00	\$1,540.00	0%	Completed
30400	ATO Supervisory Levy	\$259.00	\$259.00	0%	Completed
30700	Auditor's Remuneration	\$660.00	\$660.00	0%	Completed
30800	ASIC Fees	\$54.00	\$53.00	1.89%	Completed
31500	Bank Charges	\$47.42	\$60.00	(20.97)%	Completed
38000	Insurance	\$370.00	\$370.00	0%	Completed
48500	Income Tax Expense	\$23,493.64	\$25,284.83	(7.08)%	Completed
49000	Profit/Loss Allocation Account	\$190,998.13	\$199,752.44	(4.38)%	Completed
50000	Members	(\$1,290,696.00)	(\$1,099,697.87)	17.37%	Completed
60400	Bank Accounts	\$15,748.30	\$47,478.74	(66.83)%	Completed
61800	Distributions Receivable	\$138,942.00	\$115,672.00	20.12%	Completed
77800	Shares in Unlisted Private Companies (Australian)	\$231.39	\$50.00	362.78%	Completed

Code	Workpaper	CY Balance	LY Balance	Change	Status
78400	Units in Unlisted Unit Trusts (Australian)	\$1,175,312.36	\$968,320.41	21.38%	Completed
85000	Income Tax Payable /Refundable	\$918.69	(\$2,204.87)	(141.67)%	Completed
86000	PAYG Payable	(\$3,574.00)	(\$2,853.00)	25.27%	Completed
89000	Deferred Tax Liability /Asset	(\$36,882.74)	(\$26,765.41)	37.8%	Completed
Α	Financial Statements				N/A - Not Applicable
В	Permanent Documents				N/A - Not Applicable
С	Other Documents				N/A - Not Applicable
D	Pension Documentation				N/A - Not Applicable
E	Estate Planning				N/A - Not Applicable

23800 - Distributions Received

2020 Financial Year

Preparer Kelly Fu	Reviewer Kelly Fu	Status Completed					
Account Code	Description	CY Balance	LY Balance	Change			
AWO.AX	Awo Unit Trust	(\$73,270.00)	(\$65,672.00)	11.57%			
DUPT.AX	Down Under Properties LLC Trust	(\$9,134.40)		100%			
	TOTAL	CY Balance	LY Balance				
		(\$82,404.40)	(\$65,672.00)				

Supporting Documents

- O Distribution Reconciliation Report Report
- ° 23800 AWO Tax Distribution.pdf AWO.AX
- ° 23800, 61800 AWO Distribution.pdf AWO.AX
- ° 23800 DULLC Trust 2020 Annual Statement.pdf [DUPT.AX]

- ✓ Attach a copy of all Tax Statements.
- ☑ Attach a copy of Distribution Reconciliation Report
- ☑ Ensure all Distributions have been reviewed on <u>Distribution Tax Automation</u>

Distribution Reconciliation Report

For The Period 01 July 2019 - 30 June 2020

		Non	Primary Produ	ction Income ((A) * ₁		Distribute	ed Capital Gains	(B) * ₂		Foreign In	come* ₃		Ion-Assessa	ble	
Date	Payment Received	Franked	Unfranked	Interest/ Other	Franking Credits	Discounted (After Discount)	Rate * 5	CGT Concession	Indexed	Other	Foreign Income	Foreign Credits	Tax Exempt	Tax Free	Tax Deferred / AMIT*6	Taxable Income
Units in Unlist	ed Unit Trusts (A	ustralian)														
AWOUT Awo	Unit Trust															
30/06/2020	73,270.00						S								0.00	
30/06/2020	0.00			66,295.00			I						6,975.00		0.00	66,295.00
	73,270.00			66,295.00									6,975.00		0.00	66,295.00
Net Ca	ash Distribution:	73,270.00														
DUPT.AX Dov	wn Under Propertie	es LLC Trust														
11/09/2019	6,435.64						S								0.00	
12/09/2019	2,698.76						S								0.00	
30/06/2020	0.00						S								0.00	
30/06/2020	0.00						1						9,134.40		0.00	
	9,134.40												9,134.40		0.00	
Net Ca	ash Distribution:	9,134.40														
_	82,404.40			66,295.00									16,109.40		0.00	66,295.00

Distribution Reconciliation Report

For The Period 01 July 2019 - 30 June 2020

		Non	Primary Produ	uction Income ((A) * ₁	Distributed Capital Gains (B) * 2			Foreign Income * 3			Non-Assessable				
Date	Payment Received	Franked	Unfranked	Interest/ Other	Franking Credits	Discounted (After Discount)	Rate * 5	CGT Concession	Indexed	Other	Foreign Income	Foreign Credits	Tax Exempt	Tax Free	Tax Deferred / AMIT* ₆	Taxable Income
TOTAL	82,404.40			66,295.00									16,109.40		0.00	66,295.00

Total Distributed Gains

Discount Rate	Discounted	Gross
Superfund 1/3	0.00	0.00
Individual 50%(I)	0.00	0.00
Total	0.00	0.00

^{* 1} Summary of Non Primary Production Income (A)

Tax Label	Franked	Unfranked	Interest/Other	Deduction	Credits * 7	Credits	Credits
11M Gross trust distributions			66,295.00		66,295.00		66,295.00

^{* 2} Forms part of the Net Capital Gains calculation for Tax Label 11A.

Taxable Income in the SMSF Annual Return will be different due to application of Capital Losses in Net Capital Gain calculation and application of different discount method.

^{* 3} Forms part of the Foreign Credits calculation for Tax Label 11D, D1, 13C1.

^{* 4} Taxable Income is designed to match Tax Statement provided by Fund Manager.

^{* 5} This is the discount rate selected for the transaction. "S" being Super Funds at 1/3 and "I" being Individual at 50%.

^{*6} AMIT cost base net increase is reflected as negative amount i.e. negative tax deferred and AMIT cost base net decrease is reflected as positive amount i.e. positive tax deferred.

^{*&}lt;sub>7</sub> Sum of Income Before Credits reconciles with Taxable Trust Distributions in Statement of Taxable Income.

Variance between Payment Received and Net Cash Distribution.

Name AWO Unit Trust

55 Statement of distribution

Ctatement of distribution	
Beneficiary Title	
Surname or family name	
Given names	
Name	Joben Superannuation Fund
D. circus address	105 Hada Bard
Business address	43 Fullarton Road
	Suburb Kent Town State P/C
	Country - if not Australia
Tax file number (TFN)	Date of birth
Entity code	S - Self-managed superannuation fund
Aat adadata a ada	vr.
	Share of gradit for tay withhold from
Share of income of the trust estate W	\$66,295 Share of credit for tax withheld from payments from closely held trusts where TFN not quoted
Share of foreign resident withholding (excluding capital gains) credit	Net capital gain distributed
Share of Australian franking credits from a New Zealand franking company	Capital gains non-concessional MIT income
Share of primary production income A	Total capital gains excluded from non-concessional MIT income
Primary production non-concessional MIT income	Share of credit for foreign resident capital gains withholding amounts
Primary production excluded from non-concessional MIT income	Share of attributed foreign income G
Share of net other non-primary production income	\$66,295 Share of other foreign source income
Share of non-primary production non-concessional MIT income	
Total non-primary production excluded from non-concessional MIT income	Share of National rental affordability scheme tax offset
Share of ABN credit	Share of exploration credits tax offset M
Franked distribution U	Early stage investor in venture capital limited partnerships tax offset
Share of franking credit D	Early stage investor in innovation companies tax offset
Share of TFN credit	Eligible income C1
Small business income tax offset informat	
Share of net small business income	Section 98(3) amount
TB statement information	Section 98(4) amount
	Annual Trustee Payment report information
Tax preferred amounts	Distribution from ordinary or statutory income during the year
Untaxed part of share of net income Q	Total TFN amounts withheld from payments

AWO UNIT TRUST ABN 78 579 685 229

NOTES TO THE FINANCIAL STATEMENTS FOR THE YEAR ENDED 30 JUNE 2020

		2020 \$	2019 \$
4	Property, plant and equipment		
	Plant and equipment	96,000	96,000
	Less accumulated depreciation	71,589	67,267
	Total property, plant and equipment	<u>24,411</u>	28,733
5	Loans from directors:		
	Current		
	Ben O'Brien	70,000	
6	Unit holders:		
	Joben Superannuation Fund		
	Opening balance	115,672	64,612
	Add:		
	Funds contributed	-	50,000
	Distribution of profit for the year	73,270 188,942	65,672 180,284
	Less:	100,942	100,204
	Drawings	50,000	64,612
	Balance at end of financial year	138,942	115,672
	Argy Superannuation Fund		
	Opening balance	115,672	64,612
	Add:		
	Funds contributed	_	50,000
	Distribution of profit for the year	73,270	65,672
	Less:	188,942	180,284
	Drawings	50,000	64,612
	Balance at end of financial year	138,942	115,672
	Whalley Superannuation Fund		
	Opening balance	65,672	64,612
	Add:		
	Distribution of profit for the year	63,643	65,672
	Lana	129,315	130,284
	Less: Drawings	<u>-</u>	64,612
	Balance at end of financial year	129,315	65,672
	Total of unit holders current accounts	407,199	297,016
	. C.a. C. a.m. notació darioni addodino	=======================================	



15 October 2020

Benjamin O'Brien

Dear Benjamin,

Unit 1, 1 Threfall Avenue

NORWOOD SA 5067

ABN 15 600 661 381

(08) 8271 9555 FAX: (08) 8271 9522

info@pdkfinancial.com.au www.pdkfinancial.com.au

PO BOX 3685

NORTH TERRACE

ADELAIDE SA 5000

ADELAIDE SA 5000

M1 MANDALA BUILDING LEVEL 5/195

As of the 30th of JUNE 2020 your holding balance in Down Under Properties LLC Trust is Nil units.

The following is a summary of payments made out of Accumulated Past Years' Accounting Profits during the year ended 30 June 2020:

11.09.2019 Payment made \$6,435.64 12.09.2019 Payment made \$2,698.76

Total Amount Paid \$9,134.40

Please note there is no Taxable Distribution for the year ended 30 June 2020.

Should you have any queries, please do not hesitate to contact me.

RE: Joben Super Pty Ltd ATF Joben Superannuation Fund

Yours faithfully,

PDK FINANCIAL SYNERGY PTY LTD

PHIL LOUNDER CPA FTIA BA (ACC)

Director

ACCOUNTING FINANCIAL PLANNING **BUSINESS VALUATION TAXATION BUSINESS COACHING**





23900 - Dividends Received

2020 Financial Year

Preparer Kelly Fu	Reviewer Kelly Fu	Status Completed					
Account Code	Description	CY Balance	LY Balance	Change			
LVP	Las Vegas Properties Pty Ltd	(\$3,736.88)	(\$7,984.00)	(53.2)%			
	TOTAL	CY Balance	LY Balance				
		(\$3,736.88)	(\$7,984.00)				

Supporting Documents

- O Dividend Reconciliation Report Report
- ° 23900 LVPMPL 2020 Dividend Statement.pdf

- ✓ Attach copies of all dividend statements.
- ✓ Attach copy of Dividend Reconciliation Report
- ☐ Attach copy of Investment Income Comparison Report

Dividend Reconciliation Report

For The Period 01 July 2019 - 30 June 2020

	_	Aı	ustralian Income			Foreign Income		Withh	eld	
Date	Net Payment Received	Unfranked	Franked	Franking Credits	Foreign Income	Foreign Credits	NZ Credits	TFN Withheld	Non-Resident	LIC Deduction
Shares in Unlisted P	rivate Companies (Australian)									
LVPS Las Vegas Pro	perties Pty Ltd									
12/09/2019	3,736.88		3,736.88	1,417.44						
	3,736.88		3,736.88	1,417.44						
	3,736.88		3,736.88	1,417.44						
TOTAL	3,736.88		3,736.88	1,417.44						

Tax Return Reconciliation

	Totals	Tax Return Label
Unfranked		J
Franked Dividends	3,736.88	K
Franking Credits	1,417.44	L

LAS VEGAS PROPERTIES MANAGEMENT PTY LTD ACN 087 785 840

Registered Office
PDK FINANCIAL SYNERGY PTY LTD
LEVEL 5, 195 NORTH TERRACE, ADELAIDE SA 5000

Dividend Statement

Members Details

JOBEN SUPER PTY LTD <JOBEN SUPERANNUATION FUND>

UNIT 11. THRELFALL AVENUE. NORWOOD SA 5067

Dividend Details

Type of Shares \$1.00 ORDINARY SHARES FULLY PAID

Number of Shares 25

Date declared 30/06/2020

Amount per share \$149.47

Tax file number RECORDED

Payment Date 30/06/2020

Details of dividend paid

Franked Amount \$ 3,736.88

<u>\$ 3,736.88</u>

27.50%

DARRELL O'BRIEN
DIRECTOR

24200 - Contributions

2020 Financial Year

Preparer Kelly Fu

Account Code	Description	CY Balance	LY Balance	Change
O'BBEN00001A	(Contributions) O'Brien, Benjamin - Accumulation (Accumulation)	(\$24,174.81)	(\$14,317.55)	68.85%
O'BJOA00001A	(Contributions) O'Brien, Joanne - Accumulation (Accumulation)	(\$5,868.20)	(\$23,008.18)	(74.5)%

Status Completed

Reviewer Kelly Fu

TOTAL	CY Balance	LY Balance
	(\$30,043.01)	(\$37,325.73)

Supporting Documents

- O Contributions Breakdown Report Report
- 24200 Benjamin SGC 2020.pdf (O'BBEN00001A)
- ° 24200 Joanne SGC 2020.pdf о 'в JOA00001A

- ☐ Attach copies of S290-170 notices (if necessary)
- ☑ Attach copy of Contributions Breakdown Report
- ☐ Attach SuperStream Contribution Data Report
- ☑ Check Fund is registered for SuperStream (if necessary)
- ☑ Ensure all Contributions have been allocated from Bank Accounts
- ☐ Ensure Work Test is satisfied if members are over 65

Contributions Breakdown Report

For The Period 01 July 2019 - 30 June 2020

Summary

Member	D.O.B	Age (at 30/06/2019)	Total Super Balance (at 30/06/2019) *1	Concessional	Non-Concessional	Other	Reserves	Total
O'Brien, Benjamin	29/04/1973	46	699,434.13	24,174.81	0.00	0.00	0.00	24,174.81
O'Brien, Joanne	29/03/1973	46	400,263.74	5,868.20	0.00	0.00	0.00	5,868.20
All Members			_	30,043.01	0.00	0.00	0.00	30,043.01

^{*1} Total Super Balance is per individual across funds within a firm.

Contribution Caps

Member	Contribution Type	Contributions	Сар	Current Position
O'Brien, Benjamin	Concessional	24,174.81	25,000.00	825.19 Below Cap
	Non-Concessional	0.00	100,000.00	100,000.00 Below Cap
O'Brien, Joanne	Concessional	5,868.20	26,991.82	21,123.62 Below Cap
	(5 year carry forward cap available) Non-Concessional	0.00	100,000.00	100,000.00 Below Cap

Carry Forward Unused Concessional Contribution Cap

Member	2015	2016	2017	2018	2019	2020	Current Position
O'Brien, Benjamin							
Concessional Contribution Cap	30,000.00	30,000.00	30,000.00	25,000.00	25,000.00	25,000.00	
Concessional Contribution	25,669.40	12,470.57	14,879.01	13,708.47	14,292.55	24,174.81	
Unused Concessional Contribution	0.00	0.00	0.00	0.00	10,707.45	825.19	
Cumulative Carry Forward Unused	N/A	N/A	N/A	N/A	0.00	0.00	
Maximum Cap Available	30,000.00	30,000.00	30,000.00	25,000.00	25,000.00	25,000.00	825.19 Below Cap
Total Super Balance	0.00	0.00	0.00	533,722.53	579,440.86	699,434.13	

O'Brien.	Joanne
O Dileii,	Juanne

Concessional Contribution Cap	30,000.00	30,000.00	30,000.00	25,000.00	25,000.00	25,000.00	
Concessional Contribution	8,452.61	4,110.59	4,980.58	4,606.10	23,008.18	5,868.20	
Unused Concessional Contribution	0.00	0.00	0.00	0.00	1,991.82	19,131.80	
Cumulative Carry Forward Unused	N/A	N/A	N/A	N/A	0.00	1,991.82	
Maximum Cap Available	30,000.00	30,000.00	30,000.00	25,000.00	25,000.00	26,991.82	21,123.62 Below Cap
Total Super Balance	0.00	0.00	0.00	297,667.26	320,504.57	400,263.74	

NCC Bring Forward Caps

Member	Bring Forward Cap	2017	2018	2019	2020	Total	Current Position
O'Brien, Benjamin	N/A	0.00	0.00	25.00	0.00	N/A	Bring Forward Not Triggered
O'Brien, Joanne	N/A	0.00	0.00	0.00	0.00	N/A	Bring Forward Not Triggered

O'Brien, Benjamin

			Ledger Data	a				SuperSt	tream Data		
Date	Transaction Description	Contribution Type	Concessional C	Non- oncession	Other	Reserves	Contribution	Employer	Concessional	Non- Concess	Othe
23/07/2019	PC170719- 138634025 SuperChoice P-L	Employer	1,147.92								
26/08/2019	PC190819- 141635497 SuperChoice P-L	Employer	1,147.92								
23/09/2019	PC170919- 149301687 SuperChoice P-L	Employer	1,147.92								
29/10/2019	PC221019- 118476363 SuperChoice P-L	Employer	1,147.92								
25/11/2019	PC191119- 128715482 SuperChoice P-L	Employer	1,147.92								
23/12/2019	PC171219- 147541716 SuperChoice P-L	Employer	1,413.92								
28/01/2020	PC210120- 133165287 SuperChoice P-L	Employer	1,147.92								
26/02/2020	PC200220-	Employer	1,147.92								

Total - O'Brid	en, Benjamin		24,174.81	0.00	0.00	0.00
26/06/2020	PC220620- 103759720 SuperChoice P-L	Employer	11,281.69			
01/06/2020	PC250520- 146561948 SuperChoice P-L	Employer	1,147.92			
29/04/2020	PC230420- 105039189 SuperChoice P-L	Employer	1,147.92			
31/03/2020	PC250320- 155077444 SuperChoice P-L	Employer	1,147.92			
	SuperChoice P-L					

O'Brien, Joanne

			Ledger D	ata				SuperSt	ream Data		
Date	Transaction Description	Contribution Type	Concessional	Non- Concession	Other	Reserves	Contribution	Employer	Concessional	Non- Concess	Other
23/07/2019	PC170719- 138634028 SuperChoice P-L	Employer	475.00								
26/08/2019	PC190819- 141635500 SuperChoice P-L	Employer	475.00								
23/09/2019	PC170919- 149301690 SuperChoice P-L	Employer	475.00								
29/10/2019	PC221019- 118476367 SuperChoice P-L	Employer	475.00								
25/11/2019	PC191119- 128715486 SuperChoice P-L	Employer	475.00								
23/12/2019	PC171219- 147541721 SuperChoice P-L	Employer	587.85								
28/01/2020	PC210120- 133165291 SuperChoice P-L	Employer	475.00								
26/02/2020	PC200220- 178903806 SuperChoice P-L	Employer	475.00								
31/03/2020	PC250320- 155077447 SuperChoice P-L	Employer	475.00								

0.00

0.00

0.00

Total for all I	members		30,043.01	0.00	0.00	0.00
Total - O'Brid	en, Joanne		5,868.20	0.00	0.00	0.00
26/06/2020	PC220620- 103759727 SuperChoice P-L	Employer	530.35			
01/06/2020	PC250520- 146561951 SuperChoice P-L	Employer	475.00			
	105039192 SuperChoice P-L					

0.00

475.00

29/04/2020

PC230420-

Employer



Client O'BRIEN, BENJAMIN TFN 186 343 834

Income statements

StatusTax readyEmployee number136-009Financial year2019-20

Employer SYBIZ SOFTWARE PTY LTD

Branch 001

Employer ABN/Branch 22 007 969 913 / 001

BMS ID 9FF5BA4F-936A-4F9F-8B23-41A92CDAF490

Period 01/07/2019 - 22/06/2020

Reported Date 22/06/2020

Income

Gross payments - individual \$139,208.16

Tax withheld or foreign tax paid

PAYG withholding - individual \$42,015.00

Lump sum amounts

Lump sum payment A\$0.00Lump sum payment B\$0.00Lump sum payment D\$0.00Lump sum payment E\$0.00

Allowances

 Other
 \$0.01

 Total
 \$0.01

Deductions

Total \$0.00

Employer reported super

Employer superannuation contribution liability \$14,174.81



Where your client has an entitlement to super contributions the employer must pay super into your client's fund at least quarterly. Advise your client to check their super fund for payments made by the employer.

Other amounts

Reportable employer super contributions \$10,000.00

Community Development Employment Projects payments \$0.00

Reportable fringe benefits - total \$0.00



LTD

Client O'BRIEN, JOANNE

TFN 173 570 916

Income statements

StatusTax readyEmployee number134-023Financial year2019-20

Employer SYBIZ SOFTWARE PTY LTD

Branch 001

Employer ABN/Branch 22 007 969 913 / 001

BMS ID 9FF5BA4F-936A-4F9F-8B23-41A92CDAF490

Period 01/07/2019 - 22/06/2020

Reported Date 22/06/2020

Income

Gross payments - individual \$61,770.52

Tax withheld or foreign tax paid

PAYG withholding - individual \$12,890.00

Lump sum amounts

Lump sum payment A\$0.00Lump sum payment B\$0.00Lump sum payment D\$0.00Lump sum payment E\$0.00

Allowances

 Other
 \$0.01

 Total
 \$0.01

Deductions

Total \$0.00

Employer reported super

Employer superannuation contribution liability \$5,868.20



Where your client has an entitlement to super contributions the employer must pay super into your client's fund at least quarterly. Advise your client to check their super fund for payments made by the employer.

Other amounts

Community Development Employment Projects payments	\$0.00
Reportable employer super contributions	\$0.00
Reportable fringe benefits - total	\$0.00

24700 - Changes in Market Values of Investments

2020 Financial Year

Preparer Kelly Fu	Reviewer Kelly Fu	Statu	s Completed	
Account Code	Description	CY Balance	LY Balance	Change
24700	Changes in Market Values of Investments	(\$101,173.34)	(\$116,679.63)	(13.29)%
	TOTAL	CY Balance	LY Balance	
		(\$101,173.34)	(\$116,679.63)	

Supporting Documents

O Market Movement Report

- ☐ Attach copies of Source Documentation (Contract Notes, Broker Statements, Chess Statements, Contracts of Sale, Managed Fund Statements etc)
- ☑ Attach copy of Market Movement report
- ☐ Attach copy of Net Capital Gains Reconciliation
- ☐ Attach copy of Realised Capital Gain Report
- ☐ Ensure all Asset Disposals have been entered
- ☑ Ensure all Market Values have been entered for June 30
- ☐ Ensure all Tax Deferred Distributions have been entered

Market Movement Report

As at 30 June 2020

			Unrealised			Realised			Total		
Investment Date Description	Units	Accounting Cost Movement	Market Movement	Depreciation	Balance	Consideration	Accounting Cost Base	Accounting Profit/(loss)			
Awo Unit Trus	st										
	01/07/2019	Opening Balance	700,666.00	0.00	0.00	0.00	968,320.41	0.00	0.00	0.00	
	01/06/2020	Purchase	56,000.00	56,000.00	0.00	0.00	1,024,320.41	0.00	0.00	0.00	
	30/06/2020	Purchase	50,000.00	50,000.00	0.00	0.00	1,074,320.41	0.00	0.00	0.00	
	30/06/2020	Revaluation	0.00	0.00	40,492.00	0.00	1,114,812.41	0.00	0.00	0.00	
	30/06/2020	Revaluation	0.00	0.00	60,499.95	0.00	1,175,312.36	0.00	0.00	0.00	
	30/06/2020		806,666.00	106,000.00	100,991.95	0.00	1,175,312.36	0.00	0.00	0.00	
Las Vegas Pro	operties Manag	ement Pty									
	01/07/2019	Opening Balance	25.00	0.00	0.00	0.00	25.00	0.00	0.00	0.00	
	30/06/2020	Revaluation	0.00	0.00	181.39	0.00	206.39	0.00	0.00	0.00	
	30/06/2020		25.00	0.00	181.39	0.00	206.39	0.00	0.00	0.00	
Las Vegas Pro	operties Pty Ltd	l									
	01/07/2019	Opening Balance	25.00	0.00	0.00	0.00	25.00	0.00	0.00	0.00	
	30/06/2020		25.00	0.00	0.00	0.00	25.00	0.00	0.00	0.00	
Total Market	Movement				101,173.34					0.00	101,173.34

25000 - Interest Received

2020 Financial Year

Preparer Kelly Fu		Reviewer Kelly Fu	Status Completed			
	Account Code	Description	CY Balance	LY Balance	Change	
	CBA10931611	CBA - Cash Investment Account ***1611	(\$64.56)	(\$317.91)	(79.69)%	
			СУ	LY		

TOTAL	CY Balance	LY Balance	
	(\$64.56)	(\$317.91)	

Supporting Documents

○ Interest Reconciliation Report Report

Standard Checklist

- ☑ Attach Interest Reconciliation Report
- ☑ Ensure all interest has been recorded from Bank Statements
- ☑ Review Statements to ensure all TFN withheld has been input

Notes

Kelly Fu

Note 13/01/2021 12:13

Per bank statements.

Interest Reconciliation Report

For The Period 01 July 2019 - 30 June 2020

Date	Payment Amount	Gross Interest	TFN Withheld	Foreign Income	Foreign Credits	
Bank Accounts						
CBA10931611 CBA - Cash Investment Account ***1611						
01/07/2019	11.35	11.35				
01/08/2019	5.28	5.28				
01/09/2019	3.96	3.96				
01/10/2019	4.66	4.66				
01/11/2019	3.43	3.43				
01/12/2019	2.51	2.51				
01/01/2020	2.67	2.67				
01/02/2020	2.74	2.74				
01/03/2020	2.56	2.56				
01/04/2020	10.64	10.64				
01/05/2020	7.33	7.33				
01/06/2020	7.43	7.43				
	64.56	64.56				
	64.56	64.56				
TOTAL	64.56	64.56				

Tax Return Reconciliation

	Totals	Tax Return Label
Gross Interest	64.56	11C

30100 - Accountancy Fees

2020 Financial Year

Preparer Kelly Fu	Reviewer Kelly Fu	Status Completed			
Account Code	Description	CY Balance	LY Balance	Change	
30100	Accountancy Fees	\$1,540.00	\$1,540.00	0%	
	TOTAL	CY Balance	LY Balance		
		\$1,540.00	\$1,540.00		

Supporting Documents

- O General Ledger Report
- o 30100 Accounting fee.pdf

- ✓ Attach all source documentation
- ☑ Ensure all Transactions have been entered

General Ledger

As at 30 June 2020

Transaction Date	Description	Units	Debit	Credit	Balance \$
Accountancy F	ees (30100)				
<u>Accountancy</u>	Fees (30100)				
03/03/2020	Transfer to other JOBESF41976		1,540.00	1	,540.00 DR
			1,540.00	1	,540.00 DR

Total Debits: 1,540.00

Total Credits: 0.00



PH: (08) 8271 9555 FAX: (08) 8271 9522 reception@pdkfinancial.com.au ABN 15 600 661 381

TAX INVOICE

Invoice Date 02 March 2020

Invoice No. 41976

Client Code JOBESF

Joben Superannuation Fund Unit 1 1 Threlfall Avenue NORWOOD SA 5067

To our Professional Fees and Charges in attending to the following :-

Preparation of Financial Statements and Statutory Minutes for the Joben Superannuation Fund for the year ended 30 June 2019.

Preparation and lodgement of Fund Income Tax Return for the Joben Superannuation Fund for the year ended 30 June 2019 including schedules as required.

Preparation and lodgement of Australian Securities and Investments Commission Annual Company Statement for Johen Super Pty Ltd.

Preparation and Lodgement of Solvency Resolution.

Attendance to Lodgement, Signatures, Photocopying etc.

All matters generally.

 Our Fee Total Plus: GST
 1,400.00

 TOTAL FEE
 \$1,540.00

	Demittenes Advise Diseas veture with your payment
	Remittance Advice - Please return with your payment
	Payment required within Fourteen (14) Days from date of Invoice
	Invoice Due Date - 16 March 2020
Please forward cheques to:	Credit Card: Mastercard/Visa (Please circle)
PDK Financial Synergy P/L PO Box 3685	
ADELAIDE SA 5000	Card No:
For Direct Deposit:	Name on Card:
BSB: 035-000 Account No: 683075	Signature:
7.000 ant 140. 000070	
	nvoice No: 41976 Amount Due: \$1,540.00 Amount Paid: \$
L	iability limited by a scheme approved under Professional Standards Legislation

×

30400 - ATO Supervisory Levy

2020 Financial Year

Preparer Kelly Fu	Reviewer Kelly Fu	Status	s Completed	
Account Code	Description	CY Balance	LY Balance	Change
30400	ATO Supervisory Levy	\$259.00	\$259.00	0%
	TOTAL	CY Balance	LY Balance	
		\$259.00	\$259.00	

Supporting Documents

O General Ledger Report

- ☐ Attach all source documentation
- ☑ Ensure all Transactions have been entered

General Ledger

As at 30 June 2020

Transaction Date	Description	Units	Debit	Credit	Balance \$
ATO Superviso	ry Levy (30400)				
ATO Supervis	sory Levy (30400)				
03/03/2020	NETBANK BPAY TAX OFFICE PAYMENTS		259.00		259.00 DR
			259.00		259.00 DR

Total Debits: 259.00
Total Credits: 0.00

30700 - Auditor's Remuneration

2020 Financial Year

Preparer Kelly Fu	Reviewer Kelly Fu	Status	s Completed	
Account Code	Description	CY Balance	LY Balance	Change
30700	Auditor's Remuneration	\$660.00	\$660.00	0%
	TOTAL	CY Balance	LY Balance	:
		\$660.00	\$660.00	

Supporting Documents

- O General Ledger Report
- o 30700 Auditing fee.pdf

- ✓ Attach all source documentation
- ☑ Ensure all Transactions have been entered

General Ledger

As at 30 June 2020

Units	Debit	Credit	Balance \$
75	660.00		660.00 DR
	660.00		660.00 DR
9.	Units 975	975 660.00	975 660.00

Total Debits: 660.00

Total Credits: 0.00



PH: (08) 8271 9555 FAX: (08) 8271 9522 reception@pdkfinancial.com.au ABN 15 600 661 381

TAX INVOICE

Invoice Date 02 March 2020

Invoice No. 41975

Client Code JOBESF

Joben Superannuation Fund Unit 1 1 Threlfall Avenue NORWOOD SA 5067

To our Professional Fees and Charges in attending to the following :-

Annual audit of the records, financial statements and tax return of the Joben Superannuation Fund for the year ended 30 June 2019 as required under SIS Regulations.

Preparation of Audit Report.

Review of statutory minute book documentation for history of fund per requirements under SIS Legislation.

Review of investment in Down Under Properties Trust.

Our Fee Total Plus: GST **TOTAL FEE**

Remittance Advice - Please return with your payment Payment required within Fourteen (14) Days from date of Invoice

Invoice Due Date - 16 March 2020

Please forward cheques to: Credit Card: Mastercard/Visa (Please circle)

PDK Financial Synergy P/L PO Box 3685

ADELAIDE SA 5000

Card No:

For Direct Deposit: Name on Card: BSB: 035-000

Account No: 683075 Client Code: JOBESF

Signature:

Invoice No:

41975 Amount Due: \$ 660.00

Amount Paid: \$

Expires:

600.00

\$660.00

60.00

Liability limited by a scheme approved under Professional Standards Legislation

30800 - ASIC Fees

2020 Financial Year

Preparer Kelly Fu	Reviewer Kelly Fu	Status Completed		
Account Code	Description	CY Balance	LY Balance	Change
30800	ASIC Fees	\$54.00	\$53.00	1.89%
	TOTAL	CY Balance	LY Balance	
		\$54.00	\$53.00	

Supporting Documents

- O General Ledger Report
- o 30800 ASIC annual renewl.pdf

- ✓ Attach all source documentation
- ☑ Ensure all Transactions have been entered

General Ledger

As at 30 June 2020

Transaction Date	Description	Units	Debit	Credit	Balance \$
ASIC Fees (308					
ASIC Fees (3	<u>(0800)</u>				
09/09/2019	NETBANK BPAY ASIC		54.00		54.00 DR
			54.00		54.00 DR

Total Debits: 54.00
Total Credits: 0.00



ABN 86 768 265 615

Inquiries

www.asic.gov.au/invoices 1300 300 630

JOBEN SUPER PTY LTD PDK FINANCIAL SYNERGY PTY LTD PO BOX 3685 ADELAIDE SA 5000

INVOICE STATEMENT

Issue date 27 Aug 19 JOBEN SUPER PTY LTD

ACN 139 123 569

Account No. 22 139123569

Summary

Opening Balance	\$0.00
New items	\$54.00
Payments & credits	\$0.00
TOTAL DUE	\$54.00

- Amounts are not subject to GST. (Treasurer's determination exempt taxes, fees and charges).
- Payment of your annual review fee will maintain your registration as an Australian company.

Transaction details are listed on the back of this page

Please pay

Immediately	\$0.00
By 27 Oct 19	\$54.00

If you have already paid please ignore this invoice statement.

- · Late fees will apply if you do NOT
 - tell us about a change during the period that the law allows
 - bring your company or scheme details up to date within 28 days of the date of issue of the annual statement, or
 - pay your review fee within 2 months of the annual review date.
- Information on late fee amounts can be found on the ASIC website.





ASIC

Australian Securities & Investments Commission

PAYMENT SLIP

JOBEN SUPER PTY LTD

ACN 139 123 569 Account No: 22 139123569



22 139123569

TOTAL DUE \$54.00 \$0.00 **Immediately** \$54.00 By 27 Oct 19

Payment options are listed on the back of this payment slip



Biller Code: 17301 Ref: 2291391235697





*814 129 0002291391235697 18

31500 - Bank Charges

2020 Financial Year

Preparer Kelly Fu	Reviewer Kelly Fu	Status Completed		
Account Code	Description	CY Balance	LY Balance	Change
31500	Bank Charges	\$47.42	\$60.00	(20.97)%

TOTAL	CY Balance	LY Balance	
	\$47.42	\$60.00	

Supporting Documents

O General Ledger Report

Standard Checklist

- ☑ Attach all source documentation
- ☑ Ensure all Transactions have been entered

Notes

Kelly Fu

Note 13/01/2021 12:18

Per bank statements.

General Ledger

As at 30 June 2020

Transaction Date	Description	Units	Debit	Credit	Balance \$
Bank Charges (3	<u>31500)</u>				
Bank Charges	(31500)				
01/07/2019	Account Fee		5.00		5.00 DR
01/08/2019	Account Fee		5.00		10.00 DR
01/09/2019	Account Fee		5.00		15.00 DR
01/10/2019	Account Fee		5.00		20.00 DR
01/11/2019	Account Fee		5.00		25.00 DR
01/12/2019	Account Fee		5.00		30.00 DR
01/01/2020	Account Fee		5.00		35.00 DR
01/02/2020	Account Fee		5.00		40.00 DR
01/03/2020	Account Fee		5.00		45.00 DR
01/04/2020	Account Fee		2.42		47.42 DR
			47.42		47.42 DR

Total Debits: 47.42
Total Credits: 0.00

38000 - Insurance

2020 Financial Year

Preparer Kelly Fu	Reviewer Kelly Fu	Status Completed

i i i paret i i i i i	,			
Account Code	Description	CY Balance	LY Balance	Change
38000	Insurance	\$370.00	\$370.00	0%
	TOTAL	CY Balance	LY Balance	
		\$370.00	\$370.00	

Supporting Documents

O General Ledger Report

Standard Checklist

☐ Attach all source documentation

☑ Ensure all Transactions have been entered

Notes

Kelly Fu

Note 13/01/2021 12:20

Ongoing insurance shield per PDK.

General Ledger

As at 30 June 2020

Transaction Date	Description	Units	Debit	Credit	Balance \$
Insurance (380)					
ilisulative (30	<u>5000)</u>				
23/10/2019	NETBANK BPAY Audit Shield		370.00		370.00 DR
			370.00		370.00 DR

Total Debits: 370.00

Total Credits: 0.00

48500 - Income Tax Expense

2020 Financial Year

Preparer Kelly Fu	Reviewer Kelly Fu	Status	S Completed	
Account Code	Description	CY Balance	LY Balance	Change
48500	Income Tax Expense	\$23,493.64	\$25,284.83	(7.08)%
	TOTAL	CY Balance	LY Balance	
		\$23,493.64	\$25,284.83	

Supporting Documents

No supporting documents

49000 - Profit/Loss Allocation Account

2020 Financial Year

Preparer Kelly Fu	Reviewer Kelly Fu	Status	Completed	
Account Code	Description	CY Balance	LY Balance	Change
49000	Profit/Loss Allocation Account	\$190,998.13	\$199,752.44	(4.38)%
	TOTAL	CY Balance	LY Balance	
		\$190,998.13	\$199,752.44	

Supporting Documents

No supporting documents

50000 - Members

2020 Financial Year

Preparer Kelly FuReviewer Kelly FuStatus Completed

Account Code	Description	Opening Balance	Contribution Income	Earnings	Member Payments	Tax & Fees	Closing Balance	Change
O'BBEN00001A	O'Brien, Benjamin - Accumulation (Accumulation)	(\$699,434.13)	(\$24,174.81)	(\$118,322.42)		\$16,615.81	(\$825,315.55)	18%
O'BJOA00001A	O'Brien, Joanne - Accumulation (Accumulation)	(\$400,263.74)	(\$5,868.20)	(\$67,543.78)		\$8,295.27	(\$465,380.45)	16.27%
		Opening	Contribution		Member	Tax &	Closing	

TOTAL	Opening Balance	Contribution Income	Earnings	Member Payments	Tax & Fees	Closing Balance
	(\$1,099,697.87)	(\$30,043.01)	(\$185,866.20)		\$24,911.08	(\$1,290,696.00)

Supporting Documents

- Members Statements Report
- Members Summary Report

Standard Checklist

☑ Attach copies of Members Statements

Members Statement

Benjamin O'Brien

1 / 1 Threlfall Avenue

Norwood, South Australia, 5067, Australia

You		

 Date of Birth :
 29/04/1973

 Age:
 47

 Tax File Number:
 Provided

 Date Joined Fund:
 27/08/2009

 Service Period Start Date:
 01/07/1996

Date Left Fund:

Member Code: O'BBEN00001A
Account Start Date 27/08/2009

Account Phase: Accumulation Phase

Account Description: Accumulation

Nominated Beneficiaries

N/A

Vested Benefits 825,315.55

Total Death Benefit 825,315.55

Current Salary 0.00
Previous Salary 0.00
Disability Benefit 0.00

Your Balance

Total Benefits 825,315.55

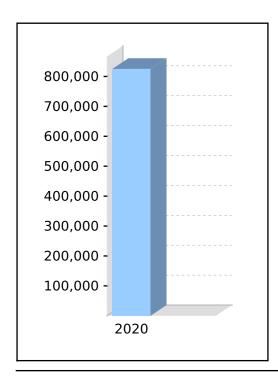
Preservation Components

Preserved 825,315.55

Unrestricted Non Preserved Restricted Non Preserved

Tax Components

Tax Free 70,992.12 Taxable 754,323.43



Your Detailed Account Summary

This Year
Opening balance at 01/07/2019 699,434.13

Increases to Member account during the period

Employer Contributions 24,174.81

Personal Contributions (Concessional)
Personal Contributions (Non Concessional)

Government Co-Contributions

Other Contributions

Proceeds of Insurance Policies

Transfers In

Net Earnings 118,322.42

Internal Transfer In

Decreases to Member account during the period

Pensions Paid

Contributions Tax 3,626.24 Income Tax 12,989.57

No TFN Excess Contributions Tax

Excess Contributions Tax
Refund Excess Contributions

Division 293 Tax

Insurance Policy Premiums Paid

Management Fees

Member Expenses

Benefits Paid/Transfers Out Superannuation Surcharge Tax

Internal Transfer Out

Closing balance at 30/06/2020 825,315.55

Members Statement

Joanne O'Brien

1 / 1 Threlfall Avenue

Norwood, South Australia, 5067, Australia

			ta	

 Date of Birth :
 29/03/1973

 Age:
 47

 Tax File Number:
 Provided

 Date Joined Fund:
 27/08/2009

 Service Period Start Date:
 06/06/1996

Date Left Fund:

Member Code: O'BJOA00001A
Account Start Date 27/08/2009

Account Phase: Accumulation Phase

Account Description: Accumulation

Nominated Beneficiaries

N/A

Vested Benefits 465,380.45
Total Death Benefit 465,380.45

Current Salary 0.00
Previous Salary 0.00
Disability Benefit 0.00

Your Balance

Total Benefits 465,380.45

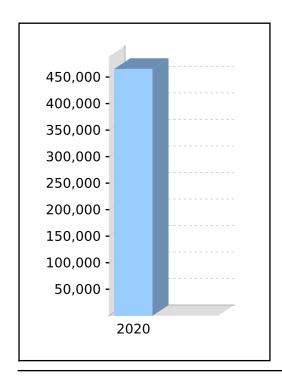
Preservation Components

Preserved 465,380.45

Unrestricted Non Preserved Restricted Non Preserved

Tax Components

Tax Free 70,967.12 Taxable 394,413.33



Your Detailed Account Summary

This Year
Opening balance at 01/07/2019 400,263.74

Increases to Member account during the period

Employer Contributions 5,868.20

Personal Contributions (Concessional)
Personal Contributions (Non Concessional)

Government Co-Contributions

Other Contributions

Proceeds of Insurance Policies

Transfers In

Net Earnings 67,543.78

Internal Transfer In

Decreases to Member account during the period

Pensions Paid

Contributions Tax 880.23 Income Tax 7,415.04

No TFN Excess Contributions Tax

Excess Contributions Tax
Refund Excess Contributions

Division 293 Tax

Insurance Policy Premiums Paid

Management Fees

Member Expenses

Benefits Paid/Transfers Out Superannuation Surcharge Tax

Internal Transfer Out

Closing balance at 30/06/2020 465,380.45

Joben Superannuation Fund Members Summary As at 30 June 2020

		Increa	Increases Decreases						Decreases				
Opening Balances	Contributions	Transfers In	Net Earnings	Insurance Proceeds	Pensions Paid	Contributions Tax	Taxes Paid	Benefits Paid/ Transfers Out	Insurance Premiums	Member Expenses	Closing Balance		
Benjamin O'Brie	n (Age: 47)												
O'BBEN00001A -	Accumulation												
699,434.13	24,174.81		118,322.42			3,626.24	12,989.57				825,315.55		
699,434.13	24,174.81		118,322.42			3,626.24	12,989.57				825,315.55		
Joanne O'Brien	(Age: 47)												
O'BJOA00001A -	Accumulation												
400,263.74	5,868.20		67,543.78			880.23	7,415.04				465,380.45		
400,263.74	5,868.20		67,543.78			880.23	7,415.04				465,380.45		
1,099,697.87	30,043.01		185,866.20			4,506.47	20,404.61				1,290,696.00		

60400 - Bank Accounts

2020 Financial Year

Preparer Kelly Fu	Reviewer Kelly Fu	Status	Completed	
Account Code	Description	CY Balance	LY Balance	Change
CBA10931611	CBA - Cash Investment Account ***1611	\$15,748.30	\$47,478.74	(66.83)%
	TOTAL	CY Balance	LY Balance	
		\$15,748.30	\$47,478.74	

Supporting Documents

o 60400 - CBA bank statements.pdf

Standard Checklist

- ☑ Attach Copies of Bank Statements
- ☐ Attach copy of Bank Statement Report
- ☐ Ensure all Balances match Statement Balances at June 30
- ☑ Ensure all Transactions have been entered



երրեկ|||ս|||_Մարդերր_ի-իե

047

THE TRUSTEE
UNIT 1 1 THRELFALL AVE
NORWOOD SA 5067

Your Statement

Statement 32 (Page 1 of 2)

Account Number 06 5122 10931611

Statement

Period 25 Feb 2020 - 30 Jun 2020

Closing Balance \$15,748.30 CR

Enquiries 13 1998

(24 hours a day, 7 days a week)



Direct Investment Account

If this account has an attached overdraft limit or facility and we send you a statement every 4 or 6 months, we will update your statement preference to every 3 months as part of changes made to the new Banking Code of Practice from 1 July 2019.

Your SMSF Commonwealth Direct Investment Account specifically designed for your Self Managed Super Fund can grow your savings while you plan your next investment. Earn a competitive rate of interest on balances over \$10,000. You can enjoy instant access to your money through ATMs, NetBank, EFTPOS, telephone banking and bank branches.

Name: JOBEN SUPER PTY LTD ITF

JOBEN SUPERANNUATION FUND

Note: Have you checked your statement today? It's easy to find out more information about each of your


transactions by logging on to the CommBank App or NetBank. Should you have any questions on fees or see an error please contact us on the details above. Cheque proceeds are available when

cleared.

The date of transactions shown here may be different on your other transaction lists (for example, the transaction list that appears on the CommBank app).

Date	Transaction	Debit	Credit	Balance
25 Feb	2020 OPENING BALANCE			\$63,156.91 CR
26 Feb	Direct Credit 481471 SuperChoice P/L PC200220-178903802		1,147.92	\$64,304.83 CR
26 Feb	Direct Credit 481471 SuperChoice P/L PC200220-178903806		475.00	\$64,779.83 CR
01 Mar	Credit Interest		2.56	\$64,782.39 CR
01 Mar	Account Fee	5.00		\$64,777.39 CR
03 Mar	Transfer to other Bank NetBank JOBESF41975	660.00		\$64,117.39 CR
03 Mar	Transfer to other Bank NetBank JOBESF41976	1,540.00		\$62,577.39 CR
03 Mar	TAX OFFICE PAYMENTS NetBank BPAY 75556 551009250602594821	2,463.87		\$60,113.52 CR
31 Mar	Direct Credit 481471 SuperChoice P/L PC250320-155077444		1,147.92	\$61,261.44 CR
31 Mar	Direct Credit 481471 SuperChoice P/L PC250320-155077447		475.00	\$61,736.44 CR
01 Apr	Credit Interest		10.64	\$61,747.08 CR
01 Apr	Account Fee	2.42		\$61,744.66 CR





Date	Transaction	Debit	Credit	Balance
17 Apr	TAX OFFICE PAYMENTS NetBank BPAY 75556 973021286886560 Tax	5,069.00		\$56,675.66 CR
29 Apr	Direct Credit 481471 SuperChoice P/L PC230420-105039189		1,147.92	\$57,823.58 CR
29 Apr	Direct Credit 481471 SuperChoice P/L PC230420-105039192		475.00	\$58,298.58 CR
01 May	Credit Interest		7.33	\$58,305.91 CR
01 Jun	Credit Interest		7.43	\$58,313.34 CR
01 Jun	Transfer to CBA A/c NetBank Units	56,000.00		\$2,313.34 CR
01 Jun	Direct Credit 481471 SuperChoice P/L PC250520-146561951		475.00	\$2,788.34 CR
01 Jun	Direct Credit 481471 SuperChoice P/L PC250520-146561948		1,147.92	\$3,936.26 CR
26 Jun	Direct Credit 481471 SuperChoice P/L PC220620-103759727		530.35	\$4,466.61 CR
26 Jun	Direct Credit 481471 SuperChoice P/L PC220620-103759720		11,281.69	\$15,748.30 CR
30 Jun	2020 CLOSING BALANCE			\$15,748.30 CR

Opening balance	-	Total debits	+	Total credits	=	Closing balance
\$63,156.91 CR		\$65,740.29		\$18,331.68		\$15,748.30 CR

Your Credit Interest Rate Summary						
Date	Balance	Standard Credit Interest Rate (p.a.)				
30 Jun	Less than \$10,000.00 \$10,000.00 and over	0.00% 0.15%				

Note. Interest rates are effective as at the date shown but are subject to change.



երրեկ|||ս|||_Մարդերր_ի-իե

047

THE TRUSTEE
UNIT 1 1 THRELFALL AVE
NORWOOD SA 5067

Your Statement

Statement 31 (Page 1 of 3)

Account Number 06 5122 10931611

Statement

Period 25 Aug 2019 - 24 Feb 2020

Closing Balance \$63,156.91 CR

Enquiries 13 1998

(24 hours a day, 7 days a week)



Direct Investment Account

If this account has an attached overdraft limit or facility and we send you a statement every 4 or 6 months, we will update your statement preference to every 3 months as part of changes made to the new Banking Code of Practice from 1 July 2019.

Your Commonwealth Direct Investment Account can grow your savings while you plan your next investment. Earn a competitive rate. You can enjoy instant access to your money through ATMs, Netbank, EFTPOS, telephone banking and bank branches.

Name: JOBEN SUPER PTY LTD ITF


JOBEN SUPERANNUATION FUND

Note: Have you checked your statement today? It's easy to find out more information about each of your

transactions by logging on to the CommBank App or NetBank. Should you have any questions on fees or see an error please contact us on the details above. Cheque proceeds are available when

cleared.

Date Transaction	Debit Credit	Balance
25 Aug 2019 OPENING BALANCE		\$46,255.29 CR
26 Aug Direct Credit 481471 SuperChoice P/L PC190819-141635500	475.00	\$46,730.29 CR
26 Aug Direct Credit 481471 SuperChoice P/L PC190819-141635497	1,147.92	\$47,878.21 CR
01 Sep Credit Interest	3.96	\$47,882.17 CR
01 Sep Account Fee	5.00	\$47,877.17 CR
09 Sep ASIC NetBank BPAY 17301 2291391235697 ASIC	54.00	\$47,823.17 CR
11 Sep Direct Credit 421520 LAS VEGAS PROPER DULLC	6,435.64	\$54,258.81 CR
12 Sep Direct Credit 421520 LAS VEGAS PROPER LVPMPL	6,435.64	\$60,694.45 CR
23 Sep Direct Credit 481471 SuperChoice P/L PC170919-149301690	475.00	\$61,169.45 CR
23 Sep Direct Credit 481471 SuperChoice P/L PC170919-149301687	1,147.92	\$62,317.37 CR
01 Oct Credit Interest	4.66	\$62,322.03 CR
01 Oct Account Fee	5.00	\$62,317.03 CR
13 Oct TAX OFFICE PAYMENTS NetBank BPAY 75556 973021286886560	2,826.00	\$59,491.03 CR
23 Oct Audit Shield NetBank BPAY 253575 404251196647044	370.00	\$59,121.03 CR



	00/10/62=0/10/62=0/10/62=0/10/62=0/10/62=	.0.18(8):0.18(8):0.	近10とこの小型(0とこの小型(0とこの)の
Date Transaction	Debi	t Credit	Balance
29 Oct Direct Credit 481471 SuperChoice PC221019-118476367	e P/L	475.00	\$59,596.03 CR
29 Oct Direct Credit 481471 SuperChoice PC221019-118476363	e P/L	1,147.92	\$60,743.95 CR
01 Nov Credit Interest		3.43	\$60,747.38 CR
01 Nov Account Fee	5.0	0	\$60,742.38 CR
25 Nov Direct Credit 481471 SuperChoice PC191119-128715486	e P/L	475.00	\$61,217.38 CR
25 Nov Direct Credit 481471 SuperChoice PC191119-128715482	e P/L	1,147.92	\$62,365.30 CR
01 Dec Credit Interest		2.51	\$62,367.81 CR
01 Dec Account Fee	5.0	0	\$62,362.81 CR
23 Dec Direct Credit 481471 SuperChoice PC171219-147541721	e P/L	587.85	\$62,950.66 CR
23 Dec Direct Credit 481471 SuperChoice PC171219-147541716	e P/L	1,413.92	\$64,364.58 CR
01 Jan Credit Interest		2.67	\$64,367.25 CR
01 Jan Account Fee	5.0	0	\$64,362.25 CR
28 Jan Direct Credit 481471 SuperChoice PC210120-133165291	e P/L	475.00	\$64,837.25 CR
28 Jan Direct Credit 481471 SuperChoice PC210120-133165287	e P/L	1,147.92	\$65,985.17 CR
01 Feb Credit Interest		2.74	\$65,987.91 CR
01 Feb Account Fee	5.0	0	\$65,982.91 CR
11 Feb TAX OFFICE PAYMENTS NetBani 973021286886560	k BPAY 75556 2,826.0	0	\$63,156.91 CR
24 Feb 2020 CLOSING BALANCE			\$63,156.91 CR
Opening balan	ce - Total debits + Tot	al credits =	: Closing balance

Opening balance	 i otai uebits	т.	rotal credits	-	Closing balance
\$46,255.29 CR	\$6,106.00		\$23,007.62		\$63,156.91 CR



երրեկ|||ր|||_Մարդերր_ուի

047

THE TRUSTEE
UNIT 1 1 THRELFALL AVE
NORWOOD SA 5067

Your Statement

 Statement 30
 (Page 1 of 2)

 Account Number
 06 5122 10931611

 Statement Period
 11 Jul 2019 - 24 Aug 2019

 Closing Balance
 \$46,255.29 CR

Enquiries

(24 hours a day, 7 days a week)

13 1998



Direct Investment Account

If this account has an attached overdraft limit or facility and we send you a statement every 4 or 6 months, we will update your statement preference to every 3 months as part of changes made to the new Banking Code of Practice from 1 July 2019.

Your Commonwealth Direct Investment Account can grow your savings while you plan your next investment. Earn a competitive rate. You can enjoy instant access to your money through ATMs, Netbank, EFTPOS, telephone banking and bank branches.

Name: JOBEN SUPER PTY LTD ITF

JOBEN SUPERANNUATION FUND

Note: Have you checked your statement today? It's easy to find out more information about each of your

transactions by logging on to the CommBank App or NetBank. Should you have any questions on fees or see an error please contact us on the details above. Cheque proceeds are available when

cleared.

Date	Transaction	Debit	Credit	Balance
11 Jul	2019 OPENING BALANCE			\$44,632.09 CR
23 Jul	Direct Credit 481471 SuperChoice P/L PC170719-138634028		475.00	\$45,107.09 CR
23 Jul	Direct Credit 481471 SuperChoice P/L PC170719-138634025		1,147.92	\$46,255.01 CR
01 Aug	Credit Interest		5.28	\$46,260.29 CR
01 Aug	Account Fee	5.00		\$46,255.29 CR
24 Aug	2019 CLOSING BALANCE			\$46,255.29 CR

Opening balance	-	lotal debits	+	lotal credits	=	Closing balance
\$44,632.09 CR		\$5.00		\$1,628.20		\$46,255.29 CR



047

THE TRUSTEE
UNIT 1 1 THRELFALL AVE
NORWOOD SA 5067

Your Statement

Statement 29 (Page 1 of 2)

Account Number 06 5122 10931611

Statement

Period 25 Feb 2019 - 10 Jul 2019

Closing Balance \$44,632.09 CR

Enquiries 13 1998

(24 hours a day, 7 days a week)



Direct Investment Account

If this account has an attached overdraft limit or facility and we send you a statement every 4 or 6 months, we will update your statement preference to every 3 months as part of changes made to the new Banking Code of Practice from 1 July 2019.

Your Commonwealth Direct Investment Account can grow your savings while you plan your next investment. Earn a competitive rate. You can enjoy instant access to your money through ATMs, Netbank, EFTPOS, telephone banking and bank branches.

Name: JOBEN SUPER PTY LTD ITF

JOBEN SUPERANNUATION FUND


Note: Have you checked your statement today? It's easy to find out more information about each of your

transactions by logging on to the CommBank App or NetBank. Should you have any questions on fees or see an error please contact us on the details above. Cheque proceeds are available when

cleared.

Date	Transaction	Debit	Credit	Balance
25 Feb	2019 OPENING BALANCE			\$75,517.46 CR
26 Feb	Direct Credit 481471 SuperChoice P/L PC190219-128892180		475.00	\$75,992.46 CR
26 Feb	Direct Credit 481471 SuperChoice P/L PC190219-128892176		1,147.92	\$77,140.38 CR
01 Mar	Credit Interest		29.59	\$77,169.97 CR
01 Mar	Account Fee	5.00		\$77,164.97 CR
27 Mar	Direct Credit 481471 SuperChoice P/L PC210319-130091816		1,147.92	\$78,312.89 CR
27 Mar	Direct Credit 481471 SuperChoice P/L PC210319-130091808		17,475.00	\$95,787.89 CR
28 Mar	Transfer to CBA A/c CommBank app JoBenAWO	50,000.00		\$45,787.89 CR
01 Apr	Credit Interest		31.30	\$45,819.19 CR
01 Apr	Account Fee	5.00		\$45,814.19 CR
15 Apr	TAX OFFICE PAYMENTS NetBank BPAY 75556 973021286886560	3,461.00		\$42,353.19 CR
26 Apr	Direct Credit 481471 SuperChoice P/L PC160419-131661465		1,147.92	\$43,501.11 CR
26 Apr	Direct Credit 481471 SuperChoice P/L PC160419-131661469		475.00	\$43,976.11 CR
01 May	Credit Interest		18.18	\$43,994.29 CR
01 May	Account Fee	5.00		\$43,989.29 CR





Date	Transaction	Debit	Credit	Balance
27 May	Direct Credit 481471 SuperChoice P/L PC210519-134495604		1,147.92	\$45,137.21 CR
27 May	Direct Credit 481471 SuperChoice P/L PC210519-134495609		475.00	\$45,612.21 CR
01 Jun	Credit Interest		18.79	\$45,631.00 CR
01 Jun	Account Fee	5.00		\$45,626.00 CR
26 Jun	Direct Credit 481471 SuperChoice P/L PC200619-136541055		1,299.35	\$46,925.35 CR
26 Jun	Direct Credit 481471 SuperChoice P/L PC200619-136541058		553.39	\$47,478.74 CR
01 Jul	CREDIT INTEREST EARNED on this account to June 30, 2019 is \$317.91			
01 Jul	Credit Interest		11.35	\$47,490.09 CR
01 Jul	Account Fee	5.00		\$47,485.09 CR
10 Jul	TAX OFFICE PAYMENTS NetBank BPAY 75556 973021286886560	2,853.00		\$44,632.09 CR
10 Jul :	2019 CLOSING BALANCE			\$44,632.09 CR

Opening balance	-	Total debits	+	Total credits	=	Closing balance
\$75,517.46 CR		\$56,339.00		\$25,453.63		\$44,632.09 CR

Your Credit Interest Rate Summary

		.
Date	Balance	Standard Credit Interest Rate (p.a.)
10 Jul	Less than \$10,000.00 \$10,000.00 - \$19,999.99 \$20,000.00 - \$49,999.99 \$50,000.00 - \$99,999.99 \$100,000.00 - \$249,999.99 \$250,000.00 - \$499,999.99 \$500,000.00 and over	0.00% 0.10% 0.15% 0.15% 0.40% 0.90%

Note. Interest rates are effective as at the date shown but are subject to change.

61800 - Distributions Receivable

2020 Financial Year

Preparer Kelly Fu	Reviewer Kelly Fu	Status	S Completed	
Account Code	Description	CY Balance	LY Balance	Change
AWO.AX	Awo Unit Trust	\$138,942.00	\$115,672.00	20.12%
	TOTAL	CY Balance	LY Balance	
		\$138,942.00	\$115,672.00	

Supporting Documents

- O General Ledger Report
- ° 23800, 61800 AWO Distribution.pdf

Standard Checklist

☑ Review aging of amounts receivable and comment on any delay in payment.

General Ledger

As at 30 June 2020

Transaction Date	Description	Units	Debit	Credit	Balance \$
Distributions R	eceivable (61800)				
Awo Unit Trus	st (AWO.AX)				
01/07/2019	Opening Balance			11	5,672.00 DR
30/06/2020		;	23,270.00	13	8,942.00 DR
			23,270.00	13	8,942.00 DR

Total Debits: 23,270.00

Total Credits: 0.00

AWO UNIT TRUST ABN 78 579 685 229

NOTES TO THE FINANCIAL STATEMENTS FOR THE YEAR ENDED 30 JUNE 2020

		2020 \$	2019 \$
4	Property, plant and equipment		
	Plant and equipment	96,000	96,000
	Less accumulated depreciation	71,589	67,267
	Total property, plant and equipment	<u>24,411</u>	28,733
5	Loans from directors:		
	Current		
	Ben O'Brien	70,000	
6	Unit holders:		
	Joben Superannuation Fund		
	Opening balance	115,672	64,612
	Add:		
	Funds contributed	-	50,000
	Distribution of profit for the year	73,270 188,942	65,672 180,284
	Less:	100,942	100,204
	Drawings	50,000	64,612
	Balance at end of financial year	138,942	115,672
	Argy Superannuation Fund		
	Opening balance	115,672	64,612
	Add:		
	Funds contributed	_	50,000
	Distribution of profit for the year	73,270	65,672
	Less:	188,942	180,284
	Drawings	50,000	64,612
	Balance at end of financial year	138,942	115,672
	Whalley Superannuation Fund		
	Opening balance	65,672	64,612
	Add:		
	Distribution of profit for the year	63,643	65,672
	Lana	129,315	130,284
	Less: Drawings	<u>-</u>	64,612
	Balance at end of financial year	129,315	65,672
	Total of unit holders current accounts	407,199	297,016
	. C.a. C. a.m. notació darioni addodino	=======================================	

77800 - Shares in Unlisted Private Companies (Australian)

2020 Financial Year

Preparer Kelly Fu Reviewer Kelly Fu Status Complete	ru Reviewer Keii	lelly fu Status C	ompleted
---	-------------------------	-------------------	----------

Account Code	Description	CY Units	CY Balance	LY Units	LY Balance	Change
LVPM3	Las Vegas Properties Management Pty Ltd	25.000000	\$206.39	25.000000	\$25.00	725.56%
LVP	Las Vegas Properties Pty Ltd	25.000000	\$25.00	25.000000	\$25.00	0%

TOTAL	CY Units	CY Balance	LY Units	LY Balance
	50.000000	\$231.39	50.000000	\$50.00

Supporting Documents

- O Investment Movement Report Report
- 77800 LVPMPL valuation calculation.pdf [LVPM3]
- $^{\circ}~$ 77800 LVP share price.pdf $_{\text{LVP}}$

Standard Checklist

- ☑ Attach copies of Statements and Source Documentation
- ☑ Attach Investment Movement Report
- ☑ Ensure all Investments are valued correctly at June 30
- ☑ Ensure the investment is in accordance with the Fund's investment strategy
- ☑ Ensure the investment is in accordance with the SIS Act

Notes

Kelly Fu

Note | LVP

13/01/2021 15:24

Non-trading entity no financials prepared.

Investment Movement Report

As at 30 June 2020

Investment	Opening B	alance	Additio	ns		Disposals		C	losing Balance	
	Units	Cost	Units	Cost	Units	Cost	Accounting Profit/(Loss)	Units	Cost	Market Value
Bank Accounts										
CBA - Cash In	vestment Accou	ınt ***1611								
		47,478.74		42,978.85		(74,709.29)			15,748.30	15,748.30
		47,478.74		42,978.85		(74,709.29)			15,748.30	15,748.30
Shares in Unliste	d Private Com	panies (Australian)							
Las Vegas Pro	perties Manage	ment Pty Ltd								
	25.00	25.00						25.00	25.00	206.39
Las Vegas Pro	perties Pty Ltd									
	25.00	25.00						25.00	25.00	25.00
		50.00							50.00	231.39
Units in Unlisted	Unit Trusts (A	ustralian)								
Awo Unit Trus	t									
	700,666.00	700,666.28	106,000.00	106,000.00				806,666.00	806,666.28	1,175,312.36
		700,666.28		106,000.00					806,666.28	1,175,312.36
	,	748,195.02		148,978.85		(74,709.29)			822,464.58	1,191,292.05

Company statement continued

Office(s) held: DIRECTOR, APPOINTED 17/05/2010

Name: DINO ANTONIO TARCA

Born: ADELAIDE SA Date of birth: 17/05/1964

Address: 2 MOON CRESCENT HIGHBURY SA 5089
Office(s) held: DIRECTOR, APPOINTED 17/05/2010

Name: STEPHEN JAMES TOWNSEND

Born: ADELAIDE SA Date of birth: 30/09/1972

Address: 80 LOCHSIDE DRIVE WEST LAKES SA 5021

Office(s) held: DIRECTOR, APPOINTED 17/05/2010

Name: MATTHEW JASON TARONE

Born: ADELAIDE SA Date of birth: 25/04/1976

Address: 4 ASHBY AVENUE BLACKWOOD SA 5051
Office(s) held: DIRECTOR, APPOINTED 07/06/2010

4 Company share structure

Share class	Shares description	Number issued	Total amount paid on these shares	Total amount unpaid on these shares
ORD	ORDINARY SHARES	1010	\$1010.00	\$0.00

5 Members

Name: TOWN GROUP PTY LTD ACN 125 411 056 Address: 80 LOCHSIDE DRIVE WEST LAKES SA 5021

Share Class Total number held Fully paid Beneficially held
ORD 20 Yes No

Name: JOBEN SUPER PTY LTD ACN 139 123 569

Address: UNIT 1 1 THRELFALL AVENUE NORWOOD SA 5067

Share Class Total number held Fully paid Beneficially held
ORD 25 Yes No

Name: ANDAR INVESTMENTS PTY LTD ACN 139 622 192
Address: 1 GOODALL CRESCENT SALISBURY SA 5108

Address: 1 GOODALL CRESCENT SALISBURY SA 5108

Share Class Total number held Fully paid Beneficially held

ORD 60 Yes No

Name: DAVID SANDERS

Address: 308 NORTH EAST SECOND STREET SMITHVILLE TEXAS UNITED STATES

Name: LEONIE MARGARET SHAW

Address: 308 NORTH EAST SECOND STREET SMITHVILLE TEXAS UNITED STATES

Share Class Total number held Fully paid Beneficially held
ORD 26 Yes Yes

Name: PETRA FISCHER

Address: 90 SPEIGHT STREET THORNBURY VIC 3071

Share Class Total number held Fully paid Beneficially held
ORD 60 Yes Yes

LAS VEGAS PROPERTIES MANAGEMENT PTY LTD

ABN: 51 087 785 840

BALANCE SHEET

FOR THE YEAR ENDED 30 JUNE 2020

	2020 \$	2019 \$
CURRENT ASSETS Cash on Hand Westpac Bank One **330 Accrued Income	1,018 - 79,862	8 = 1010 1,010 128,559 105,000
TOTAL CURRENT ASSETS NON-CURRENT ASSETS Down Under Properties LLC Trust	80,879	234,569 (179,476)
TOTAL NON-CURRENT ASSETS	-	(179,476)
TOTAL ASSETS CURRENT LIABILITIES	80,879	55,092
Provision for Taxation	72,533	50,575
TOTAL CURRENT LIABILITIES	72,533	50,575
TOTAL LIABILITIES	72,533	50,575
NET ASSETS	8,346	4,518
EQUITY		
ORDINARY O CLASS SHARES		
Issued 1010 Shares of \$1 each	1,010	1,010
	1,010	1,010
A CLASS SHARES Issued 780 shares of \$0.01 each	8	not related _
	8	-
Retained earnings	7,329	3,508
TOTAL EQUITY	8,346	4,518
	\$8346 - \$8 = \$8338 \$8338/1010 shares = 25 shares X \$8.2554	•

78400 - Units in Unlisted Unit Trusts (Australian)

2020 Financial Year

Preparer Kelly Fu		Reviewer Kelly Fu		Status		
Account Code	Description	CY Units	CY Balance	LY Units	LY Balance	Change
AWO.AX	Awo Unit Trust	806666.000000	\$1,175,312.36	700666.000000	\$968,320.41	21.38%
	TOTAL	CY Units	CY LY Units Balance		LY Balance	
		806666.000000	\$1,175,312.36	700666.000000	\$968,320.41	

Supporting Documents

 $^{\circ}~$ 78400 - AWO valuation calc 30.6.2020.pdf

Standard Checklist

- ☑ Attach copies of Statements and Source Documentation
- ☑ Attach Investment Movement Report
- ☑ Ensure all Investments are valued correctly at June 30
- ☑ Ensure the investment is in accordance with the Fund's investment strategy
- ☑ Ensure the investment is in accordance with the SIS Act

AWO UNIT TRUST ABN 78 579 685 229

BALANCE SHEET AS AT 30 JUNE 2020

	Note	2020 \$	2019 \$
CURRENT ASSETS			
Cash at bank		42,377	74,847
Cash on hand		10	10
		42,387	74,857
FIXED ASSETS	•		
43 Fullarton Road		3,825,590	3,571,267
Plant and equipment	4	24,411	28,733
		3,850,001	3,600,000
TOTAL ASSETS		3,892,388	3,674,857
CURRENT LIABILITIES			
Loans from directors	5	70,000	_
Unit holders current accounts	6	407,199	297,016
Revenue in advance		25,774	24,746
Other creditors		5,144	-
Accrued charges	_	6,509	-
Good and services tax	7	6,420	6,081
		521,046	327,843
NON-CURRENT LIABILITIES			
CBA Bill Facility - Number 148829			441,994
		-	441,994
TOTAL LIABILITIES		521,046	769,837
NET ASSETS	:	3,371,342	2,905,020
TRUST FUNDS			
Settled sum		10	10
Issued units	8	2,314,000	2,102,000
Asset revaluation reserve		1,057,332	803,010
TOTAL TRUST FUNDS		3,371,342	2,905,020

\$3,371,342 / 2,314,000units = \$1.457 /unit \$1.457 x 806,666 units = \$1,175,312.3

The accompanying notes form part of these financial statements.

These statements should be read in conjunction with the attached compilation report.

AWO UNIT TRUST ABN 78 579 685 229

NOTES TO THE FINANCIAL STATEMENTS FOR THE YEAR ENDED 30 JUNE 2020

		2020 \$	2019 \$
7	Good and services tax: GST payable Input tax credit Input tax credit - adjustments	7,732 (720) (592) 6,420	7,423 (1,342) - 6,081
8	Issued units: Joben Superannuation Fund Argy Superannuation Fund Whalley Superannuation Fund	806,666 806,667 700,667 2,314,000	700,666 700,667 700,667 2,102,000



Financial Details			
Component	Passing Income	Market Income	
Office	\$285,529	\$288,349	
Car Parking	\$21,156	\$21,156	
Total Gross Passing Income	\$306,685	\$309,505	
Potential Fully Leased Net Income	\$240,265	\$243,085	
Net Passing Income	\$240,265		
Component	Avg. Passing Rent	Avg. Market Rent	
Office	\$357 /m² Gross	\$360 /m² Gross	

Market	t Capitalisat	ion Approac	h	Direct (Comparison Approach	
Adopted Cap Rate	Fully Leased Passing NOI	Total Adjustments	Cap Result	NLA	Adopted Rate Range (\$/m²)	DC Result
6.250%		Freehold value of \$3,850,000 (GST	Our adopted 100% Freehold value of \$3,850,000 (GST Exclusive) reflects the following parameters:	800.00 m ²	\$4,500-\$5,000	\$3,800,000

Valuation				
Adopted Value (100% Fre	ehold Interest)	\$3,850,000	(GST Exclusive)	
Initial Passing Yield		6.24%		
Equivalent Initial Yield		6.16%		
Equivalent Revisionary Y	ield	6.23%		
Direct Comparison Rate		\$4,813 /m² c	of NLA	
Valuation completed by:	Tom Blanch, AAPI MRICS - Senior Valuer	o: tom blanch	@oolliere.com .ph. 1.64.9.9205.9944	

NOTE: This Executive Summary must be read in conjunction with the attached report and the details contained therein.

Liability Limited by a scheme approved under Professional Standards Legislation.

85000 - Income Tax Payable/Refundable

2020 Financial Year

Preparer Kelly Fu	Reviewer Kelly Fu	Status Completed		
Account Code	Description	CY Balance	LY Balance	Change
85000	Income Tax Payable/Refundable	\$918.69	(\$2,204.87)	(141.67)%
	TOTAL	CY Balance	LY Balance	
		\$918.69	(\$2,204.87)	

Supporting Documents

- O Tax Reconciliation Report Report
- O Statement of Taxable Income Report
- o 85000 ATO ITA total PAYGI.pdf

Standard Checklist

- ☐ Attach Actuarial Certificate (if applicable)
- ☐ Attach any other Tax reconciliations
- ☐ Attach copy of Exempt Pension Reconciliation (if applicable)
- ☐ Attach copy of Non Deductible Expense Reconciliation (if applicable)
- ☑ Attach copy of Statement of Taxable Income
- ☑ Attach copy of Tax Reconciliation Report
- ▼ Confirm Transactions in ATO Portal

Statement of Taxable Income

•	
	2020
	450,004,00
Benefits accrued as a result of operations	153,991.82
Less	
Increase in MV of investments	40,673.39
Accounting Trust Distributions	82,404.40
	123,077.79
Add	
Franking Credits	1,417.44
Taxable Trust Distributions	66,295.00
	67,712.44
SMSF Annual Return Rounding	(1.47)
Taxable Income or Loss	98,625.00
Income Tax on Taxable Income or Loss	14,793.75
Less	
Franking Credits	1,417.44
CURRENT TAX OR REFUND	13,376.31
Supervisory Levy	259.00
Income Tax Instalments Paid	(14,295.00)
AMOUNT DUE OR REFUNDABLE	(659.69)

Tax Reconciliation Report

Tax Return Label	Date	Account Code	Account Name	Amoun
C - Income - Gross interest				
	01/07/2019	25000/CBA10931611	CBA - Cash Investment Account ***1611	11.3
	01/08/2019	25000/CBA10931611	CBA - Cash Investment Account ***1611	5.2
	01/09/2019	25000/CBA10931611	CBA - Cash Investment Account ***1611	3.9
	01/10/2019	25000/CBA10931611	CBA - Cash Investment Account ***1611	4.6
	01/11/2019	25000/CBA10931611	CBA - Cash Investment Account ***1611	3.4
	01/12/2019	25000/CBA10931611	CBA - Cash Investment Account ***1611	2.5
	01/01/2020	25000/CBA10931611	CBA - Cash Investment Account ***1611	2.6
	01/02/2020	25000/CBA10931611	CBA - Cash Investment Account ***1611	2.74
	01/03/2020	25000/CBA10931611	CBA - Cash Investment Account ***1611	2.50
	01/04/2020	25000/CBA10931611	CBA - Cash Investment Account ***1611	10.64
	01/05/2020	25000/CBA10931611	CBA - Cash Investment Account ***1611	7.3
	01/06/2020	25000/CBA10931611	CBA - Cash Investment Account ***1611	7.4
0.1.7.1	01/00/2020	23000/OBA10331011	ODA - Odsii iiivosiiiiciit Account - 1011	
Sub-Total				64.50 0.50
Ignore Cents Total				64.0
K - Franked dividend amount				
K - Franked dividend amount	12/09/2019	23900/LVP	Las Vegas Properties Pty Ltd	3,736.88
Sub-Total				3,736.88
Ignore Cents				0.88
Total				3,736.00
L - Income - Dividend franking credit				
	12/09/2019	23900/LVP	Las Vegas Properties Pty Ltd	1,417.4
Sub-Total				1,417.4
Ignore Cents				0.44
Total				1,417.00
M - Gross trust distributions	20/06/2020	22800/4/4/0 4 V	Aug Hait Trust	66 20E 0
Sub-Total	30/06/2020	23800/AWO.AX	Awo Unit Trust	66,295.00 66,295.0 0
Ignore Cents				00,293.00
Total				66,295.0
R1 - Assessable employer contributions	.			
	23/07/2019	24200/O'BBEN00001A	(Contributions) O'Brien, Benjamin -	1,147.92
	23/07/2019	24200/O'BJOA00001A	Accumulation (Accumulation) (Contributions) O'Brien, Joanne -	475.00
	26/08/2019	24200/O'BBEN00001A	Accumulation (Accumulation) (Contributions) O'Brien, Benjamin -	1,147.92
	26/08/2019	24200/O'BJOA00001A	Accumulation (Accumulation) (Contributions) O'Brien, Joanne -	475.00
	26/08/2019	24200/O'BJOA00001A		475.0

Tax Reconciliation Report

Tax Return Label	Date	Account Code	Account Name	Amoun
R1 - Assessable employer contri	butions			
	23/09/2019	24200/O'BBEN00001A	(Contributions) O'Brien, Benjamin - Accumulation (Accumulation)	1,147.9
	23/09/2019	24200/O'BJOA00001A	(Contributions) O'Brien, Joanne - Accumulation (Accumulation)	475.0
	29/10/2019	24200/O'BBEN00001A	(Contributions) O'Brien, Benjamin - Accumulation (Accumulation)	1,147.9
	29/10/2019	24200/O'BJOA00001A	(Contributions) O'Brien, Joanne - Accumulation (Accumulation)	475.0
	25/11/2019	24200/O'BBEN00001A	(Contributions) O'Brien, Benjamin - Accumulation (Accumulation)	1,147.9
	25/11/2019	24200/O'BJOA00001A	(Contributions) O'Brien, Joanne - Accumulation (Accumulation)	475.0
	23/12/2019	24200/O'BBEN00001A	(Contributions) O'Brien, Benjamin - Accumulation (Accumulation)	1,413.9
	23/12/2019	24200/O'BJOA00001A	(Contributions) O'Brien, Joanne - Accumulation (Accumulation)	587.8
	28/01/2020	24200/O'BBEN00001A	(Contributions) O'Brien, Benjamin - Accumulation (Accumulation)	1,147.9
	28/01/2020	24200/O'BJOA00001A	(Contributions) O'Brien, Joanne - Accumulation (Accumulation)	475.0
	26/02/2020	24200/O'BBEN00001A	(Contributions) O'Brien, Benjamin - Accumulation (Accumulation)	1,147.9
	26/02/2020	24200/O'BJOA00001A	(Contributions) O'Brien, Joanne - Accumulation (Accumulation)	475.0
	31/03/2020	24200/O'BBEN00001A	(Contributions) O'Brien, Benjamin - Accumulation (Accumulation)	1,147.9
	31/03/2020	24200/O'BJOA00001A	(Contributions) O'Brien, Joanne - Accumulation (Accumulation)	475.0
	29/04/2020	24200/O'BBEN00001A	(Contributions) O'Brien, Benjamin - Accumulation (Accumulation)	1,147.9
	29/04/2020	24200/O'BJOA00001A	(Contributions) O'Brien, Joanne - Accumulation (Accumulation)	475.0
	01/06/2020	24200/O'BBEN00001A	(Contributions) O'Brien, Benjamin - Accumulation (Accumulation)	1,147.9
	01/06/2020	24200/O'BJOA00001A	(Contributions) O'Brien, Joanne - Accumulation (Accumulation)	475.0
	26/06/2020	24200/O'BBEN00001A	(Contributions) O'Brien, Benjamin - Accumulation (Accumulation)	11,281.6
	26/06/2020	24200/O'BJOA00001A	(Contributions) O'Brien, Joanne - Accumulation (Accumulation)	530.3
Sub-Total			,	30,043.0
Ignore Cents				0.0
Total				30,043.0
R - Assessable contributions (R1		26)		
Assessable employer contribution	ons			30,043.0
Sub-Total				30,043.0
Ignore Cents				0.0
Total	ala A ta III			30,043.0
W - GROSS INCOME (Sum of lab	eis A 10 U)			101,555.0
Sub-Total				101,555.0
Ignore Cents				0.0
Total				101,555.0
V - TOTAL ASSESSABLE INCOM	IE (W loos V)			

Tax Reconciliation Report

			(W less Y)	V - TOTAL ASSESSABLE INCOME (
101,555.0				
101,555.0				Sub-Total
0.0				Ignore Cents
101,555.0				Total
				H1 - Expenses - SMSF auditor fee
660.0	Auditor's Remuneration	30700	03/03/2020	
660.0				Sub-Total
0.0				Ignore Cents
660.0				Total
		es	dministration expens	J1 - Expenses - Management and ad
5.0	Bank Charges	31500	01/07/2019	
5.0	Bank Charges	31500	01/08/2019	
5.0	Bank Charges	31500	01/09/2019	
54.0	ASIC Fees	30800	09/09/2019	
5.0	Bank Charges	31500	01/10/2019	
370.0	Insurance	38000	23/10/2019	
5.0	Bank Charges	31500	01/11/2019	
5.0	Bank Charges	31500	01/12/2019	
5.0	Bank Charges	31500	01/01/2020	
5.0	Bank Charges	31500	01/02/2020	
5.0	Bank Charges	31500	01/03/2020	
1,540.0	Accountancy Fees	30100	03/03/2020	
2.4	Bank Charges	31500	01/04/2020	
259.0	ATO Supervisory Levy	30400	03/03/2020	
2,270.4				Sub-Total
0.4				Ignore Cents
2,270.0				Total
			n-deductible)	L2 - Expenses - Other amounts (No
2,204.8	Income Tax Payable/Refundable	85000	03/03/2020	
2,204.8				Sub-Total
0.8				Ignore Cents
2,204.0				Total
,				N - TOTAL DEDUCTIONS
2,930.0				
2,930.0				Sub-Total
0.0				Ignore Cents
2,930.0				Total

Tax Reconciliation Report

Tax Return Label	Date	Account Code	Account Name	Amoun !
Y - TOTAL NON DEDUCTIBLE I	EXPENSES			
Sub-Total				2,204.0
Ignore Cents				0.00
Total				2,204.00
O - TAXABLE INCOME OR LOS	SS			
				98,625.00
Sub-Total				98,625.00
Ignore Cents				0.00
Total				98,625.00
Z - TOTAL SMSF EXPENSES				5.424.00
Sub-Total				5,134.00
Ignore Cents				5,134.00 0.00
Total				5,134.00
				3,134.00
A - Taxable income				98,625.00
Sub-Total				98,625.00
Ignore Cents				0.00
Total				98,625.00
T1 - Tax on taxable income				<u> </u>
				14,793.75
Sub-Total				14,793.7
Ignore Cents				0.00
Total				14,793.7
B - Gross Tax				
				14,793.75
Sub-Total				14,793.7
Ignore Cents				0.00
Total				14,793.7
T2 - SUBTOTAL				
				14,793.75
Sub-Total				14,793.7
Ignore Cents				0.00
Total				14,793.7
T3 - SUBTOTAL 2				
- · - · ·				14,793.75
Sub-Total				14,793.7
Ignore Cents				0.00
Total				14,793.7

Tax Reconciliation Report

Tax Return Label	Date	Account Code	Account Name	Amount \$
E1 - Complying fund's franking cro	edits tax offset			<u> </u>
	12/09/2019	23900/LVP	Las Vegas Properties Pty Ltd	1,417.44
Sub-Total				1,417.44
Ignore Cents				0.00
Total				1,417.44
E - Refundable tax offsets				4 447 44
				1,417.44
Sub-Total				1,417.44
Ignore Cents				0.00
Total				1,417.44
T5 - TAX PAYABLE				13,376.31
Sub-Total				13,376.31
Ignore Cents				0.00
Total				13,376.31
K - PAYG instalments raised				
	13/10/2019	85000	Income Tax Payable/Refundable	2,826.00
	11/02/2020	85000	Income Tax Payable/Refundable	2,826.00
	17/04/2020	85000	Income Tax Payable/Refundable	5,069.00
	30/06/2020	85000	Income Tax Payable/Refundable	3,574.00
Sub-Total				14,295.00
Ignore Cents				0.00
Total				14,295.00
L - Supervisory levy				250.00
Sub Tatal				259.00
Sub-Total Ignore Cents				259.00 0.00
Total				259.00
S - AMOUNT DUE OR REFUNDAB	LE			
				(659.69)
Sub-Total				(659.69)
Ignore Cents				0.00
Total				(659.69)



Agent PDK FINANCIAL SYNERGY PTY

LTD

Client THE TRUSTEE FOR JOBEN

SUPERANNUATION FUND

ABN 97 302 128 688 **TFN** 925 060 259

Activity statement 001

Tax type summary

Income tax year

Period

Туре

Balance

2020

01 July 2019 - 30 June 2020

Pay as you go Instalments

\$14,295.00 DR

Transactions

Processed date	Effective date	Description	Debit (DR)	Credit (CR)	Balance
03/11/2019	28/10/2019	Original Activity Statement for the period ending 30 Sep 19 - PAYG Instalments	\$2,826.00		\$2,826.00 DR
01/03/2020	28/02/2020	Original Activity Statement for the period ending 31 Dec 19 - PAYG Instalments	\$2,826.00		\$5,652.00 DR
10/05/2020	28/04/2020	Original Activity Statement for the period ending 31 Mar 20 - PAYG Instalments	\$5,069.00		\$10,721.00 DR
02/08/2020	28/07/2020	Original Activity Statement for the period ending 30 Jun 20 - PAYG Instalments	\$3,574.00		\$14,295.00 DR



Agent PDK FINANCIAL SYNERGY PTY

LTD

Client THE TRUSTEE FOR JOBEN SUPERANNUATION FUND

ABN 97 302 128 688 **TFN** 925 060 259

Income tax 551

 Date generated
 13/01/2021

 Overdue
 \$0.00

 Not yet due
 \$0.00

 Balance
 \$0.00

Transactions

2 results found - from 01 July 2019 to 13 January 2021 sorted by processed date ordered newest to oldest

Processed date	Effective date	Description	Debit (DR)	Credit (CR)	Balance
4 Mar 2020	3 Mar 2020	Payment received		\$2,463.87	\$0.00
3 Mar 2020	18 May 2020	Tax return Self Man Superfund - Income Tax for the period from 01 Jul 18 to 30 Jun 19	\$2,463.87		\$2,463.87 DR

86000 - PAYG Payable

2020 Financial Year

Preparer Kelly Fu	Reviewer Kelly Fu	Kelly Fu Status Completed		
Account Code	Description	CY Balance	LY Balance	Change
86000	PAYG Payable	(\$3,574.00)	(\$2,853.00)	25.27%
	TOTAL	CY Balance	LY Balance	
		(\$3,574.00)	(\$2,853.00)	

Supporting Documents

° 86000 - ATO ICA PAYGI payable.pdf

Standard Checklist

- ☑ Attach copy of PAYG Payment Summary
- ☑ Confirm Transactions in ATO Portal



Agent PDK FINANCIAL SYNERGY PTY

LTD

Client THE TRUSTEE FOR JOBEN

SUPERANNUATION FUND

ABN 97 302 128 688 **TFN** 925 060 259

Activity statement 001

 Date generated
 13/01/2021

 Overdue
 \$0.00

 Not yet due
 \$0.00

 Balance
 \$0.00

Transactions

10 results found - from 01 July 2019 to 01 October 2020 sorted by processed date ordered newest to oldest

Balance	Credit (CR)	Debit (DR)	Effective date Description Debit (DR	Effective date Description	Processed date
\$0.00	\$0		Original Activity Statement for the period ending 30 Jun 20 - PAYG Instalments	28 Jul 2020	2 Aug 2020
\$3,574.00 CR	\$3,574.00		Payment received	15 Jul 2020	16 Jul 2020
\$0.00	\$0.		Original Activity Statement for the period ending 31 Mar 20 - PAYG Instalments	28 Apr 2020	10 May 2020
\$5,069.00 CR	\$5,069.00		Payment received	17 Apr 2020	20 Apr 2020
\$0.00		\$2,826.00	Original Activity Statement for the period ending 31 Dec 19 - PAYG Instalments	28 Feb 2020	1 Mar 2020
\$2,826.00 CR	\$2,826.00		Payment received	11 Feb 2020	12 Feb 2020
\$0.00	\$0.0		Original Activity Statement for the period ending 30 Sep 19 - PAYG Instalments	28 Oct 2019	3 Nov 2019
\$2,826.00 CR	\$2,826.00		Payment	14 Oct 2019	15 Oct 2019
\$0.00		\$2,853.00	Original Activity Statement for the period ending 30 Jun 19 - PAYG Instalments	29 Jul 2019	4 Aug 2019
\$2,853.00 CR	\$2,853.00		Payment	10 Jul 2019	11 Jul 2019

89000 - Deferred Tax Liability/Asset

2020 Financial Year

Preparer Kelly Fu	Reviewer Kelly Fu	Status Completed		
Account Code	Description	CY Balance	LY Balance	Change
89000	Deferred Tax Liability/Asset	(\$36,882.74)	(\$26,765.41)	37.8%
	TOTAL	CY Balance	LY Balance	
		(\$36,882.74)	(\$26,765.41)	

Supporting Documents

O Deferred Tax Reconciliation Report Report

Standard Checklist

- ☐ Attach all source documentation and confirmations of Liability
- ☑ Attach copy of Deferred Tax Reconciliation Report

Deferred Tax Reconciliation

For The Period 01 July 2019 - 30 June 2020

Investment Code	Investment Name	Revaluation/Tax Deferred	Permanent Difference (Non- Assessable)	Temporary Difference (Assessable)	Temporary Difference (Accumulation Portion)
Revaluations					
AWO.AX	Awo Unit Trust	100,991.95	33,663.98	67,327.97	67,327.97
LVPM3	Las Vegas Properties Management Pty Ltd	181.39	60.46	120.93	120.93
		101,173.34	33,724.44	67,448.90	67,448.90
Total		101,173.34	33,724.44	67,448.90	67,448.90
Deferred Tax Liability	(Asset) Summary				
Opening Balance		26,765.41			
Current Year Transactions		10,117.34			
Total Capital Losses		0.00			
Total Tax Losses		0.00			
Deferred Tax WriteBacks/A	djustment	0.00			
Capital Loss carried forwar	d recouped	0.00			
Tax Loss carried forward re	ecouped	0.00			
Closing Balance		36,882.74	_		

A - Financial Statements

2020 Financial Year

Preparer Kelly Fu Reviewer Kelly Fu Status N/A - Not Applicable

Supporting Documents

No supporting documents

Standard Checklist

- ☐ Attach copy of Financial Statements
- ☐ Attach copy of SMSF Annual Return

B - Permanent Documents

2020 Financial Year

Preparer Kelly Fu Reviewer Kelly Fu Status N/A - Not Applicable

Supporting Documents

• Fund Summary Report Report

	l Chec	

Otalidard Officeriist
☐ Attach latest copy of ASIC annual company statement (if corporate trustee)
☐ Ensure latest copies of ATO Trustee Declarations and ATO confirmation that the fund is a regulated fund is attached.
☐ Ensure latest copies of trustee consents, member consents and registers are attached
☐ Ensure latest copy of trust deed (including amendments) are attached
☐ Use <u>Australian Business Register</u> to ensure details are correct
☐ Use <u>Super Fund Lookup</u> to check the eligibility to receive rollovers and contributions

Joben Superannuation Fund Fund Summary Report

As at 30 June 2020

Fund Details

Date Formed: 27/08/2009 Period: 01/07/2019 - 30/06/2020

Tax File Number: Provided Fund Type: SMSF
ABN: 97302128688 GST Registered: No

Postal Address: Physical Address:

1 / 1 Threlfall Avenue 1 / 1 Threlfall Avenue

Norwood, South Australia 5067 Norwood, South Australia 5067

Members

Number of Members: 2

Name	Age	Member Accounts	Pension Accounts	Tax File Number	Beneficiary Details
O'Brien, Benjamin	47	1	0	Provided	Not Provided
O'Brien, Joanne	47	1	0	Provided	Not Provided

Fund Relationships

Relationship Type	Contact
Auditor	Boys, Anthony William
Fund Contact	O'Brien, Benjamin
Tax Agent	PDK Financial Synergy Pty Ltd
	Joben Super Pty Ltd
Trustee	O'Brien, Benjamin
	O'Brien, Joanne

C - Other Documents

2020 Financial Year

Preparer Kelly Fu	Reviewer Kelly Fu	Status N/A - Not Applicable
Supporting Documents		
No supporting documents		
Standard Checklist		
☐ Attach copy of any SOAs issue	ed during the Financial Year	
☐ Attach copy of Investment Stra	ategy	
☐ Attach signed Engagement Le	tter	
☐ Attach signed Trustee Repres	entation Letter	
☐ Attach Trustee Minutes prepar	ed during the year	

D - Pension Documentation

2020 Financial Year							
Preparer Kelly Fu	Reviewer Kelly Fu	Status N/A - Not Applicable					
Supporting Documents							
No supporting documents							
Standard Checklist							
Attach Actuarial Certificate							
☐ Attach documentation suppo	rting any pensions commenced during the fi	nancial year					
☐ Attach documentation suppo	rting any pensions commuted during the fina	ancial year					
☐ Ensure correct Transfer Bala	nce Account Reports have been lodged with	h the ATO					

E - Estate Planning

2020 Financial Year

Preparer Kelly Fu	Reviewer Kelly Fu	Status N/A - Not Applicable
Supporting Documents		
No supporting documents		
Standard Checklist		
☐ Attach Death Benefit Nominations (if app	olicable)	
☐ Attach Life Insurance Policies (if applica	ble)	
☐ Attach Reversionary Pension documenta	ation (if applicable)	
☐ Attach SMSF Will (if applicable)		
☐ Review current Estate planning to ensur	e it matches wishes of members	