# **Trial Balance**

Credits	Debits	Units	Account Name	Code	Last Year
\$	\$		Distributions Described	00000	
			Distributions Received	23800	
32,875.24			Alpha Bit Unit Trust	23800/ALPHAUNITTR UST	(28,225.41)
			Dividends Received	23900	
57.00			Altium Limited	23900/ALU.AX	
160.00			Accent Group Limited	23900/AX1.AX	
17.00			Bank Of Queensland Limited.	23900/BOQ.AX	
134.30			Commonwealth Bank Of Australia.	23900/CBA.AX	
57.60			Credit Corp Group Limited	23900/CCP.AX	
1,176.00			Fortescue Metals Group Ltd	23900/FMG.AX	
203.00			Westpac Banking Corporation	23900/WBC.AX	
			Contributions	24200	
125,000.00			(Contributions) Schuffelen, Frank - Accumulation	24200/SCHFRA00001 A	(125,000.00)
125,000.00			(Contributions) Schuffelen, Gillian - Accumulation	24200/SCHGIL00001A	(125,000.00)
282,454.27			Changes in Market Values of Investments	24700	157.13
			Interest Received	25000	
			HB TD No. 834207	25000/834207	(2,254.49)
			HB TD No. 848222	25000/848222	(2,473.42)
1,624.32			HB TD No. 863596	25000/863596	
0.17			CUA 51092144	25000/CUA51092144	(0.03)
5.78			CUA 51094929	25000/CUA51094929	
946.77			CUA 51096274	25000/CUA51096274	(373.30)
0.02			Heritage Bank 14764105 S13	25000/HBS14764105	(12.87)
3,741.46			Heritage Bank 14764105 S12	25000/HBS14764105S 12	
20.30			Heritage Bank 14764105 S12.1	25000/HBS14764105S 121	
19.57			Heritage Bank 14764105 S12.2	25000/HBS14764105S 122	
821.33			Heritage Bank 14764105 S26	25000/HBS14764105S	(370.79)
			Horitago Book 14764105 \$26.1	26 25000/HBS14764105S	
39.93			Heritage Bank 14764105 S26.1	261	

# **Trial Balance**

Credits	Units Debits	Account Name	Code	ast Year
	\$			
	2,200.00	Accountancy Fees	30100	2,200.00
	259.00	ATO Supervisory Levy	30400	259.00
		Auditor's Remuneration	30700	462.00
		Bank Charges	31500	8.00
		Pensions Paid	41600	
	10,020.00	(Pensions Paid) Schuffelen, Frank - Pension (Account Based Pension)	41600/SCHFRA00002 P	27,972.92
	5,670.00	(Pensions Paid) Schuffelen, Frank - Pension (Account Based Pension 2)	41600/SCHFRA00032 P	5,690.00
	3,575.00	(Pensions Paid) Schuffelen, Frank - Pension (Account Based Pension 3)	41600/SCHFRA00118 P	
	11,970.00	(Pensions Paid) Schuffelen, Gillian - Pension (Account Based Pension)	41600/SCHGIL00002P	28,462.93
	5,190.00	(Pensions Paid) Schuffelen, Gillian - Pension (Account Based Pension 2)	41600/SCHGIL00035P	5,200.00
	3,575.00	(Pensions Paid) Schuffelen, Gillian - Pension (Account Based Pension 3)	41600/SCHGIL00122P	
	6,430.04	Income Tax Expense	48500	7,108.65
	525,494.10	Profit/Loss Allocation Account	49000	206,189.68
		Opening Balance	50010	
0.00		(Opening Balance) Schuffelen, Frank - Accumulation	50010/SCHFRA00001 A	(227,403.74)
400,916.58		(Opening Balance) Schuffelen, Frank - Pension (Account Based Pension)	50010/SCHFRA00002 P	(419,340.57)
226,949.94		(Opening Balance) Schuffelen, Frank - Pension (Account Based Pension 2)	50010/SCHFRA00032 P	
121,313.65		(Opening Balance) Schuffelen, Frank - Pension (Account Based Pension 3)	50010/SCHFRA00118 P	
0.00		(Opening Balance) Schuffelen, Gillian - Accumulation	50010/SCHGIL00001A	(208,154.94)
478,663.22		(Opening Balance) Schuffelen, Gillian - Pension (Account Based Pension)	50010/SCHGIL00002P	(495,817.13)
207,749.04		(Opening Balance) Schuffelen, Gillian - Pension (Account Based Pension 2)	50010/SCHGIL00035P	
121,313.63		(Opening Balance) Schuffelen, Gillian - Pension (Account Based Pension 3)	50010/SCHGIL00122P	
		Contributions	52420	
125,000.00		(Contributions) Schuffelen, Frank -	52420/SCHFRA00001	(125,000.00)

# **Trial Balance**

Credits	Debits	Units	Account Name	Code	ast Year
\$	\$				
125,000.00			(Contributions) Schuffelen, Gillian - Accumulation	52420/SCHGIL00001A	(125,000.00)
			Share of Profit/(Loss)	53100	
0.00			(Share of Profit/(Loss)) Schuffelen, Frank - Accumulation	53100/SCHFRA00001 A	(1.00)
71,906.04			(Share of Profit/(Loss)) Schuffelen, Frank - Pension (Account Based Pension)	53100/SCHFRA00002 P	(9,448.32)
40,697.29			(Share of Profit/(Loss)) Schuffelen, Frank - Pension (Account Based Pension 2)	53100/SCHFRA00032 P	(5,179.23)
21,752.55			(Share of Profit/(Loss)) Schuffelen, Frank - Pension (Account Based Pension 3)	53100/SCHFRA00118 P	(31.87)
21,720.14			(Share of Profit/(Loss)) Schuffelen, Frank - Pension (Account Based Pension 4)	53100/SCHFRA00166 P	
0.00			(Share of Profit/(Loss)) Schuffelen, Gillian - Accumulation	53100/SCHGIL00001A	(1.00)
85,880.56	8		(Share of Profit/(Loss)) Schuffelen, Gillian - Pension (Account Based Pension)	53100/SCHGIL00002P	(11,188.91)
37,243.98			(Share of Profit/(Loss)) Schuffelen, Gillian - Pension (Account Based Pension 2)	53100/SCHGIL00035P	(4,741.98)
21,752.55			(Share of Profit/(Loss)) Schuffelen, Gillian - Pension (Account Based Pension 3)	53100/SCHGIL00122P	(31.87)
21,720.14			(Share of Profit/(Loss)) Schuffelen, Gillian - Pension (Account Based Pension 4)	53100/SCHGIL00170P	
			Income Tax	53330	
0.00			(Income Tax) Schuffelen, Frank - Accumulation	53330/SCHFRA00001 A	(0.31)
71.49			(Income Tax) Schuffelen, Frank - Pension (Account Based Pension)	53330/SCHFRA00002 P	(100.61)
40.46			(Income Tax) Schuffelen, Frank - Pension (Account Based Pension 2)	53330/SCHFRA00032 P	(56.97)
21.63			(Income Tax) Schuffelen, Frank - Pension (Account Based Pension 3)	53330/SCHFRA00118 P	(30.47)
21.63			(Income Tax) Schuffelen, Frank - Pension (Account Based Pension 4)	53330/SCHFRA00166 P	
0.00			(Income Tax) Schuffelen, Gillian - Accumulation	53330/SCHGIL00001A	(0.32)
85.35			(Income Tax) Schuffelen, Gillian - Pension (Account Based Pension)	53330/SCHGIL00002P	(120.11)
37.03			(Income Tax) Schuffelen, Gillian - Pension (Account Based Pension 2)	53330/SCHGIL00035P	(52.12)
21.63			(Income Tax) Schuffelen, Gillian - Pension (Account Based Pension 3)	53330/SCHGIL00122P	(30.44)
21.63			(Income Tax) Schuffelen, Gillian - Pension (Account Based Pension 4)	53330/SCHGIL00170P	

# **Trial Balance**

Credits	Units Debits	Account Name	Code	_ast Year
\$	\$	Contributions Tax	53800	
	3,750.00	(Contributions Tax) Schuffelen, Frank - Accumulation	53800/SCHFRA00001 A	3,750.00
	3,750.00	(Contributions Tax) Schuffelen, Gillian - Accumulation	53800/SCHGIL00001A	3,750.00
		Pensions Paid	54160	
	10,020.00	(Pensions Paid) Schuffelen, Frank - Pension (Account Based Pension)	54160/SCHFRA00002 P	27,972.92
	5,670.00	(Pensions Paid) Schuffelen, Frank - Pension (Account Based Pension 2)	54160/SCHFRA00032 P	5,690.00
	3,575.00	(Pensions Paid) Schuffelen, Frank - Pension (Account Based Pension 3)	54160/SCHFRA00118 P	
	11,970.00	(Pensions Paid) Schuffelen, Gillian - Pension (Account Based Pension)	54160/SCHGIL00002P	28,462.93
	5,190.00	(Pensions Paid) Schuffelen, Gillian - Pension (Account Based Pension 2)	54160/SCHGIL00035P	5,200.00
	3,575.00	(Pensions Paid) Schuffelen, Gillian - Pension (Account Based Pension 3)	54160/SCHGIL00122P	
		Internal Transfers In	56100	
0.00		(Internal Transfers In) Schuffelen, Frank - Pension (Account Based Pension 2)	56100/SCHFRA00032 P	(227,403.74)
0.00		(Internal Transfers In) Schuffelen, Frank - Pension (Account Based Pension 3)	56100/SCHFRA00118 P	(121,251.31)
121,250.00		(Internal Transfers In) Schuffelen, Frank - Pension (Account Based Pension 4)	56100/SCHFRA00166 P	
0.00		(Internal Transfers In) Schuffelen, Gillian - Pension (Account Based Pension 2)	56100/SCHGIL00035P	(208,154.94)
0.00		(Internal Transfers In) Schuffelen, Gillian - Pension (Account Based Pension 3)	56100/SCHGIL00122P	(121,251.32)
121,250.00		(Internal Transfers In) Schuffelen, Gillian - Pension (Account Based Pension 4)	56100/SCHGIL00170P	
		Internal Transfers Out	57100	
	121,250.00	(Internal Transfers Out) Schuffelen, Frank - Accumulation	57100/SCHFRA00001 A	348,655.05
	121,250.00	(Internal Transfers Out) Schuffelen, Gillian - Accumulation	57100/SCHGIL00001A	329,406.26
		Bank Accounts	60400	
	1,000.79	CUA 51092144	60400/CUA51092144	1,000.03
	5,505.24	CUA 51094929	60400/CUA51094929	

# **Trial Balance**

Credits	Debits	Units	Account Name	Code	_ast Year
\$	100,004.11		CUA 51096274	60400/CUA51096274	82,373.30
	1.05		Heritage Bank 14764105 S13	60400/HBS14764105	40.74
	9.42		Heritage Bank 14764105 S12	60400/HBS14764105S	
	2.30		Heritage Bank 14764105 S12.1	12 60400/HBS14764105S 121	
	40,043.57		Heritage Bank 14764105 S12.2	60400/HBS14764105S 122	
	96,799.61		Heritage Bank 14764105 S26	60400/HBS14764105S 26	250,251.24
	250,026.37		Heritage Bank 14764105 S26.1	60400/HBS14764105S 261	
	250,026.37		Heritage Bank 14764105 S26.2	60400/HBS14764105S 262	
	1,357.84		Saxo Capital Markets Cash A/C	60400/SaxoCapital	768.87
	1,982.00		SelfWealth Cash A/C	60400/SelfWealth	
			Term Deposits	60800	
0.00			HB TD No. 863596	60800/863596	250,000.00
			Distributions Receivable	61800	
	600.26		Alpha Bit Unit Trust	61800/ALPHAUNITTR UST	0.00
			Shares in Listed Companies (Australian)	77600	
0.00		0.0000	The A2 Milk Company Limited	77600/A2M.AX	9,330.00
0.00		0.0000	Altium Limited	77600/ALU.AX	9,744.00
	3,675.00	500.0000	Boral Limited.	77600/BLD.AX	
	911.00	100.0000	Bank Of Queensland Limited.	77600/BOQ.AX	
	9,088.17	91.0000	Commonwealth Bank Of Australia.	77600/CBA.AX	
	14,600.00	4,000.0000	Dusk Group Limited	77600/DSK.AX	
	736.00	8,000.0000	Hammer Metals Limited	77600/HMX.AX	
	3,761.10	70.0000	Mineral Resources Limited	77600/MIN.AX	
	720.00	1,600.0000	Matador Mining Limited	77600/MZZ.AX	
	3,201.00	1,100.0000	Nine Entertainment Co. Holdings Limited	77600/NEC.AX	
	2,248.00	100.0000	Oz Minerals Limited	77600/OZL.AX	
	14,680.00	4,000.0000	Race Oncology Ltd	77600/RAC.AX	
	3,541.50	150.0000	Reece Limited	77600/REH.AX	

# **Trial Balance**

As at 30 June 2021

Credits	Debits	Units	Account Name	Code	Last Year	
\$	\$					
	9,033.50	350.0000	Westpac Banking Corporation	77600/WBC.AX		
			Units in Listed Unit Trusts (Australian)	78200		
	10,694.25	175.0000	Vanguard Diversified High Growth Index Etf	78200/VDHG.AX		
			Units in Unlisted Unit Trusts (Australian)	78400		
	1,264,999.68	980,000.0000	Alpha Bit Unit Trust	78400/ALPHAUNITTR UST	981,127.00	
1,502.04			Income Tax Payable/Refundable	85000	(1,394.65)	
1,232.00			PAYG Instalment Payable	86000	0.00	
2,200.00			Sundry Creditors	88000	0.00	
1,653.65			Creditors - ATO	88010		
0.00			Sundry Creditors-ABUT	88011	(21,673.82)	
260.28			Sundry Creditors-F&G	88012	(4,660.65)	
2,953,631.27	2,953,631.27					

Current Year Profit/(Loss): 531,924.14

# **Interest Reconciliation Report**

For The Period 01 July 2020 - 30 June 2021

Date	Payment Amount	Gross Interest	TFN Withheld	Foreign Income	Foreign Credits	
Bank Accounts						
CUA51092144 CUA 51092144						
30/06/2021	0.17	0.17				
	0.17	0.17				
CUA51094929 CUA 51094929						
30/06/2021	5.78	5.78				
	5.78	5.78				
CUA51096274 CUA 51096274						
30/06/2021	315.57	315.57				
30/06/2021	631.20	631.20				
	946.77	946.77				
HBS14764105 Heritage Bank 14764105 S13						
30/06/2021	0.02	0.02				
	0.02	0.02				
HBS14764105S12 Heritage Bank 14764105 S12						
30/06/2021	3,741.46	3,741.46				
	3,741.46	3,741.46				
HBS14764105S121 Heritage Bank 14764105 S12.1						
30/06/2021	20.30	20.30				
	20.30	20.30				
HBS14764105S122 Heritage Bank 14764105 S12.2						
30/06/2021	19.57	19.57				

# **Interest Reconciliation Report**

For The Period 01 July 2020 - 30 June 2021

Date	Payment Amount	Gross Interest	TFN Withheld	Foreign Income	Foreign Credits	
	19.57	19.57				
HBS14764105S26 Heritage Bank 14764105 S26						
30/06/2021	821.33	821.33				
	821.33	821.33				
HBS14764105S261 Heritage Bank 14764105 S26.1						
30/06/2021	39.93	39.93				
	39.93	39.93				
HBS14764105S262 Heritage Bank 14764105 S26.2						
30/06/2021	29.08	29.08				
	29.08	29.08				
	5,624.41	5,624.41				
Term Deposits						
863596 HB TD No. 863596						
30/06/2021	1,624.32	1,624.32				
	1,624.32	1,624.32				
	1,624.32	1,624.32				
TOTAL	7,248.73	7,248.73				

#### Tax Return Reconciliation

	Totals	Tax Return Label
Gross Interest	7,248.73	11C

# **Dividend Reconciliation Report**

For The Period 01 July 2020 - 30 June 2021

	_	A	ustralian Income			Foreign Income		Withh	eld	
Date	Net Payment Received	Unfranked	Franked	Franking Credits	Foreign Income	Foreign Credits	NZ Credits	TFN Withheld	Non-Resident	LIC Deductio
Shares in Listed Com	panies (Australian)									
ALU.AX Altium Limited	d									
24/09/2020	57.00	57.00								
	57.00	57.00								
AX1.AX Accent Group	Limited									
18/03/2021	160.00	0.00	160.00	68.57						
	160.00	0.00	160.00	68.57						
BOQ.AX Bank Of Que	ensland Limited.									
26/05/2021	17.00	0.00	17.00	7.29						
	17.00	0.00	17.00	7.29						
CBA.AX Commonwea	lth Bank Of Australia.									
09/04/2021	134.30	0.00	134.30	57.56						
	134.30	0.00	134.30	57.56						
CCP.AX Credit Corp C	Group Limited									
12/03/2021	57.60	0.00	57.60	24.69						
	57.60	0.00	57.60	24.69						

# **Dividend Reconciliation Report**

For The Period 01 July 2020 - 30 June 2021

	-	Α	ustralian Income			Foreign Income		Withho	eld	
Date	Net Payment Received	Unfranked	Franked	Franking Credits	Foreign Income	Foreign Credits	NZ Credits	TFN Withheld	Non-Resident	LIC Deduction
24/03/2021	1,176.00	0.00	1,176.00	504.00						
	1,176.00	0.00	1,176.00	504.00						
WBC.AX Westpac Ba	anking Corporation	0.00	203.00	87.00						
23/00/2021	203.00	0.00	203.00	87.00						
	1,804.90	57.00	1,747.90	749.11						
TOTAL	1,804.90	57.00	1,747.90	749.11						

#### Tax Return Reconciliation

	Totals	Tax Return Label
Unfranked	57.00	J
Franked Dividends	1,747.90	K
Franking Credits	749.11	L

# **Distribution Reconciliation Report**

For The Period 01 July 2020 - 30 June 2021

		Nor	Primary Produ	ction Income (	A) * <sub>1</sub>	Distributed Capital Gains (B) * 2				Foreign Income * 3		Non-Assessable				
Date	Payment Received	Franked	Unfranked	Interest/ Other	Franking Credits	Discounted (After Discount)	Rate * 5	CGT Concession	Indexed	Other	Foreign Income	Foreign Credits	Tax Exempt	Tax Free	Tax Deferred / AMIT*6	Taxable Income
Units in Unlist	ted Unit Trusts (A	ustralian)														
ALPHAUNITTR	RUST Alpha Bit U	nit Trust														
30/06/2021	32,875.24			32,875.24			S								0.00	32,875.24
	32,875.24			32,875.24											0.00	32,875.24
Net Ca	ash Distribution:	32,875.24														
_	32,875.24			32,875.24											0.00	32,875.24

# **Distribution Reconciliation Report**

For The Period 01 July 2020 - 30 June 2021

		Non	Non Primary Production Income (A) * 1			Distributed Capital Gains (B) * 2			Foreign Income * 3		Non-Assessable					
Date	Payment Received	Franked	Unfranked	Interest/ Other	Franking Credits	Discounted (After Discount)	Rate * 5	CGT Concession	Indexed	Other	Foreign Income	Foreign Credits	Tax Exempt	Tax Free	Tax Deferred / AMIT* <sub>6</sub>	Taxable Income
TOTAL	32,875.24			32,875.24											0.00	32,875.24

#### **Total Distributed Gains**

Discount Rate	Discounted	Gross
Superfund 1/3	0.00	0.00
Individual 50%(I)	0.00	0.00
Total	0.00	0.00

<sup>\* 1</sup> Summary of Non Primary Production Income (A)

Tax Label	Franked	Unfranked	Interest/Other	Less Other Deduction	Income Before Credits * 7	Franking Credits	l otal Including Credits
11M Gross trust distributions			32,875.24		32,875.24		32,875.24

<sup>\* 2</sup> Forms part of the Net Capital Gains calculation for Tax Label 11A.

Taxable Income in the SMSF Annual Return will be different due to application of Capital Losses in Net Capital Gain calculation and application of different discount method.

<sup>\* 3</sup> Forms part of the Foreign Credits calculation for Tax Label 11D, D1, 13C1.

<sup>\* 4</sup> Taxable Income is designed to match Tax Statement provided by Fund Manager.

<sup>\* 5</sup> This is the discount rate selected for the transaction. "S" being Super Funds at 1/3 and "I" being Individual at 50%.

<sup>\*6</sup> AMIT cost base net increase is reflected as negative amount i.e. negative tax deferred and AMIT cost base net decrease is reflected as positive amount i.e. positive tax deferred.

<sup>\*&</sup>lt;sub>7</sub> Sum of Income Before Credits reconciles with Taxable Trust Distributions in Statement of Taxable Income.

Variance between Payment Received and Net Cash Distribution.

# **Contributions Breakdown Report**

For The Period 01 July 2020 - 30 June 2021

#### **Summary**

Member	D.O.B	Age (at 30/06/2020)	Total Super Balance (at 30/06/2020) *1	Concessional	Non-Concessional	Other	Reserves	Total
Schuffelen, Frank	Provided	74 *3	749,180.17	25,000.00	100,000.00	0.00	0.00	125,000.00
Schuffelen, Gillian	Provided	71 *3	807,725.89	25,000.00	100,000.00	0.00	0.00	125,000.00
All Members				50,000.00	200,000.00	0.00	0.00	250,000.00

<sup>\*1</sup> TSB can include information external to current fund's transaction records. The amount is per individual across all funds.

#### **Contribution Caps**

Member	Contribution Type	Contributions	Сар	<b>Current Position</b>
Schuffelen, Frank	Concessional	25,000.00	25,000.00	At Limit
	Non-Concessional	100,000.00	100,000.00	At Limit
Schuffelen, Gillian	Concessional	25,000.00	25,000.00	At Limit
	Non-Concessional	100,000.00	100,000.00	At Limit

#### **Carry Forward Unused Concessional Contribution Cap**

Member	2016	2017	2018	2019	2020	2021	<b>Current Position</b>
Schuffelen, Frank							
Concessional Contribution Cap	35,000.00	35,000.00	25,000.00	25,000.00	25,000.00	25,000.00	
Concessional Contribution	35,000.00	35,000.00	25,000.00	23,817.25	25,000.00	25,000.00	
Unused Concessional Contribution	0.00	0.00	0.00	1,182.75	0.00	0.00	
Cumulative Carry Forward Unused	N/A	N/A	N/A	0.00	0.00	0.00	
Maximum Cap Available	35,000.00	35,000.00	25,000.00	25,000.00	25,000.00	25,000.00	At Limit
Total Super Balance	0.00	0.00	302,511.27	432,275.67	646,744.31	749,180.17	

<sup>\*3</sup> Members aged 67 to 74 must satisfy work test or meet work test exemption criteria (applies from 1 July 2019) for your fund to accept non-mandated contributions (e.g. salary sacrifice, personal super contributions). NCC bring-forward arrangement is not available

	Sch	uffelen	, Gilliar
--	-----	---------	-----------

Concessional Contribution Cap	35,000.00	35,000.00	25,000.00	25,000.00	25,000.00	25,000.00	
Concessional Contribution	35,000.00	35,000.00	25,000.00	1,182.75	25,000.00	25,000.00	
Unused Concessional Contribution	0.00	0.00	0.00	23,817.25	0.00	0.00	
Cumulative Carry Forward Unused	N/A	N/A	N/A	0.00	0.00	0.00	
Maximum Cap Available	35,000.00	35,000.00	25,000.00	25,000.00	25,000.00	25,000.00	At Limit
Total Super Balance	0.00	0.00	379,207.41	511,119.60	703,972.07	807,725.89	

## **NCC Bring Forward Caps**

Member	Bring Forward Cap	2018	2019	2020	2021	Total	Current Position
Schuffelen, Frank	N/A	100,000.00	0.00	100,000.00	100,000.00	N/A	Bring Forward Not Triggered
Schuffelen, Gillian	N/A	100,000.00	0.00	100,000.00	100,000.00	N/A	Bring Forward Not Triggered

## Schuffelen, Frank

			Ledger Data					SuperStream Data						
Date	Transaction Description	Contribution Type	Concessional	Non- Concession	Other	Reserves	Contribution	Employer	Concessional	Non- Concess	Other			
30/08/2020	CONTRIBUTIONS	Employer	173.52											
30/08/2020	CONTRIBUTIONS	Personal - Concessional	24,826.48											
30/08/2020	CONTRIBUTIONS	Personal - Non- Concessional		100,000.00										
Total - Schuf	felen, Frank		25,000.00	100,000.00	0.00	0.00			0.00	0.00	0.00			

## Schuffelen, Gillian

			Ledger I	Data			SuperStream Data						
Date	Transaction Description	Contribution Type	Concessional	Non- Concession	Other	Reserves	Contribution	Employer	Concessional	Non- Concess	Other		
30/08/2020	CONTRIBUTIONS	Employer	86.76										
30/08/2020	CONTRIBUTIONS	Personal - Concessional	24,913.24										
30/08/2020	CONTRIBUTIONS	Personal - Non- Concessional		100,000.00									

ıl - Schuffelen, Gillian	25,000.00	100,000.00	0.00	0.00

# **Contributions Summary Report**

For The Period 01 July 2020 - 30 June 2021

#### Frank Schuffelen

Date of Birth:

Age:

Member Code:

Total Super Balance\*1 as at 30/06/2020:

Provided

75 (at year end)

SCHFRA00001A

749,180.17

Member Code:	SCHFRA00001A	
Total Super Balance*1 as at 30/06/2020:	749,180.17	
Contributions Summary		2021
Concessional Contribution		
Employer		173.52
Personal - Concessional		24,826.48
		25,000.00
Non-Concessional Contribution		
Personal - Non-Concessional		100,000.00
		100,000.00
Total Contributions		125,000.00

<sup>\*1</sup> TSB can include information external to current fund's transaction records. The amount is per individual across all funds.

# **Contributions Summary Report**

For The Period 01 July 2020 - 30 June 2021

#### Gillian Schuffelen

Date of Birth:

Age:

72 (at year end)

Member Code:

SCHGIL00001A

Total Super Balance\*1 as at 30/06/2020:

807,725.89

Member Code:	SCHGIL00001A	
Total Super Balance*1 as at 30/06/2020:	807,725.89	
Contributions Summary		2021
Concessional Contribution		
Employer		86.76
Personal - Concessional		24,913.24
		25,000.00
Non-Concessional Contribution		
Personal - Non-Concessional		100,000.00
		100,000.00
Total Contributions		405.000.00
i otai Continuutions		125,000.00

<sup>\*1</sup> TSB can include information external to current fund's transaction records. The amount is per individual across all funds.

# **Investment Summary Report**

Investme	nt	Units	Market Price	Market Value	Average Cost	Accounting Cost	Unrealised Gain/(Loss)	Gain/ (Loss)%	Portfolio Weight%
Cash/Ban	k Accounts								
	CUA 51092144		1,000.790000	1,000.79	1,000.79	1,000.79			0.05 %
	CUA 51094929		5,505.240000	5,505.24	5,505.24	5,505.24			0.26 %
	CUA 51096274		100,004.110000	100,004.11	100,004.11	100,004.11			4.79 %
	Heritage Bank 14764105 S12		9.420000	9.42	9.42	9.42			0.00 %
	Heritage Bank 14764105 S12.1		2.300000	2.30	2.30	2.30			0.00 %
	Heritage Bank 14764105 S12.2		40,043.570000	40,043.57	40,043.57	40,043.57			1.92 %
	Heritage Bank 14764105 S13		1.050000	1.05	1.05	1.05			0.00 %
	Heritage Bank 14764105 S26		96,799.610000	96,799.61	96,799.61	96,799.61			4.63 %
	Heritage Bank 14764105 S26.1		250,026.370000	250,026.37	250,026.37	250,026.37			11.97 %
	Heritage Bank 14764105 S26.2		250,026.370000	250,026.37	250,026.37	250,026.37			11.97 %
	Saxo Capital Markets Cash A/C		1,357.840000	1,357.84	1,357.84	1,357.84			0.07 %
	SelfWealth Cash A/C		1,982.000000	1,982.00	1,982.00	1,982.00			0.09 %
				746,758.67		746,758.67			35.75 %
Shares in	Listed Companies (Australia	n)							
BOQ.AX	Bank Of Queensland Limited.	100.00	9.110000	911.00	8.61	860.69	50.31	5.85 %	0.04 %
BLD.AX	Boral Limited.	500.00	7.350000	3,675.00	6.95	3,474.50	200.50	5.77 %	0.18 %
CBA.AX	Commonwealth Bank Of Australia.	91.00	99.870000	9,088.17	85.29	7,761.52	1,326.65	17.09 %	0.44 %
DSK.AX	Dusk Group Limited	4,000.00	3.650000	14,600.00	3.49	13,955.19	644.81	4.62 %	0.70 %
HMX.AX	Hammer Metals Limited	8,000.00	0.092000	736.00	0.11	909.50	(173.50)	(19.08) %	0.04 %
MZZ.AX	Matador Mining Limited	1,600.00	0.450000	720.00	0.57	905.50	(185.50)	(20.49) %	0.03 %
MIN.AX	Mineral Resources Limited	70.00	53.730000	3,761.10	49.14	3,439.50	321.60	9.35 %	0.18 %
NEC.AX	Nine Entertainment Co. Holdings Limited	1,100.00	2.910000	3,201.00	3.01	3,309.50	(108.50)	(3.28) %	0.15 %
OZL.AX	Oz Minerals Limited	100.00	22.480000	2,248.00	25.50	2,550.00	(302.00)	(11.84) %	0.11 %
RAC.AX	Race Oncology Ltd	4,000.00	3.670000	14,680.00	3.26	13,057.07	1,622.93	12.43 %	0.70 %

# **Investment Summary Report**

Investment		Units	Market Price	Market Value	Average Cost	Accounting Cost	Unrealised Gain/(Loss)	Gain/ (Loss)%	Portfolio Weight%
REH.AX Ree	ece Limited	150.00	23.610000	3,541.50	22.86	3,429.50	112.00	3.27 %	0.17 %
WBC.AX We	estpac Banking Corporation	350.00	25.810000	9,033.50	20.32	7,111.06	1,922.44	27.03 %	0.43 %
				66,195.27		60,763.53	5,431.74	8.94 %	3.17 %
Units in Listed	l Unit Trusts (Australian	)							
	nguard Diversified High owth Index Etf	175.00	61.110000	10,694.25	57.06	9,985.98	708.27	7.09 %	0.51 %
				10,694.25		9,985.98	708.27	7.09 %	0.51 %
Units in Unlist	ed Unit Trusts (Australi	an)							
ALPHAUNIT Alp TRUST	ha Bit Unit Trust	980,000.00	1.290816	1,264,999.68	1.00	982,120.45	282,879.23	28.80 %	60.57 %
				1,264,999.68		982,120.45	282,879.23	28.80 %	60.57 %
				2,088,647.87		1,799,628.63	289,019.24	16.06 %	100.00 %

Alpha Bit Super Fund

# **Investment Summary with Market Movement**

Investmen	nt	Units	Market	Market	Average	Accounting		Unrealised	Realised
			Price	Value	Cost	Cost	Overall	Current Year	Movement
Cash/Ban	k Accounts								
	CUA 51092144		1,000.790000	1,000.79	1,000.79	1,000.79			
	CUA 51094929		5,505.240000	5,505.24	5,505.24	5,505.24			
	CUA 51096274		100,004.110000	100,004.11	100,004.11	100,004.11			
	Heritage Bank 14764105 S12		9.420000	9.42	9.42	9.42			
	Heritage Bank 14764105 S12.1		2.300000	2.30	2.30	2.30			
	Heritage Bank 14764105 S12.2		40,043.570000	40,043.57	40,043.57	40,043.57			
	Heritage Bank 14764105 S13		1.050000	1.05	1.05	1.05			
	Heritage Bank 14764105 S26		96,799.610000	96,799.61	96,799.61	96,799.61			
	Heritage Bank 14764105 S26.1		250,026.370000	250,026.37	250,026.37	250,026.37			
	Heritage Bank 14764105 S26.2		250,026.370000	250,026.37	250,026.37	250,026.37			
	Saxo Capital Markets Cash A/C		1,357.840000	1,357.84	1,357.84	1,357.84			
	SelfWealth Cash A/C		1,982.000000	1,982.00	1,982.00	1,982.00			
				746,758.67		746,758.67			
Shares in	<b>Listed Companies (Australian)</b>								
AX1.AX	Accent Group Limited	0.00	2.790000	0.00	0.00	0.00	0.00	0.00	(47.34)
ALU.AX	Altium Limited	0.00	36.690000	0.00	0.00	0.00	0.00	46.76	(650.83)
BOQ.AX	Bank Of Queensland Limited.	100.00	9.110000	911.00	8.61	860.69	50.31	50.31	0.00
BLD.AX	Boral Limited.	500.00	7.350000	3,675.00	6.95	3,474.50	200.50	200.50	0.00
BRN.AX	Brainchip Holdings Ltd	0.00	0.490000	0.00	0.00	0.00	0.00	0.00	(87.88)
CBA.AX	Commonwealth Bank Of Australia.	91.00	99.870000	9,088.17	85.29	7,761.52	1,326.65	1,326.65	0.00
CCP.AX	Credit Corp Group Limited	0.00	29.730000	0.00	0.00	0.00	0.00	0.00	(99.70)
DSK.AX	Dusk Group Limited	4,000.00	3.650000	14,600.00	3.49	13,955.19	644.81	644.81	0.00
FMG.AX	Fortescue Metals Group Ltd	0.00	23.340000	0.00	0.00	0.00	0.00	0.00	(2,817.64)
HMX.AX	Hammer Metals Limited	8,000.00	0.092000	736.00	0.11	909.50	(173.50)	(173.50)	0.00
MZZ.AX	Matador Mining Limited	1,600.00	0.450000	720.00	0.57	905.50	(185.50)	(185.50)	0.00
MIN.AX	Mineral Resources Limited	70.00	53.730000	3,761.10	49.14	3,439.50	321.60	321.60	0.00
NEC.AX	Nine Entertainment Co. Holdings Limited	1,100.00	2.910000	3,201.00	3.01	3,309.50	(108.50)	(108.50)	0.00
OZL.AX	Oz Minerals Limited	100.00	22.480000	2,248.00	25.50	2,550.00	(302.00)	(302.00)	0.00
RAC.AX	Race Oncology Ltd	4,000.00	3.670000	14,680.00	3.26	13,057.07	1,622.93	1,622.93	0.00
REH.AX	Reece Limited	150.00	23.610000	3,541.50	22.86	3,429.50	112.00	112.00	0.00

# **Investment Summary with Market Movement**

	Units	Market Price	Market Value	Average Cost	Accounting Cost	Overall	Unrealised Current Year	Realised Movement
Company Limited	0.00	6.00000	0.00	0.00	0.00	0.00	110.37	(4,012.16)
king Corporation	350.00	25.810000	9,033.50	20.32	7,111.06	1,922.44	1,922.44	0.00
			66,195.27		60,763.53	5,431.74	5,588.87	(7,715.55)
usts (Australian)								
rersified High Growth	175.00	61.110000	10,694.25	57.06	9,985.98	708.27	708.27	0.00
			10,694.25		9,985.98	708.27	708.27	0.00
Trusts (Australian)								
Trust	980,000.00	1.290816	1,264,999.68	1.00	982,120.45	282,879.23	283,872.68	0.00
			1,264,999.68		982,120.45	282,879.23	283,872.68	0.00
			2,088,647.87		1,799,628.63	289,019.24	290,169.82	(7,715.55)
	king Corporation  Fusts (Australian)  Persified High Growth  Trusts (Australian)	Company Limited 0.00 king Corporation 350.00 rusts (Australian) rersified High Growth 175.00 Trusts (Australian)	Company Limited 0.00 6.000000 king Corporation 350.00 25.810000  Fusts (Australian) rersified High Growth 175.00 61.110000  Trusts (Australian)	Price Value  Company Limited 0.00 6.000000 0.00  king Corporation 350.00 25.810000 9,033.50  66,195.27  Fusts (Australian)  Persified High Growth 175.00 61.110000 10,694.25  Trusts (Australian)  Trust 980,000.00 1.290816 1,264,999.68  1,264,999.68	Price Value Cost  Company Limited 0.00 6.000000 0.00 0.00  king Corporation 350.00 25.810000 9,033.50 20.32  Rusts (Australian)  Persified High Growth 175.00 61.110000 10,694.25 57.06  Trusts (Australian)  Trusts (Australian)  Trust 980,000.00 1.290816 1,264,999.68 1.00  1,264,999.68	Price Value Cost Cost  Company Limited 0.00 6.000000 0.00 0.00 0.00  king Corporation 350.00 25.810000 9,033.50 20.32 7,111.06  Cost Cost Cost Cost Cost Cost Cost Cost	Price Value Cost Cost Overall  Company Limited 0.00 6.000000 0.00 0.00 0.00 0.00 0.00	Price   Value   Cost   Cost

# **Investment Movement Report**

Investment	Opening Balan	ice	Additions		Disposals		Closing Balance	
	Units	Cost	Units C	ost	Units Cost	Accounting Profit/(Loss)	Units Cost	Market Value
Bank Accounts								
CUA 51092144								
		1,000.03	24,000	.17	(23,999.41)		1,000.79	1,000.79
CUA 51094929								
			5,505	.24			5,505.24	5,505.24
CUA 51096274								
		82,373.30	19,758	.18	(2,127.37)		100,004.11	100,004.11
Heritage Bank 14	4764105 S12							
· ·			1,385,939	.30	(1,385,929.88)		9.42	9.42
Heritage Bank 14	4764105 S12.1							
S .			50,023	.30	(50,021.00)		2.30	2.30
Heritage Bank 14	4764105 S12.2							
S .			40,043	.57			40,043.57	40,043.57
Heritage Bank 14	4764105 S13							
		40.74	81,982	.09	(82,021.78)		1.05	1.05
Heritage Bank 14	4764105 S26							
riomago Dami i		250,251.24	1,277,136	.30	(1,430,587.93)		96,799.61	96,799.61
Heritage Bank 14	4764105 S26 1							
riomago Banit i			300,026	.37	(50,000.00)		250,026.37	250,026.37
Heritage Bank 14	4764105 S26 2							
richtage Bank 1-	+70+100 020.2		260,026	.37	(10,000.00)		250,026.37	250,026.37
Saxo Capital Ma	rkets Cash ∆/C				,			
Cano Capital Mai	incis Casii A/C	768.87	82,949	.53	(82,360.56)		1,357.84	1,357.84
SalfMaalth Cash	) A/C		,		, . ,		·	·
SelfWealth Cash		768.87	82,949	.53	(82,360.56)		1,357.84	

# **Investment Movement Report**

Investment	Opening Bal	lance	Additio	ns		Disposals		C	losing Balance	
	Units	Cost	Units	Cost	Units	Cost	Accounting Profit/(Loss)	Units	Cost	Market Value
				20,000.00		(18,018.00)			1,982.00	1,982.00
	_	334,434.18		3,547,390.42		(3,135,065.93)			746,758.67	746,758.67
Term Deposits										
HB TD No. 86	3596									
		250,000.00				(250,000.00)			0.00	0.00
		250,000.00				(250,000.00)			0.00	0.00
Shares in Listed	Companies (Aus	stralian)								
AX1.AX - Acc	ent Group Limited	I								
			2,000.00	4,739.65	(2,000.00)	(4,739.65)	(47.34)		0.00	
ALU.AX - Altiu	um Limited									
	300.00	9,790.76			(300.00)	(9,790.76)	(650.83)		0.00	
BOQ.AX - Ba	nk Of Queensland	I Limited.								
			100.00	860.69				100.00	860.69	911.00
BLD.AX - Bor	al Limited.									
			500.00	3,474.50				500.00	3,474.50	3,675.00
BRN.AX - Bra	inchip Holdings L	td								
			1,000.00	617.69	(1,000.00)	(617.69)	(87.88)		0.00	
CBA.AX - Cor	mmonwealth Bank	Of Australia.								
			91.00	7,761.52				91.00	7,761.52	9,088.17
CCP.AX - Cre	edit Corp Group Li	mited								
			160.00	4,925.61	(160.00)	(4,925.61)	(99.70)		0.00	
DSK.AX - Dus	sk Group Limited									
			4,000.00	13,955.19				4,000.00	13,955.19	14,600.00

# **Investment Movement Report**

Investment	Opening Bala	nce	Addition	ns		Disposals		CI	osing Balance	
_	Units	Cost	Units	Cost	Units	Cost	Accounting Profit/(Loss)	Units	Cost	Market Value
FMG.AX - Fo	ortescue Metals Gro	up Ltd								
			800.00	19,431.35	(800.00)	(19,431.35)	(2,817.64)		0.00	
HMX.AX - Ha	ammer Metals Limite	ed								
			8,000.00	909.50				8,000.00	909.50	736.00
MZZ.AX - Ma	atador Mining Limite	d								
			1,600.00	905.50				1,600.00	905.50	720.00
MIN.AX - Mir	neral Resources Lim	ited								
			70.00	3,439.50				70.00	3,439.50	3,761.10
NEC.AX - Ni	ne Entertainment Co	o. Holdings Limited								
			1,100.00	3,309.50				1,100.00	3,309.50	3,201.00
OZL.AX - Oz	Minerals Limited									
			100.00	2,550.00				100.00	2,550.00	2,248.00
RAC.AX - Ra	ace Oncology Ltd									
			4,000.00	13,057.07				4,000.00	13,057.07	14,680.00
REH.AX - Re	ece Limited									
			150.00	3,429.50				150.00	3,429.50	3,541.50
A2M.AX - Th	e A2 Milk Company	Limited								
	500.00	9,440.37			(500.00)	(9,440.37)	(4,012.16)		0.00	
WBC.AX - W	estpac Banking Cor	poration								
			350.00	7,111.06				350.00	7,111.06	9,033.50
		19,231.13		90,477.83		(48,945.43)	(7,715.55)		60,763.53	66,195.27
Units in Listed	Unit Trusts (Austra	lian)								
VDHG.AX - \	Vanguard Diversified	High Growth Inde	x Etf							
			175.00	9,985.98				175.00	9,985.98	10,694.25

# **Investment Movement Report**

Investment	Opening Ba	alance	Additions		D	isposals		(	Closing Balance	
	Units	Cost	Units	Cost	Units	Cost	Accounting Profit/(Loss)	Units	Cost	Market Value
	-			9,985.98					9,985.98	10,694.25
Units in Unliste	d Unit Trusts (Aւ	ıstralian)								
ALPHAUNIT	TRUST - Alpha Bi	t Unit Trust								
	980,000.00	982,120.45						980,000.00	982,120.45	1,264,999.68
	-	982,120.45							982,120.45	1,264,999.68
	-	1,585,785.76	3	,647,854.23	(3	,434,011.36)	(7,715.55)		1,799,628.63	2,088,647.87

# **Realised Capital Gains Report**

For The Period 01 July 2020 - 30 June 2021

nvestment		Acc	ounting Treatme	nt					Tax Treatme	ent		
urchase ontract Date	Disposal Contract Date	Units	Cost	Proceeds	Accounting Profit/(Loss)	Adjusted Cost Base	Reduced Cost Base	Indexed Cost Base	Indexed Gains	Discounted Gains (Gross)	Other Gains	Capita Loss
hares in List	ted Companies (	Australian)										
A2M.AX - T	he A2 Milk Comp	any Limited										
17/04/2020	13/01/2021	500.00	9,440.37	5,428.21	(4,012.16)	9,440.37	9,440.37	0.00	0.00	0.00	0.00	(4,012.16)
		500.00	9,440.37	5,428.21	(4,012.16)	9,440.37	9,440.37	0.00	0.00	0.00	0.00	(4,012.16)
ALU.AX - A	Itium Limited											
17/04/2020	13/01/2021	300.00	9,790.76	9,139.93	(650.83)	9,790.76	9,790.76	0.00	0.00	0.00	0.00	(650.83)
		300.00	9,790.76	9,139.93	(650.83)	9,790.76	9,790.76	0.00	0.00	0.00	0.00	(650.83)
AX1.AX - A	ccent Group Limi	ted										
04/01/2021	20/04/2021	2,000.00	4,739.65	4,692.31	(47.34)	4,739.65	4,739.65	0.00	0.00	0.00	0.00	(47.34)
		2,000.00	4,739.65	4,692.31	(47.34)	4,739.65	4,739.65	0.00	0.00	0.00	0.00	(47.34)
BRN.AX - E	Brainchip Holdings	s Ltd										
19/03/2021	13/04/2021	1,000.00	617.69	529.81	(87.88)	617.69	617.69	0.00	0.00	0.00	0.00	(87.88)
		1,000.00	617.69	529.81	(87.88)	617.69	617.69	0.00	0.00	0.00	0.00	(87.88)
CCP.AX - C	Credit Corp Group	Limited										
04/01/2021	20/04/2021	160.00	4,925.61	4,825.91	(99.70)	4,925.61	4,925.61	0.00	0.00	0.00	0.00	(99.70)
		160.00	4,925.61	4,825.91	(99.70)	4,925.61	4,925.61	0.00	0.00	0.00	0.00	(99.70)
FMG.AX - F	Fortescue Metals	Group Ltd										
26/02/2021	13/04/2021	400.00	9,716.68	8,306.86	(1,409.83)	9,716.68	9,716.68	0.00	0.00	0.00	0.00	(1,409.83)
26/02/2021	13/04/2021	400.00	9,714.67	8,306.86	(1,407.82)	9,714.67	9,714.67	0.00	0.00	0.00	0.00	(1,407.82)
		800.00	19,431.35	16,613.72	(2,817.65)	19,431.35	19,431.35	0.00	0.00	0.00	0.00	(2,817.65)
		4,760.00	48,945.43	41,229.89	(7,715.56)	48,945.43	48,945.43	0.00	0.00	0.00	0.00	(7,715.56)

4,760.00 48,945.43 41,229.89 (7,715.56) 48,945.43 48,945.43 0.00 0.00 0.00 0.00 (7,715.56)

# **Capital Gains Reconciliation Report**

For The Period 01 July 2020 - 30 June 2021

	Total	Discounted	Indexed	Other	Notional
Losses available to offset					
Carried forward from prior losses	0.00				
Carried forward from prior losses - Collectables	0.00				
Current year capital losses	0.00				
Current year capital losses - Collectables	0.00				
Total Losses Available	0.00				
Total Losses Available - Collectables	0.00				
Capital Gains					
Capital gains from disposal of assets	0.00	0.00	0.00	0.00	0.00
Capital gains from disposal of assets - Collectables	0.00	0.00	0.00	0.00	0.00
Capital gains from trust distributions	0.00	0.00	0.00	0.00	0.00
Capital Gains Before Losses applied	0.00	0.00	0.00	0.00	0.00
Losses and discount applied					
Losses applied	0.00	0.00	0.00	0.00	0.00
Losses applied - Collectables	0.00	0.00	0.00	0.00	0.00
Capital gains after losses applied	0.00	0.00	0.00	0.00	0.00
Capital gains after losses applied - Collectables	0.00	0.00	0.00	0.00	0.00
CGT Discount applied	0.00				
CGT Discount applied - Collectables					
CC. Piccean applied Concotables	0.00				

# **Capital Gains Reconciliation Report**

For The Period 01 July 2020 - 30 June 2021

	Total	Discounted	Indexed	Other	Notional
Net Conited Coin					
Net Capital Gain					
Net capital gain	0.00				
Net capital gain - Collectables	0.00				
Total Net Capital Gain (11A)	0.00				
Net Capital Losses Carried Forward to later income					
Net Capital Losses Carried Forward to later income years	0.00				
Net Capital Losses Carried Forward to later income years - Collectables	0.00				
Total Net Capital Losses Carried Forward to later income years (14V)	0.00				

#### <u>Note</u>

Refer to Realised Gains Report for details of Disposals at a Security level

Refer to Distribution Reconciliation Report for Trust Distribution details at a Security level

# **Investment Income Comparison Report**

ALU.AX AI  AX1.AX AG  BOQ.AX BG  CCP.AX CG  FMG.AX FG	Ompanies (Australian) Altium Limited Accent Group Limited Bank Of Queensland Limited. Credit Corp Group Limited Fortescue Metals Group Ltd	Transaction Date  24/09/2020 18/03/2021 26/05/2021 12/03/2021	57.00 160.00 17.00	0.00 24/09/202 68.57 18/03/202 7.29 26/05/202		300.00 2,000.00	45 Day Qualified 300.00 2,000.00	Amount per share/unit	Estimated Income	Estimated Franking*
Shares in Listed Co ALU.AX AI AX1.AX AG BOQ.AX BG CCP.AX CG FMG.AX FG	Altium Limited Accent Group Limited Bank Of Queensland Limited. Credit Corp Group Limited	18/03/2021 26/05/2021	160.00	68.57 18/03/202					57.00	0.00
ALU.AX AI  AX1.AX AG  BOQ.AX BG  CCP.AX CG  FMG.AX FG	Altium Limited Accent Group Limited Bank Of Queensland Limited. Credit Corp Group Limited	18/03/2021 26/05/2021	160.00	68.57 18/03/202					57.00	0.00
AX1.AX AGBOQ.AX BGCCP.AX CGFMG.AX FO	Accent Group Limited  Bank Of Queensland Limited.  Credit Corp Group Limited	18/03/2021 26/05/2021	160.00	68.57 18/03/202					57.00	0.00
BOQ.AX Baccer.AX Carrell FMG.AX For	Bank Of Queensland Limited.  Credit Corp Group Limited	26/05/2021			1 10/03/2021	2,000.00	2 000 00	0.0000		
CCP.AX C	Credit Corp Group Limited		17.00	7.29 26/05/202			2,000.00	0.0800	160.00	68.57
FMG.AX Fo		12/03/2021			1 05/05/2021	100.00	100.00	0.1700	17.00	7.29
	Fortescue Metals Group Ltd		57.60	24.69 12/03/202	01/03/2021	160.00	160.00	0.3600	57.60	24.69
WBC.AX W		24/03/2021	1,176.00	504.00 24/03/202	01/03/2021	800.00	800.00	1.4700	1,176.00	504.00
	Vestpac Banking Corporation	25/06/2021	203.00	87.00 25/06/202	1 13/05/2021	350.00	350.00	0.5800	203.00	87.00
			1,670.60	691.55				2.8500	1,670.60	691.55
Unreconciled										
Shares in Listed Co	ompanies (Australian)									
CBA.AX C	Commonwealth Bank Of Australia.			30/03/202	16/02/2021	90.00	90.00	1.5000	135.00	57.86
CBA.AX C	Commonwealth Bank Of Australia.	09/04/2021	134.30	57.56						
		_	134.30	57.56				1.5000	135.00	57.86
Units in Listed Unit	t Trusts (Australian)									
	/anguard Diversified High Growth ndex Etf			20/04/202	1 01/04/2021	175.00	175.00	2.0099	351.73	10.46
								2.0099	351.73	10.46
Units in Unlisted Ur	nit Trusts (Australian)									
ALPHAUNITTRUS AI	Alpha Bit Unit Trust	30/06/2021	32,875.24							
		-	32,875.24							

34,680.14	749.11	6.3599	2,157.33	759.87
-----------	--------	--------	----------	--------

<sup>\*</sup>Franking credit is estimated using 45 day qualified units. The estimation might not be accurate for preference shares and hedging arrangements.

# Members Summary As at 30 June 2021

		Increa	ses			Decreases						
Opening Balances	Contributions	Transfers In	Net Earnings	Insurance Proceeds	Pensions Paid	Contributions Tax	Taxes Paid	Benefits Paid/ Transfers Out	Insurance Premiums	Member Expenses	Closing Balance	
Frank Herbert Sc	chuffelen (Age: 75)											
SCHFRA00001A	- Accumulation											
	125,000.00					3,750.00		121,250.00				
SCHFRA00002P	- Account Based Pe	nsion - Tax Free: 7	<b>7</b> 0.56%									
400,916.58			71,906.04		10,020.00		(71.49)				462,874.11	
SCHFRA00032P	- Account Based Pe	nsion 2 - Tax Free	: 87.95%									
226,949.94			40,697.29		5,670.00		(40.46)				262,017.69	
SCHFRA00118P	- Account Based Pe	nsion 3 - Tax Free	: 82.47%									
121,313.65			21,752.55		3,575.00		(21.63)				139,512.83	
SCHFRA00166P	- Account Based Pe	nsion 4 - Tax Free	: 82.47%									
		121,250.00	21,720.14				(21.63)				142,991.77	
749,180.17	125,000.00	121,250.00	156,076.02		19,265.00	3,750.00	(155.21)	121,250.00			1,007,396.40	
Gillian Mary Sch	uffelen (Age: 72)											
SCHGIL00001A -	Accumulation											
	125,000.00					3,750.00		121,250.00				
SCHGIL00002P -	Account Based Per	nsion - Tax Free: 7	4.35%									
478,663.22			85,880.56		11,970.00		(85.35)				552,659.13	

# Alpha Bit Super Fund Members Summary As at 30 June 2021

		Increa	ses		Decreases						
Opening Balances	Contributions	Transfers In	Net Earnings	Insurance Proceeds	Pensions Paid	Contributions Tax	Taxes Paid	Benefits Paid/ Transfers Out	Insurance Premiums	Member Expenses	Closing Balance
SCHGIL00035P -	Account Based Pen	sion 2 - Tax Free:	96.08%								
207,749.04			37,243.98		5,190.00		(37.03)				239,840.05
SCHGIL00122P -	Account Based Pen	sion 3 - Tax Free:	82.47%								
121,313.63			21,752.55		3,575.00		(21.63)				139,512.81
SCHGIL00170P -	Account Based Pen	sion 4 - Tax Free:	82.47%								
		121,250.00	21,720.14				(21.63)				142,991.77
807,725.89	125,000.00	121,250.00	166,597.23		20,735.00	3,750.00	(165.64)	121,250.00			1,075,003.76
1,556,906.06	250,000.00	242,500.00	322,673.25		40,000.00	7,500.00	(320.85)	242,500.00			2,082,400.16

## **Members Statement**

Frank Herbert Schuffelen Unit 802 6 Oxley Avenue Woody Point, Queensland, 4019, Australia

Your Details

Date of Birth: Provided
Age: 75
Tax File Number: Provided
Date Joined Fund: 10/11/2015

Service Period Start Date:

Date Left Fund:

Member Code: SCHFRA00001A
Account Start Date: 10/11/2015

Account Phase: Accumulation Phase

Account Description: Accumulation

Nominated Beneficiaries

N/A

Vested Benefits

Total Death Benefit

#### Your Balance

#### **Total Benefits**

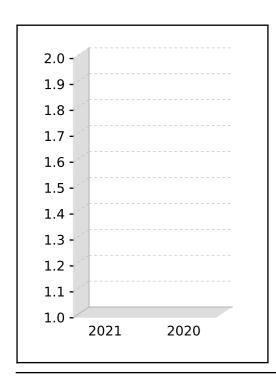
#### **Preservation Components**

Preserved

Unrestricted Non Preserved Restricted Non Preserved

#### Tax Components

Tax Free Taxable



#### Your Detailed Account Summary

This Year

Opening balance at 01/07/2020

Increases to Member account during the period

Employer Contributions 173.52
Personal Contributions (Concessional) 24,826.48
Personal Contributions (Non Concessional) 100,000.00

Government Co-Contributions

Other Contributions

Proceeds of Insurance Policies

Transfers In
Net Earnings
Internal Transfer In

Decreases to Member account during the period

Pensions Paid

Contributions Tax 3,750.00

Income Tax

No TFN Excess Contributions Tax

Excess Contributions Tax
Refund Excess Contributions

Division 293 Tax

Insurance Policy Premiums Paid

Management Fees Member Expenses

Benefits Paid/Transfers Out

Superannuation Surcharge Tax

Internal Transfer Out 121,250.00

Closing balance at 30/06/2021 0.00

## **Members Statement**

Frank Herbert Schuffelen Unit 802 6 Oxley Avenue Woody Point, Queensland, 4019, Australia

Your Details

Date of Birth: Provided
Age: 75
Tax File Number: Provided
Date Joined Fund: 10/11/2015

Service Period Start Date:

Date Left Fund:

Member Code: SCHFRA00002P

Account Start Date: 01/07/2018

Account Phase: Retirement Phase

Account Description: Account Based Pension

Nominated Beneficiaries

Gillian Mary Schuffelen

Vested Benefits

Total Death Benefit

462,874.11

462,874.11

Your Balance

Total Benefits 462,874.11

**Preservation Components** 

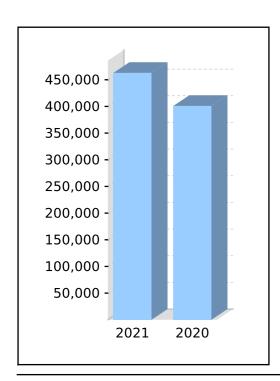
Preserved

Unrestricted Non Preserved 462,874.11

Restricted Non Preserved

Tax Components

Tax Free (70.56%) 326,610.29 Taxable 136,263.82



#### Your Detailed Account Summary

This Year 400,916.58

Opening balance at 01/07/2020

<u>Increases to Member account during the period</u> Employer Contributions

Personal Contributions (Concessional)

Personal Contributions (Non Concessional)

Government Co-Contributions

Other Contributions

Proceeds of Insurance Policies

Transfers In

Net Earnings 71,906.04

Internal Transfer In

Decreases to Member account during the period

Pensions Paid 10,020.00

Contributions Tax

Income Tax (71.49)

No TFN Excess Contributions Tax

Excess Contributions Tax

Refund Excess Contributions

Division 293 Tax

Insurance Policy Premiums Paid

Management Fees

Member Expenses

Benefits Paid/Transfers Out

Superannuation Surcharge Tax

Internal Transfer Out

Closing balance at 30/06/2021 462,874.11

## **Members Statement**

Frank Herbert Schuffelen Unit 802 6 Oxley Avenue Woody Point, Queensland, 4019, Australia

Your Details

Date of Birth: Provided
Age: 75
Tax File Number: Provided
Date Joined Fund: 10/11/2015

Service Period Start Date:

Date Left Fund:

Member Code: SCHFRA00032P

Account Start Date: 01/07/2019

Account Phase: Retirement Phase

Account Description: Account Based Pension 2

Nominated Beneficiaries Gillian Mary Schuffelen

Vested Benefits 262,017.69
Total Death Benefit 262,017.69

Your Balance

Total Benefits 262,017.69

**Preservation Components** 

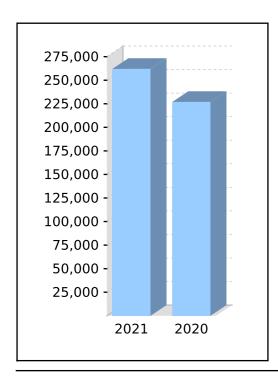
Preserved

Unrestricted Non Preserved 262,017.69

Restricted Non Preserved

Tax Components

Tax Free (87.95%) 230,442.95 Taxable 31,574.74



#### Your Detailed Account Summary

This Year
Opening balance at 01/07/2020 226,949.94

Increases to Member account during the period

**Employer Contributions** 

Personal Contributions (Concessional)
Personal Contributions (Non Concessional)

Government Co-Contributions

Other Contributions

Proceeds of Insurance Policies

Transfers In

Net Earnings 40,697.29

Internal Transfer In

Decreases to Member account during the period

Pensions Paid 5,670.00

Contributions Tax

Income Tax (40.46)

No TFN Excess Contributions Tax

Excess Contributions Tax

Refund Excess Contributions

Division 293 Tax

Insurance Policy Premiums Paid

Management Fees

Member Expenses

Benefits Paid/Transfers Out

Superannuation Surcharge Tax

Internal Transfer Out

Closing balance at 30/06/2021 262,017.69

# **Members Statement**

Frank Herbert Schuffelen Unit 802 6 Oxley Avenue Woody Point, Queensland, 4019, Australia

Your Details

Date of Birth: Provided
Age: 75
Tax File Number: Provided
Date Joined Fund: 10/11/2015

Service Period Start Date:

Date Left Fund:

Member Code: SCHFRA00118P

Account Start Date: 26/06/2020

Account Phase: Retirement Phase

Account Description: Account Based Pension 3

Nominated Beneficiaries

Gillian Mary Schuffelen

Vested Benefits

Total Death Benefit

139,512.83 139,512.83

Your Balance

Total Benefits 139,512.83

**Preservation Components** 

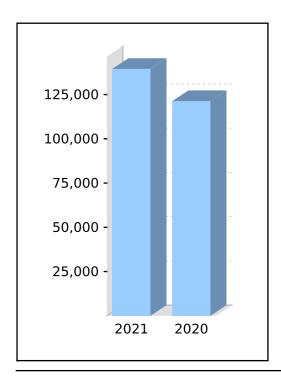
Preserved

Unrestricted Non Preserved 139,512.83

Restricted Non Preserved

Tax Components

Tax Free (82.47%) 115,060.28 Taxable 24,452.55



#### Your Detailed Account Summary

This Year 121,313.65

Opening balance at 01/07/2020

Increases to Member account during the period

**Employer Contributions** 

Personal Contributions (Concessional)

Personal Contributions (Non Concessional)

Government Co-Contributions

Other Contributions

Proceeds of Insurance Policies

Transfers In

Net Earnings 21,752.55

Internal Transfer In

Decreases to Member account during the period

Pensions Paid 3,575.00

Contributions Tax

Income Tax (21.63)

No TFN Excess Contributions Tax

Excess Contributions Tax

Refund Excess Contributions

Division 293 Tax

Insurance Policy Premiums Paid

Management Fees

Member Expenses

Benefits Paid/Transfers Out

Superannuation Surcharge Tax

Internal Transfer Out

Closing balance at 30/06/2021 139,512.83

# **Members Statement**

Frank Herbert Schuffelen Unit 802 6 Oxley Avenue Woody Point, Queensland, 4019, Australia

Your Details

Date of Birth: Provided
Age: 75
Tax File Number: Provided
Date Joined Fund: 10/11/2015

Service Period Start Date:

Date Left Fund:

Member Code: SCHFRA00166P

Account Start Date: 30/08/2020

Account Phase: Retirement Phase

Account Description: Account Based Pension 4

Nominated Beneficiaries

Gillian Mary Schuffelen

Vested Benefits

Total Death Benefit

142,991.77

l Death Benefit 142,991.77

Your Balance

Total Benefits 142,991.77

**Preservation Components** 

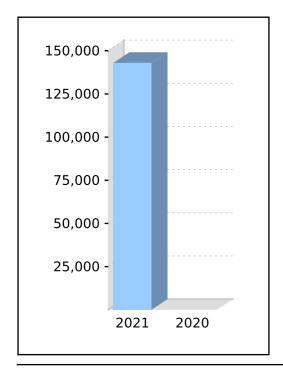
Preserved

Unrestricted Non Preserved 142,991.77

Restricted Non Preserved

Tax Components

Tax Free (82.47%) 117,930.44 Taxable 25,061.33



#### Your Detailed Account Summary

This Year

142,991.77

Opening balance at 01/07/2020

Increases to Member account during the period

**Employer Contributions** 

Personal Contributions (Concessional)

Personal Contributions (Non Concessional)

Government Co-Contributions

Other Contributions

Proceeds of Insurance Policies

Transfers In

Net Earnings21,720.14Internal Transfer In121,250.00

Decreases to Member account during the period

Pensions Paid Contributions Tax

Income Tax (21.63)

No TFN Excess Contributions Tax

Excess Contributions Tax
Refund Excess Contributions

Division 293 Tax

Insurance Policy Premiums Paid

Management Fees

Member Expenses

Benefits Paid/Transfers Out Superannuation Surcharge Tax

Internal Transfer Out

Closing balance at 30/06/2021

# **Members Statement**

Gillian Mary Schuffelen Unit 802 6 Oxley Avenue Woody Point, Queensland, 4019, Australia

Your Details

Date of Birth: Provided
Age: 72
Tax File Number: Provided
Date Joined Fund: 10/11/2015

Service Period Start Date:

Date Left Fund:

Member Code: SCHGIL00001A
Account Start Date: 10/11/2015

Account Phase: Accumulation Phase

Account Description: Accumulation

Nominated Beneficiaries

Vested Benefits

Total Death Benefit

#### Your Balance

#### **Total Benefits**

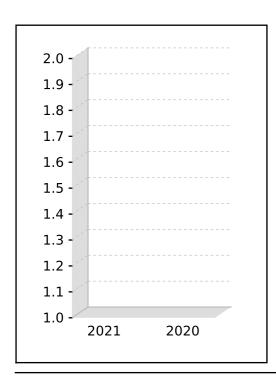
#### **Preservation Components**

Preserved

Unrestricted Non Preserved Restricted Non Preserved

#### Tax Components

Tax Free Taxable



#### Your Detailed Account Summary

This Year

Opening balance at 01/07/2020

Increases to Member account during the period

Employer Contributions 86.76
Personal Contributions (Concessional) 24,913.24
Personal Contributions (Non Concessional) 100,000.00

N/A

Government Co-Contributions

Other Contributions

Proceeds of Insurance Policies

Transfers In
Net Earnings
Internal Transfer In

Decreases to Member account during the period

Pensions Paid

Contributions Tax 3,750.00

Income Tax

No TFN Excess Contributions Tax

Excess Contributions Tax
Refund Excess Contributions

Division 293 Tax

Insurance Policy Premiums Paid

Management Fees Member Expenses

Benefits Paid/Transfers Out

Superannuation Surcharge Tax

Internal Transfer Out 121,250.00

Closing balance at 30/06/2021 0.00

# **Members Statement**

Gillian Mary Schuffelen Unit 802 6 Oxley Avenue Woody Point, Queensland, 4019, Australia

Your Details

Date of Birth: Provided
Age: 72
Tax File Number: Provided
Date Joined Fund: 10/11/2015

Service Period Start Date:

Date Left Fund:

Member Code: SCHGIL00002P

Account Start Date: 01/07/2018

Account Phase: Retirement Phase

Account Description: Account Based Pension

Nominated Beneficiaries

Frank Herbert Schuffelen

Vested Benefits

Total Death Benefit

552,659.13

552,659.13

Your Balance

Total Benefits 552,659.13

**Preservation Components** 

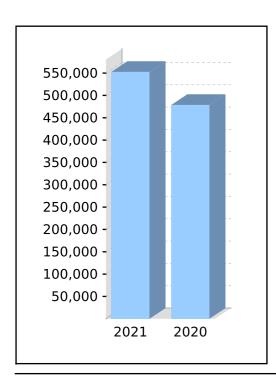
Preserved

Unrestricted Non Preserved 552,659.13

Restricted Non Preserved

**Tax Components** 

Tax Free (74.35%) 410,885.07 Taxable 141,774.06



#### Your Detailed Account Summary

This Year 478,663.22

Opening balance at 01/07/2020

**Employer Contributions** 

Personal Contributions (Concessional)

Increases to Member account during the period

Personal Contributions (Non Concessional)

Government Co-Contributions

Other Contributions

Proceeds of Insurance Policies

Transfers In

Net Earnings 85,880.56

Internal Transfer In

Decreases to Member account during the period

Pensions Paid 11,970.00

Contributions Tax

Income Tax (85.35)

No TFN Excess Contributions Tax

Excess Contributions Tax

Refund Excess Contributions

Division 293 Tax

Insurance Policy Premiums Paid

Management Fees

Member Expenses

Benefits Paid/Transfers Out

Superannuation Surcharge Tax

Internal Transfer Out

Closing balance at 30/06/2021 552,659.13

# **Members Statement**

Gillian Mary Schuffelen Unit 802 6 Oxley Avenue Woody Point, Queensland, 4019, Australia

Your Details

Date of Birth:

Age:
72

Tax File Number:
Provided

Provided

Date Joined Fund:
10/11/2015

Service Period Start Date:

Date Left Fund:

Member Code: SCHGIL00035P

Account Start Date: 01/07/2019

Account Phase: Retirement Phase

Account Description: Account Based Pension 2

Nominated Beneficiaries

Frank Herbert Schuffelen

Vested Benefits 239,840.05
Total Death Benefit 239,840.05

Your Balance

Total Benefits 239,840.05

**Preservation Components** 

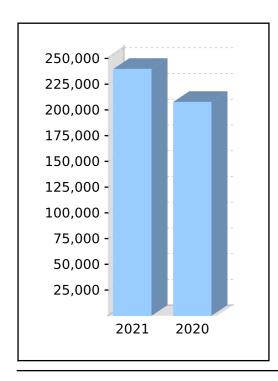
Preserved

Unrestricted Non Preserved 239,840.05

Restricted Non Preserved

Tax Components

Tax Free (96.08%) 230,443.05 Taxable 9,397.00



#### Your Detailed Account Summary

This Year
Opening balance at 01/07/2020 207,749.04

Increases to Member account during the period

**Employer Contributions** 

Personal Contributions (Concessional)
Personal Contributions (Non Concessional)

Government Co-Contributions

Other Contributions

Proceeds of Insurance Policies

Transfers In

Net Earnings 37,243.98

Internal Transfer In

Decreases to Member account during the period

Pensions Paid 5,190.00

Contributions Tax

Income Tax (37.03)

No TFN Excess Contributions Tax

Excess Contributions Tax
Refund Excess Contributions

Division 293 Tax

Insurance Policy Premiums Paid

Management Fees

Member Expenses

Benefits Paid/Transfers Out Superannuation Surcharge Tax

Internal Transfer Out

Closing balance at 30/06/2021 239,840.05

# **Members Statement**

Gillian Mary Schuffelen Unit 802 6 Oxley Avenue Woody Point, Queensland, 4019, Australia

Your Details

Date of Birth: Provided 72 Age: Provided Tax File Number: Date Joined Fund: 10/11/2015

Service Period Start Date:

Date Left Fund:

Member Code: SCHGIL00122P Account Start Date: 26/06/2020 Account Phase: Retirement Phase Account Based Pension 3 Nominated Beneficiaries Frank Herbert Schuffelen

Vested Benefits 139,512.81 **Total Death Benefit** 139,512.81

Your Balance

Account Description:

**Total Benefits** 139,512.81

**Preservation Components** 

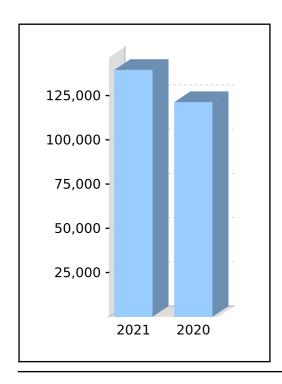
Preserved

Unrestricted Non Preserved 139,512.81

Restricted Non Preserved

Tax Components

Tax Free (82.47%) 115,060.25 Taxable 24,452.56



#### Your Detailed Account Summary

This Year Opening balance at 01/07/2020 121,313.63

Increases to Member account during the period

**Employer Contributions** 

Personal Contributions (Concessional) Personal Contributions (Non Concessional)

**Government Co-Contributions** 

Other Contributions

Proceeds of Insurance Policies

Transfers In

**Net Earnings** 21,752.55

Internal Transfer In

Decreases to Member account during the period

Pensions Paid 3,575.00

Contributions Tax

Income Tax (21.63)

No TFN Excess Contributions Tax

**Excess Contributions Tax** Refund Excess Contributions

Division 293 Tax

Insurance Policy Premiums Paid

Management Fees

Member Expenses

Benefits Paid/Transfers Out Superannuation Surcharge Tax

Internal Transfer Out

Closing balance at 30/06/2021 139,512.81

# **Members Statement**

Gillian Mary Schuffelen Unit 802 6 Oxley Avenue Woody Point, Queensland, 4019, Australia

Your Details

Date of Birth: Provided 72 Age: Provided Tax File Number: Date Joined Fund: 10/11/2015

Service Period Start Date:

Date Left Fund:

Member Code: SCHGIL00170P Account Start Date: 30/08/2020 Account Phase: Retirement Phase Account Based Pension 4 Account Description:

Nominated Beneficiaries

Frank Herbert Schuffelen

Vested Benefits **Total Death Benefit**  142,991.77 142,991.77

Your Balance

**Total Benefits** 142,991.77

**Preservation Components** 

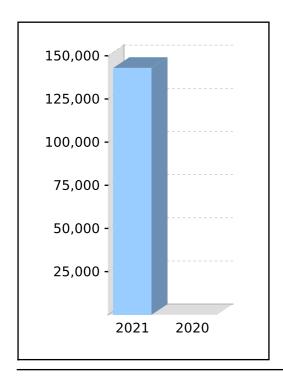
Preserved

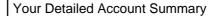
Unrestricted Non Preserved 142,991.77

Restricted Non Preserved

Tax Components

Tax Free (82.47%) 117,930.44 Taxable 25,061.33





This Year

Opening balance at 01/07/2020

Increases to Member account during the period

**Employer Contributions** 

Personal Contributions (Concessional) Personal Contributions (Non Concessional)

**Government Co-Contributions** 

Other Contributions

Proceeds of Insurance Policies

Transfers In

Net Earnings 21,720.14 Internal Transfer In 121,250.00

Decreases to Member account during the period

Pensions Paid Contributions Tax

Income Tax (21.63)

No TFN Excess Contributions Tax

**Excess Contributions Tax** Refund Excess Contributions

Division 293 Tax

Insurance Policy Premiums Paid

Management Fees Member Expenses

Benefits Paid/Transfers Out Superannuation Surcharge Tax

Internal Transfer Out

Closing balance at 30/06/2021 142,991.77

# **Pension Summary**

As at 30 June 2021

Member Name: Schuffelen, Frank

**Member Age:** 74\* (Date of Birth: Provided)

Member Code	Pension Type	Pension Start Date	Tax Free	Min / PF	Minimum	Maximum	Gross Pension Payments	PAYG	Net Pension Payment	Amount to reach Minimum
SCHFRA 00002P	Account Based Pension	01/07/2018	70.56%	2.50%	\$10,020.00*	N/A	\$10,020.00	\$0.00	\$10,020.00	\$0.00
COVID-19 50%	% reduction has be	een applied to the r	minimum pens	sion amount.						
SCHFRA 00032P	Account Based Pension	01/07/2019	87.95%	2.50%	\$5,670.00*	N/A	\$5,670.00	\$0.00	\$5,670.00	\$0.00
COVID-19 50%	% reduction has be	een applied to the i	minimum pens	sion amount.					·	
SCHFRA 00118P	Account Based Pension	26/06/2020	82.47%	2.50%	\$3,030.00*	N/A	\$3,575.00	\$0.00	\$3,575.00	NIL

SCHFRA	Account	30/08/2020	82.47%	2.50%	\$2,530.00*	N/A	\$0.00	\$0.00	\$0.00	\$2,530.00
00166P	Based									
	Pension									

\*COVID-19 50% reduction has been applied to the minimum pension amount.

	\$21,250.00	\$0.00	\$19,265.00	\$0.00	\$19,265.00	\$2,530.00
--	-------------	--------	-------------	--------	-------------	------------

Member Name: Schuffelen, Gillian

**Member Age:** 71\* (Date of Birth: Provided)

Member Code	Pension Type	Pension Start Date	Tax Free	Min / PF	Minimum	Maximum	Gross Pension Payments	PAYG	Net Pension Payment	Amount to reach Minimum
SCHGIL0 0002P	Account Based Pension	01/07/2018	74.35%	2.50%	\$11,970.00*	N/A	\$11,970.00	\$0.00	\$11,970.00	\$0.00

<sup>\*</sup>COVID-19 50% reduction has been applied to the minimum pension amount.

# Alpha Bit Super Fund Pension Summary As at 30 June 2021

SCHGIL0	Account	01/07/2019	96.08%	2.50%	\$5,190.00*	N/A	\$5,190.00	\$0.00	\$5,190.00	\$0.00
0035P	Based									
	Pension									
COVID-19 509	% reduction has b	peen applied to the	minimum pens	sion amount.						·
SCHGIL0	Account	26/06/2020	82.47%	2.50%	\$3,030.00*	N/A	\$3,575.00	\$0.00	\$3,575.00	NIL
0122P	Based	20,00,2020	02.77	2.5070	ψ5,550.00	1 47, 1	ψο,οτο.οο	ψ3.30	ψ5,575.00	1412
•	Pension									
COVID-19 509		peen applied to the	minimum pens	sion amount.						
		30/08/2020	82.47%	sion amount.	\$2,530.00*	N/A	\$0.00	\$0.00	\$0.00	\$2,530.00
SCHGIL0 0170P	Account Based Pension		82.47%	2.50%	\$2,530.00*	N/A	\$0.00	\$0.00	\$0.00	\$2,530.00
SCHGIL0 0170P	Account Based Pension	30/08/2020	82.47%	2.50%	\$2,530.00* \$22,720.00	N/A \$0.00	\$0.00	\$0.00	\$0.00 \$20,735.00	\$2,530.00 \$2,530.00
SCHGIL0 0170P	Account Based Pension	30/08/2020	82.47%	2.50%						

<sup>\*</sup>Age as at 01/07/2020 or pension start date for new pensions.

# **Statement of Taxable Income**

For the year ended 30 June 2021

	2021
	\$
Benefits accrued as a result of operations	531,924.14
Less	
Increase in MV of investments	290,169.82
Exempt current pension income	42,676.00
Realised Accounting Capital Gains	(7,715.55)
Accounting Trust Distributions	32,875.24
Non Taxable Contributions	200,000.00
	558,005.51
Add	
SMSF non deductible expenses	320.00
Pension Payments	40,000.00
Franking Credits	749.11
Taxable Trust Distributions	32,875.24
	73,944.35
SMSF Annual Return Rounding	(1.98)
Taxable Income or Loss	47,861.00
Income Tax on Taxable Income or Loss	7,179.15
Less	
Franking Credits	749.11
CURRENT TAX OR REFUND	6,430.04
Supervisory Levy	259.00
Income Tax Instalments Paid	(4,928.00)
AMOUNT DUE OR REFUNDABLE	1,761.04

<sup>\*</sup> Distribution tax components review process has not been completed for the financial year.

# **Create Entries Report**

For the period 30 August 2020 to 30 June 2021

Create Entries Financial Year Summary 01 July 2020 - 30 June 2021	
Total Profit	Amount
Income	574,383.14
Less Expense	42,459.00
Total Profit	531,924.14
Tax Summary	Amount
Fund Tax Rate	15.00 %
Total Profit	531,924.14
Less Permanent Differences	290,169.82
Less Timing Differences	0.00
Less Exempt Pension Income	42,676.00
Less Other Non Taxable Income	160,000.00
Less LIC Deductions	0.00
Add SMSF Non Deductible Expenses	320.00
Add Other Non Deductible Expenses	0.00
Add Total Franking/Foreign/TFN/FRW Credits	749.11
Less Realised Accounting Capital Gains	(7,715.55)
Less Accounting Trust Distributions	32,875.24
Add Taxable Trust Distributions	32,875.24
Less Tax Losses Deducted	0.00
Add SMSF Annual Return Rounding	(1.98)
Taxable Income	47,861.00
Income Tax on Taxable Income or Loss	7,179.15
Profit/(Loss) Available for Allocation	Amount
Total Available Profit	321,924.14
Franking Credits	749.11
TFN Credits	0.00
Foreign Credits	0.00
FRW Credits	0.00
Total	322,673.25
Income Tax Expense Available for Allocation	Amount
Income Tax on Taxable Income or Loss	7,179.15
Member Specific Income Tax	(7,500.00)
Total Income Tax Expense Allocation	(320.85)
Calculation of Non Deductible Expense Percentage(s)	Amount

General Expense Calculation	
Total Member Contributions	250,000.
Gross Interest	7,248.
Unfranked Dividend	57.
Franked Dividend	1,747.
Dividend Franking Credit	749.
Gross Trust Distributions	32,875.
Less exempt pension income	42,676.
Total Assessable Income (A)	250,000.
Total Assessable Income	250,000.
Exempt Pension Income	42,676.
Total Income (B)	292,676.
Non Deductible Gen Exp% = 1-(A/B)	
Non Deductible General Expense Percentage	14.58
Investment Expense Calculation	
Gross Interest	7,248.
Unfranked Dividend	57
Franked Dividend	1,747
Dividend Franking Credit	749
Gross Trust Distributions	32,875
Total Investment Income (B)	42,676.
Less Non-Assessable Investment Income	42,676
Total Investment Assessable Income (A)	0
Non Deductible Inv Exp% = 1-(A/B)	
Non-Deductible Investment Expense Percentage	100.000

# Final Segment 1 from 30 August 2020 to 30 June 2021

#### 

Total Profit Income		Amount
		573,967.14
Less Expense		42,459.00
Total Profit		
i otai Profit		531,508.14
Create Entries Summary		Amount
Fund Tax Rate		15.00 %
Total Profit		531,508.14
Less Permanent Differences		289,753.82
Less Timing Differences		0.00
Less Exempt Pension Income		42,677.98
Less Other Non Taxable Income		160,000.00
Add SMSF Non Deductible Expenses		320.78
Add Other Non Deductible Expenses		0.00
Add Total Franking/Foreign/TFN/FRW Cred	dits	749.11
Less Realised Accounting Capital Gains		(7,715.55)
Less Accounting Trust Distributions		32,875.24
Add Taxable Trust Distributions		32,875.24
Less Tax Losses Deducted		0.00
Add Taxable Income Adjustment		(0.78)
Taxable Income		47,861.00
Income Tax on Taxable Income or Loss		7,179.15
Member Weighted Balance Summary	Weighting%	Amount
Frank Schuffelen(SCHFRA00001A)	0.00	0.00
Frank Schuffelen(SCHFRA00002P)	22.28	400,563.77
Frank Schuffelen(SCHFRA00032P)	12.61	226,750.33
Frank Schuffelen(SCHFRA00118P)	6.74	121,181.96
Frank Schuffelen(SCHFRA00166P)	6.74	121,250.00
	0.00	0.00
Gillian Schuffelen(SCHGIL00001A)		
Gillian Schuffelen(SCHGIL00001A) Gillian Schuffelen(SCHGIL00002P)	26.61	478,241.70
	26.61 11.54	
Gillian Schuffelen(SCHGIL00002P)		478,241.70
Gillian Schuffelen(SCHGIL00002P) Gillian Schuffelen(SCHGIL00035P)	11.54	478,241.70 207,566.30
Gillian Schuffelen(SCHGIL00002P) Gillian Schuffelen(SCHGIL00035P) Gillian Schuffelen(SCHGIL00122P)	11.54 6.74	478,241.70 207,566.30 121,181.94
Gillian Schuffelen(SCHGIL00002P) Gillian Schuffelen(SCHGIL00035P) Gillian Schuffelen(SCHGIL00122P) Gillian Schuffelen(SCHGIL00170P)	11.54 6.74	478,241.70 207,566.30 121,181.94
Gillian Schuffelen(SCHGIL00002P) Gillian Schuffelen(SCHGIL00035P) Gillian Schuffelen(SCHGIL00122P) Gillian Schuffelen(SCHGIL00170P)  Profit/(Loss) Available for Allocation	11.54 6.74	478,241.70 207,566.30 121,181.94 121,250.00
Gillian Schuffelen(SCHGIL00002P) Gillian Schuffelen(SCHGIL00035P) Gillian Schuffelen(SCHGIL00122P) Gillian Schuffelen(SCHGIL00170P)  Profit/(Loss) Available for Allocation Total Available Profit	11.54 6.74	478,241.70 207,566.30 121,181.94 121,250.00
Gillian Schuffelen(SCHGIL00002P) Gillian Schuffelen(SCHGIL00035P) Gillian Schuffelen(SCHGIL00122P) Gillian Schuffelen(SCHGIL00170P)  Profit/(Loss) Available for Allocation Total Available Profit Franking Credits	11.54 6.74	478,241.70 207,566.30 121,181.94 121,250.00 321,508.14 749.11
Gillian Schuffelen(SCHGIL00002P) Gillian Schuffelen(SCHGIL00035P) Gillian Schuffelen(SCHGIL00122P) Gillian Schuffelen(SCHGIL00170P)  Profit/(Loss) Available for Allocation Total Available Profit Franking Credits TFN Credits	11.54 6.74	478,241.70 207,566.30 121,181.94 121,250.00 321,508.14 749.11 0.00
Gillian Schuffelen(SCHGIL00002P) Gillian Schuffelen(SCHGIL00035P) Gillian Schuffelen(SCHGIL00122P) Gillian Schuffelen(SCHGIL00170P)  Profit/(Loss) Available for Allocation  Total Available Profit Franking Credits  TFN Credits  FRW Credits	11.54 6.74	478,241.70 207,566.30 121,181.94 121,250.00 321,508.14 749.11 0.00 0.00
Gillian Schuffelen(SCHGIL00002P) Gillian Schuffelen(SCHGIL00035P) Gillian Schuffelen(SCHGIL00122P) Gillian Schuffelen(SCHGIL00170P)  Profit/(Loss) Available for Allocation Total Available Profit Franking Credits TFN Credits FRW Credits Total	11.54 6.74 6.74	478,241.70 207,566.30 121,181.94 121,250.00  321,508.14 749.11 0.00 0.00  322,257.25

Allocation	to Members		Weighting%		Amount
Fran	nk Schuffelen(	SCHFRA00032P)	12.61		40,636.64
Fran	nk Schuffelen(	SCHFRA00118P)	6.74		21,720.14
Fran	nk Schuffelen(	SCHFRA00166P)	6.74		21,720.14
Gilli	an Schuffelen(	(SCHGIL00001A)	0.00		0.00
Gilli	an Schuffelen(	(SCHGIL00002P)	26.61		85,752.64
Gilli	an Schuffelen(	(SCHGIL00035P)	11.54		37,188.49
Gilli	an Schuffelen(	(SCHGIL00122P)	6.74		21,720.14
Gilli	an Schuffelen(	(SCHGIL00170P)	6.74		21,720.14
Accumulation	Weighted Bal	lance Summary	Weighting%		Amount
Fran	nk Schuffelen(	SCHFRA00001A)	0.00		0.00
Fran	nk Schuffelen(	SCHFRA00002P)	22.28		400,563.77
Fran	nk Schuffelen(	SCHFRA00032P)	12.61		226,750.33
Fran	nk Schuffelen(	SCHFRA00118P)	6.75		121,181.96
Fran	nk Schuffelen(	SCHFRA00166P)	6.74		121,250.00
Gilli	an Schuffelen(	(SCHGIL00001A)	0.00		0.00
Gilli	an Schuffelen(	(SCHGIL00002P)	26.60		478,241.70
Gilli	an Schuffelen(	(SCHGIL00035P)	11.54		207,566.30
Gilli	an Schuffelen(	(SCHGIL00122P)	6.74		121,181.94
Gilli	an Schuffelen(	(SCHGIL00170P)	6.74		121,250.00
Income Tax Ex	cpense Availa	ble for Allocation			Amount
Inco	me Tax on Ta	xable Income or Loss			7,179.15
Mer	nber Specific I	ncome Tax			(7,500.00)
Tota	al Income Tax	Expense Allocation			(320.85)
Allocation	to Members		Weighting%		Amount
		SCHFRA00001A)	<b>Weighting%</b> 0.00		
Fran	nk Schuffelen(	SCHFRA00001A) SCHFRA00002P)			Amount
Frar Frar	nk Schuffelen(s nk Schuffelen(s	•	0.00		Amount
Frar Frar Frar	nk Schuffelen(S nk Schuffelen(S nk Schuffelen(S	SCHFRA00002P)	0.00 22.28		Amount 0.00 (71.49)
Frar Frar Frar Frar	nk Schuffelen(S nk Schuffelen(S nk Schuffelen(S nk Schuffelen(S	SCHFRA00002P) SCHFRA00032P)	0.00 22.28 12.61		Amount 0.00 (71.49) (40.46)
Frar Frar Frar Frar Frar	nk Schuffelen(\$ nk Schuffelen(\$ nk Schuffelen(\$ nk Schuffelen(\$ nk Schuffelen(\$	SCHFRA00002P) SCHFRA00032P) SCHFRA00118P)	0.00 22.28 12.61 6.75		Amount 0.00 (71.49) (40.46) (21.63)
Fran Fran Fran Fran Gilli	nk Schuffelen(S nk Schuffelen(S nk Schuffelen(S nk Schuffelen(S nk Schuffelen(S an Schuffelen(S	SCHFRA00002P) SCHFRA00032P) SCHFRA00118P) SCHFRA00166P)	0.00 22.28 12.61 6.75 6.74		Amount 0.00 (71.49) (40.46) (21.63)
Frar Frar Frar Frar Gilli Gilli	nk Schuffelen(S nk Schuffelen(S nk Schuffelen(S nk Schuffelen(S nk Schuffelen(S an Schuffelen(	SCHFRA00002P) SCHFRA00032P) SCHFRA00118P) SCHFRA00166P) (SCHGIL00001A)	0.00 22.28 12.61 6.75 6.74 0.00		Amount 0.00 (71.49) (40.46) (21.63) (21.63)
Fran Fran Fran Fran Gilli Gilli Gilli	nk Schuffelen(S nk Schuffelen(S nk Schuffelen(S nk Schuffelen(S an Schuffelen( an Schuffelen( an Schuffelen(	SCHFRA00002P) SCHFRA00032P) SCHFRA00118P) SCHFRA00166P) (SCHGIL00001A) (SCHGIL00002P)	0.00 22.28 12.61 6.75 6.74 0.00 26.60		Amount 0.00 (71.49) (40.46) (21.63) (21.63) 0.00 (85.35)
Fran Fran Fran Fran Gilli Gilli Gilli	nk Schuffelen(s nk Schuffelen(s nk Schuffelen(s nk Schuffelen(s nk Schuffelen(s an Schuffelen( an Schuffelen( an Schuffelen(	SCHFRA00002P) SCHFRA00032P) SCHFRA00118P) SCHFRA00166P) (SCHGIL00001A) (SCHGIL00002P) (SCHGIL00035P)	0.00 22.28 12.61 6.75 6.74 0.00 26.60 11.54		Amount 0.00 (71.49) (40.46) (21.63) (21.63) 0.00 (85.35) (37.03)
Fran Fran Fran Fran Gilli Gilli Gilli	nk Schuffelen(s nk Schuffelen(s nk Schuffelen(s nk Schuffelen(s nk Schuffelen(s an Schuffelen( an Schuffelen( an Schuffelen(	SCHFRA00002P) SCHFRA00032P) SCHFRA00118P) SCHFRA00166P) (SCHGIL00001A) (SCHGIL00002P) (SCHGIL00035P) (SCHGIL00122P)	0.00 22.28 12.61 6.75 6.74 0.00 26.60 11.54 6.74		Amount 0.00 (71.49) (40.46) (21.63) (21.63) 0.00 (85.35) (37.03) (21.63)
Fran Fran Fran Fran Gilli Gilli Gilli Gilli	nk Schuffelen(S nk Schuffelen(S nk Schuffelen(S nk Schuffelen(S an Schuffelen( an Schuffelen( an Schuffelen( an Schuffelen( an Schuffelen(	SCHFRA00002P) SCHFRA00032P) SCHFRA00118P) SCHFRA00166P) (SCHGIL00001A) (SCHGIL00002P) (SCHGIL00035P) (SCHGIL00122P)	0.00 22.28 12.61 6.75 6.74 0.00 26.60 11.54 6.74		Amount 0.00 (71.49) (40.46) (21.63) (21.63) 0.00 (85.35) (37.03) (21.63)
Fran Fran Fran Fran Gilli Gilli Gilli Gilli	nk Schuffelen(S nk Schuffelen(S nk Schuffelen(S nk Schuffelen(S an Schuffelen( an Schuffelen( an Schuffelen( an Schuffelen( an Schuffelen( an Schuffelen(	SCHFRA00002P) SCHFRA00032P) SCHFRA00118P) SCHFRA00166P) (SCHGIL00001A) (SCHGIL00002P) (SCHGIL00035P) (SCHGIL00122P) (SCHGIL00170P)	0.00 22.28 12.61 6.75 6.74 0.00 26.60 11.54 6.74		Amount 0.00 (71.49) (40.46) (21.63) (21.63) 0.00 (85.35) (37.03) (21.63)
Fran Fran Fran Fran Gilli Gilli Gilli Gilli	nk Schuffelen(S nk Schuffelen(S nk Schuffelen(S nk Schuffelen(S an Schuffelen( an Schuffelen( an Schuffelen( an Schuffelen( an Schuffelen( an Schuffelen( an Schuffelen(	SCHFRA00002P) SCHFRA00032P) SCHFRA00118P) SCHFRA00166P) (SCHGIL00001A) (SCHGIL00002P) (SCHGIL00035P) (SCHGIL00122P) (SCHGIL00170P)	0.00 22.28 12.61 6.75 6.74 0.00 26.60 11.54 6.74		Amount 0.00 (71.49) (40.46) (21.63) (21.63) 0.00 (85.35) (37.03) (21.63)
Frank Schuffel	nk Schuffelen(S nk Schuffelen(S nk Schuffelen(S nk Schuffelen(S an Schuffelen( an Schuffelen( an Schuffelen( an Schuffelen( an Schuffelen( an Schuffelen( an Schuffelen(	SCHFRA00002P) SCHFRA00032P) SCHFRA00118P) SCHFRA00166P) (SCHGIL00001A) (SCHGIL00002P) (SCHGIL00035P) (SCHGIL00122P) (SCHGIL00170P)	0.00 22.28 12.61 6.75 6.74 0.00 26.60 11.54 6.74	0.00	Amount 0.00 (71.49) (40.46) (21.63) (21.63) 0.00 (85.35) (37.03) (21.63)
Fran Fran Fran Fran Fran Gilli Gilli Gilli Gilli Gilli Gilli Member Balance	nk Schuffelen(S nk Schuffelen(S nk Schuffelen(S nk Schuffelen(S an Schuffelen( an Schuffelen( an Schuffelen( an Schuffelen( an Schuffelen( an Schuffelen( an Schuffelen(	SCHFRA00002P) SCHFRA00032P) SCHFRA00118P) SCHFRA00166P) (SCHGIL00001A) (SCHGIL00002P) (SCHGIL00035P) (SCHGIL00122P) (SCHGIL00170P)  r weighted balances	0.00 22.28 12.61 6.75 6.74 0.00 26.60 11.54 6.74	0.00 100,000.00	Amount 0.00 (71.49) (40.46) (21.63) (21.63) 0.00 (85.35) (37.03) (21.63) (21.63)
Fran Fran Fran Fran Fran Gilli	nk Schuffelen(S nk Schuffelen(S nk Schuffelen(S nk Schuffelen(S an Schuffelen( an Schuffelen(	SCHFRA00002P) SCHFRA00032P) SCHFRA00118P) SCHFRA00166P) (SCHGIL00001A) (SCHGIL000035P) (SCHGIL00170P)  r weighted balances 00001A)  Opening Balance	0.00 22.28 12.61 6.75 6.74 0.00 26.60 11.54 6.74		Amount 0.00 (71.49) (40.46) (21.63) 0.00 (85.35) (37.03) (21.63) (21.63)
Frank Schuffel Member Balance 01/07/2020 30/08/2020	nk Schuffelen(S nk Schuffelen(S nk Schuffelen(S nk Schuffelen(S an Schuffelen(S an Schuffelen( an Schuffelen(	SCHFRA00002P) SCHFRA00032P) SCHFRA00118P) SCHFRA00166P) (SCHGIL00001A) (SCHGIL00002P) (SCHGIL00035P) (SCHGIL00122P) (SCHGIL00170P)  r weighted balances 00001A)  Opening Balance Contributions	0.00 22.28 12.61 6.75 6.74 0.00 26.60 11.54 6.74	100,000.00	Amount 0.00 (71.49) (40.46) (21.63) 0.00 (85.35) (37.03) (21.63) (21.63)  0.00 100,000.00
Fran Fran Fran Fran Gilli	hk Schuffelen(Shk Shk Shk Shk Shk Shk Shk Shk Shk Shk	SCHFRA00002P) SCHFRA00032P) SCHFRA00118P) SCHFRA00166P) (SCHGIL00001A) (SCHGIL000035P) (SCHGIL00170P)  r weighted balances 00001A)  Opening Balance Contributions Contributions	0.00 22.28 12.61 6.75 6.74 0.00 26.60 11.54 6.74 6.74	100,000.00 25,000.00	Amount 0.00 (71.49) (40.46) (21.63) 0.00 (85.35) (37.03) (21.63) (21.63)
Frank Schuffel Member Balance 01/07/2020 30/08/2020 30/08/2020	hk Schuffelen(Shk Shk Shk Shk Shk Shk Shk Shk Shk Shk	SCHFRA00002P) SCHFRA00032P) SCHFRA00118P) SCHFRA00166P) (SCHGIL00001A) (SCHGIL000035P) (SCHGIL000122P) (SCHGIL00170P)  r weighted balances 00001A)  Opening Balance Contributions Contributions Contributions Tax	0.00 22.28 12.61 6.75 6.74 0.00 26.60 11.54 6.74 6.74	100,000.00 25,000.00 (3,750.00)	Amount 0.00 (71.49) (40.46) (21.63) 0.00 (85.35) (37.03) (21.63) (21.63)  0.00 100,000.00 25,000.00 (3,750.00)

#### Calculation of daily member weighted balances Frank Schuffelen (SCHFRA00002P) Member Balance 01/07/2020 50010 Opening Balance 401,023.70 401,023.70 Pensions Paid 17/06/2021 54160 (10,020.00)(459.93)**Total Amount (Weighted)** 400,563.77 Frank Schuffelen (SCHFRA00032P) Member Balance 01/07/2020 50010 227,010.59 Opening Balance 227,010.59 Pensions Paid 17/06/2021 54160 (5,670.00)(260.26)**Total Amount (Weighted)** 226,750.33 Frank Schuffelen (SCHFRA00118P) Member Balance 01/07/2020 50010 Opening Balance 121,346.06 121,346.06 17/06/2021 54160 Pensions Paid (3,575.00)(164.10)**Total Amount (Weighted)** 121,181.96 Frank Schuffelen (SCHFRA00166P) Member Balance 01/07/2020 50010 Opening Balance 0.00 0.00 30/08/2020 56100 Internal Transfers In 121,250.00 121,250.00 **Total Amount (Weighted)** 121,250.00 Gillian Schuffelen (SCHGIL00001A) Member Balance 50010 01/07/2020 0.00 0.00 Opening Balance 30/08/2020 52420 Contributions 100,000.00 100,000.00 30/08/2020 52420 Contributions 25,000.00 25,000.00 30/08/2020 Contributions Tax 53800 (3,750.00)(3,750.00)30/08/2020 57100 Internal Transfers Out (121, 250.00)(121, 250.00)**Total Amount (Weighted)** 0.00 Gillian Schuffelen (SCHGIL00002P) Member Balance 01/07/2020 50010 Opening Balance 478,791.14 478,791.14 17/06/2021 54160 Pensions Paid (11,970.00)(549.44)**Total Amount (Weighted)** 478,241.70

207,804.53

(5,190.00)

207,804.53

(238.23) **207,566.30** 

Gillian Schuffelen (SCHGIL00035P)

50010

54160

Opening Balance

**Total Amount (Weighted)** 

Pensions Paid

Member Balance

01/07/2020

17/06/2021

#### Calculation of daily member weighted balances

# Gillian Schuffelen (SCHGIL00122P)

Gillian Schuf	felen (SCHGIL0	00122P)		
Member Balar	<u>nce</u>			
01/07/2020	50010	Opening Balance	121,346.04	121,346.04
17/06/2021	54160	Pensions Paid	(3,575.00)	(164.10)
		Total Amount (Weighted)		121,181.94
O'llian Oakar	(-l (00H0H (	204720)		
Member Balar	felen (SCHGIL(	J0170P)		
01/07/2020	50010	Opening Balance	0.00	0.00
30/08/2020	56100	Internal Transfers In	121,250.00	121,250.00
00/00/2020	00.00	Total Amount (Weighted)	,	121,250.00
Calculation o	f Net Capital G	ains		
Ca	pital gains from	Unsegregated Pool		0.00
Ca	pital gains from	Unsegregated Pool - Collectables		0.00
Ca	pital Gain Adjus	stment from prior segments		0.00
Re	alised Notional	gains		0.00
Ca	rried forward los	sses from prior years		0.00
Cu	irrent year capita	al losses from Unsegregated Pool		0.00
Cu	irrent year capita	al losses from Unsegregated Pool - Collectables		0.00
То	tal CGT Discour	nt Applied		0.00
Ca	pital Gain /(Los	sses carried forward)		0.00
CG	GT allocated in	prior segments		0.00
All	locations of Ne	t Capital Gains to Pools		
Ca	pital Gain Propo	ortion - Unsegregated Pool (0/0)=100.00%		0.00
Foreign Tax (	Offset Calculati	ions		
Segment	30 August 2	020 to 30 June 2021		
Cla	aimable FTO - [	Deemed Segregation		0.00
Cla	aimable FTO			0.00
Total Cla	imable Foreign	Credits for the Year		0.00
Foreign 1	Гах Offset (Lab	el C1)		0.00
Applied/0	Claimed FTO			0.00
Allocatio	ns of Foreign T	Tax Offset to Members		
Fra	ank Schuffelen(S	SCHFRA00001A) - 0.00 %		0.00
Fra	ank Schuffelen(S	SCHFRA00002P) - 100.00 %		0.00
Fra	ank Schuffelen(S	SCHFRA00032P) - 0.00 %		0.00
Fra	ank Schuffelen(S	SCHFRA00118P) - 0.00 %		0.00
Fra	ank Schuffelen(S	SCHFRA00166P) - 0.00 %		0.00
Gil	llian Schuffelen(	SCHGIL00001A) - 0.00 %		0.00
Gil	llian Schuffelen(	SCHGIL00002P) - 0.00 %		0.00
Gil	llian Schuffelen(	SCHGIL00035P) - 0.00 %		0.00

illian Schuffelen(SCHGIL00122P) - 0.00 %	0.00
illian Schuffelen(SCHGIL00170P) - 0.00 %	0.00
otal Foreign Tax Offset Allocated to Members	0.00

Page 1

# Self-managed superannuation fund annual return 2021

To complete this annual return
■ Print clearly, using a BLACK pen only.

■ Use BLOCK LETTERS and print one character per box.

	The Self-managed superannuation fund annual return instructions 2021 (NAT 71606) (the instructions) can assist you to complete this annual return.  The SMSF annual return cannot be used to notify us of a change in fund membership. You must update fund details via ABR.gov.au or complete the Change of details for superannuation entities form (NAT 3036).	Place ✗ in ALL applicable boxes.  Postal address for annual returns:  Australian Taxation Office GPO Box 9845 [insert the name and postcode of your capital city]  For example;  Australian Taxation Office GPO Box 9845 SYDNEY NSW 2001					
_ Se	ection A: <b>Fund information</b>						
1	Tax file number (TFN)			processing, write the f	und's TFN at		
•	The ATO is authorised by law to request your TFN. You are the chance of delay or error in processing your annual returns.		o quote your	TFN but not quoting	it could increase		
2	Name of self-managed superannuation fund (SMSF	·)					
 3	Australian business number (ABN) (if applicable)						
4	Current postal address						
Sub	ourb/town			State/territory	Postcode		
 5	Annual return status Is this an amendment to the SMSF's 2021 return?	<b>A</b> No	Yes				
	Is this the first required return for a newly registered SMSF?	<b>B</b> No	Yes				

Who should complete this annual return?
Only self-managed superannuation funds (SMSFs) can complete

this annual return. All other funds must complete the Fund

OFFICIAL: Sensitive (when completed)

Title:	itor's		Other					
First	given	name		Other giver	n names			
SMS	SF Au	uditor Number	Auditor's phone r	number				
Pos	tal ac	ddress						
Subu	ırb/tov	wn					State/territory	Postcode
Date	e aud	lit was completed <b>A</b>	Month /	Year				
Was	Part	t A of the audit report qualified	l? <b>B</b>	No	Yes			
Was	Part	t B of the audit report qualified	l? <b>C</b>	No	Yes			
		of the audit report was qualified reported issues been rectified?		No	Yes			
7		ctronic funds transfer (E need your self-managed super		nstitution (	details to pay any	super payments	and tax refunds o	wing to you.
	Α	Fund's financial instituti	ion account de	etails				
This account is used for super contributions and rollovers. Do not provide a tax agent account here.  Fund BSB number  Fund account name								
	I would like my tax refunds made to this account. Go to C.							
	В	Financial institution acc This account is used for tax in BSB number Account name		provide a				

#### C Electronic service address alias

Provide the electronic service address alias (ESA) issued by your SMSF messaging provider. (For example, SMSFdataESAAlias). See instructions for more information.

8	Status	of SMSF	Australian superar	nnuation fund	A No	Yes	Fund benefit structure	<b>B</b> Code			
		Does the Go	ne fund trust deed allow a overnment's Super Co-cor Low Income Sup	ntribution and	C No	Yes					
9	Was the		ound up during the ir If yes, provide the date on which the fund was wound	Day /	<b>?</b> Month	Year	Have all tax lodgment and payment obligations been met?	Yes			
10	Exemp	t current	pension income								
	Did the fund pay retirement phase superannuation income stream benefits to one or more members in the income year?										
	To claim a tax exemption for current pension income, you must pay at least the minimum benefit payment under the law. Record exempt current pension income at Label A.										
	No Go to Section B: Income.										
	Yes Exempt current pension income amount A\$										
	Which method did you use to calculate your exempt current pension income?										
			Segregated assets m	ethod <b>B</b>							
	Unsegregated assets method <b>C</b> Was an actuarial certificate obtained? <b>D</b> Yes										
	Did the fund have any other income that was assessable?										
	E Yes Go to Section B: Income.										
	No Choosing 'No' means that you do not have any assessable income, including no-TFN quoted contributions. Go to Section C: Deductions and non-deductible expenses. (Do <b>not</b> complete Section B: Income.)										
			itled to claim any tax offse ion D: Income tax calcula								

#### Section B: Income

Do not complete this section if all superannuation interests in the SMSF were supporting superannuation income streams in the retirement phase for the entire year, there was no other income that was assessable, and you have not realised a deferred notional gain. If you are entitled to claim any tax offsets, you can record these at Section D: Income tax calculation statement. If the total capital loss or total capital gain is greater than 11 Income \$10,000 or you elected to use the transitional CGT relief in Did you have a capital gains tax G No Yes 2017 and the deferred notional gain has been realised, (CGT) event during the year? complete and attach a Capital gains tax (CGT) schedule 2021. Have you applied an M No Yes exemption or rollover? Net capital gain Gross rent and other leasing and hiring income **B** \$ Gross interest Forestry managed investment **X** \$ scheme income Gross foreign income Loss **D1**\$ Net foreign income **D** \$ E\$ Australian franking credits from a New Zealand company Number Transfers from F\$ foreign funds Gross payments where **H** \$ ABN not quoted Loss Calculation of assessable contributions Gross distribution Assessable employer contributions I \$ from partnerships **R1**\$ \*Unfranked dividend **J** \$ amount sula Assessable personal contributions \*Franked dividend **R2** \$ **K** \$ amount plus \*\*No-TFN-quoted contributions \*Dividend franking credit **R3** \$ Code \*Gross trust (an amount must be included even if it is zero) **M** \$ distributions Transfer of liability to life insurance company or PST Assessable contributions **R6**\$ R\$ (R1 plus R2 plus R3 less R6) Calculation of non-arm's length income Code \*Net non-arm's length private company dividends \*Other income S\$ **U1** \$ \*Assessable income plus \*Net non-arm's length trust distributions due to changed tax T \$ status of fund Net non-arm's plus \*Net other non-arm's length income length income (subject to 45% tax rate) (U1 plus U2 plus U3) U\$ **U3** \$ Loss #This is a mandatory **GROSS INCOME W** \$ label. (Sum of labels A to U) \*If an amount is **Y**\$ Exempt current pension income entered at this label. check the instructions Loss TOTAL ASSESSABLE to ensure the correct INCOME (W less Y)

OFFICIAL: Sensitive (when completed)

Page 4

tax treatment has been applied.

# Section C: Deductions and non-deductible expenses

#### 12 Deductions and non-deductible expenses

■ Under 'Deductions' list all expenses and allowances you are entitled to claim a deduction for. Under 'Non-deductible expenses', list all other expenses or normally allowable deductions that you cannot claim as a deduction (for example, all expenses related to exempt current pension income should be recorded in the 'Non-deductible expenses' column).

	<b>DEDUCTIONS</b>	NON-DEDUCTIBLE EXPENSES	;
Interest expenses within Australia	A1 \$	<b>A2</b> \$	
Interest expenses overseas	<b>B1</b> \$	B2 \$	
Capital works expenditure	DID	D2 \$	
Decline in value of depreciating assets	E1 \$	<b>E2</b> \$	
Insurance premiums – members	F1 \$	F2 \$	
SMSF auditor fee	H1 \$	H2 \$	
Investment expenses	I1 \$	<b>I2</b> \$	
Management and administration expenses	J1 \$	<b>J2</b> \$	
Forestry managed investment scheme expense	U1 \$	<b>U2</b> \$	Code
Other amounts	L1 \$	L2 \$	Code
Tax losses deducted	M1 \$		

**TOTAL DEDUCTIONS N**\$

(Total A1 to M1)

**\*TAXABLE INCOME OR LOSS** Loss

#This is a mandatory (TOTAL ASSESSABLE INCOME less TOTAL DEDUCTIONS label.

**TOTAL SMSF EXPENSES Z**\$

**Y**\$

(N plus Y)

**TOTAL NON-DEDUCTIBLE EXPENSES** 

(Total A2 to L2)

# Section D: Income tax calculation statement

#### #Important:

Section B label R3, Section C label O and Section D labels A,T1, J, T5 and I are mandatory. If you leave these labels blank, you will have specified a zero amount.

#### 13 Calculation statement

Please refer to the Self-managed superannuation fund annual return instructions 2021 on how to complete the calculation statement.

#Taxable income A\$

(an amount must be included even if it is zero)

#Tax on taxable income T1\$

(an amount must be included even if it is zero)

#Tax on no-TFN-quoted contributions

(an amount must be included even if it is zero)

Gross tax **B** \$

(T1 plus J)

Foreign income tax offset

C1 \$

Rebates and tax offsets

Non-refundable non-carry forward tax offsets

C2 \$

(C1 plus C2)

**SUBTOTAL 1** 

**T2**\$

(B less C - cannot be less than zero)

Early stage venture capital limited partnership tax offset

**D1**\$

Early stage venture capital limited partnership tax offset carried forward from previous year

**D2**\$

Early stage investor tax offset

**D3**\$

Early stage investor tax offset carried forward from previous year

**D4**\$

Non-refundable carry forward tax offsets

**D**\$

(D1 plus D2 plus D3 plus D4)

**SUBTOTAL 2** 

T3 \$

(T2 less D - cannot be less than zero)

Complying fund's franking credits tax offset

**E1**\$

No-TFN tax offset

**E2**\$

National rental affordability scheme tax offset

**E3**\$

**E4**\$

Exploration credit tax offset

Refundable tax offsets

E\$

(E1 plus E2 plus E3 plus E4)

\*TAX PAYABLE **T5** \$

(T3 less E - cannot be less than zero)

Section 102AAM interest charge

**G**\$

Credit for interest on early payments amount of interest

#### H1\$

Credit for tax withheld – foreign resident withholding (excluding capital gains)

#### **H2**\$

Credit for tax withheld - where ABN or TFN not quoted (non-individual)

#### **H3**\$

Credit for TFN amounts withheld from payments from closely held trusts

#### **H5**\$

Credit for interest on no-TFN tax offset

#### **H6**\$

Credit for foreign resident capital gains withholding amounts

#### **H8**\$

Eligible credits

**H**\$

(H1 plus H2 plus H3 plus H5 plus H6 plus H8)

#### \*Tax offset refunds

(Remainder of refundable tax offsets)

1\$

(unused amount from label E an amount must be included even if it is zero)

PAYG instalments raised

**K**\$

Supervisory levy

Supervisory levy adjustment for wound up funds

M \$

Supervisory levy adjustment for new funds

**N**\$

#### AMOUNT DUE OR REFUNDABLE

A positive amount at **S** is what you owe, while a negative amount is refundable to you.

S\$

(T5 plus G less H less I less K plus L less M plus N)

\*This is a mandatory label.

# Section E: Losses

#### 14 Losses

If total loss is greater than \$100,000, complete and attach a Losses schedule 2021.

Tax losses carried forward to later income years

Net capital losses carried **V** \$ forward to later income years

#### Section F: Member information **MEMBER 1** Title: Mr Mrs Miss Ms Other Family name First given name Other given names Member's TFN Date of birth See the Privacy note in the Declaration. OPENING ACCOUNT BALANCE \$ Contributions Proceeds from primary residence disposal Refer to instructions for completing these labels. **H** \$ Employer contributions Receipt date ABN of principal employer Assessable foreign superannuation fund amount Δ1 Personal contributions Non-assessable foreign superannuation fund amount **B** \$ J CGT small business retirement exemption Transfer from reserve: assessable amount K CGT small business 15-year exemption amount Transfer from reserve: non-assessable amount Personal injury election Contributions from non-complying funds and previously non-complying funds Spouse and child contributions Any other contributions (including Super Co-contributions and Low Income Super Amounts) Other third party contributions **G** \$ M \$ TOTAL CONTRIBUTIONS N \$ (Sum of labels A to M) Loss Other transactions Allocated earnings **o** \$ or losses Inward Accumulation phase account balance rollovers and **P**\$ transfers **S1**\$ Outward **Q**\$ Retirement phase account balance rollovers and Non CDBİS transfers Code Lump Sum R1 \$ **S2** \$ Retirement phase account balance Code - CDBIS Income stream R2 \$ **S3**\$ payments

Accumulation phase value X1 \$

CLOSING ACCOUNT BALANCE \$\$

Retirement phase value X2 \$

(**S1** plus **S2** plus **S3**)

Outstanding limited recourse borrowing arrangement amount

TRIS Count

#### MEMBER 2 Title: Mr Mrs Miss Ms Other Family name First given name Other given names Member's TFN Date of birth See the Privacy note in the Declaration. OPENING ACCOUNT BALANCE \$ Contributions Proceeds from primary residence disposal Refer to instructions for completing these labels. **H** \$ Employer contributions Receipt date ABN of principal employer Assessable foreign superannuation fund amount Α1 Personal contributions Non-assessable foreign superannuation fund amount **B** \$ J CGT small business retirement exemption Transfer from reserve: assessable amount K CGT small business 15-year exemption amount Transfer from reserve: non-assessable amount Personal injury election Contributions from non-complying funds and previously non-complying funds Т Spouse and child contributions Any other contributions \$ (including Super Co-contributions and Low Income Super Amounts) Other third party contributions G \$ M \$ TOTAL CONTRIBUTIONS N \$ (Sum of labels A to M) Loss Allocated earnings Other transactions 0\$ or losses Inward Accumulation phase account balance rollovers and **P**\$ transfers **S1**\$ Outward **Q**\$ Retirement phase account balance rollovers and Non CDBİS transfers Code Lump Sum R1 \$ **S2** \$ Retirement phase account balance Code - CDBIS Income stream R2 \$ **S3**\$ payments CLOSING ACCOUNT BALANCE \$\$ TRIS Count (**S1** plus **S2** plus **S3**)

Accumulation phase value X1 \$

Retirement phase value X2 \$

Outstanding limited recourse borrowing arrangement amount **Y** \$

#### Section H: Assets and liabilities 15 ASSETS Listed trusts A \$ 15a Australian managed investments Unlisted trusts **B** \$ Insurance policy C\$ Other managed investments **D** \$ 15b Australian direct investments Cash and term deposits **E**\$ Limited recourse borrowing arrangements Debt securities **F**\$ Australian residential real property Loans G\$ **J1**\$ Australian non-residential real property Listed shares **H** \$ **J2**\$ Unlisted shares | | \$ Overseas real property **J3**\$ Limited recourse **J**\$ borrowing arrangements Australian shares Non-residential K \$ **J4**\$ real property Overseas shares Residential **J5**\$ real property Collectables and personal use assets **M** \$ Other **J6**\$ Other assets **O** \$ Property count J7 Crypto-Currency N \$ 15c Other investments 15d Overseas direct investments Overseas shares **P** \$ Overseas non-residential real property Q \$ Overseas residential real property **R** \$ Overseas managed investments **S** \$ Other overseas assets **T** \$ TOTAL AUSTRALIAN AND OVERSEAS ASSETS U\$ (Sum of labels A to T) 15e In-house assets Did the fund have a loan to, lease to A No \$ Yes or investment in, related parties (known as in-house assets)

at the end of the income year?

15f	Limited recourse borrowing arrangements  If the fund had an LRBA were the LRBA borrowings from a licensed financial institution?	A NO Tes
	Did the members or related parties of the fund use personal guarantees or other security for the LRBA?	Yes
16	LIABILITIES	
	Borrowings for limited recourse borrowing arrangements	
	V1 \$	
	Permissible temporary borrowings	
	V2\$	
	Other borrowings	
	V3 \$	Borrowings <b>V</b> \$
	Total member clos (total of all <b>CLOSING ACCOUNT BALANCE</b> s fr	osing account balances from Sections F and G) <b>W</b> \$
		Reserve accounts X \$
		Other liabilities Y \$
		TOTAL LIABILITIES <b>Z</b> \$
	ction I: Taxation of financia	
17	Taxation of financial arrangements (TOF	FA) Total TOFA gains   H   \$
		· ·
		Total TOFA losses   \$
Se	ction J: <b>Other information</b>	
Fam	ily trust election status	
	f the trust or fund has made, or is making, a fam	mily trust election, write the four-digit <b>income year</b> xample, for the 2020–21 income year, write <b>2021</b> ).
	If revoking or varying a family trust and complete and attach the <i>I</i>	t election, print <b>R</b> for revoke or print <b>V</b> for variation, Family trust election, revocation or variation 2021.
Inte	posed entity election status	
	or fund is making one or more elect	, write the earliest income year specified. If the trust ctions this year, write the earliest income year being entity election or revocation 2021 for each election.
		an interposed entity election, print <b>R</b> , and complete to the <i>Interposed entity election or revocation 2021</i> .

#### Section K: **Declarations**



Penalties may be imposed for false or misleading information in addition to penalties relating to any tax shortfalls.

#### Important

Before making this declaration check to ensure that all income has been disclosed and the annual return, all attached schedules and any additional documents are true and correct in every detail. If you leave labels blank, you will have specified a zero amount or the label was not applicable to you. If you are in doubt about any aspect of the annual return, place all the facts before the ATO.

The ATO is authorised by the Taxation Administration Act 1953 to request the provision of tax file numbers (TFNs). We will use the TFN to identify the entity in our records. It is not an offence not to provide the TFN. However if you do not provide the TFN, the processing of this form may be delayed.

Taxation law authorises the ATO to collect information and disclose it to other government agencies. For information about your privacy go to ato.gov.au/privacy

#### TRUSTEE'S OR DIRECTOR'S DECLARATION:

I declare that, the current trustees and directors have authorised this annual return and it is documented as such in the SMSF's records. I have received a copy of the audit report and are aware of any matters raised therein. The information on this annual return, including any attached schedules and additional documentation is true and correct.

Authorised trustee's director's or nublic officer's sign

Authorised trus	stees, air	ector	s or public	onicers s	gnature					
						Date	Day	Mont /	h /	Year
Preferred tru	ıstee oı	r dire	ctor cor	ntact deta	ails:					
Title: Mr Family name	Mrs	Miss	Ms	Other						
First given name					Other given names					
Phone number Email address										
Non-individual	trustee n	ame (	if applicab	ole)						
ABN of non-inc	dividual tr	ustee r						1		
			Time take	n to prepai	re and complete this annual return		Hrs			
					the Australian Business Register, may egrity of the register. For further inform					hich you
provided by the	ne <i>Self-ma</i> e trustees at the trus	anage s, that	ed superar the truste	es have giv	nd annual return 2021 has been pre ren me a declaration stating that the to lodge this annual return.					
						Date	Day	Mont	h /	Year
Tax agent's	contact	deta	ails							
Title: Mr Family name	Mrs	Miss	Ms	Other						
First given name					Other given names					
Tax agent's pra	ictice									
Tax agent's pho	one numb	oer			Reference number		Tax ac	ent num	ber	

**OFFICIAL: Sensitive** (when completed) Page 18

# Capital gains tax (CGT) schedule

202%

When	comp	letina	thie	form
wileii	COILID	leuna	นแจ	101111

- Print clearly, using a black or dark blue pen only.
- Use BLOCK LETTERS and print one character in each box.

  SM/77H S77
- Do not use correction fluid or covering stickers.
- Sign next to any corrections with your **full signature** (not initials).
- Use in conjunction with company, trust, fund income tax return or the self-managed superannuation fund annual return.
- Refer to the *Guide to capital gains tax 202F* available on our website at ato.gov.au for instructions on how to complete this schedule.

#### Tax file number (TFN)

We are authorised by law to request your TFN. You do not have to quote your TFN. However, if you don't it could increase the chance of delay or error in processing your form.

#### Australian business number (ABN)

#### Taxpayer's name

1 Current year ca	pital gains and	capital losses	
Shares in companies listed on an Australian securities exchange	A \$	Capital gain	Capital loss
Other shares	В\$		L \$
Units in unit trusts listed on an Australian securities exchange	C \$		M\$
Other units	D\$		N \$
Real estate situated in Australia			<b>o</b> \$
Other real estate	F \$		P \$
Amount of capital gains from a trust (including a managed fund)	G \$		
Collectables	H \$		Q \$
Other CGT assets and any other CGT events			R \$
Amount of capital gain previously deferred under transitional CGT relief for superannuation funds	<b>s</b> \$		Add the amounts at labels <b>K</b> to <b>R</b> and write the total in item <b>2</b> label <b>A – Total current year capital losses</b> .
Total current year capital gains	J \$		

2	Total current year capital losses  Total current year capital losses applied  Total prior year net capital losses applied  Total capital losses transferred in applied  (only for transfers involving a foreign bank branch or permanent establishment of a foreign financial entity)	B \$ C \$
	Total capital losses applied	E \$
		Add amounts at B, C and D.
3	Unapplied net capital losses carried forward	
	Net capital losses from collectables carried forward to later income years	A \$
	Other net capital losses carried forward to later income years	<b>B</b> \$
		Add amounts at <b>A</b> and <b>B</b> and transfer the total to label <b>V</b> – <b>Net capital losses carried forward to later income years</b> on your tax return.
4	CGT discount	
	Total CGT discount applied	A \$
5	CGT concessions for small business	
	Small business active asset reduction	A \$
	Small business retirement exemption	B \$
	Small business rollover	<b>C</b> \$
	Total small business concessions applied	<b>D</b> \$
6	Net capital gain	
-	Net capital gain	A \$
	. sa sapital gain	1J less 2E less 4A less 5D (cannot be less than zero). Transfer the amount at A to label A – Net capital gain on your tax return.

1	Earnout arrangements		
	Are you a party to an earnout arrangement? $\mathbf{A}$ Yes, as a buyer (Print $\overline{\mathcal{X}}$ in the appropriate box.)	Yes, as a seller	No
	If you are a party to more than one earnout arrangement, copy an details requested here for each additional earnout arrangement.	d attach a separate sheet to this schedule pro	viding the
	How many years does the earnout arrangement run for?	В	
	What year of that arrangement are you in?	C	
	If you are the seller, what is the total estimated capital proceeds from the earnout arrangement?	D \$	
	Amount of any capital gain or loss you made under your non-qualifying arrangement in the income year.	E \$	LOSS
	Request for amendment		
	If you received or provided a financial benefit under a look-through earn to seek an amendment to that earlier income year, complete the follow	,	d you wish
	Income year earnout right created	F	
	Amended net capital gain or capital losses carried forward	<b>G</b> \$	LOSS
8	Other CGT information required (if applicable)		CODE
	Small business 15 year exemption - exempt capital gains	A \$	/
	Capital gains disregarded by a foreign resident	В\$	
	Capital gains disregarded as a result of a scrip for scrip rollover	<b>C</b> \$	
	Capital gains disregarded as a result of an inter-company asset rollover	D \$	
	Capital gains disregarded by a demerging entity	E \$	

# Taxpayer's declaration



If the schedule is not lodged with the income tax return you are required to sign and date the schedule.

#### Important

Before making this declaration check to ensure that all the information required has been provided on this form and any attachments to this form, and that the information provided is true and correct in every detail. If you are in doubt about any aspect of the tax return, place all the facts before the ATO. The income tax law imposes heavy penalties for false or misleading statements.

#### **Privacy**

Taxation law authorises the ATO to collect information and disclose it to other government agencies. This includes personal information of the person authorised to sign the declaration. For information about your privacy go to ato.gov.au/privacy

I declare that the information on this form is true and correct.					
Signature					
	Date Day	Montl	n /	Year	
Contact name					

Daytime contact number (include area code)

# Losses schedule

202%

Companies and trusts that do not join consolidated groups should complete and attach this schedule to their 202F tax return. Superannuation funds should complete and attach this schedule to their 202F tax return.

Print neatly in BLOCK LETTERS with a black or blue ballpoint pen only. Print one letter or number in each box. Do not use correction fluid or tape.

Place X in all applicable boxes.

Refer to Losses schedule instructions 202F, available on our website ato.gov.au for instructions on how to complete this schedule.

Tax file number (TFN)

Name of entity

Australian business number

# Part A - Losses carried forward to the 202%-2& income year - excludes film losses

1 Tax losses carried forward to later income years

#### Year of loss

20**Œ**-2F **B** 

201J-Œ **C** 

201Ì –1J **D** 

201Ï –1Ì **E** 

201Î –1Ï **F** 

201Í -1Î and earlier income years

Total **U** 

Transfer the amount at U to the Tax losses carried forward to later income years label on your tax return.

2 Net capital losses carried forward to later income years

#### Year of loss

2020–21 **H** 

2019–20

201ì –19 **J** 

201Ï –1Ì **K** 

201Î –1Ï **L** 

201Í -1Î and earlier income years

Total V

Transfer the amount at V to the Net capital losses carried forward to later income years label on your tax return.

# Part B - Ownership and business continuity test - company and listed widely held trust only

Complete item 3 of Part B if a loss is being carried forward to later income years and the business continuity test has to be satis ied in relation to that loss.

Do not complete items 1 or 2 of Part B if, in the 2020–21 income year, no loss has been claimed as a deduction, applied against a net capital gain or, in the case of companies, losses have not been transferred in or out.

 Whether continuity of majority ownership test passed

**Note**: If the entity has deducted, applied, transferred in or transferred out (as applicable) in the 2020–21 income year a loss incurred in any of the listed years, print **X** in the **Yes** or **No** box to indicate whether the entity has satisfied the continuity of majority ownership test in respect of that loss.

Year of loss			
2020–21	A	Yes	No
2019–20	В	Yes	No
2018–19	С	Yes	No
2017–18	D	Yes	No
2016–17	Ε	Yes	No
15–16 and earlier income years	F	Yes	No

2 Amount of losses deducted/applied for which the continuity of majority ownership test is not passed but the business continuity test is satisfied – excludes film losses

20

Tax losses **G** 

Net capital losses H

3 Losses carried forward for which the business continuity test must be satisfied before they can be deducted/ applied in later years – excludes film losses

Tax losses

Net capital losses J

4 Do current year loss provisions apply?

Is the company required to calculate its taxable income or tax loss for the year under Subdivision 165-B or its net capital gain or net capital loss for the year under Subdivision 165-CB of the *Income Tax Assessment Act* 1997 (ITAA 1997)?

K Yes No

#### Part C - Unrealised losses - company only

**Note**: These questions relate to the operation of Subdivision 165-CC of ITAA 1997.

Has a changeover time occurred in relation to the company after 1.00pm by legal time in the Australian Capital Territory on 11 November 1999?

. Yes No

If you printed **X** in the **No** box at **L**, do not complete **M**, **N** or **O**.

At the changeover time did the company satisfy the maximum net asset value test under section 152-15 of ITAA 1997?

M Yes No

If you printed  ${\bf X}$  in the  ${\bf No}$  box at  ${\bf M}$ , has the company determined it had an unrealised net loss at the changeover time?

N Yes No

If you printed **X** in the **Yes** box at **N**, what was the amount of unrealised net loss calculated under section 165-115E of ITAA 1997?

^

# Part D - Life insurance companies

- Complying superannuation class tax losses carried forward to later income years
- Complying superannuation net capital losses carried forward to later income years

# Part E - Controlled foreign company losses

- Current year CFC losses M
  - CFC losses deducted N
- CFC losses carried forward O

#### Part F - Tax losses reconciliation statement

- Balance of tax losses brought forward from the prior income year A
- ADD Uplift of tax losses of designated infrastructure project entities **B** 
  - SUBTRACT Net forgiven amount of debt C
  - ADD Tax loss incurred (if any) during current year D
  - ADD Tax loss amount from conversion of excess franking offsets
    - SUBTRACT Net exempt income | |
    - SUBTRACT Tax losses forgone **G**
    - SUBTRACT Tax losses deducted |
- SUBTRACT Tax losses transferred out under Subdivision 170-A (only for transfers involving a foreign bank branch or a PE of a foreign financial entity)
  - Total tax losses carried forward to later income years **J**

Transfer the amount at **J** to the **Tax losses carried forward to later income years** label on your tax return.

If the schedule is not lodged with the income tax return you are required to sign and date the schedule.

#### Important

Before making this declaration check to ensure that all the information required has been provided on this form and any attachments to this form, and that the information provided is true and correct in every detail. If you are in doubt about any aspect of the tax return, place all the facts before the ATO. The income tax law imposes heavy penalties for false or misleading statements.

#### Privacy

Taxation law authorises the ATO to collect information and disclose it to other government agencies. This includes personal information of the person authorised to sign the declaration. For information about your privacy go to ato.gov.au/privacy

#### Taxpayer's declaration

I declare that the information on this form is true and correct.

Signature						
			Day	Month		Year
		Date	,	/	/	
Contact person	Dayti	me contact	number	(include a	area co	de)

# **General Ledger**

Transaction Date	Description	Units	Debit	Credit	Balance \$
Distributions Re	eceived (23800)				
Alpha Bit Unit	Trust (ALPHAUNITTRUST)				
30/06/2021	DIST RECEIVED			32,875.24	32,875.24 CR
	<del>-</del>			32,875.24	32,875.24 CR
Dividends Rece	ived (23900)				
Altium Limited					
24/09/2020	DIV RECEIVED			57.00	57.00 CR
	-			57.00	57.00 CR
Accent Group	Limited (AX1.AX)				
18/03/2021	DIV REC			160.00	160.00 CR
10/03/2021	-			160.00	160.00 CR
Book Of Ouga	-			100.00	100.00 010
	ensland Limited. (BOQ.AX)			47.00	47.00 CD
26/05/2021	DIV REC			17.00 <b>17.00</b>	17.00 CR
	_			17.00	17.00 CR
	th Bank Of Australia. (CBA.AX)				
09/04/2021	TAKING UP CBA DIV REINVESTED			134.30	134.30 CR
	_			134.30	134.30 CR
Credit Corp G	roup Limited (CCP.AX)				
12/03/2021 DIV REC	DIV REC			57.60	57.60 CR
	_			57.60	57.60 CR
Fortescue Me	tals Group Ltd (FMG.AX)				
24/03/2021	DIV REC			1,176.00	1,176.00 CR
	_			1,176.00	1,176.00 CR
Westpac Bank	king Corporation (WBC.AX)				
25/06/2021	DIV REC			203.00	203.00 CR
	-			203.00	203.00 CR
Contributions (2	- 24200)				
•	Schuffelen, Frank - Accumulation (SCHFRA000)	<b>01Δ</b> )			
30/08/2020	CONTRIBUTIONS	<del>5 17 1,</del>		25,000.00	25,000.00 CR
30/08/2020	CONTRIBUTIONS			100,000.00	125,000.00 CR
00/00/2020	-			125,000.00	125,000.00 CR
(Contributions	- Schuffelen, Gillian - Accumulation (SCHGIL0000)	24.6.\		0,000.00	
30/08/2020	CONTRIBUTIONS	<u>JIA)</u>		25,000.00	25,000.00 CR
30/08/2020	CONTRIBUTIONS			100,000.00	125,000.00 CR
30/06/2020	CONTRIBUTIONS			125,000.00	125,000.00 CR
	-			123,000.00	123,000.00 010
_	ket Values of Investments (24700)				
Changes in M	arket Values of Investments (24700)				
29/08/2020	Revaluation - 28/08/2020 @ \$35.850000 (System Price) - 300.000000 Units on hand (ALU.AX)			1,011.00	1,011.00 CR
29/08/2020	Revaluation - 28/08/2020 @ \$17.470000 (System Price) - 500.000000 Units on hand (A2M.AX)		595.00		416.00 CR
13/01/2021	FROM CASHBOOK (A2M.AX)		4,662.99		4,246.99 DR
13/01/2021	Unrealised Gain writeback as at 13/01/2021 (ALU.AX)			46.76	4,200.23 DR
	(· ·== · · · · · · · · · · · · · · · · ·			110.37	4,089.86 DR

# **General Ledger**

ansaction	Description	Units	Debit	Credit	Balance \$
	13/01/2021 (A2M.AX)				
3/04/2021	(BRN.AX)		2,905.52		6,995.38 DF
0/04/2021	FROM CASHBOOK (CCP.AX)		147.04		7,142.42 DF
0/06/2021	Revaluation - 30/06/2021 @ \$0.000000 -		1,011.00		8,153.42 DF
0/06/2021	0.000000 Units on hand (ALU.AX)  Revaluation - 30/06/2021 @ \$0.000000 -  0.000000 Units on hand (A2M.AX)			595.00	7,558.42 DF
0/06/2021	Revaluation - 30/06/2021 @ \$23.610000 (System Price) - 150.000000 Units on hand (REH.AX)			112.00	7,446.42 DR
)/06/2021	Revaluation - 30/06/2021 @ \$0.450000 (System Price) - 1,600.000000 Units on hand		185.50		7,631.92 DR
)/06/2021	(MZZ.AX) Revaluation - 30/06/2021 @ \$3.670000 (System Price) - 4,000.000000 Units on hand (RAC.AX)			1,622.93	6,008.99 DR
)/06/2021	(NAC.AA)  Revaluation - 30/06/2021 @ \$53.730000 (System Price) - 70.000000 Units on hand (MIN.AX)			321.60	5,687.39 DR
0/06/2021	(Min.R.X)  Revaluation - 30/06/2021 @ \$9.110000 (System Price) - 100.000000 Units on hand (BOQ.AX)			50.31	5,637.08 DR
0/06/2021	Revaluation - 30/06/2021 @ \$3.650000 (System Price) - 4,000.000000 Units on hand (DSK.AX)			644.81	4,992.27 DR
0/06/2021	Revaluation - 30/06/2021 @ \$99.870000 (System Price) - 91.000000 Units on hand (CBA.AX)			1,326.65	3,665.62 DR
)/06/2021	Revaluation - 30/06/2021 @ \$0.092000 (System Price) - 8,000.000000 Units on hand (HMX.AX)		173.50		3,839.12 DR
)/06/2021	Revaluation - 30/06/2021 @ \$25.810000 (System Price) - 350.000000 Units on hand (WBC.AX)			1,922.44	1,916.68 DR
)/06/2021	Revaluation - 30/06/2021 @ \$22.480000 (System Price) - 100.000000 Units on hand (OZL.AX)		302.00		2,218.68 DR
)/06/2021	Revaluation - 30/06/2021 @ \$7.350000 (System Price) - 500.000000 Units on hand (BLD.AX)			200.50	2,018.18 DR
)/06/2021	Revaluation - 30/06/2021 @ \$61.110000 (System Price) - 175.000000 Units on hand (VDHG.AX)			708.27	1,309.91 DR
)/06/2021	Revaluation - 30/06/2021 @ \$1.290816 (Exit) - 980,000.000000 Units on hand (ALPHAUNITTRUST)			283,872.68	282,562.77 CR
)/06/2021	Revaluation - 30/06/2021 @ \$2.910000 (System Price) - 1,100.000000 Units on hand (NEC.AX)		108.50		282,454.27 CR
			10,091.05	292,545.32	282,454.27 CR
est Receive	<u>d (25000)</u>				
3 TD No. 860	3596 (863596)				
0/06/2021	FROM CASHBOOK			1,624.32	1,624.32 CR
				1,624.32	1,624.32 CR
UA 5109214	4 (CUA51092144)			<u> </u>	· · · · · · · · · · · · · · · · · · ·
0/06/2021	FROM CASHBOOK			0.17	0.17 CR
, 00, 202 .				0.17	0.17 CR
JA 51094929	9 (CUA51094929)				
)/06/2021	FROM CASHBOOK			5.78	5.78 CR
				5.78	5.78 CR
JA 51096274	4 (CUA51096274)				
	FROM CASHBOOK			631.20	631.20 CR

# **General Ledger**

Transaction Date	Description	Units	Debit	Credit	Balance \$
30/06/2021	FROM CASHBOOK			315.57	946.77 CF
				946.77	946.77 CF
Heritage Bank	14764105 S13 (HBS14764105)				
30/06/2021	FROM CASHBOOK			0.02	0.02 CR
				0.02	0.02 CR
Heritage Bank	14764105 S12 (HBS14764105S12)				
30/06/2021				3,741.46	3,741.46 CR
				3,741.46	3,741.46 CR
Heritage Bank	. 14764105 S12.1 (HBS14764105S121)				
30/06/2021	FROM CASHBOOK			20.30	20.30 CR
				20.30	20.30 CR
Heritage Bank	14764105 S12.2 (HBS14764105S122)				
30/06/2021	FROM CASHBOOK			19.57	19.57 CR
				19.57	19.57 CR
Heritage Bank	14764105 S26 (HBS14764105S26)				
30/06/2021 FF	FROM CASHBOOK			821.33	821.33 CR
				821.33	821.33 CR
Heritage Bank	14764105 S26.1 (HBS14764105S261)				
30/06/2021 FROM CA	FROM CASHBOOK			39.93	39.93 CR
				39.93	39.93 CR
Heritage Bank	14764105 S26.2 (HBS14764105S262)				
30/06/2021 FROM CASHBOOK	FROM CASHBOOK			29.08	29.08 CR
				29.08	29.08 CR
Accountancy Fe	<u>ees (30100)</u>				
Accountancy F	Fees (30100)				
30/06/2021	ACCOUNTANCY FEES PAID JULY 2021	2	2,200.00		2,200.00 DR
			2,200.00		2,200.00 DR
TO Supervisor	y Levy (30400)				
ATO Supervis	ory Levy (30400)				
30/06/2021	REALLOCATING 2020 TAX LIABILITY		259.00		259.00 DR
			259.00		259.00 DR
Pensions Paid (	<u>41600)</u>				
(Pensions Pai	d) Schuffelen, Frank - Pension (Account Based	d Pension) (SCHFRA00002P)			
17/06/2021	PENSIONS PAID	10	0,020.00		10,020.00 DR
		10	0,020.00		10,020.00 DR
(Pensions Pai	d) Schuffelen, Frank - Pension (Account Based	d Pension 2) (SCHFRA00032P)			
17/06/2021	PENSIONS PAID		5,670.00		5,670.00 DR
			5,670.00		5,670.00 DR
(Pensions Pai	d) Schuffelen, Frank - Pension (Account Based	Pension 3) (SCHFRA00118P)			
17/06/2021	PENSIONS PAID		3,575.00		3,575.00 DR
			3,575.00		3,575.00 DR
(Pensions Pai	d) Schuffelen, Gillian - Pension (Account Base	d Pension) (SCHGIL00002P)			
<u>ti ciisidiis i ai</u>					
17/06/2021	PENSIONS PAID	11	1,970.00		11,970.00 DR

# **General Ledger**

Transaction Date	Description	Units	Debit	Credit	Balance \$
Pensions Paid	) Schuffelen, Gillian - Pension (Account Based Pension	2) (SCHGIL00035P)			
17/06/2021	PENSIONS PAID	5,1	90.00		5,190.00 DR
		5,1	90.00		5,190.00 DR
Pensions Paid	) Schuffelen, Gillian - Pension (Account Based Pension	3) (SCHGIL00122P)			
17/06/2021	PENSIONS PAID	3,5	75.00		3,575.00 DR
		3,5	75.00		3,575.00 DR
ome Tax Expe	ense (48500)				
ncome Tax Ex	pense (48500)				
30/06/2021	Create Entries - Franking Credits Adjustment -			749.11	749.11 CR
20/06/2024	30/06/2021	7.4	70.45		6 420 04 DE
30/06/2021	Create Entries - Income Tax Expense - 30/06/2021		79.15		6,430.04 DR
		7,1	79.15	749.11	6,430.04 DR
fit/Loss Alloc	ation Account (49000)				
Profit/Loss Allo	cation Account (49000)				
29/08/2020	Create Entries - Profit/Loss Allocation -	1	07.12		107.12 DR
29/08/2020	29/08/2020 Create Entries - Profit/Loss Allocation -		60.65		167.77 DR
29/08/2020	29/08/2020 Create Entries - Profit/Loss Allocation -		32.41		200.18 DR
29/08/2020	29/08/2020 Create Entries - Profit/Loss Allocation -	1	27.92		328.10 DR
29/08/2020	29/08/2020 Create Entries - Profit/Loss Allocation - 29/08/2020		55.49		383.59 DR
29/08/2020	Create Entries - Profit/Loss Allocation - 29/08/2020		32.41		416.00 DR
30/08/2020	System Member Journals	100,0	00.00		100,416.00 DR
30/08/2020	System Member Journals	100,0	00.00		200,416.00 DF
30/08/2020	System Member Journals	21,2	250.00		221,666.00 DF
30/08/2020	System Member Journals	21,2	250.00		242,916.00 DF
17/06/2021	System Member Journals			10,020.00	232,896.00 DR
17/06/2021	System Member Journals			5,670.00	227,226.00 DR
17/06/2021	System Member Journals			3,575.00	223,651.00 DR
17/06/2021	System Member Journals			11,970.00	211,681.00 DR
17/06/2021	System Member Journals			5,190.00	206,491.00 DR
17/06/2021	System Member Journals			3,575.00	202,916.00 DR
30/06/2021	Create Entries - Profit/Loss Allocation - 30/06/2021	71,7	98.92		274,714.92 DR
30/06/2021	Create Entries - Profit/Loss Allocation - 30/06/2021	40,6	36.64		315,351.56 DR
30/06/2021	Create Entries - Profit/Loss Allocation - 30/06/2021	21,7	20.14		337,071.70 DR
30/06/2021	Create Entries - Profit/Loss Allocation - 30/06/2021	21,7	'20.14		358,791.84 DR
30/06/2021	Create Entries - Profit/Loss Allocation - 30/06/2021	85,7	'52.64		444,544.48 DF
30/06/2021	Create Entries - Profit/Loss Allocation -	37,1	88.49		481,732.97 DR
30/06/2021	30/06/2021 Create Entries - Profit/Loss Allocation - 30/06/2021	21,7	'20.14		503,453.11 DR
30/06/2021	Create Entries - Profit/Loss Allocation - 30/06/2021	21,7	20.14		525,173.25 DR
30/06/2021	Create Entries - Income Tax Expense		71.49		525,244.74 DR
30/06/2021	Allocation - 30/06/2021 Create Entries - Income Tax Expense Allocation - 30/06/2021		40.46		525,285.20 DR
30/06/2021	Create Entries - Income Tax Expense		21.63		525,306.83 DR

# **General Ledger**

Date	Description	Units Debit	Credit	Balance
	Allocation - 30/06/2021			
30/06/2021	Create Entries - Income Tax Expense Allocation - 30/06/2021	21.63		525,328.46 DI
30/06/2021	Create Entries - Income Tax Expense Allocation - 30/06/2021	85.35		525,413.81 DI
30/06/2021	Create Entries - Income Tax Expense Allocation - 30/06/2021	37.03		525,450.84 DI
30/06/2021	Create Entries - Income Tax Expense Allocation - 30/06/2021	21.63		525,472.47 DI
30/06/2021	Create Entries - Income Tax Expense Allocation - 30/06/2021	21.63		525,494.10 DI
		565,494.10	40,000.00	525,494.10 DI
Opening Baland	<u>se (50010)</u>			
(Opening Bala	ance) Schuffelen, Frank - Accumulation (SCHFR	A00001A)		
01/07/2020	Opening Balance			227,403.74 CF
01/07/2020	Close Period Journal	227,403.74		0.00 DF
		227,403.74		0.00 DF
(Opening Bala	ance) Schuffelen, Frank - Pension (Account Base	ed Pension) (SCHFRA00002P)		
01/07/2020	Opening Balance			419,340.57 CF
01/07/2020	Close Period Journal	18,423.99		400,916.58 CF
		18,423.99		400,916.58 CI
(Opening Bala	ance) Schuffelen, Frank - Pension (Account Base	ed Pension 2) (SCHFRA00032P)		
01/07/2020	Close Period Journal		226,949.94	226,949.94 CF
			226,949.94	226,949.94 CI
(Opening Bala	ance) Schuffelen, Frank - Pension (Account Base	ed Pension 3) (SCHERA00118P)	<u> </u>	·
01/07/2020	Close Period Journal	ca r cholori o, (com revice r lor)	121,313.65	121,313.65 CF
01/01/2020	Close i ellou soumai		121,313.65	121,313.65 CF
(On a min m Dala	Color (COLO	1,000044)	121,313.03	121,313.03 CI
· · ·	ance) Schuffelen, Gillian - Accumulation (SCHGI	<u>L0000TA)</u>		000 454 04 05
01/07/2020	Opening Balance			208,154.94 CF
01/07/2020	Close Period Journal			0.00 DI
		208,154.94		0.00 DF
		208,154.94		0.00 DF
· · ·	ance) Schuffelen, Gillian - Pension (Account Bas	208,154.94		0.00 DF
01/07/2020	Opening Balance	208,154.94 eed Pension) (SCHGIL00002P)		0.00 DF 495,817.13 CF
· · ·		208,154.94 sed Pension) (SCHGIL00002P)		0.00 DF 495,817.13 CF 478,663.22 CF
01/07/2020	Opening Balance	208,154.94 eed Pension) (SCHGIL00002P)		0.00 DF 495,817.13 CF
01/07/2020 01/07/2020	Opening Balance	208,154.94 red Pension) (SCHGIL00002P)  17,153.91  17,153.91		0.00 DF 495,817.13 CF 478,663.22 CF
01/07/2020 01/07/2020	Opening Balance Close Period Journal	208,154.94 red Pension) (SCHGIL00002P)  17,153.91  17,153.91	207,749.04	0.00 DF 495,817.13 CF 478,663.22 CF
01/07/2020 01/07/2020 (Opening Bala	Opening Balance Close Period Journal ance) Schuffelen, Gillian - Pension (Account Bas	208,154.94 red Pension) (SCHGIL00002P)  17,153.91  17,153.91	207,749.04 <b>207,749.04</b>	495,817.13 CF 478,663.22 CF 478,663.22 CF
01/07/2020 01/07/2020 (Opening Bala 01/07/2020	Opening Balance Close Period Journal ance) Schuffelen, Gillian - Pension (Account Bas	208,154.94  ied Pension) (SCHGIL00002P)  17,153.91  17,153.91  ied Pension 2) (SCHGIL00035P)		495,817.13 CF 478,663.22 CF 478,663.22 CF 207,749.04 CF
01/07/2020 01/07/2020 (Opening Bala 01/07/2020	Opening Balance Close Period Journal  ance) Schuffelen, Gillian - Pension (Account Bas Close Period Journal	208,154.94  ied Pension) (SCHGIL00002P)  17,153.91  17,153.91  ied Pension 2) (SCHGIL00035P)		0.00 DF 495,817.13 CF 478,663.22 CF 478,663.22 CF 207,749.04 CF 207,749.04 CF
01/07/2020 01/07/2020 (Opening Bala 01/07/2020	Opening Balance Close Period Journal  ance) Schuffelen, Gillian - Pension (Account Bas Close Period Journal  ance) Schuffelen, Gillian - Pension (Account Bas	208,154.94  ied Pension) (SCHGIL00002P)  17,153.91  17,153.91  ied Pension 2) (SCHGIL00035P)	207,749.04	0.00 DF 495,817.13 CF 478,663.22 CF 478,663.22 CF 207,749.04 CF 207,749.04 CF
01/07/2020 01/07/2020 (Opening Bala 01/07/2020	Opening Balance Close Period Journal  ance) Schuffelen, Gillian - Pension (Account Base Close Period Journal  ance) Schuffelen, Gillian - Pension (Account Base Close Period Journal	208,154.94  ied Pension) (SCHGIL00002P)  17,153.91  17,153.91  ied Pension 2) (SCHGIL00035P)	<b>207,749.04</b> 121,313.63	0.00 DF 495,817.13 CF 478,663.22 CF 478,663.22 CF 207,749.04 CF 207,749.04 CF
01/07/2020 01/07/2020 (Opening Bala 01/07/2020 (Opening Bala 01/07/2020	Opening Balance Close Period Journal  ance) Schuffelen, Gillian - Pension (Account Base Close Period Journal  ance) Schuffelen, Gillian - Pension (Account Base Close Period Journal	208,154.94  led Pension) (SCHGIL00002P)  17,153.91  17,153.91  led Pension 2) (SCHGIL00035P)  led Pension 3) (SCHGIL00122P)	<b>207,749.04</b> 121,313.63	0.00 DI 495,817.13 CI 478,663.22 CI 478,663.22 CI 207,749.04 CI 207,749.04 CI
01/07/2020 01/07/2020 (Opening Bala 01/07/2020 (Opening Bala 01/07/2020 Contributions (Scientifications)	Opening Balance Close Period Journal  ance) Schuffelen, Gillian - Pension (Account Base Close Period Journal  ance) Schuffelen, Gillian - Pension (Account Base Close Period Journal  Close Period Journal  52420)  Schuffelen, Frank - Accumulation (SCHFRA00)	208,154.94  led Pension) (SCHGIL00002P)  17,153.91  17,153.91  led Pension 2) (SCHGIL00035P)  led Pension 3) (SCHGIL00122P)	<b>207,749.04</b> 121,313.63	0.00 Di 495,817.13 Cl 478,663.22 Cl 478,663.22 Cl 207,749.04 Cl 207,749.04 Cl 121,313.63 Cl
01/07/2020 01/07/2020 (Opening Bala 01/07/2020 (Opening Bala 01/07/2020  Contributions (South Contributions 01/07/2020	Opening Balance Close Period Journal  ance) Schuffelen, Gillian - Pension (Account Base Close Period Journal  ance) Schuffelen, Gillian - Pension (Account Base Close Period Journal  Close Period Journal  52420) Close Schuffelen, Frank - Accumulation (SCHFRA00) Opening Balance	208,154.94  led Pension) (SCHGIL00002P)  17,153.91  17,153.91  ied Pension 2) (SCHGIL00035P)  led Pension 3) (SCHGIL00122P)	<b>207,749.04</b> 121,313.63	0.00 Di 495,817.13 CI 478,663.22 CI 478,663.22 CI 207,749.04 CI 207,749.04 CI 121,313.63 CI 121,313.63 CI
01/07/2020 01/07/2020  (Opening Bala 01/07/2020  (Opening Bala 01/07/2020  (Contributions (Supering Contributions (Supering Co	Opening Balance Close Period Journal  ance) Schuffelen, Gillian - Pension (Account Base Close Period Journal  ance) Schuffelen, Gillian - Pension (Account Base Close Period Journal  52420) Schuffelen, Frank - Accumulation (SCHFRA00 Opening Balance Close Period Journal	208,154.94  led Pension) (SCHGIL00002P)  17,153.91  17,153.91  led Pension 2) (SCHGIL00035P)  led Pension 3) (SCHGIL00122P)	207,749.04 121,313.63 121,313.63	0.00 DF  495,817.13 CF  478,663.22 CF  207,749.04 CF  207,749.04 CF  121,313.63 CF  125,000.00 CF  0.00 DF
01/07/2020 01/07/2020 (Opening Bala 01/07/2020 (Opening Bala 01/07/2020  Contributions (South Contributions 01/07/2020	Opening Balance Close Period Journal  ance) Schuffelen, Gillian - Pension (Account Base Close Period Journal  ance) Schuffelen, Gillian - Pension (Account Base Close Period Journal  Close Period Journal  52420) Close Schuffelen, Frank - Accumulation (SCHFRA00) Opening Balance	208,154.94  led Pension) (SCHGIL00002P)  17,153.91  17,153.91  ied Pension 2) (SCHGIL00035P)  led Pension 3) (SCHGIL00122P)	<b>207,749.04</b> 121,313.63	0.00 Di 495,817.13 CI 478,663.22 CI 478,663.22 CI 207,749.04 CI 207,749.04 CI 121,313.63 CI 121,313.63 CI

# **General Ledger**

Balance	Credit	Debit	Units	Description	Transaction Date
			001A <u>)</u>	) Schuffelen, Gillian - Accumulation (SCHGIL000	(Contributions)
125,000.00 C				Opening Balance	01/07/2020
0.00 🗅		125,000.00		Close Period Journal	01/07/2020
100,000.00 C	100,000.00			System Member Journals	30/08/2020
125,000.00 C	25,000.00			System Member Journals	30/08/2020
125,000.00 C	125,000.00	125,000.00			
				(Loss) (53100)	are of Profit/(I
			IFRA00001A)	it/(Loss)) Schuffelen, Frank - Accumulation (SCF	(Share of Profi
1.00 C				Opening Balance	01/07/2020
0.00 🗅		1.00		Close Period Journal	01/07/2020
0.00 D		1.00			
		0002P)	Based Pension) (SCHFRA00	it/(Loss)) Schuffelen, Frank - Pension (Account E	(Share of Profi
9,448.32 C				Opening Balance	01/07/2020
0.00 ₺		9,448.32		Close Period Journal	01/07/2020
107.12 C	107.12			Create Entries - Profit/Loss Allocation - 29/08/2020	29/08/2020
71,906.04 C	71,798.92			Create Entries - Profit/Loss Allocation - 30/06/2021	30/06/2021
71,906.04 C	71,906.04	9,448.32		00/00/2021	
		00032P)	Based Pension 2) (SCHFRA	it/(Loss)) Schuffelen, Frank - Pension (Account E	(Share of Profi
5,179.23 C				Opening Balance	01/07/2020
0.00 ₺		5,179.23		Close Period Journal	01/07/2020
60.65 C	60.65			Create Entries - Profit/Loss Allocation -	29/08/2020
40,697.29 C	40,636.64			29/08/2020 Create Entries - Profit/Loss Allocation - 30/06/2021	30/06/2021
40,697.29 C	40,697.29	5,179.23		30/00/2021	
		00118P <u>)</u>	Based Pension 3) (SCHFRA	it/(Loss)) Schuffelen, Frank - Pension (Account E	(Share of Profi
31.87 C				Opening Balance	01/07/2020
0.00 🗅		31.87		Close Period Journal	01/07/2020
32.41 C	32.41			Create Entries - Profit/Loss Allocation - 29/08/2020	29/08/2020
21,752.55 C	21,720.14			Create Entries - Profit/Loss Allocation - 30/06/2021	30/06/2021
21,752.55 C	21,752.55	31.87		30/00/2021	
		00166P)	Based Pension 4) (SCHFRA	rit/(Loss)) Schuffelen, Frank - Pension (Account E	(Share of Profi
21,720.14 C	21,720.14			Create Entries - Profit/Loss Allocation - 30/06/2021	30/06/2021
21,720.14 C	21,720.14			30/00/2021	
			HGIL00001A)	it/(Loss)) Schuffelen, Gillian - Accumulation (SCI	(Share of Profi
1.00 C				Opening Balance	01/07/2020
0.00 🗅		1.00		Close Period Journal	01/07/2020
0.00 D		1.00		Statut annu Caluman Cillian Danaina (A	(Chana - ( D
11 100 01 0		uuzr)	<u> Daseu Pension) (SCHGIL00</u>	(Account Opening Release	`
11,188.91 C		44 400 04		Opening Balance	01/07/2020
0.00 🗅	407.00	11,188.91		Close Period Journal	01/07/2020
407.00.0	127.92			Create Entries - Profit/Loss Allocation - 29/08/2020	29/08/2020
127.92 C	85 752 G4				30/06/2024
127.92 C 85,880.56 C <b>85,880.56 C</b>	85,752.64 <b>85,880.56</b>	11,188.91		Create Entries - Profit/Loss Allocation - 30/06/2021	30/06/2021

# **General Ledger**

Balance \$	Credit	Debit	Units	Description	Transaction Date
		0035P)	t Based Pension 2) (SCHGIL00	it/(Loss)) Schuffelen, Gillian - Pension (Account	(Share of Prof
4,741.98 CF				Opening Balance	01/07/2020
0.00 DF		4,741.98		Close Period Journal	01/07/2020
55.49 CF	55.49			Create Entries - Profit/Loss Allocation - 29/08/2020	29/08/2020
37,243.98 CF	37,188.49	4.744.00		Create Entries - Profit/Loss Allocation - 30/06/2021	30/06/2021
37,243.98 CF	37,243.98	4,741.98		"I// and North falls O'lling Danie (Annual	(Ob ( Do- (
- · · · - · -		<u>)122P)</u>	t Based Pension 3) (SCHGIL00	it/(Loss)) Schuffelen, Gillian - Pension (Account	
31.87 CF				Opening Balance	01/07/2020
0.00 DF		31.87		Close Period Journal	01/07/2020
32.41 CF	32.41			Create Entries - Profit/Loss Allocation - 29/08/2020	29/08/2020
21,752.55 CF	21,720.14			Create Entries - Profit/Loss Allocation - 30/06/2021	30/06/2021 C
21,752.55 CF	21,752.55	31.87			
		<u>)170P)</u>	t Based Pension 4) (SCHGIL00	it/(Loss)) Schuffelen, Gillian - Pension (Account	•
21,720.14 CF	21,720.14			Create Entries - Profit/Loss Allocation - 30/06/2021	30/06/2021
21,720.14 CF	21,720.14				
				330)	ncome Tax (533
			<u>001A)</u>	Schuffelen, Frank - Accumulation (SCHFRA000	(Income Tax)
0.31 CF				Opening Balance	01/07/2020
0.00 DF		0.31		Close Period Journal	01/07/2020
0.00 DF		0.31			
			ension) (SCHFRA00002P)	Schuffelen, Frank - Pension (Account Based Pe	(Income Tax)
100.61 CF				Opening Balance	01/07/2020
0.00 DF		100.61		Close Period Journal	01/07/2020
71.49 CF	71.49			Create Entries - Income Tax Expense	30/06/2021
71.49 CF	71.49	100.61		Allocation - 30/06/2021	
			ension 2) (SCHFRA00032P)	Schuffelen, Frank - Pension (Account Based Pe	(Income Tax)
56.97 CF				Opening Balance	01/07/2020
0.00 DF		56.97		Close Period Journal	01/07/2020
40.46 CF	40.46			Create Entries - Income Tax Expense	30/06/2021
40.46 CF	40.46	56.97		Allocation - 30/06/2021	
			ension 3) (SCHFRA00118P)	Schuffelen, Frank - Pension (Account Based Pe	(Income Tax)
30.47 CF			, ,	Opening Balance	01/07/2020
0.00 DF		30.47		Close Period Journal	01/07/2020
21.63 CF	21.63			Create Entries - Income Tax Expense Allocation - 30/06/2021	30/06/2021
21.63 CF	21.63	30.47		Allocation - 30/00/2021	
			ension 4) (SCHFRA00166P)	Schuffelen, Frank - Pension (Account Based Pe	(Income Tax)
21.63 CF	21.63			Create Entries - Income Tax Expense Allocation - 30/06/2021	30/06/2021
21.63 CF	21.63			Allocation - 50/00/2021	
			001A)	Schuffelen, Gillian - Accumulation (SCHGIL000	(Income Tax)
0.32 CF				Opening Balance	01/07/2020
0.00 DF		0.32		Close Period Journal	01/07/2020

# **General Ledger**

Transaction Date	Description	Units Debit	Credit	Balance
(Income Tax)	Schuffelen, Gillian - Pension (Account Based	Pension) (SCHGIL00002P)		
01/07/2020	Opening Balance			120.11 CF
01/07/2020	Close Period Journal	120.11		0.00 DF
30/06/2021	Create Entries - Income Tax Expense Allocation - 30/06/2021		85.35	85.35 CF
<i>"</i>	0.1 ((1.1.0))	120.11	85.35	85.35 CF
,	Schuffelen, Gillian - Pension (Account Based	Pension 2) (SCHGIL00035P)		
01/07/2020	Opening Balance	50.40		52.12 CF
01/07/2020	Close Period Journal	52.12		0.00 DF
30/06/2021	Create Entries - Income Tax Expense Allocation - 30/06/2021		37.03	37.03 CF
		52.12	37.03	37.03 CR
(Income Tax)	Schuffelen, Gillian - Pension (Account Based	I Pension 3) (SCHGIL00122P)		
01/07/2020	Opening Balance			30.44 CR
01/07/2020	Close Period Journal	30.44		0.00 DR
30/06/2021	Create Entries - Income Tax Expense Allocation - 30/06/2021		21.63	21.63 CR
	7 III. GG/GG/202 1	30.44	21.63	21.63 CR
(Income Tax)	Schuffelen, Gillian - Pension (Account Based	Pension 4) (SCHGIL00170P)		
30/06/2021	Create Entries - Income Tax Expense Allocation - 30/06/2021		21.63	21.63 CR
			21.63	21.63 CR
ontributions T	ax (53800 <u>)</u>			
(Contributions	S Tax) Schuffelen, Frank - Accumulation (SCH	HFRA00001A)		
01/07/2020	Opening Balance			3,750.00 DR
01/07/2020	Close Period Journal		3,750.00	0.00 DR
30/08/2020	System Member Journals	3,750.00		3,750.00 DR
		3,750.00	3,750.00	3,750.00 DR
(Contributions	S Tax) Schuffelen, Gillian - Accumulation (SCI	HGIL00001A)		
01/07/2020	Opening Balance			3,750.00 DR
01/07/2020	Close Period Journal		3,750.00	0.00 DR
30/08/2020	System Member Journals	3,750.00		3,750.00 DR
		3,750.00	3,750.00	3,750.00 DR
ensions Paid (	<u>[54160]</u>			
(Pensions Pai	d) Schuffelen, Frank - Pension (Account Bas	ed Pension) (SCHFRA00002P)		
01/07/2020	Opening Balance			27,972.92 DR
01/07/2020	Close Period Journal		27,972.92	0.00 DR
17/06/2021	System Member Journals	10,020.00		10,020.00 DR
		10,020.00	27,972.92	10,020.00 DR
(Pensions Pai	d) Schuffelen, Frank - Pension (Account Bas	ed Pension 2) (SCHFRA00032P)		
01/07/2020	Opening Balance			5,690.00 DR
	Class Daried Journal		5,690.00	0.00 DR
01/07/2020	Close Period Journal			5,670.00 DR
	System Member Journals	5,670.00		0,070.00 21
01/07/2020		5,670.00 5,670.00	5,690.00	5,670.00 DR
01/07/2020 17/06/2021		5,670.00	5,690.00	
01/07/2020 17/06/2021	System Member Journals	5,670.00	5,690.00	

# **General Ledger**

Transaction Date	Description	Units De	ebit Credit	Balance \$
(Pensions Pai	d) Schuffelen, Gillian - Pension (Account Bas	ed Pension) (SCHGIL00002P)		
01/07/2020	Opening Balance			28,462.93 DR
01/07/2020	Close Period Journal		28,462.93	0.00 DR
17/06/2021	System Member Journals	11,970	0.00	11,970.00 DR
		11,970	0.00 28,462.93	11,970.00 DR
(Pensions Pai	d) Schuffelen, Gillian - Pension (Account Bas	ed Pension 2) (SCHGIL00035P)		_
01/07/2020	Opening Balance			5,200.00 DR
01/07/2020	Close Period Journal		5,200.00	0.00 DR
17/06/2021	System Member Journals	5,190	1.00	5,190.00 DR
		5,190	5,200.00	5,190.00 DR
(Pensions Pai	d) Schuffelen, Gillian - Pension (Account Bas	ed Pension 3) (SCHGIL00122P)		
17/06/2021	System Member Journals	3,575	5.00	3,575.00 DR
		3,575	.00	3,575.00 DR
nternal Transfe	ers In (56100 <u>)</u>			
(Internal Trans	sfers In) Schuffelen, Frank - Pension (Accoun	at Based Pension 2) (SCHFRA00032P)		
01/07/2020	Opening Balance			227,403.74 CR
01/07/2020	Close Period Journal	227,403	3.74	0.00 DR
		227,403	3.74	0.00 DR
(Internal Trans	sfers In) Schuffelen, Frank - Pension (Accour	at Based Pension 3) (SCHFRA00118P)		
01/07/2020	Opening Balance	, , , , , , , , , , , , , , , , , , , ,		121,251.31 CR
01/07/2020	Close Period Journal	121,251	31	0.00 DR
01/01/2020	Close Ferred Courties	121,251		0.00 DR
(Internal Trans	sfers In) Schuffelen, Frank - Pension (Accour	<del></del>		
30/08/2020	New Pension Member	TO DESCRIPTION OF THE PROPERTY	121,250.00	121,250.00 CR
30/00/2020	New Felision Member		121,250.00	121,250.00 CR
(Internal Trans	ofore In) Schuffeler Cillian Bassian (Assault	ot Record Renaises 2) (SCHICH 00025D)	121,230.00	121,230.00 OK
	sfers In) Schuffelen, Gillian - Pension (Accour	IL Based Perision 2) (SCHGIL00035P)		000 454 04 00
01/07/2020	Opening Balance	000.45	104	208,154.94 CR
01/07/2020	Close Period Journal	208,154		0.00 DR
<del></del>		208,154	.54	0.00 DR
,	sfers In) Schuffelen, Gillian - Pension (Accour	nt Based Pension 3) (SCHGIL00122P)		
01/07/2020	Opening Balance			121,251.32 CR
01/07/2020	Close Period Journal	121,251		0.00 DR
		121,251	.32	0.00 DR
	sfers In) Schuffelen, Gillian - Pension (Accou	nt Based Pension 4) (SCHGIL00170P)		
30/08/2020	New Pension Member		121,250.00	121,250.00 CR
			121,250.00	121,250.00 CR
ternal Transfe	ers Out (57100)			
(Internal Trans	sfers Out) Schuffelen, Frank - Accumulation (	SCHFRA00001A)		
01/07/2020	Opening Balance			348,655.05 DR
01/07/2020	Close Period Journal		348,655.05	0.00 DR
30/08/2020	New Pension Member	121,250	0.00	121,250.00 DR
		121,250	0.00 348,655.05	121,250.00 DR
(Internal Trans	sfers Out) Schuffelen, Gillian - Accumulation	(SCHGIL00001A)		

# Alpha Bit Super Fund General Ledger

Transaction Date	Description	Units Debit	Credit	Balance \$
01/07/2020	Close Period Journal		329,406.26	0.00 DR
30/08/2020	New Pension Member	121,250.00		121,250.00 DR
	_	121,250.00	329,406.26	121,250.00 DR
Bank Accounts	(60400)			
CUA 5109214	14 (CUA51092144 <u>)</u>			
01/07/2020	Opening Balance			1,000.03 DR
30/06/2021	FROM CASHBOOK	24,000.17		25,000.20 DR
30/06/2021	FROM CASHBOOK		23,999.41	1,000.79 DR
		24,000.17	23,999.41	1,000.79 DR
CUA 5109492	29 (CUA51094929)			
30/06/2021	FROM CASHBOOK	5,505.24		5,505.24 DR
		5,505.24		5,505.24 DR
CUA 5109627	74 (CUA51096274)			
01/07/2020	Opening Balance			82,373.30 DR
30/06/2021	FROM CASHBOOK	19,758.18		102,131.48 DR
30/06/2021	FROM CASHBOOK		2,127.37	100,004.11 DR
	_	19,758.18	2,127.37	100,004.11 DR
Heritage Bank	x 14764105 S13 (HBS14764105)			
01/07/2020	Opening Balance			40.74 DR
30/06/2021	FROM CASHBOOK	81,982.09		82,022.83 DR
30/06/2021	FROM CASHBOOK		82,021.78	1.05 DR
	_	81,982.09	82,021.78	1.05 DR
Heritage Bank	x 14764105 S12 (HBS14764105S12)			
30/06/2021		1,385,939.30		1,385,939.30 DR
30/06/2021			1,385,929.88	9.42 DR
		1,385,939.30	1,385,929.88	9.42 DR
Heritage Bank	<u>(14764105 S12.1 (HBS14764105S121)</u>			
30/06/2021	FROM CASHBOOK	50,023.30		50,023.30 DR
30/06/2021	FROM CASHBOOK		50,021.00	2.30 DR
	_	50,023.30	50,021.00	2.30 DR
Heritage Bank	<u>( 14764105 S12.2 (HBS14764105S122)</u>			
30/06/2021	FROM CASHBOOK	40,043.57		40,043.57 DR
		40,043.57		40,043.57 DR
Heritage Bank	<u> </u>			
01/07/2020	Opening Balance			250,251.24 DR
30/06/2021	FROM CASHBOOK	1,277,136.30		1,527,387.54 DR
30/06/2021	FROM CASHBOOK		1,430,587.93	96,799.61 DR
	_	1,277,136.30	1,430,587.93	96,799.61 DR
Heritage Bank	<u>(14764105 S26.1 (HBS14764105S261)</u>			
30/06/2021	FROM CASHBOOK	300,026.37		300,026.37 DR
30/06/2021	FROM CASHBOOK		50,000.00	250,026.37 DR
	_	300,026.37	50,000.00	250,026.37 DR
<u>Heritage Bank</u>	<u>&lt; 14764105 S26.2 (HBS14764105S262)</u>			
Heritage Bank	<u>k 14764105 S26.2 (HBS14764105S262)</u> FROM CASHBOOK	260,026.37		260,026.37 DR

# **General Ledger**

Transaction Date	Description	Units	Debit	Credit	Balance \$
	_		260,026.37	10,000.00	250,026.37 DR
Saxo Capital	Markets Cash A/C (SaxoCapital)				
01/07/2020	Opening Balance				768.87 DR
24/09/2020	DIV RECEIVED		57.00		825.87 DR
04/01/2021	FROM CASHBOOK			19,651.24	18,825.37 CR
11/01/2021	FROM CASHBOOK			14,787.33	33,612.70 CR
13/01/2021	FROM CASHBOOK		14,568.14		19,044.56 CR
26/02/2021	FROM CASHBOOK			19,431.35	38,475.91 CR
12/03/2021	DIV REC		57.60		38,418.31 CR
18/03/2021	DIV REC		160.00		38,258.31 CR
19/03/2021	FROM CASHBOOK			1,478.38	39,736.69 CR
24/03/2021	DIV REC		1,176.00		38,560.69 CR
30/03/2021			49.05		38,511.64 CR
13/04/2021			17,143.52		21,368.12 CR
19/04/2021	FROM CASHBOOK			27,012.26	48,380.38 CR
20/04/2021	FROM CASHBOOK		9,518.22		38,862.16 CR
26/05/2021	DIV REC		17.00		38,845.16 CR
25/06/2021	DIV REC		203.00		38,642.16 CR
30/06/2021	FROM CASHBOOK		40,000.00		1,357.84 DR
			82,949.53	82,360.56	1,357.84 DR
SelfWealth Ca	ash A/C (SelfWealth)				
07/06/2021	SELF WEALTH TRANSACTIONS		20,000.00		20,000.00 DR
07/06/2021	SELF WEALTH TRANSACTIONS			18,018.00	1,982.00 DR
	_		20,000.00	18,018.00	1,982.00 DR
Term Deposits	(60800)				
HB TD No. 86	<u>63596 (863596)</u>				
01/07/2020	Opening Balance				250,000.00 DR
30/06/2021	FROM CASHBOOK			250,000.00	0.00 DR
				250,000.00	0.00 DR
Distributions Re	eceivable (61800)				
Alpha Bit Unit	t Trust (ALPHAUNITTRUST)				
30/06/2021	TAKING UP DIST RECEIVABLE		600.26		600.26 DR
	<del>-</del>		600.26		600.26 DR
Shares in Lister	d Companies (Australian) (77600)				
The A2 Milk C	Company Limited (A2M.AX)				
01/07/2020	Opening Balance	500.00			9,330.00 DR
29/08/2020	Revaluation - 28/08/2020 @ \$17.470000 (System Price) - 500.000000 Units on hand			595.00	8,735.00 DR
13/01/2021	FROM CASHBOOK	(500.00)		9,440.37	705.37 CR
13/01/2021	Unrealised Gain writeback as at 13/01/2021		110.37		595.00 CR
			595.00		0.00 DR
30/06/2021	Revaluation - 30/06/2021 @ \$0.000000 -				
30/06/2021	Revaluation - 30/06/2021 @ \$0.000000 - 0.000000 Units on hand	0.00	705.37	10,035.37	0.00 DR
30/06/2021  Altium Limited	0.000000 Units on hand	0.00	705.37	10,035.37	0.00 DR
	0.000000 Units on hand	<b>0.00</b> 300.00	705.37	10,035.37	<b>0.00 DR</b> 9,744.00 DR

# **General Ledger**

lit Bala	Credit	Debit	Units	Description	Transaction Date
				(System Price) - 300.000000 Units on hand	
<b>7</b> 6 964	9,790.76		(300.00)	FROM CASHBOOK	13/01/2021
1,011.	,	46.76	,	Unrealised Gain writeback as at 13/01/2021	13/01/2021
00 0.	1,011.00			Revaluation - 30/06/2021 @ \$0.000000 - 0.000000 Units on hand	30/06/2021
76 0.	10,801.76	1,057.76	0.00	0.000000 Offics Officiality	
				Limited (AX1.AX)	Accent Group
4,739.		4,739.65	2,000.00	FROM CASHBOOK	04/01/2021
65 0.	4,739.65		(2,000.00)	FROM CASHBOOK	20/04/2021
65 0.	4,739.65	4,739.65	0.00	_	
				(BLD.AX)	Boral Limited.
3,474.		3,474.50	500.00	SELF WEALTH TRANSACTIONS	07/06/2021
3,675.		200.50		Revaluation - 30/06/2021 @ \$7.350000 (System Price) - 500.000000 Units on hand	30/06/2021
3,675.		3,675.00	500.00		
				ensland Limited. (BOQ.AX)	Bank Of Quee
860.		860.69	100.00	FROM CASHBOOK	19/03/2021
911.		50.31		Revaluation - 30/06/2021 @ \$9.110000 (System Price) - 100.000000 Units on hand	30/06/2021
911.		911.00	100.00		
				dings Ltd (BRN.AX)	Brainchip Holo
617.		617.69	1,000.00	FROM CASHBOOK	19/03/2021
69 0.	617.69		(1,000.00)		13/04/2021
69 0.	617.69	617.69	0.00	<del>-</del>	
				th Bank Of Australia. (CBA.AX)	Commonwealt
7,676.		7,676.27	90.00	FROM CASHBOOK	11/01/2021
7,761.		85.25	1.00	TAKING UP CBA DIV REINVESTED	09/04/2021
9,088.		1,326.65		Revaluation - 30/06/2021 @ \$99.870000 (System Price) - 91.000000 Units on hand	30/06/2021
9,088.		9,088.17	91.00	_	
				roup Limited (CCP.AX)	Credit Corp G
4,925.		4,925.61	160.00	FROM CASHBOOK	04/01/2021
61 0.	4,925.61		(160.00)	FROM CASHBOOK	20/04/2021
61 0.	4,925.61	4,925.61	0.00		
				imited (DSK.AX)	Dusk Group Li
13,955.		13,955.19	4,000.00	FROM CASHBOOK	19/04/2021
14,600.		644.81		Revaluation - 30/06/2021 @ \$3.650000 (System Price) - 4,000.000000 Units on hand	30/06/2021
14,600.		14,600.00	4,000.00		
				tals Group Ltd (FMG.AX)	Fortescue Met
9,716.		9,716.68	400.00	FROM CASHBOOK	26/02/2021
19,431.		9,714.67	400.00	FROM CASHBOOK	26/02/2021
35 0.	19,431.35		(800.00)		13/04/2021
35 0.	19,431.35	19,431.35	0.00		

# **General Ledger**

Transaction Date	Description	Units	Debit	Credit	Balance
07/06/2021	SELF WEALTH TRANSACTIONS	8,000.00	909.50		909.50 DI
30/06/2021	Revaluation - 30/06/2021 @ \$0.092000 (System Price) - 8,000.000000 Units on hand			173.50	736.00 D
	<u> </u>	8,000.00	909.50	173.50	736.00 D
Mineral Reso	urces Limited (MIN.AX)				
07/06/2021	SELF WEALTH TRANSACTIONS	70.00	3,439.50		3,439.50 D
30/06/2021	Revaluation - 30/06/2021 @ \$53.730000 (System Price) - 70.000000 Units on hand		321.60		3,761.10 D
		70.00	3,761.10		3,761.10 D
Matador Minir	ng Limited (MZZ.AX)				
07/06/2021	SELF WEALTH TRANSACTIONS	1,600.00	905.50		905.50 D
30/06/2021	Revaluation - 30/06/2021 @ \$0.450000 (System Price) - 1,600.000000 Units on hand			185.50	720.00 D
		1,600.00	905.50	185.50	720.00 D
Nine Entertair	nment Co. Holdings Limited (NEC.AX)				
07/06/2021	SELF WEALTH TRANSACTIONS	1,100.00	3,309.50		3,309.50 D
30/06/2021	Revaluation - 30/06/2021 @ \$2.910000 (System Price) - 1,100.000000 Units on hand			108.50	3,201.00 D
	_	1,100.00	3,309.50	108.50	3,201.00 D
Oz Minerals L	<u> Limited (OZL.AX)</u>				
07/06/2021	SELF WEALTH TRANSACTIONS	100.00	2,550.00		2,550.00 D
30/06/2021	Revaluation - 30/06/2021 @ \$22.480000 (System Price) - 100.000000 Units on hand			302.00	2,248.00 D
	_	100.00	2,550.00	302.00	2,248.00 D
Race Oncolog	gy Ltd (RAC.AX)				
19/04/2021	FROM CASHBOOK	4,000.00	13,057.07		13,057.07 D
30/06/2021	Revaluation - 30/06/2021 @ \$3.670000 (System Price) - 4,000.000000 Units on hand		1,622.93		14,680.00 D
	<u> </u>	4,000.00	14,680.00		14,680.00 D
Reece Limited	d (REH.AX)				
07/06/2021	SELF WEALTH TRANSACTIONS	150.00	3,429.50		3,429.50 D
30/06/2021	Revaluation - 30/06/2021 @ \$23.610000 (System Price) - 150.000000 Units on hand		112.00		3,541.50 D
		150.00	3,541.50		3,541.50 D
Westpac Ban	king Corporation (WBC.AX)				
11/01/2021	FROM CASHBOOK	350.00	7,111.06		7,111.06 D
30/06/2021	Revaluation - 30/06/2021 @ \$25.810000 (System Price) - 350.000000 Units on hand		1,922.44		9,033.50 D
	<u> </u>	350.00	9,033.50		9,033.50 D
nits in Listed	Unit Trusts (Australian) (78200)				
Vanguard Div	rersified High Growth Index Etf (VDHG.AX)				
	FROM CASHBOOK	175.00	9,985.98		9,985.98 D
04/01/2021			708.27		10,694.25 DI
30/06/2021	Revaluation - 30/06/2021 @ \$61.110000 (System Price) - 175.000000 Units on hand		100.21		.0,0020 2

# **General Ledger**

Transaction Date	Description	Units	Debit	Credit	Balance \$
Units in Unlisted	d Unit Trusts (Australian) (78400)				
Alpha Bit Unit	Trust (ALPHAUNITTRUST)				
01/07/2020	Opening Balance	980,000.00			981,127.00 DR
30/06/2021	Revaluation - 30/06/2021 @ \$1.290816 (Exit)		283,872.68		1,264,999.68 DR
	- 980,000.000000 Units on hand	980,000.00	283,872.68		1,264,999.68 DR
Income Tax Pay	able/Refundable (85000)				
Income Tax Page 1	ayable/Refundable (85000)				
01/07/2020	Opening Balance				1,394.65 CR
30/06/2021	FROM CASHBOOK		3,696.00		2,301.35 DR
30/06/2021	REALLOCATING 2020 TAX LIABILITY		1,394.65		3,696.00 DR
30/06/2021	PAYG INSTALL PAID JULY		1,232.00		4,928.00 DR
30/06/2021	Create Entries - Franking Credits Adjustment -		749.11		5,677.11 DR
30/06/2021	30/06/2021 Create Entries - Income Tax Expense -			7,179.15	1,502.04 CR
	30/06/2021		7,071.76	7,179.15	1,502.04 CR
PAYG Instalmer			7,071.70	7,173.13	1,302.04 OK
	ent Payable (86000)				
30/06/2021	PAYG INSTALL PAID JULY			1,232.00	1,232.00 CR
00/00/2021				1,232.00	1,232.00 CR
Sundry Creditor	<u> </u>				
Sundry Credite	ors (88000)				
30/06/2021	ACCOUNTANCY FEES PAID JULY 2021			2,200.00	2,200.00 CR
				2,200.00	2,200.00 CR
Creditors - ATO	(88010)				
Creditors - AT	O (88010)				
30/06/2021	REALLOCATING 2020 TAX LIABILITY			1,653.65	1,653.65 CR
	_			1,653.65	1,653.65 CR
Sundry Creditor					
Sundry Credite	ors-ABUT (88011)				
01/07/2020	Opening Balance				21,673.82 CR
30/06/2021			21,673.82		0.00 DR
	_		21,673.82		0.00 DR
Sundry Creditor	rs-F&G (88012)				
Sundry Credite	ors-F&G (88012)				
01/07/2020	Opening Balance				4,660.65 CR
30/06/2021	11. 3		4,660.65		0.00 DR
30/06/2021	FROM CASHBOOK		•	173.52	173.52 CR
30/06/2021	FROM CASHBOOK			86.76	260.28 CR
			4,660.65	260.28	260.28 CR
Manual Suspens	se Account (99900)				
Manual Suspe	ense Account (99900)				
07/06/2021	SELF WEALTH TRANSACTIONS			20,000.00	20,000.00 CR
30/06/2021				1,381,717.03	1,401,717.03 CR
30/06/2021				478.81	1,402,195.84 CR

# **General Ledger**

Balance \$	Credit	Debit	Units	Description	Transaction Date
1,102,209.40 CF		299,986.44			30/06/2021
842,212.11 CF		259,997.29			30/06/2021
842,211.11 CF		1.00			30/06/2021
842,210.11 CF		1.00			30/06/2021
82,600.43 CF		759,609.68			30/06/2021
82,601.43 CF	1.00			FROM CASHBOOK	30/06/2021
132,601.43 CF	50,000.00			FROM CASHBOOK	30/06/2021
132,603.43 CF	2.00			FROM CASHBOOK	30/06/2021
102,582.43 CF		30,021.00		FROM CASHBOOK	30/06/2021
82,582.43 CF		20,000.00		FROM CASHBOOK	30/06/2021
82,583.43 CF	1.00			FROM CASHBOOK	30/06/2021
92,583.43 CF	10,000.00			FROM CASHBOOK	30/06/2021
92,585.43 CF	2.00			FROM CASHBOOK	30/06/2021
122,606.43 CF	30,021.00			FROM CASHBOOK	30/06/2021
422,592.87 CF	299,986.44			FROM CASHBOOK	30/06/2021
372,592.87 CF		50,000.00		FROM CASHBOOK	30/06/2021
632,590.16 CF	259,997.29			FROM CASHBOOK	30/06/2021
622,590.16 CF		10,000.00		FROM CASHBOOK	30/06/2021
627,778.16 CF	5,188.00			FROM CASHBOOK	30/06/2021
628,089.62 CF	311.46			FROM CASHBOOK	30/06/2021
641,936.59 CF	13,846.97			FROM CASHBOOK	30/06/2021
1,401,546.27 CF	759,609.68			FROM CASHBOOK	30/06/2021
1,352,679.37 CF		48,866.90		FROM CASHBOOK	30/06/2021
29,037.66 DR		1,381,717.03		FROM CASHBOOK	30/06/2021
29,039.66 DR		2.00		FROM CASHBOOK	30/06/2021
29,041.66 DR		2.00		FROM CASHBOOK	30/06/2021
19,825.24 CF	48,866.90			FROM CASHBOOK	30/06/2021
21,641.15 CF	1,815.91			FROM CASHBOOK	30/06/2021
7,794.18 CF		13,846.97		FROM CASHBOOK	30/06/2021
16,205.82 DF		24,000.00		FROM CASHBOOK	30/06/2021
16,684.63 DF		478.81		FROM CASHBOOK	30/06/2021
36,684.63 DF		20,000.00		FROM CASHBOOK	30/06/2021
56,684.63 DR		20,000.00		FROM CASHBOOK	30/06/2021
32,684.63 DF	24,000.00	·		FROM CASHBOOK	30/06/2021
51,496.04 DR		18,811.41		FROM CASHBOOK	30/06/2021
56,684.04 DF		5,188.00		FROM CASHBOOK	30/06/2021
37,872.63 DF	18,811.41	,		FROM CASHBOOK	30/06/2021
39,688.54 DF	,	1,815.91		FROM CASHBOOK	30/06/2021
40,000.00 DF		311.46		FROM CASHBOOK	30/06/2021
20,000.00 DF	20,000.00			FROM CASHBOOK	30/06/2021
0.00 DF	20,000.00			FROM CASHBOOK	30/06/2021
0.00 DR	2,964,656.90	2,964,656.90		-	
				<u> </u>	Suspense (9990
				<u>001)</u>	Suspense (999
50,000.00 DF		50,000.00		CONTRIBUTIONS	30/08/2020
250,000.00 DF		200,000.00		CONTRIBUTIONS	30/08/2020
249,950.95 DF	49.05				30/03/2021

### **General Ledger**

As at 30 June 2021

Transaction Date	Description	Units	Debit	Credit	Balance \$
09/04/2021	TAKING UP CBA DIV REINVESTED		49.05		250,000.00 DR
17/06/2021	PENSIONS PAID			40,000.00	210,000.00 DR
30/06/2021				2.00	209,998.00 DR
30/06/2021			40,000.00		249,998.00 DR
30/06/2021	FROM CASHBOOK			50,000.00	199,998.00 DR
30/06/2021	FROM CASHBOOK			200,000.00	2.00 CR
30/06/2021	FROM CASHBOOK			1,232.00	1,234.00 CR
30/06/2021	FROM CASHBOOK			1.00	1,235.00 CR
30/06/2021	FROM CASHBOOK			1.00	1,236.00 CR
30/06/2021	FROM CASHBOOK			2,058.93	3,294.93 CR
30/06/2021	FROM CASHBOOK			10,150.92	13,445.85 CR
30/06/2021	FROM CASHBOOK			2,390.13	15,835.98 CR
30/06/2021	FROM CASHBOOK			15,207.00	31,042.98 CR
30/06/2021	FROM CASHBOOK			1,232.00	32,274.98 CR
30/06/2021	TAKING UP DIST RECEIVABLE			600.26	32,875.24 CR
30/06/2021	DIST RECEIVED		32,875.24		0.00 DR
	_		322,924.29	322,924.29	0.00 DR

Total Debits: 9,607,423.95
Total Credits: 9,607,423.95

### **Statement of Financial Position**

	Note	2021	2020
		\$	\$
Assets			
Investments			
Shares in Listed Companies (Australian)	2	66,195.27	19,074.0
Units in Listed Unit Trusts (Australian)	3	10,694.25	0.0
Units in Unlisted Unit Trusts (Australian)	4	1,264,999.68	981,127.0
Total Investments	- -	1,341,889.20	1,000,201.0
Other Assets			
Distributions Receivable		600.26	0.0
Heritage Bank 14764105 S13		1.05	40.7
Heritage Bank 14764105 S26		96,799.61	250,251.2
CUA 51092144		1,000.79	1,000.0
HB TD No. 863596		0.00	250,000.0
CUA 51096274		100,004.11	82,373.3
Saxo Capital Markets Cash A/C		1,357.84	768.8
Heritage Bank 14764105 S12		9.42	0.0
Heritage Bank 14764105 S12.1		2.30	0.0
Heritage Bank 14764105 S12.2		40,043.57	0.0
Heritage Bank 14764105 S26.1		250,026.37	0.0
Heritage Bank 14764105 S26.2		250,026.37	0.0
CUA 51094929		5,505.24	0.0
SelfWealth Cash A/C		1,982.00	0.0
Total Other Assets	-	747,358.93	584,434.1
Total Assets	-	2,089,248.13	1,584,635.1
Less:			
Liabilities			
Income Tax Payable		1,502.04	1,394.6
PAYG Instalment Payable		1,232.00	0.0
Sundry Creditors		2,200.00	0.0
Creditors - ATO		1,653.65	0.0
Sundry Creditors-ABUT		0.00	21,673.8
Sundry Creditors-F&G		260.28	4,660.6
Total Liabilities	-	6,847.97	27,729.1
Net assets available to pay benefits	- -	2,082,400.16	1,556,906.0

### **Statement of Financial Position**

	Note	2021	2020
		\$	\$
Liability for accrued benefits allocated to members' accounts	6, 7		
Schuffelen, Frank - Pension (Account Based Pension)		462,874.11	400,916.58
Schuffelen, Frank - Pension (Account Based Pension 2)		262,017.69	226,949.94
Schuffelen, Frank - Pension (Account Based Pension 3)		139,512.83	121,313.65
Schuffelen, Frank - Pension (Account Based Pension 4)		142,991.77	0.00
Schuffelen, Gillian - Pension (Account Based Pension)		552,659.13	478,663.22
Schuffelen, Gillian - Pension (Account Based Pension 2)		239,840.05	207,749.04
Schuffelen, Gillian - Pension (Account Based Pension 3)		139,512.81	121,313.63
Schuffelen, Gillian - Pension (Account Based Pension 4)		142,991.77	0.00
Total Liability for accrued benefits allocated to members' accounts	<u>-</u>	2,082,400.16	1,556,906.06

### **Operating Statement**

For the year ended 30 June 2021

	Note	2021	2020
		\$	\$
Income			
Investment Income			
Trust Distributions	10	32,875.24	28,225.41
Dividends Received	9	1,804.90	0.00
Interest Received		7,248.73	5,484.90
Investment Gains			
Changes in Market Values	11	282,454.27	(157.13)
Contribution Income			
Employer Contributions		260.28	260.28
Personal Concessional		49,739.72	49,739.72
Personal Non Concessional		200,000.00	200,000.00
Total Income		574,383.14	283,553.18
Expenses			
Accountancy Fees		2,200.00	2,200.00
ATO Supervisory Levy		259.00	259.00
Auditor's Remuneration		0.00	462.00
Bank Charges		0.00	8.00
	•	2,459.00	2,929.00
Member Payments			
Pensions Paid		40,000.00	67,325.85
Total Expenses		42,459.00	70,254.85
Benefits accrued as a result of operations before income tax		531,924.14	213,298.33
Income Tax Expense	12	6,430.04	7,108.65
Benefits accrued as a result of operations	-	525,494.10	206,189.68

# Alpha Bit Super Fund Fund Summary Report

As at 30 June 2021

**Fund Details** 

Date Formed: 10/11/2015 Period: 01/07/2020 - 30/06/2021

Tax File Number: Provided Fund Type: SMSF
ABN: 22167402818 GST Registered: No

Postal Address: Physical Address:

PO Box 208 Unit 802 6 Oxley Avenue

Woody Point, Queensland 4019 Woody Point, Queensland 4019

#### Members

Number of Members: 2

Name	Age	Member Accounts	Pension Accounts	Tax File Number	Beneficiary Details
Schuffelen, Frank	75	5	4	Provided	Provided
Schuffelen, Gillian	72	5	4	Provided	Provided

#### **Fund Relationships**

Relationship Type	Contact
Accountant	Sam Greco & Co Chartered Accountants
Auditor	Super Audits Pty Ltd
Auditor	Boys, Anthony
Bookkeeper	Sam Greco & Co Chartered Accountants
Fund Contact	Schuffelen, Frank
Tax Agent	Sam Greco & Co Chartered Accountants
Trustee	Schuffelen, Frank
Trustee	Schuffelen, Gillian

Cannot generate Depreciation Schodule report, EPPOP. There is no data. Depreciation Schodule Pepo	rt cannot bo
Cannot generate Depreciation Schedule report. ERROR - There is no data. Depreciation Schedule Report displayed.	t cannot be