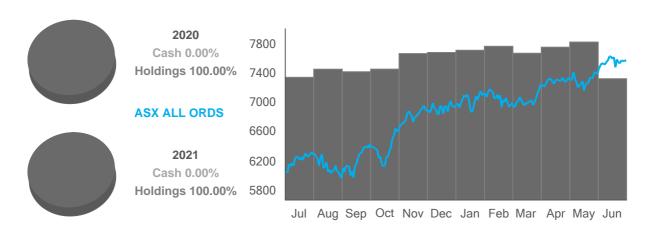


# **Financial Year Summary**

01 Jul 2020 - 30 Jun 2021

Summary Information A/C 260948	+/-	
Holdings valuation at start of period		\$519,550.53
Holdings valuation at end of period	\$46,266.20	\$565,816.72
Portfolio at start of period		\$519,550.53
Portfolio at end of period	\$46,266.20	\$565,816.72
Total portfolio value		\$565,816.72
Total brokerage		\$457.81
Information service fees		\$0.00
Estimated dividends and distributions		\$16,339.89
Estimated franking credits		\$4,035.21





# **Holdings valuation**

## 01 Jul 2020 - 30 Jun 2021



#### Holdings valuation at 1 Jul 2020

\$519,550.53

#### **Equities**

ASX code	Description	Quantity	Price	Value	
ARG	ARGO FPO	983	\$7.190	\$7,067.77	
СВА	CWLTH BANK FPO	500	\$69.420	\$34,710.00	
FGG	FUTURE GLB FPO	70,944	\$1.145	\$81,230.88	
HBRD	BETAHYBRID TMF UNITS	13,000	\$10.040	\$130,520.00	
LSF	L1 LS FUND FPO	45,000	\$1.220	\$54,900.00	
MEC	MORPHICEEF FPO	103,000	\$0.880	\$90,640.00	
MOE	MOELISAUS FPO	6,300	\$3.450	\$21,735.00	
MSL	MSL SOLTNS FPO	250,000	\$0.056	\$14,000.00	
QRI	QUAL RE IF UNITS	46,875	\$1.425	\$66,796.88	
WBC	WESTPAC FPO	1,000	\$17.950	\$17,950.00	
			Sub total	\$519,550.53	

### Holdings valuation at 30 Jun 2021

\$565,816.72

#### **Equities**

ASX code	Description	Quantity	Price	Value	
ARG	ARGO FPO	983	\$8.930	\$8,778.19	
СВА	CWLTH BANK FPO	500	\$99.870	\$49,935.00	
FGG	FUTURE GLB FPO	51,337	\$1.540	\$79,058.98	
HBRD	BETAHYBRID TMF UNITS	6,000	\$10.320	\$61,920.00	
KKC	KKR CR INC UNITS	21,500	\$2.280	\$49,020.00	
LSF	L1 LS FUND FPO	32,655	\$2.540	\$82,943.70	
MAF	MA FIN GRP FPO	3,641	\$5.660	\$20,608.06	
MEC	MORPHICEEF FPO	78,625	\$1.250	\$98,281.25	
MSL	MSL SOLTNS FPO	250,000	\$0.135	\$33,750.00	



# Holdings valuation (continued)

01 Jul 2020 - 30 Jun 2021

			Sub total	\$565,816.72	
VBC	WESTPAC FPO	1,000	\$25.810	\$25,810.00	
JWL	UNITIGROUP FPO	10,534	\$3.310	\$34,867.54	
SYD	SYDAIRPORT STAPLED	3,600	\$5.790	\$20,844.00	



# Holdings valuation (continued)

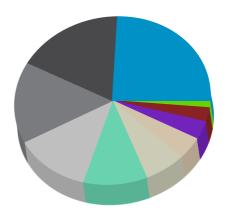
01 Jul 2020 - 30 Jun 2021

**Holdings valuation at 1 Jul 2020** 

\$519,550.53

## Holdings composition 1 Jul 2020

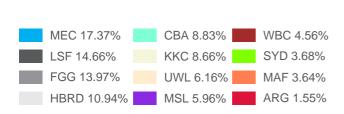


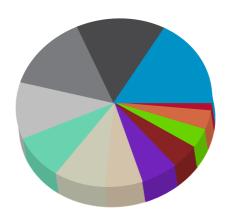


**Holdings valuation at 30 Jun 2021** 

\$565,816.72

## Holdings composition 30 Jun 2021





While every effort has been made to provide you with an accurate statement, we give no warranty of accuracy or reliability and take no responsibility for any errors or omissions including negligence by any officers, employees or agents. We encourage you to confirm the information, holdings and valuations contained herein. Information contained in the report may only relate to the period since you commenced our service.

4 of 14

# **Transaction summary**

## 01 Jul 2020 - 30 Jun 2021



FGG FUTURE GLB INVEST CO ORDINARY

Date Ty	ype	Action	Quantity (	Unit price	Trade value	Brokerage	Other fees	GST	Total value
28/09/2017 In		Transfer	23,450	\$1.0662	\$25,001.72	\$0.00	\$0.00	\$0.00	\$25,001.72
08/08/2018 Bu	uy	B3831890	22,000	\$1.3800	\$30,360.00	\$30.36	\$0.00	\$3.04	\$30,393.40
28/08/2018 Bu	uy	B3867329	14,300	\$1.3800	\$19,734.00	\$19.74	\$0.00	\$1.97	\$19,755.71
15/10/2018 In		Transfer	11,194	\$1.3400	\$14,999.96	\$0.00	\$0.00	\$0.00	\$14,999.96
09/06/2021 Se	ell	S21013293	(19,607)	\$1.5300	(\$29,998.71)	\$30.00	\$0.00	\$3.00	(\$29,965.71)
		Sub total	51,337						

#### HBRD BETA ACTIVE HYBRIDS TMF UNITS

Date Ty	pe Action	Quantity	Unit price	Trade value	Brokerage	Other fees	GST	Total value
08/06/2018 Bu	y B37310	5,000	\$9.8800	\$49,400.00	\$49.40	\$0.00	\$4.94	\$49,454.34
27/09/2018 Bu	B39152	59 2,000	\$10.0700	\$20,140.00	\$20.14	\$0.00	\$2.01	\$20,162.15
18/03/2019 Bu	ıy B41981	7,000	\$9.9600	\$69,720.00	\$69.72	\$0.00	\$6.97	\$69,796.69
15/04/2019 Bu	ıy B42474	4,000	\$10.0000	\$40,000.00	\$40.00	\$0.00	\$4.00	\$40,044.00
13/12/2019 Se	ell S47449	(5,000)	\$10.1600	(\$50,800.00)	\$50.80	\$0.00	\$5.08	(\$50,744.12)
31/07/2020 Se	S20040	319 (1,377)	\$10.0400	(\$13,825.08)	\$18.18	\$0.00	\$1.82	(\$13,805.08)
16/09/2020 Se	ell S20194	990 (5,623)	\$10.1300	(\$56,960.99)	\$56.96	\$0.00	\$5.70	(\$56,898.33)
	Sub to	tal 6,000						

#### KKC KKR CREDIT INC FUND ORDINARY UNITS

Date	Туре	Action	Quantity l	Jnit price	Trade value	Brokerage	Other fees	GST	Total value
31/07/2020	Buy	B20040289	21,500	\$1.8882	\$40,597.06	\$40.60	\$0.00	\$4.06	\$40,641.72



# Transaction summary (continued)

01 Jul 2020 - 30 Jun 2021

		Sub total	21,500						
LSF		L1 LONG S	HORT FUN	ID ORDIN	IARY				
Date	Type	Action	Quantity (	Jnit price	Trade value	Brokerage	Other fees	GST	Total value
18/03/2019	Buy	B4197861	45,000	\$1.4600	\$65,700.00	\$65.70	\$0.00	\$6.57	\$65,772.27
04/06/2021	Sell	S21001724	(12,345)	\$2.4300	(\$29,998.35)	\$30.00	\$0.00	\$3.00	(\$29,965.35)
		Sub total	32,655						
MAF		MA FINANO	CIAL GROU	JP ORDIN	IARY				
Date	Туре	Action	Quantity (	Jnit price	Trade value	Brokerage	Other fees	GST	Total value
04/06/2021	In	Transfer	6,300	\$3.9743	\$25,037.97	\$0.00	\$0.00	\$0.00	\$25,037.97
30/06/2021	Sell	S21075440	(2,659)	\$5.6400	(\$14,996.76)	\$18.18	\$0.00	\$1.82	(\$14,976.76
	$\neg$	Sub total	3,641						
MEC		MORPHIC	EEF LTD O	RDINARY	<b>(</b>				
Date	Type	Action	Quantity (	Jnit price	Trade value	Brokerage	Other fees	GST	Total value
26/03/2019	Buy	B4213049	55,500	\$0.9000	\$49,950.00	\$49.95	\$0.00	\$5.00	\$50,004.95
19/06/2019	Buy	B4372588	22,500	\$0.8900	\$20,025.00	\$20.03	\$0.00	\$2.00	\$20,047.03
28/02/2020	Buy	B4904075	25,000	\$0.9950	\$24,874.99	\$24.87	\$0.00	\$2.49	\$24,902.35
04/08/2020	Buy	B20045711	27,000	\$0.9400	\$25,380.00	\$25.38	\$0.00	\$2.54	\$25,407.92
08/03/2021	Sell	S20735074	(26,785)	\$1.1200	(\$29,999.20)	\$30.00	\$0.00	\$3.00	(\$29,966.20
04/06/2021	Sell	S21002729	(768)	\$1.2200	(\$936.96)	\$18.18	\$0.00	\$1.82	(\$916.96
		S21002729 S21007030	(768) (508)	\$1.2200 \$1.2200	(\$936.96)	\$18.18 \$0.00		\$1.82 \$0.00	
04/06/2021 07/06/2021 22/06/2021	Sell				, ,		\$0.00		(\$916.96) (\$619.76) (\$28,430.08)



# Transaction summary (continued)

## 01 Jul 2020 - 30 Jun 2021

MOE		MOELIS AU	JSTRALIA	LTD ORD	DINARY				
Date	Туре	Action	Quantity	Unit price	Trade value	Brokerage	Other fees	GST	Total value
03/06/2019	Buy	B4339519	6,300	\$3.9699	\$25,010.46	\$25.01	\$0.00	\$2.50	\$25,037.97
04/06/2021	Out	Transfer	(6,300)	\$3.9743	(\$25,037.97)	\$0.00	\$0.00	\$0.00	(\$25,037.97)
		Sub total	0						
QRI		QUALITAS	RE INCOM	IE ORDIN	IARY UNITS				
Date	Туре	Action	Quantity	Unit price	Trade value	Brokerage	Other fees	GST	Total value
18/10/2019	In	Transfer	46,875	\$0.0000	\$0.00	\$0.00	\$0.00	\$0.00	\$0.00
04/06/2021	Sell	S21001936	(46,875)	\$1.6450	(\$77,109.36)	\$77.11	\$0.00	\$7.71	(\$77,024.54)
		Sub total	0						
	`								
SYD		SYD AIRPO	RT FPO/U	NITS STA	APLED				
SYD Date	Туре	SYD AIRPO	Quantity		APLED  Trade value	Brokerage	Other fees	GST	Total value
						Brokerage \$19.80	Other fees \$0.00	<b>GST</b> \$1.98	<b>Total value</b> \$19,821.78
Date		Action	Quantity	Unit price	Trade value				
Date		<b>Action</b> B20198458	3,600 3,600	<b>Unit price</b> \$5.5000	<b>Trade value</b> \$19,800.00				
Date 17/09/2020		Action B20198458 Sub total	3,600 3,600	Unit price \$5.5000	<b>Trade value</b> \$19,800.00				
Date 17/09/2020 UWL	Buy	Action B20198458 Sub total UNITI GRO	Quantity (3,600) 3,600 UP LTD OF	Unit price \$5.5000	<b>Trade value</b> \$19,800.00	\$19.80	\$0.00	\$1.98	\$19,821.78
Date 17/09/2020 UWL Date	Buy  Type  Buy	Action  B20198458  Sub total  UNITI GRO  Action	Quantity 3,600 3,600  UP LTD OF	Unit price \$5.5000 RDINARY Unit price	Trade value \$19,800.00 Trade value	\$19.80 Brokerage	\$0.00 Other fees	\$1.98 GST	\$19,821.78  Total value
Date 17/09/2020  UWL  Date 16/09/2020	Type Buy In	Action B20198458 Sub total UNITI GRO Action B20194677	3,600 3,600 UP LTD OF Quantity (14,000	\$5.5000  RDINARY Unit price \$1.4200	Trade value \$19,800.00  Trade value \$19,880.00	\$19.80 Brokerage \$19.88	\$0.00  Other fees  \$0.00	\$1.98 <b>GST</b> \$1.99	\$19,821.78  Total value  \$19,901.87

Please note that the Transaction Date listed of any Off Market Transfers (Transfer) may not necessarily match the Date of Purchase listed on the Off Market transfer form.



# **Brokerage & information services**

## 01 Jul 2020 - 30 Jun 2021



August 2020	Amount	GST	Total
Brokerage and trail fees	\$25.38	\$2.54	\$27.92
Information services	\$0.00	\$0.00	\$0.00
	\$25.38	\$2.54	\$27.92

September 2020	Amount	GST	Total
Brokerage and trail fees	\$96.64	\$9.67	\$106.31
Information services	\$0.00	\$0.00	\$0.00
	\$96.64	\$9.67	\$106.31

March 2021	Amount	GST	Total
Brokerage and trail fees	\$50.09	\$5.01	\$55.10
Information services	\$0.00	\$0.00	\$0.00
	\$50.09	\$5.01	\$55.10



# Brokerage & information services (continued)

## 01 Jul 2020 - 30 Jun 2021

June 2021	Amount	GST	Total
Brokerage and trail fees	\$185.29	\$18.53	\$203.82
Information services	\$0.00	\$0.00	\$0.00
	\$185.29	\$18.53	\$203.82

Brokerage total	\$416.18	\$41.63	\$457.81
Information services total	\$0.00	\$0.00	\$0.00



# Estimated dividends & distributions

01 Jul 2020 - 30 Jun 2021

#### ARG ARGO INVESTMENTS ORDINARY

Ex div. date	Payment date	Туре	Div. amount	Franking %	Balance	Franking credit	Est. dividend
28/08/2020	18/09/2020	Final	\$0.14	100.00%	983	\$58.98	\$137.62
19/02/2021	12/03/2021	Interim	\$0.14	100.00%	983	\$58.98	\$137.62
			Estim	ated sub total		\$117.96	\$275.24

### CBA COMMONWEALTH BANK. ORDINARY

Ex div. date	Payment date	Туре	Div. amount	Franking %	Balance	Franking credit	Est. dividend
19/08/2020	30/09/2020	Final	\$0.98	100.00%	500	\$210.00	\$490.00
16/02/2021	30/03/2021	Interim	\$1.50	100.00%	500	\$321.43	\$750.00
			Estim	ated sub total		\$531.43	\$1,240.00

#### FGG FUTURE GLB INVEST CO ORDINARY

Ex div. date	Payment date	Туре	Div. amount	Franking %	Balance	Franking credit	Est. dividend
12/10/2020	23/10/2020	Interim	\$0.02	100.00%	70,944	\$608.09	\$1,418.88
			Estim	ated sub total		\$608.09	\$1,418.88



01 Jul 2020 - 30 Jun 2021

#### HBRD BETA ACTIVE HYBRIDS TMF UNITS

Ex div. date	Payment date	Туре	Div. amount	Franking %	Balance	Franking credit	Est. dividend	
01/07/2020	16/07/2020	Final	\$0.024746	88.13%	13,000	\$121.51	\$321.70	
03/08/2020	18/08/2020	Interim	\$0.022837	16.87%	11,623	\$19.19	\$265.43	
01/09/2020	16/09/2020	Interim	\$0.02278	12.52%	11,623	\$14.21	\$264.77	
01/10/2020	16/10/2020	Interim	\$0.021972	96.26%	6,000	\$54.39	\$131.83	
02/11/2020	17/11/2020	Interim	\$0.02148	79.04%	6,000	\$43.66	\$128.88	
01/12/2020	16/12/2020	Interim	\$0.022331	64.86%	6,000	\$37.24	\$133.99	
04/01/2021	19/01/2021	Interim	\$0.022321	85.34%	6,000	\$48.98	\$133.93	
01/02/2021	16/02/2021	Interim	\$0.020359	76.97%	6,000	\$40.30	\$122.15	
01/03/2021	16/03/2021	Interim	\$0.020112	68.62%	6,000	\$35.49	\$120.67	
01/04/2021	20/04/2021	Interim	\$0.023637	92.63%	6,000	\$56.30	\$141.82	
03/05/2021	18/05/2021	Interim	\$0.021557	83.42%	6,000	\$46.24	\$129.34	
01/06/2021	17/06/2021	Interim	\$0.021849	75.39%	6,000	\$42.36	\$131.09	
			Estim	ated sub total		\$559.87	\$2,025.60	

#### KKC KKR CREDIT INC FUND ORDINARY UNITS

Ex div. date	Payment date	Туре	Div. amount	Franking %	Balance	Franking credit	Est. dividend
29/09/2020	15/10/2020	Interim	\$0.025	0.00%	21,500	\$0.00	\$537.50
30/12/2020	15/01/2021	Interim	\$0.025	0.00%	21,500	\$0.00	\$537.50
30/03/2021	15/04/2021	Interim	\$0.025	0.00%	21,500	\$0.00	\$537.50
			Estim	ated sub total		\$0.00	\$1,612.50



01 Jul 2020 - 30 Jun 2021

#### LSF L1 LONG SHORT FUND ORDINARY

Ex div. date	Payment date	Туре	Div. amount	Franking %	Balance	Franking credit	Est. dividend
01/03/2021	26/03/2021	Interim	\$0.015	100.00%	45,000	\$289.29	\$675.00
			Estim	ated sub total		\$289.29	\$675.00

#### MEC MORPHIC EEF LTD ORDINARY

Ex div. date	Payment date	Туре	Div. amount	Franking %	Balance	Franking credit	Est. dividend
09/07/2020	31/07/2020	Interim	\$0.01	100.00%	103,000	\$441.43	\$1,030.00
30/11/2020	17/12/2020	Final	\$0.015	100.00%	130,000	\$835.71	\$1,950.00
			Estim	ated sub total		\$1,277.14	\$2,980.00

#### MOE MOELIS AUSTRALIA LTD ORDINARY

ayment date	Type Di	v. amount	Franking %	Balance	Franking credit	Est. dividend
3/03/2021	Final	\$0.10	100.00%	6,300	\$270.00	\$630.00
		Estim	ated sub total		\$270.00	\$630.00
			/ <b>03/2021 Final</b> \$0.10	,	/03/2021 Final \$0.10 100.00% 6,300	/03/2021 Final \$0.10 100.00% 6,300 \$270.00



01 Jul 2020 - 30 Jun 2021

#### QRI QUALITAS RE INCOME ORDINARY UNITS

-								
Ex div. date	Payment date	Туре	Div. amount	Franking %	Balance	Franking credit	Est. dividend	
29/06/2020	15/07/2020	Final	\$0.007882	0.00%	46,875	\$0.00	\$369.47	
30/07/2020	17/08/2020	Interim	\$0.007914	0.00%	46,875	\$0.00	\$370.97	
28/08/2020	15/09/2020	Interim	\$0.008469	0.00%	46,875	\$0.00	\$396.98	
29/09/2020	15/10/2020	Interim	\$0.007956	0.00%	46,875	\$0.00	\$372.94	
29/10/2020	16/11/2020	Interim	\$0.008289	0.00%	46,875	\$0.00	\$388.55	
27/11/2020	15/12/2020	Interim	\$0.008076	0.00%	46,875	\$0.00	\$378.56	
30/12/2020	15/01/2021	Interim	\$0.008373	0.00%	46,875	\$0.00	\$392.48	
28/01/2021	17/02/2021	Interim	\$0.008692	0.00%	46,875	\$0.00	\$407.44	
25/02/2021	16/03/2021	Interim	\$0.00806	0.00%	46,875	\$0.00	\$377.81	
30/03/2021	19/04/2021	Interim	\$0.008163	0.00%	46,875	\$0.00	\$382.64	
29/04/2021	17/05/2021	Interim	\$0.007927	0.00%	46,875	\$0.00	\$371.58	
28/05/2021	17/06/2021	Interim	\$0.008176	0.00%	46,875	\$0.00	\$383.25	
			Estim	ated sub total		\$0.00	\$4,592.67	

#### WBC WESTPAC BANKING CORP ORDINARY

Ex div. date	Payment date	Туре	Div. amount	Franking %	Balance	Franking credit	Est. dividend
11/11/2020	18/12/2020	Final	\$0.31	100.00%	1,000	\$132.86	\$310.00
13/05/2021	25/06/2021	Interim	\$0.58	100.00%	1,000	\$248.57	\$580.00
			Estim	ated sub total		\$381.43	\$890.00



01 Jul 2020 - 30 Jun 2021

Estimated total

\$4.035.21

\$16,339.89

The information presented in this report is a general estimation and is intended as a guide for indicative purposes only. It is an extrapolation of our understanding of your holdings against publicly available dividend entitlement and payment information. It should not be considered a replacement for your own records. We encourage you to confirm the information and holdings represented here.

While every effort has been made to provide you with an accurate statement, we give no warranty of accuracy or reliability and take no responsibility for any errors or omissions including negligence by any officers, employees or agents. We encourage you to confirm the information, holdings and valuations contained herein. Information contained in the report may only relate to the period since you commenced our service.

>

14 of 14