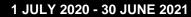
Financial Year Summary

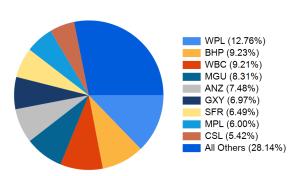




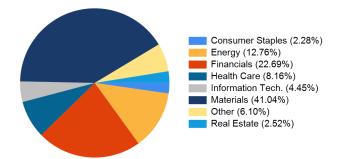
Portfolio Valuation	Account Number	Account Name	Value as at 30 June 2021
Shares	541185	MR MICHAEL ANTHONY CLARKE + MRS DEIRDRE MICHELE CLARKE <the a="" c="" clarke="" f="" family="" s=""></the>	\$1,052,904.69
CDIA	10450063	THE CLARKE FAMILY SUPER FUND	\$27,712.31
TOTAL PORTFOLIO VAL	UE		\$1,080,617.00

Allocation as at 30 June 2021

Shares in your portfolio



Sectors in your portfolio



Estimated Interest & Dividends	2020-2021 Financial Year
Est. Franked Dividends	\$21,190.71
Est. Unfranked Dividends	\$2,249.00
Est. Franking Credits	\$9,081.74
Est. Interest Received from Interest Rate Securities	\$0.00
Interest Received from Cash Account(s)	\$65.13
TOTAL INCOME	\$23,504.84

Fees & Charges	2020-2021 Financial Year
Total Brokerage (inc. GST)	\$800.20
Total Subscriptions (inc. GST)	\$0.00
Other Fees (inc. GST)	\$0.00
TOTAL FEES & CHARGES	\$800.20

Financial Year Summary





This statement only provides information for CDIA accounts that have been designated as the settlement account for your CommSec Share trading account as at 30 June. Please refer to NetBank for interest

The Interest shown is net of any non-resident or TFN withholding tax (if applicable). Please refer to Netbank for bank fees paid on your designated CDIA settlement account in the financial year.

This statement is issued by Commonwealth Securities Limited ABN 60 067 254 399 AFSL 238814 ("CommSec"), a market participant of ASX and Chi-X Australia, a clearing participant of ASX Clear Pty Limited and a settlement participant of ASX Settlement Pty Limited. CommSec is a wholly owned but non-guaranteed subsidiary of the Commonwealth Bank of Australia ABN 48 123 124 AFSL 234945 ("CBA"). Information contained in this statement is believed to be accurate at the time the statement is generated. CBA and its subsidiaries do not accept any liability for any errors or omissions contained in this statement, or any responsibility for any action taken in reliance on this statement. This statement is a summary document only and it is not intended to replace any document which contains information that may be required for taxation purposes. You should therefore retain your CHESS statements, dividend statements, confirmation contract notes and bank account statements for your records in this regard. If there are any errors in this statement, please contact us on 13 15 19. The total brokerage outlined does not include any rebates you may have received over the financial year. Please refer to your transaction statement records for any rebates you may have received for the report period. This report only includes dividends paid for holdings held with CommSec. Any dividends paid (based on the ex-dividend date) prior to holdings being transferred to CommSec are not included in this report. This report may not include information on some accounts if you have switched products, transferred Holder Identification Numbers (HIN) or switched Participant Identification Number (PID) during the financial year. CommSec is not a registered tax practitioner and the information provided in this report does not constitute tax advice. The above information whilst based upon your holdings only takes into account those of your circumstances of which we are aware. It is recommended that you provide the report to your tax adviser or accountant in order that your particular circumstances can be properly addressed.

Address Commonwealth Securities Locked Bag 22, Australia Square NSW 1215 | Enquiries 13 15 19 | www.commsec.com.au

Portfolio Valuation

30 JUNE 2021



SHARES - 541185 - HIN 25772211 MR MICHAEL ANTHONY CLARKE + MRS DEIRDRE MICHELE CLARKE <THE CLARKE FAMILY S/F A/C>

Portfolio	Units	Unit Price	Portfolio Value	% of Portfolio
A2M - THE A2 MILK COMPANY FPO NZ (ORDINARY FULLY PAID)	4,000	\$6.0000	\$24,000.00	2.22%
ANZ - ANZ BANKING GRP LTD FPO (ORDINARY FULLY PAID)	2,798	\$28.1500	\$78,763.70	7.29%
BHP - BHP GROUP LIMITED FPO (ORDINARY FULLY PAID)	2,000	\$48.5700	\$97,140.00	8.99%
COL - COLES GROUP FPO (ORDINARY FULLY PAID)	1,000	\$17.0900	\$17,090.00	1.58%
COS - COSOL LIMITED FPO (ORDINARY FULLY PAID)	45,352	\$0.6300	\$28,571.76	2.64%
CSL - CSL LIMITED FPO (ORDINARY FULLY PAID)	200	\$285.1900	\$57,038.00	5.28%
FPH - FISHER & PAYKEL H. FPO NZX (ORDINARY FULLY PAID FOREIGN EXEMPT NZX)	1,000	\$28.9200	\$28,920.00	2.68%
GXY - GALAXY RESOURCES FPO (ORDINARY FULLY PAID)	20,000	\$3.6700	\$73,400.00	6.79%
HIQ - HITIQ LIMITED FPO (ORDINARY FULLY PAID)	40,000	\$0.1900	\$7,600.00	0.70%
IRE - IRESS LIMITED FPO (ORDINARY FULLY PAID)	2,000	\$12.9100	\$25,820.00	2.39%
JDR - JADAR RESOURCES FPO (ORDINARY FULLY PAID)	500,000	\$0.0220	\$11,000.00	1.02%
MGU - MAGNUM MINING & EXP FPO (ORDINARY FULLY PAID)	500,000	\$0.1750	\$87,500.00	8.10%
MPL - MEDIBANK PRIVATE LTD FPO (ORDINARY FULLY PAID)	20,000	\$3.1600	\$63,200.00	5.85%
NCM - NEWCREST MINING FPO (ORDINARY FULLY PAID)	1,000	\$25.2800	\$25,280.00	2.34%
NST - NORTHERN STAR FPO (ORDINARY FULLY PAID)	2,000	\$9.7800	\$19,560.00	1.81%
RFF - RURAL FUNDS GROUP STAPLED (FULLY PAID UNITS STAPLED SECURITIES)	10,000	\$2.6500	\$26,500.00	2.45%
RHP - RHIPE LTD FPO (ORDINARY FULLY PAID)	10,000	\$2.1000	\$21,000.00	1.94%
RRL - REGIS RESOURCES FPO (ORDINARY FULLY PAID)	15,000	\$2.3600	\$35,400.00	3.28%
SBM - ST BARBARA LIMITED FPO (ORDINARY FULLY PAID)	15,000	\$1.7050	\$25,575.00	2.37%
SFR - SANDFIRE RESOURCES FPO (ORDINARY FULLY PAID)	10,000	\$6.8300	\$68,300.00	6.32%
WBC - WESTPAC BANKING CORP FPO (ORDINARY FULLY PAID)	3,756	\$25.8100	\$96,942.36	8.97%
WPL - WOODSIDE PETROLEUM FPO (ORDINARY FULLY PAID)	6,047	\$22.2100	\$134,303.87	12.43%
		Sub Total	\$1,052,904.69	97.44%
Cash Accounts			Portfolio Value	% of Portfolio
CDIA - 06600010450063			\$27,712.31	2.56%
224.7 22333.6 133333		TOTAL	\$1,080,617.00	100.00%

Portfolio Valuation

30 JUNE 2021



This statement only provides information for CDIA accounts that have been designated as the settlement account for your CommSec Share trading account as at 30 June. Please refer to NetBank for interest income from all other CBA accounts.

The Interest shown is net of any non-resident or TFN withholding tax (if applicable). Please refer to Netbank for bank fees paid on your designated CDIA settlement account in the financial year.

This statement is issued by Commonwealth Securities Limited ABN 60 067 254 399 AFSL 238814 ("CommSec"), a market participant of ASX and Chi-X Australia, a clearing participant of ASX Clear Pty Limited and a settlement participant of ASX Settlement Pty Limited. CommSec is a wholly owned but non-guaranteed subsidiary of the Commonwealth Bank of Australia ABN 48 123 123 124 AFSL 234945 ("CBA"). Information contained in this statement is believed to be accurate at the time the statement is generated. CBA and its subsidiaries do not accept any liability for any errors or omissions contained in this statement, or any responsibility for any action taken in reliance on this statement. This statement is a summary document only and it is not intended to replace any document which contains information that may be required for taxation purposes. You should therefore retain your CHESS statements, dividend statements, confirmation contract notes and bank account statements for your records in this regard. If there are any errors in this statement, please contact us on 13 15 19. The total brokerage outlined does not include any rebates you may have received over the financial year. Please refer to your transaction statement records for any rebates you may have received for the report period. This report only includes dividends paid for holdings held with CommSec. Any dividends paid (based on the ex-dividend date) prior to holdings being transferred to CommSec are not included in this report. This report may not include information on some accounts if you have switched products, transferred Holder Identification Numbers (HIN) or switched Participant Identification Number (PID) during the financial year. CommSec is not a registered tax practitioner and the information provided in this report to your tax adviser or accountant in order that your particular circumstances can be properly addressed.

Address Commonwealth Securities Locked Bag 22, Australia Square NSW 1215 | Enquiries 13 15 19 | www.commsec.com.au

1 JULY 2020 - 30 JUNE 2021



SHARES - 541185 - HIN 25772211

MR MICHAEL ANTHONY CLARKE + MRS DEIRDRE MICHELE CLARKE < THE CLARKE FAMILY S/F A/C>

JDR - JADAR RESOURCES FPO (ORDINARY FULLY PAID)

213,084

15,000

21,916

70,000

180,000

Quantity Unit Price

\$.0280

\$.0280

\$.0280

\$.0360

\$.0370

Date

12-May-2021 Buy

11-May-2021 Buy

05-May-2021 Buy

17-Mar-2021 Buy

04-Mar-2021 Buy

Total Buys and Sells	2020 - 2021 Financial Year
Total Buys (inc. Brokerage + GST)	\$431,156.12
Total Sells (inc. Brokerage + GST)	\$78,660.05

GST

\$0.00 118206954

\$0.91 118156184

\$1.09 117878737

\$1.99 115728226

\$1.99 115157929

CNote

Total Value

\$5,966.35

\$429.96

\$625.60

\$2,541.90

\$6,681.90

A2M - THE	A2 MILK CO	MPANY FPO N	Z (ORDINAR	Y FULLY PAID)				
Date	Туре	Quantity	Unit Price	Trade Value	Brokerage+GST	GST	CNote	Total Value
11-May-2021	Buy	2,000	\$5.8200	\$11,640.00	\$31.90	\$2.90	118087998	\$11,671.9
12-Feb-2021	Buy	2,000	\$10.0500	\$20,100.00	\$31.90	\$2.90	113639756	\$20,131.90
				Sub Total	\$63.80	\$5.80		\$31,803.80
cos - coso	OL LIMITED	FPO (ORDINA	RY FULLY PA	ND)				
Date	Туре	•	Unit Price	<u> </u>	Brokerage+GST	GST	CNote	Total Value
29-Jan-2021	Buy	45,352	\$.6400	\$29,025.28	\$36.78	\$3.35	112850659	\$29,062.0
				Sub Total	\$36.78	\$3.35		\$29,062.06
CSL - CSL L	IMITED FP	O (ORDINARY I	FULLY PAID)					
Date	Туре	Quantity	Unit Price	Trade Value	Brokerage+GST	GST	CNote	Total Value
18-Aug-2020	Buy	200	\$287.8988	\$57,579.76	\$71.04	\$6.46	104548046	\$57,650.80
				Sub Total	\$71.04	\$6.46		\$57,650.80
FPH - FISHE	R & PAYKI	EL H. FPO NZX	(ORDINARY	FULLY PAID FO	REIGN EXEMPT NZ	(X)		
Date	Туре	Quantity	Unit Price	Trade Value	Brokerage+GST	GST	CNote	Total Value
24-Feb-2021	Buy	1,000	\$27.7353	\$27,735.34	\$35.24	\$3.21	114586971	\$27,770.58
				Sub Total	\$35.24	\$3.21		\$27,770.58
LUO LUTIO	LIMITED E	DO (ORDINARY	ELU L V DAID					
		Occartific		·	Drokere es CCT	- COT	CNote	Total Value
Date	Type	-	Unit Price		Brokerage+GST	GST ©1.00	CNote	Total Value
16-Jun-2021	⊔пиу	40,000	\$.2500	\$10,000.00	\$21.90	\$1.99	119499956	\$10,021.90

\$5,966.35

\$420.00

\$613.65

\$2,520.00

\$6,660.00

Trade Value Brokerage+GST

\$0.00

\$9.96

\$11.95

\$21.90

\$21.90

1 JULY 2020 - 30 JUNE 2021



				2171	^	AT 00		A
				Sub Total	\$65.71	\$5.98		\$16,245.71
MCD MCDI	UEDEO	NIS LTD EDO (ODD	INIADV EIII I	V DAID)				
Date	Type	N'S LTD FPO (ORD Quantity	Unit Price	Trade Value	Brokerage+GST	GST	CNote	Total Value
17-Feb-2021		-10,000	\$1.2675	-\$12,675.00	\$31.90		114074460	-\$12,643.10
30-Oct-2020		<u> </u>	•	. ,	\$31.90	·		· · ·
30-001-2020	Биу	10,000	\$2.2800	\$22,800.00 Sub Total	\$63.80	\$5.80	108501189	\$22,831.90 \$10,188.80
				Sub Total	φυσ.ου	\$5.60		\$10,100.0U
MGU - MAG	NUM M	INING & EXP FPO (ORDINARY I	FULLY PAID)				
Date	Туре	Quantity	Unit Price	Trade Value	Brokerage+GST	GST	CNote	Total Value
24-Feb-2021	Buy	350,000	\$.1050	\$36,750.00	\$46.05	\$4.19	114610902	\$36,796.05
06-Oct-2020	Buy	150,000	\$.0420	\$6,300.00	\$21.90	\$1.99	107233848	\$6,321.90
				Sub Total	\$67.95	\$6.18		\$43,117.95
MPL - MEDI	BANK	PRIVATE LTD FPO	(ORDINARY	FULLY PAID)				
Date	Type	Quantity	Unit Price	Trade Value	Brokerage+GST	GST	CNote	Total Value
18-Sep-2020	Buy	10,000	\$2.5000	\$25,000.00	\$31.90	\$2.90	106428783	\$25,031.90
06-Aug-2020	Buy	10,000	\$2.8000	\$28,000.00	\$35.56	\$3.24	104028734	\$28,035.56
				Sub Total	\$67.46	\$6.14		\$53,067.46
		MINING FPO (ORD		<u> </u>	D 1 007		0 11 1	=
Date	Туре	Quantity	Unit Price	Trade Value	Brokerage+GST	GST	CNote	Total Value
17-Feb-2021	Buy	1,000	\$24.6407	\$24,640.66	\$31.90		114079044	\$24,672.56
				Sub Total	\$31.90	\$2.90		\$24,672.56
NST - NORT	HERN	STAR FPO (ORDINA	ARY FULLY	PAID)				
Date	Туре	•	Unit Price	Trade Value	Brokerage+GST	GST	CNote	Total Value
05-Feb-2021	Buy	2,000	\$11.7800	\$23,560.00	\$31.90	\$2.90	113258452	\$23,591.90
				Sub Total	\$31.90	\$2.90		\$23,591.90
RRL - REGIS	S RESC	OURCES FPO (ORD	INARY FULL	Y PAID)				
Date	Type	Quantity	Unit Price	Trade Value	Brokerage+GST	GST	CNote	Total Value
28-Apr-2021	Buy	5,000	\$2.6000	\$13,000.00	\$31.90	\$2.90	117547471	\$13,031.90
24-Nov-2020	Buy	5,000	\$3.7000	\$18,500.00	\$31.90	\$2.90	109606862	\$18,531.90
30-Oct-2020	Buy	5,000	\$4.1500	\$20,750.00	\$31.90	\$2.90	108501421	\$20,781.90
				Sub Total	\$95.70	\$8.70		\$52,345.70
		A LIMITED FPO (OI		•				
Date	Туре		Unit Price	Trade Value	Brokerage+GST	GST	CNote	Total Value
11-Jan-2021	Buy	8,000	\$2.3000	\$18,400.00	\$31.90	\$2.90	111609685	\$18,431.90

1 JULY 2020 - 30 JUNE 2021



SBM - ST BARBARA LIMITED FPO (ORDINARY FULLY PAID)									
Date	Туре	Quantity	Unit Price	Trade Value	Brokerage+GST	GST	CNote	Total Value	
22-Oct-2020	Buy	7,000	\$2.9300	\$20,510.00	\$31.90	\$2.90	108061761	\$20,541.90	
				Sub Total	\$63.80	\$5.80		\$38,973.80	

SFR - SANDFIRE RESOURCES FPO (ORDINARY FULLY PAID)									
Date	Туре	Quantity	Unit Price	Trade Value	Brokerage+GST	GST	CNote	Total Value	
29-Apr-2021	Sell	-5,000	\$6.9000	-\$34,500.00	\$43.35	\$3.94	117619958	-\$34,456.65	
27-Apr-2021	Sell	-5,000	\$6.3200	-\$31,600.17	\$39.87	\$3.63	117508014	-\$31,560.30	
				Sub Total	\$83.22	\$7.57		-\$66,016.95	

1 JULY 2020 - 30 JUNE 2021



The transaction summary is only able to display information available to us, certain transactions may not be displayed, including but not limited to transactions made off market such as Initial Public Offerings (IPOs) and Delivery vs Payment Settlements (DvP). Transactions regarding corporate actions or stock transfers are not included and can be found on your statements as issued by the company or the share registry. Transactions for Issuer Sponsored holdings placed outside of this account are not included in this summary. Links to some of the key share registries can be found below:

Computershare (http://www.computershare.com/au/Pages/default.aspx)
Link Market Services (https://investorcentre.linkmarketservices.com.au/Login.aspx/Login)
Boardroom Limited (https://boardroomlimited.com.au/)
Security Transfer Registrars (https://www.securitytransfer.com.au/)
Advanced Share Registry Services (http://www.advancedshare.com.au/Home.aspx)

This statement is issued by Commonwealth Securities Limited ABN 60 067 254 399 AFSL 238814 ("CommSec"), a market participant of ASX and Chi-X Australia, a clearing participant of ASX Clear Pty Limited and a settlement participant of ASX Settlement Pty Limited. CommSec is a wholly owned but non-guaranteed subsidiary of the Commonwealth Bank of Australia ABN 48 123 123 124 AFSL 234945 ("CBA"). Information contained in this statement is believed to be accurate at the time the statement is generated. CBA and its subsidiaries do not accept any liability for any errors or omissions contained in this statement, or any responsibility for any action taken in reliance on this statement. This statement is a summary document only and it is not intended to replace any document which contains information that may be required for taxation purposes. You should therefore retain your CHESS statements, dividend statements, confirmation contract notes and bank account statements for your records in this regard. If there are any errors in this statement, please contact us on 13 15 19. The total brokerage outlined does not include any rebates you may have received over the financial year. Please refer to your transaction statement records for any rebates you may have received for the report period. This report only includes dividends paid for holdings held with CommSec. Any dividends paid (based on the ex-dividend date) prior to holdings being transferred to CommSec are not included in this report. This report may not include information on some accounts if you have switched products, transferred Holder Identification Numbers (HIN) or switched Participant Identification Number (PID) during the financial year. CommSec is not a registered tax practitioner and the information provided in this report to your tax adviser or accountant in order that your particular circumstances can be properly addressed.

Address Commonwealth Securities Locked Bag 22, Australia Square NSW 1215 | Enquiries 13 15 19 | www.commsec.com.au

1 JULY 2020 - 30 JUNE 2021



SHARES - 541185 - HIN 25772211

MR MICHAEL ANTHONY CLARKE + MRS DEIRDRE MICHELE CLARKE < THE CLARKE FAMILY S/F A/C>

	D DIVIDEND			ILLY PAID)				
Ex-div date	Payment Date	Туре	Dividend per share	Units	Est. Unfranked Amount	Est. Franked Amount	Est. Total Dividend	Est. Franking Credi
09-Nov-2020	16-Dec-2020	Final	\$0.3500	2,754	\$0.00	\$963.90	\$963.90	\$413.10
24-Aug-2020	30-Sep-2020	Interim	\$0.2500	2,717	\$0.00	\$679.25	\$679.25	\$291.11
				Sub Total	\$0.00	\$1,643.15	\$1,643.15	\$704.21
BHP - BHP GI	ROUP LIMITED	FPO (ORI	DINARY FULL	Y PAID)				
Ex-div date	Payment	Туре	Dividend	Units	Est. Unfranked	Est. Franked	Est. Total	Est. Franking
Ex div date	Date	.,,,,	per share	Onico	Amount	Amount	Dividend	Credit
04-Mar-2021	23-Mar-2021	Interim	\$1.3113	2,000	\$0.00	\$2,622.70	\$2,622.70	\$1,124.01
03-Sep-2020	22-Sep-2020	Final	\$0.7546	2,000	\$0.00	\$1,509.12	\$1,509.12	\$646.77
				Sub Total	\$0.00	\$4,131.82	\$4,131.82	\$1,770.78
COL - COLES	GROUP FPO (ORDINAR	Υ ΕΙΙΙΙΥ ΡΔΙΙ	ח				
Ex-div date	Payment	Type	Dividend	Units	Est. Unfranked	Est. Franked	Est. Total	Est. Franking
	Date	.,,,,	per share		Amount	Amount	Dividend	Credit
26-Feb-2021	26-Mar-2021	Interim	\$0.3300	1,000	\$0.00	\$330.00	\$330.00	\$141.43
27-Aug-2020	29-Sep-2020	Final	\$0.2750	1,000	\$0.00	\$275.00	\$275.00	\$117.86
				Sub Total	\$0.00	\$605.00	\$605.00	\$259.29
COS - COSOL	LIMITED FPO	(ORDINAI	RY FULLY PA	ID)				
Ex-div date	Payment Date	Туре	Dividend per share	Units	Est. Unfranked Amount	Est. Franked Amount	Est. Total Dividend	Est. Franking Credit
30-Mar-2021	15-Apr-2021	Interim	\$0.0050	45,352	\$0.00	\$226.76	\$226.76	\$97.18
	·			Sub Total	\$0.00	\$226.76	\$226.76	\$97.18
	MITED FPO (OF							
Ex-div date	Payment Date	Туре	Dividend per share	Units	Est. Unfranked Amount	Est. Franked Amount	Est. Total Dividend	Est. Franking Credit
04-Mar-2021	01-Apr-2021	Interim	\$1.3491	200	\$269.81	\$0.00	\$269.81	\$0.00
10-Sep-2020	09-Oct-2020	Final	\$1.4696	200	\$293.92	\$0.00	\$293.92	\$0.00
				Sub Total	\$563.73	\$0.00	\$563.73	\$0.00
IRF - IRFSS I	IMITED FPO (C	RDINARY	FULLY PAIN)				
Ex-div date	Payment	Type	Dividend	<i>U</i> nits	Est. Unfranked	Est. Franked	Est. Total	Est. Franking
Ex-div date	Date	ype	per share	Office	Amount	Amount	Dividend	Credit
24-Feb-2021	19-Mar-2021	Final	\$0.3000	2,000	\$360.00	\$240.00	\$600.00	\$102.86
02-Sep-2020	25-Sep-2020	Interim	\$0.1600	2,000	\$208.00	\$112.00	\$320.00	\$48.00
				Sub Total	\$568.00	\$352.00	\$920.00	\$150.86

1 JULY 2020 - 30 JUNE 2021



Date Park	MPL - MEDIBA	ANK PRIVATE	LTD FPO	ORDINARY F	ULLY PAID)				
	Ex-div date	-	Туре		Units				Est. Franking Credit
Sub Total Sub	03-Mar-2021	25-Mar-2021	Interim	\$0.0580	20,000	\$0.00	\$1,160.00	\$1,160.00	\$497.14
NCM - NEWCREST MINING FPO (ORDINARY FULLY PAID)	02-Sep-2020	24-Sep-2020	Final	\$0.0630	10,000	\$0.00	\$630.00	\$630.00	\$270.00
Exdiv date					Sub Total	\$0.00	\$1,790.00	\$1,790.00	\$767.14
Part	NCM - NEWCI	REST MINING I	FPO (ORD	INARY FULLY	PAID)				
NST - NORTHERN STAR FPO ORDINARY FULLY PAID	Ex-div date	-	Туре		Units				
NST - NORTHERN STAR FPO ORDINARY FULLY PAID	18-Feb-2021	25-Mar-2021	Interim	\$0.1931	1,000	\$0.00	\$193.05	\$193.05	\$82.74
Ex-div date					Sub Total	\$0.00	\$193.05	\$193.05	\$82.74
Ex-div date	NOT NORTH	EDN OTAD ED	o (oppin	ADVELL V.D	AID)				
Park			`		<u>, </u>				
Sub Total \$0.00	Ex-div date	•	Туре		Units				Est. Franking Credit
Ex-div date	08-Mar-2021	30-Mar-2021	Interim	\$0.0950	2,000	\$0.00	\$190.00	\$190.00	\$81.43
Ex-div date Payment Date Dividend per share Dividend Est. Franked Amount Dividend Dividend Est. Franked Credit So. Oc. Oc. Oc. Oc. Oc. Oc. Oc. Oc. Oc. Oc					Sub Total	\$0.00	\$190.00	\$190.00	\$81.43
Ex-div date Payment Date Dividend per share Dividend Est. Franked Amount Dividend Dividend Est. Franked Credit So. Oc. Oc. Oc. Oc. Oc. Oc. Oc. Oc. Oc. Oc									
Date	RFF - RURAL		P STAPLE	•			<u>, </u>		
30-Dec-2020 29-Jan-2021 Interim \$0.0282 10,000 \$282.03 \$0.00 \$282.03 \$0.00 29-Sep-2020 30-Oct-2020 Interim \$0.0282 10,000 \$282.03 \$0.00 \$282.03 \$0.00 29-Jun-2020 31-Jul-2020 Final \$0.0271 10,000 \$271.18 \$0.00 \$271.18 \$0.00 Sub Total \$1,117.27 \$0.00 \$1,117.27 \$0.00 RHP - RHIPE LTD FPO (ORDINARY FULLY PAID) Ex-div date Payment Date Propershare Units Amount Dividend Poster Sub Total \$0.000 \$150.00 \$150.00 \$64.25 \$0.00 \$150.00	Ex-div date		Туре		Units				Est. Franking Credit
29-Sep-2020 30-Oct-2020 Interim \$0.0282 10,000 \$282.03 \$0.00 \$282.03 \$0.00 29-Jun-2020 31-Jul-2020 Final \$0.0271 10,000 \$271.18 \$0.00 \$271.18 \$0.00 Sub Total \$1,117.27 \$0.00 \$1,117.27 \$0.00 RHP - RHIPE LTD FPO (ORDINARY FULLY PAID) Ex-div date	30-Mar-2021	30-Apr-2021	Interim	\$0.0282	10,000	\$282.03	\$0.00	\$282.03	\$0.00
29-Jun-2020 31-Jul-2020 Final \$0.0271 10,000 \$271.18 \$0.00 \$271.18 \$0.00 Sub Total \$1,117.27 \$0.00 \$1,117.27 \$0.00 RHP - RHIPE LTD FPO (ORDINARY FULLY PAID) Ex-div date	30-Dec-2020	29-Jan-2021	Interim	\$0.0282	10,000	\$282.03	\$0.00	\$282.03	\$0.00
Sub Total \$1,117.27 \$0.00 \$1,117.27 \$0.00	29-Sep-2020	30-Oct-2020	Interim	\$0.0282	10,000	\$282.03	\$0.00	\$282.03	\$0.00
RRP - RHIPE LTD FPO (ORDINARY FULLY PAID) Ex-div date Payment Type Dividend per share Units Est. Unfranked Amount Amount Dividend Dividend Credit 19-Feb-2021 22-Mar-2021 Interim \$0.0150 10,000 \$0.00 \$150.00 \$150.00 \$64.25 09-Sep-2020 24-Sep-2020 Final \$0.0200 10,000 \$0.00 \$200.00 \$200.00 \$200.00 \$85.71 Sub Total \$0.00 \$350.00 \$350.00 \$150.00 RRL - REGIS RESOURCES FPO (ORDINARY FULLY PAID)	29-Jun-2020	31-Jul-2020	Final	\$0.0271	10,000	\$271.18	\$0.00	\$271.18	\$0.00
Ex-div date					Sub Total	\$1,117.27	\$0.00	\$1,117.27	\$0.00
Ex-div date									
Date Der share Amount Amount Dividend Credit		LTD FPO (ORD							
O9-Sep-2020 24-Sep-2020 Final \$0.0200 10,000 \$0.00 \$200.00 \$200.00 \$85.71 Sub Total \$0.00 \$350.00 \$350.00 \$150.00 RRL - REGIS RESOURCES FPO (ORDINARY FULLY PAID) Ex-div date Payment Date Type Type Dividend Per share Units Unit	Ex-div date		Туре		Units				Est. Franking Credit
Sub Total \$0.00	19-Feb-2021	22-Mar-2021	Interim	\$0.0150	10,000	\$0.00	\$150.00	\$150.00	\$64.29
RRL - REGIS RESOURCES FPO (ORDINARY FULLY PAID) Ex-div date Payment Type Dividend per share Units Est. Unfranked Amount Amount Dividend Est. Franking Credit	09-Sep-2020	24-Sep-2020	Final	\$0.0200	10,000	\$0.00	\$200.00	\$200.00	\$85.71
Ex-div date Payment Date Type Dividend per share Units Amount Est. Unfranked Amount Est. Franked Amount Est. Total Dividend Poividend Est. Franking Credit 10-Mar-2021 25-Mar-2021 Interim \$0.0400 10,000 \$0.00 \$400.00 \$400.00 \$171.43 SBM - ST BARBARA LIMITED FPO (ORDINARY FULLY PAID) Ex-div date Payment Date Type Dividend per share Units Amount Amount Est. Franked Amount Dividend Poividend Amount Est. Total Dividend School \$257.14 02-Mar-2021 24-Mar-2021 Interim \$0.0400 15,000 \$0.00 \$600.00 \$600.00 \$257.14					Sub Total	\$0.00	\$350.00	\$350.00	\$150.00
Date per share Amount Amount Dividend Credit	RRL - REGIS	RESOURCES F	PO (ORDI	NARY FULLY	PAID)				
Sub Total \$0.00 \$400.00 \$400.00 \$171.43 SBM - ST BARBARA LIMITED FPO (ORDINARY FULLY PAID) Ex-div date Payment Date Type per share Dividend per share Units Amount Amount Est. Franked Amount Dividend Dividend Dividend Scredit Est. Total Credit Credit 02-Mar-2021 24-Mar-2021 Interim \$0.0400 15,000 \$0.00 \$600.00 \$600.00 \$257.14	Ex-div date	_	Туре		Units				Est. Franking Credit
SBM - ST BARBARA LIMITED FPO (ORDINARY FULLY PAID) Ex-div date Payment Type Dividend per share Units Est. Unfranked Amount Amount Dividend Credit 02-Mar-2021 24-Mar-2021 Interim \$0.0400 15,000 \$0.00 \$600.00 \$600.00 \$257.14	10-Mar-2021	25-Mar-2021	Interim	\$0.0400	10,000	\$0.00	\$400.00	\$400.00	\$171.43
Ex-div datePayment DateType Dividend per shareUnits Per ShareEst. Unfranked AmountEst. Franked AmountEst. Total DividendEst. Total DividendEst. Franking Credit02-Mar-202124-Mar-2021Interim\$0.040015,000\$0.00\$600.00\$600.00\$257.14					Sub Total	\$0.00	\$400.00	\$400.00	\$171.43
Ex-div datePayment DateType Dividend per shareUnits Per ShareEst. Unfranked AmountEst. Franked AmountEst. Total DividendEst. Total DividendEst. Franking Credit02-Mar-202124-Mar-2021Interim\$0.040015,000\$0.00\$600.00\$600.00\$257.14	CDM CTD4	DADA LIMITE	D EDO (C)	DINADY EL	LVDAID				
Date per share Amount Amount Dividend Credit 02-Mar-2021 24-Mar-2021 Interim \$0.0400 15,000 \$0.00 \$600.00 \$600.00 \$257.14			•		•	Est Hufur I . 1	Fat Frank	E-1 T 1 1	Fat Fac 11
	Ex-div date		туре		Units				Est. Franking Credit
Sub Total \$0.00 \$600.00 \$600.00 \$257.14	02-Mar-2021	24-Mar-2021	Interim	\$0.0400	15,000	\$0.00		·	\$257.14
					Sub Total	\$0.00	\$600.00	\$600.00	\$257.14

1 JULY 2020 - 30 JUNE 2021



SFR - SANDFI	IRE RESOURC	ES FPO (ORDINARY FUI	LY PAID)				
Ex-div date	Payment Date	Туре	Dividend per share	Units	Est. Unfranked Amount	Est. Franked Amount	Est. Total Dividend	Est. Franking Credit
02-Mar-2021	17-Mar-2021	Interim	\$0.0800	20,000	\$0.00	\$1,600.00	\$1,600.00	\$685.71
14-Sep-2020	29-Sep-2020	Final	\$0.1400	20,000	\$0.00	\$2,800.00	\$2,800.00	\$1,200.00
				Sub Total	\$0.00	\$4,400.00	\$4,400.00	\$1,885.71

WBC - WESTPAC BANKING CORP FPO (ORDINARY FULLY PAID)								
Ex-div date	Payment Date	Type	Dividend per share	Units	Est. Unfranked Amount	Est. Franked Amount	Est. Total Dividend	Est. Franking Credit
13-May-2021	25-Jun-2021	Interim	\$0.5800	3,674	\$0.00	\$2,130.92	\$2,130.92	\$913.25
11-Nov-2020	18-Dec-2020	Final	\$0.3100	3,618	\$0.00	\$1,121.58	\$1,121.58	\$480.68
				Sub Total	\$0.00	\$3,252.50	\$3,252.50	\$1,393.93

WPL - WOODSIDE PETROLEUM FPO (ORDINARY FULLY PAID)								
Ex-div date	Payment Date	Туре	Dividend per share	Units	Est. Unfranked Amount	Est. Franked Amount	Est. Total Dividend	Est. Franking Credit
25-Feb-2021	24-Mar-2021	Final	\$0.1530	6,010	\$0.00	\$919.31	\$919.31	\$393.99
24-Aug-2020	18-Sep-2020	Interim	\$0.3625	5,896	\$0.00	\$2,137.12	\$2,137.12	\$915.91
				Sub Total	\$0.00	\$3,056.43	\$3,056.43	\$1,309.90
				TOTAL	\$2,249.00	\$21,190.71	\$23,439.71	\$9,081.74

ESTIMATED INTEREST RECEIVED

There are no transactions on this account.

TOTAL \$0.00

INTEREST INCOME SUMMARY		
Account		Interest
CDIA - 10450063		\$65.13
	TOTAL	\$65.13

1 JULY 2020 - 30 JUNE 2021



This statement only provides information for CDIA accounts that have been designated as the settlement account for your CommSec Share trading account as at 30 June. Please refer to NetBank for interest income from all other CBA accounts.

The Interest shown is net of any non-resident or TFN withholding tax (if applicable). Please refer to Netbank for bank fees paid on your designated CDIA settlement account in the financial year.

(1) This is an estimate prepared by CommSec based upon units that you hold in accordance with our records. Your actual entitlement will be determined by whether or not a company's share registry shows you as owning shares at the relevant record dates. Amounts that may have been withheld for failing to provide your tax file number to your share registries are not disclosed on this report.

Dividends are estimated by CommSec based on the total registered Units held on the Record Date of the dividend. The following fields are estimated in accordance with the calculations outlined below:

- (a) Units = Total registered units of security held on the Record Date of the dividend
- (b) Est. Unfranked Amount = Units X Dividend per security X Unfranked % (c) Est. Franked Amount = Units X Dividend per security X Franked %
- (d) Est. Franking Credit = (Est. Franked Amount X company tax rate)/(100 company tax rate)
- (e) Est. Total Dividend = Units x Dividend per security

(2) If you have total franking credit amounts greater than \$5,000, in order to be eligible to claim the benefit of the franking credit, you must have held the security for at least 45 consecutive days, not including date of purchase and date of sale. Where the 45 day holding requirement has not been satisfied, the holding period rule (also known as the 45 day rule) may apply to deny the franking credits attached to the dividend received in respect of the particular security. If you have bought shares in the special 2 day trading period that is available after a company's shares go 'ex-dividend' then you may not be entitled to franking credits on these shares. If that situation applies to you please speak to your tax adviser.

Please refer to your dividend statement provided by the Share Registry for any foreign tax credits you may be entitled to and breakdown of any trust distribution you may have received.

For details of the components of your ASX listed trust distributions you will need to refer to the Annual Tax Statement issued by the trust manager.

This statement is issued by Commonwealth Securities Limited ABN 60 067 254 399 AFSL 238814 ("CommSec"), a market participant of ASX and Chi-X Australia, a clearing participant of ASX Clear Pty Limited and a settlement participant of ASX Settlement Pty Limited. CommSec is a wholly owned but non-guaranteed subsidiary of the Commonwealth Bank of Australia ABN 48 123 123 124 AFSL 234945 ("CBA"). Information contained in this statement is believed to be accurate at the time the statement is generated. CBA and its subsidiaries do not accept any liability for any errors or omissions contained in this statement, or any responsibility for any action taken in reliance on this statement. This statement is a summary document only and it is not intended to replace any document which contains information that may be required for taxation purposes. You should therefore retain your CHESS statements, dividend statements, confirmation contract notes and bank account statements for your records in this regard. If there are any errors in this statement, please contact us on 13 15 19. The total brokerage outlined does not include any rebates you may have received over the financial year. Please refer to your transaction statement records for any rebates you may have received for the report period. This report only includes dividends paid for holdings held with CommSec. Any dividends paid (based on the ex-dividend date) prior to holdings being transferred to CommSec are not included in this report. This report may not include information on some accounts if you have switched products, transferred Holder Identification Numbers (HIN) or switched Participant Identification Number (PID) during the financial year. CommSec is not a registered tax practitioner and the information provided in this report does not constitute tax advice. The above information whilst based upon your holdings only takes into account those of your circumstances of which we are aware. It is recommended that you provide the report to your tax adviser or accountant

Address Commonwealth Securities Locked Bag 22, Australia Square NSW 1215 | Enquiries 13 15 19 | www.commsec.com.au

1 JULY 2020 - 30 JUNE 2021



GLOSSARY

Ex-dividend date

Units The number of registered securities that you own.

Unit Price The Portfolio Valuation 'Unit Price' is calculated using a 'Reference' Price provided by the ASX which takes into account an adjustment to determine value at Close of

Market if the Security does not trade in the Closing Single Price Auction on the Valuation Date.

Brokerage The fee or charge that is paid by you when transacting a buy or sell.

Holder Identification Number (HIN) When you are CHESS sponsored with a Broker you will be issued a unique number, called a HIN. Multiple holdings can be registered under the single HIN. A HIN starts

with the letter X and usually followed by 10 numbers, e.g. X0001234567.

Dividend A dividend is a payment made to shareholders from the company. This payment is a portion of the company's profits. ASX listed companies typically pay dividends twice a year, usually as an 'interim' dividend and a 'final dividend'. From time to time, a company may also pay a 'special' dividend.

The ex-dividend date occurs two business days before the company's Record Date. To be entitled to a dividend a shareholder must have purchased the shares before

Interim dividend A dividend paid during a year representing a return based on the previous six months' financial performance and the outlook for the future.

Final dividend A dividend paid during a year representing a return based on the previous twelve months' financial performance.

Special dividend A dividend paid by the company outside typical recurring (interim and final) dividend cycle.

Record date The record date is the date the share registries use in determining who is entitled to a dividend or entitlement associated with a security. Those who held the security in

the company and were on the register on the record date are eligible for the entitlement.

Payment date The date on which a declared dividend is scheduled to be paid.

Unfranked dividend Dividends which do not carry a franking credit.

Franked dividend Franked dividends are paid to security holders out of profits on which the company has already paid tax

Franking /Imputation Credit A franking credit is your share of tax paid by a company on the profits from which your dividend are paid. They are also known as Imputation Credits.

Total subscription Total subscription can include, but are not limited to: CommSecIRESS fees, Morningstar research subscription fees and CommSec share trade alerts.

Other fees Other fees can include, but are not limited to: Off market transfer fees, conditional trading fees, rejection fees, early and late settlement fees, fail fees, SRN query,

rebooking fees, cheque payment fee or cheque dishonour fees and the printing and posting of contract notes.

Corporate action (CA)

Any action initiated by the company or corporation, for the purpose of giving an entitlement to shareholders.