Financial statements and reports for the year ended 30 June 2021

O'Hanna Super Fund

Prepared for: CARLISLE SUPER PTY LTD

O'Hanna Super Fund Reports Index

Statement of Financial Position

Detailed Operating Statement

Notes to the Financial Statements

Trustees Declaration

Compilation Report

Statement of Taxable Income

SMSF Annual Return

Capital Gains Schedule

Lodgement Declaration

Trustee Minute / Resolution

Members Statement

Members Summary

Investment Summary

Contributions Summary

O'Hanna Super Fund Statement of Financial Position

As at 30 June 2021

N	lote	2021	2020
		\$	\$
Assets			
Investments			
Shares in Listed Companies (Australian)	2	477,247.72	267,876.50
Units in Listed Unit Trusts (Australian)	3	87,093.80	63,310.00
Total Investments	-	564,341.52	331,186.50
Other Assets			
Other Assets		0.00	17,805.00
Distributions Receivable		1,003.07	1,151.75
CBA CDIA ***321		184,795.43	1,461.72
Total Other Assets	-	185,798.50	20,418.47
Total Assets	-	750,140.02	351,604.97
Less:			
Liabilities			
Income Tax Payable		16,965.41	297.30
PAYG Payable		468.00	360.00
Sundry Creditors		12,838.69	0.00
Deferred Tax Liability		23,613.61	1,206.97
Total Liabilities	-	53,885.71	1,864.27
Net assets available to pay benefits	-	696,254.31	349,740.70
Represented by:			
Liability for accrued benefits allocated to members' accounts	5, 6		
O'Hanna, Steve - Accumulation		696,254.31	349,740.70
Total Liability for accrued benefits allocated to members' accounts	-	696,254.31	349,740.70

O'Hanna Super Fund Detailed Operating Statement

Income Investment Income Turus Distributions Arena Reit. 2,575.89 564. Centuria Metropolitan Reit 0.00 251. Chartar Hall Long Wale Reit 1,406.00 504. Vaneck Vectors Gold Miners Etf 0.00 42. Amoor Pic 0.00 816. Moelis Australia Limited 830.00 00. Moeris Australia Limited 830.00 980. Interest Received 11.20 1,600. CBK CDIA ***321 11.20 1,600. Turis 21 ***********************************		2021	2020
Investment Income Trust Distributions Trust Distributions 2.575.89 564. Centuria Metropolitan Reit 0.00 251. Charter Hall Long Wale Reit 1.406.00 504. Vaneck Vectors Gold Miners Etf 0.00 42. Joividends Received 0.00 816. Moelis Australia Limited 830.00 0. Opticomm Ltd 400.00 1144. 1.230.00 960. 960. Interest Received 11.20 1.600. CBA CDIA ***321 11.20 1.600. Contribution Income 10.140.64 10.811. Employer Contributions - Concessional 5teve O'Hanna 30.000.00 0. Steve O'Hanna 0.00 1.000. 10.000. 10.000. Other Contributions 0.00 1.000. 1.000. 1.000. Steve O'Hanna 0.00 1.000. 1.000. 1.000. 1.000. 1.000. 1.000. 1.000. 1.000. 1.000. 1.000. 1.000. 1.000. 1.000.		\$	\$
Trust Distributions 2,575.89 564. Centuria Metropolitan Reit 0.00 251. Charter Hall Long Wale Reit 1,406.00 504. Vaneck Vectors Gold Miners Etf 0.00 42. Dividends Received 3,981.89 1,361. Dividends Received 830.00 0.00 Amor Pic 0.00 816. Opticomm Ltd 830.00 0.00 Charter Received 11.20 1.600. Contribution Income 11.20 1.600. Employer Contributions - Concessional Steve O'Hanna 10,140.64 10,811. Personal Contributions - Concessional Steve O'Hanna 30,000.00 0.00 Steve O'Hanna 0.00 1,000. 1,000. 1,000. Other Contributions 0.00 1,000. 0.00 1,000. Steve O'Hanna 0.00 1,000. 0.00 1,000. Charl State Companies (Australian) 30,000.00 0.00 1,000. Aguia Resources Limited - Ordinary Fully Paid (6,797.79) 0.00	Income		
Centuria Metropolitan Reit 0.00 251. Charter Hall Long Wale Reit 1.406.00 504. Vaneck Vectors Gold Miners Etf 0.00 42. Joidends Received 3.981.89 1.361. Modis Australia Limited 0.00 816. Modis Australia Limited 0.00 816. Modis Australia Limited 0.00 960. Interest Received 11.20 1.600. CBA CDIA ***321 11.20 1.600. Contribution Income Employer Contributions - Concessional 512.0 Steve O'Hanna 10.140.64 10.811. Personal Contributions - Concessional 30.000.00 0.00 Steve O'Hanna 0.00 1.000. 1.000. Investment Gains Realised Movements in Market Value Shares in Listed Companies (Australian) 0.00 1.000. 1.001. Aguia R			
Charter Hall Long Wale Reit 1,406.00 504. Vaneck Vectors Gold Miners Etf 0.00 42. Dividends Received 0.00 816. Amcor Pic 0.00 816. Meelis Australia Limited 830.00 0.4 Opticomm Ltd 400.00 144. CBA CDIA ***321 11.20 1.600. Chartibution Income 11.20 1.600. Employer Contributions - Concessional 10.140.64 10.811. Steve O'Hanna 10.140.64 10.811. Personal Contributions - Concessional 30.000.00 0.0 Other Contributions 30.000.00 0.0 Steve O'Hanna 0.00 1.000. Other Contributions 30.000.00 0.0 Steve O'Hanna 0.00 1.000. Ancor Pic (1.301.19) 0. Ancor Pic (1.301.19) 0. Ancor Pic (1.301.19) 0. Ancor Pic (1.301.19) 0. Ancor Pic (7.673.188 0.0	Arena Reit.	2,575.89	564.00
Vaneck Vectors Gold Miners Etf 0.00 42. 3,981.99 1,361. Dividends Received 0.00 816. Meelis Australia Limited 830.00 0.00 Opticomm Ltd 400.00 144. CBA CDIA ***321 11.20 1.600. Contribution Income 11.20 1.600. Employer Contributions - Concessional 5 5 Steve O'Hanna 10,140.64 10,811. Personal Contributions - Concessional 30,000.00 0.0 Steve O'Hanna 0.00 1,000. Other Contributions 0.00 1,000. Steve O'Hanna 0.00 1,000. Other Contributions 0.00 1,000. Steve O'Hanna 0.00 1,000. Aguia Resources Limited - Ordinary Fully Paid (6,797.79) 0. Amoor Pic (1,301.19) 0. Amoor Pic (1,301.19) 0. Amoor Pic (7,659.80) 0. De Grey Mining Limited 0.00 (5,574.81.90)		0.00	251.25
Dividends Received 3,981.89 1,361. Amcor Pic 0,000 816. Moelis Australia Limited 830.00 0.4 Opticomm Ltd 400.00 144. Interest Received 11.20 1,600. CBA CDIA ***321 11.20 1,600. Contribution Income 11.20 1,600. Employer Contributions - Concessional 51.20 10,140.64 10,811. Steve O'Hanna 10,140.64 10,811. 10,140.64 10,811. Personal Contributions - Concessional 30,000.00 0.00 0.00 Other Contributions 30,000.00 0.00 1,000. Other Contributions 30,000.00 0.00 1,000. Investment Gains 8 0.00 1,000. Realised Movements in Market Value 76,351.88 0.00 1,000. Sharees in Listed Companies (Australian) 40.00 (5,574.9) 0.00 Arcor Pic (1,301.19) 0.00 (5,574.9) 0.00 De Two Linnited (7,615.9) 0			504.00
Dividends Received 0.00 816. Moelis Australia Limited 630.00 0.00 Opticomm Ltd 400.00 144. 0 1.220.00 960. Interest Received 11.20 1.600. CBA CDIA ***321 11.20 1.600. Contribution Income 11.20 1.600. Employer Contributions - Concessional 11.20 1.600. Steve O'Hanna 10.140.64 10.811. Personal Contributions - Concessional 30.000.00 0.0 Steve O'Hanna 30.000.00 0.0 Other Contributions 0.00 1.000. Steve O'Hanna 0.00 1.000. Other Contributions 0.00 1.000. Steve O'Hanna 0.00 1.000. Maia Resources Limited - Ordinary Fully Paid (F, 797.79) 0. Aguia Resources Limited - Ordinary Fully Paid (F, 635.18 0.0 Aguia Resources Limited (7, 059.90) 0.0 (5574.38) 0.0 De Grey Mining Limited 0.00 (5574.10) <td>Vaneck Vectors Gold Miners Etf</td> <td></td> <td>42.16</td>	Vaneck Vectors Gold Miners Etf		42.16
Amcor Pic 0.00 816. Moelis Australia Limited 830.00 0.0 Opticomm Ltd 400.00 144. 1,230.00 960. Interest Received 11.20 1.600. Charles Contributions - Concessional 11.20 1.600. Steve O'Hanna 10,140.64 10,811. Personal Contributions - Concessional 30,000.00 0.0 Steve O'Hanna 30,000.00 0.0 Other Contributions 30,000.00 0.0 Steve O'Hanna 0.00 1,000. Steve O'Hanna 0.00 1,000. Steve O'Hanna 0.00 1,000. Actidia Group Limited 76,351.88 0.0 Actidia Group Limited 76,351.88 0.0 Archits Limited (1,747.90) 0.0 De Grey Mining Limited 0.00 99. Evore Resources Ltd 675.10 0.0 Infrity Uthium Corporation Limited 76,351.58 0.0 Infrituition Corporation Limited 675.10 0.0		3,981.89	1,361.41
Moelis Australia Limited 630.00 0. Opticomm Ltd 400.00 144 1,230.00 960. Interest Received 11.20 1,600. CBA CDIA ***321 11.20 1,600. Contribution Income 11.20 1,600. Employer Contributions - Concessional 10,140.64 10,811. Steve O'Hanna 10,140.64 10,811. Personal Contributions - Concessional 30,000.00 0. Steve O'Hanna 30,000.00 0. Other Contributions 30,000.00 0. Steve O'Hanna 0.00 1,000. Other Contributions 0.00 1,000. Steve O'Hanna 0.00 1,000. Investment Gains Realised Movements in Market Value Shares in Listed Companies (Australian) Aguia Resources Limited - Ordinary Fully Paid (6,797.79) 0. Archits Limited (1,479.0) 0.00 Do Two Limited (7,059.90) 0.57.4 De Grey Mining Limited 0,00 (5,574.0) De Grey	Dividends Received		
Opticomm Ltd 400.00 144 CBA CDIA ***321 11.20 1.600. CBA CDIA ***321 11.20 1.600. Contribution Income 11.20 1.600. Employer Contributions - Concessional 10.140.64 10.811. Steve O'Hanna 10.140.64 10.811. Personal Contributions - Concessional 30,000.00 0. Steve O'Hanna 30,000.00 0. Other Contributions 30,000.00 0. Steve O'Hanna 0.00 1,000. Other Contributions 30,000.00 0. Steve O'Hanna 0.00 1,000. Other Contributions 11.20 1,000. Steve O'Hanna 0.00 1,000. Other Contributions 11.20 1,000. Steve O'Hanna 0.00 1,000. Aguia Resources Limited - Ordinary Fully Paid (6,797.79) 0. Aguia Resources Limited - Ordinary Fully Paid (6,797.79) 0. Archits Limited 0.00 (5,574.4) 0. De Gr	Amcor Plc	0.00	816.07
1,230.00 960. CBA CDIA ***321 11.20 1,600. Contribution Income 11.20 1,600. Employer Contributions - Concessional 10,140.64 10,811. Steve O'Hanna 10,140.64 10,811. Personal Contributions - Concessional 30,000.00 0. Steve O'Hanna 30,000.00 0. Other Contributions 30,000.00 0. Steve O'Hanna 0.00 1,000. Other Contributions 30,000.00 0. Steve O'Hanna 0.00 1,000. Moster Contributions 0.00 1,000. Steve O'Hanna 0.00 1,000. Investment Gains Realised Movements in Market Value Shares in Listed Companies (Australian) Aguia Resources Limited (1,311.19) 0. 0. Archits Limited (1,747.90) 0. 0. De Grey Mining Limited 0.00 (5.574.8 0. De Grey Mining Limited 675.10 0. 0. De Grey Mining Limited (7.611.50)<	Moelis Australia Limited		0.00
Interest Received 11.20 1,600. CBA CDIA ***321 11.20 1,600. Contribution Income Employer Contributions - Concessional 10,140.64 10,811. Steve O'Hanna 10,140.64 10,811. 10,140.64 10,811. Personal Contributions - Concessional 30,000.00 0. 30,000.00 0. Steve O'Hanna 0.00 1,000. 30,000.00 0. 0.00 1,000. Other Contributions 5 5 5 5 5 5 6 1,000. 1,019.	Opticomm Ltd	400.00	144.00
CBA CDIA ***321 11.20 1,600. Contribution Income		1,230.00	960.07
11.20 1,600. Employer Contributions - Concessional 10,140.64 10,811. Steve O'Hanna 10,140.64 10,811. Personal Contributions - Concessional 30,000.00 0. Steve O'Hanna 30,000.00 0. Other Contributions 30,000.00 0. Steve O'Hanna 0.00 1,000. Other Contributions 0.00 1,000. Steve O'Hanna 0.00 1,000. Other Contributions 0.00 1,000. Steve O'Hanna 0.00 1,000. Investment Gains 0.00 1,000. Realised Movements in Market Value Shares in Listed Companies (Australian) Addition Group Limited (6,797.79) 0. Amcor Pic (1,301.19) 0. Architis Limited (1,747.90) 0. De Grey Mining Limited (1,747.90) 0.00 (5,574.5) 0.00 (5,574.5) De Grey Mining Limited 32,655.15 0.00 Imagion Biosystems Limited 32,655.15 0.00 Imagion Biosystems Limited 32,655.15	Interest Received		
11.20 1,600. Employer Contributions - Concessional 10,140.64 10,811. Steve O'Hanna 10,140.64 10,811. Personal Contributions - Concessional 30,000.00 0. Steve O'Hanna 30,000.00 0. Other Contributions 30,000.00 0. Steve O'Hanna 0.00 1,000. Other Contributions 0.00 1,000. Steve O'Hanna 0.00 1,000. Other Contributions 0.00 1,000. Steve O'Hanna 0.00 1,000. Investment Gains 0.00 1,000. Realised Movements in Market Value Shares in Listed Companies (Australian) Addition Group Limited (6,797.79) 0. Amcor Pic (1,301.19) 0. Architis Limited (1,747.90) 0. De Grey Mining Limited (1,747.90) 0.00 (5,574.5) 0.00 (5,574.5) De Grey Mining Limited 32,655.15 0.00 Imagion Biosystems Limited 32,655.15 0.00 Imagion Biosystems Limited 32,655.15	CBA CDIA ***321	11.20	1,600.43
Contribution Income Employer Contributions - Concessional Steve O'Hanna 10,140.64 10,811. Personal Contributions - Concessional Steve O'Hanna 30,000.00 0.0 Steve O'Hanna 30,000.00 0.0 Other Contributions 30,000.00 0.0 Other Contributions 0.00 1,000. Steve O'Hanna 0.00 1,000. Other Contributions 0.00 1,000. Steve O'Hanna 0.00 1,000. Other Contributions 0.00 1,000. Steve O'Hanna 0.00 1,000. Outer Contributions 0.00 1,000. Steve O'Hanna 0.00 1,000. Outer Contributions 0.00 1,000. Steve O'Hanna 0.00 1,000. Attributer Companies (Australian) 0.00 1,000. Adge Resources Limited - Ordinary Fully Paid (6,797.79) 0. Archet Limited (1,301.19) 0. De Two Limited 0.00 (5,574.3) De Grey Mining Limited 0.00 (5,574.1)			
Employer Contributions - Concessional 10,140.64 10,811. Steve O'Hanna 10,140.64 10,811. Personal Contributions - Concessional 30,000.00 0. Steve O'Hanna 30,000.00 0. Other Contributions 30,000.00 0. Steve O'Hanna 0.00 1,000. Other Contributions 0.00 1,000. Steve O'Hanna 0.00 1,000. Investment Gains 0.00 1,000. Realised Movements in Market Value Shares in Listed Companies (Australian) Aguia Resources Limited - Ordinary Fully Paid (6,797.79) 0. Archits Limited (1,747.90) 0. Archits Limited (1,747.90) 0. D Two Limited (7,059.90) 0.00 9.9. Evore Resources Ltd 675.10 0. Exore Resources Ltd 675.10 0.0 Imagion Biosystems Limited 22,035.15 0.0 Imagion Biosystems Corporation Limited 29,017.27 0. 0. Opticomm Ltd 29,017.27 0. Quickfee Limited 33,488.10 <td></td> <td>11.20</td> <td>1,000.40</td>		11.20	1,000.40
Steve O'Hanna 10,140.64 10,811. Personal Contributions - Concessional 30,000.00 0. Steve O'Hanna 30,000.00 0. Other Contributions 30,000.00 0. Steve O'Hanna 0.00 1,000. Other Contributions 0.00 1,000. Steve O'Hanna 0.00 1,000. Investment Gains 0.00 1,000. Realised Movements in Market Value 5 5 Shares in Listed Companies (Australian) (6,797.79) 0. Aguia Resources Limited - Ordinary Fully Paid (6,797.79) 0. Archits Limited (1,301.19) 0. Archits Limited (1,747.30) 0. De Two Limited 0.00 9. Event Hospitality And Entertainment Ltd (88.51) 0. Exore Resources Ltd 675.10 0. Infinity Lithium Corporation Limited 220.09 0. Opticomm Ltd 290.07.27 0. Opticomm Ltd 29.07.27 0. Netalstech Limited <td></td> <td></td> <td></td>			
Interview Interview <thinterview< th=""> <thinterview< th=""> <thi< td=""><td></td><td>40,440,04</td><td>40.044.04</td></thi<></thinterview<></thinterview<>		40,440,04	40.044.04
Personal Contributions - Concessional 30,000.00 0. Steve O'Hanna 30,000.00 0. Other Contributions 5 0.00 1,000. Steve O'Hanna 0.00 1,000. 0.00 1,000. Investment Gains Realised Movements in Market Value 5 5 6 76,351.83 0. 0.00 1,000. 0.00 1,000. 0.00 1,000. 0.00 1,000. 0.00 1,000. 0.00 1,000. 0.00 1,000. 0.00 1,000. 0.00 1,000. 0.00 1,000. 0.00 1,000. 0.00 1,000. 0.00 1,000. 0.00 1,000. 0.00 1,000. 0.00 1,000. 0.00 1,000. 0.00 <t< td=""><td>Steve O'Hanna</td><td></td><td></td></t<>	Steve O'Hanna		
Steve O'Hanna 30,000.00 0. Other Contributions 30,000.00 0.00 Other Contributions 0.00 1,000. Steve O'Hanna 0.00 1,000. Investment Gains 0.00 1,000. Realised Movements in Market Value Shares in Listed Companies (Australian) 4 Aguia Resources Limited - Ordinary Fully Paid (6,797.79) 0. Actication Group Limited 76,351.88 0. Arcor Plc (1,301.19) 0. Archts Limited (1,747.90) 0. Dc Two Limited 0.00 (5,574.5) De Grey Mining Limited 0.00 99. Event Hospitality And Entertainment Ltd (88.51) 0. Exore Resources Ltd 675.10 0. Infinity Lithium Corporation Limited (7,811.50) 0. Infinity Lithium Corporation Corporation (4,104.47) 0. Quickfee Limited 3,468.10 0. Opticomm Ltd 29,017.27 0. Quickfee Limited 3,468.10 0.		10,140.64	10,811.34
30,000.00 0.00 Other Contributions 0.00 1,000. Steve O'Hanna 0.00 1,000. Investment Gains Realised Movements in Market Value 5 Shares in Listed Companies (Australian) (6,797.79) 0.0 Aguia Resources Limited - Ordinary Fully Paid (6,797.79) 0.0 Alcidion Group Limited 76,351.88 0.0 Archtis Limited (1,301.19) 0.0 De Grey Mining Limited 0.00 (5,574.8) De Grey Mining Limited 0.00 99. Event Hospitality And Entertainment Ltd (88.51) 0.0 Event Hospitality And Entertainment Ltd 675.10 0.0 Innagion Biosystems Limited 32,635.15 0.0 Infinity Lithium Corporation Limited (7,811.50) 0.0 Opticomm Ltd 29,017.27 0.0 Opticomm Ltd 3,468.10 0.0 Quickfee Limited 3,468.10 0.0 Rythm Biosciences Limited 27,112.17 0.0 Varaeck Vectors Gold Miners Etf 0.00 1,583. </td <td>Personal Contributions - Concessional</td> <td></td> <td></td>	Personal Contributions - Concessional		
Other Contributions 0.00 1,000 Steve O'Hanna 0.00 1,000 Investment Gains Realised Movements in Market Value 5 Shares in Listed Companies (Australian) 6,797.79) 0.0 Aguia Resources Limited - Ordinary Fully Paid (6,797.79) 0.0 Actidion Group Limited 76,351.88 0.0 Archtis Limited (1,301.19) 0.0 De Grey Mining Limited (7,059.90) 0.0 De Grey Mining Limited 0.00 (5,574.9) De Grey Mining Limited 0.00 99.9 Event Hospitality And Entertainment Ltd (88.51) 0.0 Innitiv Lithium Corporation Limited (7,811.50) 0.0 Infinity Lithium Corporation Limited 29.017.27 0.0 Opticomm Ltd 29.017.27 0.0 Opticomm Ltd 3,468.10 0.0 Quickfee Limited 3,468.10 0.0 Stategic Elements Limited 27,112.17 0.0 Strategic Elements Etimited 27,112.17 0.0 Vaneck Vectors Gold Miners Etf	Steve O'Hanna	30,000.00	0.00
Steve O'Hanna 0.00 1,000. Investment Gains Realised Movements in Market Value 1,000.		30,000.00	0.00
Steve O'Hanna 0.00 1,000. Investment Gains Realised Movements in Market Value 1,000.	Other Contributions		
Investment Gains Realised Movements in Market Value Shares in Listed Companies (Australian) Aguia Resources Limited - Ordinary Fully Paid (6,797.79) Acidion Group Limited 76,351.88 Amcor Plc (1,301.19) Archtis Limited (1,747.90) Dc Two Limited (7,059.90) De Grey Mining Limited 0.00 De Grey Mining Limited (88.51) De Grey Mining Limited (88.51) De Sesources Ltd 675.10 Imagion Biosystems Limited 32,635.15 Opticomm Ltd 280,017.27 Opticomm Ltd 29,017.27 Opticomm Ltd 3,468.10 Opticomm Ltd 8,060.47) Quickfee Limited 27,112.17 Vaneck Vectors Gold Miners Etf 0.00 1,583. Vivid Technology Limited (3,703.95) 0.00		0.00	1 000 00
Investment GainsRealised Movements in Market ValueShares in Listed Companies (Australian)Aguia Resources Limited - Ordinary Fully Paid(6,797.79)Alcidion Group Limited76,351.88Amcor Plc(1,301.19)Archtis Limited(1,747.90)Dc Two Limited(7,059.90)Dc Two Limited0.00De Grey Mining Limited0.00De Grey Mining Limited(88.51)De Grey Mining Limited(88.51)Du Grey Surgers Limited(7,811.50)Imagion Biosystems Limited200.09Opticomm Ltd29,017.27Opticomm Ltd34,681.0Rhythm Biosciences Limited3,468.10Ouckfee Limited(8,050.47)Opticomm Ltd(7,112.17Ouckfee Limited27,112.17Ouckfee Limited(3,703.95)Ovin Chythm Biosciences Limited(3,703.95)Ouckfee Limited0.00Rhythm Biosciences Limited0.00Strategic Elements Limited(3,703.95)Ouckfee Limited0.00Ouckfee Limited0.00Ouckfee Limited0.00Ouckfee Limited0.00Strategic Elements Limited0.00Ouckfoe Limited0.00Ouckfoe Limited0.00Strategic Elements Limited0.00Ouckfoe Limited0.00Ouckfoe Limited0.00Ouckfoe Limited0.00Ouckfoe Limited0.00Ouckfoe Limited0.00Ouckfoe Limited0.00 <t< td=""><td></td><td></td><td></td></t<>			
Realised Movements in Market Value Shares in Listed Companies (Australian) Aguia Resources Limited - Ordinary Fully Paid (6,797.79) Alcidion Group Limited 76,351.88 00 Amcor Plc (1,301.19) 00 Archtis Limited (1,747.90) 00 Dc Two Limited (7,059.90) 00 Dc Two Limited 0.00 (5,574.5 De Grey Mining Limited 0.00 (5,574.5 De Grey Mining Limited 0.00 99.5 Event Hospitality And Entertainment Ltd (88.51) 00 Evore Resources Ltd 675.10 0.0 Imagion Biosystems Limited 32,635.15 0.0 Infinity Lithium Corporation Limited (7,811.50) 00 Opticomm Ltd 29,017.27 0.0 Opticomm Ltd 29,017.27 0.0 Rhythm Biosciences Limited 3,468.10 0.0 Rhythm Biosciences Limited 27,112.17 0.0 Notek Vectors Gold Miners Etf 0.00 1,583. Vivid Technology Limited (3,703.95) 0.0 <td></td> <td>0.00</td> <td>1,000.00</td>		0.00	1,000.00
Shares in Listed Companies (Australian) Aguia Resources Limited - Ordinary Fully Paid (6,797.79) 0. Alcidion Group Limited 76,351.88 0. Amcor Plc (1,301.19) 0. Archtis Limited (1,747.90) 0. Dc Two Limited (7,059.90) 0. De Grey Mining Limited 0.00 (5,574.5 De Grey Mining Limited 0.00 99. Event Hospitality And Entertainment Ltd (88.51) 0. Exore Resources Ltd 675.10 0. Imagion Biosystems Limited 32,635.15 0. Infinity Lithium Corporation Limited (7,811.50) 0. Metalstech Limited 29,017.27 0. Ouckfee Limited 3,468.10 0. Quickfee Limited (8(50.47)) 0. Rhythm Biosciences Limited 27,112.17 0. Strategic Elements Limited 0.00 1,583. Vivid Technology Limited 0.00 1,583.			
Aguia Resources Limited - Ordinary Fully Paid (6,797.79) 0. Alcidion Group Limited 76,351.88 0. Amcor Plc (1,301.19) 0. Archtis Limited (1,747.90) 0. Dc Two Limited (7,059.90) 0. De Grey Mining Limited 0.00 (5,574.5) De Grey Mining Limited 0.00 99. Event Hospitality And Entertainment Ltd (88.51) 0. Imagion Biosystems Limited 32,635.15 0. Infinity Lithium Corporation Limited (7,811.50) 0. Metalstech Limited 29,017.27 0. Quickfee Limited 3,468.10 0. Rhythm Biosciences Limited (8,050.47) 0. Strategic Elements Limited 0.00 1,583. Vivid Technology Limited 0.00 1,583.			
Alcidion Group Limited 76,351.88 0. Amcor Plc (1,301.19) 0. Archtis Limited (1,747.90) 0. Dc Two Limited (7,059.90) 0. De Grey Mining Limited 0.00 (5,574.9) De Grey Mining Limited 0.00 99. Event Hospitality And Entertainment Ltd (88.51) 0. Event Hospitality And Entertainment Ltd (88.51) 0. Imagion Biosystems Limited 32,635.15 0. Infinity Lithium Corporation Limited (7,811.50) 0. Metalstech Limited 200.09 0. Opticomm Ltd 29,017.27 0. Pivotal Systems Corporation (4,104.47) 0. Quickfee Limited 3,468.10 0. Rhythm Biosciences Limited 20,00 1,583. Vivid Technology Limited 0.00 1,583.		(6 202 20)	0.00
Amcor Plc (1,301.19) 0. Archtis Limited (1,747.90) 0. Dc Two Limited (7,059.90) 0. De Grey Mining Limited 0.00 (5,574.90) De Grey Mining Limited 0.00 99. Event Hospitality And Entertainment Ltd (88.51) 0.00 Exore Resources Ltd 675.10 0.0 Imagion Biosystems Limited 32,635.15 0.0 Infinity Lithium Corporation Limited (7,811.50) 0.0 Opticomm Ltd 29,017.27 0.0 Privotal Systems Corporation (4,104.47) 0.0 Quickfee Limited 3,468.10 0.0 Rhythm Biosciences Limited 27,112.17 0.0 Vaneck Vectors Gold Miners Etf 0.00 1,583. Vivid Technology Limited (3,703.95) 0.0			0.00 0.00
Archtis Limited (1,747.90) 0.0 Dc Two Limited (7,059.90) 0.0 De Grey Mining Limited 0.00 (5,574.9 De Grey Mining Limited 0.00 99. Event Hospitality And Entertainment Ltd (88.51) 0.0 Exore Resources Ltd 675.10 0.0 Imagion Biosystems Limited 32,635.15 0.0 Infinity Lithium Corporation Limited (7,811.50) 0.0 Metalstech Limited 200.09 0.0 Opticomm Ltd 29,017.27 0.0 Pivotal Systems Corporation (4,104.47) 0.0 Quickfee Limited 3,468.10 0.0 Rhythm Biosciences Limited 27,112.17 0.0 Strategic Elements Limited 0.00 1,583.0 Vivid Technology Limited (3,703.95) 0.0			0.00
Dc Two Limited (7,059.90) 0. De Grey Mining Limited 0.00 (5,574.9) De Grey Mining Limited 0.00 99. Event Hospitality And Entertainment Ltd (88.51) 0. Exore Resources Ltd 675.10 0. Imagion Biosystems Limited 32,635.15 0. Infinity Lithium Corporation Limited (7,811.50) 0. Metalstech Limited 200.09 0. Opticomm Ltd 29,017.27 0. Pivotal Systems Corporation (4,104.47) 0. Quickfee Limited 3,468.10 0. Rhythm Biosciences Limited (8,050.47) 0. Strategic Elements Limited 27,112.17 0. Vaneck Vectors Gold Miners Etf 0.00 1,583. Vivid Technology Limited (3,703.95) 0.			0.00
De Grey Mining Limited 0.00 99. Event Hospitality And Entertainment Ltd (88.51) 0.00 Exore Resources Ltd 675.10 0.00 Imagion Biosystems Limited 32,635.15 0.00 Infinity Lithium Corporation Limited (7,811.50) 0.00 Metalstech Limited 200.09 0.00 Opticomm Ltd 29,017.27 0.00 Quickfee Limited 3,468.10 0.00 Rhythm Biosciences Limited (8,050.47) 0.00 Strategic Elements Limited 27,112.17 0.00 Vivid Technology Limited (3,703.95) 0.00	Dc Two Limited		0.00
Event Hospitality And Entertainment Ltd (88.51) 0. Exore Resources Ltd 675.10 0. Imagion Biosystems Limited 32,635.15 0. Infinity Lithium Corporation Limited (7,811.50) 0. Metalstech Limited 200.09 0. Opticomm Ltd 29,017.27 0. Pivotal Systems Corporation (4,104.47) 0. Quickfee Limited 3,468.10 0. Rhythm Biosciences Limited (8,050.47) 0. Strategic Elements Limited 27,112.17 0. Vaneck Vectors Gold Miners Etf 0.00 1,583. Vivid Technology Limited (3,703.95) 0.			(5,574.91)
Exore Resources Ltd 675.10 0. Imagion Biosystems Limited 32,635.15 0. Infinity Lithium Corporation Limited (7,811.50) 0. Metalstech Limited 200.09 0. Opticomm Ltd 29,017.27 0. Pivotal Systems Corporation (4,104.47) 0. Quickfee Limited 3,468.10 0. Rhythm Biosciences Limited (8,050.47) 0. Strategic Elements Limited 27,112.17 0. Vaneck Vectors Gold Miners Etf 0.00 1,583. Vivid Technology Limited (3,703.95) 0.			99.38
Imagion Biosystems Limited 32,635.15 0. Infinity Lithium Corporation Limited (7,811.50) 0. Metalstech Limited 200.09 0. Opticomm Ltd 29,017.27 0. Pivotal Systems Corporation (4,104.47) 0. Quickfee Limited 3,468.10 0. Rhythm Biosciences Limited (8,050.47) 0. Strategic Elements Limited 27,112.17 0. Vaneck Vectors Gold Miners Etf 0.00 1,583. Vivid Technology Limited (3,703.95) 0.			0.00
Infinity Lithium Corporation Limited (7,811.50) 0. Metalstech Limited 200.09 0. Opticomm Ltd 29,017.27 0. Pivotal Systems Corporation (4,104.47) 0. Quickfee Limited 3,468.10 0. Rhythm Biosciences Limited (8,050.47) 0. Strategic Elements Limited 27,112.17 0. Vaneck Vectors Gold Miners Etf 0.00 1,583. Vivid Technology Limited (3,703.95) 0.			0.00 0.00
Metalstech Limited 200.09 0. Opticomm Ltd 29,017.27 0. Pivotal Systems Corporation (4,104.47) 0. Quickfee Limited 3,468.10 0. Rhythm Biosciences Limited (8,050.47) 0. Strategic Elements Limited 27,112.17 0. Vaneck Vectors Gold Miners Etf 0.00 1,583. Vivid Technology Limited (3,703.95) 0.			0.00
Opticomm Ltd 29,017.27 0. Pivotal Systems Corporation (4,104.47) 0. Quickfee Limited 3,468.10 0. Rhythm Biosciences Limited (8,050.47) 0. Strategic Elements Limited 27,112.17 0. Vaneck Vectors Gold Miners Etf 0.00 1,583. Vivid Technology Limited (3,703.95) 0.			0.00
Quickfee Limited 3,468.10 0. Rhythm Biosciences Limited (8,050.47) 0. Strategic Elements Limited 27,112.17 0. Vaneck Vectors Gold Miners Etf 0.00 1,583. Vivid Technology Limited (3,703.95) 0.			0.00
Rhythm Biosciences Limited(8,050.47)0.Strategic Elements Limited27,112.170.Vaneck Vectors Gold Miners Etf0.001,583.Vivid Technology Limited(3,703.95)0.	Pivotal Systems Corporation	(4,104.47)	0.00
Strategic Elements Limited27,112.170.Vaneck Vectors Gold Miners Etf0.001,583.Vivid Technology Limited(3,703.95)0.			0.00
Vaneck Vectors Gold Miners Etf0.001,583.Vivid Technology Limited(3,703.95)0.00			0.00
Vivid Technology Limited (3,703.95) 0.	-		0.00
•••			1,583.38 0.00
128,794.08 (3,892.	www.redinology.cmilled		
		120,794.00	(3,092.13)

O'Hanna Super Fund Detailed Operating Statement

	2021	2020
	\$	\$
Units in Listed Unit Trusts (Australian)		
Centuria Office Reit	(3,037.39)	0.00
Charter Hall Long Wale Reit	2,194.36	0.00
J. J	(843.03)	0.00
Lines - Read Marson and a feature (Marshad Marka		
Unrealised Movements in Market Value		
Shares in Listed Companies (Australian)	0.500.00	(0,000,05)
Adriatic Metals Plc	8,520.00	(2,389.95)
Aguia Resources Limited - Ordinary Fully Paid	6,794.94	(6,794.94)
Alcidion Group Limited Alicanto Minerals Limited	24,983.57	9,370.05 0.00
Altech Chemicals Ltd - Ordinary Fully Paid	1,770.05 90.00	(1,710.00)
Ameon Plc	1,542.56	(1,710.00)
Bill Identity Limited	(1,710.00)	1,330.05
Carbonxt Group Limited	(1,210.00)	(1,009.95)
Dubber Corporation Limited	36,569.76	0.00
Electro Optic Systems Holdings Limited	(1,052.65)	1,335.65
Exore Resources Ltd	764.95	(764.95)
First Graphene Limited	5,440.00	(4,320.00)
Imagion Biosystems Limited	334.95	(334.95)
Ma Financial Group Limited	32,340.05	0.00
Mach7 Technologies Limited	3,155.63	4,672.55
Metalstech Limited	979.95	(979.95)
Moelis Australia Limited	(13,997.05)	13,997.05
New World Resources Limited	(1,529.95)	0.00
Opticomm Ltd	(2,177.27)	2,177.27
Pivotal Systems Corporation	3,603.52	26.00
PKS Holdings Limited	300.10	0.00
Recce Limited	2,600.00	(469.95)
Spirit Technology Solutions Ltd	570.05	0.00
Uniti Group Limited	17,566.80	1,063.45
Vivid Technology Limited	2,328.95	0.00
Weebit Nano Ltd	47,383.85	(1,543.50)
Yandal Resources Limited	8,990.05	0.00
	184,952.81	12,111.37
Units in Listed Unit Trusts (Australian)		
Arena Reit.	26,338.80	6,150.05
Centuria Office Reit	2,969.95	(2,969.95)
Charter Hall Long Wale Reit	2,174.17	(596.62)
	31,482.92	2,583.48
Other Investment Gains/Losses	0.15	0.00
Changes in Market Values	344,386.93	10,802.70
Total Income	389,750.66	26,535.95
Expenses		
·		
Accountancy Fees	970.00	720.00
ASIC Fees	55.00	54.00
ATO Supervisory Levy	518.00	0.00
Auditor's Remuneration	450.00	450.00
	1,993.00	1,224.00

O'Hanna Super Fund Detailed Operating Statement

	2021	2020
	\$	\$
Total Expenses	1,993.00	1,224.00
Benefits accrued as a result of operations before income tax	387,757.66	25,311.95
Income Tax Expense		
Income Tax Expense	41,244.05	2,571.16
Total Income Tax	41,244.05	2,571.16
Benefits accrued as a result of operations	346,513.61	22,740.79

For the year ended 30 June 2021

Note 1: Summary of Significant Accounting Policies

The trustees have prepared the financial statements on the basis that the Superannuation Fund is a non-reporting entity because there are no users dependent on general purpose financial statements. The financial statements are therefore special purpose financial statements that have been prepared in order to meet the requirements of the Superannuation Industry (Supervision) Act 1993 and associated Regulations, the trust deed of the Fund and the needs of members.

The financial statements have been prepared on a cash basis and are based on historical costs, except for investments which have been measured at market value.

The following significant accounting policies, which are consistent with the policies applied in the previous period unless otherwise stated, have been adopted in the preparation of the financial statements.

The financial statements were authorised for issue by the Director(s).

a. Measurement of Investments

The Fund initially recognises:

- (i) an investment when it controls the future economic benefits expected to flow from the asset. For financial assets, the trade date is considered to be the date on which control of the future economic benefits attributable to the asset passes to the Fund; and
- (ii) a financial liability on the date it becomes a party to the contractual provisions of the instrument.

Investments of the Fund have been measured at market value, which refers to the amount that a willing buyer could reasonably be expected to pay to acquire an asset from a willing seller if the following assumptions were made:

- that the buyer and the seller deal with each other at arm's length in relation to the sale;
- that the sale occurred after proper marketing of the asset; and
- that the buyer and the seller acted knowledgeably and prudentially in relation to the sale.

Market value has been determined as follows:

- (i) shares and other securities listed on the Australian Securities Exchange by reference to the relevant market quotations at the end of the reporting period;
- (ii) units in managed funds by reference to the unit redemption price at the end of the reporting period;
- (iii) fixed-interest securities by reference to the redemption price at the end of the reporting period;
- (iv) unlisted investments are stated at trustees' assessment based on estimated market value at balance date or where necessary, an external valuer's opinion; and
- (v) investment properties at the trustees' assessment of the market value or where necessary a qualified independent valuer's opinion at the end of reporting period.

Financial liabilities, such as trade creditors and other payables, are measured at the gross value of the outstanding balance at the end of the reporting period. The trustees have determined that the gross values of the Fund's financial liabilities is equivalent to their market values. Any remeasurement changes in the gross values of non-current financial liabilities (including liabilities for members' accrued benefits) are recognised in the operating statement in the periods in which they occur.

b. Cash and Cash Equivalents

Cash and cash equivalents include cash on hand and at call, deposits with banks and short-term, highly liquid investments that are readily convertible to cash and subject to an insignificant risk of change in value.

c. Revenue

Revenue is recognised to the extent that it is probable that the economic benefits will flow to the Fund and the revenue can be reliably measured. Revenue is recognised at the fair value of the consideration received or receivable.

For the year ended 30 June 2021

Interest revenue

Interest revenue is recognised in respect of fixed-interest securities, and cash and cash equivalent balances. Interest revenue is recognised upon receipt.

Dividend revenue

Dividend revenue is recognised when the dividend has been paid or, in the case of dividend reinvestment schemes, when the dividend is credited to the benefit of the fund.

Rental revenue

Rental revenue arising from operating leases on investment properties is recognised upon receipt.

Distribution revenue

Distributions from unit trusts and managed funds are recognised as at the date the unit value is quoted ex-distribution and if not received at the end of the reporting period, are reflected in the statement of financial position as a receivable at market value.

Remeasurement changes in market values

Remeasurement changes in the market values of assets are recognised as income and determined as the difference between the market value at year-end or consideration received (if sold during the year) and the market value as at the prior year-end or cost (if acquired during the period).

Contributions

Contributions and transfers in are recognised when the control and the benefits from the revenue have been attained and are recorded by the Fund, gross of any taxes, in the period to which they relate.

d. Liability for Accrued Benefits

The liability for accrued benefits represents the Fund's present obligation to pay benefits to members and beneficiaries, and has been calculated as the difference between the carrying amount of the assets and the carrying amount of the other payables and income tax liabilities as at the end of the reporting period.

e. Income Tax

The income tax expense (income) for the year comprises current income tax expense (income) and deferred tax expense (income).

Current tax expense charged to profit or loss is the tax payable on taxable income. Current tax liabilities (assets) are therefore measured at the amounts expected to be paid to (recovered from) the relevant taxation authority.

Deferred income tax expense reflects movements in deferred tax liability balances during the year as well as unused tax losses.

No deferred income tax is recognised from the initial recognition of an asset or liability where there is no effect on accounting or taxable profit or loss.

Deferred tax assets and liabilities are calculated at the tax rates that are expected to apply to the period when the asset is realised or the liability is settled, and their measurement also reflects the manner in which the trustees expect to recover or settle the carrying amount of the related asset or liability.

Deferred tax assets relating to temporary differences and unused tax losses are recognised only to the extent that it is probable that future taxable profit will be available against which the benefits of the deferred tax asset can be utilised.

f. Critical Accounting Estimates and Judgements

The preparation of financial statements requires the trustees to make judgements, estimates and assumptions that affect the application of accounting policies and the reported amounts of assets and liabilities, income and expenses. Actual results may differ from these estimates.

For the year ended 30 June 2021

Estimates and underlying assumptions are reviewed on an ongoing basis. Revisions to accounting estimates are recognised in the period in which the estimate is revised and in any future period affected.

Note 2: Shares in Listed Companies (Australian)	2021 \$	2020 \$
Adriatic Metals Plc	19,040.00	10,520.00
Aguia Resources Limited - Ordinary Fully Paid	0.00	2,625.00
Alcidion Group Limited	58,000.00	60,900.00
Amcor Plc	0.00	33,955.60
Alicanto Minerals Limited	16,200.00	0.00
Altech Chemicals Ltd - Ordinary Fully Paid	1,290.00	1,200.00
Bill Identity Limited	9,360.00	11,070.00
Carbonxt Group Limited	2,860.00	4,070.00
Dubber Corporation Limited	61,800.00	0.00
Electro Optic Systems Holdings Limited	12,261.95	13,314.60
Exore Resources Ltd	0.00	9,555.00
First Graphene Limited	9,280.00	3,840.00
Imagion Biosystems Limited	0.00	8,820.00
Mach7 Technologies Limited	21,965.63	16,005.00
Ma Financial Group Limited	46,978.00	0.00
Moelis Australia Limited	0.00	28,635.00
Metalstech Limited	0.00	6,480.00
New World Resources Limited	13,500.00	0.00
Opticomm Ltd	0.00	20,400.00
PKS Holdings Limited	27,928.74	0.00
Pivotal Systems Corporation	0.00	3,354.00
Recce Limited	9,300.00	6,700.00
Spirit Technology Solutions Ltd	15,600.00	0.00
Uniti Group Limited	67,126.80	22,720.00
Vivid Technology Limited	0.00	1,375.00
Weebit Nano Ltd	60,771.60	2,337.30
Yandal Resources Limited	23,985.00	0.00
	477,247.72	267,876.50

For the year ended 30 June 2021

Note 3: Units in Listed Unit Trusts (Australian)	2021 \$	2020
Arena Reit.	ې 67,618.80	\$ 26,280.00
Charter Hall Long Wale Reit	19,475.00	29,960.00
Centuria Office Reit	0.00	7,070.00
-	87,093.80	63,310.00
Note 4: Banks and Term Deposits		
	2021 \$	2020 \$
Banks		
CBA CDIA ***321	184,795.43	1,461.72
	184,795.43	1,461.72
Note 5: Liability for Accrued Benefits		
Note 5. Elability for Accided Denenits	2021 \$	2020 \$
Liability for accrued benefits at beginning of year	349,740.70	326,999.91
Benefits accrued as a result of operations	346,513.61	22,740.79
Current year member movements	0.00	0.00
Liability for accrued benefits at end of year	696,254.31	349,740.70

Note 6: Vested Benefits

Vested benefits are benefits that are not conditional upon continued membership of the fund (or any factor other than resignation from the plan) and include benefits which members were entitled to receive had they terminated their fund membership as at the end of the reporting period.

	2021 \$	2020 \$
Vested Benefits	696,254.31	349,740.70

Note 7: Guaranteed Benefits

No guarantees have been made in respect of any part of the liability for accrued benefits.

Note 8: Dividends

For the year ended 30 June 2021

Amcor Plc	0.00	816.07
Moelis Australia Limited	830.00	0.00
Opticomm Ltd	400.00	144.00
	1,230.00	960.07

Note 9: Trust Distributions

	2021 \$	2020 \$
Charter Hall Long Wale Reit	1,406.00	504.00
Arena Reit.	2,575.89	564.00
Vaneck Vectors Gold Miners Etf	0.00	42.16
Centuria Metropolitan Reit	0.00	251.25
	3,981.89	1,361.41

Note 10: Changes in Market Values

Unrealised Movements in Market Value

nrealised movements in market value	2021 \$	2020 \$
Shares in Listed Companies (Australian) Adriatic Metals Plc	8,520.00	(2,389.95)
Aguia Resources Limited - Ordinary Fully Paid	6,794.94	(6,794.94)
Alcidion Group Limited	24,983.57	9,370.05
Alicanto Minerals Limited	1,770.05	0.00
Altech Chemicals Ltd - Ordinary Fully Paid	90.00	(1,710.00)
Amcor Plc	1,542.56	(1,542.56)
Bill Identity Limited	(1,710.00)	1,330.05
Carbonxt Group Limited	(1,210.00)	(1,009.95)
Dubber Corporation Limited	36,569.76	0.00
Electro Optic Systems Holdings Limited	(1,052.65)	1,335.65
Exore Resources Ltd	764.95	(764.95)
First Graphene Limited	5,440.00	(4,320.00)
Imagion Biosystems Limited	334.95	(334.95)
Ma Financial Group Limited	32,340.05	0.00
Mach7 Technologies Limited	3,155.63	4,672.55
Metalstech Limited	979.95	(979.95)

Moelis Australia Limited	(13,997.05)	13,997.05
New World Resources Limited	(1,529.95)	0.00
Opticomm Ltd	(2,177.27)	2,177.27
PKS Holdings Limited	300.10	0.00
Pivotal Systems Corporation	3,603.52	26.00
Recce Limited	2,600.00	(469.95)
Spirit Technology Solutions Ltd	570.05	0.00
Uniti Group Limited	17,566.80	1,063.45
Vivid Technology Limited	2,328.95	0.00
Weebit Nano Ltd	47,383.85	(1,543.50)
Yandal Resources Limited	8,990.05	0.00
	184,952.81	12,111.37
Units in Listed Unit Trusts (Australian) Arena Reit.	26,338.80	6,150.05
Centuria Office Reit	2,969.95	(2,969.95)
Charter Hall Long Wale Reit	2,174.17	(596.62)
	31,482.92	2,583.48
Total Unrealised Movement	216,435.73	14,694.85
Realised Movements in Market Value	2021	2020
	\$	\$
Shares in Listed Companies (Australian) Aguia Resources Limited - Ordinary Fully Paid	(6,797.79)	0.00
Alcidion Group Limited	76,351.88	0.00
Amcor Plc	(1,301.19)	0.00
Archtis Limited	(1,747.90)	0.00
Dc Two Limited	(7,059.90)	0.00
De Grey Mining Limited	0.00	(5,574.91)
De Grey Mining Limited	0.00	99.38
Event Hospitality And Entertainment Ltd	(88.51)	0.00
Exore Resources Ltd	675.10	0.00
Imagion Biosystems Limited	32,635.15	0.00
Infinity Lithium Corporation Limited	(7,811.50)	0.00

For the year ended 30 June 2021

Accounting Trust Distributions

Metalstech Limited	200.09	0.00
Opticomm Ltd	29,017.27	0.00
Pivotal Systems Corporation	(4,104.47)	0.00
Quickfee Limited	3,468.10	0.00
Rhythm Biosciences Limited	(8,050.47)	0.00
Strategic Elements Limited	27,112.17	0.00
Vaneck Vectors Gold Miners Etf	0.00	1,583.38
Vivid Technology Limited	(3,703.95)	0.00
-	128,794.08	(3,892.15
Units in Listed Unit Trusts (Australian) Centuria Office Reit	(3,037.39)	0.00
Charter Hall Long Wale Reit	2,194.36	0.00
	(843.03)	0.00
	127,951.05	(3,892.15
hanges in Market Values	344,386.78	10,802.70
ote 11: Income Tax Expense		
The components of tax expense comprise	2021 \$	2020
Current Tax	18,837.41	1,364.1
Deferred Tax Liability/Asset	22,406.64	1,206.9
Income Tax Expense	41,244.05	2,571.1
The prima facie tax on benefits accrued before income tax is reconciled	to the income tax as follows:	
Prima facie tax payable on benefits accrued before income tax at 15%	58,163.65	3,796.7
Less: Tax effect of:		
Non Taxable Contributions	0.00	150.0
Increase in MV of Investments	32,465.36	2,204.2
	,	,

597.28

204.21

For the year ended 30 June 2021

Other Non-Taxable Income	0.02	0.00
Add: Tax effect of:		
Franking Credits	79.07	9.26
Foreign Credits	0.00	2.07
Net Capital Gains	13,294.20	0.00
Taxable Trust Distributions	287.25	104.80
Distributed Foreign Income	0.00	11.77
Rounding	(0.30)	(0.37)
Income Tax on Taxable Income or Loss	19,568.55	1,949.70
Less credits:		
Franking Credits	527.14	61.71
Foreign Credits	0.00	13.80
TFN Credits	204.00	510.00
Current Tax or Refund	18,837.41	1,364.19

Note 12: Subsequent Event - COVID-19

The Coronavirus (Covid-19) pandemic is expected to cause material decline in the market value of the fund investments. The trustees are aware of the uncertainty surrounding the global markets during this time and the effects it will have on the value of the fund investments after the reporting date.

The directors of the trustee company have determined that the Fund is not a reporting entity and that these special purpose financial statements should be prepared in accordance with the accounting policies described in Note 1 to the financial statements.

The directors of the trustee company declare that:

- the financial statements and notes to the financial statements for the year ended 30 June 2021 present fairly, in all material respects, the financial position of the Superannuation Fund at 30 June 2021 and the results of its operations for the year ended on that date in accordance with the accounting policies described in Note 1 to the financial statements;
- (ii) the financial statements and notes to the financial statements have been prepared in accordance with the requirements of the trust deed; and
- (iii) the operation of the superannuation fund has been carried out in accordance with its trust deed and in compliance with the requirements of the Superannuation Industry (Supervision) Act 1993 and associated Regulations during the year ended 30 June 2021.

Specifically, the directors of the trustee company declare that:

- in accordance with s120 of the Superannuation Industry (Supervision) Act 1993, no individual trustee has been or is a disqualified person;
- the Fund has satisfactory title to all assets, all assets are unencumbered and free from charge as prescribed by s50 of the Superannuation Industry (Supervision) Act 1993 and reg13.14 of the Superannuation Industry (Supervision) Regulations 1994; and
- to the knowledge of the directors of the trustee company, there have been no events or transactions subsequent to the balance date which could have a material impact on the Fund. Where such events have occurred, the effect of such events has been accounted and noted in the Fund's financial statements.

Signed in accordance with a resolution of the directors of the trustee company by:

Steve ()"Harna

Steve O'Hanna CARLISLE SUPER PTY LTD Director

Dated this day of

O'Hanna Super Fund Compilation Report

We have compiled the accompanying special purpose financial statements of the O'Hanna Super Fund which comprise the statement of financial position as at 30/06/2021 the operating statement for the year then ended, a summary of significant accounting policies and other explanatory notes. The specific purpose for which the special purpose financial statements have been prepared is set out in Note 1 to the financial statements.

The Responsibility of the Trustee(s)

The Trustee(s) of O'Hanna Super Fund are solely responsible for the information contained in the special purpose financial statements, the reliability, accuracy and completeness of the information and for the determination that the financial reporting framework used is appropriate to meet their needs and for the purpose that the financial statements were prepared.

Our Responsibility

On the basis of information provided by the Trustee(s), we have compiled the accompanying special purpose financial statements in accordance with the financial reporting framework as described in Note 1 to the financial statements and APES 315: Compilation of Financial Information.

We have applied our expertise in accounting and financial reporting to compile these financial statements in accordance with the financial reporting framework described in Note 1 to the financial statements. We have complied with the relevant ethical requirements of APES 110: Code of Ethics for Professional Accountants.

Assurance Disclaimer

Since a compilation engagement is not an assurance engagement, we are not required to verify the reliability, accuracy or completeness of the information provided to us by management to compile these financial statements. Accordingly, we do not express an audit opinion or a review conclusion on these financial statements.

The special purpose financial statements were compiled exclusively for the benefit of the directors of the trustee company who are responsible for the reliability, accuracy and completeness of the information used to compile them. We do not accept responsibility for the contents of the special purpose financial statements.

Superhelp Australia Pty Limited

of

PO BOX 1906, Macquarie Centre, New South Wales 2113

Says-Alea Signed:

Dated: /

O'Hanna Super Fund Statement of Taxable Income

	2021
	\$
Benefits accrued as a result of operations	387,757.66
Less	
Other Non Taxable Income	0.15
Increase in MV of investments	216,435.73
Realised Accounting Capital Gains	127,951.05
Accounting Trust Distributions	3,981.89
	348,368.82
Add	
Franking Credits	527.14
Net Capital Gains	88,628.00
Taxable Trust Distributions	1,914.98
	91,070.12
SMSF Annual Return Rounding	(1.96)
Taxable Income or Loss	130,457.00
Income Tax on Taxable Income or Loss	19,568.55
Less	
Franking Credits	527.14
TAX PAYABLE	19,041.41
Less	
TFN Credits	204.00
CURRENT TAX OR REFUND	18,837.41
Supervisory Levy	259.00
Income Tax Instalments Paid	(1,872.00)
AMOUNT DUE OR REFUNDABLE	17,224.41

Self-managed superannuation **2021** fund annual return

Who should complete this annual return? To complete this annual return Only self-managed superannuation funds (SMSFs) can complete ■ Print clearly, using a BLACK pen only. this annual return. All other funds must complete the Fund ■ Use BLOCK LETTERS and print one character per box. income tax return 2021 (NAT 71287). M TH 8 Т S The Self-managed superannuation fund annual return Place $|\mathcal{X}|$ in ALL applicable boxes. instructions 2021 (NAT 71606) (the instructions) can assist you to complete this annual return. Postal address for annual returns: The SMSF annual return cannot be used to notify us of a Australian Taxation Office change in fund membership. You must update fund details GPO Box 9845 via ABR.gov.au or complete the Change of details for [insert the name and postcode superannuation entities form (NAT 3036). of your capital city] For example; Australian Taxation Office GPO Box 9845 SYDNEY NSW 2001 Section A: Fund information To assist processing, write the fund's TFN at 1 Tax file number (TFN) Provided the top of pages 3, 5, 7 and 9. The ATO is authorised by law to request your TFN. You are not obliged to quote your TFN but not quoting it could increase the chance of delay or error in processing your annual return. See the Privacy note in the Declaration. 2 Name of self-managed superannuation fund (SMSF) O'Hanna Super Fund 86052847084 Australian business number (ABN) (if applicable) 3 **Current postal address** 4 PO BOX 1906 Suburb/town State/territor Postcode NSW 2113 Macquarie Centre 5 Annual return status Is this an amendment to the SMSF's 2021 return? Yes Is this the first required return for a newly registered SMSF? B No Yes

Tax File Number Provided

6 SMSF auditor

Auditor's name			
Title: Mr X Mrs Miss	Ms Other		
Family name			
Hodgkinson			
First given name	Other given names		
Stephen			
SMSF Auditor Number	Auditor's phone number		
100043874	0755322855		
Postal address			
PO Box 428			
			-
Suburb/town		State/territory	Postcode
Southport		QLD	4215
Date audit was completed	A Month Year		
Was Part A of the audit report of	qualified? B No X Yes		
Was Part B of the audit report of	qualified? C No X Yes		
If Part B of the audit report was have the reported issues been re	rectified? D No Yes		

7 Electronic funds transfer (EFT)

We need your self-managed super fund's financial institution details to pay any super payments and tax refunds owing to you.

A Fund's financial institution account details

This account is used for super contributions and rollovers. Do not provide a tax agent account here.

Fund BSB number	067167	Fund account number	22721321		
Fund account name					
O'Hanna Super Fund					

I would like my tax refunds made to this account. X Go to C.

B Financial institution account details for tax refunds

This account is used for tax refunds. You can provide a tax agent account here.

BSB number
Account name

Account number

C Electronic service address alias

Provide the electronic service address alias (ESA) issued by your SMSF messaging provider. (For example, SMSFdataESAAlias). See instructions for more information.

AUSPOSTSMSF

100017996MS

	Tax File Number Provided
8	Status of SMSF Australian superannuation fund A No Yes Yes Fund benefit structure B A Code Does the fund trust deed allow acceptance of the Government's Super Co-contribution and Low Income Super Amounts? C No Yes Yes X Ves X
9	Was the fund wound up during the income year? No X Yes I If yes, provide the date on Month / Year Have all tax lodgment and payment obligations been met? No Yes I
10	 Exempt current pension income Did the fund pay retirement phase superannuation income stream benefits to one or more members in the income year? To claim a tax exemption for current pension income, you must pay at least the minimum benefit payment under the law. Record exempt current pension income at Label A.
	No X) Go to Section B: Income. Yes) Exempt current pension income amount A \$ Which method did you use to calculate your exempt current pension income? Segregated assets method B Unsegregated assets method C) Was an actuarial certificate obtained? D Yes
	 Did the fund have any other income that was assessable? E Yes () Go to Section B: Income. No () Choosing 'No' means that you do not have any assessable income, including no-TFN quoted contributions. Go to Section C: Deductions and non-deductible expenses. (Do not complete Section B: Income.) If you are entitled to claim any tax offsets, you can list these at Section D: Income tax calculation statement.

			Tax File Number	Provided	
Section B: Income					
Do not complete this section if all superar the retirement phase for the entire year, the notional gain. If you are entitled to claim any	ere was no other incom	e that was a	assessable, and you ha	ve not realised	d a deferred
11 Income Did you have a capital gains tax (CGT) event during the year?	G No 🗌 Yes 🔀)	\$10,000 or 2017 and th complete ar	apital loss or total capita you elected to use the tr le deferred notional gain ad attach a <i>Capital gains</i>	ransitional CG has been real	T relief in lised,
Have you applied an exemption or rollover?	VINo XYes	Code			
	Net capital gain	A \$		88,628	
Gross rent and other leas	sing and hiring income	в\$			
	Gross interest	c \$		11	
Forestry	/ managed investment scheme income	X \$			
Gross foreign income				[Loss
D1 \$	Net foreign income	D \$			
Australian franking credits from a N	lew Zealand company	E \$			Number
	Transfers from foreign funds	F \$			0
	Aross payments where ABN not quoted	Н\$			
Calculation of assessable contributions Assessable employer contributions	Gross distribution from partnerships	I \$			Loss
R1 \$ 10,140	*Unfranked dividend amount	J \$			
plus Assessable personal contributions R2 \$ 30,000	*Franked dividend	к \$		1,230	
plus #*No-TFN-quoted contributions	amount *Dividend franking			527	
R3 \$ 0 (an amount must be included even if it is zero)	credit *Gross trust	- ↓ M \$ [1,914	Code
less Transfer of liability to life insurance company or PST	distributions Assessable				<u> </u>
R6 \$	contributions (R1 plus R2 plus R3 less R6)	R \$		40,140	
Calculation of non-arm's length income *Net non-arm's length private company dividend:				[Code
U1 \$	*Other income	S \$			
plus *Net non-arm's length trust distributions	*Assessable income due to changed tax	т \$			
U2 \$	status of fund Net non-arm's				1
plus *Net other non-arm's length income	(subject to 45% tax rate) (U1 plus U2 plus U3)	U \$			
					Loss
"This is a mandatory label.	GROSS INCOME (Sum of labels A to U)	w \$		132,450	
entered at this label,	urrent pension income	Y \$			
	SSESSABLE ME (W less Y) V \$			132,450	

OFFICIAL: Sensitive (when completed)

Tax File Number Provided

Section C: Deductions and non-deductible expenses

12 Deductions and non-deductible expenses

Under 'Deductions' list all expenses and allowances you are entitled to claim a deduction for. Under 'Non-deductible expenses', list all other expenses or normally allowable deductions that you cannot claim as a deduction (for example, all expenses related to exempt current pension income should be recorded in the 'Non-deductible expenses' column).

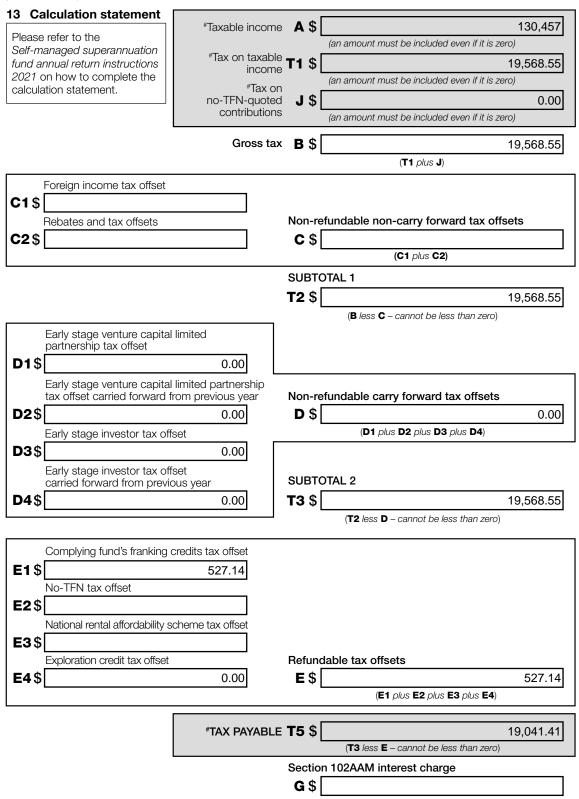
	DEDUCTIONS	I	NON-DEDUCTIBLE EXPENSES	
Interest expenses within Australia	A1 \$	A2 \$		
Interest expenses overseas	B1 \$	B2 \$		
Capital works expenditure	D1 \$	D2 \$		
Decline in value of depreciating assets	E1 \$	E2 \$		
Insurance premiums – members	F1 \$	F2 \$		
SMSF auditor fee	H1 \$ 450	H2 \$		
Investment expenses	l1 \$	2 \$		
Management and administration expenses	J1 \$ 1,543] J2 \$		
Forestry managed investment scheme expense	U1 \$	U2 \$		Code
Other amounts	L1 \$]		
Tax losses deducted	M1 \$]		
	TOTAL DEDUCTIONS	ΤΟΤΑ	L NON-DEDUCTIBLE EXPENSES	
	N \$ 1,993	Y\$		
	(Total A1 to M1)		(Total A2 to L2)	
	*TAXABLE INCOME OR LOSS		L SMSF EXPENSES	
	0 \$ 130,457		1,993	
[#] This is a mandatory label.	(TOTAL ASSESSABLE INCOME less TOTAL DEDUCTIONS)		(N plus Y)	

Tax File Number Provided

Section D: Income tax calculation statement

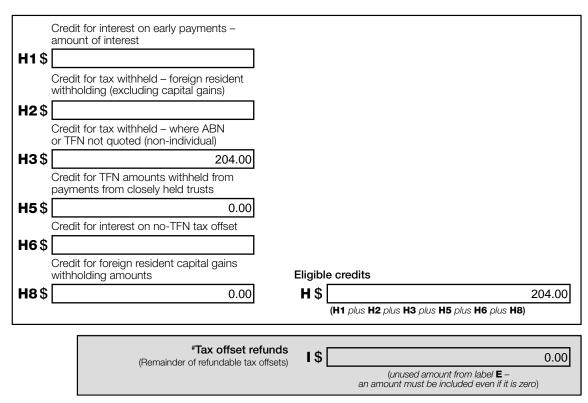
#Important:

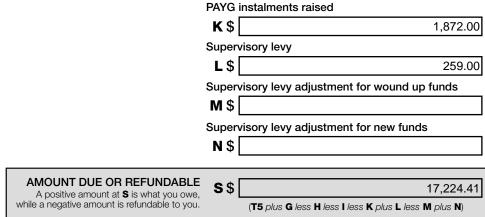
Section B label R3, Section C label O and Section D labels A,T1, J, T5 and I are mandatory. If you leave these labels blank, you will have specified a zero amount.



100017996MS

Tax File Number Provided






*This is a mandatory label.

Section E: Losses 14 Losses

If total loss is greater than \$100,000, complete and attach a Losses schedule 2021.

Tax losses carried forward to later income years Net capital losses carried forward to later income years



Tax File Number Provided Section F: Member information **MEMBER 1** Title: Mr Mrs Miss Ms Other Family name O'Hanna First given name Other given names Steve Member's TFN See the Privacy note in the Declaration. Provided Date of birth Provided OPENING ACCOUNT BALANCE \$ 349,740.70 Contributions Proceeds from primary residence disposal Refer to instructions for completing these labels. \$ н Employer contributions Receipt date Month Day Year A \$ 10,140.64 H1 ABN of principal employer Assessable foreign superannuation fund amount A1 \$ Personal contributions Non-assessable foreign superannuation fund amount В \$ 30,000.00 \$ J CGT small business retirement exemption Transfer from reserve: assessable amount С \$ Κ \$ CGT small business 15-year exemption amount Transfer from reserve: non-assessable amount \$ D \$ Personal injury election Contributions from non-complying funds and previously non-complying funds Е \$ \$ т Spouse and child contributions Any other contributions \$ F (including Super Co-contributions and Low Income Super Amounts) Other third party contributions \$ G \$ Μ TOTAL CONTRIBUTIONS N \$ 40,140.64 (Sum of labels A to M) Loss Other transactions Allocated earnings **O**\$ 306,372.97 or losses Inward Accumulation phase account balance rollovers and **P**\$ transfers S1 \$| 696,254.31 Outward 0.\$ Retirement phase account balance rollovers and – Non CDBİS transfers Code Lump Sum R1 \$ S2 \$ 0.00 payments Retirement phase account balance Code - CDBIS Income stream R2 \$ **S3** \$ [0.00 payments CLOSING ACCOUNT BALANCE **S**\$ TRIS Count 696,254.31 0 (S1 plus S2 plus S3) Accumulation phase value X1 \$ Retirement phase value X2 \$ Outstanding limited recourse **Y**\$ borrowing arrangement amount

OFFICIAL: Sensitive (when completed)

Tax File Number Provided Section H: Assets and liabilities 15 ASSETS Listed trusts A \$ 87,093 15a Australian managed investments Unlisted trusts **B**\$ Insurance policy C\$ Other managed investments **D**\$ Cash and term deposits **E**\$ 15b Australian direct investments 184,795 Limited recourse borrowing arrangements Debt securities **F**\$ Australian residential real property Loans G\$ **J1** \$| Australian non-residential real property Listed shares **H**\$ 477,247 **J2**\$ Unlisted shares |\$ Overseas real property **J3** \$ Limited recourse J \$ borrowing arrangements Australian shares Non-residential K \$ **J4** \$ real property Overseas shares Residential L \$ **J5**\$ real property Collectables and personal use assets M \$ Other **J6**\$ Other assets **O** \$ 1,003 Property count J7 Crypto-Currency N \$ 15c Other investments Overseas shares P\$ 15d Overseas direct investments Overseas non-residential real property **Q**\$ Overseas residential real property **R**\$ Overseas managed investments **S**\$ Other overseas assets **T** \$ TOTAL AUSTRALIAN AND OVERSEAS ASSETS ~~ U ~750,138 (Sum of labels A to T) 15e In-house assets Did the fund have a loan to, lease to or investment in, related parties **A** No X Yes \$ (known as in-house assets) at the end of the income year?

				Ta	ax File Number	Provided	
15f	financial institution?	A No Yes B No Yes]				
16	LIABILITIES						
	Borrowings for limited recourse borrowing arrangements						
	V1 \$						
	Permissible temporary borrowings						
	V2 \$						
	Other borrowings						
	V3 \$	Borrowings	V	\$			
	Total member closi (total of all CLOSING ACCOUNT BALANCEs fro	ng account balances om Sections F and G)	w	\$		696,253	
		Reserve accounts	X	\$			
		Other liabilities	Y	\$		53,885	
		TOTAL LIABILITIES	σZ	\$		750,138	
		L					

Section I: **Taxation of financial arrangements** 17 Taxation of financial arrangements (TOFA)

Total TOFA gains	Н\$	
Total TOFA losses	I \$	

Section J: Other information

Family trust election status

If the trust or fund has made, or is making, a family trust election, write the four-digit income year specified of the election (for example, for the 2020–21 income year, write 2021).	A
If revoking or varying a family trust election, print R for revoke or print V for variation, and complete and attach the <i>Family trust election, revocation or variation 2021.</i>	в
Interposed entity election status	
If the trust or fund has an existing election, write the earliest income year specified. If the trust or fund is making one or more elections this year, write the earliest income year being specified and complete an <i>Interposed entity election or revocation 2021</i> for each election.	c
If revoking an interposed entity election, print R , and complete and attach the <i>Interposed entity election or revocation 2021</i> .	D 🗌

Tax File Number Provided

Section K: Declarations

Penalties may be imposed for false or misleading information in addition to penalties relating to any tax shortfalls.

Important

Before making this declaration check to ensure that all income has been disclosed and the annual return, all attached schedules and any additional documents are true and correct in every detail. If you leave labels blank, you will have specified a zero amount or the label was not applicable to you. If you are in doubt about any aspect of the annual return, place all the facts before the ATO.

Privacy

The ATO is authorised by the *Taxation Administration Act 1953* to request the provision of tax file numbers (TFNs). We will use the TFN to identify the entity in our records. It is not an offence not to provide the TFN. However if you do not provide the TFN, the processing of this form may be delayed.

Taxation law authorises the ATO to collect information and disclose it to other government agencies. For information about your privacy go to **ato.gov.au/privacy**

TRUSTEE'S OR DIRECTOR'S DECLARATION:

I declare that, the current trustees and directors have authorised this annual return and it is documented as such in the SMSF's records. I have received a copy of the audit report and are aware of any matters raised therein. The information on this annual return, including any attached schedules and additional documentation is true and correct.

Authorised trustee's, director's or public officer's signature

Title: Mrs Mrs Mrs Other amily name Other given names Other given name Steve Phone number [0410418900] Email address steve.ohanna@gmail.com Non-individual trustee name (if applicable) CARLISLE SUPER PTY LTD ABN of non-individual trustee Ime taken to prepare and complete this annual return Hrs The Commissioner of Taxation, as Registrar of the Australian Business Register, may use the ABN and business details which you provide on this annual return to maintain the integrity of the register. For further information, refer to the instructions. TAX AGENT'S DECLARATION: declare that the Self-managed superannuation fund annual return 2021 has been prepared in accordance with information provided to me is true and correct, and that the trustees have given me a declaration stating that the information provided to me is true and correct, and that the trustees have given me a declaration stating that the information provided to me is true and correct, and that the trustees have given me a declaration stating that the information provided to me is true and correct, and that the trustees have given me a declaration stating that the information provided to me is true and correct, and that the trustees have given me a declaration stating that the information provided to me is true and correct, and that the trustees have given me a declaration stating that the information provided to me is true and correct, and that the trustees have given me a declaration stating that the information provided to the is true and correct, and that the trustees have given me a declaration stating that the information provided to true is true and correct, and that the fully and an and return. Tax agent me and correct details Tak agent's contact details	Steve (9 Harria	Date/ Month Year
Earnity name Other given names Original address Other given names Steve Other given names Phone number 0410418900 Email address Steve.ohanna@gmail.com Non-individual trustee name (if applicable) CARLISLE SUPER PTY LTD ABIN of non-individual trustee	Preferred trustee or director contact details:	
Earnity name Other given names Original address Other given names Steve Other given names Phone number 0410418900 Email address Steve.ohanna@gmail.com Non-individual trustee name (if applicable) CARLISLE SUPER PTY LTD ABN of non-individual trustee	Title: Mr Mrs Miss Ms Other	
	Family name	
Steve	O'Hanna	
Phone number Phone number [0410418900 Email address steve.ohanna@gmail.com Non-individual trustee name (if applicable) CARLISLE SUPER PTY LTD ABN of non-individual trustee Time taken to prepare and complete this annual return Hrs The Commissioner of Taxation, as Registrar of the Australian Business Register, may use the ABN and business details which you provide on this annual return to maintain the integrity of the register. For further information, refer to the instructions. TAX AGENT'S DECLARATION: declare that the Self-managed superannuation fund annual return 2021 has been prepared in accordance with information provided to the its true and correct, and that the trustees have given mue a declaration stating that the information provided to me is true and correct, and that the trustees have authorised me to lodge this annual return. Tax agent's contact details Title: Mr Mrs Miss Manager First given name Office Sar agent's practice Superhelp Australia Pty Ltd Tax agent's phone number	First given name Other given names	
Email address steve.ohanna@gmail.com Non-individual trustee name (if applicable) CARLISLE SUPER PTY LTD ABN of non-individual trustee Time taken to prepare and complete this annual return The Commissioner of Taxation, as Registrar of the Australian Business Register, may use the ABN and business details which you provide on this annual return to maintain the integrity of the register. For further information, refer to the instructions. TAX AGENT'S DECLARATION: Ideclare that the Self-managed superannuation fund annual return 2021 has been prepared in accordance with information provided to the is true and correct, and that the trustees have given me a declaration stating that the information provided to me is true and correct, and that the trustees have given me a declaration stating that the information provided to me is true and correct, and that the trustees have authorised me to lodge this annual return. Tax agent's contact details Title: Mr Mrs Miss Manager Title information Other given names Office	Steve	
Email address steve.ohanna@gmail.com Non-individual trustee name (if applicable) CARLISLE SUPER PTY LTD ABN of non-individual trustee Time taken to prepare and complete this annual return The Commissioner of Taxation, as Registrar of the Australian Business Register, may use the ABN and business details which you provide on this annual return to maintain the integrity of the register. For further information, refer to the instructions. TAX AGENT'S DECLARATION: Ideclare that the Self-managed superannuation fund annual return 2021 has been prepared in accordance with information provided to the is true and correct, and that the trustees have given me a declaration stating that the information provided to me is true and correct, and that the trustees have given me a declaration stating that the information provided to me is true and correct, and that the trustees have authorised me to lodge this annual return. Tax agent's contact details Title: Mr Mrs Miss Manager Title information Other given names Office		
steve.ohana@gmail.com Non-individual trustee name (if applicable) CARLISLE SUPER PTY LTD ABN of non-individual trustee		
Non-individual trustee name (if applicable) CARLISLE SUPER PTY LTD ABN of non-individual trustee Time taken to prepare and complete this annual return Image: The Commissioner of Taxation, as Registrar of the Australian Business Register, may use the ABN and business details which you provide on this annual return to maintain the integrity of the register. For further information, refer to the instructions. TAX AGENT'S DECLARATION: declare that the Self-managed superannuation fund annual return 2021 has been prepared in accordance with information provided by the trustees have authorised me to lodge this annual return. Tax agent's contact details The: Mr Mrs Miss Mass Ms Other Other given names Office Imagent's practice Superhelp Australia Pty Ltd Tax agent's phone number		
CARLISLE SUPER PTY LTD ABN of non-individual trustee Time taken to prepare and complete this annual return Image: The Commissioner of Taxation, as Registrar of the Australian Business Register, may use the ABN and business details which you provide on this annual return to maintain the integrity of the register. For further information, refer to the instructions. TAX AGENT'S DECLARATION: Ideclare that the Self-managed superannuation fund annual return 2021 has been prepared in accordance with information provided to me is true and correct, and that the trustees have given me a declaration stating that the information provided to me is true and correct, and that the trustees have authorised me to lodge this annual return. Tax agent's contact details Title: Mrs Mrs Miss Manager Tax agent's practice Superhelp Australia Pty Ltd Tax agent's phone number		
ABN of non-individual trustee Image: Time taken to prepare and complete this annual return Hrs The Commissioner of Taxation, as Registrar of the Australian Business Register, may use the ABN and business details which you provide on this annual return to maintain the integrity of the register. For further information, refer to the instructions. TAX AGENT'S DECLARATION: I declare that the Self-managed superannuation fund annual return 2021 has been prepared in accordance with information provided by the trustees have given me a declaration stating that the information provided to me is true and correct, and that the trustees have authorised me to lodge this annual return. Tax agent's signature Sort Addam Date Month Veer Tax agent's contact details Title: Mr Mrs Miss Manager Other given names Office Tax agent's practice Superhelp Australia Pty Ltd Tax agent sphone number Reference number Tax agent number		
Image: Time taken to prepare and complete this annual return Hrs Image: The Commissioner of Taxation, as Registrar of the Australian Business Register, may use the ABN and business details which you provide on this annual return to maintain the integrity of the register. For further information, refer to the instructions. TAAGENT'S DECLARATION: Ideclare that the Self-managed superannuation fund annual return 2021 has been prepared in accordance with information provided to me is true and correct, and that the trustees have given me a declaration stating that the information provided to me is true and correct, and that the trustees have authorised me to lodge this annual return. Tax agent's signature Image: Integration of Mrs Manager First given name Office Imagent's practice Superhelp Australia Pty Ltd Tax agent's phone number Reference number	CARLISLE SUPER PTY LTD	
The Commissioner of Taxation, as Registrar of the Australian Business Register, may use the ABN and business details which you provide on this annual return to maintain the integrity of the register. For further information, refer to the instructions. TAX AGENT'S DECLARATION: I declare that the Self-managed superannuation fund annual return 2021 has been prepared in accordance with information provided by the trustees, that the trustees have given me a declaration stating that the information provided to me is true and correct, and that the trustees have authorised me to lodge this annual return. Tax agent's signature Tax agent's contact details Title: Mr Miss Miss Ms Other	ABN of non-individual trustee	
The Commissioner of Taxation, as Registrar of the Australian Business Register, may use the ABN and business details which you provide on this annual return to maintain the integrity of the register. For further information, refer to the instructions. TAX AGENT'S DECLARATION: I declare that the Self-managed superannuation fund annual return 2021 has been prepared in accordance with information provided by the trustees, that the trustees have given me a declaration stating that the information provided to me is true and correct, and that the trustees have authorised me to lodge this annual return. Tax agent's signature Tax agent's contact details Title: Mr Miss Miss Ms Other		
provide on this annual return to maintain the integrity of the register. For further information, refer to the instructions. TAX AGENT'S DECLARATION: declare that the Self-managed superannuation fund annual return 2021 has been prepared in accordance with information provided to me is true and correct, and that the trustees have authorised me to lodge this annual return. Tax agent's signature	Time taken to prepare and complete this annual return	n Hrs
I declare that the Self-managed superannuation fund annual return 2021 has been prepared in accordance with information provided to me is true and correct, and that the trustees have authorised me to lodge this annual return. Tax agent's signature Sup-A/a Date Ite: Mrs Miss Ms Other given name Office Tax agent's practice Superhelp Australia Pty Ltd Tax agent's phone number Reference number Tax agent number		
Signation Day Month Month Year Date Ite: Mrs Miss Ms Other Family name Manager First given name Other given names Office Tax agent's practice Superhelp Australia Pty Ltd Tax agent's phone number Reference number Tax agent number		
Date / Tax agent's contact details Title: Mr Mrs Miss Ms X Other Family name Manager First given name Other given names Office Tax agent's practice Superhelp Australia Pty Ltd Tax agent's phone number Reference number Tax agent number	Tax agent's signature	
Title: Mr Mrs Miss Miss Miss Miss Miss Miss Mi	Sav-Alex	
Title: Mr Mrs Miss Miss Miss Miss Miss Miss Mi	Tax agent's contact details	
Manager First given name Other given names Office Tax agent's practice Superhelp Australia Pty Ltd Tax agent's phone number Reference number Tax agent number		
Conter given name Other given names Office Image: Conter given names Tax agent's practice Image: Conter given names Superhelp Australia Pty Ltd Image: Conter given names Tax agent's phone number Reference number Tax agent number	Family name	
Office	Manager	
Tax agent's practice Superhelp Australia Pty Ltd Tax agent's phone number Tax agent number	First given name Other given names	
Superhelp Australia Pty Ltd Tax agent's phone number Tax agent number	Office	
Tax agent's phone number Tax agent number Tax agent number	Tax agent's practice	
	Superhelp Australia Pty Ltd	
	Tax agent's phone number Reference number	Tax agent number

202%

Capital gains tax (CGT) schedule

When completing this form

Print clearly, using a black or dark blue pen only.



- 8 M I T H 8 T
- Do not use correction fluid or covering stickers.
- Sign next to any corrections with your full signature (not initials).
- Use in conjunction with company, trust, fund income tax return or the self-managed
- superannuation fund annual return.
- Refer to the Guide to capital gains tax 202F available on our website at ato.gov.au for instructions on how to complete this schedule.

Tax file number (TFN) Provided

We are authorised by law to request your TFN. You do not have to quote your TFN. However, if you don't it could increase the chance of delay or error in processing your form.

Australian business number (ABN) 86052847084

Taxpayer's name

O'Hanna Super Fund

1 Current year capital gains and capital losses

Shares in companies		Capital gain	
listed on an Australian securities exchange	A	\$ 169,459 K	\$
Other shares	В	\$ L	\$
Units in unit trusts listed on an Australian securities exchange	С	\$ 3,261	1\$
Other units	D	\$ Ν	\$
Real estate situated in Australia	E	\$ o	\$
Other real estate	F	\$ P	\$
Amount of capital gains from a trust (including a managed fund)	G	\$	
Collectables	Н	\$ Q	\$
Other CGT assets and any other CGT events	I	\$ R	\$
Amount of capital gain previously deferred under transitional CGT relief for superannuation funds	S	\$ th	dd e to api
Total current year capital gains	J	\$ 172,720	

	Capital loss	
К\$		40,666
L \$		
М\$		3,037
N \$		
^ ¢		
O \$		
Р\$		
• •		
Q \$		
R \$		

Add the amounts at labels **K** to **R** and write the total in item **2** label **A** – **Total current year capital losses**.

100017996BW

		Tax File Number	Provided
2	Capital losses		
	• Total current year capital losses	A \$	43,703
	Total current year capital losses applied	в\$	43,703
	Total prior year net capital losses applied	C \$	3,883
	Total capital losses transferred in applied (only for transfers involving a foreign bank branch or permanent establishment of a foreign financial entity)		
	Total capital losses applied	E \$	47,586
		Add amounts at B , C and	d D .
3	Unapplied net capital losses carried forward		
	Net capital losses from collectables carried forward to later income years	A \$	
	Other net capital losses carried forward to later income years	В\$	
		Add amounts at A and B to label V – Net capital I to later income years o	osses carried forward
4	CGT discount		
	Total CGT discount applied	A \$	36,506
5	CGT concessions for small business		
	Small business active asset reduction	A \$	
	Small business retirement exemption	в\$	
	Small business rollover	C \$	
	Total small business concessions applied	D \$	
	Net envited weig		
6	Net capital gain		
	Net capital gain	A \$ 1J less 2E less 4A less 5	88,628
		zero). Transfer the amoun capital gain on your tax	nt at A to label A – Net

100017996BW

		Tax File Number	Provided
7	Earnout arrangements		
	Are you a party to an earnout arrangement? A Yes, as a buyer \square (Print \cancel{X} in the appropriate box.)	Yes, as a seller	No
	If you are a party to more than one earnout arrangement, copy and atta details requested here for each additional earnout arrangement.	ach a separate sheet to th	is schedule providing the
	How many years does the earnout arrangement run for? $ {f B} [$		
	What year of that arrangement are you in?		
	If you are the seller, what is the total estimated capital proceeds from the earnout arrangement?	\$	
	Amount of any capital gain or loss you made under your non-qualifying arrangement in the income year.	\$	/
	Request for amendment		
	If you received or provided a financial benefit under a look-through earnout to seek an amendment to that earlier income year, complete the following:	right created in an earlier i	ncome year and you wish
	Income year earnout right created F		
	Amended net capital gain or capital losses carried forward G	\$	/ [
8	Other CGT information required (if applicable)		COD
	Small business 15 year exemption – exempt capital gains	\$	/
	Capital gains disregarded by a foreign resident B	\$	
	Capital gains disregarded as a result of a scrip for scrip rollover	\$	
	Capital gains disregarded as a result of an inter-company asset rollover D	\$	
	Capital gains disregarded by a demerging entity	\$	

Tax File Number

Provided

Taxpayer's declaration

If the schedule is not lodged with the income tax return you are required to sign and date the schedule.

Important

Before making this declaration check to ensure that all the information required has been provided on this form and any attachments to this form, and that the information provided is true and correct in every detail. If you are in doubt about any aspect of the tax return, place all the facts before the ATO. The income tax law imposes heavy penalties for false or misleading statements.

Privacy

Taxation law authorises the ATO to collect information and disclose it to other government agencies. This includes personal information of the person authorised to sign the declaration. For information about your privacy go to ato.gov.au/privacy

I declare that the information on this form is true and correct.	
Signature	
Steve O Harria	Date Day / Month Year
Contact name	
Steve O'Hanna	
Daytime contact number (include area code)	
0410418900	

Electronic Lodgment Declaration (SMSF)

This declaration is to be completed where the tax return is to be lodged via an approved ATO electronic channel. It is the responsibility of the taxpayer to retain this declaration for a period of five years after the declaration is made, penalties may apply for failure to do so.

Privacy

The ATO is authorised by the Taxation Administration Act 1953 to request the provision of tax file numbers (TFNs). The ATO will use the TFNs to identify each partner or beneficiary or entity in our records. It is not an offence not to provide the TFNs. However, you cannot lodge your tax return electronically if you do not quote your TFN.

Taxation law authorises the ATO to collect information and disclose it to other government agencies, including personal information about the person authorised to sign the declaration. For information about privacy go to ato.gov.au/privacy

The Australian Business Register

The Commissioner of Taxation, as Registrar of the Australian Business Register, may use the ABN and business details which you provide on this tax return to maintain the integrity of the register.

Please refer to the privacy statement on the Australian Business Register (ABR) website (www.abr.gov.au) for further information - it outlines our commitment to safeguarding your details.

Electronic funds transfer - direct debit

Where you have requested an EFT direct debit some of your details will be provided to your financial institution and the Tax Office's sponsor bank to facilitate the payment of your taxation liability from your nominated account.

Tax File Number	Name of Fund	Year
Provided	O'Hanna Super Fund	2021

I authorise my tax agent to electronically transmit this tax return via an approved ATO electronic channel.

Important

Before making this declaration please check to ensure that all income has been disclosed and the tax return is true and correct in every detail. If you are in doubt about any aspect of the tax return, place all the facts before the Tax Office. The tax law provides heavy penalties for false or misleading statements on tax returns.

Declaration: I declare that:

- All the information provided to the agent for the preparation of this tax return, including any applicable schedules is true and correct; and

authorise	the ag	ent to	lodge	this	tax	return.	

Signature of Partner, Trustee, or Director	Steve O -Harna	Date	/	1	
---	---------------------------	------	---	---	--

ELECTRONIC FUNDS TRANSFER CONSENT

This declaration is to be completed when an electronic funds transfer (EFT) of a refund is requested and the tax return is being lodged through an approved ATO electronic channel.

This declaration must be signed by the partner, trustee, director or public officer prior to the EFT details being transmitted to the Tax Office. If you elect for an EFT, all details below must be completed.

Important: Care should be taken when completing EFT details as the payment of any refund will be made to the account specified.

Steve O Hanna

5WWCibhBUaY"	'O'Hanna Super Fund	
Account Number	067167 22721321	

I authorise the refund to be deposited directly to the specified account

Signature

Date /

1

Tax Agent's 8 YWUfUfjcb

I declare that:

.

- I have prepared this tax return in accordance with the information supplied by the partner, trustee, director or public officer
- I have received a declaration made by the entity that the information provided to me for the preparation of this tax return is true and correct; and
- I am authorised by the partner, trustee, director or public officer to lodge this tax return, including any applicable schedules.

Agent's signature […]	··· Sang-Alex		Date	1 1
Contact name	Office Manager		Client Reference	OHANP001
Agent's Phone Num	ber 1300 736453	HI	UI [·] 5 [YbhBia VYf	72357001

O'Hanna Super Fund Minutes of a meeting of the Director(s) held on / / at 13 Wingadee Street, Lane Cove, New South Wales 2066

held on

PRESENT:	Steve O'Hanna
MINUTES:	The Chair reported that the minutes of the previous meeting had been signed as a true record.
TRUST DEED:	The Chair tabled advice received from the Fund's legal adviser confirming that the fund's trust deed is consistent with all relevant superannuation and trust law.
CONTRIBUTIONS RECEIVED:	It was resolved that the contributions during the year be allocated to members on the basis of the schedule provided by the principal Fund employer.
CLOSURE:	All resolutions for this meeting were made in accordance with the SISA and Regulations.
	There being no further business the meeting then closed.
	Signed as a true record –
	Steve (9 : Harr ia
	Steve O'Hanna

Chairperson

O'Hanna Super Fund **Members Statement**

Steve O'Hanna

13 Wingadee Street Lane Cove, New South Wales, 2066, Australia

Your Details

Your Details		Nominated Beneficiaries	N/A
Date of Birth :	Provided	Vested Benefits	696,254.31
Age:	49	Total Death Benefit	696,254.31
Tax File Number:	Provided	Current Salary	0.00
Date Joined Fund:	30/01/2007	Previous Salary	0.00
Service Period Start Date:		Disability Benefit	0.00
Date Left Fund:			
Member Code:	O'HSTE00001A		
Account Start Date:	30/01/2007		
Account Phase:	Accumulation Phase		
Account Description:	Accumulation		

Your Balance		Your Detailed Account Summary		
Total Benefits	696,254.31		This Year	Last Year
		Opening balance at 01/07/2020	349,740.70	326,999.91
Preservation Components				
Preserved	696,254.31	Increases to Member account during the period		
Unrestricted Non Preserved		Employer Contributions	10,140.64	10,811.34
Restricted Non Preserved		Personal Contributions (Concessional)	30,000.00	
Tax Components		Personal Contributions (Non Concessional)		
Tax Free	9,315.00	Government Co-Contributions		500.00
Taxable	686,939.31	Other Contributions		500.00
Taxable	000,939.31	Proceeds of Insurance Policies		
		Transfers In		
		Net Earnings	348,348.16	14,086.1
		Internal Transfer In		
		Decreases to Member account during the period		
		Pensions Paid		
		Contributions Tax	6,021.02	1,621.6
		Income Tax	35,954.17	1,535.0
		No TFN Excess Contributions Tax		
		Excess Contributions Tax		
		Refund Excess Contributions		
		Division 293 Tax		
		Insurance Policy Premiums Paid		
		Management Fees		
		Member Expenses		
		Benefits Paid/Transfers Out		
		Superannuation Surcharge Tax		
		Internal Transfer Out		
		Closing balance at 30/06/2021	696,254.31	349,740.7

O'Hanna Super Fund Members Statement

Trustee's Disclaimer

This statement has been prepared by the Trustee for the member whose name appears at the top of this statement. Every effort has been made by the Trustee to ensure the accuracy and completeness of this Statement. The Trustee does not accept any liability for any error, omission or misprint. All amounts shown in relation to benefits do not take into account any amounts which may be withheld to satisfy the requirements imposed by the Income Tax Assessment Act 1936.

Signed by all the trustees of the fund

Steve (9 Hanna Steve O'Hanna

Director

O'Hanna Super Fund Members Summary As at 30 June 2021

	Increases				Decreases						
Opening Balances	Contributions	Transfers In	Net Earnings	Insurance Proceeds	Pensions Paid	Contributions Tax	Taxes Paid	Benefits Paid/ Transfers Out	Insurance Premiums	Member Expenses	Closing Balance
Steve O'Hanna (/	Age: 49)										
O'HSTE00001A -	Accumulation										
349,740.70	40,140.64		348,348.16			6,021.02	35,954.17				696,254.31
349,740.70	40,140.64		348,348.16			6,021.02	35,954.17				696,254.31
349,740.70	40,140.64		348,348.16			6,021.02	35,954.17				696,254.31

O'Hanna Super Fund Investment Summary Report

As at 30 June 2021

Investmer	nt	Units	Market Price	Market Value	Average Cost	Accounting Cost	Unrealised Gain/(Loss)	Gain/ (Loss)%	Portfolio Weight%
Cash/Ban	k Accounts CBA CDIA ***321		184,795.430000	184,795.43	184,795.43	184,795.43			24.67 %
				184,795.43	- ,	184,795.43			24.67 %
Shares in	Listed Companies (Australi	an)		104,700.40		104,100.40			24.07 /0
ADT.AX	Adriatic Metals Plc	8,000.00	2.380000	19,040.00	1.61	12,909.95	6,130.05	47.48 %	2.54 %
ALC.AX	Alcidion Group Limited	145,000.00	0.400000	58,000.00	0.05	7,450.33	50,549.67	678.49 %	7.74 %
AQI.AX	Alicanto Minerals Limited	120,000.00	0.135000	16,200.00	0.12	14,429.95	1,770.05	12.27 %	2.16 %
ATC.AX	Altech Chemicals Ltd - Ordinary Fully Paid	30,000.00	0.043000	1,290.00	0.21	6,373.95	(5,083.95)	(79.76) %	0.17 %
BID.AX	Bill Identity Limited	18,000.00	0.520000	9,360.00	0.54	9,739.95	(379.95)	(3.90) %	1.25 %
CG1.AX	Carbonxt Group Limited	22,000.00	0.130000	2,860.00	0.23	5,079.95	(2,219.95)	(43.70) %	0.38 %
DUB.AX	Dubber Corporation Limited	20,000.00	3.090000	61,800.00	1.26	25,230.24	36,569.76	144.94 %	8.25 %
EOS.AX	Electro Optic Systems Holdings Limited	2,845.00	4.310000	12,261.95	4.21	11,978.95	283.00	2.36 %	1.64 %
FGR.AX	First Graphene Limited	32,000.00	0.290000	9,280.00	0.10	3,197.86	6,082.14	190.19 %	1.24 %
MAF.AX	Ma Financial Group Limited	8,300.00	5.660000	46,978.00	1.76	14,637.95	32,340.05	220.93 %	6.27 %
M7T.AX	Mach7 Technologies Limited	20,625.00	1.065000	21,965.62	0.69	14,137.45	7,828.17	55.37 %	2.93 %
NWC.AX	New World Resources Limited	150,000.00	0.090000	13,500.00	0.10	15,029.95	(1,529.95)	(10.18) %	1.80 %
PKS.AX	PKS Holdings Limited	66,497.00	0.420000	27,928.74	0.42	27,628.64	300.10	1.09 %	3.73 %
RCE.AX	Recce Limited	10,000.00	0.930000	9,300.00	0.72	7,169.95	2,130.05	29.71 %	1.24 %
ST1.AX	Spirit Technology Solutions Ltd	60,000.00	0.260000	15,600.00	0.25	15,029.95	570.05	3.79 %	2.08 %
UWL.AX	Uniti Group Limited	20,280.00	3.310000	67,126.80	2.39	48,496.55	18,630.25	38.42 %	8.96 %
WBT.AX	Weebit Nano Ltd	36,720.00	1.655000	60,771.60	0.67	24,419.80	36,351.80	148.86 %	8.11 %
YRL.AX	Yandal Resources Limited	41,000.00	0.585000	23,985.00	0.37	14,994.95	8,990.05	59.95 %	3.20 %
				477,247.71		277,936.32	199,311.39	71.71 %	63.71 %
Units in L	isted Unit Trusts (Australian	n)							
ARF.AX	Arena Reit.	18,783.00	3.600000	67,618.80	1.87	35,129.95	32,488.85	92.48 %	9.03 %
CLW.AX	Charter Hall Long Wale Reit	4,100.00	4.750000	19,475.00	4.37	17,897.45	1,577.55	8.81 %	2.60 %

O'Hanna Super Fund Investment Summary Report

As at 30 June 2021

Investment	Units	Market Price	Market Value	Average Cost	Accounting Cost	Unrealised Gain/(Loss)	Gain/ (Loss)%	Portfolio Weight%
			87,093.80		53,027.40	34,066.40	64.24 %	11.63 %
			749,136.94		515,759.15	233,377.79	45.25 %	100.00 %

O'Hanna Super Fund Contributions Summary Report

For The Period 01 July 2020 - 30 June 2021

Steve O'Hanna

Date of Birth: Age: Member Code: Total Super Balance ^{*1} as at 30/06/2020:	Provided 49 (at year end) O'HSTE00001A 349,740.70		
Contributions Summary Concessional Contribution		2021	2020
Employer		10,140.64	10,811.34
Personal - Concessional		30,000.00	0.00
		40,140.64	10,811.34
Other Contribution			
Government Co-Contributions		0.00	500.00
Any Other		0.00	500.00
		0.00	1,000.00
Total Contributions		40,140.64	11,811.34

I, STEVE O'HANNA, confirm that the amounts reported above are the total contributions deposited to the fund with respect of my member balance for the period 01/07/2020 to 30/06/2021.

STEVE O'HANNA

*1 TSB can include information external to current fund's transaction records. The amount is per individual across all funds.

Document electronically signed



www.fusesign.com

Document Details

Document ID	d2126df2-3541-43ce-abfc-1c0a8943ce14
Document Bundle ID	afe1f0e7-1c72-48e1-b961-266343851fb2
Uploaded to FuseSign	2022-03-17 06:37 +00:00
FuseSign subscriber	Superhelp Australia Pty Ltd
Initiator email	sandralee@superhelp.com.au
Signed by	Steve O'Hanna (steve.ohanna@gmail.com), Sang-A Lee (sandralee@superhelp.com.au
), Office Manager (info@superhelp.com.au)
System finalisation	2022-03-18 02:11 +00:00
Verify URL	https://app.fuse.work/fusesign/verify/d2126df2-3541-43ce-abfc-1c0a8943ce14

Document Signers

Signer 1

Name	Steve O'Hanna
Email	steve.ohanna@gmail.com
Mobile	N/A
IP Address/es	203.1.107.254
Signed on Pages	15, 28, 32, 33, 35, 37
Verification Mode	Unauthenticated
Signer 2	

Name	Sang-A Lee
Email	sandralee@superhelp.com.au
Mobile	N/A
IP Address/es	14.200.188.235
Signed on Pages	16
Verification Mode	Unauthenticated
Signer 3	

NameOffice ManagerEmailinfo@superhelp.com.auMobileN/AIP Address/es14.200.188.235Signed on Pages28, 34Verification ModeUnauthenticated

Steve O Hanna

Sang-Alea

Sang-Alee

DOCUMENT AUDIT LOG

DATE TIME	USER	TRANSACTION
2022-03-17 06:37 +00:00	SANDRALEE@SUPERHELP.COM.	DOCUMENT BUNDLE CREATED BY SANDRA LEE
	AU	(SANDRALEE@SUPERHELP.COM.AU)
2022-03-17 22:31 +00:00	STEVE O'HANNA	CUSTOMER VERIFIED BY UNIQUE URL SENT VIA EMAIL (NO 2FA)
2022-03-17 22:31 +00:00	STEVE O'HANNA	LINK OPENED VIA EMAIL FROM IP 203.1.107.254
2022-03-17 22:37 +00:00	STEVE O'HANNA	DOCUMENT SIGNED: DOCUMENT FOR SUPERHELP - ON PAGE 15
		(SIGNATUREID: E45B0E2B-7B1D-4E9F-8E4E-F10D3FB9E998)
2022-03-17 22:37 +00:00	STEVE O'HANNA	LINK OPENED VIA EMAIL FROM IP 203.1.107.254
2022-03-17 22:37 +00:00	STEVE O'HANNA	DOCUMENT SIGNED: DOCUMENT FOR SUPERHELP - ON PAGE 28
		(SIGNATUREID: F955957F-6B47-4990-82F8-D990B6F4502F)
2022-03-17 22:37 +00:00	STEVE O'HANNA	DOCUMENT SIGNED: DOCUMENT FOR SUPERHELP - ON PAGE 32
		(SIGNATUREID: 210BF41F-6B75-4F4B-9CDF-29A2C7805A15)
2022-03-17 22:37 +00:00	STEVE O'HANNA	DOCUMENT SIGNED: DOCUMENT FOR SUPERHELP - ON PAGE 33
		(SIGNATUREID: AEE26BE8-0528-4C19-94F3-8388934FC8BB)
2022-03-17 22:37 +00:00	STEVE O'HANNA	DOCUMENT SIGNED: DOCUMENT FOR SUPERHELP - ON PAGE 33
		(SIGNATUREID: 06F294AD-EA25-4D7A-9F78-9278821D0E63)
2022-03-17 22:37 +00:00	STEVE O'HANNA	DOCUMENT SIGNED: DOCUMENT FOR SUPERHELP - ON PAGE 35
		(SIGNATUREID: ACEF3F4B-36A7-4216-999A-2B0E9DBE5E9D)
2022-03-17 22:37 +00:00	STEVE O'HANNA	DOCUMENT SIGNED: DOCUMENT FOR SUPERHELP - ON PAGE 37
		(SIGNATUREID: A98FB233-FDC9-4319-9D89-7954487EAB0D)
2022-03-17 22:37 +00:00	STEVE O'HANNA	DOCUMENT SIGNED: DOCUMENT FOR SUPERHELP
2022-03-17 22:37 +00:00	STEVE O'HANNA	STEVE O'HANNA HAS COMPLETED BUNDLE AFE1F0E7-1C72-48E1-B961-
		266343851FB2
2022-03-18 02:05 +00:00	SANG-A LEE	CUSTOMER VERIFIED BY UNIQUE URL SENT VIA EMAIL (NO 2FA)
2022-03-18 02:05 +00:00	SANG-A LEE	LINK OPENED VIA EMAIL FROM IP 14.200.188.235
2022-03-18 02:05 +00:00	SANG-A LEE	DOCUMENT SIGNED: DOCUMENT FOR SUPERHELP - ON PAGE 16
		(SIGNATUREID: 719108CC-6AAD-4499-A251-4F2BECE279F2)
2022-03-18 02:05 +00:00	SANG-A LEE	DOCUMENT SIGNED: DOCUMENT FOR SUPERHELP
2022-03-18 02:05 +00:00	SANG-A LEE	SANG-A LEE HAS COMPLETED BUNDLE AFE1F0E7-1C72-48E1-B961-
		266343851FB2
2022-03-18 02:10 +00:00	OFFICE MANAGER	LINK OPENED VIA EMAIL FROM IP 14.200.188.235
2022-03-18 02:11 +00:00	OFFICE MANAGER	DOCUMENT SIGNED: DOCUMENT FOR SUPERHELP - ON PAGE 28
		(SIGNATUREID: 184DCB75-F724-4BA3-8C9B-AB7B55DBB6C4)
2022-03-18 02:11 +00:00	OFFICE MANAGER	DOCUMENT SIGNED: DOCUMENT FOR SUPERHELP - ON PAGE 34
		(SIGNATUREID: E86FE6BE-F9BE-486D-A9D2-834B7ED9C2FD)
2022-03-18 02:11 +00:00	OFFICE MANAGER	DOCUMENT SIGNED: DOCUMENT FOR SUPERHELP
2022-03-18 02:11 +00:00	OFFICE MANAGER	OFFICE MANAGER HAS COMPLETED BUNDLE AFE1F0E7-1C72-48E1-B961-
		266343851FB2
2022-03-18 02:11 +00:00	SYSTEM	FINALISING DOCUMENT (D2126DF2-3541-43CE-ABFC-1C0A8943CE14)

More Information

For more information on electronic signatures and to validate this document was signed by the parties listed above, please visit <u>www.fusesign.com</u>