Workpapers - 2020 Financial Year Brougham Super Fund Preparer: Kelly Fu Reviewer: Kelly Fu Printed: 05 January 2021

Lead Schedule

2020 Financial Year

Code	Workpaper	CY Balance	LY Balance	Change	Status
23800	Distributions Received	(\$23,454.06)	(\$20,339.23)	15.31%	Completed
24200	Contributions		(\$53.00)	100%	N/A - Not Applicable
30100	Accountancy Fees	\$1,210.00	\$1,210.00	0%	Completed
30400	ATO Supervisory Levy	\$259.00	\$259.00	0%	Completed
30700	Auditor's Remuneration	\$660.00	\$660.00	0%	Completed
30800	ASIC Fees	\$54.00	\$53.00	1.89%	Completed
31500	Bank Charges	\$120.00	\$120.00	0%	Completed
38000	Insurance		\$370.00	100%	N/A - Not Applicable
48500	Income Tax Expense	\$3,172.65	\$2,650.05	19.72%	Completed
49000	Profit/Loss Allocation Account	\$17,978.41	\$15,070.18	19.3%	Completed
50000	Members	(\$366,837.81)	(\$348,859.40)	5.15%	Completed
60400	Bank Accounts	\$39,571.88	\$33,479.93	18.2%	Completed
61800	Distributions Receivable	\$32,793.30	\$20,339.24	61.23%	Completed
78400	Units in Unlisted Unit Trusts (Australian)	\$301,733.09	\$301,733.09	0%	Completed
85000	Income Tax Payable /Refundable	(\$392.65)	\$189.95	(306.71)%	Completed
86000	PAYG Payable	(\$695.00)	(\$710.00)	(2.11)%	Completed
89000	Deferred Tax Liability/Asset	(\$6,172.81)	(\$6,172.81)	0%	Completed

Code	Workpaper	CY Balance	LY Balance	Change	Status
А	Financial Statements				N/A - Not Applicable
В	Permanent Documents				N/A - Not Applicable
С	Other Documents				N/A - Not Applicable
D	Pension Documentation				N/A - Not Applicable
E	Estate Planning				N/A - Not Applicable

23800 - Distributions Received

2020 Financial Year

Preparer Kelly Fu	Reviewer Kelly Fu	Status	S Completed	
Account Code	Description	CY Balance	LY Balance	Change
5153CAPELL	51-53 Capella Crescent Unit Turst	(\$23,454.06)	(\$20,339.23)	15.31%
	TOTAL	CY Balance	LY Balance	
		(\$23,454.06)	(\$20,339.23)	

Supporting Documents

- O Distribution Reconciliation Report Report
- ° 23800 Accounting and tax distribution.pdf

- Attach a copy of all Tax Statements.
- ☑ Attach a copy of Distribution Reconciliation Report
- ☑ Ensure all Distributions have been reviewed on <u>Distribution Tax Automation</u>

Distribution Reconciliation Report

For The Period 01 July 2019 - 30 June 2020

		Nor	Primary Produ	uction Income (A) * ₁		Distribut	ed Capital Gains	(B) * ₂		Foreign In	come* ₃		lon-Assess	able	
Date	Payment Received	Franked	Unfranked	Interest/ Other	Franking Credits	Discounted (After Discount)	Rate * 5	CGT Concession	Indexed	Other	Foreign Income	Foreign Credits	Tax Exempt	Tax Free	Tax Deferred / AMIT*6	Taxable Income
Units in Unlist	ted Unit Trusts (A	ustralian)														
5153CAPELL	51-53 Capella Cre	escent Unit Tur	st													
30/06/2020	23,454.06			23,454.06			S								0.00	23,454.06
	23,454.06			23,454.06											0.00	23,454.06
Net C	ash Distribution:	23,454.06														
_	23,454.06			23,454.06											0.00	23,454.06

Distribution Reconciliation Report

For The Period 01 July 2019 - 30 June 2020

		Non	Primary Produ	uction Income (A) * ₁		Distribute	ed Capital Gains	s (B) * ₂		Foreign Ir	come* ₃		lon-Assess	able	
Date	Payment Received	Franked	Unfranked	Interest/ Other	Franking Credits	Discounted (After Discount)	Rate * 5	CGT Concession	Indexed	Other	Foreign Income	Foreign Credits	Tax Exempt	Tax Free	Tax Deferred / AMIT* ₆	Taxable Income
TOTAL	23,454.06			23,454.06											0.00	23,454.06

Total Distributed Gains

Discount Rate	Discounted	Gross
Superfund 1/3	0.00	0.00
Individual 50%(I)	0.00	0.00
Total	0.00	0.00

^{* 1} Summary of Non Primary Production Income (A)

Tax Label	Franked	Unfranked	Interest/Other	Less Other Deduction	Income Before Credits * 7	Franking Credits	l otal Including Credits
11M Gross trust distributions			23,454.06		23,454.06		23,454.06

^{* 2} Forms part of the Net Capital Gains calculation for Tax Label 11A.

Taxable Income in the SMSF Annual Return will be different due to application of Capital Losses in Net Capital Gain calculation and application of different discount method.

^{* 3} Forms part of the Foreign Credits calculation for Tax Label 11D, D1, 13C1.

^{* 4} Taxable Income is designed to match Tax Statement provided by Fund Manager.

^{* 5} This is the discount rate selected for the transaction. "S" being Super Funds at 1/3 and "I" being Individual at 50%.

^{*6} AMIT cost base net increase is reflected as negative amount i.e. negative tax deferred and AMIT cost base net decrease is reflected as positive amount i.e. positive tax deferred.

^{*&}lt;sub>7</sub> Sum of Income Before Credits reconciles with Taxable Trust Distributions in Statement of Taxable Income.

Variance between Payment Received and Net Cash Distribution.

51-53 CAPELLA CRESCENT UNIT TRUST

ABN: 90 776 770 228

APPROPRIATION STATEMENT

FOR THE YEAR ENDED 30 JUNE 2020

	2020	2019
	\$	\$
Net profit	46,908.12	40,678.47
Retained earnings (accumulated losses) at the beginning of the financial year	-	-
TOTAL AVAILABLE FOR DISTRIBUTION	46,908.12	40,678.47
Distribution to Beneficiaries	46,908.12	40,678.47
RETAINED EARNINGS (ACCUMULATED LOSSES) AT THE END OF THE FINANCIAL YEAR		
UNITHOLDERS DISTRIBUTION:		
Brougham Super Fund	23,454.06	20,339.23
Vlos Family Super Fund	23,454.06	20,339.24
	46,908.12	40,678.47

MEMORANDUM OF RESOLUTION OF INSTANT MARQUEES PTY LTD ATF 51-53 CAPELLA CRESCENT UNIT TRUST HELD AT 53 CAPELLA CRESCENT MOORABBIN VIC 3189

RECORD OF DECISIONS:

Reference is made to the decision made on 29th June 2020 whereby it was determined in whose favour the discretion of the Trustee would be exercised in respect of the net income for the year ended 30th June 2020.

It is now recorded that the accounts of the Trust for the year ended 30th June 2020 have been completed and disclose a net accounting profit of \$46,908 and a net taxable profit of \$46,908.

Pursuant to the decision made on 29th June 2020 the following is the distribution made for 30 June 2020:

	Accounting Distribution	Taxable Distribution
	\$	\$
Brougham Super Fund	23,454	23,454
Vlos Family Super Fund	23,454	23,454
Total	46,908	46,908

CLOSURE:

There being no further business, the meeting was closed.

Signed by the trustees:	
Anthony Brougham Director	/2020
Michael Wloszczak Director	/2020

24200 - Contributions

2020 Financial Year

Ρ	reparer Kelly Fu	Reviewer Kelly Fu	Status	s N/A - Not Applic	able
	Account Code	Description	CY Balance	LY Balance	Change
	BROMON0001A	(Contributions) Brougham, Monique - Accumulation (Accumulation)		(\$26.50)	100%
	BROANT00001A	(Contributions) Brougham, Anthony - Accumulation (Accumulation)		(\$26.50)	100%
		TOTAL	CY Balance	LY Balance	
				(\$53.00)	

Supporting Documents

No supporting documents

Standard Checklist

☐ Attach copies of S290-170 notices (if necessary)
☐ Attach copy of Contributions Breakdown Report
☐ Attach SuperStream Contribution Data Report
☐ Check Fund is registered for SuperStream (if necessary)

☐ Ensure all Contributions have been allocated from Bank Accounts

Charle all Contributions have been allocated from Bank /

 \square Ensure Work Test is satisfied if members are over 65

30100 - Accountancy Fees

2020 Financial Year

Preparer Kelly Fu	Reviewer Kelly Fu	Status	S Completed	
Account Code	Description	CY Balance	LY Balance	Change
30100	Accountancy Fees	\$1,210.00	\$1,210.00	0%
	TOTAL	CY Balance	LY Balance	
		\$1,210.00	\$1,210.00	

Supporting Documents

- O General Ledger Report
- o 30100 Accounting fee.pdf

- ✓ Attach all source documentation
- ☑ Ensure all Transactions have been entered

General Ledger

For The Period 01 July 2019 - 30 June 2020

Transaction Date	Description	Units	Debit	Credit	Balance \$
Accountancy F	<u>ees (30100)</u>				
Accountancy	Fees (30100)				
06/12/2019	INTERNET TRANSFER INTERNET TRANSFER PDK INV41742		1,210.00		1,210.00 DR
			1,210.00		1,210.00 DR

Total Debits: 1,210.00

Total Credits: 0.00



PH: (08) 8271 9555 FAX: (08) 8271 9522 info@pdkfinancial.com.au ABN 15 600 661 381

TAX INVOICE

Invoice Date 14 October 2019

Invoice No. 41742

Client Code BROUGHSF

Brougham Super Fund 37 Holyrood Street HAMPTON VIC 3188

×

To our Professional Fees and Charges in attending to the following :-

Preparation of Financial Statements and Statutory Minutes for the Brougham Super Fund for the year ended 30 June 2019.

Preparation and lodgement of Fund Income Tax Return for the Brougham Super Fund for the year ended 30 June 2019 including schedules as required.

Various discussions and attendances thereto.

 Our Fee Total Plus: GST
 1,100.00 110.00

 TOTAL FEE
 \$1,210.00

	Remittance Advice - Please return with your payment
	Payment required within Fourteen (14) Days from date of Invoice
	Invoice Due Date - 28 October 2019
Please forward cheques to:	Credit Card: Mastercard/Visa (Please circle)
PDK Financial Synergy P/L PO Box 3685 ADELAIDE SA 5000	Card No: / Expires: /
For Direct Deposit: BSB: 035-000	Name on Card:
Account No: 683075	Signature:

Client Code: BROUGHSF Invoice No: 41742 Amount Due: \$1,210.00 Amount Paid: \$_ Liability limited by a scheme approved under Professional Standards Legislation

30400 - ATO Supervisory Levy

2020 Financial Year

Preparer Kelly Fu	Reviewer Kelly Fu	Status	Completed	
Account Code	Description	CY Balance	LY Balance	Change
30400	ATO Supervisory Levy	\$259.00	\$259.00	0%
	TOTAL	CY Balance	LY Balance	
		\$259.00	\$259.00	

Supporting Documents

O General Ledger Report

- ✓ Attach all source documentation
- ☑ Ensure all Transactions have been entered

General Ledger

For The Period 01 July 2019 - 30 June 2020

Transaction Date	Description	Units	Debit	Credit	Balance \$
ATO Superviso	ry Levy (30400)				
ATO Supervis	sory Levy (30400)				
06/12/2019	INTERNET BILL PAYMNT INTERNET BPAY TAX OFFICE PAYMENTS 002009646724241121		259.00		259.00 DR
			259.00		259.00 DR

Total Debits: 259.00
Total Credits: 0.00

30700 - Auditor's Remuneration

2020 Financial Year

Preparer Kelly Fu	Reviewer Kelly Fu	Status	s Completed	
Account Code	Description	CY Balance	LY Balance	Change
30700	Auditor's Remuneration	\$660.00	\$660.00	0%
	TOTAL	CY Balance	LY Balance	
		\$660.00	\$660.00	

Supporting Documents

- O General Ledger Report
- o 30700 Auditing fee.pdf

- ✓ Attach all source documentation
- ☑ Ensure all Transactions have been entered

General Ledger

For The Period 01 July 2019 - 30 June 2020

Transaction Date	Description	Units	Debit	Credit	Balance \$
Auditor's Remu	neration (30700)				
Auditor's Ren	nuneration (30700)				
06/12/2019	INTERNET TRANSFER INTERNET TRANSFER PDK INV41741		660.00		660.00 DR
			660.00		660.00 DR

Total Debits: 660.00

Total Credits: 0.00



PH: (08) 8271 9555 FAX: (08) 8271 9522 info@pdkfinancial.com.au ABN 15 600 661 381

TAX INVOICE

Invoice Date 14 October 2019

Invoice No. 41741

Client Code BROUGHSF

Brougham Super Fund 37 Holyrood Street HAMPTON VIC 3188

To our Professional Fees and Charges in attending to the following :-

Annual audit of the records, financial statements and tax return of the Brougham Super Fund for the year ended 30 June 2019 as required under SIS Regulations.

Preparation of Audit Report.

Review of statutory minute book documentation for history of fund per requirements under SIS Legislation.

Our Fee Total 600.00 Plus: GST 60.00 **TOTAL FEE** \$660.00

Remittance Advice - Please return with your payment

Payment required within Fourteen (14) Days from date of Invoice

Invoice Due Date - 28 October 2019

Credit Card: Mastercard/Visa (Please circle)

Please forward cheques to:

PDK Financial Synergy P/L

PO Box 3685

ADELAIDE SA 5000

For Direct Deposit: BSB: 035-000 Account No: 683075

Client Code: BROUGHSF

Name on Card:

Signature:

Card No:

41741 Invoice No:

Amount Due: \$ 660.00

Amount Paid: \$_

Expires:

Liability limited by a scheme approved under Professional Standards Legislation

30800 - ASIC Fees

2020 Financial Year

Preparer Kelly Fu	Reviewer Kelly Fu	Status	s Completed	
Account Code	Description	CY Balance	LY Balance	Change
30800	ASIC Fees	\$54.00	\$53.00	1.89%
	TOTAL	CY Balance	LY Balance	
		\$54.00	\$53.00	

Supporting Documents

- O General Ledger Report
- o 30800 ASIC fee.pdf

- ✓ Attach all source documentation
- ☑ Ensure all Transactions have been entered

General Ledger

For The Period 01 July 2019 - 30 June 2020

Transaction Date	Description	Units	Debit	Credit	Balance \$
ASIC Fees (308	00)				
ASIC Fees (3	0800)				
03/09/2019	INTERNET BILL PAYMNT INTERNET BPAY ASIC 2296073496467		54.00		54.00 DR
	_		54.00		54.00 DR

Total Debits: 54.00
Total Credits: 0.00



ABN 86 768 265 615

Inquiries

www.asic.gov.au/invoices 1300 300 630

BROUGHAM MANAGEMENT PTY LTD 37 HOLYROOD ST HAMPTON VIC 3188

INVOICE STATEMENT

Issue date 29 Jul 19

BROUGHAM MANAGEMENT PTY LTD

ACN 607 349 646

Account No. 22 607349646

Summary

Opening Balance	\$0.00
New items	\$54.00
Payments & credits	\$0.00
TOTAL DUE	\$54.00

\$0.00

- Amounts are not subject to GST. (Treasurer's determination exempt taxes, fees and charges).
- Payment of your annual review fee will maintain your registration as an Australian company.

Transaction details are listed on the back of this page

Please pay

Immediately	\$0.00
By 29 Sep 19	\$54.00

If you have already paid please ignore this invoice statement.

- Late fees will apply if you do NOT
 - tell us about a change during the period that the law allows
 - bring your company or scheme details up to date within 28 days of the date of issue of the annual statement, or
 - pay your review fee within 2 months of the annual review date.
- · Information on late fee amounts can be found on the ASIC website.





ASIC

Australian Securities & Investments Commission

PAYMENT SLIP

BROUGHAM MANAGEMENT PTY LTD

ACN 607 349 646

Account No: 22 607349646



22 607349646

TOTAL DUE \$54.00 \$0.00 **Immediately** \$54.00 By 29 Sep 19

Payment options are listed on the back of this payment slip



Biller Code: 17301 Ref: 2296073496467





*814 129 0002296073496467 16

31500 - Bank Charges

2020 Financial Year

Preparer Kelly Fu	Reviewer Kelly Fu	Reviewer Kelly Fu Status Completed				
Account Code	Description	CY Balance	LY Balance	Change		
31500	Bank Charges	\$120.00	\$120.00	0%		
	TOTAL	CY Balance	LY Balance			
		\$120.00	\$120.00			

Supporting Documents

O General Ledger Report

Standard Checklist

- ☑ Attach all source documentation
- ☑ Ensure all Transactions have been entered

Notes

Kelly Fu

Note 22/10/2020 16:32

Per bank statements.

General Ledger

For The Period 01 July 2019 - 30 June 2020

Transaction Date	Description	Units	Debit	Credit	Balance \$
Bank Charges (<u>31500)</u>				
Bank Charges	s (31500)				
31/07/2019	Account keeping fees		10.00		10.00 DR
30/08/2019	Account keeping fees		10.00		20.00 DR
30/09/2019	Account keeping fees		10.00		30.00 DR
31/10/2019	Account keeping fees		10.00		40.00 DR
29/11/2019	Account keeping fees		10.00		50.00 DR
31/12/2019	Account keeping fees		10.00		60.00 DR
31/01/2020	Account keeping fees		10.00		70.00 DR
28/02/2020	Account keeping fees		10.00		80.00 DR
31/03/2020	Account keeping fees		10.00		90.00 DR
30/04/2020	Account keeping fees		10.00		100.00 DR
29/05/2020	Account keeping fees		10.00		110.00 DR
30/06/2020	Account keeping fees		10.00		120.00 DR
			120.00		120.00 DR

Total Debits: 120.00
Total Credits: 0.00

38000 - Insurance

2020 Financial Year

Preparer Kelly Fu	Reviewer Kelly Fu	Status N/A - Not Applicable				
Account Code	Description	CY Balance	LY Balance	Change		
38000	Insurance		\$370.00	100%		
	TOTAL	CY Balance	LY Balance			
			\$370.00			

Supporting Documents

No supporting documents

- ☐ Attach all source documentation
- ☐ Ensure all Transactions have been entered

48500 - Income Tax Expense

2020 Financial Year

Preparer Kelly Fu	Reviewer Kelly Fu	Status Completed				
Account Code	Description	CY Balance	LY Balance	Change		
48500	Income Tax Expense	\$3,172.65	\$2,650.05	19.72%		
	TOTAL	CY Balance	LY Balance			
		\$3,172.65	\$2,650.05			

Supporting Documents

No supporting documents

49000 - Profit/Loss Allocation Account

2020 Financial Year

Preparer Kelly Fu	Reviewer Kelly Fu	Status Completed			
Account Code	Description	CY Balance	LY Balance	Change	
49000	Profit/Loss Allocation Account	\$17,978.41	\$15,070.18	19.3%	
	TOTAL	CY Balance	LY Balance		
		\$17,978.41	\$15,070.18		

Supporting Documents

No supporting documents

50000 - Members

2020 Financial Year

Preparer Kelly FuReviewer Kelly FuStatus Completed

Account Code	Description	Opening Balance	Contribution Income	Earnings	Member Payments	Tax & Fees	Closing Balance	Change
BROANT00001A	Brougham, Anthony - Accumulation (Accumulation)	(\$254,698.68)		(\$15,442.39)		\$2,316.35	(\$267,824.72)	5.15%
BROMON00001A	Brougham, Monique - Accumulation (Accumulation)	(\$94,160.72)		(\$5,708.67)		\$856.30	(\$99,013.09)	5.15%
	TOTAL	Opening Balance	Contribution Income	Earnings	Member Payments	Tax & Fees	Closing Balance	
		(\$348,859.40)		(\$21,151.06)		\$3,172.65	(\$366,837.81)	

Supporting Documents

- Members Statements Report
- Members Summary Report

Standard Checklist

☑ Attach copies of Members Statements

Members Statement

Anthony Brougham 37 Holyrood Street

Hampton, Victoria, 3188, Australia

Your Details

Date of Birth:

01/09/1962

Age: 57

Tax File Number: Provided

Date Joined Fund: 01/07/2015

Service Period Start Date: 24/01/1993

Date Left Fund:

Member Code: BROANT00001A
Account Start Date 01/07/2015

Account Phase: Accumulation Phase

Account Description: Accumulation

Nominated Beneficiaries N/A

Vested Benefits 267,824.72
Total Death Benefit 267,824.72

Current Salary 0.00
Previous Salary 0.00
Disability Benefit 0.00

Your Balance

Total Benefits 267,824.72

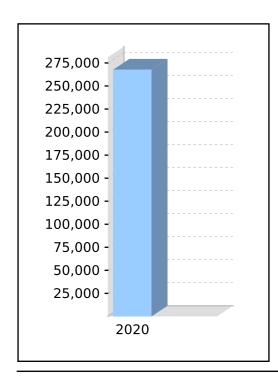
Preservation Components

Preserved 267,824.72

Unrestricted Non Preserved Restricted Non Preserved

Tax Components

Tax Free 65,953.09 Taxable 201,871.63



Your Detailed Account Summary

This Year

Opening balance at 01/07/2019 254,698.68

Increases to Member account during the period

Employer Contributions

Personal Contributions (Concessional)
Personal Contributions (Non Concessional)

Government Co-Contributions

Other Contributions

Proceeds of Insurance Policies

Transfers In

Net Earnings 15,442.39

Internal Transfer In

Decreases to Member account during the period

Pensions Paid Contributions Tax

Income Tax 2,316.35

No TFN Excess Contributions Tax

Excess Contributions Tax
Refund Excess Contributions

Division 293 Tax

Insurance Policy Premiums Paid

Management Fees

Member Expenses

Benefits Paid/Transfers Out Superannuation Surcharge Tax

Internal Transfer Out

Closing balance at 30/06/2020 267,824.72

Members Statement

Monique Brougham 37 Holyrood Street

Hampton, Victoria, 3188, Australia

` '							٠.	
Υ	\sim	ı	r	Ιì	Δ'	tつ	ıI	c

Date of Birth : 22/01/1971

Age: 49
Tax File Number: Provided
Date Joined Fund: 01/07/2015
Service Period Start Date: 14/11/1988

Date Left Fund:

Member Code: BROMON00001A

Account Start Date 01/07/2015

Account Phase: Accumulation Phase

Account Description: Accumulation

Nominated Beneficiaries

N/A

Vested Benefits 99,013.09

Total Death Benefit 99,013.09

Current Salary 0.00

Previous Salary 0.00

Disability Benefit 0.00

Your Balance

Total Benefits 99,013.09

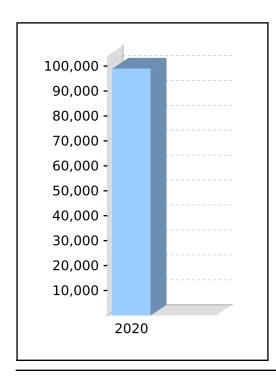
Preservation Components

Preserved 99,013.09

Unrestricted Non Preserved Restricted Non Preserved

Tax Components

Tax Free 6,175.65 Taxable 92,837.44



Your Detailed Account Summary

This Year

99,013.09

Opening balance at 01/07/2019 94,160.72

Increases to Member account during the period

Employer Contributions

Personal Contributions (Concessional)
Personal Contributions (Non Concessional)

Government Co-Contributions

Other Contributions

Proceeds of Insurance Policies

Transfers In

Net Earnings 5,708.67

Internal Transfer In

Decreases to Member account during the period

Pensions Paid

Contributions Tax

Income Tax 856.30

No TFN Excess Contributions Tax

Excess Contributions Tax

Refund Excess Contributions

Division 293 Tax

Insurance Policy Premiums Paid

Management Fees

Member Expenses

Benefits Paid/Transfers Out

Superannuation Surcharge Tax

Internal Transfer Out

Closing balance at 30/06/2020

Members Summary Report As at 30 June 2020

		Increases			Decreases						
Opening Balance	Contributions	Transfers In	Net Earnings	Insurance Proceeds	Pensions Paid	Contributions Tax	Taxes Paid	Benefits Paid/ Transfers Out	Insurance Premiums	Member Expenses	Closing Balance
Anthony Brough	ham (Age: 57)										
BROANT00001A	- Accumulation										
254,698.68			15,442.39				2,316.35				267,824.72
254,698.68			15,442.39				2,316.35				267,824.72
Monique Brough	ham (Age: 49)										
BROMON00001	A - Accumulation										
94,160.72			5,708.67				856.30				99,013.09
94,160.72			5,708.67				856.30				99,013.09
348,859.40			21,151.06				3,172.65				366,837.81

60400 - Bank Accounts

2020 Financial Year

Preparer Kelly Fu	Reviewer Kelly Fu	Status		
Account Code	Description	CY Balance	LY Balance	Change
NAB774285214	NAB Business Everyday ***5214	\$39,571.88	\$33,479.93	18.2%
	TOTAL	CY Balance	LY Balance	
		\$39,571.88	\$33,479.93	

Supporting Documents

- O Bank Statement Report Report
- $^{\circ}~$ 60400 NAB bank statements 2020.pdf

- ☑ Attach Copies of Bank Statements
- ☑ Attach copy of Bank Statement Report
- ☑ Ensure all Balances match Statement Balances at June 30
- ☑ Ensure all Transactions have been entered

Bank Statement

For The Period 01 July 2019 - 30 June 2020

Chart Code: 60400 / NAB774285214

Account Name: NAB Business Everyday ***5214

BSB and Account Number: 083419 774285214

Opening Balance - Total Debits + Total Credits = Closing Balance Data Feed Used

\$ 33,479.93 \$ 4,908.05 \$ 11,000.00 \$ 39,571.88 BGL Bank Data Service

Date	Description	Debit	Credit	Ledger Balance	Statement Balance	Variance
		\$	\$	\$	\$	\$
01/07/2019	Opening Balance			33,479.93	33,479.93	
26/07/2019	INTERNET BILL PAYMNT INTERNET BPAY TAX OFFICE PAYMENTS 4462997460882160	710.00		32,769.93	32,769.93	
31/07/2019	Account keeping fees	10.00		32,759.93	32,759.93	
30/08/2019	Account keeping fees	10.00		32,749.93	32,749.93	
03/09/2019	INTERNET BILL PAYMNT INTERNET BPAY ASIC 2296073496467	54.00		32,695.93	32,695.93	
30/09/2019	Account keeping fees	10.00		32,685.93	32,685.93	
30/10/2019	INTERNET BILL PAYMNT INTERNET BPAY TAX OFFICE PAYMENTS 4462997460882160	703.00		31,982.93	31,982.93	
31/10/2019	Account keeping fees	10.00		31,972.93	31,972.93	
29/11/2019	Account keeping fees	10.00		31,962.93	31,962.93	
06/12/2019	INTERNET TRANSFER INTERNET TRANSFER PDK INV41742	1,210.00		30,752.93		
06/12/2019	INTERNET TRANSFER INTERNET TRANSFER PDK INV41741	660.00		30,092.93		
06/12/2019	INTERNET BILL PAYMNT INTERNET BPAY TAX OFFICE PAYMENTS 002009646724241121	69.05		30,023.88	30,023.88	
31/12/2019	Account keeping fees	10.00		30,013.88	30,013.88	
31/01/2020	Account keeping fees	10.00		30,003.88	30,003.88	
26/02/2020	INTERNET BILL PAYMNT INTERNET BPAY TAX OFFICE PAYMENTS 4462997460882160	703.00		29,300.88	29,300.88	
28/02/2020	Account keeping fees	10.00		29,290.88	29,290.88	

Bank Statement

For The Period 01 July 2019 - 30 June 2020

Date	Description	Debit \$	Credit \$	Ledger Balance \$	Statement Balance \$	Variance \$
31/03/2020	Account keeping fees	10.00		29,280.88	29,280.88	
28/04/2020	INTERNET BILL PAYMNT INTERNET BPAY TAX	679.00		28,601.88	28,601.88	
30/04/2020	OFFICE PAYMENTS 4462997460882160 Account keeping fees	10.00		28,591.88	28,591.88	
29/05/2020	Account keeping fees	10.00		28,581.88	28,581.88	
30/06/2020	INTERNET TRANSFER ONLINE C3660908888 5153 to		11,000.00	39,581.88		
30/06/2020	BSMSF INSTANT CAPE Account keeping fees	10.00		39,571.88	39,571.88	
30/06/2020	CLOSING BALANCE			39,571.88	39,571.88	
	_	4,908.05	11,000.00			



For further information call 13 22 65 for Personal Accounts or 13 10 12 for Business Accounts.



031/007033

եվիլըիկերկենիիներիլութիլութեունիիրիա<u>։</u>

BROUGHAM MANAGEMENT PTY LTD 37 HOLYROOD ST HAMPTON VIC 3188

Account Balance Summary

 Opening balance
 \$29,280.88 Cr

 Total credits
 \$11,000.00

 Total debits
 \$709.00

 Closing balance
 \$39,571.88 Cr

Statement starts 1 April 2020 Statement ends 30 June 2020

Outlet Details

South Melbourne Ground Level, 260 Clarendon St South Melbourne VIC 3205

Lending Investment & Insurance Enquiries

Banker Claire Chong Telephone number (03) 8636 5482

Account Details

BROUGHAM MANAGEMENT PTY LTD ATFT BROUGHAM SUPER FUND

BUSINESS EVERYDAY AC

BSB number 083-419

Account number 77-428-5214

Transaction Details

Date	Particulars		Debits	Credits	Balance
1 Apr 2020	Brought forward				29,280.88 Cr
	Please Note From Today Your Dr Interest Rate Is	4.500%			29,280.88 Cr
	Internet Bpay Tax Office Payments				•
1	4462997460882160		679.00		28,601.88 Cr
20.4 2020	TID AND A CUTTON OF DATA DAY. OF LANGUAGE	II/COCE	TEE		ŕ
30 Apr 2020	TRANSACTION SUMMARY QUANTITY	U/COST	FEE	ļ	
	Electronic Withdrawal 1	\$0.00	\$0.00		
	Transaction Fees		\$0.00		
	Flat Monthly Fee		\$10.00		
	Total Fees Charged		\$10.00		
	Account Fees		10.00	I	28,591.88 Cr
27 May 2020		6.470%	10.00		28,591.88 Cr
•	·				20,031.00 01
29 May 2020	_	U/COST	FEE		
	Transaction Fees		\$0.00		
	Flat Monthly Fee		\$10.00		
	Total Fees Charged		\$10.00		
	Account Fees		10.00	ı	28,581.88 Cr
20 I 2020	TID AND A CONTON OF DEPARTMENT OF LANGUAGE	HIGOOFF	TEE		ŕ
30 Jun 2020	•	U/COST	FEE		
	Transaction Fees		\$0.00		
	Flat Monthly Fee		\$10.00		
	Total Fees Charged		\$10.00		
	Online C3660908888 5153 to Bsmsf			l	
	Instant Cape			11,000.00	
	Account Fees		10.00		39,571.88 Cr
					,



For further information call 13 22 65 for Personal Accounts or 13 10 12 for Business Accounts.



031/003847

ել||_{ՈՐ}|Ալիվոեվեր|Ալիվությե_{րը |}|_{ՈՐՈ}

BROUGHAM MANAGEMENT PTY LTD 37 HOLYROOD ST HAMPTON VIC 3188

Account Balance Summary

 Opening balance
 \$30,013.88 Cr

 Total credits
 \$0.00

 Total debits
 \$733.00

 Closing balance
 \$29,280.88 Cr

Statement starts 21 January 2020 Statement ends 31 March 2020

Outlet Details

South Melbourne Ground Level, 260 Clarendon St South Melbourne VIC 3205

Lending Investment & Insurance Enquiries

Banker Claire Chong Telephone number (03) 8636 5482

Account Details

BROUGHAM MANAGEMENT PTY LTD ATFT BROUGHAM SUPER FUND

BUSINESS EVERYDAY AC

BSB number 083-419

Account number 77-428-5214

Transaction Details

Date	Particulars	Debits	Credits	Balance
21 Jan 2020	Brought forward			30,013.88 Cr
31 Jan 2020	Transaction Fees Flat Monthly Fee	FEE \$0.00 \$10.00		
	Total Fees Charged	\$10.00		
26 Eab 2020	Account Fees	10.00		30,003.88 Cr
20 Feb 2020	4462997460882160	703.00		29,300.88 Cr
28 Feb 2020	Please Note From Today Your Dr Interest Rate Is 6.970	%		,
	TRANSACTION SUMMARY QUANTITY U/COST Electronic Withdrawal 1 \$0.00	FEE \$0.00		
	Transaction Fees Flat Monthly Fee Total Fees Charged	\$0.00 \$10.00 \$10.00		
	Account Fees	10.00	l	29,290.88 Cr
13 Mar 2020	Please Note From Today Your Dr Interest Rate Is 6.720	%		29,290.88 Cr
30 Mar 2020	Please Note From Today Your Dr Interest Rate Is 6.470	%		29,290.88 Cr
31 Mar 2020	TRANSACTION SUMMARY QUANTITY U/COST Transaction Fees Flat Monthly Fee Total Fees Charged	FEE \$0.00 \$10.00 \$10.00		
	Account Fees	10.00	I	29,280.88 Cr

For further information call 13 22 65 for Personal Accounts or 13 10 12 for Business Accounts.



031/008061

եց||_{ՈՐ}Մգի|լե|Կենի|հերգելը-||_{ՈՐՈՐ}Ա---Ալ||Մ|իՍԱ-

BROUGHAM MANAGEMENT PTY LTD 37 HOLYROOD ST HAMPTON VIC 3188

Account Balance Summary

Opening balance \$30,013.88 Cr Total credits \$0.00 Total debits \$0.00 Closing balance \$30,013.88 Cr

Statement starts 1 January 2020 Statement ends 20 January 2020

Outlet Details

South Melbourne Ground Level, 260 Clarendon St South Melbourne VIC 3205

Lending Investment & Insurance Enquiries

Claire Chong Banker (03) 8636 5482 Telephone number

Account Details

BROUGHAM MANAGEMENT PTY LTD ATFT BROUGHAM SUPER **FUND**

BUSINESS EVERYDAY AC

083-419 BSB number

Account number 77-428-5214

For Your Information

Be on the lookout for invoice scams. Fraudsters can change bank account details on a legitimate supplier's invoice to an account they control, or make a request by phone/email to update bank account details for a supplier or employee. Always verbally confirm any changes to payment details using a publicly listed phone number before actioning. Learn how to recognise scams and protect your business by visiting nab.com.au/security

Transaction Details

Date	Particulars	Debits	Credits	Balance
1 Jan 2020	Brought forward			30,013.88 Cr

Last year

to 30 June

Summary of Government Charges

Government				
Withholding tax	\$0.00	\$0.00		
Bank Account Debit (BAD) tax	\$0.00	\$0.00		
Bank Accounts Debits (BAD) Tax or State Debits Duty has been abolished for all states & territories effective 1/7/2005. Any amount shown on this statement applies to debits processed on or before 30/06/2005.				
For further information on any applicable rebates, fees or government charges, please refer to the NAB's "A Guide to Fees & Charges" booklet. Please retain this statement for taxation purposes				

From 1 July

to date

Explanatory Notes

Please check all entries and report any apparent error or possible unauthorised transaction immediately.

We may subsequently adjust debits and credits, which may result in a change to your account balance to accurately reflect the obligations between us.

For information on resolving problems or disputes, contact us on 1800 152 015, or ask at any NAB branch.



For further information call 13 22 65 for Personal Accounts or 13 10 12 for Business Accounts.



031/008071

եվիլըիկերկենիիներիլութիլութեունիիրիա<u>։</u>

BROUGHAM MANAGEMENT PTY LTD 37 HOLYROOD ST HAMPTON VIC 3188

Account Balance Summary

 Opening balance
 \$32,685.93 Cr

 Total credits
 \$0.00

 Total debits
 \$2,672.05

 Closing balance
 \$30,013.88 Cr

Statement starts 1 October 2019 Statement ends 31 December 2019

Outlet Details

South Melbourne Ground Level, 260 Clarendon St South Melbourne VIC 3205

Lending Investment & Insurance Enquiries

Banker Claire Chong Telephone number (03) 8636 5482

Account Details

BROUGHAM MANAGEMENT PTY LTD ATFT BROUGHAM SUPER FUND

BUSINESS EVERYDAY AC

BSB number 083-419

Account number 77-428-5214

Transaction Details

Date	Particulars		Debits	Credits	Balance
1 Oct 2019	Brought forward				32,685.93 Cr
	Please Note From Today Your Dr Interest Rate	e Is 16.220%	ı		32,685.93 Cr
30 Oct 2019	Internet Bpay Tax Office Payments				
	4462997460882160	••••••	. 703.00		31,982.93 Cr
31 Oct 2019	TRANSACTION SUMMARY QUANTITY	U/COST	FEE		
	Electronic Withdrawal 1	\$0.00	\$0.00	Ĭ	
	Transaction Fees		\$0.00	ĺ	
	Flat Monthly Fee		\$10.00		
	Total Fees Charged		\$10.00		
	Account Fees		10.00		31,972.93 Cr
29 Nov 2019	TRANSACTION SUMMARY QUANTITY	U/COST	FEE		
	Transaction Fees		\$0.00		
	Flat Monthly Fee		\$10.00		
	Total Fees Charged		\$10.00		
	Account Fees		10.00	I	31,962.93 Cr
6 Dec 2019	Internet Bpay Tax Office Payments				
	002009646724241121				
	Internet Transfer Pdk INV41741				
	Internet Transfer Pdk INV41742		1,210.00		30,023.88 Cr
31 Dec 2019	TRANSACTION SUMMARY QUANTITY	U/COST	FEE		
	Electronic Withdrawal 3	\$0.00	\$0.00]	
	Transaction Fees		\$0.00		
	Flat Monthly Fee		\$10.00		
	Total Fees Charged		\$10.00		
	Account Fees	•••••	10.00	I	30,013.88 Cr



NAB Business Everyday Account

For further information call 13 22 65 for Personal Accounts or 13 10 12 for Business Accounts.



031/002084

եվիլըիկերկենիիներիլութիլութեունիիրիա<u>։</u>

BROUGHAM MANAGEMENT PTY LTD 37 HOLYROOD ST HAMPTON VIC 3188

Account Balance Summary

 Opening balance
 \$33,479.93 Cr

 Total credits
 \$0.00

 Total debits
 \$794.00

 Closing balance
 \$32,685.93 Cr

Statement starts 29 June 2019 Statement ends 30 September 2019

Outlet Details

South Melbourne Ground Level, 260 Clarendon St South Melbourne VIC 3205

Lending Investment & Insurance Enquiries

Banker Claire Chong Telephone number (03) 8636 5482

Account Details

BROUGHAM MANAGEMENT PTY LTD ATFT BROUGHAM SUPER FUND

BUSINESS EVERYDAY AC

BSB number 083-419

Account number 77-428-5214

Transaction Details

Date	Particulars			Debits	Credits	Balance
	Brought forward					33,479.93 Cr
26 Jul 2019	Internet Bpay Tax Office 4462997460882160	Payments	••••	710.00		32,769.93 Cr
31 Jul 2019	TRANSACTION SUMMARY	QUANTITY	U/COST	FEE		
	Electronic Withdrawal	1	\$0.00	\$0.00	Ĭ	
	Transaction Fees Flat Monthly Fee Total Fees Charged			\$0.00 \$10.00 \$10.00		
	Account Fees	••••••	••••	10.00	ı	32,759.93 Cr
30 Aug 2019	TRANSACTION SUMMARY Transaction Fees Flat Monthly Fee	QUANTITY	U/COST	FEE \$0.00 \$10.00		
	Total Fees Charged			\$10.00		
3 San 2010	Account Fees			10.00	I	32,749.93 Cr
3 Sep 2013	2296073496467	••••••	••••	54.00		32,695.93 Cr
30 Sep 2019	TRANSACTION SUMMARY	QUANTITY	U/COST	FEE		
	Electronic Withdrawal	1	\$0.00	\$0.00]	
	Transaction Fees			\$0.00		
	Flat Monthly Fee			\$10.00		
	Total Fees Charged			\$10.00		
	Account Fees		••••	10.00	ı	32,685.93 Cr

61800 - Distributions Receivable

2020 Financial Year

Preparer Kelly Fu	Reviewer Kelly Fu	Status	s Completed	
Account Code	Description	CY Balance	LY Balance	Change
5153CAPELL	51-53 Capella Crescent Unit Turst	\$32,793.30	\$20,339.24	61.23%
	TOTAL	CY Balance	LY Balance	
		\$32,793.30	\$20,339.24	

Supporting Documents

- O General Ledger Report
- o 61800 Distribution receivable.pdf

Standard Checklist

☑ Review aging of amounts receivable and comment on any delay in payment.

General Ledger

For The Period 01 July 2019 - 30 June 2020

Transaction Date	Description	Units	Debit	Credit	Balance \$
Distributions Re	eceivable (61800)				
51-53 Capella	Crescent Unit Turst (5153CAPELL)				
01/07/2019	Opening Balance				20,339.24 DR
30/06/2020	INTERNET TRANSFER ONLINE C3660908888 5153 to BSMSF INSTANT CAPE			11,000.00	9,339.24 DR
30/06/2020	DIstn income		23,454.06		32,793.30 DR
			23,454.06	11,000.00	32,793.30 DR

Total Debits: 23,454.06

Total Credits: 11,000.00

51-53 CAPELLA CRESCENT UNIT TRUST

ABN: 90 776 770 228

BALANCE SHEET

FOR THE YEAR ENDED 30 JUNE 2020

	Note	2020	2019
		\$	\$
CURRENT ASSETS			
Cash on Hand		10.00	10.00
NAB **6981		1,049.45	-
Prepaid Borrowing Expenses		527.81	1,289.88
TOTAL CURRENT ASSETS	=	1,587.26	1,299.88
NON-CURRENT ASSETS		,	,
Property, plant and equipment	3	1,376,544.34	1,376,544.34
TOTAL NON-CURRENT ASSETS	_	1,376,544.34	1,376,544.34
TOTAL ASSETS	_	1,378,131.60	1,377,844.22
CURRENT LIABILITIES		, ,	, ,
NAB **6981		-	5,576.74
Other Creditors		(2,463.00)	-
Provision for GST		2,463.00	2,388.00
Brougham Super Fund		32,793.30	20,339.24
Vlos Family Super Fund		32,793.30	20,339.24
TOTAL CURRENT LIABILITIES	_	65,586.60	48,643.22
NON-CURRENT LIABILITIES		·	
Loans - NAB Market Loan **9550		172,272.00	188,928.00
Loans - NAB Market Loan **3202		660,000.00	660,000.00
Loans - Instant Marquee Unit Trust		263.00	263.00
TOTAL NON-CURRENT LIABILITIES	-	832,535.00	849,191.00
TOTAL LIABILITIES	_	898,121.60	897,834.22
NET ASSETS	_ _	480,010.00	480,010.00
EQUITY	_		
480,010 Ordinary Units of \$1		480,010.00	480,010.00
TOTAL EQUITY	_ _	480,010.00	480,010.00

78400 - Units in Unlisted Unit Trusts (Australian)

2020 Financial Year

Preparer Kelly Fu

Account Code	Description	CY Units	CY Balance	LY Units	LY Balance	Change
5153CAPELL	51-53 Capella Crescent Unit	240005.000000	\$301,733.09	240005.000000	\$301,733.09	0%

Status Completed

Reviewer Kelly Fu

TOTAL	CY Units	CY Balance	LY Units	LY Balance
	240005.000000	\$301,733.09	240005.000000	\$301,733.09

Supporting Documents

O Investment Movement Report Report

Turst

° 78400 - Valuation.pdf

- ☑ Attach copies of Statements and Source Documentation
- ☑ Attach Investment Movement Report
- ☑ Ensure all Investments are valued correctly at June 30
- ☑ Ensure the investment is in accordance with the Fund's investment strategy
- ☑ Ensure the investment is in accordance with the SIS Act

Investment Movement Report

As at 30 June 2020

Opening B	alance	Additions	3		Disposals		С	losing Balance	
Units	Cost	Units	Cost	Units	Cost	Accounting Profit/(Loss)	Units	Cost	Market Value
s Everyday ***52	214								
	33,479.93		11,000.00		(4,908.05)			39,571.88	39,571.88
	33,479.93		11,000.00		(4,908.05)			39,571.88	39,571.88
d Unit Trusts (A	ustralian)								
a Crescent Unit	Turst								
240,005.00	240,005.00						240,005.00	240,005.00	301,733.09
	240,005.00							240,005.00	301,733.09
	273,484.93		11,000.00		(4,908.05)			279,576.88	341,304.97
	Units s Everyday ***52 d Unit Trusts (A	33,479.93 33,479.93 33,479.93 4 Unit Trusts (Australian) a Crescent Unit Turst 240,005.00 240,005.00	Units Cost Units S Everyday ***5214 33,479.93 33,479.93 H Unit Trusts (Australian) Crescent Unit Turst 240,005.00 240,005.00	Units Cost Units Cost S Everyday ***5214 33,479.93 11,000.00 33,479.93 11,000.00 4 Unit Trusts (Australian) C Crescent Unit Turst 240,005.00 240,005.00	Units Cost Units Cost Units S Everyday ***5214 33,479.93 11,000.00 33,479.93 11,000.00 Unit Trusts (Australian) C Crescent Unit Turst 240,005.00 240,005.00 240,005.00	Units Cost Units Cost Units Cost Units Cost S Everyday ***5214 33,479.93 11,000.00 (4,908.05) 33,479.93 11,000.00 (4,908.05) Unit Trusts (Australian) C Crescent Unit Turst 240,005.00 240,005.00 240,005.00	Units Cost Units Cost Units Cost Units Cost Accounting Profit/(Loss) S Everyday ***5214 33,479.93 11,000.00 (4,908.05) 33,479.93 11,000.00 (4,908.05) 3 Unit Trusts (Australian) C Crescent Unit Turst 240,005.00 240,005.00 240,005.00	Units Cost Units Cost Units Cost Units Cost Accounting Profit/(Loss) S Everyday ***5214 33,479.93 11,000.00 (4,908.05) 33,479.93 11,000.00 (4,908.05) 4 Unit Trusts (Australian) C Crescent Unit Turst 240,005.00 240,005.00 240,005.00	Units Cost Units Cost Units Cost Units Cost Accounting Profit/(Loss) Units Cost S Everyday ***5214 33,479.93 11,000.00 (4,908.05) 39,571.88 33,479.93 11,000.00 (4,908.05) 39,571.88 Unit Trusts (Australian) C Crescent Unit Turst 240,005.00 240,005.00 240,005.00 240,005.00 240,005.00

51-53 CAPELLA CRESCENT UNIT TRUST

ABN: 90 776 770 228

BALANCE SHEET

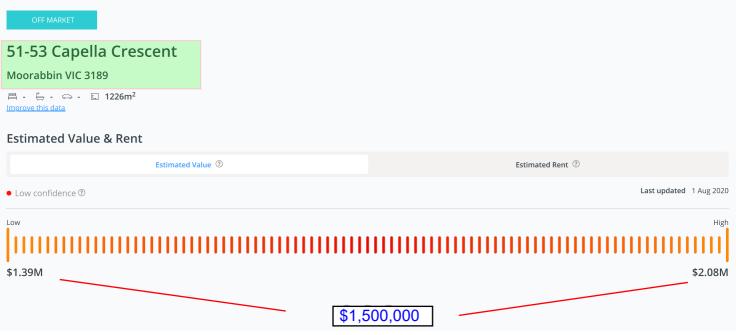
FOR THE YEAR ENDED 30 JUNE 2020

	Note	2020 \$	2019 \$
CURRENT ASSETS			
Cash on Hand NAB **6981		10.00 1,049.45	10.00
Prepaid Borrowing Expenses		527.81	1,289.88
TOTAL CURRENT ASSETS		1,587.26	1,299.88
NON-CURRENT ASSETS		1,367.20	1,299.00
Property, plant and equipment	3	1,376,544.34	1,376,544.34
TOTAL NON-CURRENT ASSE		1,376,544.34	1,376,544.34
TOTAL ASSETS	revalue to \$1,500,000	1,378,131.60	1,377,844.22
CURRENT LIABILITIES NAB **6981		-	5,576.74
Other Creditors		(2,463.00)	-
Provision for GST		2,463.00	2,388.00
Brougham Super Fund		32,793.30	20,339.24
Vlos Family Super Fund		32,793.30	20,339.24
TOTAL CURRENT LIABILITI NON-CURRENT LIABILITIES	ES	65,586.60	48,643.22
Loans - NAB Market Loan **9550)	172,272.00	188,928.00
Loans - NAB Market Loan **3202		660,000.00	660,000.00
Loans - Instant Marquee Unit Trus		263.00	263.00
TOTAL NON-CURRENT LIAB	ILITIES	832,535.00	849,191.00
TOTAL LIABILITIES		898,121.60	897,834.22
NET ASSETS		480,010.00	480,010.00
EQUITY			,
480,010 Ordinary Units of \$1		480,010.00	480,010.00
TOTAL EQUITY		480,010.00	480,010.00
	Γ	\$480,010	\neg
490.010.0	nits @50%	+ \$123,456	
= 240,005 x	11113 @ 30 /0	= \$603,466	
= \$301,733		*	
		\$603,466 /480,010 units	S
A/C 78400		= \$1.257195/unit same as last year value	
L			



... 51-53 Capella Cres \vee







Property Details for 51-53 Capella Cres, Moorabbin

51-53 Capella Cres, Moorabbin is a undefined bedroom, undefined bathroom House and was built in 2004. While the property is not currently for sale or for rent, it was last sold in Oct 2015.

Building Type	House
Year Built	2004
Land Size	1226m ²
Zoning	Industrial - I

85000 - Income Tax Payable/Refundable

2020 Financial Year

Preparer Kelly Fu	Reviewer Kelly Fu	Status	s Completed	
Account Code	Description	CY Balance	LY Balance	Change
85000	Income Tax Payable/Refundable	(\$392.65)	\$189.95	(306.71)%
	TOTAL	CY Balance	LY Balance	
		(\$392.65)	\$189.95	

Supporting Documents

- O Statement of Taxable Income Report
- O Tax Reconciliation Report Report
- o 85000 ATO ITA.pdf

- ☐ Attach Actuarial Certificate (if applicable)
- ☐ Attach any other Tax reconciliations
- ☐ Attach copy of Exempt Pension Reconciliation (if applicable)
- ☐ Attach copy of Non Deductible Expense Reconciliation (if applicable)
- ✓ Attach copy of Statement of Taxable Income
- ☑ Attach copy of Tax Reconciliation Report
- ▼ Confirm Transactions in ATO Portal

Statement of Taxable Income

For the year ended 30 June 2020

•	
	2020 \$
Benefits accrued as a result of operations	21,151.06
Less	
Accounting Trust Distributions	23,454.06
	23,454.06
Add	
Taxable Trust Distributions	23,454.06
	23,454.06
SMSF Annual Return Rounding	(0.06)
Taxable Income or Loss	21,151.00
Income Tax on Taxable Income or Loss	3,172.65
CURRENT TAX OR REFUND	3,172.65
Supervisory Levy	259.00
Income Tax Instalments Paid	(2,780.00)
AMOUNT DUE OR REFUNDABLE	651.65

Tax Reconciliation Report

For the year ended 30 June 2020

Tax Return Label	Date	Account Code	Account Name	Amoun
M - Gross trust distributions				
	30/06/2020	23800/5153CAPELL	51-53 Capella Crescent Unit Turst	23,454.0
Sub-Total				23,454.0
Ignore Cents				0.0
Total				23,454.0
W - GROSS INCOME (Sum of labe	els A to U)			00.454.0
0.1.7.1				23,454.0
Sub-Total				23,454.0
Ignore Cents				0.0
Total				23,454.0
V - TOTAL ASSESSABLE INCOM	E (W less Y)			23,454.0
Sub-Total				23,454.0
Ignore Cents				0.0
Total				23,454.0
				20,10110
H1 - Expenses - SMSF auditor fee	96/12/2019	30700	Auditor's Remuneration	660.0
Sub-Total	00/12/2010	007.00	, taator o romanoration	660.0
Ignore Cents				0.0
Total				660.0
				000.0
J1 - Expenses - Management and			Ponk Charges	10.0
	31/07/2019 30/08/2019	31500 31500	Bank Charges Bank Charges	10.00 10.00
	03/09/2019	30800	ASIC Fees	54.0
	30/09/2019	31500	Bank Charges	10.0
	31/10/2019	31500	Bank Charges	10.0
	29/11/2019	31500	Bank Charges	10.0
	06/12/2019	30100	Accountancy Fees	1,210.0
	31/12/2019	31500	Bank Charges	10.00
	31/01/2020	31500	Bank Charges	10.0
	28/02/2020	31500	Bank Charges	10.0
	31/03/2020	31500	Bank Charges	10.0
	30/04/2020	31500	Bank Charges	10.0
	29/05/2020	31500	Bank Charges	10.0
	30/06/2020	31500	Bank Charges	10.0
	06/12/2019	30400	ATO Supervisory Levy	259.0
Sub-Total				1,643.0
Ignore Cents				0.0
				1,643.0

2,303.00

Tax Reconciliation Report

For the year ended 30 June 2020

Tax Return Label	Date	Account Code	Account Name	Amount \$
N - TOTAL DEDUCTIONS				•
Sub-Total				2,303.00
Ignore Cents				0.00
Total				2,303.00
O - TAXABLE INCOME OR LOSS				
				21,151.00
Sub-Total				21,151.00
Ignore Cents				0.00
Total				21,151.00
Z - TOTAL SMSF EXPENSES				
				2,303.00
Sub-Total				2,303.00
Ignore Cents				0.00
Total				2,303.00
A - Taxable income				
				21,151.00
Sub-Total				21,151.00
Ignore Cents				0.00
Total				21,151.00
T1 - Tax on taxable income				0.470.05
Cub Tatal				3,172.65
Sub-Total Ignore Cents				3,172.65 0.00
Total				3,172.65
				3,172.03
B - Gross Tax				3,172.65
Sub-Total				3,172.65
Ignore Cents				0.00
Total				3,172.65
T2 - SUBTOTAL				
				3,172.65
Sub-Total				3,172.65
Ignore Cents				0.00
Total				3,172.65
T3 - SUBTOTAL 2				
				3,172.65
Sub-Total				3,172.65
Ignore Cents				0.00
Total				3,172.65

Tax Reconciliation Report

For the year ended 30 June 2020

Tax Return Label	Date	Account Code	Account Name	Amount
				\$
T5 - TAX PAYABLE				
				3,172.65
Sub-Total				3,172.65
Ignore Cents				0.00
Total				3,172.65
K - PAYG instalments raised				
	30/10/2019	85000	Income Tax Payable/Refundable	703.00
	26/02/2020	85000	Income Tax Payable/Refundable	703.00
	28/04/2020	85000	Income Tax Payable/Refundable	679.00
	30/06/2020	85000	Income Tax Payable/Refundable	695.00
Sub-Total				2,780.00
Ignore Cents				0.00
Total				2,780.00
L - Supervisory levy				
				259.00
Sub-Total				259.00
Ignore Cents				0.00
Total				259.00
S - AMOUNT DUE OR REFUNDABL	LE			
				651.65
Sub-Total				651.65
Ignore Cents				0.00
Total				651.65



Agent PDK FINANCIAL SYNERGY PTY

LTD

Client THE TRUSTEE FOR BROUGHAM

SUPER FUND

ABN 46 299 746 088 **TFN** 964 672 424

Activity statement 004

Tax type summary

Income tax year 2020

Period01 July 2019 - 30 June 2020**Type**Pay as you go Instalments

Balance \$2,780.00 DR

Transactions

Processed date	Effective date	Description	Debit (DR)	Credit (CR)	Balance
03/11/2019	28/10/2019	Original Activity Statement for the period ending 30 Sep 19 - PAYG Instalments	\$703.00		\$703.00 DR
01/03/2020	28/02/2020	Original Activity Statement for the period ending 31 Dec 19 - PAYG Instalments	\$703.00		\$1,406.00 DR
10/05/2020	28/04/2020	Original Activity Statement for the period ending 31 Mar 20 - PAYG Instalments	\$679.00		\$2,085.00 DR
02/08/2020	28/07/2020	Original Activity Statement for the period ending 30 Jun 20 - PAYG Instalments	\$695.00		\$2,780.00 DR



Agent PDK FINANCIAL SYNERGY PTY

LTD

TFN 964 672 424

Client THE TRUSTEE FOR BROUGHAM

SUPER FUND **ABN** 46 299 746 088

Income tax 002

 Date generated
 05/01/2021

 Overdue
 \$0.00

 Not yet due
 \$0.00

 Balance
 \$0.00

Transactions

2 results found - from 05 January 2019 to 05 January 2021 sorted by processed date ordered newest to oldest

Processed date	Effective date	Description	Debit (DR)	Credit (CR)	Balance
19 Feb 2020	18 May 2020	Tax return Self Man Superfund - Income Tax for the period from 01 Jul 18 to 30 Jun 19	\$69.05		\$0.00
9 Dec 2019	6 Dec 2019	Payment received		\$69.05	\$69.05 CR

86000 - PAYG Payable

2020 Financial Year

Preparer Kelly Fu	Reviewer Kelly Fu Status Completed			
Account Code	Description	CY Balance	LY Balance	Change
86000	PAYG Payable	(\$695.00)	(\$710.00)	(2.11)%
	TOTAL	CY Balance	LY Balance	
		(\$695.00)	(\$710.00)	

Supporting Documents

○ 86000 - PAYGI payable, ATO ICA acct.pdf

- ☑ Attach copy of PAYG Payment Summary
- ☑ Confirm Transactions in ATO Portal



Agent PDK FINANCIAL SYNERGY PTY

LTD

Client THE TRUSTEE FOR BROUGHAM

SUPER FUND

ABN 46 299 746 088 **TFN** 964 672 424

Activity statement 004

 Date generated
 05/01/2021

 Overdue
 \$0.00

 Not yet due
 \$0.00

 Balance
 \$0.00

Transactions

11 results found - from 01 July 2019 to 01 October 2020 sorted by processed date ordered newest to oldest

Processed date	Effective date	Description	Debit (DR)	Credit (CR)	Balance
2 Aug 2020	28 Jul 2020	Original Activity Statement for the period ending 30 Jun 20 - PAYG Instalments	riod ending 30 Jun 20 - PAYG		\$0.00
20 Jul 2020	17 Jul 2020	Payment received		\$695.00	\$695.00 CR
10 May 2020	28 Apr 2020	Original Activity Statement for the period ending 31 Mar 20 - PAYG Instalments	\$679.00		\$0.00
29 Apr 2020	28 Apr 2020	Payment received		\$679.00	\$679.00 CR
1 Mar 2020	28 Feb 2020	Original Activity Statement for the period ending 31 Dec 19 - PAYG Instalments	\$703.00		\$0.00
27 Feb 2020	26 Feb 2020	Payment received		\$703.00	\$703.00 CR
30 Nov 2019	30 Nov 2019	General interest charge			\$0.00
3 Nov 2019	28 Oct 2019	Original Activity Statement for the period ending 30 Sep 19 - PAYG Instalments	\$703.00		\$0.00
31 Oct 2019	30 Oct 2019	Payment		\$703.00	\$703.00 CR
4 Aug 2019	29 Jul 2019	Original Activity Statement for the period ending 30 Jun 19 - PAYG Instalments	\$710.00		\$0.00
29 Jul 2019	26 Jul 2019	Payment		\$710.00	\$710.00 CR

89000 - Deferred Tax Liability/Asset

2020 Financial Year

Preparer Kelly Fu	Reviewer Kelly Fu	Status Completed			
Account Code	Description	CY Balance	LY Balance	Change	
89000	Deferred Tax Liability/Asset	(\$6,172.81)	(\$6,172.81)	0%	
	TOTAL	CY Balance	LY Balance		
		(\$6,172.81)	(\$6,172.81)		

Supporting Documents

O Deferred Tax Reconciliation Report Report

- ☐ Attach all source documentation and confirmations of Liability
- ☑ Attach copy of Deferred Tax Reconciliation Report

Deferred Tax Reconciliation

For The Period 01 July 2019 - 30 June 2020

Investment Code Investment Name	Revaluation/Tax Deferred	Permanent Difference (Non- Assessable)	Temporary Difference (Assessable)	Temporary Difference (Accumulation Portion)
Deferred Tax Liability (Asset) Summary				
Opening Balance	6,172.81			
Current Year Transactions	0.00			
Total Capital Losses	0.00			
Total Tax Losses	0.00			
Deferred Tax WriteBacks/Adjustment	0.00			
Capital Loss carried forward recouped	0.00			
Tax Loss carried forward recouped	0.00			
Closing Balance	6,172.81	_		

A - Financial Statements

2020 Financial Year

Preparer Kelly Fu Reviewer Kelly Fu Status N/A - Not Applicable

Supporting Documents

No supporting documents

- ☐ Attach copy of Financial Statements
- ☐ Attach copy of SMSF Annual Return

B - Permanent Documents

2020 Financial Year

Preparer Kelly Fu Reviewer Kelly Fu Status N/A - Not Applicable

Supporting Documents

○ Fund Summary Report (Report)

Stan	da	rd	Ch	60	kΙ	iet
otan	ıua	ıu	\mathbf{v}		NΙ	IOL

☐ Attach latest copy of ASIC annual company statement (if corporate trustee)
☐ Ensure latest copies of ATO Trustee Declarations and ATO confirmation that the fund is a regulated fund is attached.
☐ Ensure latest copies of trustee consents, member consents and registers are attached
☐ Ensure latest copy of trust deed (including amendments) are attached
☐ Use <u>Australian Business Register</u> to ensure details are correct
☐ Use <u>Super Fund Lookup</u> to check the eligibility to receive rollovers and contributions

Brougham Super Fund Fund Summary Report

As at 30 June 2020

Fund Details

Date Formed: 01/07/2015 Period: 01/07/2019 - 30/06/2020

Tax File Number: Provided Fund Type: SMSF
ABN: 46299746088 GST Registered: No

Postal Address: Physical Address:

37 Holyrood Street PO Box 3685

Hampton, Victoria 3188 Rundle Mall, South Australia 5000

Members

Number of Members: 2

Name	Age	Member Accounts	Pension Accounts	Tax File Number	Beneficiary Details
Brougham, Anthony	57	1	0	Provided	Not Provided
Brougham, Monique	49	1	0	Provided	Not Provided

Fund Relationships

Relationship Type	Contact
Auditor	Boys, Anthony William
Fund Contact	Brougham, Anthony
Tax Agent	PDK Financial Synergy Pty Ltd
	Brougham Management Pty Ltd
Trustee	Brougham, Anthony
	Brougham, Monique

C - Other Documents

2020 Financial Year

eviewer Kelly Fu	Status N/A - Not Applicable			
☐ Attach copy of any SOAs issued during the Financial Year				
☐ Attach copy of Investment Strategy				
☐ Attach signed Engagement Letter				
r				
☐ Attach Trustee Minutes prepared during the year				
	Financial Year r			

D - Pension Documentation

2020 Financial Year				
Preparer Kelly Fu	Reviewer Kelly Fu	Status N/A - Not Applicable		
Supporting Documents				
No supporting documents				
Standard Checklist				
☐ Attach Actuarial Certificate				
☐ Attach documentation suppor	ting any pensions commenced during the fi	inancial year		
☐ Attach documentation suppor	ting any pensions commuted during the fina	ancial year		
☐ Ensure correct Transfer Balar	nce Account Reports have been lodged with	h the ATO		

E - Estate Planning

Preparer Kelly Fu	Reviewer Kelly Fu	Status N/A - Not Applicable		
Supporting Documents No supporting documents				
Standard Checklist				
☐ Attach Death Benefit Nominations (if applicable)				
☐ Attach Life Insurance Policies (if applicable)				
☐ Attach Reversionary Pension documentation (if applicable)				
☐ Attach SMSF Will (if applicable)				
Review current Estate planning to ensure it matches wishes of members				