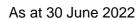
# O'SULLIVAN FAMILY SUPERANNUATION FUND Reports Index



Statement of Financial Position
Operating Statement
Notes to the Financial Statements
Trustees Declaration
Compilation Report
Members Statement
Trustee Minute / Resolution
Statement of Taxable Income
Investment Summary
Investment Income
Realised Capital Gains
SMSF Annual Return
Capital Gains Schedule
Losses Schedule
General Ledger - Audit View
Trial Balance

## **Statement of Financial Position**





Note	2022	2021
	\$	\$
Assets		
Investments		
Managed Investments (Australian)	945,571.47	1,234,173.51
Shares in Listed Companies (Australian)	13,744.14	15,327.98
Units in Unlisted Unit Trusts (Australian)	2,757.31	5,978.72
Total Investments	962,072.92	1,255,480.21
Other Assets		
Distributions Receivable	52,997.28	42,545.38
Macquarie #5605	107,843.82	88,809.20
GST Refundable	537.55	249.26
Income Tax Refundable	9,735.08	3,529.60
Total Other Assets	171,113.73	135,133.44
Total Assets	1,133,186.65	1,390,613.65
Net assets available to pay benefits	1,133,186.65	1,390,613.65
Represented by:		
Liability for accrued benefits allocated to members' accounts 2, 3		
O'Sullivan, Terence - Pension (Account Based Pension 3)	412,069.02	486,439.45
O'Sullivan, Terence - Pension (ABP (01/07/2007))	163,471.75	221,535.23
O'Sullivan, Judith - Pension (ABP (30/06/2009))	557,645.88	677,098.07
Howes, Christina Jean - Accumulation	0.00	5,540.90
Total Liability for accrued benefits allocated to members' accounts	1,133,186.65	1,390,613.65

## **Operating Statement**

For the year ended 30 June 2022



	Note	2022	2021
		\$	\$
Income			
Investment Income			
Trust Distributions		76,594.56	58,449.51
Dividends Received		1,276.12	580.48
Interest Received		78.87	106.12
Other Income		11.49	0.00
Contribution Income			
Other Contributions		0.00	300,000.00
Total Income		77,961.04	359,136.11
Expenses			
Accountancy Fees		1,320.00	6,655.00
Administration Costs		275.00	3,607.00
ATO Supervisory Levy		259.00	259.00
Auditor's Remuneration		495.00	495.00
Investment Expenses		15,665.93	13,494.05
		18,014.93	24,510.05
Member Payments			
Members Expenses		11.49	0.00
Pensions Paid		142,799.00	110,000.00
Benefits Paid/Transfers Out		5,529.41	0.00
Investment Losses			
Changes in Market Values		178,768.29	(111,453.77)
Total Expenses		345,123.12	23,056.28
Benefits accrued as a result of operations before income tax		(267,162.08)	336,079.83
Income Tax Expense		(9,735.08)	(3,529.60)
Benefits accrued as a result of operations		(257,427.00)	339,609.43

## **Notes to the Financial Statements**

For the year ended 30 June 2022



## Note 1: Summary of Significant Accounting Policies

The trustees have prepared the financial statements on the basis that the Superannuation Fund is not a reporting entity because it is not publicly accountable and is not required by law or governing document to prepare financial statements that comply with Australian Accounting Standards. The financial statements are therefore special purpose financial statements that have been prepared in order to meet the requirements of the Superannuation Industry (Supervision) Act 1993 and associated Regulations, the trust deed of the Fund and the needs of members.

The financial statements have been prepared on a cash basis and are based on historical costs, except for investments which have been measured at market value.

The following significant accounting policies, which are consistent with the policies applied in the previous period unless otherwise stated, have been adopted in the preparation of the financial statements.

The financial statements were authorised for issue by the Director(s).

#### a. Measurement of Investments

The Fund initially recognises:

- (i) an investment when it controls the future economic benefits expected to flow from the asset. For financial assets, the trade date is considered to be the date on which control of the future economic benefits attributable to the asset passes to the Fund; and
- (ii) a financial liability on the date it becomes a party to the contractual provisions of the instrument.

Investments of the Fund have been measured at market value, which refers to the amount that a willing buyer could reasonably be expected to pay to acquire an asset from a willing seller if the following assumptions were made:

- that the buyer and the seller deal with each other at arm's length in relation to the sale;
- that the sale occurred after proper marketing of the asset; and
- that the buyer and the seller acted knowledgeably and prudentially in relation to the sale.

Market value has been determined as follows:

- (i) shares and other securities listed on the Australian Securities Exchange by reference to the relevant market quotations at the end of the reporting period;
- (ii) units in managed funds by reference to the unit redemption price at the end of the reporting period;
- (iii) fixed-interest securities by reference to the redemption price at the end of the reporting period;
- (iv) unlisted investments are stated at trustees' assessment based on estimated market value at balance date or where necessary, an external valuer's opinion; and
- (v) investment properties at the trustees' assessment of the market value or where necessary a qualified independent valuer's opinion at the end of reporting period.

#### b. Cash and Cash Equivalents

Cash and cash equivalents include cash on hand and at call, deposits with banks and short-term, highly liquid investments that are readily convertible to cash and subject to an insignificant risk of change in value.

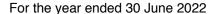
### c. Revenue

### Interest revenue

Interest revenue is recognised in respect of fixed-interest securities, and cash and cash equivalent balances. Interest revenue is recognised upon receipt.

#### Dividend revenue

## **Notes to the Financial Statements**





Dividend revenue is recognised when the dividend has been paid or, in the case of dividend reinvestment schemes, when the dividend is credited to the benefit of the fund.

#### Rental revenue

Upon entering into each contract as a lessor, the Fund assesses if the lease is a finance or operating lease. All leases have been assessed as operating leases. Rental revenue arising from operating leases on investment properties is recognised on straight-line basis over the term of the specific lease.

#### Distribution revenue

Distributions from unit trusts and managed funds are recognised as at the date the unit value is quoted ex-distribution and if not received at the end of the reporting period, are reflected in the statement of financial position as a receivable at market value.

## Remeasurement changes in market values

Remeasurement changes in the market values of assets are recognised as income and determined as the difference between the market value at year-end or consideration received (if sold during the year) and the market value as at the prior year-end or cost (if acquired during the period).

#### **Contributions**

Contributions and transfers in are recognised when the control and the benefits from the revenue have been attained and are recorded by the Fund, gross of any taxes, in the period to which they relate.

#### d. Liability for Accrued Benefits

The liability for accrued benefits represents the Fund's present obligation to pay benefits to members and beneficiaries, and has been calculated as the difference between the carrying amount of the assets and the carrying amount of the other payables and income tax liabilities as at the end of the reporting period.

## e. Goods and Services Tax (GST)

Revenues, expenses and assets are recognised net of the amount of GST, except where the amount of GST incurred is not recoverable from the Australian Taxation Office (ATO).

The net amount of GST recoverable from, or payable to, the ATO is included with other receivables or other payables in the statement of financial position.

### f. Trade and Other Payables

Financial liabilities, such as trade creditors and other payables, are measured at the gross value of the outstanding balance at the end of the reporting period. The trustees have determined that the gross value of the Fund's financial liabilities is equivalent to the market value. Any remeasurement changes in the gross value of non-current financial liabilities (including liabilities for members' accrued benefits) are recognised in the operating statement in the periods in which they occur.

## g. Critical Accounting Estimates and Judgements

The preparation of financial statements requires the trustees to make judgements, estimates and assumptions that affect the application of accounting policies and the reported amounts of assets and liabilities, income and expenses. Actual results may differ from these estimates.

Estimates and underlying assumptions are reviewed on an ongoing basis. Revisions to accounting estimates are recognised in the period in which the estimate is revised and in any future period affected.

#### Note 2: Liability for Accrued Benefits

## **Notes to the Financial Statements**





	2022 \$	2021 \$
Liability for accrued benefits at beginning of year	1,390,613.65	1,051,004.22
Benefits accrued as a result of operations	(257,427.00)	339,609.43
Current year member movements	0.00	0.00
Liability for accrued benefits at end of year	1,133,186.65	1,390,613.65

## **Note 3: Vested Benefits**

Vested benefits are benefits that are not conditional upon continued membership of the fund (or any factor other than resignation from the plan) and include benefits which members were entitled to receive had they terminated their fund membership as at the end of the reporting period.

	2022 \$	2021 \$_
Vested Benefits	1,133,186.65	1,390,613.65

# O'SULLIVAN FAMILY SUPERANNUATION FUND Trustees Declaration



TEJJ O'Sullivan Nominees Pty Ltd ACN: 659945123

The directors of the trustee company have determined that the Fund is not a reporting entity and that these special purpose financial statements should be prepared in accordance with the accounting policies described in Note 1 to the financial statements.

The directors of the trustee company declare that:

- (i) the financial statements and notes to the financial statements for the year ended 30 June 2022 present fairly, in all material respects, the financial position of the Superannuation Fund at 30 June 2022 and the results of its operations for the year ended on that date in accordance with the accounting policies described in Note 1 to the financial statements;
- (ii) the financial statements and notes to the financial statements have been prepared in accordance with the requirements of the trust deed; and
- (iii) the operation of the superannuation fund has been carried out in accordance with its trust deed and in compliance with the requirements of the Superannuation Industry (Supervision) Act 1993 and associated Regulations during the year ended 30 June 2022.

Signed in accordance with a resolution of the directors of the trustee company by:

Terence O'Sullivan TEJJ O'Sullivan Nominees Pty Ltd Director

31 May 2023

O'SULLIVAN FAMILY SUPERANNUATION FUND **Compilation Report** 

We have compiled the accompanying special purpose financial statements of the O'SULLIVAN FAMILY SUPERANNUATION FUND which comprise the statement of financial position as at 30 June 2022, the operating statement for the year then ended, a summary

of significant accounting policies and other explanatory notes. The specific purpose for which the special purpose financial

statements have been prepared is set out in Note 1 to the financial statements.

The Responsibility of the Trustee(s)

The Trustee(s) of O'SULLIVAN FAMILY SUPERANNUATION FUND are solely responsible for the information contained in the

special purpose financial statements, the reliability, accuracy and completeness of the information and for the determination that the

financial reporting framework used is appropriate to meet their needs and for the purpose that the financial statements were

prepared.

**Our Responsibility** 

On the basis of information provided by the Trustee(s), we have compiled the accompanying special purpose financial statements in

accordance with the financial reporting framework as described in Note 1 to the financial statements and APES 315: Compilation of

Financial Information.

We have applied our expertise in accounting and financial reporting to compile these financial statements in accordance with the

financial reporting framework described in Note 1 to the financial statements. We have complied with the relevant ethical

requirements of APES 110: Code of Ethics for Professional Accountants.

**Assurance Disclaimer** 

Since a compilation engagement is not an assurance engagement, we are not required to verify the reliability, accuracy or

completeness of the information provided to us by management to compile these financial statements. Accordingly, we do not

express an audit opinion or a review conclusion on these financial statements.

The special purpose financial statements were compiled exclusively for the benefit of the directors of the trustee company who are

responsible for the reliability, accuracy and completeness of the information used to compile them. We do not accept responsibility

for the contents of the special purpose financial statements.

CONNECTUS TAX PTY LTD

of

PO Box 332, FORTITUDE VALLEY, Queensland 4006

Signed:

Dated: 31/05/2023



26,189.46

467,749.99

Terence O'Sullivan 17/136 Macquarie Street ST LUCIA, Queensland, 4067, Australia

Your Details

25/02/1941

Judith O'Sullivan

412,069.02

Date of Birth:

N/A

Age:

81

Vested Benefits:

Nominated Beneficiaries:

Nomination Type:

Tax File Number:

Provided

Date Joined Fund:

01/07/2007

Service Period Start Date:

21/03/2001

Date Left Fund:

Member Code: O'STER00076P

Account Start Date:

31/03/2021

Account Phase:

Retirement Phase

Account Description:

Account Based Pension 3

Your	Bal	lan	се
------	-----	-----	----

**Total Benefits** 412,069.02

**Preservation Components** 

Preserved

Unrestricted Non Preserved

412,069.02

Restricted Non Preserved

Tax Components

Tax Free (100.00%) 412,069.02

Taxable

	Your Detailed Account Summary
П	

This Year Last Year Opening balance at 01/07/2021 486,439.45

Increases to Member account during the period

**Employer Contributions** 

Personal Contributions (Concessional)

Personal Contributions (Non Concessional)

**Government Co-Contributions** 

Other Contributions

Proceeds of Insurance Policies

Transfers In

**Net Earnings** (38,620.43)

Internal Transfer In

Decreases to Member account during the period

Pensions Paid 35,750.00 7,500.00

Contributions Tax

Income Tax

No TFN Excess Contributions Tax

**Excess Contributions Tax** Refund Excess Contributions

Division 293 Tax

Insurance Policy Premiums Paid

Management Fees

Member Expenses

Benefits Paid/Transfers Out Superannuation Surcharge Tax

Internal Transfer Out

Closing balance at 30/06/2022 412,069.02 486,439.45



## **Trustee's Disclaimer**

This statement has been prepared by the Trustee for the member whose name appears at the top of this statement. Every effort has been made by the Trustee to ensure the accuracy and completeness of this Statement. The Trustee does not accept any liability for any error, omission or misprint. All amounts shown in relation to benefits do not take into account any amounts which may be withheld to satisfy the requirements imposed by the Income Tax Assessment Act 1936.

Signed by all the trustees of the fund		
Terence O'Sullivan		
Director		



Terence O'Sullivan 17/136 Macquarie Street ST LUCIA, Queensland, 4067, Australia

Your Details

Judith O'Sullivan

163,471.75

Date of Birth:

25/02/1941

N/A

Age:

81

Tax File Number:

Provided

Date Joined Fund:

01/07/2007

Service Period Start Date:

21/03/2001

Date Left Fund:

Member Code:

O'STER00001P

Account Start Date:

01/07/2007

Account Phase:

Retirement Phase

Account Description:

ABP (01/07/2007)

Your Balance

**Total Benefits** 

163,471.75

**Preservation Components** 

Preserved

Unrestricted Non Preserved

163,471.75

Restricted Non Preserved

Tax Components

Tax Free (40.03%)

65,436.89

Taxable

98,034.86

Your Detailed Account Summary

Opening balance at 01/07/2021

This Year Last Year

221,535.23 230,456.69

27,888.54

221,535.23

Increases to Member account during the period

Nominated Beneficiaries:

Nomination Type:

Vested Benefits:

**Employer Contributions** 

Personal Contributions (Concessional)

Personal Contributions (Non Concessional)

**Government Co-Contributions** 

Other Contributions

Proceeds of Insurance Policies

Transfers In

**Net Earnings** (16,914.48)

Internal Transfer In

Decreases to Member account during the period

Pensions Paid 41,149.00 36,810.00

Contributions Tax

Income Tax

No TFN Excess Contributions Tax

**Excess Contributions Tax** 

Refund Excess Contributions

Division 293 Tax

Insurance Policy Premiums Paid

Management Fees

Member Expenses

Benefits Paid/Transfers Out Superannuation Surcharge Tax

Internal Transfer Out

Closing balance at 30/06/2022 163,471.75



## **Trustee's Disclaimer**

This statement has been prepared by the Trustee for the member whose name appears at the top of this statement. Every effort has been made by the Trustee to ensure the accuracy and completeness of this Statement. The Trustee does not accept any liability for any error, omission or misprint. All amounts shown in relation to benefits do not take into account any amounts which may be withheld to satisfy the requirements imposed by the Income Tax Assessment Act 1936.

Signed by all the trustees of the fund		
Terence O'Sullivan		
Director		



Judith O'Sullivan 17/136 Macquarie Street ST LUCIA, Queensland, 4067, Australia

Your Details

10/07/1943

Terence O'Sullivan

Date of Birth:

Age:

78

Tax File Number:

Provided

Date Joined Fund:

21/03/2001

Service Period Start Date:

21/03/2001

Date Left Fund: Member Code:

O'SJUD00001P

Account Start Date:

30/06/2009

Account Phase:

Retirement Phase

Account Description:

ABP (30/06/2009)

Your Balance

**Total Benefits** 557,645.88

**Preservation Components** 

Preserved

Unrestricted Non Preserved 557,645.88

Restricted Non Preserved

Tax Components

Tax Free (74.54%) 415,777.87

Taxable 141,868.01 Nomination Type: N/A

Nominated Beneficiaries:

Vested Benefits: 557,645.88

Your Detailed Account Summary		
	This Year	Last Year
Opening balance at 01/07/2021	677,098.07	655,002.20
Increases to Member account during the period		
Employer Contributions		
Personal Contributions (Concessional)		
Personal Contributions (Non Concessional)		
Government Co-Contributions		
Other Contributions		
Proceeds of Insurance Policies		
Transfers In		
Net Earnings	(53,552.19)	82,975.87
Internal Transfer In		
Decreases to Member account during the period		
Pensions Paid	65,900.00	60,880.00
Contributions Tax		
Income Tax		
No TFN Excess Contributions Tax		
Excess Contributions Tax		
Refund Excess Contributions		
Division 293 Tax		
Insurance Policy Premiums Paid		
Management Fees		
Member Expenses		
Benefits Paid/Transfers Out		
Superannuation Surcharge Tax		
Internal Transfer Out		
Closing balance at 30/06/2022	557,645.88	677,098.07



## **Trustee's Disclaimer**

This statement has been prepared by the Trustee for the member whose name appears at the top of this statement. Every effort has been made by the Trustee to ensure the accuracy and completeness of this Statement. The Trustee does not accept any liability for any error, omission or misprint. All amounts shown in relation to benefits do not take into account any amounts which may be withheld to satisfy the requirements imposed by the Income Tax Assessment Act 1936.

Signed by all the trustees of the fund		
Terence O'Sullivan		
Director		

41



Christina Jean Howes
16 Currawang Street
THE GAP, Queensland, 4061, Australia

Your Details

Date of Birth: 22/03/1981

Age:

Tax File Number: Provided

Date Joined Fund: 05/04/2002

Service Period Start Date: 05/04/2002

Date Left Fund: 27/07/2021

Member Code: HOWCHR00001A

Account Start Date: 05/04/2002

Account Phase: Accumulation Phase

Account Description: Accumulation

Nominated Beneficiaries:

N/A

Nomination Type: N/A

Vested Benefits:

Your Balance

**Total Benefits** 

**Preservation Components** 

Preserved

Unrestricted Non Preserved Restricted Non Preserved

Tax Components

Tax Free Taxable

Your Detailed Account Summary

This Year Last Year
Opening balance at 01/07/2021 5,540.90 5,141.77

Increases to Member account during the period

**Employer Contributions** 

Personal Contributions (Concessional)
Personal Contributions (Non Concessional)

Government Co-Contributions

Other Contributions

Proceeds of Insurance Policies

Transfers In

Net Earnings 399.13

Internal Transfer In

Decreases to Member account during the period

Pensions Paid
Contributions Tax
Income Tax

No TFN Excess Contributions Tax

Excess Contributions Tax
Refund Excess Contributions

Division 293 Tax

Insurance Policy Premiums Paid

Management Fees

Member Expenses 11.49
Benefits Paid/Transfers Out 5,529.41

Superannuation Surcharge Tax

Internal Transfer Out

Closing balance at 30/06/2022 0.00 5,540.90



## **Trustee's Disclaimer**

This statement has been prepared by the Trustee for the member whose name appears at the top of this statement. Every effort has been made by the Trustee to ensure the accuracy and completeness of this Statement. The Trustee does not accept any liability for any error, omission or misprint. All amounts shown in relation to benefits do not take into account any amounts which may be withheld to satisfy the requirements imposed by the Income Tax Assessment Act 1936.

Signed by all the trustees of the fund		
Terence O'Sullivan		
Director		

## Memorandum of Resolutions of the Director(s) of

TEJJ O'Sullivan Nominees Pty Ltd ACN: 659945123 ATF O'SULLIVAN FAMILY SUPERANNUATION FUND



FINANCIAL STATEMENTS OF SUPERANNUATION FUND:

It was resolved that the financial statements would be prepared as special purpose financial statements as, in the opinion of the directors of the Trustee Company, the Superannuation Fund is not a reporting entity and therefore is not required to comply with all Australian Accounting Standards.

It was further resolved that the financial statements and notes to the financial statements of the Superannuation Fund in respect of the year ended 30 June 2022 thereon be adopted.

TRUSTEE'S DECLARATION: It was resolved that the trustee's declaration of the Superannuation Fund be

signed.

**ANNUAL RETURN:** Being satisfied that the Fund had complied with the requirements of the

Superannuation Industry (Supervision) Act 1993 (SISA) and Regulations during the year ended 30 June 2022, it was resolved that the annual return be

approved, signed and lodged with the Australian Taxation Office.

TRUST DEED: It was resolved that the advice received from the Fund's legal adviser confirming

that the fund's trust deed is consistent with all relevant superannuation and trust

law.

**INVESTMENT STRATEGY:** The allocation of the Fund's assets and the Fund's investment performance over

the financial year were reviewed and found to be within the acceptable ranges outlined in the investment strategy. After considering the risk, rate of return, diversification and liquidity of the investments and the ability of the Fund to discharge its existing liabilities, it was resolved that the investment strategy continues to reflect the purposes and circumstances of the Fund and its members. Accordingly, no changes in the investment strategy were required.

**INSURANCE COVER:** The trustee(s) reviewed the current life and total and permanent disability

insurance coverage on offer to the members and resolved that the current

insurance arrangements were appropriate for the Fund.

**ALLOCATION OF INCOME:** It was resolved that the income of the Fund would be allocated to the members

based on their average daily balance (an alternative allocation basis may be

percentage of opening balance).

**INVESTMENT ACQUISITIONS:** It was resolved to ratify the investment acquisitions throughout the financial year

ended 30 June 2022.

INVESTMENT DISPOSALS: It was resolved to ratify the investment disposals throughout the financial year

ended 30 June 2022.

AUDITORS: It was resolved that

Tony Boys

of

GPO box 3376, Rundle mall, South Australia 5000

act as auditors of the Fund for the next financial year.

TAX AGENTS: It was resolved that

CONNECTUS TAX PTY LTD

act as tax agents of the Fund for the next financial year.

TRUSTEE STATUS: Each of the trustee(s) confirmed that they are qualified to act as trustee(s) of the

## Memorandum of Resolutions of the Director(s) of

TEJJ O'Sullivan Nominees Pty Ltd ACN: 659945123 ATF O'SULLIVAN FAMILY SUPERANNUATION FUND



Fund and that they are not disqualified persons as defined by s 120 of the SISA.

**CONTRIBUTIONS RECEIVED:** 

It was resolved that the contributions during the year be allocated to members on the basis of the schedule provided by the principal Fund employer.

**PAYMENT OF BENEFITS:** 

The trustee has ensured that any payment of benefits made from the Fund, meets the requirements of the Fund's deed and does not breach the superannuation laws in relation to:

- 1. making payments to members; and,
- 2. breaching the Fund or the member investment strategy.

The trustee has reviewed the payment of the benefit and received advice that the transfer is in accordance with the Deed and the superannuation laws. As such the trustee has resolved to allow the payment of the benefits on behalf of the member.

**CONTRIBUTIONS RECEIVED** 

**CLOSURE:** 

It was resolved that the contributions during the year be allocated to members on the basis of the tabled Contribution & Benefit Payment Confirmation. The trustee noted that all members contributing to the Fund had indicated that they met all necessary age based requirements.

It was noted that where any member indicated their intent to claim a tax deduction for contributions made to the Fund during the year on the tabled Contribution & Benefit Payment Confirmation, that the Trustee has taken action to deduct the appropriate level of tax from the contributions claimed.

Where a Contribution & Benefit Payment Confirmation was accepted as a Notice of Intent to Claim a Tax Deduction for the financial year ended 30 June 2022, in accordance with the requirements of s290-170 of ITAA97, the contributions covered by this Contribution & Benefit Payment Confirmation have not been included in an earlier notice.

Where member contributions or employer contributions (except mandated contributions) have been accepted by the Fund during the year, and the member was not under the relevant age (65 before 30 June 2020 and 67 from 01 July 2020) but is under 75, the trustee confirms that they are satisfied that the member has been gainfully employed at least on a part-time basis during the financial year in which the contribution is made. Further, the trustee confirms the member has made a declaration to this effect.

The basic work test for accepting contributions is to work for remuneration for at least 40 hours in a continual 30 day period within the year the contribution was made.

Terence O'Sullivan
31 May 2023

Signed as a true record -

## **Statement of Taxable Income**





	2022
	\$
Benefits accrued as a result of operations	(267,162.08)
Less	
Exempt current pension income	43,005.00
Realised Accounting Capital Gains	6,744.47
Accounting Trust Distributions	76,594.56
	126,344.03
Add	
Decrease in MV of investments	185,512.76
SMSF non deductible expenses	18,014.00
Pension Payments	142,799.00
Franking Credits	9,735.08
Foreign Credits	993.38
Taxable Trust Distributions	22,300.10
Distributed Foreign income	8,613.39
Benefits Paid/Transfers Out	5,529.41
	393,497.12
SMSF Annual Return Rounding	(2.01)
Taxable Income or Loss	(11.00)
Income Tax on Taxable Income or Loss	0.00
Less	
Franking Credits	9,735.08
CURRENT TAX OR REFUND	(9,735.08)
Supervisory Levy	259.00
AMOUNT DUE OR REFUNDABLE	(9,476.08)
AMOUNT DOE ON NEI ONDADLE	(0, 11 0.00)

# O'SULLIVAN FAMILY SUPERANNUATION FUND Investment Summary Report



Investment	Units	Market Price	Market Value	Average Cost	Accounting Cost	Unrealised Gain/(Loss)	Gain/ (Loss)%	Portfolio Weight%
Cash/Bank Accounts								
Macquarie #5605		107,843.820000	107,843.82	107,843.82	107,843.82			10.08 %
			107,843.82		107,843.82			10.08 %
Managed Investments (Aust	ralian)							
APN0008AU APN AREIT Fund	43,625.99	1.290300	56,290.61	1.60	70,000.00	(13,709.39)	(19.58) %	5.26 %
HOW0098AU Ardea Real Outcome F	Fund 31,529.16	0.872300	27,502.89	0.95	30,000.00	(2,497.11)	(8.32) %	2.57 %
MAQ0464AU Arrowstreet Glob Equit	y Fund 38,446.40	1.047900	40,287.98	1.05	40,264.92	23.06	0.06 %	3.77 %
CSA0038AU Bentham Global Incom	ne Fund 47,800.96	1.005600	48,068.64	1.06	50,578.19	(2,509.55)	(4.96) %	4.49 %
FID0008AU Fidelity Aust Equities F	Fund 3,251.30	32.190900	104,662.27	33.83	110,000.00	(5,337.73)	(4.85) %	9.78 %
FRT0009AU Franklin Global Growth	Fund-Cl 30,554.36	1.957200	59,800.99	1.51	46,039.32	13,761.67	29.89 %	5.59 %
HOW0035AU Greencape High Conv Fund	73,248.04	1.353300	99,126.57	1.50	110,000.00	(10,873.43)	(9.88) %	9.26 %
BNT0101AU Hyperion Small Growth Companies Fd	13,342.94	3.349700	44,694.85	3.75	50,000.00	(5,305.15)	(10.61) %	4.18 %
MAQ0404AU IFP Global Franchise F	Fund 43,417.77	2.149100	93,309.13	2.19	95,000.00	(1,690.87)	(1.78) %	8.72 %
IOF0046AU Janus Henderson Aust Interest	Fixed 24,495.39	0.881000	21,580.44	1.02	25,000.00	(3,419.56)	(13.68) %	2.02 %
LAZ0014AU Lazard Global Listed Infrastructure	48,986.26	1.403300	68,742.42	1.33	65,000.00	3,742.42	5.76 %	6.43 %
ETL0015AU PIMCO Aust Bond Fd Class	-Ws 54,647.82	0.876600	47,904.28	1.01	55,000.00	(7,095.72)	(12.90) %	4.48 %
ETL0018AU PIMCO Global Bond F	d - Ws 95,290.08	0.892100	85,008.28	1.00	95,000.00	(9,991.72)	(10.52) %	7.95 %
WHT0039AU Plato Aust Shares Inco	me Fund 76,005.82	1.082900	82,306.70	1.25	95,000.00	(12,693.30)	(13.36) %	7.69 %
WHT0015AU Resolution Cap Glbl P Fund	rop Sec 40,044.36	1.655300	66,285.42	1.62	65,000.00	1,285.42	1.98 %	6.20 %
			945,571.47		1,001,882.43	(56,310.96)	(5.62) %	88.38 %
Shares in Listed Companies	(Australian)							
BHP.AX BHP Group Limited	182.00	41.250000	7,507.50	28.46	5,178.86	2,328.64	44.96 %	0.70 %
SUN.AX Suncorp Group Limited	568.00	10.980000	6,236.64	9.22	5,236.87	999.77	19.09 %	0.58 %

## **Investment Summary Report**

Investment	Units	Market Price	Market Value	Average Cost	Accounting Cost	Unrealised Gain/(Loss)	Gain/ (Loss)%	Portfolio Weight%
Units in Unlisted Unit Trusts (Australi	an)		13,744.14		10,415.73	3,328.41	31.96 %	1.28 %
LMI0004AU Lm - Mortgage Income Fund	28,721.95	0.096000	2,757.31	0.99	28,368.04	(25,610.73)	(90.28) %	0.26 %
Living 00 47 to Lini Mortgage medine i and	20,721.00	0.000000	2,707.01	0.00	20,000.04	(20,010.70)	(50.20) 70	0.20 /0
			2,757.31		28,368.04	(25,610.73)	(90.28) %	0.26 %
			1,069,916.74		1,148,510.02	(78,593.28)	(6.84) %	100.00 %



## **Investment Income Report**



Investment		Total Income	Franked L	Jnfranked	Interest/ Other	Franking Credits	Foreign Income	Foreign Credits * 1	Assessable Income (Excl. Capital Gains) * 2	TFN Credits	Other Deductions	Distributed Capital Gains	Non-Assessable Payments
Bank Accour	its												
	Macquarie #5605	78.87			78.87				78.87				
		78.87	0.00	0.00	78.87	0.00	0.00	0.00	78.87	0.00	0.00	0.00	0.00
Managed Inv	estments (Australian)												
APN0008AU	APN AREIT Fund	3,641.04	19.77	3.35	1,298.71	22.17	52.28	3.35	1,399.63			3,005.17	-738.24
HOW0098AU	Ardea Real Outcome Fund	2,302.70			2,048.02		254.68		2,302.70				
MAQ0464AU	Arrowstreet Glob Equity Fund	2,591.14			0.11		831.38	167.04	998.53			1,759.65	
CSA0038AU	Bentham Global Income Fund	1,567.62	0.61		130.40	0.64	852.09	0.92	984.66				584.52
FID0008AU	Fidelity Aust Equities Fund	14,354.76	4,767.02	346.54	12.56	2,482.96	40.75	3.82	7,653.65			9,187.90	-0.01
FRT0009AU	Franklin Global Growth Fund-Cl W	126.24										126.24	
HOW0035AU	Greencape High Conviction Fund	12,921.18	3,088.66	337.07	14.78	1,969.14	136.19	9.42	5,555.26			9,340.95	3.53
BNT0101AU	Hyperion Small Growth Companies Fd	4,773.10				154.97		19.36	-0.01		174.34	4,773.10	174.34
MAQ0404AU	IFP Global Franchise Fund	13,042.94			0.45		2,191.51	219.78	2,411.74			10,850.98	
IOF0046AU	Janus Henderson Aust Fixed Interest	51.21			0.17				0.17				51.04
LAZ0014AU	Lazard Global Listed Infrastructure	5,348.97	48.60		25.53	36.06	2,212.46	271.29	2,593.94			3,062.38	
MGE0001AU	Magellan Global Fd	2,112.75					115.77	50.56	166.33			1,996.98	
ETL0015AU	PIMCO Aust Bond Fd - Ws Class	325.39											325.39
ETL0018AU	PIMCO Global Bond Fd - Ws Class	485.57											485.57
WHT0039AU	Plato Aust Shares Income Fund Cl A	10,670.39	9,774.33	418.46	65.48	4,522.19	115.75	6.51	14,902.72				296.37
WHT0015AU	Resolution Cap Glbl Prop Sec Fund	2,279.56	0.07		73.75	0.04	1,810.53	241.33	2,125.72			388.74	6.47

## **Investment Income Report**

As at 30 June 2022



Investmen	t	Total Income	Franked	Unfranked	Interest/ Other	Franking Credits	Foreign Income	Foreign Credits * 1	Assessable Income (Excl. Capital Gains) * 2	TFN Credits	Other Deductions	Distributed Capital Gains	Non-Assessable Payments
		76,594.56	17,699.06	1,105.42	3,669.96	9,188.17	8,613.39	993.38	41,095.04	0.00	174.34	44,492.09	1,188.98
Other Incor	ne												
	Rounding Adjustments	11.49							11.49				
		11.49	0.00	0.00	0.00	0.00	0.00	0.00	11.49	0.00	0.00	0.00	0.00
Shares in L	isted Companies (Australia	n)											
BHP.AX	BHP Group Limited	872.84	872.84			374.07			1,246.91				
SUN.AX	Suncorp Group Limited	403.28	403.28			172.84			576.12				
		1,276.12	1,276.12	0.00	0.00	546.91	0.00	0.00	1,823.03	0.00	0.00	0.00	0.00
		77,961.04	18,975.18	1,105.42	3,748.83	9,735.08	8,613.39	993.38	43,008.43	0.00	174.34	44,492.09	1,188.98

Total Assessable Income	72.732.57
Net Capital Gain	29,724.14
Assessable Income (Excl. Capital Gains)	43,008.43

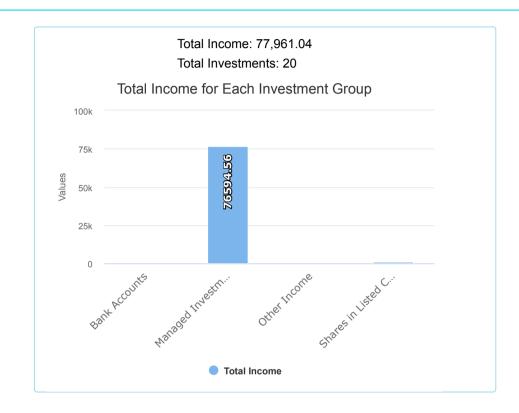
For a breakdown of Distributed Capital Gains and Non-Assessable Payments refer to Distributions Reconciliation Report.Includes foreign credits from foreign capital gains.

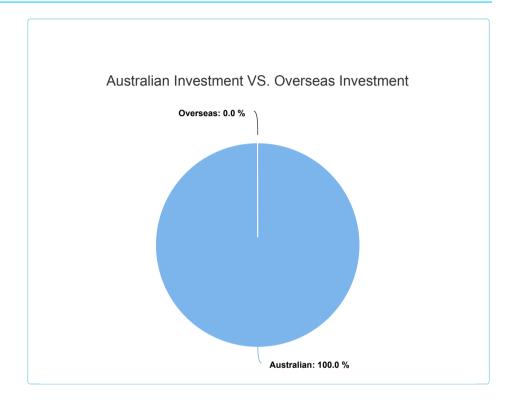
<sup>\*1</sup> Includes foreign credits from foreign capital gains.

<sup>\*2</sup> Assessable Income in the SMSF Annual Return will be different as capital gains and losses from disposals of assets have not been included.

## **Investment Income Report**







0.00

0.00

MAQ0404AU3 - IFP Global Franchise Fund

0.00

0.00

0.00

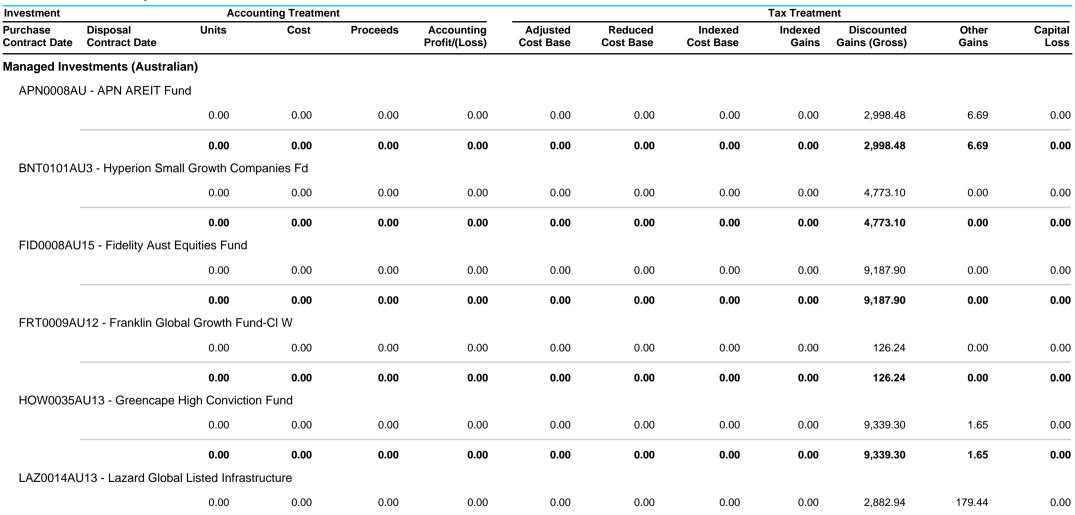
0.00

0.00

0.00

## **Realised Capital Gains Report**

For The Period 01 July 2021 - 30 June 2022



0.00

0.00

0.00

0.00

0.00

0.00

0.00

0.00

2.882.94

10,850.98

179.44

0.00

0.00

0.00



# O'SULLIVAN FAMILY SUPERANNUATION FUND Realised Capital Gains Report



For The Period 01 July 2021 - 30 June 2022

nvestment		Acc	counting Treatme	ent		Tax Treatment							
urchase ontract Date	Disposal Contract Date	Units	Cost	Proceeds	Accounting Profit/(Loss)	Adjusted Cost Base	Reduced Cost Base	Indexed Cost Base	Indexed Gains	Discounted Gains (Gross)	Other Gains	Capita Los	
lanaged Inve	estments (Austr	alian)											
		0.00	0.00	0.00	0.00	0.00	0.00	0.00	0.00	10,850.98	0.00	0.0	
MAQ0464A	U2 - Arrowstreet	Glob Equity F	und										
		0.00	0.00	0.00	0.00	0.00	0.00	0.00	0.00	1,759.22	0.43	0.0	
		0.00	0.00	0.00	0.00	0.00	0.00	0.00	0.00	1,759.22	0.43	0.0	
MGE0001A	.U3 - Magellan G	lobal Fd											
04/05/2021	06/06/2022	19,018.64	50,000.00	45,473.57	(4,526.43)	49,251.64	49,251.64	0.00	0.00	0.00	0.00	(3,778.07	
12/01/2015	06/06/2022	22,407.87	42,747.49	53,577.21	10,829.72	46,085.81	46,085.81	0.00	0.00	7,491.40	0.00	0.0	
		0.00	0.00	0.00	0.00	0.00	0.00	0.00	0.00	1,996.98	0.00	0.0	
		41,426.51	92,747.49	99,050.78	6,303.29	95,337.45	95,337.45	0.00	0.00	9,488.38	0.00	(3,778.07	
RFA0819A	U14 - Pendal Sm	all Comps Fur	nd										
03/10/2018	21/09/2021	16,385.38	40,000.00	40,588.22	588.22	39,291.62	39,291.62	0.00	0.00	1,296.60	0.00	0.0	
		16,385.38	40,000.00	40,588.22	588.22	39,291.62	39,291.62	0.00	0.00	1,296.60	0.00	0.0	
WHT0015A	U26 - Resolution	Cap Glbl Pro	p Sec Fund										
		0.00	0.00	0.00	0.00	0.00	0.00	0.00	0.00	388.74	0.00	0.0	
		0.00	0.00	0.00	0.00	0.00	0.00	0.00	0.00	388.74	0.00	0.0	
ZZTFSSAN	IDYYPnG37azUı	u - Tfs Sandalv	vood Project 200	08 (PR 2008/4)									
22/05/2008	30/06/2022	3.00	0.00	0.00	0.00	0.00	0.00	0.00	0.00	0.00	0.00	0.0	
		3.00	0.00	0.00	0.00	0.00	0.00	0.00	0.00	0.00	0.00	0.0	
		57,814.89	132,747.49	139,639.00	6,891.51	134,629.07	134,629.07	0.00	0.00	53,091.88	188.21	(3,778.0	
hares in List	ted Companies	(Australian)											

## **Realised Capital Gains Report**

For The Period 01 July 2021 - 30 June 2022



Investment		Accounting Treatment					Tax Treatment						
Purchase Contract Date	Disposal Contract Date	Units	Cost	Proceeds	Accounting Profit/(Loss)	Adjusted Cost Base	Reduced Cost Base	Indexed Cost Base	Indexed Gains	Discounted Gains (Gross)	Other Gains	Capital Loss	
Shares in List	ted Companies (	Australian)											
SUN.AX - S	Suncorp Group Lin	nited											
22/10/2012	01/07/2021	16.00	147.04	0.00	(147.04)	147.04	147.04	0.00	0.00	0.00	0.00	(147.04)	
		16.00	147.04	0.00	(147.04)	147.04	147.04	0.00	0.00	0.00	0.00	(147.04)	
		16.00	147.04	0.00	(147.04)	147.04	147.04	0.00	0.00	0.00	0.00	(147.04)	
		57,830.89	132,894.53	139,639.00	6,744.47	134,776.11	134,776.11	0.00	0.00	53,091.88	188.21	(3,925.11)	

# Self-managed superannuation fund annual return 2022

To complete this annual return

_
the fund's TFN at
and 11.
oting it could increas
pry Postcode
ory Postcode
c

Who should complete this annual return?

## 6 SMSF auditor Auditor's name Title: Mr Mrs Miss Ms Other Family name First given name Other given names SMSF Auditor Number Auditor's phone number Postal address Suburb/town State/territory Postcode Date audit was completed A

Was Part A of the audit report qualified?

Was Part B of the audit report qualified?

C No Yes

If Part B of the audit report was qualified, have the reported issues been rectified?

D No Yes

## 7 Electronic funds transfer (EFT)

We need your self-managed super fund's financial institution details to pay any super payments and tax refunds owing to you.

#### A Fund's financial institution account details

This account is used for super contributions and rollovers. Do not provide a tax agent account here.

Fund BSB number Fund account number

Fund account name

I would like my tax refunds made to this account. Go to C.

## B Financial institution account details for tax refunds

This account is used for tax refunds. You can provide a tax agent account here.

BSB number Account number

Account name

#### C Electronic service address alias

Provide the electronic service address alias (ESA) issued by your SMSF messaging provider. (For example, SMSFdataESAAlias). See instructions for more information.

Status of SMSF Australian superannuation fund A No Fund benefit structure Yes В Code Does the fund trust deed allow acceptance of C No Yes the Government's Super Co-contribution and Low Income Super Amounts? Was the fund wound up during the income year? Have all tax lodgment Month If yes, provide the date on which the fund was wound up and payment No Yes obligations been met? 10 Exempt current pension income Did the fund pay retirement phase superannuation income stream benefits to one or more members in the income year? To claim a tax exemption for current pension income, you must pay at least the minimum benefit payment under the law. Record exempt current pension income at Label A. No Go to Section B: Income. Yes Exempt current pension income amount A\$ Which method did you use to calculate your exempt current pension income? Segregated assets method **B** Unsegregated assets method C Was an actuarial certificate obtained? D Yes Did the fund have any other income that was assessable? E Yes Go to Section B: Income. Choosing 'No' means that you do not have any assessable income, including no-TFN quoted contributions. No Go to Section C: Deductions and non-deductible expenses. (Do **not** complete Section B: Income.) f you are entitled to claim any tax offsets, you can list

these at Section D: Income tax calculation statement.

## Section B: Income

Do not complete this section if all superannuation interests in the SMSF were supporting superannuation income streams in the retirement phase for the entire year, there was no other income that was assessable, and you have not realised a deferred notional gain. If you are entitled to claim any tax offsets, you can record these at Section D: Income tax calculation statement. If the total capital loss or total capital gain is greater than 11 Income \$10,000 or you elected to use the transitional CGT relief in Did you have a capital gains tax G No Yes 2017 and the deferred notional gain has been realised, (CGT) event during the year? complete and attach a Capital gains tax (CGT) schedule 2022. Code Have you applied an M No exemption or rollover? Net capital gain A\$ Gross rent and other leasing and hiring income Gross interest Forestry managed investment **X**\$ scheme income Gross foreign income Loss D1 \$ Net foreign income D\$ Australian franking credits from a New Zealand company E\$ Number Transfers from F\$ foreign funds Gross payments where **H** \$ ABN not quoted Loss Calculation of assessable contributions Gross distribution 1\$ Assessable employer contributions from partnerships **R1**\$ Unfranked dividend J \$ amount plus Assessable personal contributions \*Franked dividend **R2** \$ **K** \$ amount plus \*\*No-TFN-quoted contributions \*Dividend franking L\$ credit **R3** \$ Code \*Gross trust (an amount must be included even if it is zero) M \$ distributions Transfer of liability to life insurance less company or PST Assessable contributions **R6**\$ **R**\$ (R1 plus R2 plus R3 less R6) Calculation of non-arm's length income Code 'Net non-arm's length private company dividends **S**\$ \*Other income **U1** \$ 'Assessable income plus \*Net non-arm's length trust distributions due to changed tax status of fund **U2** \$ Net non-arm's plus \*Net other non-arm's length income length income U\$ (subject to 45% tax rate) (**U1** plus **U2** plus **U3**) U3 \$ Loss #This is a mandatory **GROSS INCOME** label. (Sum of labels A to U) \*If an amount is Exempt current pension income Y\$ entered at this label, check the instructions Loss

to ensure the correct

tax treatment has been applied.

TOTAL ASSESSABLE

INCOME (W less Y)

## Section C: Deductions and non-deductible expenses

## 12 Deductions and non-deductible expenses

Under 'Deductions' list all expenses and allowances you are entitled to claim a deduction for. Under 'Non-deductible expenses', list all other expenses or normally allowable deductions that you cannot claim as a deduction (for example, all expenses related to exempt current pension income should be recorded in the 'Non-deductible expenses' column).

	DEDUCTIONS	NON-DEDUCTIBLE EXPENSES				
Interest expenses within Australia	A1 \$	<b>A2</b> \$				
Interest expenses overseas	B1 \$	<b>B2</b> \$				
Capital works expenditure	рιφ	<b>D2</b> \$				
Decline in value of depreciating assets		<b>E2</b> \$				
Insurance premiums – members	F1 \$	<b>F2</b> \$				
SMSF auditor fee	H1 \$	<b>H2</b> \$				
Investment expenses	I1 \$	<b>12</b> \$				
Management and administration expenses	J1 \$	<b>J2</b> \$				
Forestry managed investment scheme expense	U1 \$	U2\$	Code			
Other amounts	L1 \$	L2 \$				
Tax losses deducted	M1 \$					

TOTAL DEDUCTIONS

N \$

(Total A1 to M1)

TOTAL NON-DEDUCTIBLE EXPENSES

Y \$

(Total A2 to L2)

\*TAXABLE INCOME OR LOSS LO

0\$

\*This is a mandatory label.

(TOTAL ASSESSABLE INCOME less TOTAL DEDUCTIONS) TOTAL SMSF EXPENSES **Z** \$

(N plus Y)

## Section D: Income tax calculation statement

## #Important:

Section B label R3, Section C label O and Section D labels A,T1, J, T5 and I are mandatory. If you leave these labels blank, you will have specified a zero amount.

#### 13 Calculation statement

Please refer to the Self-managed superannuation fund annual return instructions 2022 on how to complete the calculation statement. \*Taxable income **A**\$

(an amount must be included even if it is zero)

\*Tax on taxable **T1** \$

(an amount must be included even if it is zero)

\*Tax on no-TFN-quoted **J** ( contributions

(an amount must be included even if it is zero)

Gross tax B \$

(T1 plus J)

Foreign income tax offset

C1\$

Rebates and tax offsets Non-refundable non-carry forward tax offsets

C2\$

(C1 plus C2)

SUBTOTAL 1

T2 \$

**C**\$

(B less C - cannot be less than zero)

Early stage venture capital limited partnership tax offset

**D1**\$

Early stage venture capital limited partnership tax offset carried forward from previous year

**D2**\$

Early stage investor tax offset

**D3**\$

Early stage investor tax offset carried forward from previous year

**D4**\$

Non-refundable carry forward tax offsets

**D**\$

(D1 plus D2 plus D3 plus D4)

SUBTOTAL 2

T3 \$

(T2 less D - cannot be less than zero)

Complying fund's franking credits tax offset

E1\$

No-TFN tax offset

**E2**\$

National rental affordability scheme tax offset

**E3**\$

**E4**\$

Exploration credit tax offset

Refundable tax offsets

E\$

(E1 plus E2 plus E3 plus E4)

\*TAX PAYABLE **T5** \$

(T3 less E - cannot be less than zero)

Section 102AAM interest charge

**G**\$

Credit for interest on early payments amount of interest

#### H1\$

Credit for tax withheld – foreign resident withholding (excluding capital gains)

#### **H2**\$

Credit for tax withheld – where ABN or TFN not quoted (non-individual)

## **H3**\$

Credit for TFN amounts withheld from payments from closely held trusts

#### **H5**\$

Credit for interest on no-TFN tax offset

### **H6**\$

Credit for foreign resident capital gains withholding amounts

## **H8**\$

Eligible credits

**H**\$

(H1 plus H2 plus H3 plus H5 plus H6 plus H8)

## \*Tax offset refunds

(Remainder of refundable tax offsets)

1\$

(unused amount from label **E** – an amount must be included even if it is zero)

PAYG instalments raised

**K**\$

Supervisory levy

Supervisory levy adjustment for wound up funds

Supervisory levy adjustment for new funds

N \$

### AMOUNT DUE OR REFUNDABLE

**S**\$

A positive amount at **S** is what you owe, while a negative amount is refundable to you.

(T5 plus G less H less I less K plus L less M plus N)

\*This is a mandatory label.

## Section E: Losses

## 14 Losses

If total loss is greater than \$100,000, complete and attach a Losses schedule 2022.

Tax losses carried forward U \$ to later income years

Net capital losses carried **V** \$ forward to later income years

#### Section F: Member information **MEMBER 1** Mrs Other Title: Mr Miss Ms Family name First given name Other given names Day Month Member's TFN Date of birth See the Privacy note in the Declaration. OPENING ACCOUNT BALANCE \$ Contributions Proceeds from primary residence disposal Refer to instructions for completing these labels. **H**\$ Employer contributions Month **A**\$ H1 Receipt date ABN of principal employer Assessable foreign superannuation fund amount 1\$ Personal contributions Non-assessable foreign superannuation fund amount **B**\$ J \$ CGT small business retirement exemption Transfer from reserve: assessable amount **C**\$ **K**\$ CGT small business 15-year exemption amount Transfer from reserve: non-assessable amount L\$ Personal injury election Contributions from non-complying funds and previously non-complying funds **E**\$ Spouse and child contributions Any other contributions **F**\$ (including Super Co-contributions Other third party contributions and Low Income Super Amounts) **G**\$ **M** \$ TOTAL CONTRIBUTIONS N \$ (Sum of labels A to M) Allocated earnings or losses Loss Other transactions 0\$ Inward rollovers and transfers Accumulation phase account balance **P**\$ **S1**\$ Outward rollovers and transfers Retirement phase account balance **Q** \$ - Non CDBİS Lump Sum payments Code **S2**\$ R1 \$ Retirement phase account balance - CDBIS Income stream payments Code **S3**\$ **R2** \$ TRIS Count CLOSING ACCOUNT BALANCE

Accumulation phase value X1 \$

Retirement phase value X2 \$

Outstanding limited recourse borrowing arrangement amount

(S1 plus S2 plus S3)

#### Title: Mr Mrs Miss Ms Other Family name First given name Other given names Day Month Member's TFN Date of birth See the Privacy note in the Declaration. OPENING ACCOUNT BALANCE \$ Contributions Proceeds from primary residence disposal Refer to instructions for completing these labels. **H**\$ Employer contributions **A**\$ H1 Receipt date ABN of principal employer Assessable foreign superannuation fund amount Personal contributions Non-assessable foreign superannuation fund amount **B**\$ J \$ CGT small business retirement exemption Transfer from reserve: assessable amount **C**\$ **K**\$ CGT small business 15-year exemption amount Transfer from reserve: non-assessable amount **D** \$ L \$ Personal injury election Contributions from non-complying funds and previously non-complying funds **E**\$ **T**\$ Spouse and child contributions **F**\$ Any other contributions (including Super Co-contributions Other third party contributions and Low Income Super Amounts) **G**\$ **M** \$ TOTAL CONTRIBUTIONS N \$ (Sum of labels A to M) Allocated earnings or losses Loss Other transactions 0\$ Inward rollovers and transfers Accumulation phase account balance **P**\$ **S1**\$ Outward rollovers and transfers Retirement phase account balance **Q** \$ - Non CDBİS Lump Sum payments Code **S2**\$ R1 \$ Retirement phase account balance - CDBIS Income stream payments Code **S3**\$ **R2** \$ TRIS Count CLOSING ACCOUNT BALANCE \$\$ (S1 plus S2 plus S3) Accumulation phase value X1 \$ Retirement phase value X2 \$ Outstanding limited recourse borrowing arrangement amount

**MEMBER 2** 

### Section G: Supplementary member information

MEMBER 7  Title: Mr Mrs Miss Ms Other  Family name	Account status	Code
First given name	Other given names	
Member's TFN Date of b See the Privacy note in the Declaration.  Date	birth If deceased, date of de  Month Year Day Month / /	e <b>ath</b> Year
Contributions OPENING ACCOUNT BA	ALANCE \$	
<ul> <li>Refer to instructions for completing these labels.</li> <li>Employer contributions</li> <li>A \$         ABN of principal employer     </li> <li>A1         Personal contributions     </li> <li>B \$</li> </ul>	Proceeds from primary residence disposal  H\$  Day Month Year  H1 Receipt date / /  Assessable foreign superannuation fund amount  I\$  Non-assessable foreign superannuation fund ar  J\$	
CGT small business retirement exemption  C \$ CGT small business 15-year exemption amou  D \$ Personal injury election  E \$ Spouse and child contributions  F \$ Other third party contributions  G \$	Transfer from reserve: assessable amount <b>K</b> \$	ınts)
TOTAL CONTRIB	·	
Other transactions  Accumulation phase account balance	(Sum of labels <b>A</b> to <b>M</b> )  Allocated earnings or losses <b>O</b> \$  Inward rollovers and transfers <b>P</b> \$	_oss
S1 \$  Retirement phase account balance - Non CDBIS  S2 \$	Outward rollovers and transfers  Q \$  Lump Sum payments	Code
Retirement phase account balance – CDBIS  \$3 \$	R1 \$ Income stream payments R2 \$	Code
TRIS Count CLOSING ACCOUNT BA	( <b>S1</b> plus <b>S2</b> plus <b>S3</b> )	
Accumulation pha	ase value <b>X1</b> \$ ase value <b>X2</b> \$	

Outstanding limited recourse borrowing arrangement amount **Y** \$

#### Section H: Assets and liabilities 15 ASSETS Listed trusts A \$ 15a Australian managed investments Unlisted trusts **B** \$ Insurance policy C\$ Other managed investments **D** \$ 15b Australian direct investments Cash and term deposits **E**\$ Limited recourse borrowing arrangements Debt securities **F**\$ Australian residential real property Loans G \$ **J1**\$ Australian non-residential real property Listed shares **H** \$ **J2**\$ Unlisted shares | | \$ Overseas real property **J3**\$ Limited recourse J \$ borrowing arrangements Australian shares **J4**\$ Non-residential **K**\$ real property Overseas shares Residential **J5**\$ real property Collectables and personal use assets **M** \$ Other **J6**\$ Other assets **O** \$ Property count **J7** Crypto-Currency N \$ 15c Other investments 15d Overseas direct investments Overseas shares **P**\$ Overseas non-residential real property Q \$ Overseas residential real property **R** \$ Overseas managed investments **\$**\$ Other overseas assets **T** \$ TOTAL AUSTRALIAN AND OVERSEAS ASSETS U\$ (Sum of labels A to T) 15e In-house assets Did the fund have a loan to, lease to A No \$ Yes or investment in, related parties (known as in-house assets)

at the end of the income year?

#### 15f Limited recourse borrowing arrangements

If the fund had an LRBA were the LRBA borrowings from a licensed

A No Yes financial institution?

Did the members or related parties of the fund use personal guarantees or other security for the LRBA?

**B** No Yes

#### 16 LIABILITIES

Borrowings for limited recourse borrowing arrangements

V1 \$

Permissible temporary borrowings

**V2**\$

Other borrowings

**V3**\$ **V** \$ Borrowings

> Total member closing account balances **W** \$

(total of all CLOSING ACCOUNT BALANCEs from Sections F and G)

Reserve accounts

Other liabilities

TOTAL LIABILITIES Z \$

### Section I: Taxation of financial arrangements

### 17 Taxation of financial arrangements (TOFA)

Total TOFA gains **H** \$

Total TOFA losses | \$

### Section J: Other information

#### Family trust election status

If the trust or fund has made, or is making, a family trust election, write the four-digit income year specified of the election (for example, for the 2021–22 income year, write 2022).

If revoking or varying a family trust election, print  ${\bf R}$  for revoke or print  ${\bf V}$  for variation, and complete and attach the Family trust election, revocation or variation 2022.

#### Interposed entity election status

If the trust or fund has an existing election, write the earliest income year specified. If the trust or fund is making one or more elections this year, write the earliest income year being specified and complete an Interposed entity election or revocation 2022 for each election.

> If revoking an interposed entity election, print R, and complete and attach the Interposed entity election or revocation 2022.

OFFICIAL: Sensitive (when completed)

Section I	<b>&lt;</b> :	Dec	larations
-----------	---------------	-----	-----------

Penalties may be imposed for false or misleading information in addition to penalties relating to any tax shortfalls.

#### Important

Before making this declaration check to ensure that all income has been disclosed and the annual return, all attached schedules and any additional documents are true and correct in every detail. If you leave labels blank, you will have specified a zero amount or the label was not applicable to you. If you are in doubt about any aspect of the annual return, place all the facts before the ATO.

The ATO is authorised by the Taxation Administration Act 1953 to request the provision of tax file numbers (TFNs). We will use the TFN to identify the entity in our records. It is not an offence not to provide the TFN. However if you do not provide the TFN, the processing of this form may be delayed.

Taxation law authorises the ATO to collect information and disclose it to other government agencies. For information about your privacy go to ato.gov.au/privacy

#### TRUSTEE'S OR DIRECTOR'S DECLARATION:

I declare that, the current trustees and directors have authorised this annual return and it is documented as such in the SMSF's records. I have received a copy of the audit report and are aware of any matters raised therein. The information on this annual return, including any attached schedules and additional documentation is true and correct.

Authorised trustee's, dire	ctor's or public officer's signature			
		Day Day	Month /	Year
Preferred trustee or	director contact details:			
Title: Mr Mrs Mrs Mrs Mrs Mrs Mrs Mrs Mrs Mrs	fliss Ms Other			
First given name	Other given names			
Phone number Email address				
Non-individual trustee na	me (if applicable)			
ABN of non-individual tru	istee			
	Time taken to prepare and complete this annual return	Hrs		
	of Taxation, as Registrar of the Australian Business Register, may u al return to maintain the integrity of the register. For further informa			s which you
provided by the trustees	ARATION:  naged superannuation fund annual return 2022 has been prepared that the trustees have given me a declaration stating that the interest have authorized me to lodge this annual return.			

correct, and that the trustees have authorised me to lodge this annual return.

Tax agent's signature

Tax agont 3 signature										
					Date	Day	/	Month	/	Year
Tax agent's contac	t details	S								
Title: Mr Mrs	Miss	Ms	Other							
Family name										
First given name				Other given names						
Tax agent's practice										
Tax agent's phone num	nber			Reference number		Tax age	ent nu	ımber		

### Capital gains tax (CGT) schedule

2022

### When completing this form

- Print clearly, using a black or dark blue pen only.
- Do not use correction fluid or covering stickers.
- Sign next to any corrections with your **full signature** (not initials).
- Use in conjunction with company, trust, fund income tax return or the self-managed superannuation fund annual return.
- Refer to the *Guide to capital gains tax* **2022** available on our website at **ato.gov.au** for instructions on how to complete this schedule.

#### Tax file number (TFN)

We are authorised by law to request your TFN. You do not have to quote your TFN. However, if you don't it could increase the chance of delay or error in processing your form.

#### Australian business number (ABN)

#### Taxpayer's name

1 Current year ca	pital gains and	capital losses	
Shares in companies listed on an Australian securities exchange	A \$	Capital gain	Capital loss
Other shares	В\$		L \$
Units in unit trusts listed on an Australian securities exchange	C \$		M\$
Other units	D \$		N \$
Real estate situated in Australia	E \$		<b>o</b> \$
Other real estate	F \$		P \$
Amount of capital gains from a trust (including a managed fund)	G \$		
Collectables	H \$		Q \$
Other CGT assets and any other CGT events			R \$
Amount of capital gain previously deferred under transitional CGT relief for superannuation funds	<b>s</b> \$		Add the amounts at labels <b>K</b> to <b>R</b> and write the total in item <b>2</b> label <b>A – Total current year capital losses</b> .
Total current year capital gains	J \$		

2	Total current year capital losses  Total current year capital losses applied  Total prior year net capital losses applied  Total capital losses transferred in applied  (only for transfers involving a foreign bank branch or permanent establishment of a foreign financial entity)	B \$ C \$
	Total capital losses applied	E \$
		Add amounts at B, C and D.
3	Unapplied net capital losses carried forward	
	Net capital losses from collectables carried forward to later income years	A \$
	Other net capital losses carried forward to later income years	<b>B</b> \$
		Add amounts at <b>A</b> and <b>B</b> and transfer the total to label <b>V</b> – <b>Net capital losses carried forward to later income years</b> on your tax return.
4	CGT discount	
	Total CGT discount applied	A \$
5	CGT concessions for small business	
	Small business active asset reduction	A \$
	Small business retirement exemption	B \$
	Small business rollover	<b>C</b> \$
	Total small business concessions applied	<b>D</b> \$
6	Net capital gain	
-	Net capital gain	A \$
	. sa sapital gain	1J less 2E less 4A less 5D (cannot be less than zero). Transfer the amount at A to label A – Net capital gain on your tax return.

1	Earnout arrangements		
	Are you a party to an earnout arrangement? $\mathbf{A}$ Yes, as a buyer (Print $\overline{\mathcal{X}}$ in the appropriate box.)	Yes, as a seller	No
	If you are a party to more than one earnout arrangement, copy an details requested here for each additional earnout arrangement.	d attach a separate sheet to this schedule pro	viding the
	How many years does the earnout arrangement run for?	В	
	What year of that arrangement are you in?	C	
	If you are the seller, what is the total estimated capital proceeds from the earnout arrangement?	D \$	
	Amount of any capital gain or loss you made under your non-qualifying arrangement in the income year.	E \$	LOSS
	Request for amendment		
	If you received or provided a financial benefit under a look-through earn to seek an amendment to that earlier income year, complete the follow	,	d you wish
	Income year earnout right created	F	
	Amended net capital gain or capital losses carried forward	<b>G</b> \$	LOSS
8	Other CGT information required (if applicable)		CODE
	Small business 15 year exemption - exempt capital gains	A \$	/
	Capital gains disregarded by a foreign resident	В\$	
	Capital gains disregarded as a result of a scrip for scrip rollover	<b>C</b> \$	
	Capital gains disregarded as a result of an inter-company asset rollover	<b>D</b> \$	
	Capital gains disregarded by a demerging entity	E \$	

### Taxpayer's declaration



If the schedule is not lodged with the income tax return you are required to sign and date the schedule.

#### Important

Before making this declaration check to ensure that all the information required has been provided on this form and any attachments to this form, and that the information provided is true and correct in every detail. If you are in doubt about any aspect of the tax return, place all the facts before the ATO. The income tax law imposes heavy penalties for false or misleading statements.

### **Privacy**

Taxation law authorises the ATO to collect information and disclose it to other government agencies. This includes personal information of the person authorised to sign the declaration. For information about your privacy go to ato.gov.au/privacy

I declare that the information on this form is true and correct.					
Signature					
	Date Day	Montl	1 /	Year	
Contact name					

Daytime contact number (include area code)

Losses schedule

2022

Companies and trusts that do not join consolidated groups should complete and attach this schedule to their 2022 tax return. Superannuation funds should complete and attach this schedule to their 2022 tax return.

Print neatly in BLOCK LETTERS with a black or blue ballpoint pen only. Print one letter or number in each box. Do not use correction fluid or tape.

Place X in all applicable boxes.

Refer to Losses schedule instructions 2022, available on our website ato.gov.au for instructions on how to complete this schedule.

Tax file number (TFN)

Name of entity

Australian business number

### Part A - Losses carried forward to the 2022-23 income year - excludes film losses

1 Tax losses carried forward to later income years

#### Year of loss

G021-22 **B** 

2020-G1 **C** 

2019–20 **D** 

2018–19 **E** 

2017–18 **F** 

2016–17 and earlier income years

Total **U** 

Transfer the amount at U to the Tax losses carried forward to later income years label on your tax return.

2 Net capital losses carried forward to later income years

#### Year of loss

2021–22 **H** 

2020–21

2019–20 **J** 

2018–19 **K** 

2017–18 **L** 

2016–17 and earlier income years **M** 

Total V

Transfer the amount at V to the Net capital losses carried forward to later income years label on your tax return.

### Part B - Ownership and business continuity test - company and listed widely held trust only

Complete item 3 of Part B if a loss is being carried forward to later income years and the business continuity test has to be satis ied in relation to that loss.

Do not complete items 1 or 2 of Part B if, in the 2021-22 income year, no loss has been claimed as a deduction, applied against a net capital gain or, in the case of companies, losses have not been transferred in or out.

#### 1 Whether continuity of majority ownership test passed

Note: If the entity has deducted, applied, transferred in or transferred out (as applicable) in the 2021-22 income year a loss incurred in any of the listed years, print X in the Yes or No box to indicate whether the entity has satis ied the continuity of majority ownership test in respect of that loss.

2021–22	A	Yes	No
2020–21	В	Yes	No
2019–20	С	Yes	No

Year of loss

2019-20 **C** Yes 2018-19 **D** No

2017-18 **E** Yes No 2016-17 and earlier F

No

2 Amount of losses deducted/applied for which the continuity of majority ownership test is not passed but the business continuity test is satisfied - excludes film losses

Tax losses G

Net capital losses H

income vears

3 Losses carried forward for which the business continuity test must be satisfied before they can be deducted/ applied in later years - excludes film losses

Tax losses

Net capital losses

4 Do current year loss provisions apply?

Is the company required to calculate its taxable income or tax loss for the year under Subdivision 165-B or its net capital gain or net capital loss for the year under Subdivision 165-CB of the Income Tax Assessment Act

No K Yes

#### Part C - Unrealised losses - company only

Note: These questions relate to the operation of Subdivision 165-CC of ITAA 1997.

Has a changeover time occurred in relation to the company after 1.00pm by legal time in the Australian Capital Territory on 11 November 1999?

Yes No

If you printed **X** in the **No** box at **L**, do not complete **M**, **N** or **O**.

At the changeover time did the company satisfy the maximum net asset value test under section 152-15 of ITAA 1997?

Yes No

If you printed X in the No box at M, has the company determined it had an unrealised net loss at the changeover time?

No

If you printed  $\boldsymbol{X}$  in the  $\boldsymbol{Yes}$  box at  $\boldsymbol{N}$ , what was the amount of unrealised net loss calculated under section 165-115E of ITAA 1997?

### Part D - Life insurance companies

- Complying superannuation class tax losses carried forward to later income years
- Complying superannuation net capital losses carried forward to later income years

### Part E - Controlled foreign company losses

- Current year CFC losses M
  - CFC losses deducted N
- CFC losses carried forward O

### Part F - Tax losses reconciliation statement

- Balance of tax losses brought forward from the prior income year A
- ADD Uplift of tax losses of designated infrastructure project entities **B** 
  - SUBTRACT Net forgiven amount of debt C
  - ADD Tax loss incurred (if any) during current year D
  - ADD Tax loss amount from conversion of excess franking offsets
    - SUBTRACT Net exempt income | |
    - SUBTRACT Tax losses forgone **G**
    - SUBTRACT Tax losses deducted
- **SUBTRACT** Tax losses transferred out under Subdivision 170-A (only for transfers involving a foreign bank branch or a PE of a foreign financial entity)
  - Total tax losses carried forward to later income years **J**

Transfer the amount at **J** to the **Tax losses carried forward to later income years** label on your tax return.

If the schedule is not lodged with the income tax return you are required to sign and date the schedule.

#### Important

Before making this declaration check to ensure that all the information required has been provided on this form and any attachments to this form, and that the information provided is true and correct in every detail. If you are in doubt about any aspect of the tax return, place all the facts before the ATO. The income tax law imposes heavy penalties for false or misleading statements.

#### Privacy

Taxation law authorises the ATO to collect information and disclose it to other government agencies. This includes personal information of the person authorised to sign the declaration. For information about your privacy go to ato.gov.au/privacy

#### Taxpayer's declaration

I declare that the information on this form is true and correct.

Signature						
			Day	Month		Year
		Date	,	/	/	
Contact person	Dayti	me contact	number	(include a	area co	de)



Transaction Date	Transaction Source	Processed Date	Last Modified By	Transaction Type	Description	Units	Amount \$	Balance
istributions Re	eceived (23800)							
APN AREIT F	und (APN0008AU)							
10/08/2021	Bank Data Service	07/02/2023	michelle@pamilyaacco untants.com.au	Bank Statement	APNFM LTD CLRACC AREIT04111 Distrib 50		(303.42)	(303.42)
10/09/2021	Bank Data Service	07/02/2023	michelle@pamilyaacco untants.com.au	Bank Statement	APNFM LTD CLRACC AREIT04111 Distrib 50		(303.42)	(606.84)
11/10/2021	Bank Data Service	07/02/2023	michelle@pamilyaacco untants.com.au	Bank Statement	APNFM LTD CLRACC AREIT04111 Distrib 50		(303.42)	(910.26)
10/11/2021	Bank Data Service	07/02/2023	michelle@pamilyaacco untants.com.au	Bank Statement	APNFM LTD CLRACC AREIT04111 Distrib 50		(303.42)	(1,213.68)
10/12/2021	Bank Data Service	07/02/2023	michelle@pamilyaacco untants.com.au	Bank Statement	APNFM LTD CLRACC AREIT04111 Distrib 50		(303.42)	(1,517.10)
10/01/2022	Bank Data Service	07/02/2023	michelle@pamilyaacco untants.com.au	Bank Statement	APNFM LTD CLRACC AREIT04111 Distrib 50		(303.42)	(1,820.52)
10/02/2022	Bank Data Service	07/02/2023	michelle@pamilyaacco untants.com.au	Bank Statement	APNFM LTD CLRACC AREIT04111 Distrib 50		(303.42)	(2,123.94)
10/03/2022	Bank Data Service	07/02/2023	michelle@pamilyaacco untants.com.au	Bank Statement	APNFM LTD CLRACC AREIT04111 Distrib 50 [System Matched Income Data]		(303.42)	(2,427.36)
11/04/2022	Bank Data Service	07/02/2023	michelle@pamilyaacco untants.com.au	Bank Statement	APNFM LTD CLRACC AREIT04111 Distrib 50 [System Matched Income Data]		(303.42)	(2,730.78)
10/05/2022	Bank Data Service	07/02/2023	michelle@pamilyaacco untants.com.au	Bank Statement	APNFM LTD CLRACC AREIT04111 Distrib 50 [System Matched Income Data]		(303.42)	(3,034.20)
10/06/2022	Bank Data Service	07/02/2023	michelle@pamilyaacco untants.com.au	Bank Statement	APNFM LTD CLRACC AREIT04111 Distrib 50		(303.42)	(3,337.62)
30/06/2022	michelle@pamilyaacco untants.com.au	07/02/2023	michelle@pamilyaacco untants.com.au	General Journal	APN0008AU Year End Accrual		(303.42)	(3,641.04)
30/06/2022	michelle@pamilyaacco untants.com.au	07/02/2023		General Journal	APN0008AU - APN AREIT Fund - Generate Tax Data - 30/06/2022		0.00	(3,641.04)
							(3,641.04)	(3,641.04)
Hyperion Sma	all Growth Companies Fd (	(BNT0101AU3)						
30/06/2022	michelle@pamilyaacco untants.com.au	07/02/2023	michelle@pamilyaacco untants.com.au	General Journal	BNT0101AU3 Year End Accrual		(4,773.10)	(4,773.10)
30/06/2022	michelle@pamilyaacco untants.com.au	07/02/2023		General Journal	BNT0101AU3 - Hyperion Small Growth Companies Fd - Generate Tax Data - 30/06/2022		0.00	(4,773.10)
							(4,773.10)	(4,773.10)



Transaction Date	Transaction Source	Processed Date	Last Modified By	Transaction Type	Description	Units	Amount \$	Balance \$
10/08/2021	Bank Data Service	07/02/2023	michelle@pamilyaacco untants.com.au	Bank Statement	FPSL DISTRIBUTIO FPL DI 400216884 50		(125.45)	(125.45)
08/09/2021	Bank Data Service	07/02/2023	michelle@pamilyaacco untants.com.au	Bank Statement	FPSL DISTRIBUTIO FPL DI 400216884 50		(124.83)	(250.28)
13/10/2021	Bank Data Service	07/02/2023	michelle@pamilyaacco untants.com.au	Bank Statement	FPSL DISTRIBUTIO FPL DI 400216884 50		(124.98)	(375.26)
08/11/2021	Bank Data Service	07/02/2023	michelle@pamilyaacco untants.com.au	Bank Statement	FPSL DISTRIBUTIO FPL DI 400216884 50		(125.30)	(500.56)
08/12/2021	Bank Data Service	07/02/2023	michelle@pamilyaacco untants.com.au	Bank Statement	FPSL DISTRIBUTIO FPL DI 400216884 50		(125.17)	(625.73)
11/01/2022	Bank Data Service	07/02/2023	michelle@pamilyaacco untants.com.au	Bank Statement	FPSL DISTRIBUTIO FPL DI 400216884 50		(124.60)	(750.33)
08/02/2022	Bank Data Service	07/02/2023	michelle@pamilyaacco untants.com.au	Bank Statement	FPSL DISTRIBUTIO FPL DI 400216884 50		(125.15)	(875.48)
08/03/2022	Bank Data Service	07/02/2023	michelle@pamilyaacco untants.com.au	Bank Statement	FPSL DISTRIBUTIO FPL DI 400216884 50		(125.68)	(1,001.16)
12/04/2022	Bank Data Service	07/02/2023	michelle@pamilyaacco untants.com.au	Bank Statement	FPSL DISTRIBUTIO FPL DI 400216884 50		(125.45)	(1,126.61)
09/05/2022	Bank Data Service	07/02/2023	michelle@pamilyaacco untants.com.au	Bank Statement	FPSL DISTRIBUTIO FPL DI 400216884 50		(126.24)	(1,252.85)
08/06/2022	Bank Data Service	07/02/2023	michelle@pamilyaacco untants.com.au	Bank Statement	FPSL DISTRIBUTIO FPL DI 400216884 50		(125.56)	(1,378.41)
30/06/2022	michelle@pamilyaacco untants.com.au	07/02/2023	michelle@pamilyaacco untants.com.au	General Journal	CSA0038AU12 Year End Accrual		(189.21)	(1,567.62)
30/06/2022	michelle@pamilyaacco untants.com.au	07/02/2023		General Journal	CSA0038AU12 - Bentham Global Income Fund - Custom Tax Data - 30/06/2022		0.00	(1,567.62)
							(1,567.62)	(1,567.62)
PIMCO Aust E	Bond Fd -Ws Class (ETL0	<u>015AU9)</u>						
05/10/2021	Bank Data Service	07/02/2023	michelle@pamilyaacco untants.com.au	Bank Statement	PIMCO Funds 300130143 DVND 56		(146.94)	(146.94)
30/06/2022	michelle@pamilyaacco untants.com.au	07/02/2023	michelle@pamilyaacco untants.com.au	General Journal	ETL0015AU9 Year End Accrual		(178.45)	(325.39)
30/06/2022	michelle@pamilyaacco untants.com.au	07/02/2023		General Journal	ETL0015AU9 - PIMCO Aust Bond Fd -Ws Class - Custom Tax Data - 30/06/2022		0.00	(325.39)
							(325.39)	(325.39)
PIMCO Globa	ll Bond Fd - Ws Class (ET	<u>L0018AU12)</u>						
05/10/2021	Bank Data Service	07/02/2023	michelle@pamilyaacco untants.com.au	Bank Statement	PIMCO Funds 300130143 DVND 56		(183.19)	(183.19)
06/01/2022	Bank Data Service	07/02/2023	michelle@pamilyaac	Bank Statement	PIMCO Funds 300130143 DVND 56		(47.35)	(230.54)



Transaction Date	Transaction Source	Processed Date	Last Modified By	Transaction Type	Description	Units	Amount \$	Balance
			countants.com.au					
30/06/2022	michelle@pamilyaacco untants.com.au	07/02/2023	michelle@pamilyaacco untants.com.au	General Journal	ETL0018AU12 Year End Accrual		(255.03)	(485.57)
30/06/2022	michelle@pamilyaacco untants.com.au	07/02/2023		General Journal	ETL0018AU12 - PIMCO Global Bond Fd - Ws Class - Generate Tax Data - 30/06/2022		0.00	(485.57)
Fidality Assat F	auitica Fund (FID0009ALI	<b>1</b> E\					(485.57)	(485.57)
Fidelity Aust E	quities Fund (FID0008AU	15)						
11/10/2021	Bank Data Service	07/02/2023	michelle@pamilyaacco untants.com.au	Bank Statement	FIL RESPONSIBLE FIL0004597698 50		(71.00)	(71.00)
11/01/2022	Bank Data Service	07/02/2023	michelle@pamilyaacco untants.com.au	Bank Statement	FIL RESPONSIBLE FIL0004778726 50		(1,789.59)	(1,860.59)
08/04/2022	Bank Data Service	07/02/2023	michelle@pamilyaacco untants.com.au	Bank Statement	FIL RESPONSIBLE FIL0004876139 50 [System Matched Income Data]		(1,566.01)	(3,426.60)
30/06/2022	michelle@pamilyaacco untants.com.au	07/02/2023	michelle@pamilyaacco untants.com.au	General Journal	FID0008AU15 Year End Accrual		(10,928.16)	(14,354.76)
30/06/2022	michelle@pamilyaacco untants.com.au	07/02/2023		General Journal	FID0008AU15 - Fidelity Aust Equities Fund - Generate Tax Data - 30/06/2022		0.00	(14,354.76)
Franklin Gloha	ıl Growth Fund-Cl W (FRT	-0009A1112)					(14,354.76)	(14,354.76)
	•	<i>,</i>	' ab alla 🔘'b	0	EDT0000ALMO Va an Fard Assertal		(400.04)	(400.04)
30/06/2022	michelle@pamilyaacco untants.com.au	07/02/2023	michelle@pamilyaacco untants.com.au	General Journal	FRT0009AU12 Year End Accrual		(126.24)	(126.24)
30/06/2022	michelle@pamilyaacco untants.com.au	07/02/2023		General Journal	FRT0009AU12 - Franklin Global Growth Fund-Cl W - Custom Tax Data - 30/06/2022		0.00	(126.24)
							(126.24)	(126.24)
<u>Greencape Hi</u>	gh Conviction Fund (HOW	<u>/0035AU13)</u>						
13/10/2021	Bank Data Service	07/02/2023	michelle@pamilyaacco untants.com.au	Bank Statement	FPL DISTRIBUTION FPL DI 400276557 50		(1,147.56)	(1,147.56)
13/01/2022	Bank Data Service	07/02/2023	michelle@pamilyaacco untants.com.au	Bank Statement	FPL DISTRIBUTION FPL DI 400276557 50		(415.90)	(1,563.46)
12/04/2022	Bank Data Service	07/02/2023	michelle@pamilyaacco untants.com.au	Bank Statement	FPL DISTRIBUTION FPL DI 400276557 50		(595.20)	(2,158.66)
30/06/2022	michelle@pamilyaacco untants.com.au	07/02/2023	michelle@pamilyaacco untants.com.au	General Journal	HOW0035AU13 Year End Accrual		(10,762.52)	(12,921.18)
30/06/2022	michelle@pamilyaacco untants.com.au	07/02/2023		General Journal	HOW0035AU13 - Greencape High Conviction Fund - Custom Tax Data - 30/06/2022		0.00	(12,921.18)
							(12,921.18)	(12,921.18)
Ardea Real Ou	utcome Fund (HOW0098A	(U14)						



Transaction Date	Transaction Source	Processed Date	Last Modified By	Transaction Type	Description	Units	Amount \$	Balance \$
13/10/2021	Bank Data Service	07/02/2023	michelle@pamilyaacco untants.com.au	Bank Statement	FPL DISTRIBUTION FPL DI 400334240 50		(236.80)	(236.80)
12/01/2022	Bank Data Service	07/02/2023	michelle@pamilyaacco untants.com.au	Bank Statement	FPL DISTRIBUTION FPL DI 400334240 50		(143.43)	(380.23)
12/04/2022	Bank Data Service	07/02/2023	michelle@pamilyaacco untants.com.au	Bank Statement	FPL DISTRIBUTION FPL DI 400334240 50		(142.03)	(522.26)
30/06/2022	michelle@pamilyaacco untants.com.au	07/02/2023	michelle@pamilyaacco untants.com.au	General Journal	HOW0098AU14 Year End Accrual		(1,780.44)	(2,302.70)
30/06/2022	michelle@pamilyaacco untants.com.au	07/02/2023		General Journal	HOW0098AU14 - Ardea Real Outcome Fund - Generate Tax Data - 30/06/2022		0.00	(2,302.70)
							(2,302.70)	(2,302.70)
Janus Henders	son Aust Fixed Interest (IC	<u>OF0046AU12)</u>						
08/10/2021	Bank Data Service	07/02/2023	michelle@pamilyaacco untants.com.au	Bank Statement	Janus Henderson 200084077 DVND 56		(51.21)	(51.21)
30/06/2022	michelle@pamilyaacco untants.com.au	07/02/2023		General Journal	IOF0046AU12 - Janus Henderson Aust Fixed Interest - Custom Tax Data - 30/06/2022		0.00	(51.21)
							(51.21)	(51.21)
Lazard Global	Listed Infrastructure (LAZ	<u>20014AU13)</u>						
06/10/2021	Bank Data Service	07/02/2023	michelle@pamilyaacco untants.com.au	Bank Statement	LAZARD DD025 DOSULLIVA-00 50		(1,176.31)	(1,176.31)
10/01/2022	Bank Data Service	07/02/2023	michelle@pamilyaacco untants.com.au	Bank Statement	LAZARD DD025 DOSULLIVA-00 50 [System Matched Income Data]		(173.46)	(1,349.77)
07/04/2022	Bank Data Service	07/02/2023	michelle@pamilyaacco untants.com.au	Bank Statement	LAZARD DD025 DOSULLIVA-00 50		(210.00)	(1,559.77)
30/06/2022	michelle@pamilyaacco untants.com.au	07/02/2023	michelle@pamilyaacco untants.com.au	General Journal	LAZ0014AU13 Year End Accrual		(3,789.20)	(5,348.97)
30/06/2022	michelle@pamilyaacco untants.com.au	07/02/2023		General Journal	LAZ0014AU13 - Lazard Global Listed Infrastructure - Custom Tax Data - 30/06/2022		0.00	(5,348.97)
							(5,348.97)	(5,348.97)
IFP Global Fra	nchise Fund (MAQ0404A	<u>(U3)</u>						
30/06/2022	michelle@pamilyaacco untants.com.au	07/02/2023	michelle@pamilyaacco untants.com.au	General Journal	MAQ0404AU3 Year End Accrual		(13,042.94)	(13,042.94)
30/06/2022	michelle@pamilyaacco untants.com.au	07/02/2023		General Journal	MAQ0404AU3 - IFP Global Franchise Fund - Generate Tax Data - 30/06/2022		0.00	(13,042.94)
							(13,042.94)	(13,042.94)
Arrowstreet Gl	ob Equity Fund (MAQ046	64AU2)						



Transaction Date	Transaction Source	Processed Date	Last Modified By	Transaction Type	Description	Units	Amount \$	Balance \$
12/01/2022	Bank Data Service	07/02/2023	michelle@pamilyaacco untants.com.au	Bank Statement	MIML 1 87757 14656 50		(189.40)	(189.40)
30/06/2022	michelle@pamilyaacco untants.com.au	07/02/2023	michelle@pamilyaacco untants.com.au	General Journal	MAQ0464AU2 Year End Accrual		(2,401.74)	(2,591.14)
30/06/2022	michelle@pamilyaacco untants.com.au	07/02/2023		General Journal	MAQ0464AU2 - Arrowstreet Glob Equity Fund - Generate Tax Data - 30/06/2022		0.00	(2,591.14)
Magallan Glob	221 Ed (MCE0001 ALI3)						(2,591.14)	(2,591.14)
-	oal Fd (MGE0001AU3)							
19/01/2022	Bank Data Service	07/02/2023	michelle@pamilyaacco untants.com.au	Bank Statement	MAGELLAN MAGELLAN0002669291 50 [System Matched Income Data]		(2,112.75)	(2,112.75)
30/06/2022	michelle@pamilyaacco untants.com.au	07/02/2023		General Journal	MGE0001AU3 - Magellan Global Fd - Generate Tax Data - 30/06/2022		0.00	(2,112.75)
							(2,112.75)	(2,112.75)
Resolution Ca	p Glbl Prop Sec Fund (Wi	HT0015AU26)						
15/10/2021	Bank Data Service	07/02/2023	michelle@pamilyaacco untants.com.au	Bank Statement	PINNACLE FUND SE Distribution WHT00 50 [System Matched Income Data]		(320.33)	(320.33)
17/01/2022	Bank Data Service	07/02/2023	michelle@pamilyaacco untants.com.au	Bank Statement	PINNACLE FUND SE Distribution WHT00 50		(217.96)	(538.29)
14/04/2022	Bank Data Service	07/02/2023	michelle@pamilyaacco untants.com.au	Bank Statement	RESCAP RED/DIST REF: 2359188 50		(187.96)	(726.25)
30/06/2022	michelle@pamilyaacco untants.com.au	07/02/2023	michelle@pamilyaacco untants.com.au	General Journal	WHT0015AU26 Year End Accrual		(1,553.31)	(2,279.56)
30/06/2022	michelle@pamilyaacco untants.com.au	07/02/2023		General Journal	WHT0015AU26 - Resolution Cap Glbl Prop Sec Fund - Custom Tax Data - 30/06/2022		0.00	(2,279.56)
							(2,279.56)	(2,279.56)
Plato Aust Sha	ares Income Fund CI A (W	/HT0039AU14)						
07/10/2021	Bank Data Service	07/02/2023	michelle@pamilyaacco untants.com.au	Bank Statement	PINNACLE FUND SE Distribution WHT00 50		(2,938.10)	(2,938.10)
11/01/2022	Bank Data Service	07/02/2023	michelle@pamilyaacco untants.com.au	Bank Statement	PINNACLE FUND SE Distribution WHT00 50		(1,725.33)	(4,663.43)
08/04/2022	Bank Data Service	07/02/2023	michelle@pamilyaacco untants.com.au	Bank Statement	PINNACLE FUND SE Distribution WHT00 50 [System Matched Income Data]		(3,093.44)	(7,756.87)
30/06/2022	michelle@pamilyaacco untants.com.au	07/02/2023	michelle@pamilyaacco untants.com.au	General Journal	WHT0039AU14 Year End Accrual		(2,913.52)	(10,670.39)
30/06/2022	michelle@pamilyaacco	07/02/2023		General Journal	WHT0039AU14 - Plato Aust Shares Income Fund		0.00	(10,670.39)
	untants.com.au				CI A - Custom Tax Data - 30/06/2022		(10,670.39)	(10,670.39)

### O'SULLIVAN FAMILY SUPERANNUATION FUND

### **General Ledger - Audit View**



Transaction Date	Transaction Source	Processed Date	Last Modified By	Transaction Type	Description	Units	Amount \$	Balance \$
ividends Rece	ived (23900)							
BHP Group Li	mited (BHP.AX)							
21/09/2021	Bank Data Service	09/11/2022	j.catacutan@connectu saccountants.com.au	Bank Statement	BHP GROUP DIV AF384/00862254 DVND 56 [System Matched Income Data]		(494.18)	(494.18)
28/03/2022	Bank Data Service	09/11/2022	j.catacutan@connectu saccountants.com.au	Bank Statement	BHP GROUP DIV Al385/00160801 DVND 56 [System Matched Income Data]		(378.66)	(872.84)
							(872.84)	(872.84)
Suncorp Grou	p Limited (SUN.AX)							
22/09/2021	Bank Data Service	07/02/2023	michelle@pamilyaacco untants.com.au	Bank Statement	SUN FNL&SPC DIV 001263013549 DVND 56		(272.64)	(272.64)
01/04/2022	Bank Data Service	07/02/2023	michelle@pamilyaacco untants.com.au	Bank Statement	SUN INTERIM DIV 001271675452 DVND 56		(130.64)	(403.28)
							(403.28)	(403.28)
<u>hanges in Mar</u>	ket Values of Investmen	<u>its (24700)</u>						
Changes in M	arket Values of Investmer	nts (24700)						
01/07/2021	slow@bglcorp.com.au	08/02/2023		General Journal	(APN0008AU)		4,829.84	4,829.84
01/07/2021	michelle@pamilyaacco untants.com.au	31/05/2023		General Journal	Suncorp shares were restructured in October 2019 but the capital reduction was posted to the cost base with no reduction in share number, incorrectly. There was a conversion of 0.971 of the shares owned, which meant 16 shares reducted (SUN.AX)		147.04	4,976.88
01/07/2021	SYSTEM	31/05/2023		System Journal	Unrealised Gain writeback as at 01/07/2021 (SUN.AX)		30.26	5,007.14
26/07/2021	Michelle Gargar	07/02/2023		System Journal	Revaluation - 26/07/2021 @ \$1.199100 (Exit) - 38,446.400000 Units on hand (MAQ0464AU)		(1,318.71)	3,688.43
26/07/2021	Michelle Gargar	07/02/2023		System Journal	Revaluation - 26/07/2021 @ \$1.025900 (Exit) - 24,495.394800 Units on hand (IOF0046AU)		1,134.13	4,822.56
26/07/2021	Michelle Gargar	07/02/2023		System Journal	Revaluation - 26/07/2021 @ \$0.949300 (Exit) - 31,529.164500 Units on hand (HOW0098AU)		(81.98)	4,740.58



Balance \$	Amount \$	Units	Description	Transaction Type	Last Modified By	Processed Date	Transaction Source	Transaction Date
2,858.11	(1,882.47)		Revaluation - 26/07/2021 @ \$1.679200 (Exit) - 73,248.041600 Units on hand (HOW0035AU)	System Journal		07/02/2023	Michelle Gargar	26/07/2021
(441.64)	(3,299.75)		Revaluation - 26/07/2021 @ \$2.514600 (Exit) - 43,417.770000 Units on hand (MAQ0404AU)	System Journal		07/02/2023	Michelle Gargar	26/07/2021
(1,049.52)	(607.88)		Revaluation - 26/07/2021 @ \$51.910000 (System Price) - 182.000000 Units on hand (BHP.AX)	System Journal		07/02/2023	Michelle Gargar	26/07/2021
(5,569.15)	(4,519.63)		Revaluation - 26/07/2021 @ \$2.796700 (Exit) - 41,426.506800 Units on hand (MGE0001AU)	System Journal		07/02/2023	Michelle Gargar	26/07/2021
(7,112.95)	(1,543.80)		Revaluation - 26/07/2021 @ \$39.614400 (Exit) - 2,648.480000 Units on hand (FID0008AU)	System Journal		07/02/2023	Michelle Gargar	26/07/2021
(10,088.95)	(2,976.00)		Revaluation - 26/07/2021 @ \$2.518900 (Exit) - 30,554.360000 Units on hand (FRT0009AU)	System Journal		07/02/2023	Michelle Gargar	26/07/2021
(10,110.25)	(21.30)		Revaluation - 26/07/2021 @ \$2.340000 (Exit) - 16,385.380000 Units on hand (RFA0819AU)	System Journal		07/02/2023	Michelle Gargar	26/07/2021
(10,482.54)	(372.29)		Revaluation - 26/07/2021 @ \$1.353800 (Exit) - 48,986.262000 Units on hand (LAZ0014AU)	System Journal		07/02/2023	Michelle Gargar	26/07/2021
(11,858.24)	(1,375.70)		Revaluation - 26/07/2021 @ \$1.332400 (Exit) - 76,005.817900 Units on hand (WHT0039AU)	System Journal		07/02/2023	Michelle Gargar	26/07/2021
(11,020.62)	837.62		Revaluation - 26/07/2021 @ \$1.516000 (Exit) - 43,625.990000 Units on hand (APN0008AU)	System Journal		07/02/2023	Michelle Gargar	26/07/2021
(11,189.98)	(169.36)		Revaluation - 26/07/2021 @ \$11.400000 (System Price) - 584.000000 Units on hand (SUN.AX)	System Journal		07/02/2023	Michelle Gargar	26/07/2021
(11,113.49)	76.49		Revaluation - 26/07/2021 @ \$1.048200 (Exit) - 47,800.958100 Units on hand (CSA0038AU)	System Journal		07/02/2023	Michelle Gargar	26/07/2021
(11,971.47)	(857.98)		Revaluation - 26/07/2021 @ \$1.010100 (Exit) - 54,647.822600 Units on hand (ETL0015AU)	System Journal		07/02/2023	Michelle Gargar	26/07/2021
(14,926.75)	(2,955.28)		Revaluation - 26/07/2021 @ \$1.930600 (Exit) - 40,044.356800 Units on hand (WHT0015AU)	System Journal		07/02/2023	Michelle Gargar	26/07/2021



Transaction Date	Transaction Source	Processed Date	Last Modified By	Transaction Type	Description	Units	Amount \$	Balance \$
26/07/2021	Michelle Gargar	07/02/2023		System Journal	Revaluation - 30/06/2020 @ \$0.056000 (Net Asset Value) - 28,721.950000 Units on hand (LMI0004AU)		(459.55)	(15,386.30)
26/07/2021	Michelle Gargar	07/02/2023		System Journal	Revaluation - 26/07/2021 @ \$5.396100 (Exit) - 13,342.940300 Units on hand (BNT0101AU)		434.98	(14,951.32)
26/07/2021	Michelle Gargar	07/02/2023		System Journal	Revaluation - 26/07/2021 @ \$1.006100 (Exit) - 95,290.077700 Units on hand (ETL0018AU)		(733.74)	(15,685.06)
26/07/2021	Michelle Gargar	31/05/2023		System Journal	Revaluation - 26/07/2021 @ \$11.400000 (System Price) - 568.000000 Units on hand (SUN.AX)		5.10	(15,679.96)
27/07/2021	Michelle Gargar	31/05/2023		System Journal	Revaluation - 27/07/2021 @ \$1.025000 (Exit) - 24,495.394800 Units on hand (IOF0046AU)		22.05	(15,657.91)
27/07/2021	Michelle Gargar	31/05/2023		System Journal	Revaluation - 27/07/2021 @ \$0.949200 (Exit) - 31,529.164500 Units on hand (HOW0098AU)		3.16	(15,654.75)
27/07/2021	Michelle Gargar	31/05/2023		System Journal	Revaluation - 27/07/2021 @ \$1.684500 (Exit) - 73,248.041600 Units on hand (HOW0035AU)		(388.22)	(16,042.97)
27/07/2021	Michelle Gargar	31/05/2023		System Journal	Revaluation - 27/07/2021 @ \$2.508600 (Exit) - 43,417.770000 Units on hand (MAQ0404AU)		260.50	(15,782.47)
27/07/2021	Michelle Gargar	31/05/2023		System Journal	Revaluation - 27/07/2021 @ \$53.360000 (System Price) - 182.000000 Units on hand (BHP.AX)		(263.90)	(16,046.37)
27/07/2021	Michelle Gargar	31/05/2023		System Journal	Revaluation - 27/07/2021 @ \$2.782700 (Exit) - 41,426.506800 Units on hand (MGE0001AU)		579.97	(15,466.40)
27/07/2021	Michelle Gargar	31/05/2023		System Journal	Revaluation - 27/07/2021 @ \$39.851400 (Exit) - 2,648.480000 Units on hand (FID0008AU)		(627.69)	(16,094.09)
27/07/2021	Michelle Gargar	31/05/2023		System Journal	Revaluation - 27/07/2021 @ \$2.512600 (Exit) - 30,554.360000 Units on hand (FRT0009AU)		192.50	(15,901.59)
27/07/2021	Michelle Gargar	31/05/2023		System Journal	Revaluation - 27/07/2021 @ \$2.333700 (Exit) - 16,385.380000 Units on hand (RFA0819AU)		103.23	(15,798.36)
27/07/2021	Michelle Gargar	31/05/2023		System Journal	Revaluation - 27/07/2021 @ \$1.357100 (Exit) - 48,986.262000 Units on hand (LAZ0014AU)		(161.66)	(15,960.02)



Transaction Date	Transaction Source	Processed Date	Last Modified By	Transaction Type	Description	Units	Amount \$	Balance \$
27/07/2021	Michelle Gargar	31/05/2023		System Journal	Revaluation - 27/07/2021 @ \$1.342700 (Exit) - 76,005.817900 Units on hand (WHT0039AU)		(782.86)	(16,742.88)
27/07/2021	Michelle Gargar	31/05/2023		System Journal	Revaluation - 27/07/2021 @ \$1.516100 (Exit) - 43,625.990000 Units on hand (APN0008AU)		(4.36)	(16,747.24)
27/07/2021	Michelle Gargar	31/05/2023		System Journal	Revaluation - 27/07/2021 @ \$11.520000 (System Price) - 568.000000 Units on hand (SUN.AX)		(68.16)	(16,815.40)
27/07/2021	Michelle Gargar	31/05/2023		System Journal	Revaluation - 27/07/2021 @ \$1.046800 (Exit) - 47,800.958100 Units on hand (CSA0038AU)		66.92	(16,748.48)
27/07/2021	Michelle Gargar	31/05/2023		System Journal	Revaluation - 27/07/2021 @ \$1.008700 (Exit) - 54,647.822600 Units on hand (ETL0015AU)		76.51	(16,671.97)
27/07/2021	Michelle Gargar	31/05/2023		System Journal	Revaluation - 27/07/2021 @ \$1.940800 (Exit) - 40,044.356800 Units on hand (WHT0015AU)		(408.45)	(17,080.42)
27/07/2021	Michelle Gargar	31/05/2023		System Journal	Revaluation - 27/07/2021 @ \$5.382200 (Exit) - 13,342.940300 Units on hand (BNT0101AU)		185.47	(16,894.95)
27/07/2021	Michelle Gargar	31/05/2023		System Journal	Revaluation - 27/07/2021 @ \$1.007100 (Exit) - 95,290.077700 Units on hand (ETL0018AU)		(95.29)	(16,990.24)
21/09/2021	Bank Data Service	07/02/2023	michelle@pamilyaacco	Bank Statement	pendal pendal000002557209 50 (RFA0819AU)		(588.22)	(17,578.46)
21/09/2021	SYSTEM	07/02/2023	untants.com.au	System Journal	Unrealised Gain writeback as at 21/09/2021 (RFA0819AU)		(1,679.51)	(19,257.97)
31/05/2022	j.catacutan@connectus accountants.com.au	s 09/11/2022	j.catacutan@connectu saccountants.com.au	System Journal	Revaluation - 27/05/2022 @ \$0.904800 (Exit) - 24,495.394800 Units on hand (IOF0046AU)		4,100.53	(15,157.44)
31/05/2022	j.catacutan@connectus accountants.com.au	s 09/11/2022	j.catacutan@connectu saccountants.com.au	System Journal	Revaluation - 27/05/2022 @ \$1.621800 (Exit) - 73,248.041600 Units on hand (HOW0035AU)		2,321.97	(12,835.47)
31/05/2022	j.catacutan@connectus accountants.com.au	s 09/11/2022	j.catacutan@connectu saccountants.com.au	System Journal	Revaluation - 27/05/2022 @ \$3.944000 (Exit) - 13,342.940300 Units on hand (BNT0101AU)		19,810.26	6,974.79
31/05/2022	j.catacutan@connect	09/11/2022	j.catacutan@connect	System Journal	Revaluation - 27/05/2022 @ \$1.475700 (Exit) - 48,986.262000 Units on hand		(6,343.72)	631.07



Balance \$	Amount \$	Units	Description	Transaction Type	Last Modified By	Processed Date	Transaction Source	Transaction Date
			(LAZ0014AU)		usaccountants.com.au		usaccountants.com.au	
(3,610.85)	(4,241.92)		Revaluation - 27/05/2022 @ \$2.536300 (Exit) - 43,417.770000 Units on hand (MAQ0404AU)	System Journal	j.catacutan@connectu saccountants.com.au	09/11/2022	j.catacutan@connectus accountants.com.au	31/05/2022
8,125.08	11,735.93		Revaluation - 27/05/2022 @ \$2.037400 (Exit) - 30,554.360000 Units on hand (FRT0009AU)	System Journal	j.catacutan@connectu saccountants.com.au	09/11/2022	j.catacutan@connectus accountants.com.au	31/05/2022
19,335.09	11,210.01		Revaluation - 27/05/2022 @ \$2.417000 (Exit) - 41,426.506800 Units on hand (MGE0001AU)	System Journal	j.catacutan@connectu saccountants.com.au	09/11/2022	j.catacutan@connectus accountants.com.au	31/05/2022
23,693.33	4,358.24		Revaluation - 27/05/2022 @ \$1.435300 (Exit) - 43,625.990000 Units on hand (APN0008AU)	System Journal	j.catacutan@connectu saccountants.com.au	09/11/2022	j.catacutan@connectus accountants.com.au	31/05/2022
28,977.77	5,284.44		Revaluation - 27/05/2022 @ \$0.897700 (Exit) - 54,647.822600 Units on hand (ETL0015AU)	System Journal	j.catacutan@connectu saccountants.com.au	09/11/2022	j.catacutan@connectus accountants.com.au	31/05/2022
36,620.03	7,642.26		Revaluation - 27/05/2022 @ \$0.918200 (Exit) - 95,290.077700 Units on hand (ETL0018AU)	System Journal	j.catacutan@connectu saccountants.com.au	09/11/2022	j.catacutan@connectus accountants.com.au	31/05/2022
37,286.15	666.12		Revaluation - 30/05/2022 @ \$44.910000 (System Price) - 182.000000 Units on hand (BHP.AX)	System Journal	j.catacutan@connectu saccountants.com.au	09/11/2022	j.catacutan@connectus accountants.com.au	31/05/2022
36,696.31	(589.84)		Revaluation - 30/05/2022 @ \$12.120000 (System Price) - 584.000000 Units on hand (SUN.AX)	System Journal	j.catacutan@connectu saccountants.com.au	09/11/2022	j.catacutan@connectus accountants.com.au	31/05/2022
37,673.71	977.40		Revaluation - 27/05/2022 @ \$0.915700 (Exit) - 31,529.164500 Units on hand (HOW0098AU)	System Journal	j.catacutan@connectu saccountants.com.au	09/11/2022	j.catacutan@connectus accountants.com.au	31/05/2022
40,944.23	3,270.52		Revaluation - 27/05/2022 @ \$2.139100 (Exit) - 16,385.380000 Units on hand (RFA0819AU)	System Journal	j.catacutan@connectu saccountants.com.au	09/11/2022	j.catacutan@connectus accountants.com.au	31/05/2022



Transaction Date	Transaction Source	Processed Date	Last Modified By	Transaction Type	Description	Units	Amount \$	Balance \$
31/05/2022	j.catacutan@connectus accountants.com.au	09/11/2022	j.catacutan@connectu saccountants.com.au	System Journal	Revaluation - 27/05/2022 @ \$1.223100 (Exit) - 76,005.817900 Units on hand (WHT0039AU)		6,931.73	47,875.96
31/05/2022	j.catacutan@connectus accountants.com.au	09/11/2022	j.catacutan@connectu saccountants.com.au	System Journal	Revaluation - 27/05/2022 @ \$1.861100 (Exit) - 40,044.356800 Units on hand (WHT0015AU)		(172.19)	47,703.77
31/05/2022	j.catacutan@connectus accountants.com.au	09/11/2022	j.catacutan@connectu saccountants.com.au	System Journal	Revaluation - 27/05/2022 @ \$1.166200 (Exit) - 38,446.400000 Units on hand (MAQ0464AU)		(53.82)	47,649.95
31/05/2022	j.catacutan@connectus accountants.com.au	09/11/2022	j.catacutan@connectu saccountants.com.au	System Journal	Revaluation - 31/12/2021 @ \$0.032000 (Net Asset Value) - 28,721.950000 Units on hand (LMI0004AU)		229.78	47,879.73
31/05/2022	j.catacutan@connectus accountants.com.au	09/11/2022	j.catacutan@connectu saccountants.com.au	System Journal	Revaluation - 26/05/2022 @ \$1.038400 (Exit) - 47,800.958100 Units on hand (CSA0038AU)		544.94	48,424.67
31/05/2022	j.catacutan@connectus accountants.com.au	09/11/2022	j.catacutan@connectu saccountants.com.au	System Journal	Revaluation - 27/05/2022 @ \$39.365000 (Exit) - 2,648.480000 Units on hand (FID0008AU)		(883.27)	47,541.40
06/06/2022	Bank Data Service	07/02/2023	michelle@pamilyaacco untants.com.au	Bank Statement	MAGELLAN MAGELLAN0002994601 50 (Auto reprocessed due to distribution entered / deleted on 30/06/2022) (MGE0001AU)	,	(6,303.29)	41,238.11
06/06/2022	SYSTEM	07/02/2023		System Journal	Unrealised Gain writeback as at 06/06/2022 (MGE0001AU)		7,380.38	48,618.49
30/06/2022	j.catacutan@connectus accountants.com.au	09/11/2022	j.catacutan@connectu saccountants.com.au	System Journal	Revaluation - 28/06/2022 @ \$0.874800 (Exit) - 24,495.394800 Units on hand (IOF0046AU)		734.86	49,353.35
30/06/2022	j.catacutan@connectus accountants.com.au	09/11/2022	j.catacutan@connectu saccountants.com.au	System Journal	Revaluation - 28/06/2022 @ \$1.536500 (Exit) - 73,248.041600 Units on hand (HOW0035AU)		6,248.05	55,601.40
30/06/2022	j.catacutan@connectus accountants.com.au	09/11/2022	j.catacutan@connectu saccountants.com.au	System Journal	Revaluation - 28/06/2022 @ \$3.868900 (Exit) - 13,342.940300 Units on hand (BNT0101AU)		1,002.06	56,603.46
30/06/2022	j.	09/11/2022	j.	System Journal	Revaluation - 28/06/2022 @ \$1.415900		2,929.38	59,532.84



Transaction Date	Transaction Source	Processed Date	Last Modified By	Transaction Type	Description	Units	Amount \$	Balance \$
	catacutan@connectusa ccountants.com.au		catacutan@connectus accountants.com.au		(Exit) - 48,986.262000 Units on hand (LAZ0014AU)			
30/06/2022	j.catacutan@connectus accountants.com.au	09/11/2022	j.catacutan@connectu saccountants.com.au	System Journal	Revaluation - 28/06/2022 @ \$2.467400 (Exit) - 43,417.770000 Units on hand (MAQ0404AU)		2,991.48	62,524.32
30/06/2022	j.catacutan@connectus accountants.com.au	09/11/2022	j.catacutan@connectu saccountants.com.au	System Journal	Revaluation - 28/06/2022 @ \$1.982300 (Exit) - 30,554.360000 Units on hand (FRT0009AU)		1,683.54	64,207.86
30/06/2022	j.catacutan@connectus accountants.com.au	09/11/2022	j.catacutan@connectu saccountants.com.au	System Journal	Revaluation - 28/06/2022 @ \$2.332900 (Exit) - 41,426.506800 Units on hand (MGE0001AU)		3,483.97	67,691.83
30/06/2022	j.catacutan@connectus accountants.com.au	09/11/2022	j.catacutan@connectu saccountants.com.au	System Journal	Revaluation - 28/06/2022 @ \$1.360800 (Exit) - 43,625.990000 Units on hand (APN0008AU)		3,250.13	70,941.96
30/06/2022	j.catacutan@connectus accountants.com.au	09/11/2022	j.catacutan@connectu saccountants.com.au	System Journal	Revaluation - 28/06/2022 @ \$0.873600 (Exit) - 54,647.822600 Units on hand (ETL0015AU)		1,317.01	72,258.97
30/06/2022	j.catacutan@connectus accountants.com.au	09/11/2022	j.catacutan@connectu saccountants.com.au	System Journal	Revaluation - 28/06/2022 @ \$0.886700 (Exit) - 95,290.077700 Units on hand (ETL0018AU)		3,001.64	75,260.61
30/06/2022	j.catacutan@connectus accountants.com.au	09/11/2022	j.catacutan@connectu saccountants.com.au	System Journal	Revaluation - 29/06/2022 @ \$42.760000 (System Price) - 182.000000 Units on hand (BHP.AX)		391.30	75,651.91
30/06/2022	j.catacutan@connectus accountants.com.au	09/11/2022	j.catacutan@connectu saccountants.com.au	System Journal	Revaluation - 29/06/2022 @ \$11.080000 (System Price) - 584.000000 Units on hand (SUN.AX)		607.36	76,259.27
30/06/2022	j.catacutan@connectus accountants.com.au	09/11/2022	j.catacutan@connectu saccountants.com.au	System Journal	Revaluation - 28/06/2022 @ \$0.937100 (Exit) - 31,529.164500 Units on hand (HOW0098AU)		(674.72)	75,584.55
30/06/2022	j.catacutan@connectus accountants.com.	09/11/2022	j.catacutan@connectu saccountants.com.	System Journal	Revaluation - 28/06/2022 @ \$1.997400 (Exit) - 16,385.380000 Units on hand (RFA0819AU)		2,321.81	77,906.36



Transaction Date	Transaction Source	Processed Date	Last Modified By	Transaction Type	Description	Units	Amount \$	Balance \$
	au		au					
30/06/2022	j.catacutan@connectus accountants.com.au	09/11/2022	j.catacutan@connectu saccountants.com.au	System Journal	Revaluation - 28/06/2022 @ \$1.166600 (Exit) - 76,005.817900 Units on hand (WHT0039AU)		4,294.33	82,200.69
30/06/2022	j.catacutan@connectus accountants.com.au	09/11/2022	j.catacutan@connectu saccountants.com.au	System Journal	Revaluation - 28/06/2022 @ \$1.729300 (Exit) - 40,044.356800 Units on hand (WHT0015AU)		5,277.84	87,478.53
30/06/2022	j.catacutan@connectus accountants.com.au	09/11/2022	j.catacutan@connectu saccountants.com.au	System Journal	Revaluation - 28/06/2022 @ \$1.118800 (Exit) - 38,446.400000 Units on hand (MAQ0464AU)		1,822.36	89,300.89
30/06/2022	j.catacutan@connectus accountants.com.au	09/11/2022	j.catacutan@connectu saccountants.com.au	System Journal	Revaluation - 20/05/2022 @ \$0.000000 (Custom) - 28,721.950000 Units on hand (LMI0004AU)		919.10	90,219.99
30/06/2022	j.catacutan@connectus accountants.com.au	09/11/2022	j.catacutan@connectu saccountants.com.au	System Journal	Revaluation - 27/06/2022 @ \$1.011000 (Exit) - 47,800.958100 Units on hand (CSA0038AU)		1,309.74	91,529.73
30/06/2022	j.catacutan@connectus accountants.com.au	09/11/2022	j.catacutan@connectu saccountants.com.au	System Journal	Revaluation - 28/06/2022 @ \$36.482600 (Exit) - 2,648.480000 Units on hand (FID0008AU)		7,633.98	99,163.71
30/06/2022	Michelle Gargar	07/02/2023		System Journal	Revaluation - 30/06/2022 @ \$1.047900 (Custom) - 38,446.400000 Units on hand (MAQ0464AU)		2,725.85	101,889.56
30/06/2022	Michelle Gargar	07/02/2023		System Journal	Revaluation - 30/06/2022 @ \$0.881000 (Exit) - 24,495.394800 Units on hand (IOF0046AU)		(151.87)	101,737.69
30/06/2022	Michelle Gargar	07/02/2023		System Journal	Revaluation - 30/06/2022 @ \$0.872300 (Custom) - 31,529.164500 Units on hand (HOW0098AU)		2,043.09	103,780.78
30/06/2022	Michelle Gargar	07/02/2023		System Journal	Revaluation - 30/06/2022 @ \$1.353300 (Custom) - 73,248.041600 Units on hand (HOW0035AU)		13,419.05	117,199.83
30/06/2022	Michelle Gargar	07/02/2023		System Journal	Revaluation - 30/06/2022 @ \$2.149100 (Custom) - 43,417.770000 Units on hand (MAQ0404AU)		13,819.88	131,019.71
30/06/2022	Michelle Gargar	07/02/2023		System Journal	Revaluation - 30/06/2022 @ \$41.250000 (System Price) - 182.000000 Units on hand		274.82	131,294.53



Balance	Amount \$	Units	Description	Transaction Type	Last Modified By	Processed Date	Transaction Source	Transaction Date
			(BHP.AX)					
127,810.56	(3,483.97)		Revaluation - 30/06/2022 @ \$0.000000 - 0.000000 Units on hand (MGE0001AU)	System Journal		07/02/2023	Michelle Gargar	30/06/2022
144,771.73	16,961.17		Revaluation - 30/06/2022 @ \$32.190900 (Custom) - 3,251.300000 Units on hand (FID0008AU)	System Journal		07/02/2023	Michelle Gargar	30/06/2022
145,538.65	766.92		Revaluation - 30/06/2022 @ \$1.957200 (Custom) - 30,554.360000 Units on hand (FRT0009AU)	System Journal		07/02/2023	Michelle Gargar	30/06/2022
139,946.32	(5,592.33)		Revaluation - 30/06/2022 @ \$0.000000 - 0.000000 Units on hand (RFA0819AU)	System Journal		07/02/2023	Michelle Gargar	30/06/2022
140,563.55	617.23		Revaluation - 30/06/2022 @ \$1.403300 (Custom) - 48,986.262000 Units on hand (LAZ0014AU)	System Journal		07/02/2023	Michelle Gargar	30/06/2022
146,925.24	6,361.69		Revaluation - 30/06/2022 @ \$1.082900 (Custom) - 76,005.817900 Units on hand (WHT0039AU)	System Journal		07/02/2023	Michelle Gargar	30/06/2022
150,000.88	3,075.64		Revaluation - 30/06/2022 @ \$1.290300 (Custom) - 43,625.990000 Units on hand (APN0008AU)	System Journal		07/02/2023	Michelle Gargar	30/06/2022
150,059.28	58.40		Revaluation - 30/06/2022 @ \$10.980000 (System Price) - 584.000000 Units on hand (SUN.AX)	System Journal		07/02/2023	Michelle Gargar	30/06/2022
150,317.41	258.13		Revaluation - 30/06/2022 @ \$1.005600 (Custom) - 47,800.958100 Units on hand (CSA0038AU)	System Journal		07/02/2023	Michelle Gargar	30/06/2022
150,153.47	(163.94)		Revaluation - 30/06/2022 @ \$0.876600 (Custom) - 54,647.822600 Units on hand (ETL0015AU)	System Journal		07/02/2023	Michelle Gargar	30/06/2022
152,984.61	2,831.14		Revaluation - 30/06/2022 @ \$1.658600 (Custom) - 40,044.356800 Units on hand (WHT0015AU)	System Journal		07/02/2023	Michelle Gargar	30/06/2022
150,227.30	(2,757.31)		Revaluation - 30/06/2022 @ \$0.096000 (Custom) - 28,721.950000 Units on hand (LMI0004AU)	System Journal		07/02/2023	Michelle Gargar	30/06/2022
157,154.95	6,927.65		Revaluation - 30/06/2022 @ \$3.349700 (Custom) - 13,342.940300 Units on hand (BNT0101AU)	System Journal		07/02/2023	Michelle Gargar	30/06/2022
156,640.38	(514.57)		Revaluation - 30/06/2022 @ \$0.892100 (Custom) - 95,290.077700 Units on hand (ETL0018AU)	System Journal		07/02/2023	Michelle Gargar	30/06/2022
157,959.09	1,318.71		Revaluation - 30/06/2022 @ \$1.047900	System Journal		07/02/2023	Michelle Gargar	30/06/2022



Balance \$	Amount \$	Units	Description	Transaction Type	Last Modified By	Processed Date	Transaction Source	Transaction Date
			(Custom) - 38,446.400000 Units on hand (MAQ0464AU)					
156,824.96	(1,134.13)		Revaluation - 30/06/2022 @ \$0.881000 (Exit) - 24,495.394800 Units on hand (IOF0046AU)	System Journal		07/02/2023	Michelle Gargar	30/06/2022
156,906.94	81.98		Revaluation - 30/06/2022 @ \$0.872300 (Custom) - 31,529.164500 Units on hand (HOW0098AU)	System Journal		07/02/2023	Michelle Gargar	30/06/2022
158,789.41	1,882.47		Revaluation - 30/06/2022 @ \$1.353300 (Custom) - 73,248.041600 Units on hand (HOW0035AU)	System Journal		07/02/2023	Michelle Gargar	30/06/2022
162,089.16	3,299.75		Revaluation - 30/06/2022 @ \$2.149100 (Custom) - 43,417.770000 Units on hand (MAQ0404AU)	System Journal		07/02/2023	Michelle Gargar	30/06/2022
162,697.04	607.88		Revaluation - 30/06/2022 @ \$41.250000 (System Price) - 182.000000 Units on hand (BHP.AX)	System Journal		07/02/2023	Michelle Gargar	30/06/2022
167,216.67	4,519.63		Revaluation - 30/06/2022 @ \$0.000000 - 0.000000 Units on hand (MGE0001AU)	System Journal		07/02/2023	Michelle Gargar	30/06/2022
168,760.47	1,543.80		Revaluation - 30/06/2022 @ \$32.190900 (Custom) - 3,251.300000 Units on hand (FID0008AU)	System Journal		07/02/2023	Michelle Gargar	30/06/2022
171,736.47	2,976.00		Revaluation - 30/06/2022 @ \$1.957200 (Custom) - 30,554.360000 Units on hand (FRT0009AU)	System Journal		07/02/2023	Michelle Gargar	30/06/2022
171,757.77	21.30		Revaluation - 30/06/2022 @ \$0.000000 - 0.000000 Units on hand (RFA0819AU)	System Journal		07/02/2023	Michelle Gargar	30/06/2022
172,130.06	372.29		Revaluation - 30/06/2022 @ \$1.403300 (Custom) - 48,986.262000 Units on hand (LAZ0014AU)	System Journal		07/02/2023	Michelle Gargar	30/06/2022
173,505.76	1,375.70		Revaluation - 30/06/2022 @ \$1.082900 (Custom) - 76,005.817900 Units on hand (WHT0039AU)	System Journal		07/02/2023	Michelle Gargar	30/06/2022
172,668.14	(837.62)		Revaluation - 30/06/2022 @ \$1.290300 (Custom) - 43,625.990000 Units on hand (APN0008AU)	System Journal		07/02/2023	Michelle Gargar	30/06/2022
172,837.50	169.36		Revaluation - 30/06/2022 @ \$10.980000 (System Price) - 584.000000 Units on hand (SUN.AX)	System Journal		07/02/2023	Michelle Gargar	30/06/2022
172,761.01	(76.49)		Revaluation - 30/06/2022 @ \$1.005600 (Custom) - 47,800.958100 Units on hand (CSA0038AU)	System Journal		07/02/2023	Michelle Gargar	30/06/2022



Transaction Date	Transaction Source	Processed Date	Last Modified By	Transaction Type	Description	Units	Amount \$	Balance \$
30/06/2022	Michelle Gargar	07/02/2023		System Journal	Revaluation - 30/06/2022 @ \$0.876600 (Custom) - 54,647.822600 Units on hand (ETL0015AU)		857.98	173,618.99
30/06/2022	Michelle Gargar	07/02/2023		System Journal	Revaluation - 30/06/2022 @ \$1.658600 (Custom) - 40,044.356800 Units on hand (WHT0015AU)		2,955.28	176,574.27
30/06/2022	Michelle Gargar	07/02/2023		System Journal	Revaluation - 30/06/2022 @ \$0.096000 (Custom) - 28,721.950000 Units on hand (LMI0004AU)		459.55	177,033.82
30/06/2022	Michelle Gargar	07/02/2023		System Journal	Revaluation - 30/06/2022 @ \$3.349700 (Custom) - 13,342.940300 Units on hand (BNT0101AU)		(434.98)	176,598.84
30/06/2022	Michelle Gargar	07/02/2023		System Journal	Revaluation - 30/06/2022 @ \$0.892100 (Custom) - 95,290.077700 Units on hand (ETL0018AU)		733.74	177,332.58
30/06/2022	Michelle Gargar	27/02/2023		System Journal	Revaluation - 30/06/2022 @ \$1.655300 (Custom) - 40,044.356800 Units on hand (WHT0015AU)		132.15	177,464.73
30/06/2022	Michelle Gargar	31/05/2023		System Journal	Revaluation - 30/06/2022 @ \$10.980000 (System Price) - 568.000000 Units on hand (SUN.AX)		(1.62)	177,463.11
30/06/2022	Michelle Gargar	31/05/2023		System Journal	Revaluation - 30/06/2022 @ \$10.980000 (System Price) - 568.000000 Units on hand (SUN.AX)		(5.10)	177,458.01
30/06/2022	Michelle Gargar	31/05/2023		System Journal	Revaluation - 30/06/2022 @ \$0.881000 (Exit) - 24,495.394800 Units on hand (IOF0046AU)		(22.05)	177,435.96
30/06/2022	Michelle Gargar	31/05/2023		System Journal	Revaluation - 30/06/2022 @ \$0.872300 (Custom) - 31,529.164500 Units on hand (HOW0098AU)		(3.16)	177,432.80
30/06/2022	Michelle Gargar	31/05/2023		System Journal	Revaluation - 30/06/2022 @ \$1.353300 (Custom) - 73,248.041600 Units on hand (HOW0035AU)		388.22	177,821.02
30/06/2022	Michelle Gargar	31/05/2023		System Journal	Revaluation - 30/06/2022 @ \$2.149100 (Custom) - 43,417.770000 Units on hand (MAQ0404AU)		(260.50)	177,560.52
30/06/2022	Michelle Gargar	31/05/2023		System Journal	Revaluation - 30/06/2022 @ \$41.250000 (System Price) - 182.000000 Units on hand (BHP.AX)		263.90	177,824.42
30/06/2022	Michelle Gargar	31/05/2023		System Journal	Revaluation - 30/06/2022 @ \$0.000000 - 0.000000 Units on hand (MGE0001AU)		(579.97)	177,244.45
30/06/2022	Michelle Gargar	31/05/2023		System Journal	Revaluation - 30/06/2022 @ \$32.190900		627.69	177,872.14



Transaction Date	Transaction Source	Processed Date	Last Modified By	Transaction Type	Description	Units	Amount \$	Balance \$
					(Custom) - 3,251.300000 Units on hand (FID0008AU)			
30/06/2022	Michelle Gargar	31/05/2023		System Journal	Revaluation - 30/06/2022 @ \$1.957200 (Custom) - 30,554.360000 Units on hand (FRT0009AU)		(192.50)	177,679.64
30/06/2022	Michelle Gargar	31/05/2023		System Journal	Revaluation - 30/06/2022 @ \$0.000000 - 0.000000 Units on hand (RFA0819AU)		(103.23)	177,576.41
30/06/2022	Michelle Gargar	31/05/2023		System Journal	Revaluation - 30/06/2022 @ \$1.403300 (Custom) - 48,986.262000 Units on hand (LAZ0014AU)		161.66	177,738.07
30/06/2022	Michelle Gargar	31/05/2023		System Journal	Revaluation - 30/06/2022 @ \$1.082900 (Custom) - 76,005.817900 Units on hand (WHT0039AU)		782.86	178,520.93
30/06/2022	Michelle Gargar	31/05/2023		System Journal	Revaluation - 30/06/2022 @ \$1.290300 (Custom) - 43,625.990000 Units on hand (APN0008AU)		4.36	178,525.29
30/06/2022	Michelle Gargar	31/05/2023		System Journal	Revaluation - 30/06/2022 @ \$10.980000 (System Price) - 568.000000 Units on hand (SUN.AX)		68.16	178,593.45
30/06/2022	Michelle Gargar	31/05/2023		System Journal	Revaluation - 30/06/2022 @ \$1.005600 (Custom) - 47,800.958100 Units on hand (CSA0038AU)		(66.92)	178,526.53
30/06/2022	Michelle Gargar	31/05/2023		System Journal	Revaluation - 30/06/2022 @ \$0.876600 (Custom) - 54,647.822600 Units on hand (ETL0015AU)		(76.51)	178,450.02
30/06/2022	Michelle Gargar	31/05/2023		System Journal	Revaluation - 30/06/2022 @ \$1.655300 (Custom) - 40,044.356800 Units on hand (WHT0015AU)		408.45	178,858.47
30/06/2022	Michelle Gargar	31/05/2023		System Journal	Revaluation - 30/06/2022 @ \$3.349700 (Custom) - 13,342.940300 Units on hand (BNT0101AU)		(185.47)	178,673.00
30/06/2022	Michelle Gargar	31/05/2023		System Journal	Revaluation - 30/06/2022 @ \$0.892100 (Custom) - 95,290.077700 Units on hand (ETL0018AU)		95.29	178,768.29
							178,768.29	178,768.29
nterest Receive	ed (25000)							
Macquarie #50	605 (MBL960895605)							
30/07/2021	Bank Data Service	07/02/2023	michelle@pamilyaacc	o Bank Statement	MACQUARIE CMA INTEREST PAID INTR 73		(11.02)	(11.02)
31/08/2021	Bank Data Service	07/02/2023	michelle@pamilyaacc untants.com.au	o Bank Statement	MACQUARIE CMA INTEREST PAID INTR 73		(11.23)	(22.25)



Transaction Date	Transaction Source	Processed Date	Last Modified By	Transaction Type	Description	Units	Amount \$	Balance \$
30/09/2021	Bank Data Service	07/02/2023	michelle@pamilyaacco untants.com.au	Bank Statement	MACQUARIE CMA INTEREST PAID INTR 73		(11.12)	(33.37)
29/10/2021	Bank Data Service	07/02/2023	michelle@pamilyaacco untants.com.au	Bank Statement	MACQUARIE CMA INTEREST PAID INTR 73		(11.82)	(45.19)
30/11/2021	Bank Data Service	07/02/2023	michelle@pamilyaacco untants.com.au	Bank Statement	MACQUARIE CMA INTEREST PAID INTR 73		(7.44)	(52.63)
31/12/2021	Bank Data Service	07/02/2023	michelle@pamilyaacco untants.com.au	Bank Statement	MACQUARIE CMA INTEREST PAID INTR 73		(4.22)	(56.85)
31/01/2022	Bank Data Service	07/02/2023	michelle@pamilyaacco untants.com.au	Bank Statement	MACQUARIE CMA INTEREST PAID INTR 73		(3.48)	(60.33)
28/02/2022	Bank Data Service	07/02/2023	michelle@pamilyaacco untants.com.au	Bank Statement	MACQUARIE CMA INTEREST PAID INTR 73		(2.66)	(62.99)
31/03/2022	Bank Data Service	07/02/2023	michelle@pamilyaacco untants.com.au	Bank Statement	MACQUARIE CMA INTEREST PAID INTR 73		(1.99)	(64.98)
29/04/2022	Bank Data Service	07/02/2023	michelle@pamilyaacco untants.com.au	Bank Statement	MACQUARIE CMA INTEREST PAID INTR 73		(1.39)	(66.37)
31/05/2022	Bank Data Service	07/02/2023	michelle@pamilyaacco untants.com.au	Bank Statement	MACQUARIE CMA INTEREST PAID INTR 73		(0.45)	(66.82)
30/06/2022	Bank Data Service	07/02/2023	michelle@pamilyaacco untants.com.au	Bank Statement	MACQUARIE CMA INTEREST PAID INTR 73		(12.05)	(78.87)
							(78.87)	(78.87)
Other Income (2	-							
	ustments (OSULTF_ROL			0 11			(44.40)	(44.40)
01/07/2021	michelle@pamilyaacco untants.com.au	31/05/2023		General Journal	minor reconciliation of member balance		(11.49)	(11.49)
							(11.49)	(11.49)
Accountancy Fo	· · · · · ·							
Accountancy	Fees (30100)							
03/06/2022	Bank Data Service	07/02/2023	michelle@pamilyaacco untants.com.au	Bank Statement	SP TAX & ACCOUNTING INV 3038 DT		1,320.00	1,320.00
							1,320.00	1,320.00
Administration	Costs (30200)							
Administration	n Costs (30200)							
03/06/2022	Bank Data Service	07/02/2023	michelle@pamilyaacco untants.com.au	Bank Statement	SP TAX & ACCOUNTING INV 3038 DT		275.00	275.00

### O'SULLIVAN FAMILY SUPERANNUATION FUND

### **General Ledger - Audit View**

Transaction Date	Transaction Source	Processed Date	Last Modified By	Transaction Type	Description	Units	Amount \$	Balance \$
							275.00	275.00
ATO Superviso	<u>ry Levy (30400)</u>							
ATO Supervis	sory Levy (30400)							
07/06/2022	Bank Data Service	07/02/2023	michelle@pamilyaacco untants.com.au	Bank Statement	ATO ATO007000016032915 50		259.00	259.00
							259.00	259.00
Auditor's Remu	<u> </u>							
Auditor's Rem	nuneration (30700)							
03/06/2022	Bank Data Service	07/02/2023	michelle@pamilyaacco untants.com.au	Bank Statement	SP TAX & ACCOUNTING INV 3038 DT		495.00	495.00
							495.00	495.00
Bank Charges (	( <u>31500)</u>							
Bank Charges	s (31500)							
30/06/2022	michelle@pamilyaacco untants.com.au	27/02/2023		General Journal	clear out Sandalwood asset as it doesn't exist		0.00	0.00
							0.00	0.00
nvestment Exp	<u>oenses (37500)</u>							
Investment Ex	xpenses (00003)							
16/07/2021	Bank Data Service	07/02/2023	michelle@pamilyaacco untants.com.au	Bank Statement	JUNE 2021 IMS FEE DT		3,579.43	3,579.43
14/10/2021	Bank Data Service	07/02/2023	michelle@pamilyaacco untants.com.au	Bank Statement	SEPT 2021 IMS FEE DT		4,074.40	7,653.83
14/01/2022	Bank Data Service	07/02/2023	michelle@pamilyaacco untants.com.au	Bank Statement	DECEMBER 2021 IMS FEE DT		4,138.04	11,791.87
14/04/2022	Bank Data Service	07/02/2023	michelle@pamilyaacco untants.com.au	Bank Statement	30 MARCH 2022 IMS FEE DT		3,874.06	15,665.93
							15,665.93	15,665.93
Members Expe	nses (40500)							
(Members Ex	penses) Howes, Christina	Jean - Accumu	ulation (HOWCHR00001A)	1				
01/07/2021	michelle@pamilyaacco untants.com.au	31/05/2023		General Journal	minor reconciliation of member balance		11.49	11.49
							11.49	11.49





Transaction Date	Transaction Source	Processed Date	Last Modified By	Transaction Type	Description	Units	Amount \$	Balance \$
Pensions Paid (	41600)							
(Pensions Pai	d) O'Sullivan, Judith - Pe	ension (ABP (30)	/06/2009)) (O'SJUD00001	<u>P)</u>				
15/07/2021	Bank Data Service	07/02/2023	michelle@pamilyaacco untants.com.au	Bank Statement	PP TO TE & JJ OSULLIVAN 46		3,250.00	3,250.00
13/08/2021	Bank Data Service	07/02/2023	michelle@pamilyaacco untants.com.au	Bank Statement	PP TO TE & JJ OSULLIVAN 46		3,250.00	6,500.00
15/09/2021	Bank Data Service	07/02/2023	michelle@pamilyaacco untants.com.au	Bank Statement	PP TO TE & JJ OSULLIVAN 46		3,250.00	9,750.00
15/10/2021	Bank Data Service	07/02/2023	michelle@pamilyaacco untants.com.au	Bank Statement	PP TO TE & JJ OSULLIVAN 46		3,250.00	13,000.00
15/11/2021	Bank Data Service	07/02/2023	michelle@pamilyaacco untants.com.au	Bank Statement	PP TO TE & JJ OSULLIVAN 46		3,250.00	16,250.00
15/12/2021	Bank Data Service	07/02/2023	michelle@pamilyaacco untants.com.au	Bank Statement	PP TO TE & JJ OSULLIVAN 46		3,250.00	19,500.00
12/01/2022	Bank Data Service	07/02/2023	michelle@pamilyaacco untants.com.au	Bank Statement	TRANSACT FUNDS TFR TO TE AND JJ O'SULLIV TD		10,000.00	29,500.00
14/01/2022	Bank Data Service	07/02/2023	michelle@pamilyaacco untants.com.au	Bank Statement	PP TO TE & JJ OSULLIVAN 46		3,250.00	32,750.00
15/02/2022	Bank Data Service	07/02/2023	michelle@pamilyaacco untants.com.au	Bank Statement	PP TO TE & JJ OSULLIVAN 46		3,250.00	36,000.00
11/03/2022	Bank Data Service	07/02/2023	michelle@pamilyaacco untants.com.au	Bank Statement	TRANSACT FUNDS TFR TO BRAYDEN CLARK TD		10,500.00	46,500.00
15/03/2022	Bank Data Service	07/02/2023	michelle@pamilyaacco untants.com.au	Bank Statement	PP TO TE & JJ OSULLIVAN 46		3,250.00	49,750.00
14/04/2022	Bank Data Service	07/02/2023	michelle@pamilyaacco untants.com.au	Bank Statement	PP TO TE & JJ OSULLIVAN 46		3,250.00	53,000.00
26/04/2022	Bank Data Service	07/02/2023	michelle@pamilyaacco untants.com.au	Bank Statement	BPAY TO ASCHAM SCHOOL LTD BP		9,650.00	62,650.00
13/05/2022	Bank Data Service	07/02/2023	michelle@pamilyaacco untants.com.au	Bank Statement	PP TO TE & JJ OSULLIVAN 46		3,250.00	65,900.00
							65,900.00	65,900.00
(Pensions Pai	d) O'Sullivan, Terence -	Pension (ABP (0	01/07/2007)) (O'STER000	<u>01P)</u>				
15/07/2021	Bank Data Service	07/02/2023	michelle@pamilyaacco untants.com.au	Bank Statement	PP TO TE & JJ OSULLIVAN 46		1,000.00	1,000.00
13/08/2021	Bank Data Service	07/02/2023	michelle@pamilyaacco untants.com.au	Bank Statement	PP TO TE & JJ OSULLIVAN 46		1,000.00	2,000.00
15/09/2021	Bank Data Service	07/02/2023	michelle@pamilyaacco untants.com.au	Bank Statement	PP TO TE & JJ OSULLIVAN 46		1,000.00	3,000.00



Transaction Date	Transaction Source	Processed Date	Last Modified By Transaction Ty	pe Description	Units	Amount \$	Balance \$
15/10/2021	Bank Data Service	07/02/2023	michelle@pamilyaacco Bank Statement untants.com.au	PP TO TE & JJ OSULLIVAN 46		1,000.00	4,000.00
15/11/2021	Bank Data Service	07/02/2023	michelle@pamilyaacco Bank Statement untants.com.au	PP TO TE & JJ OSULLIVAN 46		1,000.00	5,000.00
15/12/2021	Bank Data Service	07/02/2023	michelle@pamilyaacco Bank Statement untants.com.au	PP TO TE & JJ OSULLIVAN 46		1,000.00	6,000.00
12/01/2022	Bank Data Service	07/02/2023	michelle@pamilyaacco Bank Statement untants.com.au	TRANSACT FUNDS TFR TO TE AND JJ O'SULLIV TD		10,000.00	16,000.00
14/01/2022	Bank Data Service	07/02/2023	michelle@pamilyaacco Bank Statement untants.com.au	PP TO TE & JJ OSULLIVAN 46		1,000.00	17,000.00
15/02/2022	Bank Data Service	07/02/2023	michelle@pamilyaacco Bank Statement untants.com.au	PP TO TE & JJ OSULLIVAN 46		1,000.00	18,000.00
11/03/2022	Bank Data Service	07/02/2023	michelle@pamilyaacco Bank Statement untants.com.au	TRANSACT FUNDS TFR TO BRAYDEN CLARK		10,500.00	28,500.00
15/03/2022	Bank Data Service	07/02/2023	michelle@pamilyaacco Bank Statement untants.com.au	· <del>-</del>		1,000.00	29,500.00
14/04/2022	Bank Data Service	07/02/2023	michelle@pamilyaacco Bank Statement untants.com.au	PP TO TE & JJ OSULLIVAN 46		1,000.00	30,500.00
26/04/2022	Bank Data Service	07/02/2023	michelle@pamilyaacco Bank Statement untants.com.au	BPAY TO ASCHAM SCHOOL LTD BP		9,649.00	40,149.00
13/05/2022	Bank Data Service	07/02/2023	michelle@pamilyaacco Bank Statement untants.com.au	PP TO TE & JJ OSULLIVAN 46		1,000.00	41,149.00
			unano.coma			41,149.00	41,149.00
(Pensions Pai	id) O'Sullivan, Terence -	Pension (Accou	nt Based Pension 3) (O'STER00076P)				
15/07/2021	Bank Data Service	07/02/2023	michelle@pamilyaacco Bank Statement untants.com.au	PP TO TE & JJ OSULLIVAN 46		3,250.00	3,250.00
13/08/2021	Bank Data Service	07/02/2023	michelle@pamilyaacco Bank Statement untants.com.au	PP TO TE & JJ OSULLIVAN 46		3,250.00	6,500.00
15/09/2021	Bank Data Service	07/02/2023	michelle@pamilyaacco Bank Statement untants.com.au	PP TO TE & JJ OSULLIVAN 46		3,250.00	9,750.00
15/10/2021	Bank Data Service	07/02/2023	michelle@pamilyaacco Bank Statement untants.com.au	PP TO TE & JJ OSULLIVAN 46		3,250.00	13,000.00
15/11/2021	Bank Data Service	07/02/2023	michelle@pamilyaacco Bank Statement untants.com.au	PP TO TE & JJ OSULLIVAN 46		3,250.00	16,250.00
15/12/2021	Bank Data Service	07/02/2023	michelle@pamilyaacco Bank Statement untants.com.au	PP TO TE & JJ OSULLIVAN 46		3,250.00	19,500.00
14/01/2022	Bank Data Service	07/02/2023	michelle@pamilyaacco Bank Statement untants.com.au	PP TO TE & JJ OSULLIVAN 46		3,250.00	22,750.00
15/02/2022	Bank Data Service	07/02/2023	michelle@pamilyaacco Bank Statement untants.com.au	PP TO TE & JJ OSULLIVAN 46		3,250.00	26,000.00

### O'SULLIVAN FAMILY SUPERANNUATION FUND

### **General Ledger - Audit View**



Transaction Date	Transaction Source	Processed Date	Last Modified By	Transaction Type	Description	Units	Amount \$	Balance \$
15/03/2022	Bank Data Service	07/02/2023	michelle@pamilyaacco untants.com.au	Bank Statement	PP TO TE & JJ OSULLIVAN 46		3,250.00	29,250.00
14/04/2022	Bank Data Service	07/02/2023	michelle@pamilyaacco untants.com.au	Bank Statement	PP TO TE & JJ OSULLIVAN 46		3,250.00	32,500.00
13/05/2022	Bank Data Service	07/02/2023	michelle@pamilyaacco untants.com.au	Bank Statement	PP TO TE & JJ OSULLIVAN 46		3,250.00	35,750.00
							35,750.00	35,750.00
Benefits Paid/T	ransfers Out (46000)							
(Benefits Paid	/Transfers Out) Howes, (	Christina Jean -	Accumulation (HOWCHRO	00001A)				
27/07/2021	michelle@pamilyaacco untants.com.au	27/02/2023	michelle@pamilyaacco untants.com.au	Bank Statement	rollover payment		5,529.41	5,529.41
							5,529.41	5,529.41
ncome Tax Exp	oense (48500)							
Income Tax E	xpense (48500)							
30/06/2022	Michelle Gargar	31/05/2023		System Journal	Create Entries - Franking Credits Adjustment - 30/06/2022		(9,735.08)	(9,735.08)
							(9,735.08)	(9,735.08)
Profit/Loss Allo	cation Account (49000)	!						
Profit/Loss All	ocation Account (49000)							
01/07/2021	SYSTEM	31/05/2023		System Journal	System Member Journals		(9.77)	(9.77)
15/07/2021	SYSTEM	07/02/2023		System Journal	System Member Journals		(3,250.00)	(3,259.77)
15/07/2021	SYSTEM	07/02/2023		System Journal	System Member Journals		(3,250.00)	(6,509.77)
15/07/2021	SYSTEM	07/02/2023		System Journal	System Member Journals		(1,000.00)	(7,509.77)
26/07/2021	Michelle Gargar	31/05/2023		System Journal	Create Entries - Profit/Loss Allocation - 26/07/2021		4,234.36	(3,275.41)
26/07/2021	Michelle Gargar	31/05/2023		System Journal	Create Entries - Profit/Loss Allocation - 26/07/2021		1,930.66	(1,344.75)
26/07/2021	Michelle Gargar	31/05/2023		System Journal	Create Entries - Profit/Loss Allocation - 26/07/2021		5,898.55	4,553.80
26/07/2021	Michelle Gargar	31/05/2023		System Journal	Create Entries - Income Tax Expense Allocation - 26/07/2021		(1.72)	4,552.08
27/07/2021	SYSTEM	27/02/2023		System Journal	System Member Journals		(5,529.41)	(977.33)
27/07/2021	Michelle Gargar	31/05/2023		System Journal	Create Entries - Profit/Loss Allocation - 27/07/2021		459.65	(517.68)

### O'SULLIVAN FAMILY SUPERANNUATION FUND

### **General Ledger - Audit View**

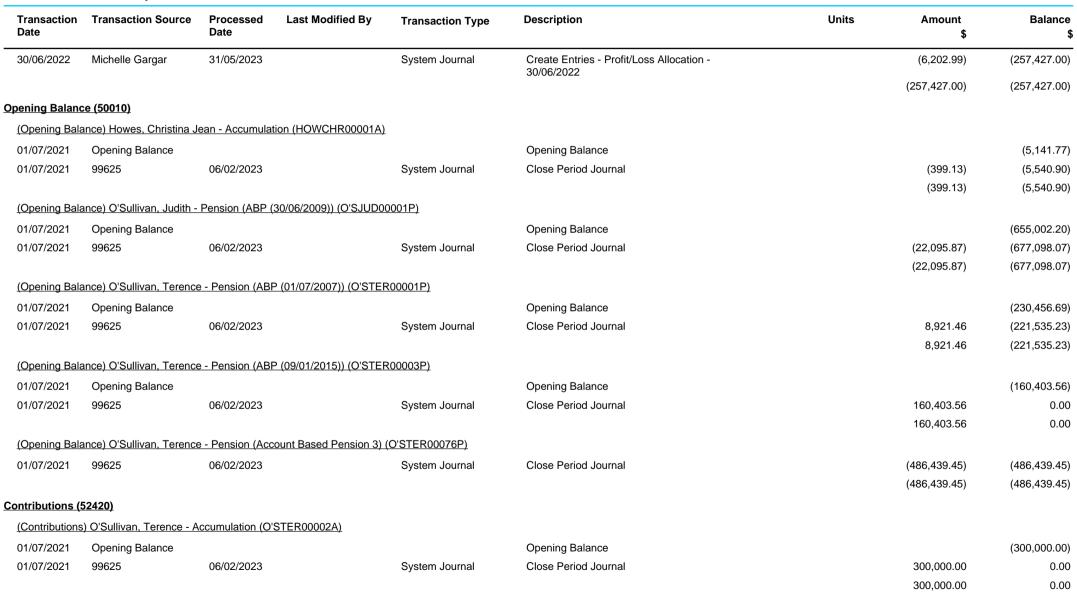


Balance	Amount \$	Units	Description	Transaction Type	Last Modified By	Processed Date	Transaction Source	Transaction Date
(307.90)	209.78		Create Entries - Profit/Loss Allocation - 27/07/2021	System Journal		31/05/2023	Michelle Gargar	27/07/2021
332.95	640.85		Create Entries - Profit/Loss Allocation - 27/07/2021	System Journal		31/05/2023	Michelle Gargar	27/07/2021
(2,917.05)	(3,250.00)		System Member Journals	System Journal		07/02/2023	SYSTEM	13/08/2021
(6,167.05)	(3,250.00)		System Member Journals	System Journal		07/02/2023	SYSTEM	13/08/2021
(7,167.05)	(1,000.00)		System Member Journals	System Journal		07/02/2023	SYSTEM	13/08/2021
(10,417.05)	(3,250.00)		System Member Journals	System Journal		07/02/2023	SYSTEM	15/09/2021
(13,667.05)	(3,250.00)		System Member Journals	System Journal		07/02/2023	SYSTEM	15/09/2021
(14,667.05)	(1,000.00)		System Member Journals	System Journal		07/02/2023	SYSTEM	15/09/2021
(17,917.05)	(3,250.00)		System Member Journals	System Journal		07/02/2023	SYSTEM	15/10/2021
(21,167.05)	(3,250.00)		System Member Journals	System Journal		07/02/2023	SYSTEM	15/10/2021
(22,167.05)	(1,000.00)		System Member Journals	System Journal		07/02/2023	SYSTEM	15/10/2021
(25,417.05)	(3,250.00)		System Member Journals	System Journal		07/02/2023	SYSTEM	15/11/2021
(28,667.05)	(3,250.00)		System Member Journals	System Journal		07/02/2023	SYSTEM	15/11/2021
(29,667.05)	(1,000.00)		System Member Journals	System Journal		07/02/2023	SYSTEM	15/11/2021
(32,917.05)	(3,250.00)		System Member Journals	System Journal		07/02/2023	SYSTEM	15/12/2021
(36,167.05)	(3,250.00)		System Member Journals	System Journal		07/02/2023	SYSTEM	15/12/2021
(37,167.05)	(1,000.00)		System Member Journals	System Journal		07/02/2023	SYSTEM	15/12/2021
(47,167.05)	(10,000.00)		System Member Journals	System Journal		07/02/2023	SYSTEM	12/01/2022
(57,167.05)	(10,000.00)		System Member Journals	System Journal		07/02/2023	SYSTEM	12/01/2022
(60,417.05)	(3,250.00)		System Member Journals	System Journal		07/02/2023	SYSTEM	14/01/2022
(63,667.05)	(3,250.00)		System Member Journals	System Journal		07/02/2023	SYSTEM	14/01/2022
(64,667.05)	(1,000.00)		System Member Journals	System Journal		07/02/2023	SYSTEM	14/01/2022
(67,917.05)	(3,250.00)		System Member Journals	System Journal		07/02/2023	SYSTEM	15/02/2022
(71,167.05)	(3,250.00)		System Member Journals	System Journal		07/02/2023	SYSTEM	15/02/2022
(72,167.05)	(1,000.00)		System Member Journals	System Journal		07/02/2023	SYSTEM	15/02/2022
(82,667.05)	(10,500.00)		System Member Journals	System Journal		07/02/2023	SYSTEM	11/03/2022
(93,167.05)	(10,500.00)		System Member Journals	System Journal		07/02/2023	SYSTEM	11/03/2022
(96,417.05)	(3,250.00)		System Member Journals	System Journal		07/02/2023	SYSTEM	15/03/2022

### connectus

Baland	Amount \$	Units	Description	Transaction Type	Last Modified By	Processed Date	Transaction Source	Transaction Date
(99,667.0	(3,250.00)		System Member Journals	System Journal		07/02/2023	SYSTEM	15/03/2022
(100,667.0	(1,000.00)		System Member Journals	System Journal		07/02/2023	SYSTEM	15/03/2022
(103,917.0	(3,250.00)		System Member Journals	System Journal		07/02/2023	SYSTEM	14/04/2022
(107,167.0	(3,250.00)		System Member Journals	System Journal		07/02/2023	SYSTEM	14/04/2022
(108,167.0	(1,000.00)		System Member Journals	System Journal		07/02/2023	SYSTEM	14/04/2022
(117,817.0	(9,650.00)		System Member Journals	System Journal		07/02/2023	SYSTEM	26/04/2022
(127,466.0	(9,649.00)		System Member Journals	System Journal		07/02/2023	SYSTEM	26/04/2022
(130,716.0	(3,250.00)		System Member Journals	System Journal		07/02/2023	SYSTEM	13/05/2022
(133,966.0	(3,250.00)		System Member Journals	System Journal		07/02/2023	SYSTEM	13/05/2022
(134,966.0	(1,000.00)		System Member Journals	System Journal		07/02/2023	SYSTEM	13/05/2022
(144,557.23	(9,591.18)		Profit/Loss Allocation - 31/05/2022	System Journal	j.catacutan@connectu saccountants.com.au	09/11/2022	j.catacutan@connectus accountants.com.au	31/05/2022
(173,882.6	(29,325.38)		Profit/Loss Allocation - 31/05/2022	System Journal	j.catacutan@connectu saccountants.com.au	6 09/11/2022	j.catacutan@connectus accountants.com.au	31/05/2022
(194,948.42	(21,065.81)		Profit/Loss Allocation - 31/05/2022	System Journal	j.catacutan@connectu saccountants.com.au	09/11/2022	j.catacutan@connectus accountants.com.au	31/05/2022
(202,982.08	(8,033.66)		Profit/Loss Allocation - 30/06/2022	System Journal	j.catacutan@connectu saccountants.com.au	09/11/2022	j.catacutan@connectus accountants.com.au	30/06/2022
(227,545.30	(24,563.22)		Profit/Loss Allocation - 30/06/2022	System Journal	j.catacutan@connectu saccountants.com.au	09/11/2022	j.catacutan@connectus accountants.com.au	30/06/2022
(245,190.22	(17,644.92)		Profit/Loss Allocation - 30/06/2022	System Journal	j.catacutan@connectu saccountants.com.au	3 09/11/2022	j.catacutan@connectus accountants.com.au	30/06/2022
(249,793.93	(4,603.71)		Create Entries - Profit/Loss Allocation - 30/06/2022	System Journal		31/05/2023	Michelle Gargar	30/06/2022
(251,224.0	(1,430.08)		Create Entries - Profit/Loss Allocation - 30/06/2022	System Journal		31/05/2023	Michelle Gargar	30/06/2022

### **General Ledger - Audit View**



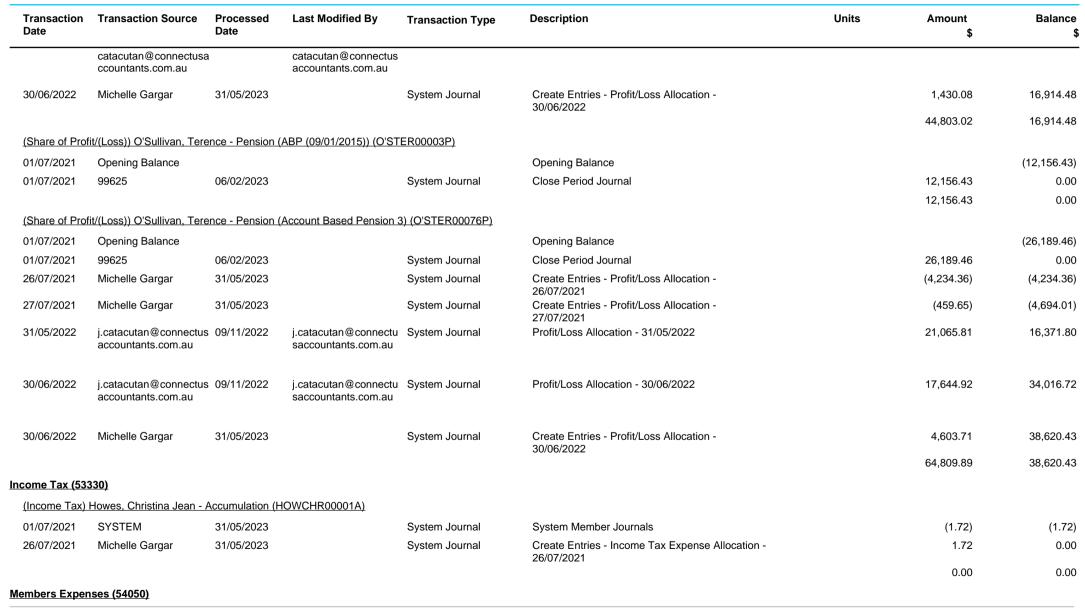


## **General Ledger - Audit View**



Transaction Date	Transaction Source	Processed Date	Last Modified By	Transaction Type	Description	Units Amount	Balance \$
Share of Profit/(	Loss) (53100)						
(Share of Prof	it/(Loss)) Howes, Christin	a Jean - Accun	nulation (HOWCHR00001)	<u>A)</u>			
01/07/2021	Opening Balance				Opening Balance		(399.13)
01/07/2021	99625	06/02/2023		System Journal	Close Period Journal	399.1	3 0.00
						399.1	3 0.00
(Share of Prof	it/(Loss)) O'Sullivan, Judi	th - Pension (Al	BP (30/06/2009)) (O'SJUD	000001P)			
01/07/2021	Opening Balance				Opening Balance		(82,975.87)
01/07/2021	99625	06/02/2023		System Journal	Close Period Journal	82,975.8	7 0.00
26/07/2021	Michelle Gargar	31/05/2023		System Journal	Create Entries - Profit/Loss Allocation - 26/07/2021	(5,898.55	(5,898.55)
27/07/2021	Michelle Gargar	31/05/2023		System Journal	Create Entries - Profit/Loss Allocation - 27/07/2021	(640.85	(6,539.40)
31/05/2022	j.catacutan@connectus accountants.com.au	09/11/2022	j.catacutan@connectu saccountants.com.au	System Journal	Profit/Loss Allocation - 31/05/2022	29,325.3	8 22,785.98
30/06/2022	j.catacutan@connectus accountants.com.au	09/11/2022	j.catacutan@connectu saccountants.com.au	System Journal	Profit/Loss Allocation - 30/06/2022	24,563.2	2 47,349.20
30/06/2022	Michelle Gargar	31/05/2023		System Journal	Create Entries - Profit/Loss Allocation - 30/06/2022	6,202.9	9 53,552.19
						136,528.0	6 53,552.19
(Share of Prof	it/(Loss)) O'Sullivan, Tere	ence - Pension	(ABP (01/07/2007)) (O'ST	ER00001P)			
01/07/2021	Opening Balance				Opening Balance		(27,888.54)
01/07/2021	99625	06/02/2023		System Journal	Close Period Journal	27,888.5	4 0.00
26/07/2021	Michelle Gargar	31/05/2023		System Journal	Create Entries - Profit/Loss Allocation - 26/07/2021	(1,930.66	(1,930.66)
27/07/2021	Michelle Gargar	31/05/2023		System Journal	Create Entries - Profit/Loss Allocation - 27/07/2021	(209.78	(2,140.44)
31/05/2022	j.catacutan@connectus accountants.com.au	09/11/2022	j.catacutan@connectu saccountants.com.au	System Journal	Profit/Loss Allocation - 31/05/2022	9,591.1	7,450.74
30/06/2022	j.	09/11/2022	j.	System Journal	Profit/Loss Allocation - 30/06/2022	8,033.6	6 15,484.40

### **General Ledger - Audit View**





(Pensions Paid) O'Sullivan, Terence - Pension (ABP (01/07/2007)) (O'STER00001P)

06/02/2023

07/02/2023

07/02/2023

07/02/2023

Opening Balance

99625

SYSTEM

SYSTEM

SYSTEM

01/07/2021

01/07/2021

15/07/2021

13/08/2021

15/09/2021

### **General Ledger - Audit View**

For The Period 01 July 2021 - 30 June 2022

Transaction Date	Transaction Source	Processed Date	Last Modified By	Transaction Type	Description	Units Amo	unt \$	Balance \$
(Members Ex	penses) Howes, Christina	a Jean - Accumu	ulation (HOWCHR00001	<u>A)</u>				
01/07/2021	SYSTEM	31/05/2023		System Journal	System Member Journals	1	1.49	11.49
						1	1.49	11.49
Pensions Paid	<u>(54160)</u>							
(Pensions Pa	id) O'Sullivan, Judith - Pe	ension (ABP (30/	(06/2009)) (O'SJUD0000	<u>11P)</u>				
01/07/2021	Opening Balance				Opening Balance			60,880.00
01/07/2021	99625	06/02/2023		System Journal	Close Period Journal	(60,880	0.00)	0.00
15/07/2021	SYSTEM	07/02/2023		System Journal	System Member Journals	3,25	0.00	3,250.00
13/08/2021	SYSTEM	07/02/2023		System Journal	System Member Journals	3,25	0.00	6,500.00
15/09/2021	SYSTEM	07/02/2023		System Journal	System Member Journals	3,25	0.00	9,750.00
15/10/2021	SYSTEM	07/02/2023		System Journal	System Member Journals	3,25	0.00	13,000.00
15/11/2021	SYSTEM	07/02/2023		System Journal	System Member Journals	3,25	0.00	16,250.00
15/12/2021	SYSTEM	07/02/2023		System Journal	System Member Journals	3,25	0.00	19,500.00
12/01/2022	SYSTEM	07/02/2023		System Journal	System Member Journals	10,00	0.00	29,500.00
14/01/2022	SYSTEM	07/02/2023		System Journal	System Member Journals	3,25	0.00	32,750.00
15/02/2022	SYSTEM	07/02/2023		System Journal	System Member Journals	3,25	0.00	36,000.00
11/03/2022	SYSTEM	07/02/2023		System Journal	System Member Journals	10,50	0.00	46,500.00
15/03/2022	SYSTEM	07/02/2023		System Journal	System Member Journals	3,25	0.00	49,750.00
14/04/2022	SYSTEM	07/02/2023		System Journal	System Member Journals	3,25	0.00	53,000.00
26/04/2022	SYSTEM	07/02/2023		System Journal	System Member Journals	9,65	0.00	62,650.00
13/05/2022	SYSTEM	07/02/2023		System Journal	System Member Journals	3,25	0.00	65,900.00
						5,02	0.00	65,900.00

Opening Balance

Close Period Journal

System Member Journals

System Member Journals

System Member Journals

System Journal

System Journal

System Journal

System Journal

36,810.00

1,000.00

2,000.00

3,000.00

0.00

(36,810.00)

1,000.00

1,000.00

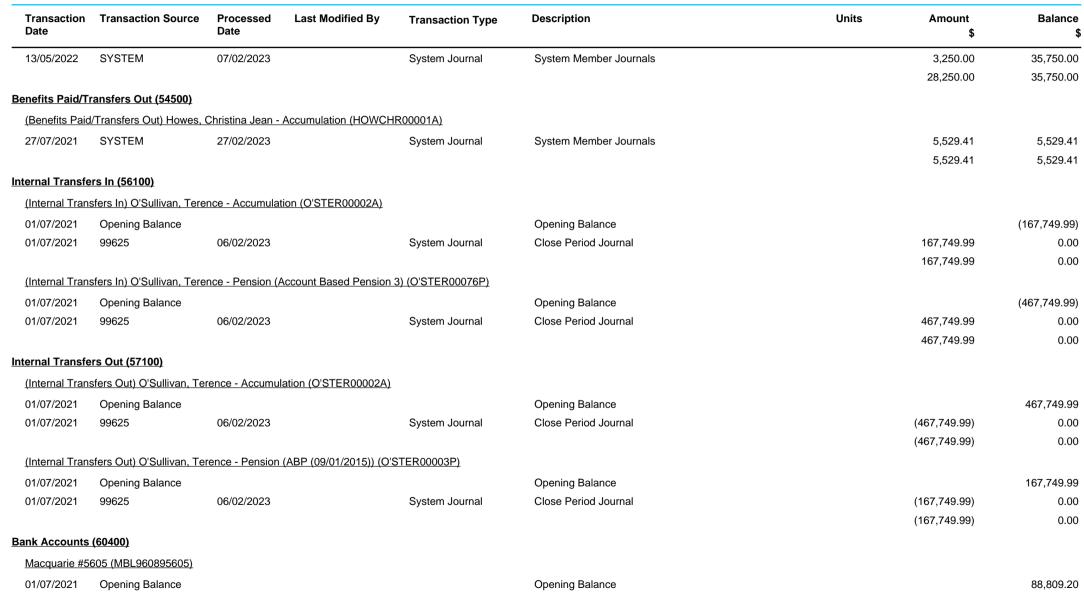
1,000.00

## **General Ledger - Audit View**



Transaction Date	Transaction Source	Processed Date	Last Modified By	Transaction Type	Description	Units	Amount \$	Balance \$
15/10/2021	SYSTEM	07/02/2023		System Journal	System Member Journals		1,000.00	4,000.00
15/11/2021	SYSTEM	07/02/2023		System Journal	System Member Journals		1,000.00	5,000.00
15/12/2021	SYSTEM	07/02/2023		System Journal	System Member Journals		1,000.00	6,000.00
12/01/2022	SYSTEM	07/02/2023		System Journal	System Member Journals		10,000.00	16,000.00
14/01/2022	SYSTEM	07/02/2023		System Journal	System Member Journals		1,000.00	17,000.00
15/02/2022	SYSTEM	07/02/2023		System Journal	System Member Journals		1,000.00	18,000.00
11/03/2022	SYSTEM	07/02/2023		System Journal	System Member Journals		10,500.00	28,500.00
15/03/2022	SYSTEM	07/02/2023		System Journal	System Member Journals		1,000.00	29,500.00
14/04/2022	SYSTEM	07/02/2023		System Journal	System Member Journals		1,000.00	30,500.00
26/04/2022	SYSTEM	07/02/2023		System Journal	System Member Journals		9,649.00	40,149.00
13/05/2022	SYSTEM	07/02/2023		System Journal	System Member Journals		1,000.00	41,149.00
							4,339.00	41,149.00
(Pensions Pai	d) O'Sullivan, Terence -	Pension (ABP (C	09/01/2015)) (O'STER00	0003P)				
01/07/2021	Opening Balance				Opening Balance			4,810.00
01/07/2021	99625	06/02/2023		System Journal	Close Period Journal		(4,810.00)	0.00
							(4,810.00)	0.00
(Pensions Pai	id) O'Sullivan, Terence -	Pension (Accour	nt Based Pension 3) (O'	STER00076P)				
01/07/2021	Opening Balance				Opening Balance			7,500.00
01/07/2021	99625	06/02/2023		System Journal	Close Period Journal		(7,500.00)	0.00
15/07/2021	SYSTEM	07/02/2023		System Journal	System Member Journals		3,250.00	3,250.00
13/08/2021	SYSTEM	07/02/2023		System Journal	System Member Journals		3,250.00	6,500.00
15/09/2021	SYSTEM	07/02/2023		System Journal	System Member Journals		3,250.00	9,750.00
15/10/2021	SYSTEM	07/02/2023		System Journal	System Member Journals		3,250.00	13,000.00
15/11/2021	SYSTEM	07/02/2023		System Journal	System Member Journals		3,250.00	16,250.00
15/12/2021	SYSTEM	07/02/2023		System Journal	System Member Journals		3,250.00	19,500.00
14/01/2022	SYSTEM	07/02/2023		System Journal	System Member Journals		3,250.00	22,750.00
15/02/2022	SYSTEM	07/02/2023		System Journal	System Member Journals		3,250.00	26,000.00
15/03/2022	SYSTEM	07/02/2023		System Journal	System Member Journals		3,250.00	29,250.00

#### **General Ledger - Audit View**







Transaction Date	Transaction Source	Processed Date	Last Modified By Transac	tion Type	Description	Units	Amount \$	Balance \$
07/07/2021	Bank Data Service	06/02/2023	michelle@pamilyaacco Bank Sta untants.com.au	atement	PIMCO Funds 300130143 DVND 56		27.36	88,836.56
07/07/2021	Bank Data Service	07/02/2023	michelle@pamilyaacco Bank Sta untants.com.au	atement	PIMCO Funds 300130143 DVND 56		122.63	88,959.19
09/07/2021	Bank Data Service	07/02/2023	michelle@pamilyaacco Bank Sta untants.com.au	atement	MIML 1 87757 14376 50		8,211.20	97,170.39
09/07/2021	Bank Data Service	07/02/2023	michelle@pamilyaacco Bank Sta untants.com.au	atement	MIML 1 87757 14378 50		6,066.74	103,237.13
09/07/2021	Bank Data Service	07/02/2023	michelle@pamilyaacco Bank Sta untants.com.au	atement	PINNACLE FUND SE Distribution WHT00 50		138.36	103,375.49
09/07/2021	Bank Data Service	07/02/2023	michelle@pamilyaacco Bank Sta untants.com.au	atement	PENDAL PENDAL0002318282 50		4,357.82	107,733.31
12/07/2021	Bank Data Service	07/02/2023	michelle@pamilyaacco Bank Sta untants.com.au	atement	APNFM LTD CLRACC AREIT04111 Distrib 50		303.42	108,036.73
14/07/2021	Bank Data Service	07/02/2023	michelle@pamilyaacco Bank Sta untants.com.au	atement	PINNACLE FUND SE Distribution WHT00 50		292.06	108,328.79
14/07/2021	Bank Data Service	07/02/2023	michelle@pamilyaacco Bank Sta untants.com.au	atement	FPSL DISTRIBUTIO FPL DI 400216884 50		542.56	108,871.35
15/07/2021	Bank Data Service	07/02/2023	michelle@pamilyaacco Bank Sta untants.com.au	atement	PP TO TE & JJ OSULLIVAN 46		(7,500.00)	101,371.35
15/07/2021	Bank Data Service	09/11/2022	j.catacutan@connectu Bank Sta saccountants.com.au	atement	LAZARD DD025 DOSULLIVA-00 50 [Amount Receivable ref 187146963]		1,393.66	102,765.01
15/07/2021	Bank Data Service	07/02/2023	michelle@pamilyaacco Bank Sta untants.com.au	atement	Janus Henderson 200084077 DVND 56		491.60	103,256.61
15/07/2021	Bank Data Service	07/02/2023	michelle@pamilyaacco Bank Sta untants.com.au	atement	FPL DISTRIBUTION FPL DI 400276557 50		9,015.57	112,272.18
16/07/2021	Bank Data Service	07/02/2023	michelle@pamilyaacco Bank Sta untants.com.au	atement	JUNE 2021 IMS FEE DT		(3,841.34)	108,430.84
16/07/2021	Bank Data Service	07/02/2023	michelle@pamilyaacco Bank Sta untants.com.au	atement	PINNACLE FUND SE Distribution BNT01 50		5,790.22	114,221.06
16/07/2021	Bank Data Service	07/02/2023	michelle@pamilyaacco Bank Sta untants.com.au	atement	FIL RESPONSIBLE FIL0004483871 50		3,679.43	117,900.49
21/07/2021	Bank Data Service	07/02/2023	michelle@pamilyaacco Bank Sta untants.com.au	atement	MAGELLAN MAGELLAN0002524487 50		2,112.75	120,013.24
27/07/2021	michelle@pamilyaacco untants.com.au	27/02/2023	michelle@pamilyaacco Bank Sta untants.com.au	atement	rollover payment		(5,529.41)	114,483.83
30/07/2021	Bank Data Service	07/02/2023	michelle@pamilyaacco Bank Sta untants.com.au	atement	MACQUARIE CMA INTEREST PAID INTR 73		11.02	114,494.85
10/08/2021	Bank Data Service	07/02/2023	michelle@pamilyaac Bank Sta	atement	FPSL DISTRIBUTIO FPL DI 400216884 50		125.45	114,620.30



Balance	Amount \$	Units	Description	Transaction Type	Last Modified By	Processed Date	Transaction Source	Transaction Date
					countants.com.au			
114,923.72	303.42		APNFM LTD CLRACC AREIT04111 Distrib 50	o Bank Statement	michelle@pamilyaacco untants.com.au	07/02/2023	Bank Data Service	10/08/2021
107,423.72	(7,500.00)		PP TO TE & JJ OSULLIVAN 46	o Bank Statement	michelle@pamilyaacco untants.com.au	07/02/2023	Bank Data Service	13/08/2021
107,434.95	11.23		MACQUARIE CMA INTEREST PAID INTR 73	o Bank Statement	michelle@pamilyaacco untants.com.au	07/02/2023	Bank Data Service	31/08/2021
108,292.95	858.00		ATO ATO56364264480I001 50	o Bank Statement	michelle@pamilyaacco untants.com.au	07/02/2023	Bank Data Service	03/09/2021
108,417.78	124.83		FPSL DISTRIBUTIO FPL DI 400216884 50	o Bank Statement	michelle@pamilyaacco untants.com.au	07/02/2023	Bank Data Service	08/09/2021
108,721.20	303.42		APNFM LTD CLRACC AREIT04111 Distrib 50	o Bank Statement	michelle@pamilyaacco untants.com.au	07/02/2023	Bank Data Service	10/09/2021
101,221.20	(7,500.00)		PP TO TE & JJ OSULLIVAN 46	o Bank Statement	michelle@pamilyaacco untants.com.au	07/02/2023	Bank Data Service	15/09/2021
101,715.38	494.18		BHP GROUP DIV AF384/00862254 DVND 56 [System Matched Income Data]	Bank Statement	j.catacutan@connectu saccountants.com.au	09/11/2022	Bank Data Service	21/09/2021
142,303.60	40,588.22		pendal pendal000002557209 50	o Bank Statement	michelle@pamilyaacco untants.com.au	07/02/2023	Bank Data Service	21/09/2021
142,576.24	272.64		SUN FNL&SPC DIV 001263013549 DVND 56	o Bank Statement	michelle@pamilyaacco untants.com.au	07/02/2023	Bank Data Service	22/09/2021
117,576.24	(25,000.00)		FIDELITY AUSTRALIAN EQUITIES FUND DD	o Bank Statement	michelle@pamilyaacco untants.com.au	07/02/2023	Bank Data Service	24/09/2021
117,587.36	11.12		MACQUARIE CMA INTEREST PAID INTR 73	o Bank Statement	michelle@pamilyaacco untants.com.au	07/02/2023	Bank Data Service	30/09/2021
117,734.30	146.94		PIMCO Funds 300130143 DVND 56	o Bank Statement	michelle@pamilyaacco untants.com.au	07/02/2023	Bank Data Service	05/10/2021
117,917.49	183.19		PIMCO Funds 300130143 DVND 56	o Bank Statement	michelle@pamilyaacco untants.com.au	07/02/2023	Bank Data Service	05/10/2021
119,093.80	1,176.31		LAZARD DD025 DOSULLIVA-00 50	o Bank Statement	michelle@pamilyaacco untants.com.au	07/02/2023	Bank Data Service	06/10/2021
122,031.90	2,938.10		PINNACLE FUND SE Distribution WHT00 50	o Bank Statement	michelle@pamilyaacco untants.com.au	07/02/2023	Bank Data Service	07/10/2021
122,083.11	51.21		Janus Henderson 200084077 DVND 56	o Bank Statement	michelle@pamilyaacco untants.com.au	07/02/2023	Bank Data Service	08/10/2021
122,154.11	71.00		FIL RESPONSIBLE FIL0004597698 50	o Bank Statement	michelle@pamilyaacco untants.com.au	07/02/2023	Bank Data Service	11/10/2021
122,457.53	303.42		APNFM LTD CLRACC AREIT04111 Distrib 50	o Bank Statement	michelle@pamilyaacco untants.com.au	07/02/2023	Bank Data Service	11/10/2021



Amount \$	Units	Description	Transaction Type	Last Modified By	Processed Date	Transaction Source	Transaction Date
1,147.56		FPL DISTRIBUTION FPL DI 400276557 50	Bank Statement	michelle@pamilyaacco	07/02/2023	Bank Data Service	13/10/2021
236.80		FPL DISTRIBUTION FPL DI 400334240 50	Bank Statement	michelle@pamilyaacco untants.com.au	07/02/2023	Bank Data Service	13/10/2021
124.98		FPSL DISTRIBUTIO FPL DI 400216884 50	Bank Statement	michelle@pamilyaacco untants.com.au	07/02/2023	Bank Data Service	13/10/2021
(4,372.53)		SEPT 2021 IMS FEE DT	Bank Statement	michelle@pamilyaacco untants.com.au	07/02/2023	Bank Data Service	14/10/2021
(7,500.00)		PP TO TE & JJ OSULLIVAN 46	Bank Statement	michelle@pamilyaacco untants.com.au	07/02/2023	Bank Data Service	15/10/2021
320.33		PINNACLE FUND SE Distribution WHT00 50 [System Matched Income Data]	Bank Statement	michelle@pamilyaaccountants.com.au	07/02/2023	Bank Data Service	15/10/2021
11.82		MACQUARIE CMA INTEREST PAID INTR 73	Bank Statement	michelle@pamilyaaccountants.com.au	07/02/2023	Bank Data Service	29/10/2021
125.30		FPSL DISTRIBUTIO FPL DI 400216884 50	Bank Statement	michelle@pamilyaacco	07/02/2023	Bank Data Service	08/11/2021
303.42		APNFM LTD CLRACC AREIT04111 Distrib 50	Bank Statement	michelle@pamilyaaccountants.com.au	07/02/2023	Bank Data Service	10/11/2021
(7,500.00)		PP TO TE & JJ OSULLIVAN 46	Bank Statement	michelle@pamilyaaccountants.com.au	07/02/2023	Bank Data Service	15/11/2021
7.44		MACQUARIE CMA INTEREST PAID INTR 73	Bank Statement	michelle@pamilyaacco	07/02/2023	Bank Data Service	30/11/2021
125.17		FPSL DISTRIBUTIO FPL DI 400216884 50	Bank Statement	michelle@pamilyaacco	07/02/2023	Bank Data Service	08/12/2021
303.42		APNFM LTD CLRACC AREIT04111 Distrib 50	Bank Statement	michelle@pamilyaacco	07/02/2023	Bank Data Service	10/12/2021
(7,500.00)		PP TO TE & JJ OSULLIVAN 46	Bank Statement	michelle@pamilyaacco	07/02/2023	Bank Data Service	15/12/2021
4.22		MACQUARIE CMA INTEREST PAID INTR 73	Bank Statement	michelle@pamilyaaccountants.com.au	07/02/2023	Bank Data Service	31/12/2021
47.35		PIMCO Funds 300130143 DVND 56	Bank Statement	michelle@pamilyaaccountants.com.au	07/02/2023	Bank Data Service	06/01/2022
173.46		LAZARD DD025 DOSULLIVA-00 50 [System Matched Income Data]	Bank Statement	michelle@pamilyaaccountants.com.au	07/02/2023	Bank Data Service	10/01/2022
303.42		APNFM LTD CLRACC AREIT04111 Distrib 50	Bank Statement	michelle@pamilyaaccountants.com.au	07/02/2023	Bank Data Service	10/01/2022
1,789.59		FIL RESPONSIBLE FIL0004778726 50	Bank Statement	michelle@pamilyaaccountants.com.au	07/02/2023	Bank Data Service	11/01/2022
124.60		FPSL DISTRIBUTIO FPL DI 400216884 50	Bank Statement	michelle@pamilyaaccountants.com.au	07/02/2023	Bank Data Service	11/01/2022
1,725.33		PINNACLE FUND SE Distribution WHT00 50	Bank Statement	michelle@pamilyaac	07/02/2023	Bank Data Service	11/01/2022



Transaction Date	Transaction Source	Processed Date	Last Modified By Trans	saction Type	Description	Units	Amount \$	Balance \$
			countants.com.au					
12/01/2022	Bank Data Service	07/02/2023	michelle@pamilyaacco Bank untants.com.au	Statement	TRANSACT FUNDS TFR TO TE AND JJ O'SULLIV TD		(20,000.00)	82,459.21
12/01/2022	Bank Data Service	07/02/2023	michelle@pamilyaacco Bank untants.com.au	Statement	MIML 1 87757 14656 50		189.40	82,648.61
12/01/2022	Bank Data Service	07/02/2023	michelle@pamilyaacco Bank untants.com.au	Statement	FPL DISTRIBUTION FPL DI 400334240 50		143.43	82,792.04
13/01/2022	Bank Data Service	07/02/2023	michelle@pamilyaacco Bank untants.com.au	Statement	FPL DISTRIBUTION FPL DI 400276557 50		415.90	83,207.94
14/01/2022	Bank Data Service	07/02/2023	michelle@pamilyaacco Bank untants.com.au	Statement	PP TO TE & JJ OSULLIVAN 46		(7,500.00)	75,707.94
14/01/2022	Bank Data Service	07/02/2023	michelle@pamilyaacco Bank untants.com.au	Statement	DECEMBER 2021 IMS FEE DT		(4,440.82)	71,267.12
17/01/2022	Bank Data Service	07/02/2023	michelle@pamilyaacco Bank untants.com.au	Statement	PINNACLE FUND SE Distribution WHT00 50		217.96	71,485.08
19/01/2022	Bank Data Service	07/02/2023	michelle@pamilyaacco Bank untants.com.au	Statement	MAGELLAN MAGELLAN0002669291 50 [System Matched Income Data]		2,112.75	73,597.83
31/01/2022	Bank Data Service	07/02/2023	michelle@pamilyaacco Bank untants.com.au	Statement	MACQUARIE CMA INTEREST PAID INTR 73		3.48	73,601.31
08/02/2022	Bank Data Service	07/02/2023	michelle@pamilyaacco Bank untants.com.au	Statement	FPSL DISTRIBUTIO FPL DI 400216884 50		125.15	73,726.46
10/02/2022	Bank Data Service	07/02/2023	michelle@pamilyaacco Bank untants.com.au	Statement	APNFM LTD CLRACC AREIT04111 Distrib 50		303.42	74,029.88
15/02/2022	Bank Data Service	07/02/2023	michelle@pamilyaacco Bank untants.com.au	Statement	PP TO TE & JJ OSULLIVAN 46		(7,500.00)	66,529.88
28/02/2022	Bank Data Service	07/02/2023	michelle@pamilyaacco Bank untants.com.au	Statement	MACQUARIE CMA INTEREST PAID INTR 73		2.66	66,532.54
08/03/2022	Bank Data Service	07/02/2023	michelle@pamilyaacco Bank untants.com.au	Statement	FPSL DISTRIBUTIO FPL DI 400216884 50		125.68	66,658.22
10/03/2022	Bank Data Service	07/02/2023	michelle@pamilyaacco Bank untants.com.au	Statement	APNFM LTD CLRACC AREIT04111 Distrib 50 [System Matched Income Data]		303.42	66,961.64
11/03/2022	Bank Data Service	07/02/2023	michelle@pamilyaacco Bank untants.com.au	Statement	TRANSACT FUNDS TFR TO BRAYDEN CLARK		(21,000.00)	45,961.64
15/03/2022	Bank Data Service	07/02/2023	michelle@pamilyaacco Bank untants.com.au	Statement	PP TO TE & JJ OSULLIVAN 46		(7,500.00)	38,461.64
28/03/2022	Bank Data Service	09/11/2022	j.catacutan@connectu Bank saccountants.com.au	Statement	BHP GROUP DIV AI385/00160801 DVND 56 [System Matched Income Data]		378.66	38,840.30
31/03/2022	Bank Data Service	07/02/2023	michelle@pamilyaacco Bank untants.com.au	Statement	MACQUARIE CMA INTEREST PAID INTR 73		1.99	38,842.29



Balance	Units Amount \$	Description	odified By Transaction Type	Processed Date	Transaction Source	Transaction Date
38,972.93	130.64	SUN INTERIM DIV 001271675452 DVND 56	e@pamilyaacco Bank Statement	07/02/2023	Bank Data Service	01/04/2022
39,182.93	210.00	LAZARD DD025 DOSULLIVA-00 50	e@pamilyaacco Bank Statement .com.au	07/02/2023	Bank Data Service	07/04/2022
42,276.37	3,093.44	PINNACLE FUND SE Distribution WHT00 50 [System Matched Income Data]	e@pamilyaacco Bank Statement .com.au	07/02/2023	Bank Data Service	08/04/2022
43,842.38	1,566.01	FIL RESPONSIBLE FIL0004876139 50 [System Matched Income Data]	e@pamilyaacco Bank Statement .com.au	07/02/2023	Bank Data Service	08/04/2022
44,145.80	303.42	APNFM LTD CLRACC AREIT04111 Distrib 50 [System Matched Income Data]	e@pamilyaacco Bank Statement .com.au	07/02/2023	Bank Data Service	11/04/2022
44,741.00	595.20	FPL DISTRIBUTION FPL DI 400276557 50	e@pamilyaacco Bank Statement .com.au	07/02/2023	Bank Data Service	12/04/2022
44,883.03	142.03	FPL DISTRIBUTION FPL DI 400334240 50	e@pamilyaacco Bank Statement .com.au	07/02/2023	Bank Data Service	12/04/2022
45,008.48	125.45	FPSL DISTRIBUTIO FPL DI 400216884 50	e@pamilyaacco Bank Statement	07/02/2023	Bank Data Service	12/04/2022
37,508.48	(7,500.00)	PP TO TE & JJ OSULLIVAN 46	e@pamilyaacco Bank Statement .com.au	07/02/2023	Bank Data Service	14/04/2022
33,350.95	(4,157.53)	30 MARCH 2022 IMS FEE DT	e@pamilyaacco Bank Statement .com.au	07/02/2023	Bank Data Service	14/04/2022
33,538.91	187.96	RESCAP RED/DIST REF: 2359188 50	e@pamilyaacco Bank Statement .com.au	07/02/2023	Bank Data Service	14/04/2022
14,239.91	(19,299.00)	BPAY TO ASCHAM SCHOOL LTD BP	e@pamilyaacco Bank Statement .com.au	07/02/2023	Bank Data Service	26/04/2022
14,241.30	1.39	MACQUARIE CMA INTEREST PAID INTR 73	e@pamilyaacco Bank Statement .com.au	07/02/2023	Bank Data Service	29/04/2022
14,367.54	126.24	FPSL DISTRIBUTIO FPL DI 400216884 50	e@pamilyaacco Bank Statement .com.au	07/02/2023	Bank Data Service	09/05/2022
14,670.96	303.42	APNFM LTD CLRACC AREIT04111 Distrib 50 [System Matched Income Data]	e@pamilyaacco Bank Statement	07/02/2023	Bank Data Service	10/05/2022
7,170.96	(7,500.00)	PP TO TE & JJ OSULLIVAN 46	e@pamilyaacco Bank Statement .com.au	07/02/2023	Bank Data Service	13/05/2022
7,171.41	0.45	MACQUARIE CMA INTEREST PAID INTR 73	e@pamilyaacco Bank Statement .com.au	07/02/2023	Bank Data Service	31/05/2022
5,081.41	(2,090.00)	SP TAX & ACCOUNTING INV 3038 DT	e@pamilyaacco Bank Statement .com.au	07/02/2023	Bank Data Service	03/06/2022
104,132.19	99,050.78	MAGELLAN MAGELLAN0002994601 50 (Auto reprocessed due to distribution entered / deleted on 30/06/2022)	e@pamilyaacco Bank Statement .com.au	07/02/2023	Bank Data Service	06/06/2022
107,402.79	3,270.60	ATO ATO007000016032915 50	e@pamilyaacco Bank Statementcom.au	07/02/2023	Bank Data Service	07/06/2022



Transaction Date	Transaction Source	Processed Date	Last Modified By	Transaction Type	Description	Units	Amount \$	Balance \$
08/06/2022	Bank Data Service	07/02/2023	michelle@pamilyaacco untants.com.au	Bank Statement	FPSL DISTRIBUTIO FPL DI 400216884 50		125.56	107,528.35
10/06/2022	Bank Data Service	07/02/2023	michelle@pamilyaacco untants.com.au	Bank Statement	APNFM LTD CLRACC AREIT04111 Distrib 50		303.42	107,831.77
30/06/2022	Bank Data Service	07/02/2023	michelle@pamilyaacco untants.com.au	Bank Statement	MACQUARIE CMA INTEREST PAID INTR 73		12.05	107,843.82
							19,034.62	107,843.82
Distributions R	<u>eceivable (61800)</u>							
APN AREIT F	Fund (APN0008AU)							
01/07/2021	Opening Balance				Opening Balance			303.42
12/07/2021	Bank Data Service	07/02/2023	michelle@pamilyaacco untants.com.au	Bank Statement	APNFM LTD CLRACC AREIT04111 Distrib 50		(303.42)	0.00
30/06/2022	michelle@pamilyaacco untants.com.au	07/02/2023	michelle@pamilyaacco untants.com.au	General Journal	APN0008AU Year End Accrual		303.42	303.42
							0.00	303.42
Hyperion Sma	all Growth Companies Fd	(BNT0101AU3)						
01/07/2021	Opening Balance				Opening Balance			5,790.22
16/07/2021	Bank Data Service	07/02/2023	michelle@pamilyaacco untants.com.au	Bank Statement	PINNACLE FUND SE Distribution BNT01 50		(5,790.22)	0.00
30/06/2022	michelle@pamilyaacco untants.com.au	07/02/2023	michelle@pamilyaacco untants.com.au	General Journal	BNT0101AU3 Year End Accrual		4,773.10	4,773.10
							(1,017.12)	4,773.10
Bentham Glob	bal Income Fund (CSA003	38AU12)						
01/07/2021	Opening Balance				Opening Balance			542.56
14/07/2021	Bank Data Service	07/02/2023	michelle@pamilyaacco untants.com.au	Bank Statement	FPSL DISTRIBUTIO FPL DI 400216884 50		(542.56)	0.00
30/06/2022	michelle@pamilyaacco untants.com.au	07/02/2023	michelle@pamilyaacco untants.com.au	General Journal	CSA0038AU12 Year End Accrual		189.21	189.21
							(353.35)	189.21
PIMCO Aust I	Bond Fd -Ws Class (ETL0	<u>)015AU9)</u>						
01/07/2021	Opening Balance				Opening Balance			27.36
07/07/2021	Bank Data Service	06/02/2023	michelle@pamilyaacco untants.com.au	Bank Statement	PIMCO Funds 300130143 DVND 56		(27.36)	0.00
30/06/2022	michelle@pamilyaac	07/02/2023	michelle@pamilyaac	General Journal	ETL0015AU9 Year End Accrual		178.45	178.45



Transaction Date	Transaction Source	Processed Date	Last Modified By	Transaction Type	Description	Units	Amount \$	Balance \$
	countants.com.au		countants.com.au					
							151.09	178.45
PIMCO Globa	al Bond Fd - Ws Class (ET	<u>L0018AU12)</u>						
01/07/2021	Opening Balance				Opening Balance			122.63
07/07/2021	Bank Data Service	07/02/2023	michelle@pamilyaacco untants.com.au	Bank Statement	PIMCO Funds 300130143 DVND 56		(122.63)	0.00
30/06/2022	michelle@pamilyaacco untants.com.au	07/02/2023	michelle@pamilyaacco untants.com.au	General Journal	ETL0018AU12 Year End Accrual		255.03	255.03
							132.40	255.03
Fidelity Aust	Equities Fund (FID0008AL	<u>J15)</u>						
01/07/2021	Opening Balance				Opening Balance			3,679.43
16/07/2021	Bank Data Service	07/02/2023	michelle@pamilyaaccountants.com.au	Bank Statement	FIL RESPONSIBLE FIL0004483871 50		(3,679.43)	0.00
30/06/2022	michelle@pamilyaacco untants.com.au	07/02/2023	michelle@pamilyaacco untants.com.au	General Journal	FID0008AU15 Year End Accrual		10,928.16	10,928.16
							7,248.73	10,928.16
Franklin Glob	oal Growth Fund-CI W (FR	T0009AU12)						
30/06/2022	michelle@pamilyaacco untants.com.au	07/02/2023	michelle@pamilyaacco	General Journal	FRT0009AU12 Year End Accrual		126.24	126.24
	untants.com.au		untants.com.au				126.24	126.24
Greencape H	ligh Conviction Fund (HOV	V0035AU13)						
01/07/2021	Opening Balance				Opening Balance			9,015.57
15/07/2021	Bank Data Service	07/02/2023	michelle@pamilyaacco	Bank Statement	FPL DISTRIBUTION FPL DI 400276557 50		(9,015.57)	0.00
30/06/2022	michelle@pamilyaacco untants.com.au	07/02/2023	michelle@pamilyaacco	General Journal	HOW0035AU13 Year End Accrual		10,762.52	10,762.52
	umamo.com.aa		unanio.com.au				1,746.95	10,762.52
Ardea Real C	Outcome Fund (HOW0098)	<u> AU14)</u>						
30/06/2022	michelle@pamilyaacco untants.com.au	07/02/2023	michelle@pamilyaacco	General Journal	HOW0098AU14 Year End Accrual		1,780.44	1,780.44
	antanto.oom.aa		dittatto.oom.aa				1,780.44	1,780.44
Janus Hende	rson Aust Fixed Interest (I	OF0046AU12)						



Transaction Date	Transaction Source	Processed Date	Last Modified By	Transaction Type	Description	Units	Amount \$	Balance \$
15/07/2021	Bank Data Service	07/02/2023	michelle@pamilyaacco	Bank Statement	Janus Henderson 200084077 DVND 56		(491.60)	0.00
			untants.com.au				(491.60)	0.00
Lazard Global	Listed Infrastructure (LAZ	Z0014AU13)						
01/07/2021	Opening Balance				Opening Balance			1,393.66
15/07/2021	Bank Data Service	09/11/2022	j.catacutan@connectu saccountants.com.au	Bank Statement	LAZARD DD025 DOSULLIVA-00 50 [Amount Receivable ref 187146963]		(1,393.66)	0.00
30/06/2022	michelle@pamilyaacco untants.com.au	07/02/2023	michelle@pamilyaacco	General Journal	LAZ0014AU13 Year End Accrual		3,789.20	3,789.20
	umams.com.au		untants.com.au				2,395.54	3,789.20
IFP Global Fra	anchise Fund (MAQ0404/	<u>AU3)</u>						
01/07/2021	Opening Balance				Opening Balance			6,066.74
09/07/2021	Bank Data Service	07/02/2023	michelle@pamilyaacco untants.com.au	Bank Statement	MIML 1 87757 14378 50		(6,066.74)	0.00
30/06/2022	michelle@pamilyaacco untants.com.au	07/02/2023	michelle@pamilyaacco untants.com.au	General Journal	MAQ0404AU3 Year End Accrual		13,042.94	13,042.94
	amamo.com.au		amamo.com.aa				6,976.20	13,042.94
Arrowstreet G	lob Equity Fund (MAQ046	64AU2)						
01/07/2021	Opening Balance				Opening Balance			8,211.20
09/07/2021	Bank Data Service	07/02/2023	michelle@pamilyaacco untants.com.au	Bank Statement	MIML 1 87757 14376 50		(8,211.20)	0.00
30/06/2022	michelle@pamilyaacco untants.com.au	07/02/2023	michelle@pamilyaacco untants.com.au	General Journal	MAQ0464AU2 Year End Accrual		2,401.74	2,401.74
	unano.com.au		antanto.com.aa				(5,809.46)	2,401.74
Magellan Glob	oal Fd (MGE0001AU3)							
01/07/2021	Opening Balance				Opening Balance			2,112.75
21/07/2021	Bank Data Service	07/02/2023	michelle@pamilyaacco untants.com.au	Bank Statement	MAGELLAN MAGELLAN0002524487 50		(2,112.75)	0.00
							(2,112.75)	0.00
Pendal Small	Comps Fund (RFA0819A	<u>.U14)</u>						
01/07/2021	Opening Balance				Opening Balance			4,357.82



Transaction Date	Transaction Source	Processed Date	Last Modified By	Transaction Type	Description	Units	Amount \$	Balance \$
09/07/2021	Bank Data Service	07/02/2023	michelle@pamilyaacco	Bank Statement	PENDAL PENDAL0002318282 50		(4,357.82)	0.00
			untants.com.au				(4,357.82)	0.00
Resolution C	ap Glbl Prop Sec Fund (W	<u>/HT0015AU26)</u>						
01/07/2021	Opening Balance				Opening Balance			292.06
14/07/2021	Bank Data Service	07/02/2023	michelle@pamilyaacco	Bank Statement	PINNACLE FUND SE Distribution WHT00 50		(292.06)	0.00
30/06/2022	michelle@pamilyaacco	07/02/2023	untants.com.au michelle@pamilyaacco	General Journal	WHT0015AU26 Year End Accrual		1,553.31	1,553.31
	untants.com.au		untants.com.au					1,553.31
Plata Aust St	nares Income Fund CI A (V	\/UT∩∩20.\ I   1.4\					1,261.25	1,553.31
01/07/2021	Opening Balance	<u>VIII 0039A0 14)</u>			Opening Balance			138.36
09/07/2021	Bank Data Service	07/02/2023	michelle@pamilyaacco	Bank Statement	PINNACLE FUND SE Distribution WHT00 50		(138.36)	0.00
			untants.com.au				, ,	
30/06/2022	michelle@pamilyaacco untants.com.au	07/02/2023	michelle@pamilyaacco untants.com.au	General Journal	WHT0039AU14 Year End Accrual		2,913.52	2,913.52
							2,775.16	2,913.52
Reinvestment	Residual Account (62550	1)						
Suncorp Gro	up Limited (SUN.AX)							
01/07/2021	michelle@pamilyaacco untants.com.au	31/05/2023		General Journal	Suncorp shares were restructured in October 2019 but the capital reduction was posted to the cost base with no reduction in share number, incorrectly. There was a conversion of 0.971 of the shares owned, which meant 16 shares reducted		0.00	0.00
							0.00	0.00
Managed Inves	tments (Australian) (747	00)						
APN AREIT I	Fund (APN0008AU)							
01/07/2021	Opening Balance				Opening Balance	43,625.99		66,974.62
26/07/2021	Michelle Gargar	07/02/2023		System Journal	Revaluation - 26/07/2021 @ \$1.516000 (Exit) - 43,625.990000 Units on hand		(837.62)	66,137.00
27/07/2021	Michelle Gargar	31/05/2023		System Journal	Revaluation - 27/07/2021 @ \$1.516100 (Exit) - 43,625.990000 Units on hand		4.36	66,141.36
31/05/2022	j.	09/11/2022	j.	System Journal	Revaluation - 27/05/2022 @ \$1.435300		(4,358.24)	61,783.12



Transaction Date	Transaction Source	Processed Date	Last Modified By	Transaction Type	Description	Units	Amount \$	Balance \$
	catacutan@connectusa ccountants.com.au		catacutan@connectus accountants.com.au		(Exit) - 43,625.990000 Units on hand			
30/06/2022	j.catacutan@connectus accountants.com.au	09/11/2022	j.catacutan@connectu saccountants.com.au	System Journal	Revaluation - 28/06/2022 @ \$1.360800 (Exit) - 43,625.990000 Units on hand		(3,250.13)	58,532.99
30/06/2022	Michelle Gargar	07/02/2023		System Journal	Revaluation - 30/06/2022 @ \$1.290300 (Custom) - 43,625.990000 Units on hand		(3,075.64)	55,457.35
30/06/2022	Michelle Gargar	07/02/2023		System Journal	Revaluation - 30/06/2022 @ \$1.290300 (Custom) - 43,625.990000 Units on hand		837.62	56,294.97
30/06/2022	Michelle Gargar	31/05/2023		System Journal	Revaluation - 30/06/2022 @ \$1.290300 (Custom) - 43,625.990000 Units on hand		(4.36)	56,290.61
					,	43,625.99	(10,684.01)	56,290.61
Hyperion Sma	Il Growth Companies Fd (	BNT0101AU3)						
01/07/2021	Opening Balance				Opening Balance	13,342.94		72,434.82
26/07/2021	Michelle Gargar	07/02/2023		System Journal	Revaluation - 26/07/2021 @ \$5.396100 (Exit) - 13,342.940300 Units on hand		(434.98)	71,999.84
27/07/2021	Michelle Gargar	31/05/2023		System Journal	Revaluation - 27/07/2021 @ \$5.382200 (Exit) - 13,342.940300 Units on hand		(185.47)	71,814.37
31/05/2022	j.catacutan@connectus accountants.com.au	09/11/2022	j.catacutan@connectu saccountants.com.au	System Journal	Revaluation - 27/05/2022 @ \$3.944000 (Exit) - 13,342.940300 Units on hand		(19,810.26)	52,004.11
30/06/2022	j.catacutan@connectus accountants.com.au	09/11/2022	j.catacutan@connectu saccountants.com.au	System Journal	Revaluation - 28/06/2022 @ \$3.868900 (Exit) - 13,342.940300 Units on hand		(1,002.06)	51,002.05
30/06/2022	Michelle Gargar	07/02/2023		System Journal	Revaluation - 30/06/2022 @ \$3.349700 (Custom) - 13,342.940300 Units on hand		(6,927.65)	44,074.40
30/06/2022	Michelle Gargar	07/02/2023		System Journal	Revaluation - 30/06/2022 @ \$3.349700 (Custom) - 13,342.940300 Units on hand		434.98	44,509.38
30/06/2022	Michelle Gargar	31/05/2023		System Journal	Revaluation - 30/06/2022 @ \$3.349700 (Custom) - 13,342.940300 Units on hand		185.47	44,694.85
					,	13,342.94	(27,739.97)	44,694.85
Bentham Glob	al Income Fund (CSA003	8AU12)						
01/07/2021	Opening Balance				Opening Balance	47,800.96		50,181.45
26/07/2021	Michelle Gargar	07/02/2023		System Journal	Revaluation - 26/07/2021 @ \$1.048200 (Exit) - 47,800.958100 Units on hand		(76.49)	50,104.96



ction Source Pro Dat	ocessed ate	Last Modified By	Transaction Type	Description	Units	Amount \$	Balance
e Gargar 31/	/05/2023		System Journal	Revaluation - 27/07/2021 @ \$1.046800 (Exit) - 47,800.958100 Units on hand		(66.92)	50,038.04
utan@connectus 09/ tants.com.au	9/11/2022	j.catacutan@connectu saccountants.com.au	System Journal	Revaluation - 26/05/2022 @ \$1.038400 (Exit) - 47,800.958100 Units on hand		(544.94)	49,493.10
utan@connectus 09/ tants.com.au	)/11/2022	j.catacutan@connectu saccountants.com.au	System Journal	Revaluation - 27/06/2022 @ \$1.011000 (Exit) - 47,800.958100 Units on hand		(1,309.74)	48,183.36
e Gargar 07/	7/02/2023		System Journal	Revaluation - 30/06/2022 @ \$1.005600 (Custom) - 47,800.958100 Units on hand		(258.13)	47,925.23
e Gargar 07/	7/02/2023		System Journal	Revaluation - 30/06/2022 @ \$1.005600 (Custom) - 47,800.958100 Units on hand		76.49	48,001.72
e Gargar 31/	/05/2023		System Journal	Revaluation - 30/06/2022 @ \$1.005600 (Custom) - 47,800.958100 Units on hand		66.92	48,068.64
					47,800.96	(2,112.81)	48,068.64
Ws Class (ETL0015A	<u>5AU9)</u>						
g Balance				Opening Balance	54,647.82		54,341.79
e Gargar 07/	7/02/2023		System Journal	Revaluation - 26/07/2021 @ \$1.010100 (Exit) - 54,647.822600 Units on hand		857.98	55,199.77
e Gargar 31/	/05/2023		System Journal	Revaluation - 27/07/2021 @ \$1.008700 (Exit) - 54,647.822600 Units on hand		(76.51)	55,123.26
utan@connectus 09/ tants.com.au	9/11/2022	j.catacutan@connectu saccountants.com.au	System Journal	Revaluation - 27/05/2022 @ \$0.897700 (Exit) - 54,647.822600 Units on hand		(5,284.44)	49,838.82
utan@connectus 09/ tants.com.au	)/11/2022	j.catacutan@connectu saccountants.com.au	System Journal	Revaluation - 28/06/2022 @ \$0.873600 (Exit) - 54,647.822600 Units on hand		(1,317.01)	48,521.81
e Gargar 07/	7/02/2023		System Journal	Revaluation - 30/06/2022 @ \$0.876600 (Custom) - 54.647.822600 Units on hand		163.94	48,685.75
e Gargar 07/	7/02/2023		System Journal	Revaluation - 30/06/2022 @ \$0.876600 (Custom) - 54,647.822600 Units on hand		(857.98)	47,827.77
e Gargar 31/	/05/2023		System Journal	Revaluation - 30/06/2022 @ \$0.876600 (Custom) - 54,647.822600 Units on hand		76.51	47,904.28
					54,647.82	(6,437.51)	47,904.28



Balance (	Amount \$	Units	Description	Transaction Type	Last Modified By	Processed Date	Transaction Source	Transaction Date
95,137.61		95,290.08	Opening Balance				Opening Balance	01/07/2021
95,871.35	733.74		Revaluation - 26/07/2021 @ \$1.006100 (Exit) - 95,290.077700 Units on hand	System Journal		07/02/2023	Michelle Gargar	26/07/2021
95,966.64	95.29		Revaluation - 27/07/2021 @ \$1.007100 (Exit) - 95,290.077700 Units on hand	System Journal		31/05/2023	Michelle Gargar	27/07/2021
88,324.38	(7,642.26)		Revaluation - 27/05/2022 @ \$0.918200 (Exit) - 95,290.077700 Units on hand	System Journal	j.catacutan@connectu saccountants.com.au	09/11/2022	j.catacutan@connectus accountants.com.au	31/05/2022
85,322.74	(3,001.64)		Revaluation - 28/06/2022 @ \$0.886700 (Exit) - 95,290.077700 Units on hand	System Journal	j.catacutan@connectu saccountants.com.au	09/11/2022	j.catacutan@connectus accountants.com.au	30/06/2022
85,837.31	514.57		Revaluation - 30/06/2022 @ \$0.892100 (Custom) - 95.290.077700 Units on hand	System Journal		07/02/2023	Michelle Gargar	30/06/2022
85,103.57	(733.74)		Revaluation - 30/06/2022 @ \$0.892100 (Custom) - 95,290.077700 Units on hand	System Journal		07/02/2023	Michelle Gargar	30/06/2022
85,008.28	(95.29)		Revaluation - 30/06/2022 @ \$0.892100 (Custom) - 95,290.077700 Units on hand	System Journal		31/05/2023	Michelle Gargar	30/06/2022
85,008.28	(10,129.33)	95,290.08	,					
						<u>15)</u>	quities Fund (FID0008AU	Fidelity Aust E
103,374.15		2,648.48	Opening Balance				Opening Balance	01/07/2021
104,917.95	1,543.80		Revaluation - 26/07/2021 @ \$39.614400 (Exit) - 2,648.480000 Units on hand	System Journal		07/02/2023	Michelle Gargar	26/07/2021
105,545.64	627.69		Revaluation - 27/07/2021 @ \$39.851400 (Exit) - 2,648.480000 Units on hand	System Journal		31/05/2023	Michelle Gargar	27/07/2021
130,545.64	25,000.00	602.82	FIDELITY AUSTRALIAN EQUITIES FUND DD	Bank Statement	michelle@pamilyaacco untants.com.au	07/02/2023	Bank Data Service	24/09/2021
131,428.91	883.27		Revaluation - 27/05/2022 @ \$39.365000 (Exit) - 2,648.480000 Units on hand	System Journal	j.catacutan@connectu saccountants.com.au	09/11/2022	j.catacutan@connectus accountants.com.au	31/05/2022
123,794.93	(7,633.98)		Revaluation - 28/06/2022 @ \$36.482600 (Exit) - 2,648.480000 Units on hand	System Journal	j.catacutan@connectu saccountants.com.au	09/11/2022	j.catacutan@connectus accountants.com.au	30/06/2022
106,833.76	(16,961.17)		Revaluation - 30/06/2022 @ \$32.190900 (Custom) - 3.251.300000 Units on hand	System Journal		07/02/2023	Michelle Gargar	30/06/2022
105,289.96	(1,543.80)		Revaluation - 30/06/2022 @ \$32.190900 (Custom) - 3,251.300000 Units on hand	System Journal		07/02/2023	Michelle Gargar	30/06/2022

## **General Ledger - Audit View**



Transaction Date	Transaction Source	Processed Date	Last Modified By	Transaction Type	Description	Units	Amount \$	Balance \$
30/06/2022	Michelle Gargar	31/05/2023		System Journal	Revaluation - 30/06/2022 @ \$32.190900 (Custom) - 3,251.300000 Units on hand		(627.69)	104,662.27
					,	3,251.30	1,288.12	104,662.27
Franklin Globa	al Growth Fund-Cl W (FR	T0009AU12)						
01/07/2021	Opening Balance				Opening Balance	30,554.36		73,987.38
26/07/2021	Michelle Gargar	07/02/2023		System Journal	Revaluation - 26/07/2021 @ \$2.518900 (Exit) - 30,554.360000 Units on hand		2,976.00	76,963.38
27/07/2021	Michelle Gargar	31/05/2023		System Journal	Revaluation - 27/07/2021 @ \$2.512600 (Exit) - 30,554.360000 Units on hand		(192.50)	76,770.88
31/05/2022	j.catacutan@connectus accountants.com.au	09/11/2022	j.catacutan@connectu saccountants.com.au	System Journal	Revaluation - 27/05/2022 @ \$2.037400 (Exit) - 30,554.360000 Units on hand		(11,735.93)	65,034.95
30/06/2022	j.catacutan@connectus accountants.com.au	09/11/2022	j.catacutan@connectu saccountants.com.au	System Journal	Revaluation - 28/06/2022 @ \$1.982300 (Exit) - 30,554.360000 Units on hand		(1,683.54)	63,351.41
30/06/2022	Michelle Gargar	07/02/2023		System Journal	Revaluation - 30/06/2022 @ \$1.957200 (Custom) - 30,554.360000 Units on hand		(766.92)	62,584.49
30/06/2022	Michelle Gargar	07/02/2023		System Journal	Revaluation - 30/06/2022 @ \$1.957200 (Custom) - 30,554.360000 Units on hand		(2,976.00)	59,608.49
30/06/2022	Michelle Gargar	31/05/2023		System Journal	Revaluation - 30/06/2022 @ \$1.957200 (Custom) - 30,554.360000 Units on hand		192.50	59,800.99
						30,554.36	(14,186.39)	59,800.99
Greencape Hi	gh Conviction Fund (HO\	V0035AU13)						
01/07/2021	Opening Balance				Opening Balance	73,248.04		121,115.64
26/07/2021	Michelle Gargar	07/02/2023		System Journal	Revaluation - 26/07/2021 @ \$1.679200 (Exit) - 73,248.041600 Units on hand		1,882.47	122,998.11
27/07/2021	Michelle Gargar	31/05/2023		System Journal	Revaluation - 27/07/2021 @ \$1.684500 (Exit) - 73,248.041600 Units on hand		388.22	123,386.33
31/05/2022	j.catacutan@connectus accountants.com.au	09/11/2022	j.catacutan@connectu saccountants.com.au	System Journal	Revaluation - 27/05/2022 @ \$1.621800 (Exit) - 73,248.041600 Units on hand		(2,321.97)	121,064.36
30/06/2022	j.catacutan@connectus accountants.com.au	09/11/2022	j.catacutan@connectu saccountants.com.au	System Journal	Revaluation - 28/06/2022 @ \$1.536500 (Exit) - 73,248.041600 Units on hand		(6,248.05)	114,816.31

## **General Ledger - Audit View**



Transaction Date	Transaction Source	Processed Date	Last Modified By	Transaction Type	Description	Units	Amount \$	Balance \$
30/06/2022	Michelle Gargar	07/02/2023		System Journal	Revaluation - 30/06/2022 @ \$1.353300 (Custom) - 73,248.041600 Units on hand		(13,419.05)	101,397.26
30/06/2022	Michelle Gargar	07/02/2023		System Journal	Revaluation - 30/06/2022 @ \$1.353300 (Custom) - 73,248.041600 Units on hand		(1,882.47)	99,514.79
30/06/2022	Michelle Gargar	31/05/2023		System Journal	Revaluation - 30/06/2022 @ \$1.353300 (Custom) - 73,248.041600 Units on hand		(388.22)	99,126.57
						73,248.04	(21,989.07)	99,126.57
Ardea Real O	utcome Fund (HOW0098	<u> </u>						
01/07/2021	Opening Balance				Opening Balance	31,529.16		29,848.66
26/07/2021	Michelle Gargar	07/02/2023		System Journal	Revaluation - 26/07/2021 @ \$0.949300 (Exit) - 31,529.164500 Units on hand		81.98	29,930.64
27/07/2021	Michelle Gargar	31/05/2023		System Journal	Revaluation - 27/07/2021 @ \$0.949200 (Exit) - 31,529.164500 Units on hand		(3.16)	29,927.48
31/05/2022	j.catacutan@connectua accountants.com.au	s 09/11/2022	j.catacutan@connectu saccountants.com.au	System Journal	Revaluation - 27/05/2022 @ \$0.915700 (Exit) - 31,529.164500 Units on hand		(977.40)	28,950.08
30/06/2022	j.catacutan@connectue accountants.com.au	s 09/11/2022	j.catacutan@connectu saccountants.com.au	System Journal	Revaluation - 28/06/2022 @ \$0.937100 (Exit) - 31,529.164500 Units on hand		674.72	29,624.80
30/06/2022	Michelle Gargar	07/02/2023		System Journal	Revaluation - 30/06/2022 @ \$0.872300 (Custom) - 31,529.164500 Units on hand		(2,043.09)	27,581.71
30/06/2022	Michelle Gargar	07/02/2023		System Journal	Revaluation - 30/06/2022 @ \$0.872300 (Custom) - 31,529.164500 Units on hand		(81.98)	27,499.73
30/06/2022	Michelle Gargar	31/05/2023		System Journal	Revaluation - 30/06/2022 @ \$0.872300 (Custom) - 31,529.164500 Units on hand		3.16	27,502.89
						31,529.16	(2,345.77)	27,502.89
Janus Hender	rson Aust Fixed Interest (	<u>IOF0046AU12)</u>						
01/07/2021	Opening Balance				Opening Balance	24,495.39		26,263.96
26/07/2021	Michelle Gargar	07/02/2023		System Journal	Revaluation - 26/07/2021 @ \$1.025900 (Exit) - 24,495.394800 Units on hand		(1,134.13)	25,129.83
27/07/2021	Michelle Gargar	31/05/2023		System Journal	Revaluation - 27/07/2021 @ \$1.025000 (Exit) - 24,495.394800 Units on hand		(22.05)	25,107.78
31/05/2022	j.catacutan@connectua accountants.com.au	s 09/11/2022	j.catacutan@connectu saccountants.com.au	System Journal	Revaluation - 27/05/2022 @ \$0.904800 (Exit) - 24,495.394800 Units on hand		(4,100.53)	21,007.25

### **General Ledger - Audit View**

For The Period 01 July 2021 - 30 June 2022

Michelle Gargar

31/05/2023

27/07/2021

Transaction Date	Transaction Source	Processed Date	Last Modified By	Transaction Type	Description	Units	Amount \$	Balance \$
30/06/2022	j.catacutan@connectus accountants.com.au	09/11/2022	j.catacutan@connectu saccountants.com.au	System Journal	Revaluation - 28/06/2022 @ \$0.874800 (Exit) - 24,495.394800 Units on hand		(734.86)	20,272.39
30/06/2022	Michelle Gargar	07/02/2023		System Journal	Revaluation - 30/06/2022 @ \$0.881000 (Exit) - 24,495.394800 Units on hand		151.87	20,424.26
30/06/2022	Michelle Gargar	07/02/2023		System Journal	Revaluation - 30/06/2022 @ \$0.881000 (Exit) - 24,495.394800 Units on hand		1,134.13	21,558.39
30/06/2022	Michelle Gargar	31/05/2023		System Journal	Revaluation - 30/06/2022 @ \$0.881000 (Exit) - 24,495.394800 Units on hand		22.05	21,580.44
						24,495.39	(4,683.52)	21,580.44
Lazard Global	Listed Infrastructure (LAZ	<u>20014AU13)</u>						
01/07/2021	Opening Balance				Opening Balance	48,986.26		65,945.31
26/07/2021	Michelle Gargar	07/02/2023		System Journal	Revaluation - 26/07/2021 @ \$1.353800 (Exit) - 48,986.262000 Units on hand		372.29	66,317.60
27/07/2021	Michelle Gargar	31/05/2023		System Journal	Revaluation - 27/07/2021 @ \$1.357100 (Exit) - 48,986.262000 Units on hand		161.66	66,479.26
31/05/2022	j.catacutan@connectus accountants.com.au	09/11/2022	j.catacutan@connectu saccountants.com.au	System Journal	Revaluation - 27/05/2022 @ \$1.475700 (Exit) - 48,986.262000 Units on hand		6,343.72	72,822.98
30/06/2022	j.catacutan@connectus accountants.com.au	09/11/2022	j.catacutan@connectu saccountants.com.au	System Journal	Revaluation - 28/06/2022 @ \$1.415900 (Exit) - 48,986.262000 Units on hand		(2,929.38)	69,893.60
30/06/2022	Michelle Gargar	07/02/2023		System Journal	Revaluation - 30/06/2022 @ \$1.403300 (Custom) - 48,986.262000 Units on hand		(617.23)	69,276.37
30/06/2022	Michelle Gargar	07/02/2023		System Journal	Revaluation - 30/06/2022 @ \$1.403300 (Custom) - 48,986.262000 Units on hand		(372.29)	68,904.08
30/06/2022	Michelle Gargar	31/05/2023		System Journal	Revaluation - 30/06/2022 @ \$1.403300 (Custom) - 48,986.262000 Units on hand		(161.66)	68,742.42
						48,986.26	2,797.11	68,742.42
IFP Global Fra	anchise Fund (MAQ0404A	<u>(U3)</u>						
01/07/2021	Opening Balance				Opening Balance	43,417.77		105,878.57
26/07/2021	Michelle Gargar	07/02/2023		System Journal	Revaluation - 26/07/2021 @ \$2.514600 (Exit) - 43,417.770000 Units on hand		3,299.75	109,178.32

Revaluation - 27/07/2021 @ \$2.508600 (Exit) -

43,417.770000 Units on hand

System Journal



(260.50)

108,917.82



Transaction Date	Transaction Source	Processed Date	Last Modified By	Transaction Type	Description	Units	Amount \$	Balance
31/05/2022	j.catacutan@connectus accountants.com.au	09/11/2022	j.catacutan@connectu saccountants.com.au	System Journal	Revaluation - 27/05/2022 @ \$2.536300 (Exit) - 43,417.770000 Units on hand		4,241.92	113,159.74
30/06/2022	j.catacutan@connectus accountants.com.au	09/11/2022	j.catacutan@connectu saccountants.com.au	System Journal	Revaluation - 28/06/2022 @ \$2.467400 (Exit) - 43,417.770000 Units on hand		(2,991.48)	110,168.26
30/06/2022	Michelle Gargar	07/02/2023		System Journal	Revaluation - 30/06/2022 @ \$2.149100 (Custom) - 43.417.770000 Units on hand		(13,819.88)	96,348.38
30/06/2022	Michelle Gargar	07/02/2023		System Journal	Revaluation - 30/06/2022 @ \$2.149100 (Custom) -		(3,299.75)	93,048.63
30/06/2022	Michelle Gargar	31/05/2023		System Journal	43,417.770000 Units on hand Revaluation - 30/06/2022 @ \$2.149100 (Custom) - 43.417.770000 Units on hand		260.50	93,309.13
						43,417.77	(12,569.44)	93,309.13
Arrowstreet Gl	ob Equity Fund (MAQ046	4AU2)						
01/07/2021	Opening Balance				Opening Balance	38,446.40		44,782.37
26/07/2021	Michelle Gargar	07/02/2023		System Journal	Revaluation - 26/07/2021 @ \$1.199100 (Exit) - 38.446.400000 Units on hand		1,318.71	46,101.08
31/05/2022	j.catacutan@connectus accountants.com.au	09/11/2022	j.catacutan@connectu saccountants.com.au	System Journal	Revaluation - 27/05/2022 @ \$1.166200 (Exit) - 38,446.400000 Units on hand		53.82	46,154.90
30/06/2022	j.catacutan@connectus accountants.com.au	09/11/2022	j.catacutan@connectu saccountants.com.au	System Journal	Revaluation - 28/06/2022 @ \$1.118800 (Exit) - 38,446.400000 Units on hand		(1,822.36)	44,332.54
30/06/2022	Michelle Gargar	07/02/2023		System Journal	Revaluation - 30/06/2022 @ \$1.047900 (Custom) - 38.446.400000 Units on hand		(2,725.85)	41,606.69
30/06/2022	Michelle Gargar	07/02/2023		System Journal	Revaluation - 30/06/2022 @ \$1.047900 (Custom) - 38.446.400000 Units on hand		(1,318.71)	40,287.98
					03, 1.31, 100000 0.1110 0.1110.11	38,446.40	(4,494.39)	40,287.98
Magellan Glob	al Fd (MGE0001AU3)							
01/07/2021	Opening Balance				Opening Balance	41,426.51		111,337.88
26/07/2021	Michelle Gargar	07/02/2023		System Journal	Revaluation - 26/07/2021 @ \$2.796700 (Exit) - 41.426.506800 Units on hand		4,519.63	115,857.51
27/07/2021	Michelle Gargar	31/05/2023		System Journal	Revaluation - 27/07/2021 @ \$2.782700 (Exit) - 41,426.506800 Units on hand		(579.97)	115,277.54



Balance \$	Amount \$	Units	Description	Transaction Type	Last Modified By	Processed Date	Transaction Source	Transaction Date
104,067.53	(11,210.01)		Revaluation - 27/05/2022 @ \$2.417000 (Exit) - 41,426.506800 Units on hand	System Journal	j.catacutan@connectu saccountants.com.au	09/11/2022	j.catacutan@connectus accountants.com.au	31/05/2022
11,320.04	(92,747.49)	(41,426.51)	MAGELLAN MAGELLAN0002994601 50 (Auto reprocessed due to distribution entered / deleted on 30/06/2022)	Bank Statement	michelle@pamilyaacco untants.com.au	07/02/2023	Bank Data Service	06/06/2022
3,939.66	(7,380.38)		Unrealised Gain writeback as at 06/06/2022	System Journal		07/02/2023	SYSTEM	06/06/2022
455.69	(3,483.97)		Revaluation - 28/06/2022 @ \$2.332900 (Exit) - 41,426.506800 Units on hand	System Journal	j.catacutan@connectu saccountants.com.au	09/11/2022	j.catacutan@connectus accountants.com.au	30/06/2022
3,939.66	3,483.97		Revaluation - 30/06/2022 @ \$0.000000 - 0.000000 Units on hand	System Journal		07/02/2023	Michelle Gargar	30/06/2022
(579.97)	(4,519.63)		Revaluation - 30/06/2022 @ \$0.000000 - 0.000000 Units on hand	System Journal		07/02/2023	Michelle Gargar	30/06/2022
0.00	579.97		Revaluation - 30/06/2022 @ \$0.000000 - 0.000000 Units on hand	System Journal		31/05/2023	Michelle Gargar	30/06/2022
0.00	(111,337.88)	0.00						5 110 111
						<u>J14)</u>	Comps Fund (RFA0819AL	
38,320.49		16,385.38	Opening Balance				Opening Balance	01/07/2021
38,341.79	21.30		Revaluation - 26/07/2021 @ \$2.340000 (Exit) - 16,385.380000 Units on hand	System Journal		07/02/2023	Michelle Gargar	26/07/2021
38,238.56	(103.23)		Revaluation - 27/07/2021 @ \$2.333700 (Exit) - 16,385.380000 Units on hand	System Journal		31/05/2023	Michelle Gargar	27/07/2021
(1,761.44)	(40,000.00)	(16,385.38)	pendal pendal000002557209 50	Bank Statement	michelle@pamilyaacco untants.com.au	07/02/2023	Bank Data Service	21/09/2021
(81.93)	1,679.51		Unrealised Gain writeback as at 21/09/2021	System Journal		07/02/2023	SYSTEM	21/09/2021
(3,352.45)	(3,270.52)		Revaluation - 27/05/2022 @ \$2.139100 (Exit) - 16,385.380000 Units on hand	System Journal	j.catacutan@connectu saccountants.com.au	09/11/2022	j.catacutan@connectus accountants.com.au	31/05/2022
(5,674.26)	(2,321.81)		Revaluation - 28/06/2022 @ \$1.997400 (Exit) - 16,385.380000 Units on hand	System Journal	j.catacutan@connectu saccountants.com.au	09/11/2022	j.catacutan@connectus accountants.com.au	30/06/2022
	5,592.33		Revaluation - 30/06/2022 @ \$0.000000 -	System Journal		07/02/2023	Michelle Gargar	30/06/2022
(81.93)	0,002.00		0.000000 Units on hand					

## **General Ledger - Audit View**



Transaction Date	Transaction Source	Processed Date	Last Modified By	Transaction Type	Description	Units	Amount \$	Balance \$
					0.000000 Units on hand			
30/06/2022	Michelle Gargar	31/05/2023		System Journal	Revaluation - 30/06/2022 @ \$0.000000 - 0.000000 Units on hand		103.23	0.00
						0.00	(38,320.49)	0.00
Resolution Ca	p Glbl Prop Sec Fund (Wi	HT0015AU26)						
01/07/2021	Opening Balance				Opening Balance	40,044.36		74,354.36
26/07/2021	Michelle Gargar	07/02/2023		System Journal	Revaluation - 26/07/2021 @ \$1.930600 (Exit) - 40,044.356800 Units on hand		2,955.28	77,309.64
27/07/2021	Michelle Gargar	31/05/2023		System Journal	Revaluation - 27/07/2021 @ \$1.940800 (Exit) - 40,044.356800 Units on hand		408.45	77,718.09
31/05/2022	j.catacutan@connectus accountants.com.au	09/11/2022	j.catacutan@connectu saccountants.com.au	System Journal	Revaluation - 27/05/2022 @ \$1.861100 (Exit) - 40,044.356800 Units on hand		172.19	77,890.28
30/06/2022	j.catacutan@connectus accountants.com.au	09/11/2022	j.catacutan@connectu saccountants.com.au	System Journal	Revaluation - 28/06/2022 @ \$1.729300 (Exit) - 40,044.356800 Units on hand		(5,277.84)	72,612.44
30/06/2022	Michelle Gargar	07/02/2023		System Journal	Revaluation - 30/06/2022 @ \$1.658600 (Custom) - 40.044.356800 Units on hand		(2,831.14)	69,781.30
30/06/2022	Michelle Gargar	07/02/2023		System Journal	Revaluation - 30/06/2022 @ \$1.658600 (Custom) - 40,044.356800 Units on hand		(2,955.28)	66,826.02
30/06/2022	Michelle Gargar	27/02/2023		System Journal	Revaluation - 30/06/2022 @ \$1.655300 (Custom) - 40,044.356800 Units on hand		(132.15)	66,693.87
30/06/2022	Michelle Gargar	31/05/2023		System Journal	Revaluation - 30/06/2022 @ \$1.655300 (Custom) - 40,044.356800 Units on hand		(408.45)	66,285.42
						40,044.36	(8,068.94)	66,285.42
Plato Aust Sha	ares Income Fund CI A (V	VHT0039AU14)						
01/07/2021	Opening Balance				Opening Balance	76,005.82		99,894.45
26/07/2021	Michelle Gargar	07/02/2023		System Journal	Revaluation - 26/07/2021 @ \$1.332400 (Exit) - 76,005.817900 Units on hand		1,375.70	101,270.15
27/07/2021	Michelle Gargar	31/05/2023		System Journal	Revaluation - 27/07/2021 @ \$1.342700 (Exit) - 76,005.817900 Units on hand		782.86	102,053.01
31/05/2022	j.catacutan@connectus accountants.com.au	09/11/2022	j.catacutan@connectu saccountants.com.au	System Journal	Revaluation - 27/05/2022 @ \$1.223100 (Exit) - 76,005.817900 Units on hand		(6,931.73)	95,121.28
30/06/2022	j.	09/11/2022	j.	System Journal	Revaluation - 28/06/2022 @ \$1.166600		(4,294.33)	90,826.95



30/06/2022 Mid	ichelle Gargar	07/02/2023 07/02/2023 31/05/2023	catacutan@connectus accountants.com.au	System Journal	(Exit) - 76,005.817900 Units on hand  Revaluation - 30/06/2022 @ \$1.082900 (Custom) - 76,005.817900 Units on hand		(6,361.69)	04.405.00
	ichelle Gargar	07/02/2023		•			(6,361.69)	04 405 00
30/06/2022 Mid	J			System Journal			( , /	84,465.26
	ichelle Gargar	31/05/2023		-,	Revaluation - 30/06/2022 @ \$1.082900 (Custom) - 76,005.817900 Units on hand		(1,375.70)	83,089.56
30/06/2022 Mid				System Journal	Revaluation - 30/06/2022 @ \$1.082900 (Custom) - 76,005.817900 Units on hand		(782.86)	82,306.70
						76,005.82	(17,587.75)	82,306.70
Tfs Sandalwood Pr	Project 2008 (PR 2008/	4) (ZZTFSSANI	DYYPnG37azUu)					
01/07/2021 Op	pening Balance				Opening Balance	3.00		0.00
	ichelle@pamilyaacco itants.com.au	27/02/2023		General Journal	clear out Sandalwood asset as it doesn't exist	(3.00)	0.00	0.00
un	itants.com.au					0.00	0.00	0.00
Shares in Listed Cor	mpanies (Australian)	(77600)						
BHP Group Limited	ed (BHP.AX)							
01/07/2021 Op	pening Balance				Opening Balance	182.00		8,839.74
26/07/2021 Mid	ichelle Gargar	07/02/2023		System Journal	Revaluation - 26/07/2021 @ \$51.910000 (System Price) - 182.000000 Units on hand		607.88	9,447.62
27/07/2021 Mid	ichelle Gargar	31/05/2023		System Journal	Revaluation - 27/07/2021 @ \$53.360000 (System Price) - 182.000000 Units on hand		263.90	9,711.52
•	atacutan@connectus countants.com.au	09/11/2022	j.catacutan@connectu saccountants.com.au	System Journal	Revaluation - 30/05/2022 @ \$44.910000 (System Price) - 182.000000 Units on hand		(666.12)	9,045.40
-	atacutan@connectus countants.com.au	09/11/2022	j.catacutan@connectu saccountants.com.au	System Journal	Revaluation - 29/06/2022 @ \$42.760000 (System Price) - 182.000000 Units on hand		(391.30)	8,654.10
30/06/2022 Mid	ichelle Gargar	07/02/2023		System Journal	Revaluation - 30/06/2022 @ \$41.250000 (System Price) - 182.000000 Units on hand		(274.82)	8,379.28
30/06/2022 Mid	ichelle Gargar	07/02/2023		System Journal	Revaluation - 30/06/2022 @ \$41.250000 (System Price) - 182.000000 Units on hand		(607.88)	7,771.40
30/06/2022 Mid	ichelle Gargar	31/05/2023		System Journal	Revaluation - 30/06/2022 @ \$41.250000 (System Price) - 182.000000 Units on hand		(263.90)	7,507.50
					1 1100) 102.000000 Office Official	182.00	(1,332.24)	7,507.50

### **General Ledger - Audit View**

For The Period 01 July 2021 - 30 June 2022

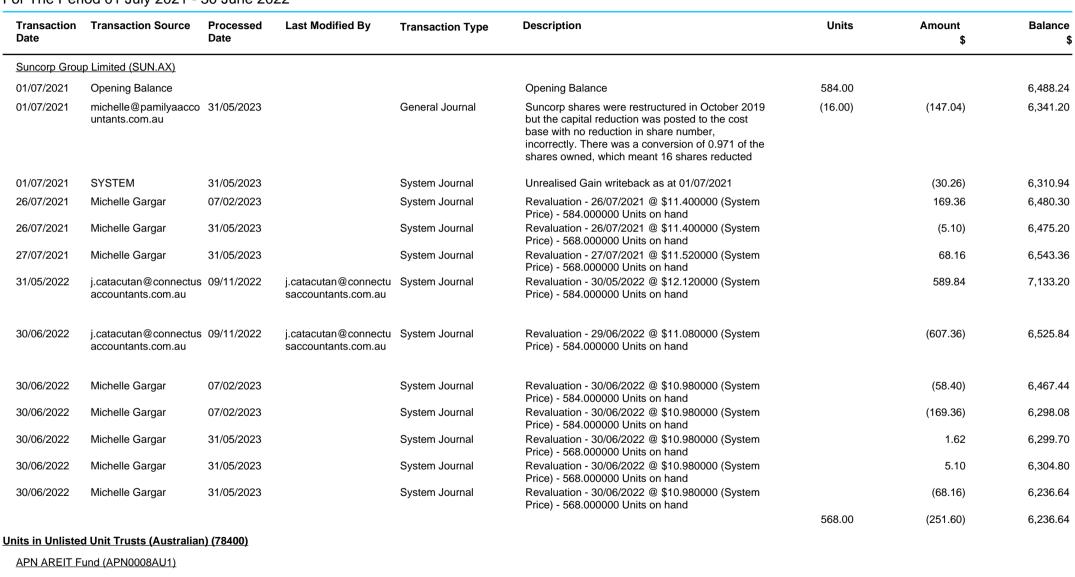
01/07/2021

01/07/2021

Opening Balance

slow@bglcorp.com.

08/02/2023



Opening Balance

General Journal



(1,338.21)

0.00

1,338.21

## **General Ledger - Audit View**



Transaction Date	Transaction Source	Processed Date	Last Modified By	Transaction Type	Description	Units	Amount \$	Balance \$
	au					0.00	1,338.21	0.00
SGH ICE (ETI	L0062AU1)					0.00	1,330.21	0.00
01/07/2021	Opening Balance				Opening Balance			2,399.57
01/07/2021	slow@bglcorp.com.au	08/02/2023		General Journal			(2,399.57)	0.00
						0.00	(2,399.57)	0.00
Franklin Globa	al Growth Fund - Class W	(FRT0009AU1	<u>1)</u>					
01/07/2021	Opening Balance				Opening Balance			650.38
01/07/2021	slow@bglcorp.com.au	08/02/2023		General Journal			(650.38)	0.00
						0.00	(650.38)	0.00
Greencape Hi	gh Conviction Fund (HOV	V0035AU11)						
01/07/2021	Opening Balance				Opening Balance			2,608.15
01/07/2021	slow@bglcorp.com.au	08/02/2023		General Journal			(2,608.15)	0.00
						0.00	(2,608.15)	0.00
Janus Hender	son Aust Fixed Interest F	und (IOF0046A	<u>U11)</u>					
01/07/2021	Opening Balance				Opening Balance			(193.52)
01/07/2021	slow@bglcorp.com.au	08/02/2023		General Journal			193.52	0.00
						0.00	193.52	0.00
Lazard Global	Listed Infrastructure Fun	d (LAZ0014AU	<u>11)</u>					
01/07/2021	Opening Balance				Opening Balance			(4,011.54)
01/07/2021	slow@bglcorp.com.au	08/02/2023		General Journal			4,011.54	0.00
						0.00	4,011.54	0.00
Pendal Small	Comps Fund (RFA0819A	. <u>U11)</u>						
01/07/2021	Opening Balance				Opening Balance			2,230.05
01/07/2021	slow@bglcorp.com.au	08/02/2023		General Journal			(2,230.05)	0.00
						0.00	(2,230.05)	0.00



Transaction Date	Transaction Source	Processed Date	Last Modified By	Transaction Type	Description	Units	Amount \$	Balance \$
Resolution Ca	p Glbl Prop Sec Fund - C	lass A (WHT00	15AU19 <u>)</u>					
01/07/2021	Opening Balance				Opening Balance			2,242.48
01/07/2021	slow@bglcorp.com.au	08/02/2023		General Journal			(2,242.48)	0.00
						0.00	(2,242.48)	0.00
Plato Australia	an Shares Income Fund (V	VHT0039AU11	1					
01/07/2021	Opening Balance				Opening Balance			2,372.44
01/07/2021	slow@bglcorp.com.au	08/02/2023		General Journal			(2,372.44)	0.00
						0.00	(2,372.44)	0.00
Arrowstreet G	lob Equity Fund (ZZARRC	DW)						
01/07/2021	Opening Balance				Opening Balance			(1,866.70)
01/07/2021	slow@bglcorp.com.au	08/02/2023		General Journal			1,866.70	0.00
						0.00	1,866.70	0.00
Lm - Mortgage	e Income Fund (ZZLMFMI	<u>F)</u>						
01/07/2021	Opening Balance				Opening Balance	28,721.95		1,148.88
26/07/2021	Michelle Gargar	07/02/2023		System Journal	Revaluation - 30/06/2020 @ \$0.056000 (Net Asset Value) - 28,721.950000 Units on hand		459.55	1,608.43
31/05/2022	j.catacutan@connectus accountants.com.au	09/11/2022	j.catacutan@connectu saccountants.com.au	System Journal	Revaluation - 31/12/2021 @ \$0.032000 (Net Asset Value) - 28,721.950000 Units on hand		(229.78)	1,378.65
30/06/2022	j.catacutan@connectus accountants.com.au	09/11/2022	j.catacutan@connectu saccountants.com.au	System Journal	Revaluation - 20/05/2022 @ \$0.000000 (Custom) - 28,721.950000 Units on hand		(919.10)	459.55
30/06/2022	Michelle Gargar	07/02/2023		System Journal	Revaluation - 30/06/2022 @ \$0.096000 (Custom) - 28,721.950000 Units on hand		2,757.31	3,216.86
30/06/2022	Michelle Gargar	07/02/2023		System Journal	Revaluation - 30/06/2022 @ \$0.096000 (Custom) - 28,721.950000 Units on hand		(459.55)	2,757.31
					,	28,721.95	1,608.43	2,757.31
Pimco Austral	ian Bond Fund (ZZPIMAB	<u>F)</u>						
01/07/2021	Opening Balance				Opening Balance			(263.26)

## **General Ledger - Audit View**

For The Period 01 July 2021 - 30 June 2022

Transaction Date	Transaction Source	Processed Date	Last Modified By	Transaction Type	Description	Units	Amount \$	Balance \$
01/07/2021	slow@bglcorp.com.au	08/02/2023		General Journal			263.26	0.00
						0.00	263.26	0.00
GST Payable/Re	efundable (84000 <u>)</u>							
GST Payable	<u> (Refundable (84000)</u>							
01/07/2021	Opening Balance				Opening Balance			249.26
16/07/2021	Bank Data Service	07/02/2023	michelle@pamilyaacco untants.com.au	Bank Statement	JUNE 2021 IMS FEE DT		261.91	511.17
03/09/2021	Bank Data Service	07/02/2023	michelle@pamilyaacco untants.com.au	Bank Statement	ATO ATO56364264480I001 50		(858.00)	(346.83)
14/10/2021	Bank Data Service	07/02/2023	michelle@pamilyaacco untants.com.au	Bank Statement	SEPT 2021 IMS FEE DT		298.13	(48.70)
14/01/2022	Bank Data Service	07/02/2023	michelle@pamilyaacco untants.com.au	Bank Statement	DECEMBER 2021 IMS FEE DT		302.78	254.08
14/04/2022	Bank Data Service	07/02/2023	michelle@pamilyaacco untants.com.au	Bank Statement	30 MARCH 2022 IMS FEE DT		283.47	537.55
							288.29	537.55
Income Tax Pay	able/Refundable (85000	1)						
Income Tax P	ayable/Refundable (8500	0)						
01/07/2021	Opening Balance				Opening Balance			3,529.60
07/06/2022	Bank Data Service	07/02/2023	michelle@pamilyaacco untants.com.au	Bank Statement	ATO ATO007000016032915 50		(3,529.60)	0.00
30/06/2022	Michelle Gargar	31/05/2023		System Journal	Create Entries - Franking Credits Adjustment - 30/06/2022		9,735.08	9,735.08



6,205.48

9,735.08

**Account Name** 

#### **Trial Balance**

As at 30 June 2022

Last Year



Credits

**Debits** 

Units

Credits	s Debits	Account Name	Code	t Year
\$	\$	Distributions Received	23800	
3,641.04		APN AREIT Fund		(2,693.64)
4,773.10		Hyperion Small Growth Companies Fd	23800/BNT0101AU3	(5,854.97)
1,567.62		Bentham Global Income Fund	23800/CSA0038AU12	(2,999.49)
325.39		PIMCO Aust Bond Fd -Ws Class	23800/ETL0015AU9	(530.86)
485.57		PIMCO Global Bond Fd - Ws Class		(1,558.93)
14,354.76		Fidelity Aust Equities Fund	23800/FID0008AU15	(4,293.59)
126.24		Franklin Global Growth Fund-Cl W	23800/FRT0009AU12	
12,921.18		Greencape High Conviction Fund	23800/HOW0035AU13	(10,121.91)
2,302.70		Ardea Real Outcome Fund	23800/HOW0098AU14	
51.21		Janus Henderson Aust Fixed Interest	23800/IOF0046AU12	(1,098.73)
5,348.97		Lazard Global Listed Infrastructure	23800/LAZ0014AU13	(1,960.27)
13,042.94		IFP Global Franchise Fund	23800/MAQ0404AU3	(6,066.74)
2,591.14		Arrowstreet Glob Equity Fund	23800/MAQ0464AU2	(8,316.48)
2,112.75		Magellan Global Fd	23800/MGE0001AU3	(3,206.25)
		Pendal Small Comps Fund	23800/RFA0819AU14	(5,177.09)
2,279.56		Resolution Cap Glbl Prop Sec Fund	23800/WHT0015AU26	(1,260.06)
10,670.39		Plato Aust Shares Income Fund Cl A	23800/WHT0039AU14	(3,310.50)
		Dividends Received	23900	
872.84		BHP Group Limited	23900/BHP.AX	(376.00)
403.28		Suncorp Group Limited	23900/SUN.AX	(204.48)
		Contributions	24200	
		(Contributions) O'Sullivan, Terence - Accumulation		(300,000.00)
	178,768.29	Changes in Market Values of Investments	24700	111,453.77)
		Interest Received		
78.87		Macquarie #5605	25000/MBL960895605	(106.12)
		Other Income	26500	
11.49		Rounding Adjustments	26500/OSULTF_ROUN DINGADJUS	

### **Trial Balance**

As at 30 June 2022



Last Year	Code	Account Name	Units Debit	s Credits
				\$ \$
6,655.00	30100	Accountancy Fees	1,320.0	0
3,607.00	30200	Administration Costs	275.0	0
259.00	30400	ATO Supervisory Levy	259.0	0
495.00	30700	Auditor's Remuneration	495.0	0
	37500	Investment Expenses		
8,973.80	37500/00003	Investment Expenses	15,665.9	3
4,520.25	37500/00005	Investment Professionals Fees		
	40500	Members Expenses		
	40500/HOWCHR00001 A	(Members Expenses) Howes, Christina Jean - Accumulation	11.4	9
	41600	Pensions Paid		
60,880.00	41600/O'SJUD00001P	(Pensions Paid) O'Sullivan, Judith - Pension (ABP (30/06/2009))	65,900.0	0
36,810.00	41600/O'STER00001P	(Pensions Paid) O'Sullivan, Terence - Pension (ABP (01/07/2007))	41,149.0	0
4,810.00	41600/O'STER00003P	(Pensions Paid) O'Sullivan, Terence - Pension (ABP (09/01/2015))		
7,500.00	41600/O'STER00076P	(Pensions Paid) O'Sullivan, Terence - Pension (Account Based Pension 3)	35,750.00	0
	46000	Benefits Paid/Transfers Out		
	46000/HOWCHR00001 A	(Benefits Paid/Transfers Out) Howes, Christina Jean - Accumulation	5,529.4	1
(3,529.60)	48500	Income Tax Expense		9,735.08
339,609.43	49000	Profit/Loss Allocation Account		257,427.00
	50010	Opening Balance		
(5,141.77)	50010/HOWCHR00001 A	(Opening Balance) Howes, Christina Jean - Accumulation		5,540.90
(655,002.20)	50010/O'SJUD00001P	(Opening Balance) O'Sullivan, Judith - Pension (ABP (30/06/2009))		677,098.07
(230,456.69)	50010/O'STER00001P	(Opening Balance) O'Sullivan, Terence - Pension (ABP (01/07/2007))		221,535.23
(160,403.56)	50010/O'STER00003P	(Opening Balance) O'Sullivan, Terence - Pension (ABP (09/01/2015))		0.00
	50010/O'STER00076P	(Opening Balance) O'Sullivan, Terence - Pension (Account Based Pension 3)		486,439.45
	52420	Contributions		

**Account Name** 

#### **Trial Balance**

As at 30 June 2022

Last Year



Credits

**Debits** 

Units

Cieuita	Office Debits	Account Name		
\$	\$			
0.00		(Contributions) O'Sullivan, Terence - Accumulation	52420/O'STER00002A	(300,000.00)
		Share of Profit/(Loss)	53100	
0.00		(Share of Profit/(Loss)) Howes, Christina Jean - Accumulation	53100/HOWCHR00001 A	(399.13)
	53,552.19	(Share of Profit/(Loss)) O'Sullivan, Judith - Pension (ABP (30/06/2009))	53100/O'SJUD00001P	(82,975.87)
	16,914.48	(Share of Profit/(Loss)) O'Sullivan, Terence - Pension (ABP (01/07/2007))	53100/O'STER00001P	(27,888.54)
0.00		(Share of Profit/(Loss)) O'Sullivan, Terence - Pension (ABP (09/01/2015))	53100/O'STER00003P	(12,156.43)
	38,620.43	(Share of Profit/(Loss)) O'Sullivan, Terence - Pension (Account Based Pension 3)	53100/O'STER00076P	(26,189.46)
		Members Expenses	54050	
	11.49	(Members Expenses) Howes, Christina Jean - Accumulation	54050/HOWCHR00001 A	
		Pensions Paid	54160	
	65,900.00	(Pensions Paid) O'Sullivan, Judith - Pension (ABP (30/06/2009))	54160/O'SJUD00001P	60,880.00
	41,149.00	(Pensions Paid) O'Sullivan, Terence - Pension (ABP (01/07/2007))	54160/O'STER00001P	36,810.00
0.00		(Pensions Paid) O'Sullivan, Terence - Pension (ABP (09/01/2015))	54160/O'STER00003P	4,810.00
	35,750.00	(Pensions Paid) O'Sullivan, Terence - Pension (Account Based Pension 3)	54160/O'STER00076P	7,500.00
		Benefits Paid/Transfers Out	54500	
	5,529.41	(Benefits Paid/Transfers Out) Howes, Christina Jean - Accumulation	54500/HOWCHR00001 A	
		Internal Transfers In	56100	
0.00		(Internal Transfers In) O'Sullivan, Terence - Accumulation	56100/O'STER00002A	(167,749.99)
0.00		(Internal Transfers In) O'Sullivan, Terence - Pension (Account Based Pension 3)	56100/O'STER00076P	(467,749.99)
		Internal Transfers Out	57100	
0.00		(Internal Transfers Out) O'Sullivan, Terence - Accumulation	57100/O'STER00002A	467,749.99
0.00		(Internal Transfers Out) O'Sullivan, Terence - Pension (ABP (09/01/2015))	57100/O'STER00003P	167,749.99
		Bank Accounts	60400	

### **Trial Balance**

As at 30 June 2022



Debits	Units	Account Name	Code	ast Year
\$				
		Distributions Receivable	61800	
303.42		APN AREIT Fund	61800/APN0008AU	303.42
4,773.10		Hyperion Small Growth Companies Fd	61800/BNT0101AU3	5,790.22
189.21		Bentham Global Income Fund	61800/CSA0038AU12	542.56
178.45		PIMCO Aust Bond Fd -Ws Class	61800/ETL0015AU9	27.36
255.03		PIMCO Global Bond Fd - Ws Class	61800/ETL0018AU12	122.63
10,928.16		Fidelity Aust Equities Fund	61800/FID0008AU15	3,679.43
126.24		Franklin Global Growth Fund-Cl W	61800/FRT0009AU12	0.00
10,762.52		Greencape High Conviction Fund	61800/HOW0035AU13	9,015.57
1,780.44		Ardea Real Outcome Fund	61800/HOW0098AU14	
		Janus Henderson Aust Fixed Interest	61800/IOF0046AU12	491.60
3,789.20		Lazard Global Listed Infrastructure	61800/LAZ0014AU13	1,393.66
13,042.94		IFP Global Franchise Fund	61800/MAQ0404AU3	6,066.74
2,401.74		Arrowstreet Glob Equity Fund	61800/MAQ0464AU2	8,211.20
		Magellan Global Fd	61800/MGE0001AU3	2,112.75
		Pendal Small Comps Fund	61800/RFA0819AU14	4,357.82
1,553.31		Resolution Cap Glbl Prop Sec Fund	61800/WHT0015AU26	292.06
2,913.52		Plato Aust Shares Income Fund Cl A	61800/WHT0039AU14	138.36
		Managed Investments (Australian)	74700	
56,290.61	43,625.9900	APN AREIT Fund	74700/APN0008AU	66,974.62
44,694.85	13,342.9403	Hyperion Small Growth Companies Fd	74700/BNT0101AU3	72,434.82
48,068.64	47,800.9581	Bentham Global Income Fund	74700/CSA0038AU12	50,181.45
47,904.28	54,647.8226	PIMCO Aust Bond Fd -Ws Class	74700/ETL0015AU9	54,341.79
85,008.28	95,290.0777	PIMCO Global Bond Fd - Ws Class	74700/ETL0018AU12	95,137.61
104,662.27	3,251.3000	Fidelity Aust Equities Fund	74700/FID0008AU15	103,374.15
59,800.99	30,554.3600	Franklin Global Growth Fund-Cl W	74700/FRT0009AU12	73,987.38
99,126.57	73,248.0416	Greencape High Conviction Fund	74700/HOW0035AU13	121,115.64
27,502.89	31,529.1645	Ardea Real Outcome Fund	74700/HOW0098AU14	29,848.66
	\$ 303.42 4,773.10 189.21 178.45 255.03 10,928.16 126.24 10,762.52 1,780.44  3,789.20 13,042.94 2,401.74  1,553.31 2,913.52  56,290.61 44,694.85 48,068.64 47,904.28 85,008.28 104,662.27 59,800.99 99,126.57	\$ 303.42 4,773.10 189.21 178.45 255.03 10,928.16 126.24 10,762.52 1,780.44  3,789.20 13,042.94 2,401.74  1,553.31 2,913.52  43,625.9900 56,290.61 13,342.9403 44,694.85 47,800.9581 48,068.64 54,647.8226 47,904.28 95,290.0777 85,008.28 3,251.3000 104,662.27 30,554.3600 59,800.99 73,248.0416 99,126.57	Sample   S	61800         Distributions Receivable           61800/APN0008AU         APN AREIT Fund         303.42           61800/BNT0101AU3         Hyperion Small Growth Companies Fd         4,773.10           61800/CSA0038AU12         Bentham Global Income Fund         189.21           61800/ETL0015AU9         PIMCO Aust Bond Fd -Ws Class         255.03           61800/ETL0018AU12         PIMCO Global Bond Fd - Ws Class         255.03           61800/FD0008AU15         Fidelity Aust Equities Fund         10,288.16           61800/FD0009AU12         Franklin Global Growth Fund-Cl W         126.24           61800/HOW009SAU13         Greencape High Conviction Fund         10,762.52           61800/HOW009SAU14         Ardea Real Outcome Fund         1,780.44           61800/HOW009SAU13         Janus Henderson Aust Fixed Interest         3,789.20           61800/HOW009SAU14         Janus Henderson Aust Fixed Interest         3,789.20           61800/MAQ046AU12         Janus Henderson Aust Fixed Interest         3,789.20           61800/MAQ0404AU3         IFP Global Franchise Fund         13,042.94           61800/MAQ046AU2         Arrowstreet Glob Equity Fund         2,401.74           61800/WH70015AU26         Resolution Cap Gibi Prop Sec Fund         1,553.31           61800/WH70015AU26         Resolution Cap

#### **Trial Balance**

As at 30 June 2022



		Account Name		Last Year
\$				
21,580.44	24,495.3948	Janus Henderson Aust Fixed Interest	74700/IOF0046AU12	26,263.96
68,742.42	48,986.2620	Lazard Global Listed Infrastructure	74700/LAZ0014AU13	65,945.31
93,309.13	43,417.7700	IFP Global Franchise Fund	74700/MAQ0404AU3	105,878.57
40,287.98	38,446.4000	Arrowstreet Glob Equity Fund	74700/MAQ0464AU2	44,782.37
	0.0000	Magellan Global Fd	74700/MGE0001AU3	111,337.88
	0.0000	Pendal Small Comps Fund	74700/RFA0819AU14	38,320.49
66,285.42	40,044.3568	Resolution Cap Glbl Prop Sec Fund	74700/WHT0015AU26	74,354.36
82,306.70	76,005.8179	Plato Aust Shares Income Fund Cl A	74700/WHT0039AU14	99,894.45
		Shares in Listed Companies (Australian)	77600	
7,507.50	182.0000	BHP Group Limited	77600/BHP.AX	8,839.74
6,236.64	568.0000	Suncorp Group Limited	77600/SUN.AX	6,488.24
		Units in Unlisted Unit Trusts (Australian)	78400	
		APN AREIT Fund	78400/APN0008AU1	(1,338.21)
		SGH ICE	78400/ETL0062AU1	2,399.57
		Franklin Global Growth Fund - Class W	78400/FRT0009AU11	650.38
		Greencape High Conviction Fund	78400/HOW0035AU11	2,608.15
		Janus Henderson Aust Fixed Interest Fund	78400/IOF0046AU11	(193.52)
		Lazard Global Listed Infrastructure Fund	78400/LAZ0014AU11	(4,011.54)
		Pendal Small Comps Fund	78400/RFA0819AU11	2,230.05
		Resolution Cap Glbl Prop Sec Fund - Class A	78400/WHT0015AU19	2,242.48
		Plato Australian Shares Income Fund	78400/WHT0039AU11	2,372.44
		Arrowstreet Glob Equity Fund	78400/ZZARROW	(1,866.70)
2,757.31	28,721.9500	Lm - Mortgage Income Fund	78400/ZZLMFMIF	1,148.88
		Pimco Australian Bond Fund	78400/ZZPIMABF	(263.26)
537.55		GST Payable/Refundable	84000	249.26
9,735.08		Income Tax Payable/Refundable	85000	3,529.60
1,735,736.77				
	68,742.42 93,309.13 40,287.98 66,285.42 82,306.70 7,507.50 6,236.64 2,757.31 537.55 9,735.08	48,986.2620 68,742.42 43,417.7700 93,309.13 38,446.4000 40,287.98 0.0000 0.0000 40,044.3568 66,285.42 76,005.8179 82,306.70  182.0000 7,507.50 568.0000 6,236.64  28,721.9500 2,757.31 537.55 9,735.08 1,735,736.77	Lazard Global Listed Infrastructure         48,986.2620         68,742.42           IFP Global Franchise Fund         43,417.7700         93,309.13           Arrowstreet Glob Equity Fund         38,446.4000         40,287.98           Magellan Global Fd         0.0000         0.0000           Pendal Small Comps Fund         0.0000         0.0000           Resolution Cap Glbl Prop Sec Fund         40,044.3568         66,285.42           Plato Aust Shares Income Fund Cl A         76,005.8179         82,306.70           Shares in Listed Companies (Australian)         182.0000         7,507.50           Suncorp Group Limited         182.0000         7,507.50           Suncorp Group Limited         568.0000         6,236.64           Units in Unlisted Unit Trusts (Australian)         40,044.3568         62,236.64           Units in Unlisted Unit Trusts (Australian)         40,044.3568         62,236.64           Units in Unlisted Unit Trusts (Australian)         40,044.3568         62,236.64           GSH ICE         Franklin Global Growth Fund - Class W         Greencape High Conviction Fund           Janus Henderson Aust Fixed Interest Fund         40,044.3568         40,044.3568           Lazard Global Listed Infrastructure Fund         40,044.3568         40,044.3568           Resolution Cap Glbl Pr	74700/LAZ0014AU13         Lazard Global Listed Infrastructure         48,986.2620         68,742.42           74700/MAQ0404AU3         IFP Global Franchise Fund         43,417.7700         93,309.13           74700/MAQ0464AU2         Arrowstreet Glob Equity Fund         38,446.4000         40,287.98           74700/MGE0001AU3         Magellan Global Fd         0.0000         0.0000           74700/MFA0819AU14         Pendal Small Comps Fund         0.0000           74700/WHT0015AU26         Resolution Cap Glbl Prop Sec Fund         40,044,3568         66,285.42           74700/WHT0039AU14         Plato Aust Shares Income Fund Cl A         76,005.8179         82,306.70           77600         Shares in Listed Companies (Australian)         Australian)         7,507.50           77600/BHP.AX         BHP Group Limited         182,0000         7,507.50           77600/SUN.AX         Suncorp Group Limited         568,0000         6,236.64           78400/END00BAU1         APN AREIT Fund         APN AREIT Fund           78400/FRT0009AU11         Franklin Global Growth Fund - Class W           78400/HOW0035AU11         Janus Henderson Aust Fixed Interest Fund           78400/HOW0035AU11         Lazard Global Listed Infrastructure Fund           78400/WHT0015AU19         Resolution Cap Glbl Prop Sec Fund - Class A

Current Year Profit/(Loss): (267,162.08)