MACQUARIE

Macquarie Cash Management Account

MACQUARIE BANK LIMITED

ABN 46 008 583 542

AFSL 237502

enquiries 1800 806 310 transact@macquarie.com www.macquarie.com.au

> GPO Box 2520 Sydney, NSW 2001



004

V BULL PTY LTD 15 ZANCO ROAD MARSFIELD NSW 2122 1 Shelley Street Sydney, NSW 2000

account balance \$45,104.37

as at 31 Dec 20

account name V BULL PTY LTD ATF SUPER CENTRE TRUST account no. 962008678

	transaction	description	debits	credits	balance
30.06.20		OPENING BALANCE			19,000.84
02.07.20	Interest	REBATE OF ADVISER COMMISSION		3.90	19,004.74
31.07.20	Interest	MACQUARIE CMA INTEREST PAID*		0.89	19,005.63
04.08.20	Interest	REBATE OF ADVISER COMMISSION		4.03	19,009.66
31.08.20	Interest	MACQUARIE CMA INTEREST PAID*		2.11	19,011.77
31.08.20	Deposit	NETWEALTH INVEST WRAP03719731082020		26,082.44	45,094.21
30.09.20	Interest	MACQUARIE CMA INTEREST PAID*		10.16	45,104.37

how to make a transaction

online

Log in to www.macquarie.com.au/personal

by phone

Call 133 275 to make a phone transaction

transfers from another bank account
Transfer funds from another bank to this account:

BSB 182 512

ACCOUNT NO. 962008678

deposits using BPay From another bank



Biller code: 667022 Ref: 962 008 678

continued on next



enquiries 1800 806 310

account name V BULL PTY LTD ATF SUPER CENTRE TRUST account no. 962008678

transaction	description	debits	credits	balance
	CLOSING RALANCE AS AT 31 DEC 20	0.00	26 103 53	45 104 37

 $^{^{\}star}$ Stepped interest rates for the period 1 July to 20 August: balances \$0.00 to \$4,999.99 earned 0.05% balances \$5,000.00 and above earned 0.05% pa (51 days); 21 August to 30 September: balances \$0.00 to \$4,999.99 earned 0.05% balances \$5,000.00 and above earned 0.30% pa (41 days); 1 October to 31 December: balances \$0.00 to \$4,999.99 earned 0.00% balances \$5,000.00 and above earned 0.00% pa (92 days)



enquiries 1800 806 310

account name V BULL PTY LTD ATF SUPER CENTRE TRUST account no. 962008678

We offer several options that allow you to make payments and view transactions free of charge

- Electronic funds transfers up to \$20,000 a day using online banking.
- Increase your limit to \$100,000 temporarily or nominate an account for unlimited transfers by contacting us.
- BPAY payments (subject to BPAY biller code limits) free of charge via online and mobile banking.
- Make the switch to free online statements by updating your preference online.

About your account

- Interest is calculated on daily balances and paid monthly. The interest rate is variable and may change at any time without prior notice
- If you have a complaint about our service, or you'd like more information about your account including fees and charges, mistaken payments or unauthorised transactions, please read the terms and conditions for your account or contact us.

Protect your account

- Please check each entry on this statement. If you think there is an error or unauthorised transaction, please contact us right away.
- If you have new contact details, please contact us to update them.
- This statement should be kept in a safe place at all times. Please read the Product Information Statement for more details about keeping your account secure.

Access to and sharing your data

- We may provide access to or share an electronic copy of your data (account details, balance, transaction history and personal
 information) with other parties at your or your Financial Services Professional's request. This includes people who work with or
 for your Financial Services Professional such as accountants, consultants, technology platform owner/operators and others,
 some of whom may not be in Australia.
- Please refer to the current offer document for more information and speak with your Financial Services Professional if you have questions about how your data may be used, disclosed and/or protected.

Visit our Help Centre

• Here you'll find answers to common questions about your account. For more information, please visit help.macquarie.com

Download the Macquarie Mobile Banking app

• The Macquarie Mobile Banking app makes managing your money simple and convenient.





The Apple logo is a trademark of Apple Inc, registered in the U.S. and other countries App Store is a service mark of Apple Inc. Google Logo is a trademark of Google LLC.



MACQUARIE BANK LIMITED

ABN 46 008 583 542

AFSL 237502

enquiries 1800 806 310 transact@macquarie.com www.macquarie.com.au

> GPO Box 2520 Sydney, NSW 2001

ել||բվելիի||իկ|ևի|||_|||||_||||իկ|

OPENING BALANCE

004

31.12.20

V BULL PTY LTD 15 ZANCO ROAD MARSFIELD NSW 2122 1 Shelley Street Sydney, NSW 2000

account balance \$45,104.37

credits

as at 30 Jun 21

balance 45,104.37

account name V BULL PTY LTD ATF SUPER CENTRE TRUST

account no. 962008678
transaction description debits

CLOSING BALANCE AS AT 30 JUN 21 0.00 0.00 45,104.37

annual interest summary 2020/2021

INTEREST PAID	13.16
TOTAL REBATE OF ADVISER COMMISSION	7.93
TOTAL INCOME PAID	21.09

how to make a transaction

online

Log in to www.macquarie.com.au/personal

by phone

Call 133 275 to make a phone transaction

transfers from another bank account
Transfer funds from another bank to this account:
BSB 182 512

ACCOUNT NO. 962008678

deposits using BPay From another bank



Biller code: 667022 Ref: 962 008 678

continued on next

^{*} Stepped interest rates for the period 1 January to 30 June: balances \$0.00 to \$4,999.99 earned 0.00% balances \$5,000.00 and above earned 0.00% pa (181 days)



enquiries 1800 806 310

account name V BULL PTY LTD ATF SUPER CENTRE TRUST account no. 962008678

We offer several options that allow you to make payments and view transactions free of charge

- Electronic funds transfers up to \$20,000 a day using online banking.
- Increase your limit to \$100,000 temporarily or nominate an account for unlimited transfers by contacting us.
- BPAY payments (subject to BPAY biller code limits) free of charge via online and mobile banking.
- Make the switch to free online statements by updating your preference online.

About your account

- Interest is calculated on daily balances and paid monthly. The interest rate is variable and may change at any time without prior notice
- If you have a complaint about our service, or you'd like more information about your account including fees and charges, mistaken payments or unauthorised transactions, please read the terms and conditions for your account or contact us.

Protect your account

- Please check each entry on this statement. If you think there is an error or unauthorised transaction, please contact us right away.
- If you have new contact details, please contact us to update them.
- This statement should be kept in a safe place at all times. Please read the Product Information Statement for more details about keeping your account secure.

Access to and sharing your data

- We may provide access to or share an electronic copy of your data (account details, balance, transaction history and personal
 information) with other parties at your or your Financial Services Professional's request. This includes people who work with or
 for your Financial Services Professional such as accountants, consultants, technology platform owner/operators and others,
 some of whom may not be in Australia.
- Please refer to the current offer document for more information and speak with your Financial Services Professional if you have questions about how your data may be used, disclosed and/or protected.

Visit our Help Centre

• Here you'll find answers to common questions about your account. For more information, please visit help.macquarie.com

Download the Macquarie Mobile Banking app

• The Macquarie Mobile Banking app makes managing your money simple and convenient.





The Apple logo is a trademark of Apple Inc, registered in the U.S. and other countries App Store is a service mark of Apple Inc. Google Logo is a trademark of Google LLC.

01 July 2020 — 30 June 2021

netwealth

		Method	
	Income /	(deduction) \$	
	Gross capital	Proceeds \$ gain/(loss) \$ (deduction) \$	
		Proceeds \$	
	Indexed cost	base \$	
	Cost base base decrease Adjusted cost Indexed cost	\$	
AMIT cost	oase decrease	/ (increase) \$	
	Cost base k	reduction \$ / (increase) \$	
	Additional	costs \$	
		Cost base \$	
		Disposal date	
	Acquisition	date	
		Units	
		Asset	

Section 1 – Income/(deductions) on non-CGT assets

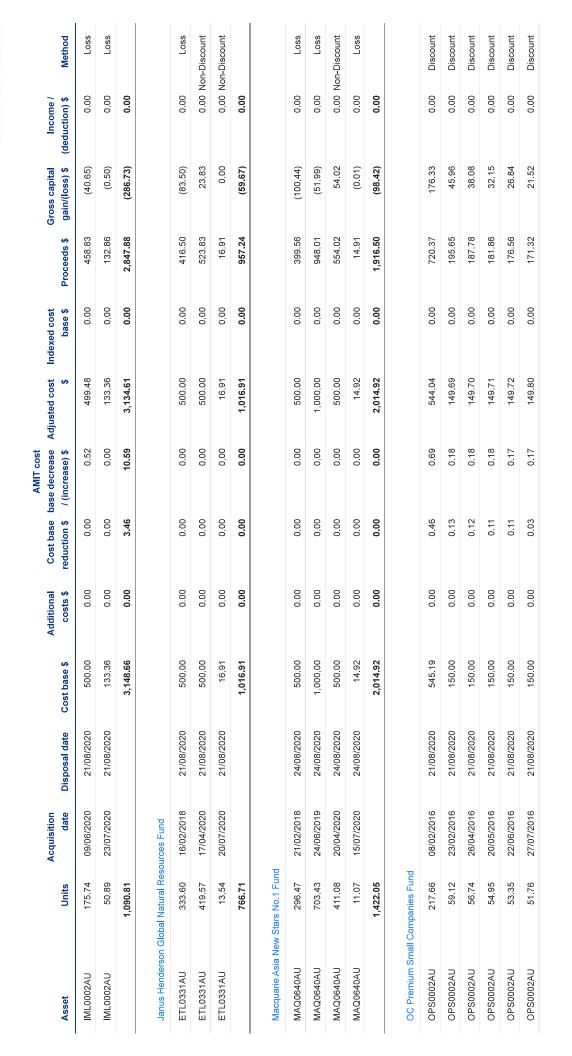
No transactions were recorded during this financial year period.

Section 2 - Realised capital gains/losses

Investors Mutual Australian Share Fund	Share Fund	~											
IML0002AU	178.34	26/10/2015	21/08/2020	512.32	0.00	1.33	2.71	508.28	00.00	465.60	(42.68)	00.00	Loss
IML0002AU	34.71	20/11/2015	21/08/2020	100.00	00.00	0.25	0.52	99.23	00.00	90.62	(8.61)	00.00	Loss
IML0002AU	35.17	23/12/2015	21/08/2020	100.00	0.00	0.27	0.53	99.20	00.00	91.82	(7.38)	00.00	Loss
IML0002AU	36.46	23/02/2016	21/08/2020	100.00	0.00	0.27	0.55	99.18	00.00	95.19	(3.99)	00.00	Loss
IML0002AU	34.49	26/04/2016	21/08/2020	100.00	0.00	0.25	0.52	99.23	0.00	90.04	(9.19)	00.00	Loss
IML0002AU	33.24	20/05/2016	21/08/2020	100.00	0.00	0.25	0.51	99.24	0.00	86.79	(12.45)	00.00	Loss
IML0002AU	33.55	22/06/2016	21/08/2020	100.00	0.00	0.26	0.51	99.23	0.00	87.59	(11.64)	00.00	Loss
IML0002AU	32.49	27/07/2016	21/08/2020	100.00	0.00	0.11	0.49	99.40	0.00	84.83	(14.57)	00.00	Loss
IML0002AU	32.34	23/08/2016	21/08/2020	100.00	0.00	0.11	0.49	99.40	0.00	84.43	(14.97)	00.00	Loss
IML0002AU	33.22	22/09/2016	21/08/2020	100.00	0.00	0.11	0.51	99.38	0.00	86.73	(12.65)	00.00	Loss
IML0002AU	79.27	20/03/2017	21/08/2020	250.00	0.00	0.25	1.21	248.54	0.00	206.95	(41.59)	00.00	Loss
IML0002AU	21.47	12/07/2017	21/08/2020	65.81	0.00	00.00	0.32	65.49	0.00	56.06	(9.43)	00.00	Loss
IML0002AU	10.99	08/01/2018	21/08/2020	35.08	0.00	00.00	0.17	34.91	0.00	28.70	(6.21)	00.00	Loss
IML0002AU	18.61	11/07/2018	21/08/2020	58.25	0.00	00.00	0.19	58.06	0.00	48.60	(9.46)	00.00	Loss
IML0002AU	12.49	09/01/2019	21/08/2020	36.86	00.00	00.00	0.13	36.73	0.00	32.62	(4.11)	00.00	Loss
IML0002AU	36.87	12/07/2019	21/08/2020	117.16	0.00	00.00	0.11	117.05	0.00	96.26	(20.79)	00.00	Loss
IML0002AU	12.30	09/01/2020	21/08/2020	39.82	0.00	00.00	0.04	39.78	0.00	32.11	(7.67)	00.00	Loss
IML0002AU	188.16	17/04/2020	21/08/2020	500.00	0.00	00.00	0.56	499.44	00.00	491.25	(8.19)	00.00	Loss

01 July 2020 — 30 June 2021

netwealth



Super Centre Trust netwealth Wealth Accelerator WRAP037197

netwealth

01 July 2020 — 30 June 2021

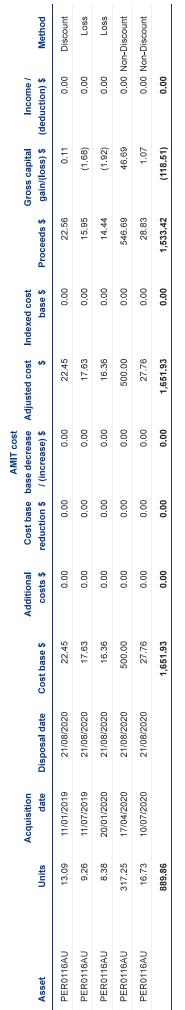
							AMIT cost						
Asset	Units	Acquisition date	Disposal date	Cost base \$	Additional costs \$	Cost base reduction \$	base decrease / (increase) \$	Adjusted cost	Indexed cost base \$	Proceeds \$	Gross capital gain/(loss) \$	Income / (deduction) \$	Method
OPS0002AU	50.53	23/08/2016	21/08/2020	150.00	00.00	0.03	0.16	149.81	00.00	167.24	17.43	00.00	Discount
OPS0002AU	50.88	22/09/2016	21/08/2020	150.00	00.00	0.03	0.16	149.81	00.00	168.39	18.58	00.00	Discount
OPS0002AU	91.75	20/03/2017	21/08/2020	250.00	0.00	90.0	0.29	249.65	0.00	303.66	54.01	00:00	Discount
OPS0002AU	2.98	27/07/2017	21/08/2020	8.78	00.00	00.00	0.00	8.78	00.00	98.6	1.08	00.00	Discount
OPS0002AU	2.61	17/01/2018	21/08/2020	8.62	0.00	00.00	0.01	8.61	0.00	8.63	0.02	00:00	Discount
OPS0002AU	17.35	24/07/2018	21/08/2020	60.73	00.00	00.00	0.03	02.09	00.00	57.41	(3.29)	0.00	Loss
OPS0002AU	2.77	16/01/2019	21/08/2020	8.87	00.00	00.00	(0.01)	8.88	00.00	9.16	0.28	00.00	Discount
OPS0002AU	56.05	23/07/2019	21/08/2020	185.95	00.00	00.00	0.07	185.88	00.00	185.49	(0.39)	0.00	Loss
OPS0002AU	2.15	17/01/2020	21/08/2020	7.68	00.00	00.00	0.00	7.68	00.00	7.11	(0.57)	00.00	Loss
OPS0002AU	192.76	17/04/2020	21/08/2020	500.00	00.00	00.00	0.24	499.76	0.00	637.96	138.20	0.00 Ne	0.00 Non-Discount
OPS0002AU	158.88	09/06/2020	21/08/2020	200.00	00.00	00.00	0.22	499.78	00.00	525.84	26.06	0.00 Ne	0.00 Non-Discount
OPS0002AU	6.42	20/07/2020	21/08/2020	19.56	00.00	00.00	0.00	19.56	0.00	21.26	1.70	0.00 N	0.00 Non-Discount
	1,128.70			3,145.38	00.00	1.08	2.74	3,141.56	0.00	3,735.55	593.99	0.00	
Perpetual W/S Ethical SRI Fund	al SRI Fund												
PER0116AU	16.38	20/05/2016	21/08/2020	33.89	00.00	00.00	0.00	33.89	00.00	28.22	(5.67)	00.00	Loss
PER0116AU	73.75	23/06/2016	21/08/2020	150.00	00.00	00.00	00.00	150.00	0.00	127.08	(22.92)	00.0	Loss

reipelual W/O Ellical ONI Fulld	חוות וע												
PER0116AU	16.38	20/05/2016	21/08/2020	33.89	0.00	00.00	00.00	33.89	00:00	28.22	(5.67)	0.00	Loss
PER0116AU	73.75	23/06/2016	21/08/2020	150.00	0.00	00.00	0.00	150.00	0.00	127.08	(22.92)	0.00	Loss
PER0116AU	75.15	27/07/2016	21/08/2020	150.00	0.00	00.00	0.00	150.00	0.00	129.50	(20.50)	0.00	Loss
PER0116AU	72.85	23/08/2016	21/08/2020	150.00	0.00	00.00	0.00	150.00	0.00	125.54	(24.46)	0.00	Loss
PER0116AU	74.26	22/09/2016	21/08/2020	150.00	0.00	00.00	0.00	150.00	0.00	127.97	(22.03)	0.00	Loss
PER0116AU	120.55	20/03/2017	21/08/2020	250.00	0.00	00.00	0.00	250.00	0.00	207.73	(42.27)	0.00	Loss
PER0116AU	65.27	14/07/2017	21/08/2020	129.51	0.00	00.00	0.00	129.51	0.00	112.47	(17.04)	0.00	Loss
PER0116AU	7.06	11/01/2018	21/08/2020	14.52	0.00	00.00	0.00	14.52	0.00	12.17	(2.35)	0.00	Loss
PER0116AU	19.89	12/07/2018	21/08/2020	39.81	0.00	00'0	0.00	39.81	0.00	34.27	(5.54)	00.00	Loss

Super Centre Trust netwealth Wealth Accelerator WRAP037197

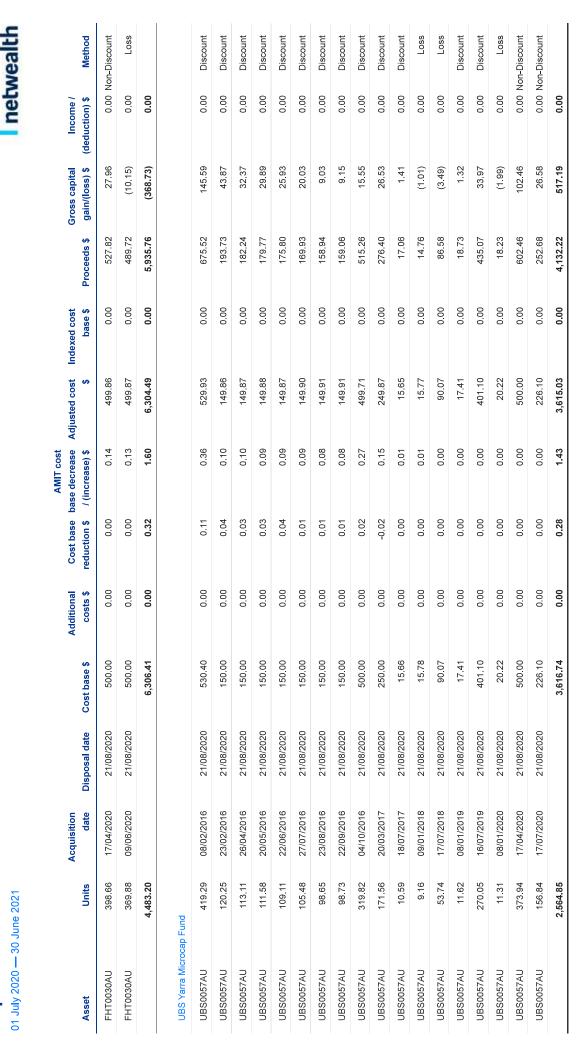
01 July 2020 — 30 June 2021

netwealth



Super Centre Trust netwealth Wealth Accelerator WRAP037197

01 July 2020 — 30 June 2021



01 July 2020 — 30 June 2021



							AMIT cost						
		Acquisition			Additional	Cost base	base decrease	Cost base base decrease Adjusted cost Indexed cost	Indexed cost		Gross capital	Income /	
Asset	Units	date	Disposal date	Cost base \$	costs \$	reduction \$	reduction \$ / (increase) \$	€	base \$	Proceeds \$	gain/(loss) \$	(deduction) \$	Method
Yarra Global Small Companies Fund	Companies Fund												
JBW0103AU	33.11	20/11/2015	21/08/2020	82'09	00.00	00.00	00.00	82'09	00.00	81.88	21.10	00.00	Discount
JBW0103AU	539.32	31/05/2016	21/08/2020	1,000.00	00.00	0.08	00:00	999.92	00.00	1,333.62	333.70	00.00	Discount
JBW0103AU	123.19	20/03/2017	21/08/2020	250.00	00.00	0.02	00.00	249.98	00.00	304.62	54.64	0.00	Discount
JBW0103AU	443.38	22/12/2017	21/08/2020	1,000.00	00.00	00.00	00:00	1,000.00	00.00	1,096.39	96.39	00.00	Discount
JBW0103AU	5.57	18/07/2018	21/08/2020	14.02	00.00	00.00	00.00	14.02	00.00	13.76	(0.26)	00.00	Loss
JBW0103AU	2.26	11/07/2019	21/08/2020	5.86	00.00	00.00	00.00	5.86	00.00	5.58	(0.28)	00.0	Loss
JBW0103AU	225.89	17/04/2020	21/08/2020	500.00	00.00	00.00	00:00	500.00	00.00	558.57	58.57	0.00 N	0.00 Non-Discount
JBW0103AU	11.14	22/07/2020	21/08/2020	26.81	00.00	00.00	00.00	26.81	00.00	27.56	0.75	0 00 N	0.00 Non-Discount
	1,383.85			2,857.47	0.00	0.10	0.00	2,857.37	00.00	3,421.98	564.61	0.00	
Total realised capital gains/losses	al gains/losses										743.73	0.00	

Section 3 - Non-assessable gains/losses

No transactions were recorded during this financial year period.

Section 4 - Capital events without a sale

No transactions were recorded during this financial year period.

Summary of capital gains/losses

¢ sassa	(1,097.12)
Discounted gams \$	1,332.96
	507.89
	Capital gains/(losses) on sales

Super Centre Trust netwealth Wealth Accelerator WRAP037197

Report created: 26/11/2021 Page **6** of 9

01 July 2020 — 30 June 2021



	Non-discounted gains \$	Discounted gains \$	Losses \$
Capital gains without a sale	00:00	0.00	00'0
Total capital gains/(losses)	507.89	1,332.96	(1,097.12)
Capital losses applied	(507.89)	(589.23)	1,097.12
Remaining capital gains	0.00	743.73	
Discount applied		(247.91)	
Net capital losses carried forward			0.00
Total income/(deductions) on non-CGT assets	0.00		

01 July 2020 — 30 June 2021



-(-)

Important information

This report has been prepared based on the most recent information available to Netwealth and reflects actual capital gains and losses for assets sold during the reporting period.

Section 1 – Income/(deductions) on non-CGT assets' provides information on assets such as traditional securities and foreign currencies that were sold during the reporting period. These asset types do not attract capital gains tax. Where the sale proceeds of a non-CGT asset exceeds the sale proceeds, the difference must be declared as assessable income. Where the cost base of a non-CGT asset exceeds the sale proceeds, the difference must be declared as assessable income. Where the cost base of a non-CGT asset exceeds the sale proceeds.

Section 2 - Realised capital gains/losses' provides information on assets sold throughout the reporting period that resulted in a capital gain or a capital loss

Section 3 - Non-assessable gains/Iosses' provides information on assets sold through the reporting period that are considered non-assessable for tax purposes. Examples of this would be assets purchased prior to the introduction of capital gains tax (20/09/1985)

'Section 4 - Captal event without a sale' provides information on capital gain events that occurred during the reporting period where there was no sale of units or shares. Examples of these events includes corporate actions, returns of capital (greater than original cost), foreign exchange rate adjustments (forex gains/losses) and crystallisation of assets.

Summary of realised capital gains/losses' summarises all gains and losses calculated above. Where applicable: capital gains for SMSF accounts have been discount available to Self-Managed Super Funds); capital gains for companies are not eligible to be discounted by 50% (to reflect the capital gains discount available to individuals that are Australian residents for tax purposes); capital gains for Companies are not eligible to be discounted.

Any capital losses have been applied to offset non-discounted gains and discounted gains (where applicable) respectively. Where losses are greater than gains the unused portion of losses is displayed. This amount may be used to offset other gains such as capital gains on other assets held outside your account. The summary is indicative only and the calculations may not include all tax components such as tax deferred income until this information is received and processed by Netwealth.

Units' are the number of units of the asset that are held at the selected report date.

Acquisition date' is the deemed acquisition date. This will usually be the date of purchase or acquisition of units but may be adjusted for corporate actions and CGT relief

'Disposal date' is the deemed disposal date. This will usually be the date of sale but may be adjusted for corporate actions.

Cost base' is the original cost of the units before any adjustments have been applied. This may vary where the asset has been subject to corporate actions, call payments and return of capital transactions

Additional costs' will include costs incurred in the purchase and sale of the asset. Brokerage, transaction fees and negative foreign exchange rate adjustments will be included here.

Cost base reduction' will include income that is not subject to income tax but is deferred and applied to the cost base of units and will impact the capital gains calculation when you sell the units. Examples of this are Tax Deferred, Tax Free (affects the 'reduced cost base' only) and Return of Capital. AMIT cost base decrease/increase are non-cash cost base adjustments to units held in Attributed Managed Investment Trusts AMITs. The adjustment can be an increase or decrease to the cost base of units and will impact the capital gains calculation when you sell the units.

'Adjusted cost' is the cost base adjusted by additional costs, cost base reductions and AMIT cost base adjustments

Indexed cost base' is the cost base of units purchased between 20/09/1985 and 20/09/1985 and 20/09/1989 adjusted by an applicable indexation factor. You have the option to choose the indexation method or the discount method when applying capital gains to these units. We have

Proceeds' is the case received or deemed value on disposal of units.

Capital gain/loss is calculated by subtracting the adjusted cost from the proceeds. This will only apply to those units that qualify for capital gains tax.

Income/deduction' is calculated by subtracting the adjusted cost from the proceeds for non-CGT assets such as traditional securities and foreign currencies.

Method' is the taxation method used or the result in calculating the gain or loss.

Disclaimers

This document has been prepared by Newwellth Investments Limited (ABN 85 090 569 109, AFSL 230975) (NIL) in its capacity as the operator of the Netwealth Investment Wrap Service and Russell Investments Wealth Series; and as administrator of the Netwealth Superannuation Master Fund. (ABN 94 573 747 704).



01 July 2020 — 30 June 2021

Whilst reasonable care has been taken to prepare this document using sources believed to be reliable and accurate, to the maximum extent permitted by law, Netwealth Group Limited (ABN 84 620 145 404) and its related parties (including NIL and NSS), employees and directors (Netwealth) are not responsible for and will not accept liability in connection with any loss or damage suffered by any person arising from reliance on this information.

This document is only for access and use by the named or intended recipients and their authorised agents. Unauthorised use, modification, disclosure or distribution to any other party without Netwealth Group or its related entities express prior written consent is prohibited

Where this document contains asset of other investment related information for a stated period, it is important to remember that past performance is not a reliable indicator of future performance. Where this document contains any taxation related information for a stated period, it is important to remember that performancial) adviser under the Tax Agent Services Act 2009 and if you intend to rely on the information to satisfy liabilities or obligations or information is satisfy liabilities or obligations or claim entitlements that arise, or could arise, under a taxation law, you should request advice from a registered tax agent or a registered tax (financial) adviser. If this document contains information regarding external assets or external transactions, or other information sourced from a third party (such as prices or exchange rates), that information has been delivered using external data furnished by you, your financial adviser or a third party. Information may not be current and actual values/data may differ. Netwealth is not responsible for ensuring the accuracy or completeness of that information and makes no representation regarding those matters. Any reliance on this information is at your sole risk and Netwealth Group or its related entities will not accept any leability for any resulting harm, loss or damage suffered by any person.

The information in this document is of a general nature only and has been prepared without taking into account your individual objectives, financial situation or needs. You should obtain and consider the relevant disclosure documents issued by NIL and NSS (available at netwealth.com.au), any relevant terms and conditions, and seek financial or other professional advice as required to assess your personal circumstances before making decisions.

01 July 2020 — 30 June 2021



		Method	
	/ lucome /	(deduction) \$	
	Gross capital	base \$ Proceeds \$ gain/(loss) \$ (deduction) \$	
		Proceeds \$	
	Indexed cost	base \$	
	Cost base base decrease Adjusted cost Indexed cost	₩	
AMIT cost	oase decrease	/ (increase) \$	
	Cost base k	reduction \$ / (increase) \$	
	Additional	costs \$	
		Cost base \$	
		Disposal date	
	Acquisition	date	
		Units	
		Asset	

Section 1 - Income/(deductions) on non-CGT assets

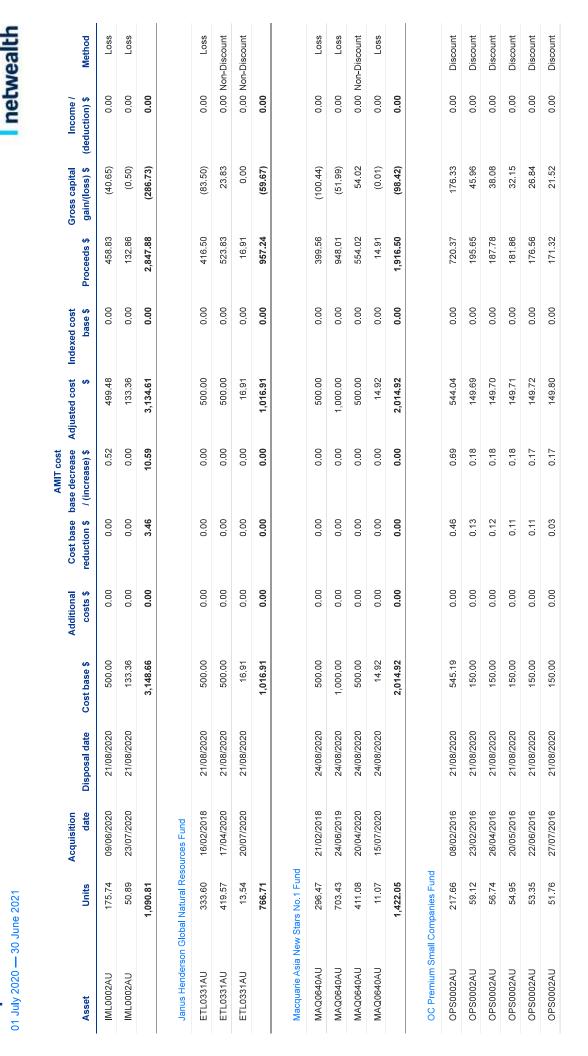
No transactions were recorded during this financial year period.

Section 2 - Realised capital gains/losses

Investors Mutual Australian Share Fund	ו Share Fun	ō											
IML0002AU	178.34	26/10/2015	21/08/2020	512.32	0.00	1.33	2.71	508.28	0.00	465.60	(42.68)	00.00	Loss
IML0002AU	34.71	20/11/2015	21/08/2020	100.00	00.00	0.25	0.52	99.23	00.00	90.62	(8.61)	00.00	Loss
IML0002AU	35.17	23/12/2015	21/08/2020	100.00	00.00	0.27	0.53	99.20	0.00	91.82	(7.38)	00.0	Loss
IML0002AU	36.46	23/02/2016	21/08/2020	100.00	0.00	0.27	0.55	99.18	00.00	95.19	(3.99)	00.00	Loss
IML0002AU	34.49	26/04/2016	21/08/2020	100.00	0.00	0.25	0.52	99.23	0.00	90.04	(9.19)	0.00	Loss
IML0002AU	33.24	20/05/2016	21/08/2020	100.00	0.00	0.25	0.51	99.24	00.00	86.79	(12.45)	00.00	Loss
IML0002AU	33.55	22/06/2016	21/08/2020	100.00	0.00	0.26	0.51	99.23	0.00	87.59	(11.64)	0.00	Loss
IML0002AU	32.49	27/07/2016	21/08/2020	100.00	00.00	0.11	0.49	99.40	00.00	84.83	(14.57)	00.00	Loss
IML0002AU	32.34	23/08/2016	21/08/2020	100.00	0.00	0.11	0.49	99.40	0.00	84.43	(14.97)	0.00	Loss
IML0002AU	33.22	22/09/2016	21/08/2020	100.00	00.00	0.11	0.51	99.38	0.00	86.73	(12.65)	00.00	Loss
IML0002AU	79.27	20/03/2017	21/08/2020	250.00	00:00	0.25	1.21	248.54	0.00	206.95	(41.59)	0.00	Loss
IML0002AU	21.47	12/07/2017	21/08/2020	65.81	00.00	00.00	0.32	65.49	0.00	90'99	(9.43)	00.0	Loss
IML0002AU	10.99	08/01/2018	21/08/2020	35.08	0.00	0.00	0.17	34.91	0.00	28.70	(6.21)	0.00	Loss
IML0002AU	18.61	11/07/2018	21/08/2020	58.25	00:00	00.00	0.19	58.06	00:00	48.60	(9.46)	00.00	Loss
IML0002AU	12.49	09/01/2019	21/08/2020	36.86	00.00	00.00	0.13	36.73	00.00	32.62	(4.11)	00'0	Loss
IML0002AU	36.87	12/07/2019	21/08/2020	117.16	00:00	00.00	0.11	117.05	00.00	96.26	(20.79)	00.0	Loss
IML0002AU	12.30	09/01/2020	21/08/2020	39.82	0.00	00.00	0.04	39.78	00.00	32.11	(7.67)	00'0	Loss
IML0002AU	188.16	17/04/2020	21/08/2020	500.00	0.00	0.00	0.56	499.44	00.0	491.25	(8.19)	0.00	Loss

Super Centre Trust netwealth Wealth Accelerator WRAP037197

01 July 2020 — 30 June 2021



Super Centre Trust netwealth Wealth Accelerator WRAP037197

netwealth

01 July 2020 — 30 June 2021


							AMIT cost						
Asset	Units	Acquisition date	Disposal date	Cost base \$	Additional costs \$	Cost base reduction \$	base decrease / (increase) \$	Adjusted cost	Indexed cost base \$	Proceeds \$	Gross capital gain/(loss) \$	Income / (deduction) \$	Method
OPS0002AU	50.53	23/08/2016	21/08/2020	150.00	00.00	0.03	0.16	149.81	00.00	167.24	17.43	00.00	Discount
OPS0002AU	50.88	22/09/2016	21/08/2020	150.00	00.00	0.03	0.16	149.81	00.00	168.39	18.58	00.00	Discount
OPS0002AU	91.75	20/03/2017	21/08/2020	250.00	0.00	90.0	0.29	249.65	0.00	303.66	54.01	00:00	Discount
OPS0002AU	2.98	27/07/2017	21/08/2020	8.78	00.00	00.00	0.00	8.78	00.00	98.6	1.08	00.00	Discount
OPS0002AU	2.61	17/01/2018	21/08/2020	8.62	0.00	00.00	0.01	8.61	0.00	8.63	0.02	00:00	Discount
OPS0002AU	17.35	24/07/2018	21/08/2020	60.73	00.00	00.00	0.03	02.09	00.00	57.41	(3.29)	0.00	Loss
OPS0002AU	2.77	16/01/2019	21/08/2020	8.87	00.00	00.00	(0.01)	8.88	00.00	9.16	0.28	00.00	Discount
OPS0002AU	56.05	23/07/2019	21/08/2020	185.95	00.00	00.00	0.07	185.88	00.00	185.49	(0.39)	0.00	Loss
OPS0002AU	2.15	17/01/2020	21/08/2020	7.68	00.00	00.00	0.00	7.68	00.00	7.11	(0.57)	00.00	Loss
OPS0002AU	192.76	17/04/2020	21/08/2020	500.00	00.00	00.00	0.24	499.76	0.00	637.96	138.20	0.00 Ne	0.00 Non-Discount
OPS0002AU	158.88	09/06/2020	21/08/2020	200.00	00.00	00.00	0.22	499.78	00.00	525.84	26.06	0.00 Ne	0.00 Non-Discount
OPS0002AU	6.42	20/07/2020	21/08/2020	19.56	00.00	00.00	0.00	19.56	0.00	21.26	1.70	0.00 N	0.00 Non-Discount
	1,128.70			3,145.38	00.00	1.08	2.74	3,141.56	0.00	3,735.55	593.99	0.00	
Perpetual W/S Ethical SRI Fund	al SRI Fund												
PER0116AU	16.38	20/05/2016	21/08/2020	33.89	00.00	00.00	0.00	33.89	00.00	28.22	(5.67)	00.00	Loss
PER0116AU	73.75	23/06/2016	21/08/2020	150.00	00.00	00.00	00.00	150.00	0.00	127.08	(22.92)	00.0	Loss

reipelual W/O Ellical ONI Fulld	חוות וע												
PER0116AU	16.38	20/05/2016	21/08/2020	33.89	0.00	00.00	00.00	33.89	00:00	28.22	(5.67)	0.00	Loss
PER0116AU	73.75	23/06/2016	21/08/2020	150.00	0.00	00.00	0.00	150.00	0.00	127.08	(22.92)	0.00	Loss
PER0116AU	75.15	27/07/2016	21/08/2020	150.00	0.00	00.00	0.00	150.00	0.00	129.50	(20.50)	0.00	Loss
PER0116AU	72.85	23/08/2016	21/08/2020	150.00	0.00	00.00	0.00	150.00	0.00	125.54	(24.46)	0.00	Loss
PER0116AU	74.26	22/09/2016	21/08/2020	150.00	0.00	00.00	0.00	150.00	0.00	127.97	(22.03)	0.00	Loss
PER0116AU	120.55	20/03/2017	21/08/2020	250.00	0.00	00.00	0.00	250.00	0.00	207.73	(42.27)	0.00	Loss
PER0116AU	65.27	14/07/2017	21/08/2020	129.51	0.00	00.00	0.00	129.51	0.00	112.47	(17.04)	0.00	Loss
PER0116AU	7.06	11/01/2018	21/08/2020	14.52	0.00	00.00	0.00	14.52	0.00	12.17	(2.35)	0.00	Loss
PER0116AU	19.89	12/07/2018	21/08/2020	39.81	0.00	00'0	0.00	39.81	0.00	34.27	(5.54)	00.00	Loss

Super Centre Trust netwealth Wealth Accelerator WRAP037197

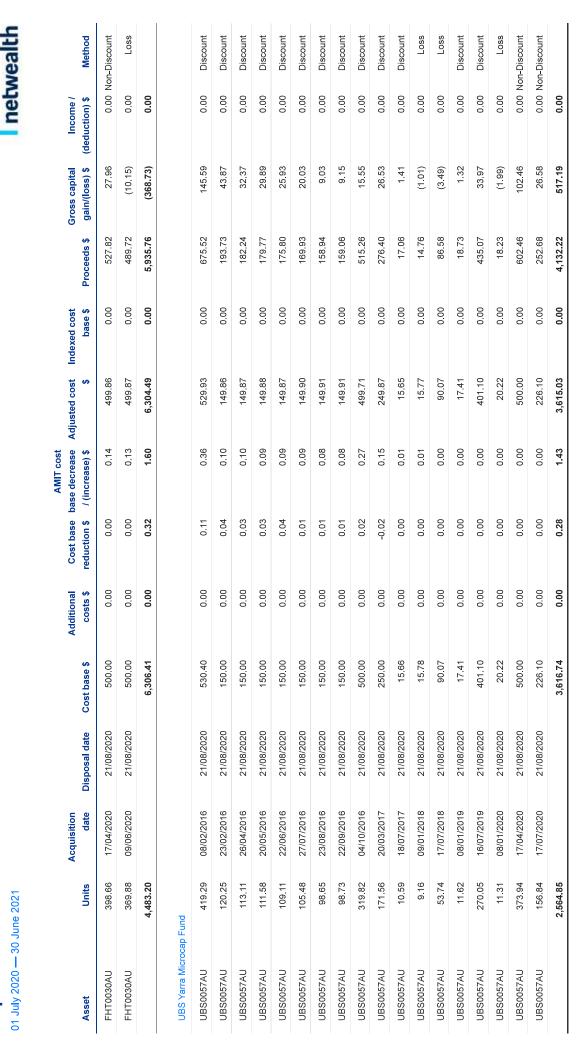
01 July 2020 — 30 June 2021

netwealth



Super Centre Trust netwealth Wealth Accelerator WRAP037197

01 July 2020 — 30 June 2021



Super Centre Trust netwealth Wealth Accelerator WRAP037197

01 July 2020 — 30 June 2021



							AMIT cost						
		Acquisition			Additional	Cost base	base decrease	Cost base base decrease Adjusted cost Indexed cost	Indexed cost		Gross capital	Income /	
Asset	Units	date	Disposal date	Cost base \$	costs \$	reduction \$	reduction \$ / (increase) \$	€	base \$	Proceeds \$	gain/(loss) \$	(deduction) \$	Method
Yarra Global Small Companies Fund	Companies Fund												
JBW0103AU	33.11	20/11/2015	21/08/2020	82'09	00.00	00.00	00.00	82'09	00.00	81.88	21.10	00.00	Discount
JBW0103AU	539.32	31/05/2016	21/08/2020	1,000.00	00.00	0.08	00:00	999.92	00.00	1,333.62	333.70	00.00	Discount
JBW0103AU	123.19	20/03/2017	21/08/2020	250.00	00.00	0.02	00.00	249.98	00.00	304.62	54.64	0.00	Discount
JBW0103AU	443.38	22/12/2017	21/08/2020	1,000.00	00.00	00.00	00:00	1,000.00	00.00	1,096.39	96.39	00.00	Discount
JBW0103AU	5.57	18/07/2018	21/08/2020	14.02	00.00	00.00	00.00	14.02	00.00	13.76	(0.26)	00.00	Loss
JBW0103AU	2.26	11/07/2019	21/08/2020	5.86	00.00	00.00	00.00	5.86	00.00	5.58	(0.28)	00.0	Loss
JBW0103AU	225.89	17/04/2020	21/08/2020	500.00	00.00	00.00	00:00	500.00	00.00	558.57	58.57	0.00 N	0.00 Non-Discount
JBW0103AU	11.14	22/07/2020	21/08/2020	26.81	00.00	00.00	00.00	26.81	00.00	27.56	0.75	0 00 N	0.00 Non-Discount
	1,383.85			2,857.47	0.00	0.10	0.00	2,857.37	00.00	3,421.98	564.61	0.00	
Total realised capital gains/losses	al gains/losses										743.73	0.00	

Section 3 - Non-assessable gains/losses

No transactions were recorded during this financial year period.

Section 4 - Capital events without a sale

No transactions were recorded during this financial year period.

Summary of capital gains/losses

¢ sassa	(1,097.12)
Discounted gams \$	1,332.96
	507.89
	Capital gains/(losses) on sales

Super Centre Trust netwealth Wealth Accelerator WRAP037197

Report created: 26/11/2021 Page **6** of 9

01 July 2020 — 30 June 2021



	Non-discounted gains \$	Discounted gains \$	Losses \$
Capital gains without a sale	00:00	0.00	00'0
Total capital gains/(losses)	507.89	1,332.96	(1,097.12)
Capital losses applied	(507.89)	(589.23)	1,097.12
Remaining capital gains	0.00	743.73	
Discount applied		(247.91)	
Net capital losses carried forward			0.00
Total income/(deductions) on non-CGT assets	0.00		

01 July 2020 — 30 June 2021



-(-)

Important information

This report has been prepared based on the most recent information available to Netwealth and reflects actual capital gains and losses for assets sold during the reporting period.

Section 1 – Income/(deductions) on non-CGT assets' provides information on assets such as traditional securities and foreign currencies that were sold during the reporting period. These asset types do not attract capital gains tax. Where the sale proceeds of a non-CGT asset exceeds the sale proceeds, the difference must be declared as assessable income. Where the cost base of a non-CGT asset exceeds the sale proceeds, the difference must be declared as assessable income. Where the cost base of a non-CGT asset exceeds the sale proceeds.

Section 2 - Realised capital gains/losses' provides information on assets sold throughout the reporting period that resulted in a capital gain or a capital loss

Section 3 - Non-assessable gains/Iosses' provides information on assets sold through the reporting period that are considered non-assessable for tax purposes. Examples of this would be assets purchased prior to the introduction of capital gains tax (20/09/1985)

'Section 4 - Captal event without a sale' provides information on capital gain events that occurred during the reporting period where there was no sale of units or shares. Examples of these events includes corporate actions, returns of capital (greater than original cost), foreign exchange rate adjustments (forex gains/losses) and crystallisation of assets.

Summary of realised capital gains/losses' summarises all gains and losses calculated above. Where applicable: capital gains for SMSF accounts have been discount available to Self-Managed Super Funds); capital gains for companies are not eligible to be discounted by 50% (to reflect the capital gains discount available to individuals that are Australian residents for tax purposes); capital gains for Companies are not eligible to be discounted.

Any capital losses have been applied to offset non-discounted gains and discounted gains (where applicable) respectively. Where losses are greater than gains the unused portion of losses is displayed. This amount may be used to offset other gains such as capital gains on other assets held outside your account. The summary is indicative only and the calculations may not include all tax components such as tax deferred income until this information is received and processed by Netwealth.

Units' are the number of units of the asset that are held at the selected report date.

Acquisition date' is the deemed acquisition date. This will usually be the date of purchase or acquisition of units but may be adjusted for corporate actions and CGT relief

'Disposal date' is the deemed disposal date. This will usually be the date of sale but may be adjusted for corporate actions.

Cost base' is the original cost of the units before any adjustments have been applied. This may vary where the asset has been subject to corporate actions, call payments and return of capital transactions

Additional costs' will include costs incurred in the purchase and sale of the asset. Brokerage, transaction fees and negative foreign exchange rate adjustments will be included here.

Cost base reduction' will include income that is not subject to income tax but is deferred and applied to the cost base of units and will impact the capital gains calculation when you sell the units. Examples of this are Tax Deferred, Tax Free (affects the 'reduced cost base' only) and Return of Capital. AMIT cost base decrease/increase are non-cash cost base adjustments to units held in Attributed Managed Investment Trusts AMITs. The adjustment can be an increase or decrease to the cost base of units and will impact the capital gains calculation when you sell the units.

'Adjusted cost' is the cost base adjusted by additional costs, cost base reductions and AMIT cost base adjustments

Indexed cost base' is the cost base of units purchased between 20/09/1985 and 20/09/1985 and 20/09/1989 adjusted by an applicable indexation factor. You have the option to choose the indexation method or the discount method when applying capital gains to these units. We have

Proceeds' is the case received or deemed value on disposal of units.

Capital gain/loss is calculated by subtracting the adjusted cost from the proceeds. This will only apply to those units that qualify for capital gains tax.

Income/deduction' is calculated by subtracting the adjusted cost from the proceeds for non-CGT assets such as traditional securities and foreign currencies.

Method' is the taxation method used or the result in calculating the gain or loss.

Disclaimers

This document has been prepared by Newwellth Investments Limited (ABN 85 090 569 109, AFSL 230975) (NIL) in its capacity as the operator of the Netwealth Investment Wrap Service and Russell Investments Wealth Series; and as administrator of the Netwealth Superannuation Master Fund. (ABN 94 573 747 704).



01 July 2020 — 30 June 2021

Whilst reasonable care has been taken to prepare this document using sources believed to be reliable and accurate, to the maximum extent permitted by law, Netwealth Group Limited (ABN 84 620 145 404) and its related parties (including NIL and NSS), employees and directors (Netwealth) are not responsible for and will not accept liability in connection with any loss or damage suffered by any person arising from reliance on this information.

This document is only for access and use by the named or intended recipients and their authorised agents. Unauthorised use, modification, disclosure or distribution to any other party without Netwealth Group or its related entities express prior written consent is prohibited

Where this document contains asset of other investment related information for a stated period, it is important to remember that past performance is not a reliable indicator of future performance. Where this document contains any taxation related information for a stated period, it is important to remember that performancial) adviser under the Tax Agent Services Act 2009 and if you intend to rely on the information to satisfy liabilities or obligations or information is satisfy liabilities or obligations or claim entitlements that arise, or could arise, under a taxation law, you should request advice from a registered tax agent or a registered tax (financial) adviser. If this document contains information regarding external assets or external transactions, or other information sourced from a third party (such as prices or exchange rates), that information has been delivered using external data furnished by you, your financial adviser or a third party. Information may not be current and actual values/data may differ. Netwealth is not responsible for ensuring the accuracy or completeness of that information and makes no representation regarding those matters. Any reliance on this information is at your sole risk and Netwealth Group or its related entities will not accept any leability for any resulting harm, loss or damage suffered by any person.

The information in this document is of a general nature only and has been prepared without taking into account your individual objectives, financial situation or needs. You should obtain and consider the relevant disclosure documents issued by NIL and NSS (available at netwealth.com.au), any relevant terms and conditions, and seek financial or other professional advice as required to assess your personal circumstances before making decisions.

Financial Year ended 30/06/2021

Account details

Client number	164211
Product	Wealth Accelerator Plus
Account number	WRAP037197
Account name	Super Centre Trust
Address	15 Zanco Rd Marsfield NSW 2122
Entity type	Self-Managed Superannuation Fund

Table of contents

Summary of taxable income	
Summary of capital gains	
Supporting schedules	Schedule 1 - Interest
	Schedule 2 - Distributions and dividends
	Schedule 3 - Capital gains distributions from a trust
	Schedule 4 - Foreign source income
	Schedule 5 - Deductions and expenses
	Schedule 6 - Realised gains/losses
	Schedule 7 - Unrealised gains/losses

Portfolio valuation

contained in this statement is further explained. The Guide can be found online at Forms $\boldsymbol{\&}$ Please read the "Netwealth Wrap Service Tax Statement Guide" where the information Research>Forms & Disclosure Documents>Wealth Accelerator, (-1)

This statement was produced on 10/09/2021

(-1)

Netwealth have the ability to produce your Wrap Tax Statement in a format relevant for an Individual, a Self-Managed Superannuation Fund, Trust or a Company.

If you would like to change your entity type please contact Netwealth,

Netwealth Investments Limited

Contact details

PO Box 336

South Melbourne VIC 3205

Netwealth details

Adviser details

Licensee name Adviser name Freecall 1800 888 223 (within Australia)

Email contact@netwealth.com.au

Weraton Consulting Pty Ltd

Peter Wilson

Phone number

(02) 9251 2500



Financial Year ended 30/06/2021

Summary of taxable income	Schedule	Section	Amount \$	Total \$	Tax return reference
Interest					
Interest	_		0.00	0.00	110
TFN amounts withheld from interest	-		0.00 a		
Dividends					
Unfranked	2	2	0.00		11.)
Franked	2	2	0.00	00'0	11K
Franking credit	2	2	0.00 b	0.00	11L
Exploration credits	2	2	0.00 f		
TFN amounts withheld from dividends	7	2	0.00 a		
Trust income (non-primary production)					
Franked (including franking credits)	2	1	0.00 د		
Other Australian income	2	-	0.00°	0.00°	11M
Franking credits	2	-	0.00 b		
Exploration credits	7	-	0.00 f	0.00 f	13E4
TFN amounts withheld from distributions	7	_	0.00 a		
Foreign source income					
Foreign source income (including foreign tax offsets)	4		0.00	0.00	11D & 11D1
Foreign tax offsets	4		0.00	00'0	13C1
Australian franking credits from New Zealand company	4		0.00	00'0	11E
TFN amounts withheld from foreign source dividends	4		0.00 a		
Other income and deductions					
Deductible expenses	5		72 . 87 ^d		
Disposal of traditional securities and foreign currencies - Losses	9	-	p 00.00	72,87 ^d	12L
Disposal of traditional securities and foreign currencies - Gains	9	_	0.00 €		
Other Income	2	3	0.00 €	0.00 ^e	118
Total franking credits				q 00.0	13E1
Total TFN amounts withheld				o'00 a	13H3
000000 000 00 000 000 000 000 000 000	- 2010				

a b c d e f indicates amounts are totalled and applied to the corresponding tax return reference.



Financial Year ended 30/06/2021

Summary of capital gains						
	Schedule	Section	Non-discounted gains \$	Discounted gains \$	Total \$	Tax return reference
Realised capital gains						
Capital gains on sales	9	2	507.89	1,332.96		
Capital gains without sale	9	4	0.00	0.00		
			507.89	1,332.96		
Distributions						
TARP^ capital gains	င		00'0	00'0		
NTARP* capital gains	က		00.00	00'0		
Foreign capital gains	က		00'0	00'0		
Gross up amount			00.00	00'0		
			0.00	0.00		
Total capital gains			507.89	1,332.96	1,840.85	
Capital losses applied			(507.89)	(589.23)	(1,097.12)	
Discount applied			00.00	(247.91)	(247.91)	
Net capital gains					495.82	11A
Total capital losses	9	2			1,097.12	
Capital losses applied			(507.89)	(589.23)	(1,097.12)	
Unused capital losses					0.00	14V

[^]TARP - refers to taxable Australian real property.

The information above relates to both:

Netwealth provides this data to the ATO to be used to pre-fill your annual tax information. Please check ATO data carefully and update it if there are discrepancies between the above and pre-filled data.

^{*}NTARP - refers to non-taxable Australian real property.

Distributed capital gains paid to you as income, as detailed in schedule 3 of this statement, and

Realised capital gains and losses triggered by assets you sold, as detailed in schedule 6 of this statement.

Financial Year ended 30/06/2021

Schedule 1 - Interest

Asset Effective date

No transactions are recorded during this financial year period.

Interest \$

No TFN withholding tax \$ Non-residen

Non-resident withholding tax \$

Net amount received \$

netwealth



Financial Year ended 30/06/2021

Schedule 2 - Distributions and dividends

	No TFN Non-resident	withholding	tax \$	
	No TFN	Exploration withholding withholding	tax \$	
		Exploration	credits \$	
AMIT	cost pase	g decrease/ Ex	(increase) \$	
		Franking	credits \$	
			Total \$	
		Foreign	income \$	
		Capital	gains \$	
		Cost base	reductions \$	
		Non	assessable \$	
		Unfranked /	other \$	
			Franked \$	
			Record date Receipt date	
			Record date	
		Asset	code	

Section 1 - Managed Fund and Trust Distributions

No transactions are recorded during this financial year period.

Section 2 - Dividends

No transactions are recorded during this financial year period,

Section 3 - Investment Related Income

No transactions are recorded during this financial year period.

Page **5** of 16



Total \$

Wrap Tax Statement

Financial Year ended 30/06/2021

trust
a
from
outions
distrik
gains
Capital
n
윽
ಕ
9
ō
ဟ

			5						
			Discounted capital	Discounted capital	Concessional	Other capital	Other capital	Discounted foreign	Other foreign
Asset	Record date Receipt date	Receipt date	gains TARP \$	gains NTARP \$	capital gains \$	gains TARP \$	gains NTARP \$	capital gains \$	capital gains \$

No transactions are recorded during this financial year period.



Financial Year ended 30/06/2021

Schedule 4 - Foreign source income

Non-resident	withholding	tax \$
No TFN	withholding	tax \$
	Aust franking credits	from NZ company \$
	Foreign	tax offset \$
	Foreign capital	gains income \$
		Foreign income \$
		Receipt date
		Record date
		Asset

Section 1 - Managed Fund and Trust Distributions

No transactions are recorded during this financial year period.

Section 2 - Dividends

No transactions are recorded during this financial year period.

Summary of foreign source income

	Foreign income \$	Foreign tax offset \$	Gross foreign source income \$
Managed fund and trust distributions	00.00	0.00	0.00
Dividends	0.00	0.00	0.00
Total	0.00	0.00	0.00

There is a limit to the quantum of foreign income tax offsets that may be claimed, including instances where a foreign tax offset relates to a discounted capital gain. Please seek independent tax advice.



Financial Year ended 30/06/2021

Schedule 5 - Deductions and expenses				
Expense	Effective date	Deductible \$	Non-deductible \$	Total \$
Administration Costs				
Administration Costs	31/07/2020	25.24	0.00	25.24
Administration Costs	31/08/2020	25.58	0.00	25.58
Subtotal		50.82	0.00	50.82
Onaoina Advice Fee				
Onaoina Advice Fee	31/07/2020	10.85	0.00	10.85
Ongoing Advice Fee	31/08/2020	11.20	0.00	11.20
Subtotal		22.05	0.00	22.05
Total deductions and expenses		72.87	0.00	72.87



Financial Year ended 30/06/2021

Schedule 6 - Realised gains/losses

Method (deduction) \$ gain/(loss) \$ Capital Proceeds \$ cost base \$ Indexed cost \$ Adjusted cost base decrease/ AMIT (increase) \$ reduction \$ Cost base costs \$ Additional Cost base \$ Disposal date Acquisition date Units Section 1 - Income gains/losses Asset

Section 2 - Realised capital gains/losses

No transactions are recorded during this financial year period.

Investors Mutual,	Investors Mutual Australian Share Fund	pu											
IML0002AU	178.336223	26/10/2015	21/08/2020	512.32	00.00	1.33	2.71	508.28	0.00	465.60	(42.68)	00.00	Loss
IML0002AU	34.71017	20/11/2015	21/08/2020	100.00	0.00	0.25	0.52	99.23	0.00	90.62	(8.61)	00.00	Loss
IML0002AU	35.169164	23/12/2015	21/08/2020	100.00	0.00	0.27	0.53	99.20	00:00	91.82	(7.38)	00.00	Loss
IML0002AU	36.457764	23/02/2016	21/08/2020	100.00	0.00	0.27	0.55	99.18	0.00	95.19	(3.99)	00.00	Loss
IML0002AU	34.489894	26/04/2016	21/08/2020	100.00	0.00	0.25	0.52	99.23	00:00	90.04	(9.19)	0.00	Loss
IML0002AU	33.242471	20/05/2016	21/08/2020	100.00	00.00	0.25	0.51	99.24	00.00	86.79	(12.45)	0.00	Loss
IML0002AU	33.550292	22/06/2016	21/08/2020	100.00	0.00	0.26	0.51	99.23	0.00	87.59	(11.64)	0.00	Loss
IML0002AU	32.49074	27/07/2016	21/08/2020	100.00	00.00	0.11	0.49	99.40	00.00	84.83	(14.57)	0.00	Loss
IML0002AU	32.339435	23/08/2016	21/08/2020	100.00	0.00	0.11	0.49	99.40	00:00	84.43	(14.97)	0.00	Loss
IML0002AU	33.220384	22/09/2016	21/08/2020	100.00	0.00	0.11	0.51	99.38	00.00	86.73	(12.65)	0.00	Loss
IML0002AU	79.266939	20/03/2017	21/08/2020	250.00	0.00	0.25	1.21	248.54	0.00	206.95	(41.59)	00.00	Loss
IML0002AU	21.471452	12/07/2017	21/08/2020	65.81	0.00	00.00	0.32	65.49	00:00	56.06	(9.43)	00.00	Loss
IML0002AU	10.993074	08/01/2018	21/08/2020	35.08	0.00	00.00	0.17	34.91	0.00	28.70	(6.21)	00.00	Loss
IML0002AU	18.613197	11/07/2018	21/08/2020	58.25	00.00	00.00	0.19	58.06	00:00	48.60	(9.46)	00.00	Loss
IML0002AU	12.493645	09/01/2019	21/08/2020	36.86	0.00	00.00	0.13	36.73	00:00	32.62	(4.11)	00.00	Loss
IML0002AU	36.870594	12/07/2019	21/08/2020	117.16	0.00	00.00	0.11	117.05	00:00	96.26	(20.79)	00.00	Loss
IML0002AU	12.300374	09/01/2020	21/08/2020	39.82	0.00	0.00	0.04	39.78	0.00	32.11	(7.67)	00.00	Loss
IML0002AU	188.160915	17/04/2020	21/08/2020	200.00	00.00	00.00	0.56	499.44	00:00	491.25	(8.19)	00.00	Loss
IML0002AU	175.740747	09/06/2020	21/08/2020	500.00	0.00	0.00	0.52	499.48	0.00	458.83	(40.65)	00.00	Loss
IML0002AU	50.891051	23/07/2020	21/08/2020	133.36	0.00	00.00	00.00	133.36	00:00	132.86	(0.50)	00.00	Loss
Subtotal				3,148.66	0.00	3.46	10.59	3,134.61	0.00	2,847.88	(286.73)	0.00	
Janus Henderson	Janus Henderson Global Natural Resources Fund	ources Fund											
ETL0331AU	333.600214	16/02/2018	21/08/2020	500.00	0.00	0.00	00.00	500.00	00:00	416.50	(83.50)	0.00	Loss



Financial Year ended 30/06/2021

Schedule 6 - Realised gains/losses

Method	Non-Discount	Non-Discount			Loss	Loss	Non-Discount	Loss			Discount	Loss	Discount	Loss	Loss	Non-Discount	Non-Discount	Non-Discount										
Income / (deduction) \$	00.00	00.00	0.00		0.00	0.00	00.00	00.00	0.00		0.00	00.00	00.00	00.00	00.00	00.00	00.00	00.00	00.00	0.00	00.00	00.00	00.00	00.00	00.00	00.00	00.00	00.00
Capital gain/(loss) \$	23.83	00.00	(59.67)		(100.44)	(51.99)	54.02	(0.01)	(98.42)		176.33	45.96	38.08	32.15	26.84	21.52	17.43	18.58	54.01	1.08	0.05	(3.29)	0.28	(0.39)	(0.57)	138.20	26.06	1.70
Proceeds \$	523.83	16.91	957.24		399.56	948.01	554.02	14.91	1,916.50		720.37	195.65	187.78	181.86	176.56	171.32	167.24	168.39	303.66	98.6	8.63	57.41	9.16	185.49	7.11	637.96	525.84	21.26
Indexed cost base \$	00.00	00.00	0.00		0.00	0.00	00.00	0.00	0.00		0.00	0.00	00.00	0.00	00.00	00.00	00.00	00.00	00.00	0.00	00'0	0.00	00'0	0.00	00.00	0.00	00'0	00:00
Adjusted cost \$	500.00	16.91	1,016.91		200.00	1,000.00	200.00	14.92	2,014.92		544.04	149.69	149.70	149.71	149.72	149.80	149.81	149.81	249.65	8.78	8.61	60.70	8.88	185.88	7.68	499.76	499.78	19.56
AMIT cost base decrease/ (increase) \$	00:00	00.00	0.00		00.00	00:00	00:00	00:00	0.00		0.69	0.18	0.18	0.18	0.17	0.17	0.16	0.16	0.29	00.00	0.01	0.03	(0.01)	0.07	00.00	0.24	0.22	0.00
Cost base reduction \$	00:00	00.00	0.00		00.00	00:00	00:00	00:00	0.00		0.46	0.13	0.12	0.11	0.11	0.03	0.03	0.03	90.0	00:00	00.00	00.00	00:00	00.00	00.00	00:00	00.00	0.00
Additional costs \$	00.00	00.00	0.00		00.00	00.00	00.00	00.00	0.00		00.00	00.00	00.00	00.00	00.00	00.00	00.00	00.00	00.00	00.00	00.00	00.00	00.00	00.00	00.00	00.00	00.00	0.00
Cost base \$	500.00	16.91	1,016.91		200.00	1,000.00	200.00	14.92	2,014.92		545.19	150.00	150.00	150.00	150.00	150.00	150.00	150.00	250.00	8.78	8.62	60.73	8.87	185.95	7.68	200.00	200.00	19.56
Disposal date	21/08/2020	21/08/2020			24/08/2020	24/08/2020	24/08/2020	24/08/2020			21/08/2020	21/08/2020	21/08/2020	21/08/2020	21/08/2020	21/08/2020	21/08/2020	21/08/2020	21/08/2020	21/08/2020	21/08/2020	21/08/2020	21/08/2020	21/08/2020	21/08/2020	21/08/2020	21/08/2020	21/08/2020
Acquisition date	17/04/2020	20/07/2020			21/02/2018	24/06/2019	20/04/2020	15/07/2020			08/02/2016	23/02/2016	26/04/2016	20/05/2016	22/06/2016	27/07/2016	23/08/2016	22/09/2016	20/03/2017	27/07/2017	17/01/2018	24/07/2018	16/01/2019	23/07/2019	17/01/2020	17/04/2020	09/06/2020	20/07/2020
Units	419.568683	13.540999		Macquarie Asia New Stars No.1 Fund	296.471983	703.432752	411.082792	11.065787		I Companies Fund	217.65959	59.11563	56.740808	54.949081	53.346611	51.763407	50.533976	50.876776	91.753221	2.978492	2.606356	17.348455	2.768328	56.046175	2.147831	192.759937	158.881474	6.424278
Asset	ETL0331AU	ETL0331AU	Subtotal	Macquarie Asia Ne	MAQ0640AU	MAQ0640AU	MAQ0640AU	MAQ0640AU	Subtotal	OC Premium Small Companies Fund	OPS0002AU	OPS0002AU	OPS0002AU															



Financial Year ended 30/06/2021

Schedule 6 - Realised gains/losses

Method			Loss	Discount	Loss	Loss	Non-Discount	Non-Discount			Loss																	
Income / (deduction) \$	0.00		00.00	0.00	00.00	0.00	00.00	0.00	00.00	0.00	00.00	00.00	00.00	00.00	00.00	00.00	00'0		00.00	00.00	00'0	00.00	00'0	00.00	00.00	00.00	00.00	0.00
Capital gain/(loss) \$	593.99		(5.67)	(22.92)	(20.50)	(24.46)	(22.03)	(42.27)	(17.04)	(2.35)	(5.54)	0.11	(1.68)	(1.92)	46.69	1.07	(118.51)		(28.69)	(16.48)	(26.90)	(36.29)	(36.88)	(27.73)	(28.84)	(24.84)	(45.67)	(41.62)
Proceeds \$	3,735.55		28.22	127.08	129.50	125.54	127.97	207.73	112.47	12.17	34.27	22.56	15.95	14.44	546.69	28.83	1,533.42		841.59	283.41	272.99	263.60	263.02	272.20	271.09	275.09	454.20	958.10
Indexed cost base \$	0.00		0.00	0.00	0.00	0.00	0.00	0.00	0.00	0.00	0.00	00.00	0.00	00.00	0.00	00.00	00'0		0.00	0.00	00:00	00.00	00:00	0.00	00.00	0.00	00.00	0.00
Adjusted cost \$	3,141.56		33.89	150.00	150.00	150.00	150.00	250.00	129.51	14.52	39.81	22.45	17.63	16.36	200.00	27.76	1,651.93		900.28	299.89	299.89	299.89	299.90	299.93	299.93	299.93	499.87	999.72
AMIT cost base decrease/ (increase) \$	2.74		0.00	0.00	0.00	0.00	0.00	0.00	0.00	0.00	0.00	0.00	0.00	0.00	0.00	0.00	00.00		0.23	0.07	0.07	0.07	0.07	0.07	0.07	0.07	0.13	0.26
Cost base reduction \$	1.08		0.00	0.00	0.00	0.00	0.00	0.00	0.00	0.00	0.00	00.00	0.00	00.00	0.00	00.00	00.00		0.13	0.04	0.04	0.04	0.03	0.00	00.00	0.00	00.00	0.02
Additional costs \$	00.00		00.00	00.00	00.00	00.00	00.00	00.00	00.00	00.00	00.00	00.00	00.00	00.00	00.00	00.00	00.00		00.00	00.00	00.00	00.00	00.00	00.00	00.00	00.00	00.00	0.00
Cost base \$	3,145.38		33.89	150.00	150.00	150.00	150.00	250.00	129.51	14.52	39.81	22.45	17.63	16.36	200.00	27.76	1,651.93		900.64	300.00	300.00	300.00	300.00	300.00	300.00	300.00	200.00	1,000.00
Disposal date			21/08/2020	21/08/2020	21/08/2020	21/08/2020	21/08/2020	21/08/2020	21/08/2020	21/08/2020	21/08/2020	21/08/2020	21/08/2020	21/08/2020	21/08/2020	21/08/2020			21/08/2020	21/08/2020	21/08/2020	21/08/2020	21/08/2020	21/08/2020	21/08/2020	21/08/2020	21/08/2020	21/08/2020
Acquisition date			20/05/2016	23/06/2016	27/07/2016	23/08/2016	22/09/2016	20/03/2017	14/07/2017	11/01/2018	12/07/2018	11/01/2019	11/07/2019	20/01/2020	17/04/2020	10/07/2020			08/02/2016	23/02/2016	26/04/2016	20/05/2016	22/06/2016	27/07/2016	23/08/2016	22/09/2016	03/10/2016	20/03/2017
Units		ical SRI Fund	16.377828	73.746313	75.150301	72.853021	74.26147	120.547575	65.266691	7.064277	19.88891	13.089539	9.255779	8.380448	317.252442	16.728807		pun	635.642388	214.054841	206.185567	199.097425	198.649186	205.592105	204.750205	207.770621	343.053173	723.641363
Asset	Subtotal	Perpetual W/S Ethical SRI Fund	PER0116AU	PER0116AU	Subtotal	The Montgomery Fund	FHT0030AU																					



Financial Year ended 30/06/2021

Schedule 6 - Realised gains/losses

	Method	Loss	Loss	Loss	Discount	Loss	Loss	Non-Discount	Loss			Discount	Loss	Loss	Discount	Discount	Loss	Non-Discount	Non-Discount										
	Income / (deduction) \$	00.00	00.00	00.00	00.00	00.00	00.00	00.00	00.00	0.00		00.00	00.00	00.00	00.00	00.00	00.00	00.00	00.00	00.00	00.00	00.00	00.00	00.00	00.00	00.00	00.00	00.00	00'0
	Capital gain/(loss) \$	(2.09)	(5.29)	(21.85)	0.10	(7.16)	(6.31)	27.96	(10.15)	(368.73)		145.59	43.87	32.37	29.89	25.93	20.03	9.03	9.15	15.55	26.53	1.41	(1.01)	(3.49)	1.32	33.97	(1.99)	102.46	26.58
	Proceeds \$	34.66	45.31	338.10	80.06	212.41	52.39	527.82	489.72	5,935.76		675.52	193.73	182.24	179.77	175.80	169.93	158.94	159.06	515.26	276.40	17.06	14.76	86.58	18.73	435.07	18.23	602.46	252.68
	Indexed cost base \$	00:00	00:00	0.00	0.00	0.00	0.00	0.00	0.00	0.00		00:00	00.00	0.00	00'0	0.00	00.00	0.00	00.00	00:00	00:00	0.00	00.00	0.00	00:00	0.00	00:00	0.00	00.00
	Adjusted cost \$	36.75	20.60	359.95	29.96	219.57	58.70	499.86	499.87	6,304.49		529.93	149.86	149.87	149.88	149.87	149.90	149.91	149.91	499.71	249.87	15.65	15.77	90.07	17.41	401.10	20.22	200.00	226.10
AMIT cost base	decrease/ (increase) \$	0.01	0.03	0.09	0.02	90.0	0.01	0.14	0.13	1.60		0.36	0.10	0.10	0.09	0.09	60'0	0.08	0.08	0.27	0.15	0.01	0.01	0.00	00:00	0.00	00:00	0.00	00.00
	Cost base reduction \$	00:00	0.02	0.00	0.00	0.00	0.00	0.00	0.00	0.32		0.11	0.04	0.03	0.03	0.04	0.01	0.01	0.01	0.02	(0.02)	0.00	00:00	0.00	00:00	0.00	00:00	0.00	00.00
	Additional costs \$	00.00	00.00	0.00	0.00	0.00	0.00	00.00	0.00	0.00		0.00	00.00	0.00	00.00	0.00	00.00	0.00	00.00	0.00	00.00	0.00	00.00	0.00	00.00	0.00	00.00	00.00	00.00
	Cost base \$	36.76	50.65	360.04	79.98	219.63	58.71	500.00	200.00	6,306.41		530.40	150.00	150.00	150.00	150.00	150.00	150.00	150.00	200.00	250.00	15.66	15.78	90.07	17.41	401.10	20.22	500.00	226.10
	Disposal date	21/08/2020	21/08/2020	21/08/2020	21/08/2020	21/08/2020	21/08/2020	21/08/2020	21/08/2020			21/08/2020	21/08/2020	21/08/2020	21/08/2020	21/08/2020	21/08/2020	21/08/2020	21/08/2020	21/08/2020	21/08/2020	21/08/2020	21/08/2020	21/08/2020	21/08/2020	21/08/2020	21/08/2020	21/08/2020	21/08/2020
	Acquisition date	11/07/2017	05/01/2018	11/07/2018	09/01/2019	18/07/2019	09/01/2020	17/04/2020	09/06/2020			08/02/2016	23/02/2016	26/04/2016	20/05/2016	22/06/2016	27/07/2016	23/08/2016	22/09/2016	04/10/2016	20/03/2017	18/07/2017	09/01/2018	17/07/2018	08/01/2019	16/07/2019	08/01/2020	17/04/2020	17/07/2020
1	Units	26.178607	34.220661	255.365629	60.462655	160.430972	39.569994	398.660501	369.877201		þ	419.291026	120.25012	113.113642	111.582236	109.114716	105.477814	98.651759	98.729678	319.815786	171.5619	10.586804	9.160571	53.744257	11.622939	270.046455	11.313154	373.943609	156.839623
	Asset	FHT0030AU	FHT0030AU	Subtotal	UBS Microcap Fund	UBS0057AU	UBS0057AU																						



Financial Year ended 30/06/2021

Schedule 6 - Realised gains/losses

							AMIT cost base						
Asset	Units	Acquisition date	Disposal date	Cost base \$	Additional costs \$	Cost base reduction \$	decrease/ (increase) \$	Adjusted cost \$	Indexed cost base \$	Proceeds \$	Capital gain/(loss) \$	Income / (deduction) \$	Method
Subtotal				3,616.74	0.00	0.28	1.43	3,615.03	0.00	4,132.22	517.19	0.00	
Yarra Global Smal	Yarra Global Small Companies Fund												
JBW0103AU	33.111093	20/11/2015	21/08/2020	80.78	00.00	0.00	00:00	60.78	00.00	81.88	21.10	00.00	Discount
JBW0103AU	539.316147	31/05/2016	21/08/2020	1,000.00	00.00	0.08	00.00	999.92	0.00	1,333.62	333.70	00.00	Discount
JBW0103AU	123.18912	20/03/2017	21/08/2020	250.00	00.00	0.02	00.00	249.98	00.00	304.62	54.64	00.00	Discount
JBW0103AU	443.380332	22/12/2017	21/08/2020	1,000.00	00.00	0.00	00.00	1,000.00	0.00	1,096.39	96.39	00.00	Discount
JBW0103AU	5.56548	18/07/2018	21/08/2020	14.02	00.00	0.00	00.00	14.02	0.00	13.76	(0.26)	00.00	Loss
JBW0103AU	2.255581	11/07/2019	21/08/2020	5.86	00.00	0.00	00.00	5.86	0.00	5.58	(0.28)	00.00	Loss
JBW0103AU	225.886605	17/04/2020	21/08/2020	200.00	00.00	0.00	00.00	200.00	00.00	558.57	58.57	00.00	Non-Discount
JBW0103AU	11.143902	22/07/2020	21/08/2020	26.81	00.00	0.00	00.00	26.81	0.00	27.56	0.75	00.00	Non-Discount
Subtotal				2,857.47	00'0	0.10	00'0	2,857.37	00'0	3,421.98	564.61	00.00	
Total realised ca	Total realised capital gains/losses			23,758.42	00.00	5.24	16.36	23,736.82	0.00	24,480.55	743.73	0.00	

Section 3 - Non-assessable gains/losses

No transactions are recorded during this financial year period.

Section 4 - Capital gains events without a sale

No transactions are recorded during this financial year period.

Summary of realised gains/losses

Summary of realised gains/losses			
	Non-discounted gains \$	Discounted gains \$	\$ rosses
Capital gains/(losses) on sales	507.89	1,332,96	(1,097.12)
Capital gains without a sale	0.00	0.00	00'0
Total capital gains/(losses)	507.89	1,332.96	(1,097.12)
Capital losses applied	(507.89)	(589.23)	1,097.12
Remaining capital gains	0.00	743.73	
Discount applied		(247.91)	

netwealth

Wrap Tax Statement

Financial Year ended 30/06/2021

Summary of realised gains/losses

	Non-discontinuos &	Discounted cains &	9000
	Noti-discontited gains \$	Discouring gains &	* 62601
Net canital Joses carried forward			00 0
			00000

Where investments have been transferred into your Wrap Service account, the accuracy of the realised gains/losses information above is reliant cost base information provided to Netwealth



Financial Year ended 30/06/2021

Schedule 7 - Unrealised gains/losses

			Method	
		Income /	(deduction) \$	
	Unrealised	capital	gain / (loss) \$	
			cost \$ Market Value \$	
		Adjusted	cost \$	
AMIT	cost base	decrease/	(increase) \$	
		Additional Cost base	reduction \$	
		Additional	costs \$	
		Cost	base \$	
		Acquisition	date	
			Units	
			Asset	

Section 1 - Unrealised income gains/losses

No transactions are recorded during this financial year period.

Section 2 - Unrealised capital gains/losses

No transactions are recorded during this financial year period,

Section 3 - Non-assessable gains/losses

No transactions are recorded during this financial year period.

Summary of unrealised gains/losses

Calliniary of all called galled by			
	Non-discounted gains \$	Discounted gains \$	\$ sesso7
Capital gains/(losses) on sales	0.00	0.00	0.00
Capital losses applied	0.00	0.00	0.00
Remaining capital gains	0:00	0.00	
Discount applied		0.00	
Unused capital losses			0.00



Financial Year ended 30/06/2021

Portfolio valuation as at 30 June 2021	30 June 2021			
Asset code	Asset name	Units	Price \$	Value \$
	Netwealth Cash Account			00:00
Asset				
Subtotal				00.00
Income receivable				
Subtotal				00.00
Portfolio valuation as at 30 June 2021	ne 2021			0.00



Agent DAB FINANCIAL SOLUTIONS Client THE TRUSTEE FOR SUPER

CENTRE TRUST **ABN** 14 514 863 179

TFN 937 279 967

Income tax 551

 Date generated
 03/05/2022

 Overdue
 \$72.47 DR

 Not yet due
 \$0.00

 Balance
 \$72.47 DR

Transactions

6 results found - from 03 May 2020 to 03 May 2022 sorted by processed date ordered newest to oldest

Processed date	Effective date	Description	Debit (DR)	Credit (CR)	Balance
2 Aug 2021	1 Jul 2021	General interest charge			\$72.47 DR
9 Jul 2021	15 Jun 2021	Tax return Self Man Superfund - Income Tax for the period from 01 Jul 19 to 30 Jun 20	\$72.47		\$72.47 DR
14 May 2020	19 May 2020	EFT refund for Income Tax for the period from 01 Jul 18 to 30 Jun 19	\$6.46		\$0.00
14 May 2020	14 May 2020	Interest on overpayment for Income Tax for the period from 01 Jul 18 to 30 Jun 19		\$1.13	\$6.46 CR
14 May 2020	3 Mar 2020	General interest charge			\$5.33 CR
14 May 2020	2 Dec 2019	Tax return Self Man Superfund - Income Tax for the period from 01 Jul 18 to 30 Jun 19		\$5.33	\$5.33 CR