Create Entries Report

For the period 01 July 2022 to 30 June 2023

Total Profit	Amoun
Income	192,565.4
Less Expense	34,329.6
Total Profit	158,235.75
Tax Summary	Amoun
Fund Tax Rate	15.00 %
Total Profit	158,235.79
Less Permanent Differences	77,485.78
Less Timing Differences	0.00
Less Exempt Pension Income	28,333.00
Less Other Non Taxable Income	(19,460.07
Less LIC Deductions	0.00
Add SMSF Non Deductible Expenses	9,164.00
Add Other Non Deductible Expenses	0.00
Add Total Franking/Foreign/TFN/FRW Credits	11,625.00
Less Realised Accounting Capital Gains	1,168.22
Less Accounting Trust Distributions	6,125.9 ²
Add Taxable Trust Distributions	2,581.26
Add Distributed Foreign income	135.59
Less Tax Losses Deducted	0.00
Add SMSF Annual Return Rounding	0.20
Taxable Income	88,089.00
Income Tax on Taxable Income or Loss	13,213.35
Profit/(Loss) Available for Allocation	Amoun
Total Available Profit	104,473.81
Franking Credits	11,495.75
TFN Credits	0.00
Foreign Credits	46.70
FRW Credits	0.00
Total	115,969.5
ncome Tax Expense Available for Allocation	Amoun
Income Tax on Taxable Income or Loss	13,213.3
Member Specific Income Tax	(11,625.00

Final Segment 1 from 01 July 2022 to 30 June 2023

Name Unsegregated Pool Total Profit		Amoun
Income		
Less Expense		192,565.4 34,329.6
Total Profit		
		Amoun
Create Entries Summary Fund Tax Rate		15.00 %
Total Profit		158,235.79
Less Permanent Differences		77,485.78
Less Timing Differences		0.0
Less Exempt Pension Income		28,336.1
Less Other Non Taxable Income		(19,460.07
Add SMSF Non Deductible Expenses		9,164.46
Add Other Non Deductible Expenses		0.00
Add Total Franking/Foreign/TFN/FRW Credit	s	11,625.00
Less Realised Accounting Capital Gains	-	1,168.22
Less Accounting Trust Distributions		6,125.9 ⁻
Add Taxable Trust Distributions		2,581.20
Add Distributed Foreign income		135.59
Less Tax Losses Deducted		0.00
Add Taxable Income Adjustment		2.93
Taxable Income		
Income Tax on Taxable Income or Loss		13,213.3
Member Weighted Balance Summary	Weighting%	Amoun
Neville Phillips Burges(BURNEV00001P)	63.88	418,485.6
Neville Phillips Burges(BURNEV00002A)	22.21	145,536.6
Russell Phillips Burges(BURRUS00001A)	13.91	91,165.23
Profit/(Loss) Available for Allocation		
Total Available Profit		104,473.8
Franking Credits		11,495.75
TFN Credits		0.00
FRW Credits		0.00
Total		115,969.5
Allocation to Members	Weighting%	Amour
Neville Phillips Burges(BURNEV00001P)	63.88	74,081.3
Neville Phillips Burges(BURNEV00002A)	22.21	25,756.84
Russell Phillips Burges(BURRUS00001A)	13.91	16,131.3
	Weighting%	Amoun
Accumulation Weighted Balance Summary		
Accumulation Weighted Balance Summary Neville Phillips Burges(BURNEV00001P) Neville Phillips Burges(BURNEV00002A)	0.00 61.49	418,485.63 145,536.60

Income Tax Expense Available for Allocation		Amount
Income Tax on Taxable Income or Loss		13,213.35
Member Specific Income Tax		(11,625.00)
Total Income Tax Expense Allocation		1,588.35
Allocation to Members	Weighting%	Amount
Neville Phillips Burges(BURNEV00001P)	0.00	0.00
Neville Phillips Burges(BURNEV00002A)	61.49	976.68
Russell Phillips Burges(BURRUS00001A)	38.51	611.67

Calculation of daily member weighted balances

Neville Phillips Burges (BURNEV00001P)

Member Balance

01/07/2022	50010	Opening Balance	430,540.43	430,540.43	
15/07/2022	54160	Pensions Paid	(2,000.00)	(1,923.29)	
15/08/2022	54160	Pensions Paid	(2,000.00)	(1,753.42)	
15/09/2022	54160	Pensions Paid	(2,000.00)	(1,583.56)	
14/10/2022	54160	Pensions Paid	(2,000.00)	(1,424.66)	
15/11/2022	54160	Pensions Paid	(2,000.00)	(1,249.32)	
15/12/2022	54160	Pensions Paid	(2,000.00)	(1,084.93)	
13/01/2023	54160	Pensions Paid	(2,000.00)	(926.03)	
15/02/2023	54160	Pensions Paid	(2,000.00)	(745.21)	
15/03/2023	54160	Pensions Paid	(2,000.00)	(591.78)	
14/04/2023	54160	Pensions Paid	(2,000.00)	(427.40)	
15/05/2023	54160	Pensions Paid	(2,000.00)	(257.53)	
15/06/2023	54160	Pensions Paid	(2,000.00)	(87.67)	
		Total Amount (Weighted)		418,485.63	

Neville Phillips Burges (BURNEV00002A)

•	•	,		
Member Balance				
01/07/2022	50010	Opening Balance	134,820.05	134,820.05
06/07/2022	52420	Contributions	2,000.00	1,972.60
06/07/2022	53800	Contributions Tax	(300.00)	(295.89)
08/08/2022	52420	Contributions	2,000.00	1,791.78
08/08/2022	53800	Contributions Tax	(300.00)	(268.77)
06/09/2022	52420	Contributions	2,000.00	1,632.88
06/09/2022	53800	Contributions Tax	(300.00)	(244.93)
06/10/2022	52420	Contributions	2,000.00	1,468.49
06/10/2022	53800	Contributions Tax	(300.00)	(220.27)
07/11/2022	52420	Contributions	2,000.00	1,293.15
07/11/2022	53800	Contributions Tax	(300.00)	(193.97)
06/12/2022	52420	Contributions	2,000.00	1,134.25
06/12/2022	53800	Contributions Tax	(300.00)	(170.14)
06/01/2023	52420	Contributions	2,000.00	964.38
06/01/2023	53800	Contributions Tax	(300.00)	(144.66)
06/02/2023	52420	Contributions	2,000.00	794.52
06/02/2023	53800	Contributions Tax	(300.00)	(119.18)

Calculation of daily member weighted balances

		Total Amount (Weighted)		145,536.60
30/06/2023	53800	Contributions Tax	(525.00)	(1.44)
30/06/2023	52420	Contributions	3,761.98	10.31
06/06/2023	53800	Contributions Tax	(300.00)	(20.55)
06/06/2023	52420	Contributions	2,000.00	136.99
08/05/2023	53800	Contributions Tax	(300.00)	(44.38)
08/05/2023	52420	Contributions	2,000.00	295.89
06/04/2023	53800	Contributions Tax	(300.00)	(70.68)
06/04/2023	52420	Contributions	2,000.00	471.23
06/03/2023	53800	Contributions Tax	(300.00)	(96.16)
06/03/2023	52420	Contributions	2,000.00	641.10
	-	-		

Russell Phillips Burges (BURRUS00001A)

		Total Amount (Weighted)		91,165.23
22/06/2023	53800	Contributions Tax	(7,500.00)	(184.93)
22/06/2023	52420	Contributions	50,000.00	1,232.88
01/07/2022	50010	Opening Balance	90,117.28	90,117.28
Member Balance				

Calculation of Net Capital Gains

Capital gains from Unsegregated Pool	8,441.44
Capital gains from Unsegregated Pool - Collectables	0.00
Capital Gain Adjustment from prior segments	0.00
Realised Notional gains	0.00
Carried forward losses from prior years	25,442.46
Current year capital losses from Unsegregated Pool	694.52
Current year capital losses from Unsegregated Pool - Collectables	0.00
Losses Applied	8,441.44
Total CGT Discount Applied	0.00
Capital Gain /(Losses carried forward)	0.00
CGT allocated in prior segments	0.00
Allocations of Net Capital Gains to Pools	
Capital Gain Proportion - Unsegregated Pool (7746.92/7746.92)=100.00%	0.00
Foreign Tax Offset Calculations	
Segment 01 July 2022 to 30 June 2023	
Claimable FTO - Unsegregated Pool	46.70
Claimable FTO	46.70
Total Claimable Foreign Credits for the Year	46.70
Foreign Tax Offset (Label C1)	46.70

46.70

Applied/Claimed FTO

Allocations of Foreign Tax Offset to Members

Neville Phillips Burges(BURNEV00001P) - 0.00 %	0.00
Neville Phillips Burges(BURNEV00002A) - 61.49 %	28.72
Russell Phillips Burges(BURRUS00001A) - 38.51 %	17.98
Total Foreign Tax Offset Allocated to Members	46.70

Last Year	Code	Account Name	Units	Debits	Credits
	23800	Distributions Received		\$	\$
(608.85)	23800/BWP.AX	Bunnings Warehouse			2,832.93
· · · · ·	23800/DXS.AX2	Dexus			549.58
(368.13)	23800/GDI.AX	GDI Property Group			843.13
()	23800/MGF.AX1	Magellan Global Fund			1,900.27
	23900	Dividends Received			,
(560.50)	23900/AGK.AX	Agl Energy			
,	23900/AGL.AX	AGL Energy Limited			201.78
(818.39)	23900/AMC.AX	Amcor Limited			905.38
	23900/ANZ.AX	Anz Banking Group			135.84
	23900/AZJ.AX	Aurizon Holdings Limited			626.50
	23900/BHP.AX	BHP Group Limited			3,641.39
	23900/BXB.AX	Brambles Limited			349.20
	23900/CBA.AX	Commonwealth Bank Of Australia.			1,680.00
	23900/CKF.AX	Collins Foods Limited			140.40
(201.25)	23900/CPU.AX	Computer Share Ltd			
(187.50)	23900/EDV.AX	Endeavour Group Limited			637.45
(466.65)	23900/MGG.AX	Magellan Global Trust			
	23900/MPL.AX	Medibank Private Limited			264.60
(2,324.81)	23900/MQG.AX	Macquarie Group Limited			2,444.00
(223.52)	23900/NAB.AX	National Australia Bank			
(728.00)	23900/PICOA.AX	Perpetual Equity Investment Company Ltd - Options 09-22			
(728.00)	23900/PPTE.AX	Perpetual Equity Investment Company			1,716.00
(440.25)	23900/QUB.AX	Qube Holdings Limited			524.91
(127.96)	23900/RMD.AX	Resmed Inc			154.22
(655.50)	23900/SHL.AX	Sonic Healthcare Limited			703.80
	23900/SOL.AX	Washington H Soul Pattinson & Company Limited			1,410.00
(560.00)	23900/TLS.AX	Telstra Corporation			595.00
(2,129.60)	23900/WBC.AX	Westpac Banking Corp			2,358.40
	23900/WDS.AX	Woodside Energy Group Ltd			5,481.96
(10,204.30)	23900/WES.AX	Wesfarmers Limited			5,807.32
(2,835.97)	23900/WPL.AX	Woodside Petroleum Ltd			
	24200	Contributions			

Credits	Debits	Units	Account Name	Code	ast Year
\$ 27,761.98	\$		(Contributions) Burges, Neville Phillips - Accumulation	24200/BURNEV00002A	(26,550.00)
50,000.00			(Contributions) Burges, Russell Phillips - Accumulation	24200/BURRUS00001A	(60,000.00)
78,654.00			Changes in Market Values of Investments	24700	84,292.75
			Interest Received	25000	
149.97			Macquarie Cash Management x9331	25000/MBL122049331	(11.95)
95.44			Macquarie Cash Management x0300	25000/MBL963440300	(5.48)
	2,860.00		Accountancy Fees	30100	2,390.00
	176.00		Administration Costs	30200	160.00
	259.00		ATO Supervisory Levy	30400	259.00
	7,034.66		General Expenses	35000	7,038.74
			Pensions Paid	41600	
	24,000.00		(Pensions Paid) Burges, Neville Phillips -	41600/BURNEV00001P	24,000.00
	1,670.90		Pension (Pension) Income Tax Expense	48500	461.63
	156,564.89		Profit/Loss Allocation Account	49000	4,448.99
			Opening Balance	50010	
430,540.43			(Opening Balance) Burges, Neville Phillips - Pension (Pension)	50010/BURNEV00001P	(486,454.70)
134,820.05			(Opening Balance) Burges, Neville Phillips - Accumulation	50010/BURNEV00002A	(121,848.06)
90,117.28			(Opening Balance) Burges, Russell Phillips - Accumulation	50010/BURRUS00001A	(42,726.01)
			Contributions	52420	
27,761.98			(Contributions) Burges, Neville Phillips - Accumulation	52420/BURNEV00002A	(26,550.00)
50,000.00			(Contributions) Burges, Russell Phillips - Accumulation	52420/BURRUS00001A	(60,000.00)
			Share of Profit/(Loss)	53100	
74,081.35			(Share of Profit/(Loss)) Burges, Neville Phillips - Pension (Pension)	53100/BURNEV00001P	31,914.27
25,785.56			(Share of Profit/(Loss)) Burges, Neville	53100/BURNEV00002A	8,911.97
16,149.35			Phillips - Accumulation (Share of Profit/(Loss)) Burges, Russell Phillips - Accumulation	53100/BURRUS00001A	3,351.92
			Income Tax	53330	
	976.68		(Income Tax) Burges, Neville Phillips - Accumulation	53330/BURNEV00002A	683.54
	611.67		(Income Tax) Burges, Russell Phillips - Accumulation	53330/BURRUS00001A	256.81
			Contributions Tax	53800	
	4,125.00		(Contributions Tax) Burges, Neville Phillips - Accumulation	53800/BURNEV00002A	3,982.50
	7,500.00		(Contributions Tax) Burges, Russell Phillips - Accumulation	53800/BURRUS00001A	9,000.00
			Pensions Paid	54160	

Credits	Debits	Units	Account Name	Code	Last Year
\$	\$ 24,000.00		(Pensions Paid) Burges, Neville Phillips -	54160/BURNEV00001P	24,000.00
			Pension (Pension) Bank Accounts	60400	
	3,673.37		Macquarie Cash Management x9331	60400/MBL122049331	31,882.51
	30,686.46		Macquarie Cash Management x0300	60400/MBL963440300	32,130.43
			Distributions Receivable	61800	
	996.53		Bunnings Warehouse	61800/BWP.AX	0.00
	549.58		Dexus	61800/DXS.AX2	
	237.50		GDI Property Group	61800/GDI.AX	
	765.67		Magellan Global Fund	61800/MGF.AX1	
			Managed Investments (Australian)	74700	
	14,070.00	3,000.0000	Munro Global Growth Fund (Hedge Fund)	74700/MAET.AX	13,170.00
			Shares in Listed Companies (Australian)	77600	
0.00		0.0000	Agl Energy	77600/AGK.AX	9,248.25
	12,118.01	1,121.0000	AGL Energy Limited	77600/AGL.AX	
	18,575.00	1,250.0000	Amcor Limited	77600/AMC.AX	22,550.00
	9,958.20	420.0000	Anz Banking Group	77600/ANZ.AX	1,982.70
	27,440.00	7,000.0000	Aurizon Holdings Limited	77600/AZJ.AX	13,300.00
	41,840.70	930.0000	BHP Group Limited	77600/BHP.AX	38,362.50
	14,410.00	1,000.0000	Brambles Limited	77600/BXB.AX	10,710.00
	40,108.00	400.0000	Commonwealth Bank Of Australia.	77600/CBA.AX	36,152.00
	5,111.60	520.0000	Collins Foods Limited	77600/CKF.AX	5,153.20
	29,972.50	4,750.0000	Endeavour Group Limited	77600/EDV.AX	11,355.00
	15.00	1,250.0000	Magellan Options	77600/MGFO.AX1	6.25
0.00		0.0000	Magellan Global Trust	77600/MGG.AX	20.50
	66,785.12	376.0000	Macquarie Group Limited	77600/MQG.AX	61,855.76
	30,290.00	26,000.0000	Perpetual Equity Investment Company Limited	77600/PIC.AX	
0.00		0.0000	Perpetual Equity Investment Company Ltd - Options 09-22	77600/PICOA.AX	26.00
0.00		0.0000	Perpetual Equity Investment Company	77600/PPTE.AX	30,160.00
	19,303.05	6,773.0000	Qube Holdings Limited	77600/QUB.AX	18,490.29
	22,967.00	700.0000	Resmed Inc	77600/RMD.AX	21,483.00
	24,543.30	690.0000	Sonic Healthcare Limited	77600/SHL.AX	22,776.90
	47,670.00	1,500.0000	Washington H Soul Pattinson & Company Limited	77600/SOL.AX	23,540.00
	15,050.00	3,500.0000	Telstra Corporation	77600/TLS.AX	13,475.00

As at 30 June 2023

Credits	Debits	Units	Account Name	Code	Last Year
\$	\$				
	37,558.40	1,760.0000	Westpac Banking Corp	77600/WBC.AX	34,320.00
	44,599.80	1,295.0000	Woodside Energy Group Ltd	77600/WDS.AX	53,586.72
	152,411.26	3,089.0000	Wesfarmers Limited	77600/WES.AX	129,459.99
			Stapled Securities	78000	
	22,620.00	2,900.0000	Dexus	78000/DXS.AX2	
	6,127.50	9,500.0000	GDI Property Group	78000/GDI.AX	8,645.00
			Units in Listed Unit Trusts (Australian)	78200	
	39,022.50	10,750.0000	Bunnings Warehouse	78200/BWP.AX	36,371.50
	34,237.50	20,750.0000	Magellan Global Fund	78200/MGF.AX1	
1,670.90			Income Tax Payable/Refundable	85000	(461.63)
0.00			SOL shares paid 22/23	88203	(24,274.11)
1,043,492.35	1,043,492.35	-			

Current Year Profit/(Loss): 158,235.79

Transaction Date	Description	Units	Debit	Credit	Balance \$
Distributions Re	eceived (23800)				
<u>Bunnings Wa</u>	rehouse (BWP.AX)				
19/08/2022	Dist - BWP			241.02	241.02 CR
19/08/2022	Dist - BWP			625.73	866.75 CR
24/02/2023	Dist - BWP			360.80	1,227.55 CR
24/02/2023	Dist - BWP			608.85	1,836.40 CR
30/06/2023	Dist - BWP (accrual)			370.80	2,207.20 CR
30/06/2023	Dist - BWP (accrual)			625.73	2,832.93 CR
				2,832.93	2,832.93 CR
Dexus (DXS.A	<u>AX2)</u>				
30/06/2023	Dist - DXS (accrual)			189.51	189.51 CR
30/06/2023	Dist - DXS (accrual)			360.07	549.58 CR
				549.58	549.58 CR
GDI Property	Group (GDI.AX)				
31/08/2022	Dist - GDI			368.13	368.13 CR
28/02/2023	Dist - GDI			237.50	605.63 CR
30/06/2023	Dist - GDI (accrual)			237.50	843.13 CR
				843.13	843.13 CR
Magellan Gloł	<u>pal Fund (MGF.AX1)</u>				
21/07/2022	Dist - MGF			91.50	91.50 CR
21/07/2022	Dist - MGF			283.65	375.15 CR
18/01/2023	Dist - MGF			274.50	649.65 CR
18/01/2023	Dist - MGF			484.95	1,134.60 CR
30/06/2023	Dist - MGF (accrual)			276.75	1,411.35 CR
30/06/2023	Dist - MGF (accrual)			488.92	1,900.27 CR
				1,900.27	1,900.27 CR
Dividends Rece	ived (23900)				
<u>AGL Energy L</u>	<u>imited (AGL.AX)</u>				
27/09/2022	Div - AGL			112.10	112.10 CR
24/03/2023	Div - AGL			89.68	201.78 CR
				201.78	201.78 CR
Amcor Limited	<u>d (AMC.AX)</u>				
28/09/2022	Div - AMC			215.75	215.75 CR
13/12/2022	Div - AMC			243.00	458.75 CR
21/03/2023	Div - AMC			216.25	675.00 CR
20/06/2023	Div - AMC			230.38	905.38 CR
				905.38	905.38 CR
Anz Banking (<u>Group (ANZ.AX)</u>				
01/07/2022	Div - ANZ			64.80	64.80 CR
15/12/2022	Div - ANZ			71.04	135.84 CR
				135.84	135.84 CR
<u>Aurizon Holdi</u>	ngs Limited (AZJ.AX)				
21/09/2022	Div - AZJ			381.50	381.50 CR
29/03/2023	Div - AZJ			245.00	626.50 CR
				626.50	626.50 CR

Transaction Date	Description	Units	Debit	Credit	Balance
BHP Group Li	mited (BHP.AX)				
23/09/2022	Div - BHP			2,373.21	2,373.21 C
30/03/2023	Div - BHP			1,268.18	3,641.39 C
	-			3,641.39	3,641.39 C
Brambles Lim	ited (BXB.AX)				
13/10/2022	Div - BXB			172.50	172.50 C
14/04/2023	Div - BXB			176.70	349.20 C
	-			349.20	349.20 C
Commonweal	<u>th Bank Of Australia. (CBA.AX)</u>				
29/09/2022	Div - CBA			840.00	840.00 C
30/03/2023	Div - CBA			840.00	1,680.00 C
	-			1,680.00	1,680.00 C
Collins Foods	Limited (CKF.AX)				
01/08/2022	Div - CKF			78.00	78.00 C
29/12/2022	Div - CKF			62.40	140.40 C
	-			140.40	140.40 C
Endeavour Gr	oup Limited (EDV.AX)				
16/09/2022	Div - EDV			115.50	115.50 C
20/03/2023	Div - EDV			143.00	258.50 C
20/03/2023	Div - EDV			378.95	637.45 C
	-			637.45	637.45 C
Medibank Priv	vate Limited (MPL.AX)				
22/03/2023	Div - MPL			264.60	264.60 C
	-			264.60	264.60 C
Macquarie Gro	oup Limited (MQG.AX)				
04/07/2022	Div - MQG			472.50	472.50 C
04/07/2022	Div - MQG			843.50	1,316.00 C
13/12/2022	Div - MQG			405.00	1,721.00 C
13/12/2022	Div - MQG			723.00	2,444.00 C
	-			2,444.00	2,444.00 C
	uity Investment Company (PPTE.AX)				
19/10/2022	Div - PIC			858.00	858.00 C
18/04/2023	Div - PIC			858.00	1,716.00 C
	-			1,716.00	1,716.00 C
	s Limited (QUB.AX)				
18/10/2022	Div - QUB			270.92	270.92 Cl
13/04/2023	Div - QUB			253.99	524.91 Cl
December 11 and 11	-			524.91	524.91 C
Resmed Inc (F				27.06	27.06 0
21/09/2022	Div - RMD			37.86	37.86 CI
15/12/2022	Div - RMD			39.56	77.42 C
16/03/2023	Div - RMD			37.74	115.16 C
15/06/2023	Div - RMD			39.06 154.22	154.22 Cl 154.22 Cl
	_			134.22	154.22 U

As at 30 June 2023

Transaction Date	Description	Units	Debit	Credit	Balance \$
21/09/2022	Div - SHL			54.00	54.00 CR
21/09/2022	Div - SHL			360.00	414.00 CR
22/03/2023	Div - SHL			37.80	451.80 CR
22/03/2023	Div - SHL			252.00	703.80 CR
Washington H	Soul Pattinson & Company Limited (SOL.AX)			703.80	703.80 CR
12/12/2022	Div - SOL			290.00	290.00 CR
12/12/2022	Div - SOL			580.00	870.00 CR
12/05/2023	Div - SOL			180.00	1,050.00 CR
12/05/2023	Div - SOL			360.00	1,410.00 CR
12,00,2020				1,410.00	1,410.00 CR
Telstra Corpor	ration (TLS.AX)				
21/09/2022	Div - TLS			297.50	297.50 CR
31/03/2023	Div - TLS			297.50	595.00 CR
	—			595.00	595.00 CR
Westpac Bank	xing Corp (WBC.AX)				
20/12/2022	Div - WBC			64.00	64.00 CR
20/12/2022	Div - WBC			1,062.40	1,126.40 CR
27/06/2023	Div - WBC			70.00	1,196.40 CR
27/06/2023	Div - WBC			1,162.00	2,358.40 CR
				2,358.40	2,358.40 CR
	ergy Group Ltd (WDS.AX)				
06/10/2022	Div - WDS			503.85	503.85 CR
06/10/2022	Div - WDS			2,188.16	2,692.01 CR
05/04/2023	Div - WDS			678.64	3,370.65 CR
05/04/2023	Div - WDS			2,111.31	5,481.96 CR
				5,481.96	5,481.96 CR
	imited (WES.AX)			100.00	
06/10/2022	Div - WES			400.00	400.00 CR
06/10/2022	Div - WES			2,689.00	3,089.00 CR
28/03/2023	Div - WES			352.00	3,441.00 CR
28/03/2023	Div - WES			2,366.32 5,807.32	5,807.32 CR 5,807.32 CR
ontributions (2	24200)			5,007.52	J,007.32 CK
-	<u></u>)0002A)			
06/07/2022	Super Co - NB	<u>,,,,,,,</u>		2,000.00	2,000.00 CR
08/08/2022	Super Co - NB			2,000.00	4,000.00 CR
06/09/2022	Super Co - NB			2,000.00	6,000.00 CR
06/10/2022	Super Co - NB			2,000.00	8,000.00 CR
07/11/2022	Super Co - NB			2,000.00	10,000.00 CR
06/12/2022	Super Co - NB			2,000.00	12,000.00 CR
06/01/2023	Super Co - NB			2,000.00	14,000.00 CR
06/02/2023	Super Co - NB			2,000.00	16,000.00 CR
06/03/2023	Super Co - NB			2,000.00	18,000.00 CR
	Super Co - NB			2,000.00	20,000.00 CR
06/04/2023					

Transaction Date	Description	Units	Debit	Credit	Balance
06/06/2023	Super Co - NB			2,000.00	24,000.00 CF
30/06/2023	Accounting & I/Tax Paid			3,761.98	27,761.98 CF
				27,761.98	27,761.98 CF
(Contributions) Burges, Russell Phillips - Accumulation (BURRUS	<u>600001A)</u>			
22/06/2023	Contribution - RB			50,000.00	50,000.00 CF
				50,000.00	50,000.00 CF
nanges in Mar	ket Values of Investments (24700)				
Changes in M	arket Values of Investments (24700)				
01/07/2022	Revaluation - 01/07/2022 @ \$19.420000 (System Price) - 1,760.000000 Units on hand (WBC.AX)		140.80		140.80 DF
01/07/2022	Revaluation - 01/07/2022 @ \$3.840000 (System Price) - 3,500.000000 Units on hand (TLS.AX)		35.00		175.80 DF
01/07/2022	(150.5X) Revaluation - 01/07/2022 @ \$11.050000 (System Price) - 1,000.000000 Units on hand (BXB.AX)			340.00	164.20 CF
01/07/2022	(System Price) - 690.000000 Units on hand (System Price) - 690.000000 Units on hand		48.30		115.90 CF
01/07/2022	Revaluation - 01/07/2022 @ \$17.930000 (System Price) - 1,250.000000 Units on hand		137.50		21.60 DR
01/07/2022	(AMC.AX) Revaluation - 01/07/2022 @ \$3.830000 (System Price) - 3,500.000000 Units on hand (AZJ.AX)			105.00	83.40 CF
01/07/2022	(A23.AA) Revaluation - 01/07/2022 @ \$2.830000 (System Price) - 6,773.000000 Units on hand (QUB.AX)			677.30	760.70 CF
01/07/2022	(QOB.AA) Revaluation - 01/07/2022 @ \$42.150000 (System Price) - 3,089.000000 Units on hand (WES.AX)			741.36	1,502.06 CF
01/07/2022	(WE3.AX) Revaluation - 01/07/2022 @ \$3.940000 (System Price) - 9,350.000000 Units on hand (BWP.AX)			467.50	1,969.56 CF
01/07/2022	Revaluation - 01/07/2022 @ \$164.240000 (System Price) - 376.000000 Units on hand (MQG.AX)		101.52		1,868.04 CF
01/07/2022	Revaluation - 01/07/2022 @ \$30.500000 (System Price) - 700.000000 Units on hand (RMD.AX)		133.00		1,735.04 CF
01/07/2022	Revaluation - 01/07/2022 @ \$30.450000 (System Price) - 1,683.000000 Units on hand (WDS.AX)		2,339.37		604.33 DF
01/07/2022	Revaluation - 01/07/2022 @ \$90.700000 (System Price) - 400.000000 Units on hand (CBA.AX)			128.00	476.33 DF
01/07/2022	Revaluation - 01/07/2022 @ \$10.020000 (System Price) - 520.000000 Units on hand (CKF.AX)			57.20	419.13 DF
01/07/2022	Revaluation - 01/07/2022 @ \$40.050000 (System Price) - 930.000000 Units on hand (BHP.AX)		1,116.00		1,535.13 DF
01/07/2022	Revaluation - 01/07/2022 @ \$23.350000 (System Price) - 1,000.000000 Units on hand (SOL.AX)		190.00		1,725.13 DF
01/07/2022	Revaluation - 01/07/2022 @ \$0.000000 -		1,666.04		3,391.17 DF
01/07/2022	0.000000 Units on hand (PPTE.AX) Revaluation - 01/07/2022 @ \$8.280000 (System Price) - 1,121.000000 Units on hand (AGL.AX)			9,281.88	5,890.71 CF
01/07/2022	(AGL:AA) Revaluation - 01/07/2022 @ \$1.160000 (System Price) - 26,000.0000000 Units on hand (PIC.AX)			1,666.04	7,556.75 CF
01/07/2022	Revaluation - 01/07/2022 @ \$4.400000 (System Price) - 3,000.000000 Units on			30.00	7,586.75 CF

Transaction Date	Description	Units	Debit	Credit	Balance \$
	hand (MAET.AX)				
01/07/2022	Revaluation - 01/07/2022 @ \$22.000000 (System Price) - 90.000000 Units on hand (ANZ.AX)		2.70		7,584.05 CR
01/07/2022	(CN2XX) Revaluation - 01/07/2022 @ \$7.620000 (System Price) - 1,500.000000 Units on hand (EDV.AX)			75.00	7,659.05 CR
01/07/2022	Revaluation - 01/07/2022 @ \$0.920000 (System Price) - 9,500.000000 Units on hand			95.00	7,754.05 CR
01/07/2022	(GDI.AX) Revaluation - 01/07/2022 @ \$0.000000 - 0.000000 Units on band (ACK AX)		9,248.25		1,494.20 DR
03/09/2022	0.000000 Units on hand (AGK.AX) Unrealised Gain writeback as at 03/09/2022		26.00		1,520.20 DR
11/11/2022	(PICOA.AX) Sell - WDS (WDS.AX)		412.21		1,932.41 DR
11/11/2022	Unrealised Gain writeback as at 11/11/2022 (WDS.AX)		1,733.26		3,665.67 DR
09/03/2023	Sell - MPL (MPL.AX)			1,580.43	2,085.24 DR
30/06/2023	Revaluation - 30/06/2023 @ \$21.340000 (Custom) - 1,760.000000 Units on hand			3,238.40	1,153.16 CR
30/06/2023	(WBC.AX) Revaluation - 30/06/2023 @ \$4.300000 (System Price) - 3,500.000000 Units on hand (TLS.AX)			1,575.00	2,728.16 CR
30/06/2023	Revaluation - 30/06/2023 @ \$14.410000 (System Price) - 1,000.000000 Units on hand			3,700.00	6,428.16 CR
30/06/2023	(BXB.AX) Revaluation - 30/06/2023 @ \$35.570000 (System Price) - 690.000000 Units on hand			1,766.40	8,194.56 CR
30/06/2023	(SHL.AX) Revaluation - 30/06/2023 @ \$14.860000 (System Price) - 1,250.000000 Units on hand		3,975.00		4,219.56 CR
30/06/2023	(AMC.AX) Revaluation - 30/06/2023 @ \$3.920000 (System Price) - 7,000.000000 Units on hand (AZJ.AX)			2,213.00	6,432.56 CR
30/06/2023	(A20.AX) Revaluation - 30/06/2023 @ \$7.800000 (System Price) - 2,900.000000 Units on hand (DXS.AX)		498.69		5,933.87 CR
30/06/2023	Revaluation - 30/06/2023 @ \$2.850000 (System Price) - 6,773.000000 Units on hand (QUB.AX)			812.76	6,746.63 CR
30/06/2023	Revaluation - 30/06/2023 @ \$49.340000 (Custom) - 3,089.000000 Units on hand (WES.AX)			22,951.27	29,697.90 CR
30/06/2023	Revaluation - 30/06/2023 @ \$3.630000 (System Price) - 10,750.000000 Units on hand (BWP.AX)		2,577.00		27,120.90 CR
30/06/2023	Revaluation - 30/06/2023 @ \$177.620000 (System Price) - 376.000000 Units on hand (MQG.AX)			4,929.36	32,050.26 CR
30/06/2023	Revaluation - 30/06/2023 @ \$32.810000 (System Price) - 700.000000 Units on hand (RMD.AX)			1,484.00	33,534.26 CR
30/06/2023	Revaluation - 30/06/2023 @ \$34.440000 (System Price) - 1,295.000000 Units on hand (WDS.AX)			8,043.51	41,577.77 CR
30/06/2023	Revaluation - 30/06/2023 @ \$100.270000 (Custom) - 400.000000 Units on hand (CBA.AX)			3,956.00	45,533.77 CR
30/06/2023	(ODL.W) Revaluation - 30/06/2023 @ \$9.830000 (System Price) - 520.000000 Units on hand (CKF.AX)		41.60		45,492.17 CR
30/06/2023	(Custom) - 30/06/2023 @ \$44.990000 (Custom) - 930.000000 Units on hand (BHP.AX)			3,478.20	48,970.37 CR
30/06/2023	Revaluation - 30/06/2023 @ \$31.780000 (System Price) - 1,500.000000 Units on hand (SOL.AX)			11,290.30	60,260.67 CR

Transaction Date	Description	Units	Debit	Credit	Balance
30/06/2023	Revaluation - 28/03/2023 @ \$0.001500 (System Price) - 10,250.000000 Units on hand (MGG.AX)		5.12		60,255.55 CF
30/06/2023	Revaluation - 30/06/2023 @ \$4.690000 (System Price) - 3,000.000000 Units on hand (MAET.AX)			900.00	61,155.55 CF
30/06/2023	(MGE 1.00) Revaluation - 30/06/2023 @ \$1.650000 (System Price) - 10,500.000000 Units on hand (MGF.AX)			2,179.36	63,334.91 CF
30/06/2023	(MCI :AX) Revaluation - 30/06/2023 @ \$23.710000 (System Price) - 420.000000 Units on hand (ANZ.AX)			232.74	63,567.65 CF
30/06/2023	(N2./V) Revaluation - 30/06/2023 @ \$6.310000 (System Price) - 4,750.000000 Units on hand (EDV.AX)		3,795.98		59,771.67 CF
30/06/2023	(CDU.XX) Revaluation - 30/06/2023 @ \$0.645000 (System Price) - 9,500.000000 Units on hand (GDI.AX)		2,517.50		57,254.17 CF
30/06/2023	(05).7(7) Revaluation - 30/06/2023 @ \$0.012000 (System Price) - 1,250.000000 Units on hand (MGFO.AX)			8.75	57,262.92 CF
30/06/2023	(MSI 0.2X) Revaluation - 30/06/2023 @ \$21.340000 (Custom) - 1,760.000000 Units on hand (WBC.AX)			140.80	57,403.72 CF
30/06/2023	Revaluation - 30/06/2023 @ \$4.300000 (System Price) - 3,500.000000 Units on hand (TLS.AX)			35.00	57,438.72 CF
30/06/2023	Revaluation - 30/06/2023 @ \$14.410000 (System Price) - 1,000.000000 Units on hand (BXB.AX)		340.00		57,098.72 CF
30/06/2023	Revaluation - 30/06/2023 @ \$35.570000 (System Price) - 690.000000 Units on hand (SHL.AX)			48.30	57,147.02 CF
30/06/2023	Revaluation - 30/06/2023 @ \$14.860000 (System Price) - 1,250.000000 Units on hand (AMC.AX)			137.50	57,284.52 CF
30/06/2023	Revaluation - 30/06/2023 @ \$3.920000 (System Price) - 7,000.000000 Units on hand (AZJ.AX)		105.00		57,179.52 CF
30/06/2023	Revaluation - 30/06/2023 @ \$2.850000 (System Price) - 6,773.000000 Units on hand (QUB.AX)		677.30		56,502.22 CF
30/06/2023	Revaluation - 30/06/2023 @ \$49.340000 (Custom) - 3,089.000000 Units on hand (WES.AX)		741.36		55,760.86 CF
30/06/2023	Revaluation - 30/06/2023 @ \$3.630000 (System Price) - 10,750.000000 Units on hand (BWP.AX)		467.50		55,293.36 CF
30/06/2023	Revaluation - 30/06/2023 @ \$177.620000 (System Price) - 376.000000 Units on hand (MQG.AX)			101.52	55,394.88 CF
30/06/2023	Revaluation - 30/06/2023 @ \$32.810000 (System Price) - 700.000000 Units on hand (RMD.AX)			133.00	55,527.88 CF
30/06/2023	Revaluation - 30/06/2023 @ \$34.440000 (System Price) - 1,295.000000 Units on hand (WDS.AX)			2,339.37	57,867.25 CF
30/06/2023	Revaluation - 30/06/2023 @ \$100.270000 (Custom) - 400.000000 Units on hand (CBA.AX)		128.00		57,739.25 CF
30/06/2023	Revaluation - 30/06/2023 @ \$9.830000 (System Price) - 520.000000 Units on hand (CKF.AX)		57.20		57,682.05 CF
30/06/2023	Revaluation - 30/06/2023 @ \$44.990000 (Custom) - 930.000000 Units on hand (BHP.AX)			1,116.00	58,798.05 CF
30/06/2023	Revaluation - 30/06/2023 @ \$31.780000 (System Price) - 1,500.000000 Units on hand (SOL.AX)			190.00	58,988.05 CF
30/06/2023	Revaluation - 30/06/2023 @ \$4.690000 (System Price) - 3,000.000000 Units on		30.00		58,958.05 CF

As at 30 June 2023

Transaction Date	Description	Units	Debit	Credit	Balance \$
	hand (MAET.AX)				
30/06/2023	Revaluation - 30/06/2023 @ \$23.710000 (System Price) - 420.000000 Units on hand (ANZ.AX)			2.70	58,960.75 CR
30/06/2023	Revaluation - 30/06/2023 @ \$6.310000 (System Price) - 4,750.000000 Units on hand (EDV.AX)		75.00		58,885.75 CR
30/06/2023	Revaluation - 30/06/2023 @ \$0.645000 (System Price) - 9,500.000000 Units on hand (GDI.AX)		95.00		58,790.75 CR
30/06/2023	Revaluation - 30/06/2023 @ \$10.810000 (System Price) - 1,121.000000 Units on hand (AGL.AX)			2,836.13	61,626.88 CR
30/06/2023	Revaluation - 30/06/2023 @ \$1.165000 (System Price) - 26,000.000000 Units on hand (PIC.AX)			130.00	61,756.88 CR
30/06/2023	Adjust to Market Value - MGF (MGF.AX)		649.90		61,106.98 CR
30/06/2023	Revaluation - 30/06/2023 @ \$0.000000 - 0.000000 Units on hand (MGG.AX)			17,547.02	78,654.00 CR
			34,107.10	112,761.10	78,654.00 CR

Interest Received (25000)

Macquarie Cash Management x9331 (MBL122049331)

		149.97	149.97 CR
30/06/2023	Interest	6.59	149.97 CR
31/05/2023	Interest	15.95	143.38 CR
28/04/2023	Interest	30.53	127.43 CR
31/03/2023	Interest	18.22	96.90 CR
28/02/2023	Interest	11.40	78.68 CR
31/01/2023	Interest	12.86	67.28 CR
30/12/2022	Interest	22.93	54.42 CR
30/11/2022	Interest	17.70	31.49 CR
31/10/2022	Interest	7.83	13.79 CR
30/09/2022	Interest	2.33	5.96 CR
31/08/2022	Interest	0.88	3.63 CR
29/07/2022	Interest	2.75	2.75 CR

Macquarie Cash Management x0300 (MBL963440300)

30/06/2023	Interest Interest	6.90 36.95	
31/05/2023			
28/04/2023	Interest	5.44	4 51.59 CR
31/03/2023	Interest	4.03	3 46.15 CR
28/02/2023	Interest	2.98	8 42.12 CR
31/01/2023	Interest	3.21	1 39.14 CR
30/12/2022	Interest	2.21	1 35.93 CR
30/11/2022	Interest	1.36	6 33.72 CR
31/10/2022	Interest	2.13	3 32.36 CR
30/09/2022	Interest	11.20	0 30.23 CR
31/08/2022	Interest	8.97	7 19.03 CR
29/07/2022	Interest	10.06	6 10.06 CR
	-		

Accountancy Fees (30100)

Accountancy Fees (30100)

30/06/2023 Accounting & I/Tax Paid

17/10/2023 14:42:48

Date	Description	Units Debit	Credit Balan
		2,860.00	2,860.00
Administration (<u>Costs (30200)</u>		
Administration	<u>Costs (30200)</u>		
30/06/2023	Accounting & I/Tax Paid	176.00	176.00
		176.00	176.00
TO Supervisor	<u>y Levy (30400)</u>		
-	ory Levy (30400)		
30/06/2023	Accounting & I/Tax Paid	259.00	259.00
00,00,2020	· · · · · · · · · · · · · · · · · · ·	259.00	259.00
		20000	200100
Seneral Expens			
General Exper			
01/07/2022	Amend Tax Return (H1/2) - FY22	5.35	5.35
28/07/2022	Admin Fee	15.17	20.52
28/07/2022	Management Fee	50.09	70.61
28/07/2022	Admin Fee	121.18	191.79
28/07/2022	Management Fee	400.25	592.04
30/08/2022	Admin Fee	20.09	612.13
30/08/2022	Management Fee	66.79	678.92
30/08/2022	Admin Fee	128.92	807.84
30/08/2022	Management Fee	428.64	1,236.48
05/10/2022	Admin Fee	20.27	1,256.75
05/10/2022	Management Fee	67.78	1,324.53
05/10/2022	Admin Fee	128.79	1,453.32
05/10/2022	Management Fee	430.35	1,883.67
02/11/2022	Admin Fee	22.00	1,905.67
02/11/2022	Management Fee	73.08	1,978.75
02/11/2022	Admin Fee	124.63	2,103.38
02/11/2022	Management Fee	414.01	2,517.39
02/12/2022	Admin Fee	22.21	2,539.60
02/12/2022	Management Fee	74.07	2,613.67
02/12/2022	Admin Fee	123.60	2,737.27
02/12/2022	Management Fee	412.18	3,149.45
05/01/2023	Admin Fee	22.63	3,172.08
05/01/2023	Management Fee	75.43	3,247.51
05/01/2023	Admin Fee	127.48	3,374.99
05/01/2023	Management Fee	425.00	3,799.99
02/02/2023	Admin Fee	22.61	3,822.60
02/02/2023	Management Fee	75.49	3,898.09
02/02/2023	Admin Fee	129.24	4,027.33
02/02/2023	Management Fee	431.60	4,458.93
02/03/2023	Admin Fee	20.87	4,479.80
02/03/2023	Management Fee	69.80	4,549.60
02/03/2023	Admin Fee	117.65	4,667.25
02/03/2023	Management Fee	393.40	5,060.65
04/04/2023	Admin Fee	22.73	5,083.38
04/04/2023	Management Fee	75.81	5,159.19

As at 30 June 2023

Transaction Date	Description	Units	Debit Credit	Balance \$
04/04/2023	Admin Fee		128.19	5,287.38 DR
04/04/2023	Management Fee	4	427.70	5,715.08 DR
03/05/2023	Admin Fee		22.44	5,737.52 DR
03/05/2023	Management Fee		75.06	5,812.58 DR
03/05/2023	Admin Fee		126.25	5,938.83 DR
03/05/2023	Management Fee	4	422.37	6,361.20 DR
02/06/2023	Admin Fee		23.02	6,384.22 DR
02/06/2023	Management Fee		77.07	6,461.29 DR
02/06/2023	Admin Fee		131.90	6,593.19 DR
02/06/2023	Management Fee		441.47	7,034.66 DR
		7,0	034.66	7,034.66 DR

Pensions Paid (41600)

(Pensions Paid) Burges, Neville Phillips - Pension (Pension) (BURNEV00001P)

		24,000.00	24,000.00 DR
15/06/2023	Pension - NB	2,000.00	24,000.00 DR
15/05/2023	Pension - NB	2,000.00	22,000.00 DR
14/04/2023	Pension - NB	2,000.00	20,000.00 DR
15/03/2023	Pension - NB	2,000.00	18,000.00 DR
15/02/2023	Pension - NB	2,000.00	16,000.00 DR
13/01/2023	Pension - NB	2,000.00	14,000.00 DR
15/12/2022	Pension - NB	2,000.00	12,000.00 DR
15/11/2022	Pension - NB	2,000.00	10,000.00 DR
14/10/2022	Pension - NB	2,000.00	8,000.00 DR
15/09/2022	Pension - NB	2,000.00	6,000.00 DR
15/08/2022	Pension - NB	2,000.00	4,000.00 DR
15/07/2022	Pension - NB	2,000.00	2,000.00 DR

Income Tax Expense (48500)

Income Tax E	Expense (48500)			
30/06/2023	Create Entries - Franking Credits Adjustment - 30/06/2023		11,495.75	11,495.75 CR
30/06/2023	Create Entries - Foreign Credits Adjustment - 30/06/2023		46.70	11,542.45 CR
30/06/2023	Create Entries - Income Tax Expense - 30/06/2023	13,213.35		1,670.90 DR
		13,213.35	11,542.45	1,670.90 DR

Profit/Loss Allocation Account (49000)

Profit/Loss All	ocation Account (49000)			
01/07/2022	Profit/Loss Allocation - 01/07/2022		201.90	201.90 CR
01/07/2022	Profit/Loss Allocation - 01/07/2022		302.05	503.95 CR
01/07/2022	Profit/Loss Allocation - 01/07/2022		964.43	1,468.38 CR
01/07/2022	Profit/Loss Allocation - 01/07/2022	4.62		1,463.76 CR
01/07/2022	Profit/Loss Allocation - 01/07/2022	6.92		1,456.84 CR
01/07/2022	Profit/Loss Allocation - 01/07/2022	22.09		1,434.75 CR
06/07/2022	System Member Journals	1,700.00		265.25 DR
15/07/2022	System Member Journals		2,000.00	1,734.75 CR
08/08/2022	System Member Journals	1,700.00		34.75 CR
15/08/2022	System Member Journals		2,000.00	2,034.75 CR
06/09/2022	System Member Journals	1,700.00		334.75 CR

As at 30 June 2023

Transaction Date	Description	Units	Debit	Credit	Balance \$
15/09/2022	System Member Journals			2,000.00	2,334.75 CR
06/10/2022	System Member Journals		1,700.00		634.75 CR
14/10/2022	System Member Journals			2,000.00	2,634.75 CR
07/11/2022	System Member Journals		1,700.00		934.75 CR
15/11/2022	System Member Journals			2,000.00	2,934.75 CR
06/12/2022	System Member Journals		1,700.00		1,234.75 CR
15/12/2022	System Member Journals			2,000.00	3,234.75 CR
06/01/2023	System Member Journals		1,700.00		1,534.75 CR
13/01/2023	System Member Journals			2,000.00	3,534.75 CR
06/02/2023	System Member Journals		1,700.00		1,834.75 CR
15/02/2023	System Member Journals			2,000.00	3,834.75 CR
06/03/2023	System Member Journals		1,700.00		2,134.75 CR
15/03/2023	System Member Journals			2,000.00	4,134.75 CR
06/04/2023	System Member Journals		1,700.00		2,434.75 CR
14/04/2023	System Member Journals			2,000.00	4,434.75 CR
08/05/2023	System Member Journals		1,700.00		2,734.75 CR
15/05/2023	System Member Journals			2,000.00	4,734.75 CR
06/06/2023	System Member Journals		1,700.00		3,034.75 CR
15/06/2023	System Member Journals			2,000.00	5,034.75 CR
22/06/2023	System Member Journals		42,500.00		37,465.25 DR
30/06/2023	System Member Journals		3,236.98		40,702.23 DR
30/06/2023	Create Entries - Profit/Loss Allocation -		75,023.69		115,725.92 DR
30/06/2023	30/06/2023 Create Entries - Profit/Loss Allocation -		26,080.69		141,806.61 DR
30/06/2023	30/06/2023 Create Entries - Profit/Loss Allocation -		16,346.63		158,153.24 DR
30/06/2023	30/06/2023 Create Entries - Income Tax Expense Allocation - 30/06/2023			976.68	157,176.56 DR
30/06/2023	Create Entries - Income Tax Expense Allocation - 30/06/2023			611.67	156,564.89 DR
			183,621.62	27,056.73	156,564.89 DR
Opening Balan	<u>ce (50010)</u>				
(Opening Bal	ance) Burges, Neville Phillips - Pension (Pens	sion) (BURNEV00001P)			
01/07/2022	Opening Balance				486,454.70 CR
01/07/2022	Close Period Journal		55,914.27		430,540.43 CR
30/06/2023	Create Entries - Member preservation component transfer at age 65		,		430,540.43 CR
			55,914.27		430,540.43 CR
(Opening Bal	ance) Burges, Neville Phillips - Accumulation	(BURNEV00002A)			
01/07/2022	Opening Balance				121,848.06 CR
01/07/2022	Close Period Journal			12,971.99	134,820.05 CR
30/06/2023	Create Entries - Member preservation			,	134,820.05 CR
	component transfer at age 65				
			0.00	12,971.99	134,820.05 CR
(Opening Bal	ance) Burges, Russell Phillips - Accumulation	(BURRUS00001A)			
01/07/2022	Opening Balance				42,726.01 CR
01/07/2022	Close Period Journal			47,391.27	90,117.28 CR
				47,391.27	90,117.28 CR

Contributions (52420)

	Description	Units	Debit	Credit	Balance
(Contributions) Burges, Neville Phillips - Accumulation (BURNEV0	0002A)			
01/07/2022	Opening Balance				26,550.00 C
01/07/2022	Close Period Journal		26,550.00		0.00 D
06/07/2022	System Member Journals			2,000.00	2,000.00 C
08/08/2022	System Member Journals			2,000.00	4,000.00 C
06/09/2022	System Member Journals			2,000.00	6,000.00 C
06/10/2022	System Member Journals			2,000.00	8,000.00 C
07/11/2022	System Member Journals			2,000.00	10,000.00 C
06/12/2022	System Member Journals			2,000.00	12,000.00 C
06/01/2023	System Member Journals			2,000.00	14,000.00 C
06/02/2023	System Member Journals			2,000.00	16,000.00 C
06/03/2023	System Member Journals			2,000.00	18,000.00 C
06/04/2023	System Member Journals			2,000.00	20,000.00 C
08/05/2023	System Member Journals			2,000.00	22,000.00 C
06/06/2023	System Member Journals			2,000.00	24,000.00 C
30/06/2023	System Member Journals			3,761.98	27,761.98 C
			26,550.00	27,761.98	27,761.98 C
(Contributions		00001A)			
01/07/2022	Opening Balance				60,000.00 C
01/07/2022	Close Period Journal		60,000.00		0.00 D
22/06/2023	System Member Journals			50,000.00	50,000.00 C
	·		~~~~~~	· · · · · · · · · · · · · · · · · · ·	
	Loss) (53100) it/(Loss)) Burges, Neville Phillips - Pension (Pension) (BURNEV00001P)	60,000.00	50,000.00	50,000.00 C
	it/(Loss)) Burges, Neville Phillips - Pension (Pension) <u>(BURNEV00001P)</u>	60,000.00	50,000.00	
(Share of Prof) (BURNEV00001P)	60,000.00	31,914.27	31,914.27 D
(Share of Prof 01/07/2022 01/07/2022	it/(Loss)) Burges, Neville Phillips - Pension (Pension Opening Balance Close Period Journal) <u>(BURNEV00001P)</u>			31,914.27 D 0.00 D
(Share of Prof 01/07/2022 01/07/2022 01/07/2022	it/(Loss)) Burges, Neville Phillips - Pension (Pension Opening Balance Close Period Journal Profit/Loss Allocation - 01/07/2022) <u>(BURNEV00001P)</u>	964.43	31,914.27	31,914.27 D 0.00 D 964.43 D
(Share of Prof 01/07/2022 01/07/2022 01/07/2022 01/07/2022	it/(Loss)) Burges, Neville Phillips - Pension (Pension Opening Balance Close Period Journal Profit/Loss Allocation - 01/07/2022 Profit/Loss Allocation - 01/07/2022) <u>(BURNEV00001P)</u>		31,914.27 22.09	31,914.27 D 0.00 D 964.43 D 942.34 D
(Share of Prof 01/07/2022 01/07/2022 01/07/2022	it/(Loss)) Burges, Neville Phillips - Pension (Pension Opening Balance Close Period Journal Profit/Loss Allocation - 01/07/2022	<u>) (BURNEV00001P)</u>	964.43	31,914.27 22.09 75,023.69	31,914.27 D 0.00 D 964.43 D 942.34 D 74,081.35 C
(Share of Prof 01/07/2022 01/07/2022 01/07/2022 01/07/2022	it/(Loss)) Burges, Neville Phillips - Pension (Pension Opening Balance Close Period Journal Profit/Loss Allocation - 01/07/2022 Profit/Loss Allocation - 01/07/2022 Create Entries - Profit/Loss Allocation -) <u>(BURNEV00001P)</u>		31,914.27 22.09	31,914.27 D 0.00 D 964.43 D 942.34 D 74,081.35 C
(Share of Prof 01/07/2022 01/07/2022 01/07/2022 01/07/2022 30/06/2023	it/(Loss)) Burges, Neville Phillips - Pension (Pension Opening Balance Close Period Journal Profit/Loss Allocation - 01/07/2022 Profit/Loss Allocation - 01/07/2022 Create Entries - Profit/Loss Allocation -		964.43	31,914.27 22.09 75,023.69	31,914.27 D 0.00 D 964.43 D 942.34 D 74,081.35 C
(Share of Prof 01/07/2022 01/07/2022 01/07/2022 01/07/2022 30/06/2023	it/(Loss)) Burges, Neville Phillips - Pension (Pension Opening Balance Close Period Journal Profit/Loss Allocation - 01/07/2022 Profit/Loss Allocation - 01/07/2022 Create Entries - Profit/Loss Allocation - 30/06/2023		964.43	31,914.27 22.09 75,023.69	31,914.27 D 0.00 D 964.43 D 942.34 D 74,081.35 C 74,081.35 C
(Share of Prof 01/07/2022 01/07/2022 01/07/2022 01/07/2022 30/06/2023 (Share of Prof	it/(Loss)) Burges, Neville Phillips - Pension (Pension Opening Balance Close Period Journal Profit/Loss Allocation - 01/07/2022 Profit/Loss Allocation - 01/07/2022 Create Entries - Profit/Loss Allocation - 30/06/2023		964.43	31,914.27 22.09 75,023.69	31,914.27 D 0.00 D 964.43 D 942.34 D 74,081.35 C 74,081.35 C 8,911.97 D
(Share of Prof 01/07/2022 01/07/2022 01/07/2022 01/07/2022 30/06/2023 (Share of Prof 01/07/2022	it/(Loss)) Burges, Neville Phillips - Pension (Pension Opening Balance Close Period Journal Profit/Loss Allocation - 01/07/2022 Profit/Loss Allocation - 01/07/2022 Create Entries - Profit/Loss Allocation - 30/06/2023		964.43	31,914.27 22.09 75,023.69 106,960.05	31,914.27 D 0.00 D 964.43 D 942.34 D 74,081.35 C 74,081.35 C 8,911.97 D 0.00 D
(Share of Prof 01/07/2022 01/07/2022 01/07/2022 01/07/2022 30/06/2023 (Share of Prof 01/07/2022 01/07/2022	it/(Loss)) Burges, Neville Phillips - Pension (Pension Opening Balance Close Period Journal Profit/Loss Allocation - 01/07/2022 Profit/Loss Allocation - 01/07/2022 Create Entries - Profit/Loss Allocation - 30/06/2023		964.43 964.43	31,914.27 22.09 75,023.69 106,960.05	31,914.27 D 0.00 D 964.43 D 942.34 D 74,081.35 C 74,081.35 C 8,911.97 D 0.00 D 302.05 D
(Share of Prof 01/07/2022 01/07/2022 01/07/2022 01/07/2022 30/06/2023 (Share of Prof 01/07/2022 01/07/2022 01/07/2022	it/(Loss)) Burges, Neville Phillips - Pension (Pension Opening Balance Close Period Journal Profit/Loss Allocation - 01/07/2022 Profit/Loss Allocation - 01/07/2022 Create Entries - Profit/Loss Allocation - 30/06/2023 it/(Loss)) Burges, Neville Phillips - Accumulation (BU Opening Balance Close Period Journal Profit/Loss Allocation - 01/07/2022 Profit/Loss Allocation - 01/07/2022 Create Entries - Profit/Loss Allocation -		964.43 964.43	31,914.27 22.09 75,023.69 106,960.05 8,911.97	31,914.27 D 0.00 D 964.43 D 942.34 D 74,081.35 C 74,081.35 C 8,911.97 D 0.00 D 302.05 D 295.13 D
(Share of Prof 01/07/2022 01/07/2022 01/07/2022 01/07/2022 30/06/2023 (Share of Prof 01/07/2022 01/07/2022 01/07/2022 01/07/2022	it/(Loss)) Burges, Neville Phillips - Pension (Pension Opening Balance Close Period Journal Profit/Loss Allocation - 01/07/2022 Profit/Loss Allocation - 01/07/2022 Create Entries - Profit/Loss Allocation - 30/06/2023 it/(Loss)) Burges, Neville Phillips - Accumulation (BL Opening Balance Close Period Journal Profit/Loss Allocation - 01/07/2022 Profit/Loss Allocation - 01/07/2022		964.43 964.43	31,914.27 22.09 75,023.69 106,960.05 8,911.97 6.92	31,914.27 D 0.00 D 964.43 D 942.34 D 74,081.35 C 74,081.35 C 8,911.97 D 0.00 D 302.05 D 295.13 D 25,785.56 C
(Share of Prof 01/07/2022 01/07/2022 01/07/2022 01/07/2022 30/06/2023 (Share of Prof 01/07/2022 01/07/2022 01/07/2022 01/07/2022 30/06/2023	it/(Loss)) Burges, Neville Phillips - Pension (Pension Opening Balance Close Period Journal Profit/Loss Allocation - 01/07/2022 Profit/Loss Allocation - 01/07/2022 Create Entries - Profit/Loss Allocation - 30/06/2023 it/(Loss)) Burges, Neville Phillips - Accumulation (BU Opening Balance Close Period Journal Profit/Loss Allocation - 01/07/2022 Profit/Loss Allocation - 01/07/2022 Create Entries - Profit/Loss Allocation -	RNEV00002A)	964.43 964.43 302.05	31,914.27 22.09 75,023.69 106,960.05 8,911.97 6.92 26,080.69	31,914.27 D 0.00 D 964.43 D 942.34 D 74,081.35 C 74,081.35 C 8,911.97 D 0.00 D 302.05 D 295.13 D 25,785.56 C
(Share of Prof 01/07/2022 01/07/2022 01/07/2022 01/07/2022 30/06/2023 (Share of Prof 01/07/2022 01/07/2022 01/07/2022 01/07/2022 30/06/2023	it/(Loss)) Burges, Neville Phillips - Pension (Pension Opening Balance Close Period Journal Profit/Loss Allocation - 01/07/2022 Profit/Loss Allocation - 01/07/2022 Create Entries - Profit/Loss Allocation - 30/06/2023 it/(Loss)) Burges, Neville Phillips - Accumulation (BU Opening Balance Close Period Journal Profit/Loss Allocation - 01/07/2022 Profit/Loss Allocation - 01/07/2022 Create Entries - Profit/Loss Allocation - 30/06/2023	RNEV00002A)	964.43 964.43 302.05	31,914.27 22.09 75,023.69 106,960.05 8,911.97 6.92 26,080.69	31,914.27 D 0.00 D 964.43 D 942.34 D 74,081.35 C 74,081.35 C 8,911.97 D 0.00 D 302.05 D 295.13 D 25,785.56 C 25,785.56 C
(Share of Prof 01/07/2022 01/07/2022 01/07/2022 01/07/2022 30/06/2023 (Share of Prof 01/07/2022 01/07/2022 01/07/2022 30/06/2023 (Share of Prof	it/(Loss)) Burges, Neville Phillips - Pension (Pension Opening Balance Close Period Journal Profit/Loss Allocation - 01/07/2022 Profit/Loss Allocation - 01/07/2022 Create Entries - Profit/Loss Allocation - 30/06/2023 it/(Loss)) Burges, Neville Phillips - Accumulation (BU Opening Balance Close Period Journal Profit/Loss Allocation - 01/07/2022 Profit/Loss Allocation - 01/07/2022 Create Entries - Profit/Loss Allocation - 30/06/2023	RNEV00002A)	964.43 964.43 302.05	31,914.27 22.09 75,023.69 106,960.05 8,911.97 6.92 26,080.69	31,914.27 D 0.00 D 964.43 D 942.34 D 74,081.35 C 74,081.35 C 8,911.97 D 0.00 D 302.05 D 295.13 D 25,785.56 C 25,785.56 C 3,351.92 D
(Share of Prof 01/07/2022 01/07/2022 01/07/2022 01/07/2022 30/06/2023 (Share of Prof 01/07/2022 01/07/2022 01/07/2022 30/06/2023 (Share of Prof 01/07/2022	it/(Loss)) Burges, Neville Phillips - Pension (Pension Opening Balance Close Period Journal Profit/Loss Allocation - 01/07/2022 Profit/Loss Allocation - 01/07/2022 Create Entries - Profit/Loss Allocation - 30/06/2023 it/(Loss)) Burges, Neville Phillips - Accumulation (BU Opening Balance Close Period Journal Profit/Loss Allocation - 01/07/2022 Profit/Loss Allocation - 01/07/2022 Create Entries - Profit/Loss Allocation - 30/06/2023	RNEV00002A)	964.43 964.43 302.05	31,914.27 22.09 75,023.69 106,960.05 8,911.97 6.92 26,080.69 34,999.58	31,914.27 D 0.00 D 964.43 D 942.34 D 74,081.35 C 74,081.35 C 8,911.97 D 0.00 D 302.05 D 295.13 D 25,785.56 C 25,785.56 C 3,351.92 D 0.00 D
(Share of Prof 01/07/2022 01/07/2022 01/07/2022 01/07/2022 30/06/2023 (Share of Prof 01/07/2022 01/07/2022 01/07/2022 30/06/2023 (Share of Prof 01/07/2022 01/07/2022 01/07/2022	it/(Loss)) Burges, Neville Phillips - Pension (Pension Opening Balance Close Period Journal Profit/Loss Allocation - 01/07/2022 Profit/Loss Allocation - 01/07/2022 Create Entries - Profit/Loss Allocation - 30/06/2023 it/(Loss)) Burges, Neville Phillips - Accumulation (BU Opening Balance Close Period Journal Profit/Loss Allocation - 01/07/2022 Create Entries - Profit/Loss Allocation - 30/06/2023	RNEV00002A)	964.43 964.43 302.05 302.05	31,914.27 22.09 75,023.69 106,960.05 8,911.97 6.92 26,080.69 34,999.58	31,914.27 D 0.00 D 964.43 D 942.34 D 74,081.35 C 74,081.35 C 8,911.97 D 0.00 D 302.05 D 295.13 D 25,785.56 C 25,785.56 C 3,351.92 D 0.00 D 201.90 D
(Share of Prof 01/07/2022 01/07/2022 01/07/2022 01/07/2022 30/06/2023 (Share of Prof 01/07/2022 01/07/2022 30/06/2023 (Share of Prof 01/07/2022 01/07/2022 01/07/2022 01/07/2022	it/(Loss)) Burges, Neville Phillips - Pension (Pension Opening Balance Close Period Journal Profit/Loss Allocation - 01/07/2022 Profit/Loss Allocation - 01/07/2022 Create Entries - Profit/Loss Allocation - 30/06/2023 it/(Loss)) Burges, Neville Phillips - Accumulation (BU Opening Balance Close Period Journal Profit/Loss Allocation - 01/07/2022 Profit/Loss Allocation - 01/07/2022 Create Entries - Profit/Loss Allocation - 30/06/2023 it/(Loss)) Burges, Russell Phillips - Accumulation (BU Opening Balance Close Period Journal Profit/Loss Allocation - 01/07/2022 Create Entries - Profit/Loss Allocation - 30/06/2023 it/(Loss)) Burges, Russell Phillips - Accumulation (BU Opening Balance Close Period Journal Profit/Loss Allocation - 01/07/2022 Profit/Loss Allocation - 01/07/2022 Create Entries - Profit/Loss Allocation -	RNEV00002A)	964.43 964.43 302.05 302.05	31,914.27 22.09 75,023.69 106,960.05 8,911.97 6.92 26,080.69 34,999.58 3,351.92	31,914.27 D 0.00 D 964.43 D 942.34 D 74,081.35 C 74,081.35 C 8,911.97 D 0.00 D 302.05 D 295.13 D 25,785.56 C 25,785.56 C 3,351.92 D 0.00 D 201.90 D 197.28 D
(Share of Prof 01/07/2022 01/07/2022 01/07/2022 01/07/2022 30/06/2023 (Share of Prof 01/07/2022 01/07/2022 01/07/2022 01/07/2022 01/07/2022 01/07/2022 01/07/2022 01/07/2022	it/(Loss)) Burges, Neville Phillips - Pension (Pension Opening Balance Close Period Journal Profit/Loss Allocation - 01/07/2022 Profit/Loss Allocation - 01/07/2022 Create Entries - Profit/Loss Allocation - 30/06/2023 it/(Loss)) Burges, Neville Phillips - Accumulation (BU Opening Balance Close Period Journal Profit/Loss Allocation - 01/07/2022 Profit/Loss Allocation - 01/07/2022 Create Entries - Profit/Loss Allocation - 30/06/2023	RNEV00002A)	964.43 964.43 302.05 302.05	31,914.27 22.09 75,023.69 106,960.05 8,911.97 6.92 26,080.69 34,999.58 3,351.92 4.62	50,000.00 Cl 31,914.27 Dl 0.00 Dl 964.43 Dl 942.34 Dl 74,081.35 Cl 74,081.35 Cl 8,911.97 Dl 0.00 Dl 302.05 Dl 295.13 Dl 25,785.56 Cl 25,785.56 Cl 3,351.92 Dl 0.00 Dl 201.90 Dl 197.28 Dl 16,149.35 Cl

Transaction Date	Description	Units	Debit	Credit	Balance
(Income Tax) I	Burges, Neville Phillips - Accumulation (BURNEV000	02A)			
01/07/2022	Opening Balance				683.54 D
01/07/2022	Close Period Journal			683.54	0.00 D
30/06/2023	Create Entries - Income Tax Expense Allocation - 30/06/2023		976.68		976.68 D
(Incomo Tox)	Burges, Russell Phillips - Accumulation (BURRUS00	0014)	976.68	683.54	976.68 D
. ,	• • •	<u>001A)</u>			050 04 D
01/07/2022	Opening Balance			050.04	256.81 D
01/07/2022	Close Period Journal		044.07	256.81	0.00 E
30/06/2023	Create Entries - Income Tax Expense Allocation - 30/06/2023		611.67		611.67 [
			611.67	256.81	611.67 D
Optributions Ta	. ,				
	Tax) Burges, Neville Phillips - Accumulation (BURNE	<u>= V00002A)</u>			2 082 50 5
01/07/2022	Opening Balance			2 000 50	3,982.50 D
01/07/2022	Close Period Journal		200.00	3,982.50	0.00 E 300.00 E
06/07/2022	System Member Journals		300.00		
08/08/2022	System Member Journals		300.00		600.00 E
06/09/2022	System Member Journals		300.00		900.00 E
06/10/2022	System Member Journals		300.00		1,200.00 E
07/11/2022	System Member Journals		300.00		1,500.00 E
06/12/2022	System Member Journals		300.00		1,800.00 E
06/01/2023	System Member Journals		300.00		2,100.00 E
06/02/2023	System Member Journals		300.00		2,400.00 E
06/03/2023	System Member Journals		300.00		2,700.00 E
06/04/2023	System Member Journals		300.00		3,000.00 E
08/05/2023	System Member Journals		300.00		3,300.00 E
06/06/2023	System Member Journals		300.00		3,600.00 E
30/06/2023	System Member Journals		525.00 4,125.00	3,982.50	4,125.00 E
(Contributions	Tax) Burges, Russell Phillips - Accumulation (BURR	US00001A)	4,123.00	3,302.30	4,123.00 L
01/07/2022	Opening Balance				9,000.00 E
01/07/2022	Close Period Journal			9,000.00	0.00 E
22/06/2023	System Member Journals		7,500.00	0,000.00	7,500.00 E
22,00,2020			7,500.00	9,000.00	7,500.00 D
nsions Paid (54160)				
(Pensions Paid	d) Burges, Neville Phillips - Pension (Pension) (BUR)	NEV00001P)			
01/07/2022	Opening Balance				24,000.00 E
01/07/2022	Close Period Journal			24,000.00	0.00 E
15/07/2022	System Member Journals		2,000.00		2,000.00 E
15/08/2022	System Member Journals		2,000.00		4,000.00 E
15/09/2022	System Member Journals		2,000.00		6,000.00 E
14/10/2022	System Member Journals		2,000.00		8,000.00 E
15/11/2022	System Member Journals		2,000.00		10,000.00 [
15/12/2022	System Member Journals		2,000.00		12,000.00 [
	•		2,000.00		14,000.00 E
13/01/2023	System Member Journals		2,000.00		14,000.00 L

Member Journals Member Journals Member Journals Member Journals 	2,000.00 2,000.00 2,000.00 2,000.00 24,000.00)))	18,000.00 DF 20,000.00 DF 22,000.00 DF 24,000.00 DF 24,000.00 D F
Member Journals Member Journals – ement x9331 (MBL122049331) Balance DL GG	2,000.00)	22,000.00 DI 24,000.00 DI
Member Journals — ement x9331 (MBL122049331) Balance DL GG	2,000.00)	24,000.00 Dł
	· · ·		
Balance DL IG	24,000.00	0 24,000.00	24,000.00 DF
Balance DL IG			
Balance DL IG			
G			
G			31,882.51 DF
		24,274.11	7,608.40 DF
n - NB	843.50)	8,451.90 DF
- נואו	2,000.00)	10,451.90 DF
- NB		2,000.00	8,451.90 DF
3F	283.65	5	8,735.55 DF
ee		121.18	8,614.37 DF
nent Fee		400.25	8,214.12 DF
	2.75	5	8,216.87 DF
GF		7,914.20	302.67 DF
F	78.00)	380.67 DF
o - NB	2,000.00)	2,380.67 DF
- NB		2,000.00	380.67 DF
VP	625.73	}	1,006.40 DF
ee		128.92	877.48 DF
nent Fee		428.64	448.84 DF
)	368.13		816.97 DF
	0.88		817.85 DF
Expired - PICOA			817.85 DF
o - NB	2,000.00)	2,817.85 DF
- NB	,	2,000.00	817.85 DF
V	115.50	,	933.35 DF
J	381.50		1,314.85 DF
L	360.00		1,674.85 DF
6	297.50		1,972.35 DF
D	37.86		2,010.21 DF
P	2,373.21		4,383.42 DF
L	112.10		4,495.52 DF
C	215.75		4,711.27 DF
A	840.00		5,551.27 DF
	2.33		5,553.60 DF
ee		128.79	5,424.81 DF
			4,994.46 DF
	2,689,00		7,683.46 DF
IS			9,871.62 DF
			11,871.62 DF
8			12,044.12 DF
	172.30		10,044.12 DF
	270 02		10,315.04 DF
			11,173.04 DF
	nent Fee S S o - NB	nent Fee S 2,689.00 S 2,188.16 0 - NB 2,000.00 3 172.50 - NB B 270.92	nent Fee 430.35 S 2,689.00 S 2,188.16 o - NB 2,000.00 3 172.50 - NB 2,000.00 3 2,000.00 3 2,000.00 3 2,000.00 3 2,000.00

19/10/2022 Buy - EDV 8,158.03 31/10/2022 Interest 7.83 02/11/2022 Admin Fee 124.63 02/11/2022 Management Fee 414.01 07/11/2022 Super Co - NB 2,000.00 11/11/2022 Sell - WDS 14,884.96 15/11/2022 Pension - NB 2,000.00 30/11/2022 Interest 17.70 02/12/2022 Admin Fee 123.60 02/12/2022 Management Fee 412.18 06/12/2022 Super Co - NB 2,000.00 12/12/2022 Div - SOL 580.00 13/12/2022 Div - MQG 723.00 13/12/2022 Div - AMC 243.00	3,022.84 C 3,898.21 C 4,484.20 C 19,369.16 C 17,369.16 C 17,386.86 C
02/11/2022 Admin Fee 124.63 02/11/2022 Management Fee 414.01 07/11/2022 Super Co - NB 2,000.00 11/11/2022 Sell - WDS 14,884.96 15/11/2022 Pension - NB 2,000.00 30/11/2022 Interest 17.70 02/12/2022 Admin Fee 123.60 02/12/2022 Management Fee 123.60 02/12/2022 Super Co - NB 2,000.00 12/12/2022 Management Fee 123.60 02/12/2022 Management Fee 123.60 02/12/2022 Div - SOL 2,000.00 12/12/2022 Div - SOL 580.00 13/12/2022 Div - MQG 723.00	2,898.21 C 2,484.20 C 4,484.20 C 19,369.16 C 17,369.16 C 17,386.86 C
02/11/2022 Management Fee 414.01 07/11/2022 Super Co - NB 2,000.00 11/11/2022 Sell - WDS 14,884.96 15/11/2022 Pension - NB 2,000.00 30/11/2022 Interest 17.70 02/12/2022 Admin Fee 123.60 02/12/2022 Management Fee 412.18 06/12/2022 Super Co - NB 2,000.00 12/12/2022 Div - SOL 580.00 13/12/2022 Div - MQG 723.00	2,484.20 C 4,484.20 C 19,369.16 C 17,369.16 C 17,386.86 C
07/11/2022 Super Co - NB 2,000.00 11/11/2022 Sell - WDS 14,884.96 15/11/2022 Pension - NB 2,000.00 30/11/2022 Interest 17.70 02/12/2022 Admin Fee 123.60 02/12/2022 Management Fee 412.18 06/12/2022 Super Co - NB 2,000.00 12/12/2022 Div - SOL 580.00 13/12/2022 Div - MQG 723.00	4,484.20 C 19,369.16 C 17,369.16 C 17,386.86 C
11/11/2022 Sell - WDS 14,884.96 15/11/2022 Pension - NB 2,000.00 30/11/2022 Interest 17.70 02/12/2022 Admin Fee 123.60 02/12/2022 Management Fee 412.18 06/12/2022 Super Co - NB 2,000.00 12/12/2022 Div - SOL 580.00 13/12/2022 Div - MQG 723.00	19,369.16 D 17,369.16 D 17,386.86 D
15/11/2022 Pension - NB 2,000.00 30/11/2022 Interest 17.70 02/12/2022 Admin Fee 123.60 02/12/2022 Management Fee 412.18 06/12/2022 Super Co - NB 2,000.00 12/12/2022 Div - SOL 580.00 13/12/2022 Div - MQG 723.00) 17,369.16 D 17,386.86 D
30/11/2022 Interest 17.70 02/12/2022 Admin Fee 123.60 02/12/2022 Management Fee 412.18 06/12/2022 Super Co - NB 2,000.00 12/12/2022 Div - SOL 580.00 13/12/2022 Div - MQG 723.00	17,386.86 D
02/12/2022 Admin Fee 123.60 02/12/2022 Management Fee 412.18 06/12/2022 Super Co - NB 2,000.00 12/12/2022 Div - SOL 580.00 13/12/2022 Div - MQG 723.00	
02/12/2022 Management Fee 412.18 06/12/2022 Super Co - NB 2,000.00 12/12/2022 Div - SOL 580.00 13/12/2022 Div - MQG 723.00) 17,263.26 D
06/12/2022 Super Co - NB 2,000.00 12/12/2022 Div - SOL 580.00 13/12/2022 Div - MQG 723.00	
12/12/2022 Div - SOL 580.00 13/12/2022 Div - MQG 723.00	3 16,851.08 D
13/12/2022 Div - MQG 723.00	18,851.08 D
	19,431.08 D
13/12/2022 Div - AMC 243.00	20,154.08 D
	20,397.08 D
15/12/2022 Div - RMD 39.56	20,436.64 D
15/12/2022 Pension - NB 2,000.00) 18,436.64 D
20/12/2022 Div - WBC 1,062.40	19,499.04 C
22/12/2022 Buy - MPL 12,438.64	4 7,060.40 D
29/12/2022 Div - CKF 62.40	7,122.80 D
30/12/2022 Interest 22.93	7,145.73 D
05/01/2023 Admin Fee 127.48	
05/01/2023 Management Fee 425.00	
06/01/2023 Super Co - NB 2,000.00	8,593.25 D
13/01/2023 Pension - NB 2,000.00	
18/01/2023 Dist - MGF 484.95	7,078.20 D
31/01/2023 Interest 12.86	7,091.06 D
02/02/2023 Admin Fee 129.24	
02/02/2023 Management Fee 431.60	
06/02/2023 Super Co - NB 2,000.00	8,530.22 D
15/02/2023 Pension - NB 2,000.00	
24/02/2023 Dist - BWP 608.85	7,139.07 D
28/02/2023 Dist - GDI 237.50	7,376.57 D
28/02/2023 Interest 11.40	7,387.97 D
02/03/2023 Admin Fee 117.65	
02/03/2023 Management Fee 393.40	
06/03/2023 Super Co - NB 2,000.00	8,876.92 E
09/03/2023 Sell - MPL 14,019.07	22,895.99 D
09/03/2023 Buy - AZJ 11,927.00	
15/03/2023 Pension - NB 2,000.00	
16/03/2023 Div - RMD 37.74	9,006.73 E
20/03/2023 Div - EDV 378.95	9,385.68 D
21/03/2023 Div - AMC 216.25	9,601.93 E
21/03/2023 Div - ANC 216.25 22/03/2023 Div - MPL 264.60	9,866.53 D
22/03/2023 Div - SHL 252.00	10,118.53 D
24/03/2023 Div - AGL 89.68 28/02/2023 Div - WES 2.366.32	10,208.21 D
28/03/2023 Div - WES 2,366.32	12,574.53 D
29/03/2023 Div - AZJ 245.00	12,819.53

Transaction Date	Description	Units Debit	Credit	Balance
30/03/2023	Div - BHP	1,268.18		14,087.71 D
30/03/2023	Div - CBA	840.00		14,927.71 D
31/03/2023	Div - TLS	297.50		15,225.21 D
31/03/2023	Interest	18.22		15,243.43 D
04/04/2023	Admin Fee		128.19	15,115.24 D
04/04/2023	Management Fee		427.70	14,687.54 D
05/04/2023	Div - WDS	2,111.31		16,798.85 D
06/04/2023	Super Co - NB	2,000.00		18,798.85 E
13/04/2023	Div - QUB	253.99		19,052.84 E
14/04/2023	Div - BXB	176.70		19,229.54 E
14/04/2023	Pension - NB		2,000.00	17,229.54 D
18/04/2023	Div - PIC	858.00		18,087.54 E
28/04/2023	Interest	30.53		18,118.07 E
03/05/2023	Admin Fee		126.25	17,991.82 E
03/05/2023	Management Fee		422.37	17,569.45 D
08/05/2023	Super Co - NB	2,000.00		19,569.45 D
09/05/2023	Buy - DXS		15,136.69	4,432.76 E
12/05/2023	Div - SOL	360.00		4,792.76 E
15/05/2023	Pension - NB		2,000.00	2,792.76 E
31/05/2023	Interest	15.95		2,808.71 E
02/06/2023	Admin Fee		131.90	2,676.81 E
02/06/2023	Management Fee		441.47	2,235.34 E
06/06/2023	Super Co - NB	2,000.00		4,235.34 E
15/06/2023	Div - RMD	39.06		4,274.40 E
15/06/2023	Pension - NB		2,000.00	2,274.40 E
20/06/2023	Div - AMC	230.38		2,504.78 E
27/06/2023	Div - WBC	1,162.00		3,666.78 E
30/06/2023	Interest	6.59		3,673.37 E
		81,654.33	109,863.47	3,673.37 D
Macquarie Ca	<u>sh Management x0300 (MBL963440300)</u>			
01/07/2022	Opening Balance			32,130.43 E
01/07/2022	Div - ANZ	64.80		32,195.23 [
04/07/2022	Div - MQG	472.50		32,667.73 [
21/07/2022	Dist - MGF	91.50		32,759.23 E
28/07/2022	Admin Fee		15.17	32,744.06 [
28/07/2022	Management Fee		50.09	32,693.97 E
29/07/2022	Interest	10.06		32,704.03 [
01/08/2022	Buy - MGF		7,231.44	25,472.59 [
01/08/2022	Buy - SOL		12,839.70	12,632.89 E
02/08/2022	Rights Offer - ANZ		113.40	12,519.49 [
19/08/2022	Dist - BWP	241.02		12,760.51 E
30/08/2022	Admin Fee		20.09	12,740.42 [
30/08/2022	Management Fee		66.79	12,673.63 [
31/08/2022	Interest	8.97		12,682.60 [
	Div - SHL	54.00		12,736.60 E
21/09/2022				
21/09/2022 30/09/2022	Interest	11.20		12,747.80 E

Transaction Date	Description	Units Debit	Credit	Balance
03/10/2022	Buy - EDV		7,231.95	287.85 D
05/10/2022	Admin Fee		20.27	267.58 D
05/10/2022	Management Fee		67.78	199.80 D
06/10/2022	Div - WDS	503.85		703.65 E
06/10/2022	Div - WES	400.00		1,103.65 E
31/10/2022	Interest	2.13		1,105.78 E
02/11/2022	Admin Fee		22.00	1,083.78 E
02/11/2022	Management Fee		73.08	1,010.70 E
30/11/2022	Interest	1.36		1,012.06 E
02/12/2022	Admin Fee		22.21	989.85 E
02/12/2022	Management Fee		74.07	915.78 E
12/12/2022	Div - SOL	290.00		1,205.78 E
13/12/2022	Div - MQG	405.00		1,610.78 E
15/12/2022	Div - ANZ	71.04		1,681.82 E
20/12/2022	Div - WBC	64.00		1,745.82 E
30/12/2022	Interest	2.21		1,748.03 E
05/01/2023	Admin Fee		22.63	1,725.40 E
05/01/2023	Management Fee		75.43	1,649.97 [
18/01/2023	Dist - MGF	274.50		1,924.47 [
31/01/2023	Interest	3.21		1,927.68 [
02/02/2023	Admin Fee		22.61	1,905.07 [
02/02/2023	Management Fee		75.49	1,829.58 [
24/02/2023	Dist - BWP	360.80		2,190.38
28/02/2023	Interest	2.98		2,193.36 [
02/03/2023	Admin Fee		20.87	2,172.49 [
02/03/2023	Management Fee		69.80	2,102.69 [
20/03/2023	Div - EDV	143.00		2,245.69 [
22/03/2023	Div - SHL	37.80		2,283.49 [
28/03/2023	Div - WES	352.00		2,635.49 [
31/03/2023	Interest	4.03		2,639.52
04/04/2023	Admin Fee		22.73	2,616.79 [
04/04/2023	Management Fee		75.81	2,540.98 [
05/04/2023	Div - WDS	678.64		3,219.62 [
28/04/2023	Interest	5.44		3,225.06 [
03/05/2023	Admin Fee	0.11	22.44	3,202.62
03/05/2023	Management Fee		75.06	3,127.56
12/05/2023	Div - SOL	180.00	75.00	3,307.56
31/05/2023	Interest	6.90		3,314.46 [
02/06/2023	Admin Fee	0.00	23.02	3,291.44
02/06/2023	Management Fee		77.07	3,214.37
22/06/2023	Contribution - RB	50,000.00	11.01	
27/06/2023	Div - WBC	70.00		53,214.37 [53,284.37 [
29/06/2023		70.00	7 022 50	
	Buy - EDV		7,023.50	46,260.87
29/06/2023	Buy - ANZ		7,629.36	38,631.51
29/06/2023	Buy - DXS		7,982.00	30,649.51 [30,686.46 [
30/06/2023	Interest	36.95		30,686.46 E

Transaction Date	Description	Units	Debit	Credit	Balance \$
Distributions Re	eceivable (61800)				
Bunnings War	ehouse (BWP.AX)				
30/06/2023	Dist - BWP (accrual)		370.80		370.80 DR
30/06/2023	Dist - BWP (accrual)		625.73		996.53 DR
			996.53		996.53 DR
<u>Dexus (DXS.A</u>	<u> </u>				
30/06/2023	Dist - DXS (accrual)		189.51		189.51 DR
30/06/2023	Dist - DXS (accrual)		360.07		549.58 DR
			549.58		549.58 DR
GDI Property	Group (GDI.AX)				
30/06/2023	Dist - GDI (accrual)		237.50		237.50 DR
			237.50		237.50 DR
Magellan Glob	bal Fund (MGF.AX1)				
30/06/2023	Dist - MGF (accrual)		276.75		276.75 DR
30/06/2023	Dist - MGF (accrual)		488.92		765.67 DR
			765.67		765.67 DR
Managed Invest	ments (Australian) (74700)				
Munro Global	Growth Fund (Hedge Fund) (MAET.AX)				
01/07/2022	Opening Balance	3,000.00			13,170.00 DR
01/07/2022	Revaluation - 01/07/2022 @ \$4.400000 (System Price) - 3,000.000000 Units on hand	-,	30.00		13,200.00 DR
30/06/2023	Revaluation - 30/06/2023 @ \$4.690000 (System Price) - 3,000.000000 Units on hand		900.00		14,100.00 DR
30/06/2023	Revaluation - 30/06/2023 @ \$4.690000 (System Price) - 3,000.000000 Units on hand			30.00	14,070.00 DR
		3,000.00	930.00	30.00	14,070.00 DR
Shares in Listed	Companies (Australian) (77600)				
<u>Agl Energy (A</u>	GK.AX)				
01/07/2022	Opening Balance	1,121.00			9,248.25 DR
01/07/2022	Demerger - AGK.AX & AGL.AX	(1,121.00)			9,248.25 DR
01/07/2022	Demerger - AGK.AX & AGL.AX	0.00			9,248.25 DR
01/07/2022	Revaluation - 01/07/2022 @ \$0.000000 - 0.000000 Units on hand			9,248.25	0.00 DR
		0.00	0.00	9,248.25	0.00 DR
AGL Energy L	imited (AGL.AX)				
01/07/2022	Demerger - AGK.AX & AGL.AX	1,121.00			0.00 DR
01/07/2022	Revaluation - 01/07/2022 @ \$8.280000 (System Price) - 1,121.000000 Units on hand		9,281.88		9,281.88 DR
30/06/2023	Revaluation - 30/06/2023 @ \$10.810000 (System Price) - 1,121.000000 Units on hand		2,836.13		12,118.01 DR
		1,121.00	12,118.01		12,118.01 DR
Amcor Limited	<u> </u>				
01/07/2022	Opening Balance	1,250.00			22,550.00 DR
01/07/2022	Revaluation - 01/07/2022 @ \$17.930000 (System Price) - 1,250.000000 Units on hand			137.50	22,412.50 DR
30/06/2023	Revaluation - 30/06/2023 @ \$14.860000			3,975.00	18,437.50 DR
	42:48			-,	-, Div

Transaction Date	Description	Units	Debit	Credit	Balance
	(System Price) - 1,250.000000 Units on hand				
30/06/2023	Revaluation - 30/06/2023 @ \$14.860000 (System Price) - 1,250.000000 Units on hand		137.50		18,575.00 D
		1,250.00	137.50	4,112.50	18,575.00 D
Anz Banking (Group (ANZ.AX)				
01/07/2022	Opening Balance	90.00			1,982.70 D
01/07/2022	Revaluation - 01/07/2022 @ \$22.000000 (System Price) - 90.000000 Units on hand			2.70	1,980.00 D
02/08/2022	Rights Offer - ANZ	6.00	113.40		2,093.40 D
29/06/2023	Buy - ANZ	324.00	7,629.36		9,722.76 DI
30/06/2023	Revaluation - 30/06/2023 @ \$23.710000 (System Price) - 420.000000 Units on hand		232.74		9,955.50 D
30/06/2023	Revaluation - 30/06/2023 @ \$23.710000 (System Price) - 420.000000 Units on hand		2.70		9,958.20 D
		420.00	7,978.20	2.70	9,958.20 D
Aurizon Holdir	ngs Limited (AZJ.AX)				
01/07/2022	Opening Balance	3,500.00			13,300.00 DI
01/07/2022	Revaluation - 01/07/2022 @ \$3.830000 (System Price) - 3,500.000000 Units on hand		105.00		13,405.00 D
09/03/2023	Buy - AZJ	3,500.00	11,927.00		25,332.00 D
30/06/2023	Revaluation - 30/06/2023 @ \$3.920000 (System Price) - 7,000.000000 Units on hand		2,213.00		27,545.00 DI
30/06/2023	Revaluation - 30/06/2023 @ \$3.920000 (System Price) - 7,000.000000 Units on hand			105.00	27,440.00 D
		7,000.00	14,245.00	105.00	27,440.00 D
BHP Group Li	mited (BHP.AX)				
01/07/2022	Opening Balance	930.00			38,362.50 DI
01/07/2022	Revaluation - 01/07/2022 @ \$40.050000 (System Price) - 930.000000 Units on hand			1,116.00	37,246.50 DI
30/06/2023	Revaluation - 30/06/2023 @ \$44.990000		3,478.20		40,724.70 DI
30/06/2023	(Custom) - 930.000000 Units on hand Revaluation - 30/06/2023 @ \$44.990000 (Custom) - 930.000000 Units on hand		1,116.00		41,840.70 DI
		930.00	4,594.20	1,116.00	41,840.70 D
Brambles Limi	ited (BXB.AX)				
01/07/2022	Opening Balance	1,000.00			10,710.00 DI
01/07/2022	Revaluation - 01/07/2022 @ \$11.050000 (System Price) - 1,000.000000 Units on hand		340.00		11,050.00 D
30/06/2023	Revaluation - 30/06/2023 @ \$14.410000 (System Price) - 1,000.000000 Units on hand		3,700.00		14,750.00 DF
30/06/2023	Revaluation - 30/06/2023 @ \$14.410000 (System Price) - 1,000.000000 Units on hand			340.00	14,410.00 DI
		1,000.00	4,040.00	340.00	14,410.00 DI
Commonweal	th Bank Of Australia. (CBA.AX)				
01/07/2022	Opening Balance	400.00			36,152.00 DI
01/07/2022	Revaluation - 01/07/2022 @ \$90.700000 (System Price) - 400.000000 Units on hand		128.00		36,280.00 DF

Transaction Date	Description	Units	Debit	Credit	Balance
30/06/2023	Revaluation - 30/06/2023 @ \$100.270000 (Custom) - 400.000000 Units on hand		3,956.00		40,236.00 D
30/06/2023	Revaluation - 30/06/2023 @ \$100.270000 (Custom) - 400.000000 Units on hand			128.00	40,108.00 D
		400.00	4,084.00	128.00	40,108.00 D
Collins Foods	Limited (CKF.AX)				
01/07/2022	Opening Balance	520.00			5,153.20 DI
01/07/2022	Revaluation - 01/07/2022 @ \$10.020000 (System Price) - 520.000000 Units on hand		57.20		5,210.40 D
30/06/2023	Revaluation - 30/06/2023 @ \$9.830000 (System Price) - 520.000000 Units on hand			41.60	5,168.80 D
30/06/2023	Revaluation - 30/06/2023 @ \$9.830000 (System Price) - 520.000000 Units on hand			57.20	5,111.60 D
		520.00	57.20	98.80	5,111.60 D
Endeavour Gr	roup Limited (EDV.AX)				
01/07/2022	Opening Balance	1,500.00			11,355.00 DI
01/07/2022	Revaluation - 01/07/2022 @ \$7.620000 (System Price) - 1,500.000000 Units on hand		75.00		11,430.00 D
03/10/2022	Buy - EDV	1,000.00	7,231.95		18,661.95 D
19/10/2022	Buy - EDV	1,150.00	8,158.03		26,819.98 D
29/06/2023	Buy - EDV	1,100.00	7,023.50		33,843.48 D
30/06/2023	Revaluation - 30/06/2023 @ \$6.310000 (System Price) - 4,750.000000 Units on hand			3,795.98	30,047.50 D
30/06/2023	Revaluation - 30/06/2023 @ \$6.310000 (System Price) - 4,750.000000 Units on hand			75.00	29,972.50 D
		4,750.00	22,488.48	3,870.98	29,972.50 DI
Magellan Opti	ions (MGFO.AX1)				
01/07/2022	Opening Balance	1,250.00			6.25 D
30/06/2023	Revaluation - 30/06/2023 @ \$0.012000 (System Price) - 1,250.000000 Units on hand		8.75		15.00 D
		1,250.00	8.75		15.00 DI
Magellan Glot	pal Trust (MGG.AX)				
01/07/2022	Opening Balance	10,250.00			20.50 D
01/07/2022	Demerger - MGG.AX & MGF.AX	(10,250.00)			20.50 D
01/07/2022	Demerger - MGG.AX & MGF.AX	0.00		17,562.40	17,541.90 C
30/06/2023	Revaluation - 28/03/2023 @ \$0.001500 (System Price) - 10,250.000000 Units on hand			5.12	17,547.02 CI
	Revaluation - 30/06/2023 @ \$0.000000 -		17,547.02	47 507 50	0.00 DI
30/06/2023	0.000000 Units on hand	0.00	47 5 47 00		
		0.00	17,547.02	17,567.52	0.00 D
Medibank Priv	vate Limited (MPL.AX)			17,567.52	
Medibank Priv 22/12/2022	vate Limited (MPL.AX) Buy - MPL	4,200.00	17,547.02 12,438.64		12,438.64 DI
	vate Limited (MPL.AX)			17,567.52 12,438.64 12,438.64	12,438.64 DF 0.00 DF
Medibank Priv 22/12/2022 09/03/2023	vate Limited (MPL.AX) Buy - MPL Sell - MPL	4,200.00 (4,200.00)	12,438.64	12,438.64	12,438.64 DF 0.00 DF
Medibank Priv 22/12/2022 09/03/2023	vate Limited (MPL.AX) Buy - MPL	4,200.00 (4,200.00)	12,438.64	12,438.64	12,438.64 DF 0.00 DF 0.00 DF 61,855.76 DF

Balance	Credit	Debit	Units	Description	Transaction Date
				\$164.240000 (System Price) - 376.000000	
66,683.60 D		4,929.36		Units on hand Revaluation - 30/06/2023 @ \$177.620000 (System Price) - 376.000000 Units on hand	30/06/2023
66,785.12 D		101.52		Revaluation - 30/06/2023 @ \$177.620000 (System Price) - 376.000000 Units on hand	30/06/2023
66,785.12 D	101.52	5,030.88	376.00	-	
				ity Investment Company Limited (PIC.AX)	Perpetual Equ
28,493.96 D		28,493.96	26,000.00	Demerger - PPTE.AX & PIC.AX	01/07/2022
30,160.00 D		1,666.04		Revaluation - 01/07/2022 @ \$1.160000 (System Price) - 26,000.000000 Units on hand	01/07/2022
30,290.00 D		130.00		Revaluation - 30/06/2023 @ \$1.165000 (System Price) - 26,000.000000 Units on hand	30/06/2023
30,290.00 D		30,290.00	26,000.00	-	
			<u>A.AX)</u>	ity Investment Company Ltd - Options 09-22 (PIC	Perpetual Equ
26.00 D			26,000.00	Opening Balance	01/07/2022
26.00 D			(26,000.00)	Options Expired - PICOA	03/09/2022
0.00 D	26.00			Unrealised Gain writeback as at 03/09/2022	03/09/2022
0.00 D	26.00	0.00	0.00	-	
				ity Investment Company (PPTE.AX)	Perpetual Equ
30,160.00 D			26,000.00	Opening Balance	01/07/2022
30,160.00 D			(26,000.00)	Demerger - PPTE.AX & PIC.AX	01/07/2022
1,666.04 D	28,493.96		0.00	Demerger - PPTE.AX & PIC.AX	01/07/2022
0.00 D	1,666.04			Revaluation - 01/07/2022 @ \$0.000000 - 0.000000 Units on hand	01/07/2022
0.00 D	30,160.00	0.00	0.00		
				s Limited (QUB.AX)	
18,490.29 D			6,773.00	Opening Balance	01/07/2022
19,167.59 D		677.30		Revaluation - 01/07/2022 @ \$2.830000 (System Price) - 6,773.000000 Units on hand	01/07/2022
19,980.35 D		812.76		Revaluation - 30/06/2023 @ \$2.850000 (System Price) - 6,773.000000 Units on hand	30/06/2023
19,303.05 D	677.30			Revaluation - 30/06/2023 @ \$2.850000 (System Price) - 6,773.000000 Units on hand	30/06/2023
19,303.05 D	677.30	1,490.06	6,773.00	-	
				RMD.AX)	Resmed Inc (F
21,483.00 D			700.00	Opening Balance	01/07/2022
21,350.00 D	133.00			Revaluation - 01/07/2022 @ \$30.500000 (System Price) - 700.000000 Units on hand	01/07/2022
22,834.00 D		1,484.00		Revaluation - 30/06/2023 @ \$32.810000 (System Price) - 700.000000 Units on hand	30/06/2023
22,967.00 D		133.00		Revaluation - 30/06/2023 @ \$32.810000 (System Price) - 700.000000 Units on hand	30/06/2023
22,007.00 D				-	
22,967.00 D	133.00	1,617.00	700.00		
	133.00	1,617.00	700.00	are Limited (SHL.AX)	Sonic Healthc
	133.00	1,617.00	690.00	are Limited (SHL.AX) Opening Balance	Sonic Healthc

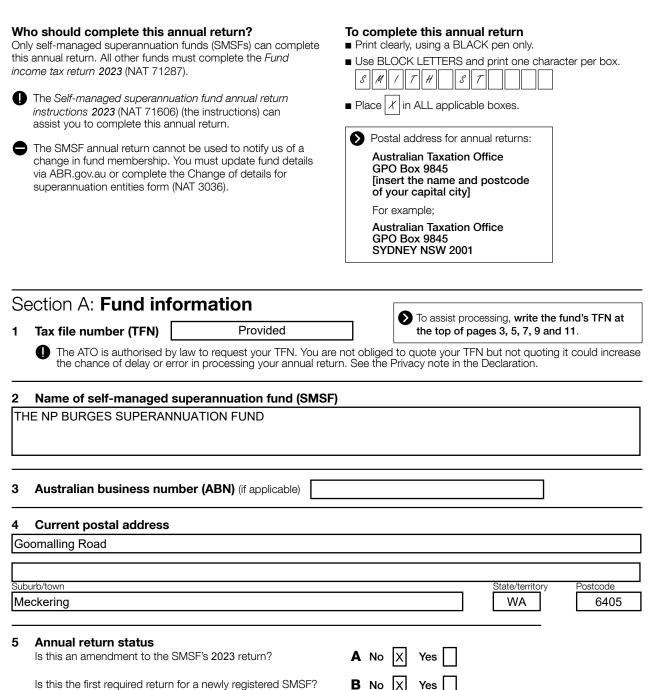
Transaction Date	Description	Units	Debit	Credit	Balance
	hand				
30/06/2023	Revaluation - 30/06/2023 @ \$35.570000 (System Price) - 690.000000 Units on hand		1,766.40		24,495.00 DR
30/06/2023	Revaluation - 30/06/2023 @ \$35.570000 (System Price) - 690.000000 Units on hand		48.30		24,543.30 DF
		690.00	1,814.70	48.30	24,543.30 DR
Washington H	Soul Pattinson & Company Limited (SOL.AX)				
01/07/2022	Opening Balance	1,000.00			23,540.00 DF
01/07/2022	Revaluation - 01/07/2022 @ \$23.350000 (System Price) - 1,000.000000 Units on hand			190.00	23,350.00 DR
01/08/2022	Buy - SOL	500.00	12,839.70		36,189.70 DR
30/06/2023	Revaluation - 30/06/2023 @ \$31.780000 (System Price) - 1,500.000000 Units on hand		11,290.30		47,480.00 DR
30/06/2023	Revaluation - 30/06/2023 @ \$31.780000 (System Price) - 1,500.000000 Units on hand		190.00		47,670.00 DR
		1,500.00	24,320.00	190.00	47,670.00 DR
Telstra Corpor	ration (TLS.AX)				
01/07/2022	Opening Balance	3,500.00			13,475.00 DR
01/07/2022	Revaluation - 01/07/2022 @ \$3.840000 (System Price) - 3,500.000000 Units on hand			35.00	13,440.00 DR
30/06/2023	Revaluation - 30/06/2023 @ \$4.300000 (System Price) - 3,500.000000 Units on hand		1,575.00		15,015.00 DR
30/06/2023	Revaluation - 30/06/2023 @ \$4.300000 (System Price) - 3,500.000000 Units on hand		35.00		15,050.00 DR
		3,500.00	1,610.00	35.00	15,050.00 DR
Westpac Bank	xing Corp (WBC.AX)				
01/07/2022	Opening Balance	1,760.00			34,320.00 DR
01/07/2022	Revaluation - 01/07/2022 @ \$19.420000 (System Price) - 1,760.000000 Units on hand			140.80	34,179.20 DR
30/06/2023	Revaluation - 30/06/2023 @ \$21.340000		3,238.40		37,417.60 DR
30/06/2023	(Custom) - 1,760.000000 Units on hand Revaluation - 30/06/2023 @ \$21.340000		140.80		37,558.40 DR
	(Custom) - 1,760.000000 Units on hand	1,760.00	3,379.20	140.80	37,558.40 DR
Woodside Ene	ergy Group Ltd (WDS.AX)		· · · ·		· · · ·
01/07/2022	Opening Balance	1,683.00			53,586.72 DR
01/07/2022	Revaluation - 01/07/2022 @ \$30.450000 (System Price) - 1,683.000000 Units on hand			2,339.37	51,247.35 DR
11/11/2022	Sell - WDS	(388.00)		15,297.17	35,950.18 DR
11/11/2022	Unrealised Gain writeback as at 11/11/2022			1,733.26	34,216.92 DR
30/06/2023	Revaluation - 30/06/2023 @ \$34.440000 (System Price) - 1,295.000000 Units on hand		8,043.51		42,260.43 DR
30/06/2023	Revaluation - 30/06/2023 @ \$34.440000 (System Price) - 1,295.000000 Units on hand		2,339.37		44,599.80 DR
		1,295.00	10,382.88	19,369.80	44,599.80 DR
Wesfarmers L	imited (WES.AX)				
01/07/2022	Opening Balance	3,089.00			129,459.99 DR

Transaction Date	Description	Units	Debit	Credit	Balance \$
01/07/2022	Revaluation - 01/07/2022 @ \$42.150000 (System Price) - 3,089.000000 Units on hand		741.36		130,201.35 DR
30/06/2023	Revaluation - 30/06/2023 @ \$49.340000 (Custom) - 3,089.000000 Units on hand		22,951.27		153,152.62 DR
30/06/2023	Revaluation - 30/06/2023 @ \$49.340000 (Custom) - 3,089.000000 Units on hand			741.36	152,411.26 DR
Stapled Securiti		3,089.00	23,692.63	741.36	152,411.26 DR
-					
Dexus (DXS.A		1 000 00	45 400 00		
09/05/2023	Buy - DXS	1,900.00	15,136.69		15,136.69 DR
29/06/2023	Buy - DXS	1,000.00	7,982.00	400.00	23,118.69 DR
30/06/2023	Revaluation - 30/06/2023 @ \$7.800000 (System Price) - 2,900.000000 Units on hand			498.69	22,620.00 DR
		2,900.00	23,118.69	498.69	22,620.00 DR
GDI Property	Group (GDI.AX)				
01/07/2022	Opening Balance	9,500.00			8,645.00 DR
01/07/2022	Revaluation - 01/07/2022 @ \$0.920000 (System Price) - 9,500.000000 Units on hand		95.00		8,740.00 DR
30/06/2023	Revaluation - 30/06/2023 @ \$0.645000 (System Price) - 9,500.000000 Units on hand			2,517.50	6,222.50 DR
30/06/2023	Revaluation - 30/06/2023 @ \$0.645000 (System Price) - 9,500.000000 Units on hand			95.00	6,127.50 DR
		9,500.00	95.00	2,612.50	6,127.50 DR
Jnits in Listed l	Unit Trusts (Australian) (78200)				
Bunnings War	rehouse (BWP.AX)				
01/07/2022	Opening Balance	9,350.00			36,371.50 DR
01/07/2022	Revaluation - 01/07/2022 @ \$3.940000 (System Price) - 9,350.000000 Units on hand		467.50		36,839.00 DR
03/10/2022	Buy - BWP	1,400.00	5,228.00		42,067.00 DR
30/06/2023	Revaluation - 30/06/2023 @ \$3.630000 (System Price) - 10,750.000000 Units on hand			2,577.00	39,490.00 DR
30/06/2023	Revaluation - 30/06/2023 @ \$3.630000 (System Price) - 10,750.000000 Units on hand			467.50	39,022.50 DR
		10,750.00	5,695.50	3,044.50	39,022.50 DR
Magellan Glob	bal Fund (MGF.AX1)				
01/07/2022	Demerger - MGG.AX & MGF.AX	10,250.00	17,562.40		17,562.40 DR
01/08/2022	Buy - MGF	5,000.00	7,231.44		24,793.84 DR
01/08/2022	Buy - MGF	5,500.00	7,914.20		32,708.04 DR
30/06/2023	Revaluation - 30/06/2023 @ \$1.650000 (System Price) - 10,500.000000 Units on hand		2,179.36		34,887.40 DR
30/06/2023	Adjust to Market Value - MGF			649.90	34,237.50 DR
		20,750.00	34,887.40	649.90	34,237.50 DR
<u>ncome Tax Pay</u>	able/Refundable (85000)				
Income Tax Pa	ayable/Refundable (85000)				
01/07/2022	Opening Balance				461.63 CR
01/07/2022	Amend Tax Return (H1/2) - FY22			5.35	466.98 CR
30/06/2023	Accounting & I/Tax Paid		466.98		0.00 DR

Transaction Date	Description	Units	Debit	Credit	Balance \$
30/06/2023	Create Entries - Franking Credits Adjustment - 30/06/2023		11,495.75		11,495.75 DR
30/06/2023	Create Entries - Foreign Credits Adjustment - 30/06/2023		46.70		11,542.45 DR
30/06/2023	Create Entries - Income Tax Expense - 30/06/2023			13,213.35	1,670.90 CR
			12,009.43	13,218.70	1,670.90 CR
SOL shares pai	<u>d 22/23 (88203)</u>				
<u>SOL shares p</u>	aid 22/23 (88203)				
01/07/2022	Opening Balance				24,274.11 CR
01/07/2022	Buy - SOL		24,274.11		0.00 DR
			24,274.11		0.00 DR
Member Data C	learing Account (94920)				
Member Data	Clearing Account (94920)				
30/06/2023	Create Entries - Member preservation component transfer at age 65				0.00 DR
30/06/2023	Create Entries - Member preservation component transfer at age 65				0.00 DR
	·		0.00		0.00 DR

Total Debits:	889,845.71
Total Credits:	889,845.71

Self-managed superannuation 2023 fund annual return



Is this the first required return for a newly registered SMSF?

Tax File Number Provided

SMSF auditor 6

uditor's name
itle: Mr X Mrs Miss Ms Other
amily name
Super Audits
irst given name Other given names
Anthony William Boys
MSF Auditor Number Auditor's phone number
100014140
Postal address
PO Box 3376
uburb/town State/territory Postcode
uburb/town State/territory Postcode Rundle Mall SA 5000
uburb/town Rundle Mall SA 5000
uburb/town State/territory Postcode Rundle Mall SA 5000 Day Month Year Date audit was completed A /

7 Electronic funds transfer (EFT)

We need your self-managed super fund's financial institution details to pay any super payments and tax refunds owing to you.

Fund's financial institution account details Α

This account is used for super contributions and rollovers. Do not provide a tax agent account here.

Fund BSB number	186200	Fund account number	122049331
Fund account name			
THE NP BURGES	SUPERANNUATI	ON FUND	

I would like my tax refunds made to this account. \mathbf{X} Go to C.

В Financial institution account details for tax refunds

This account is used for tax refunds. You can provide a tax agent account here.

BSB number Account number Account name

С Electronic service address alias

Provide the electronic service address alias (ESA) issued by your SMSF messaging provider. (For example, SMSFdataESAAlias). See instructions for more information.

				Тах	File Number Provi	ded	
8	Status of SMSF	Australian superannuation fund	A No	Yes X	Fund benefit struct	ure E	A Code
		e fund trust deed allow acceptance of /ernment's Super Co-contribution and Low Income Super Amounts?	C No	Yes X			
9	Was the fund wo	ound up during the income year?	•				
	No X Yes)	If yes, provide the date on / which the fund was wound up /	Month	Year	Have all tax lodgment and payment obligations been met?	No	Yes
10	Exempt current	pension income					
	Did the fund pay ret	irement phase superannuation income	stream benefi	ts to one or	more members in the in	come ye	ear?
		exemption for current pension income, pt current pension income at Label A .	you must pay	/ at least the	minimum benefit payme	ent unde	er the law.
	No Go to Sec	tion B: Income.					
	Yes X Exempt cu	urrent pension income amount A \$	28	3,333			
	Which me	thod did you use to calculate your exer	npt current pe	ension incom	le?		
		Segregated assets method B					
		Unsegregated assets method CX	Was an actu	arial certifica	te obtained? D Yes	X	
	Did the fund have a	ny other income that was assessable?					
	E Yes X Go to	Section B: Income.					
	No Choose Go to	sing 'No' means that you do not have a Section C: Deductions and non-deduc	ny assessable tible expenses	e income, inc s. (Do not co	luding no-TFN quoted of mplete Section B: Incor	contribu [.] me.)	tions.
		tled to claim any tax offsets, you can lis on D: Income tax calculation statement					

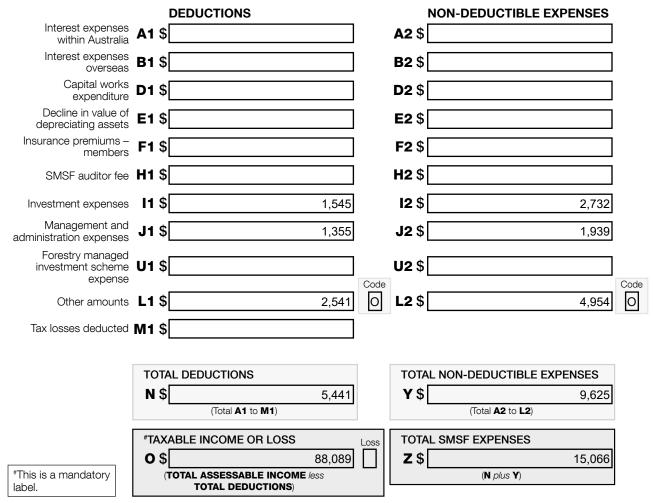
	Section B: Inco	ome					
th	e retirement phase for the	entire year, there	e was no other	income	e that v	were supporting superannuation incom vas assessable, and you have not reali- ese at Section D: Income tax calculatior	sed a deferred
11 Ir	ncome Did you have a cap (CGT) event duri		No 🗌 Yes	s X) 2	610,00 2017 ai	tal capital loss or total capital gain is gre 0 or you elected to use the transitional C nd the deferred notional gain has been r te and attach a <i>Capital gains tax (CGT</i>) s	GT relief in ealised,
		u applied an nor rollover?	No X Yes	3	Code		
			Net capita	al gain	A \$		
	Gross re	nt and other leasi	ng and hiring ir	ncome	B \$		
			Gross ir	nterest	C \$	245	
		Forestry	managed inves scheme ir		X \$		
	Gross foreign ind	come					Loss
D1	\$	1,324	Net foreign ir	ncome	D \$	1,324	
	Australian franking	credits from a Ne	ew Zealand cor	npany	E \$		Number
			Transfers foreign		F \$		Number 0
		Gr	oss payments ABN not c		Н\$		
Ca	alculation of assessable Assessable employer c		Gross distri	bution	I\$		Loss
R1	\$		*Unfranked div	/idend	J \$	1,895	
plus	Assessable personal c		aı *Franked div	mount /idend			
R2		77,500	a	mount	K \$	26,823	
plus R3	**No-TFN-quoted cor	ntributions	*Dividend fra	anking credit	L \$	11,495	Orde
no	(an amount must be include	-		s trust	М\$	2,581	Code
less	Transfer of liability to life company or PS		distrib Asses		·	· · · ·	
R6			contribu	utions blus R2	R \$	77,500	
C	alculation of non-arm's I	ength income					Code
	non-arm's length private co	ompany dividends	*Other ir	ncome	S \$		
U1	▶ *Net non-arm's length tru:	et distributions	*Assessable ir		- •		
U2			due to chang status c		Т\$		
plus		ngth income	Net non-				
ับ3	\$		length in (subject to 45% ta (U1 plus U2 p	ax rate)	U \$		
	[#] This is a mandatory label.		GROSS INC (Sum of labels /		w \$	121,863	
	*If an amount is entered at this label,	Exempt cur	rrent pension ir	ncome	Y \$	28,333	
	check the instructions to ensure the correct tax treatment has been applied.		SESSABLE IE (W less Y)	v \$_		93,530	

OFFICIAL: Sensitive (when completed)

Section C: Deductions and non-deductible expenses

12 Deductions and non-deductible expenses

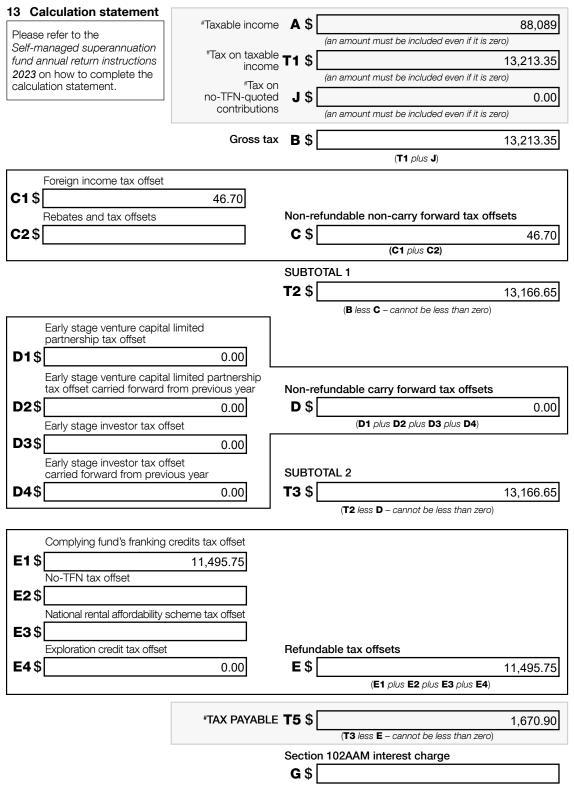
Under 'Deductions' list all expenses and allowances you are entitled to claim a deduction for. Under 'Non-deductible expenses', list all other expenses or normally allowable deductions that you cannot claim as a deduction (for example, all expenses related to exempt current pension income should be recorded in the 'Non-deductible expenses' column).



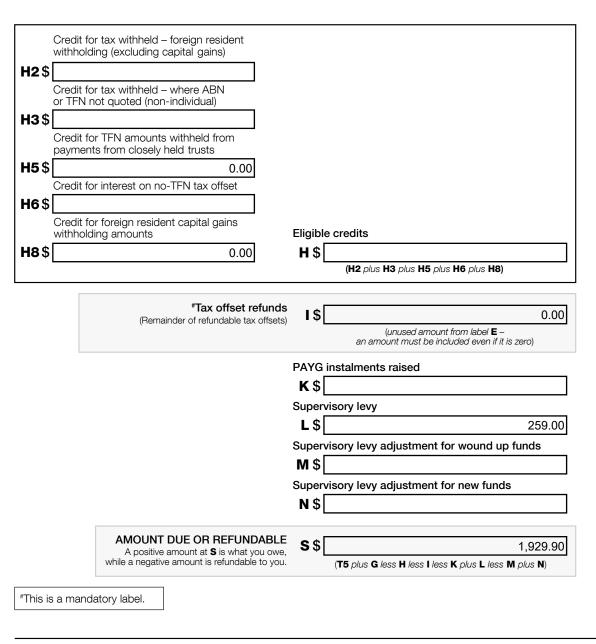
Section D: Income tax calculation statement

#Important:

Section B label R3, Section C label O and Section D labels A,T1, J, T5 and I are mandatory. If you leave these labels blank, you will have specified a zero amount.




Tax File Number Provided



Section E: Losses

14 Losses

If total loss is greater than \$100,000, complete and attach a Losses schedule 2023. Tax losses carried forward to later income years Net capital losses carried forward to later income years



			Tax File	Number Pr	ovided
Section F: Member inform	nation				
MEMBER 1					
Title: Mr Mrs Miss Ms Other					
Family name					
Burges	Otherseiter				
First given name Neville Phillips	Other give	names			
				Day M	onth Year
Member's TFN See the Privacy note in the Declaration. Provided			Date of birth	nF	Provided
Contributions OPENING ACCOUNT BAL	ANCE \$			565,360.48]
Refer to instructions for completing these labels	s.		Is from primary resi	dence disposal	
Employer contributions		\$	Dav. M	onth Yea	_
A \$	н	1 Receipt			·
ABN of principal employer	-		ble foreign superan	nuation fund am	nount
A1		\$			
Personal contributions		Non-as	sessable foreign sur	perannuation fu	nd amount
B \$ 27,761.98	J	\$			
CGT small business retirement exemption		Transfer	from reserve: asse	ssable amount	
C \$	K	\$			
CGT small business 15-year exemption amo			from reserve: non-	assessable amo	ount
D \$	L	\$			
Personal injury election			utions from non-cor viously non-comply		
E \$	т	\$			
Spouse and child contributions F \$	•		er contributions		
■ ♥ Other third party contributions		(includir	ig Super Co-contrik v Income Super Am	outions	
G \$	М		Vincome Super An		
••		♥			-
TOTAL CONTRIBU	TIONS N	\$		27,761.98	
			Sum of labels A to M)		
		Allocate	d earnings or losse	S	Loss
Other transactions	0	\$		94,765.23	
		Inward I	ollovers and transfe	ers	
Accumulation phase account balance	Р	\$			
S1 \$ 183,265.91		Outware	d rollovers and trans	sfers	
Retirement phase account balance – Non CDBIS	Q	\$			
S2 \$ 480,621.78		Lump S	um payments		Code
	R1	\$			
Retirement phase account balance – CDBIS		Income	stream payments		Code
S3 \$ 0.00	R2			24,000.00	M
				,	
0 TRIS Count CLOSING ACCOUNT BAL	ANCE S	\$		663,887.69	
			(S1 plus S2 plus S3)		
Accumulation phase		\$			
Retirement phase	e value X2	\$			
Outstanding limited re borrowing arrangement a		\$			

I

Tax File Number Provided **MEMBER 2** Mr X Miss Ms Other Title: Mrs Family name Burges First given name Other given names Russell Phillips Day Month Year Member's TFN See the Privacy note in the Declaration. Provided Date of birth Provided Contributions OPENING ACCOUNT BALANCE \$ 90,117.28 Proceeds from primary residence disposal Refer to instructions for completing these labels. **H**\$ Employer contributions Day Month Yea **A** \$ H1 Receipt date ABN of principal employer Assessable foreign superannuation fund amount A1 1\$ Personal contributions Non-assessable foreign superannuation fund amount В\$ 50,000.00 **J**\$ CGT small business retirement exemption Transfer from reserve: assessable amount **C** \$ **K**\$ CGT small business 15-year exemption amount Transfer from reserve: non-assessable amount **D** \$ L \$ Personal injury election Contributions from non-complying funds and previously non-complying funds **E** \$ Т\$ Spouse and child contributions Any other contributions **F** \$ (including Super Co-contributions Other third party contributions and Low Income Super Amounts) **G** \$ **M** \$ TOTAL CONTRIBUTIONS 50,000.00 N \$ (Sum of labels A to M) Allocated earnings or losses Loss Other transactions **O**\$ 8,037.68 Inward rollovers and transfers Accumulation phase account balance Р\$ **S1**\$ 148,154.96 Outward rollovers and transfers Retirement phase account balance **Q** \$ - Non CDBIS Lump Sum payments Code **S2** \$ 0.00 **R1**\$ Retirement phase account balance CDBIS Income stream payments Code **S3**\$ 0.00 **R2** \$ 0 TRIS Count CLOSING ACCOUNT BALANCE **S** \$ 148,154.96 (S1 plus S2 plus S3) Accumulation phase value X1 \$ Retirement phase value X2 \$ Outstanding limited recourse **Y** \$ borrowing arrangement amount

Tax File Number Provided

5	Section H: Assets and lia	abilities		
-	Australian managed investments	Listed trusts	A \$	102,007
		Unlisted trusts	B \$	
		Insurance policy		
				44.070
	0	ther managed investments	D \$	14,070
ib	Australian direct investments	Cash and term deposits	E \$	34,359
	Limited recourse borrowing arrangement	ts Debt securities	F \$	
	Australian residential real property J1 \$	Loans	G\$	
	Australian non-residential real property			
	J2 \$	Listed shares	н\$	660,726
	Overseas real property	Unlisted shares	I \$	
	J3 \$	Limited recourse	J \$	
	Australian shares	borrowing arrangements	J 4	
	J4 \$	Non-residential real property	К\$	
	Overseas shares	Residential	L \$	
	Other	Collectables and		
	J6 \$	personal use assets		
	Property count	Other assets	O \$	2,549
	J7			
;	Other investments	Crypto-Currency	N \$	
ł	Overseas direct investments	Overseas shares	Р\$	
	Overseas n	on-residential real property	Q \$	
	Overse	as residential real property	R \$	
	Overs	eas managed investments	S \$	
		Other overseas assets	Т\$	
	TOTAL AUSTRALIAN A	ND OVERSEAS ASSETS bels A to T)	U \$	813,711

				Tax File Number	Provided
15f	Limited recourse borrowing arrangements If the fund had an LRBA were the LRBA borrowings from a licensed financial institution? Did the members or related parties of the fund use personal guarantees or other security for the LRBA?	A No Yes B No Yes]		
16	LIABILITIES Borrowings for limited recourse borrowing arrangements V1 \$ Permissible temporary borrowings V2 \$ Others berrowings				
	Other borrowings V3 \$	Borrowings	v	\$	
	Total member clos (total of all CLOSING ACCOUNT BALANCE s fro	ing account balances om Sections F and G) Reserve accounts Other liabilities TOTAL LIABILITIES	X Y	\$ \$ \$ \$	812,041 1,670 813,711

Section I: Taxation of financial arrangements Taxation of financial arrangements (TOFA) Total TOFA gains H \$ Total TOFA losses I \$ Section J: Other information Family trust election status

Family trust election status			
If the trust or fund has made, or is making, a family trust election, specified of the election (for example, for the 20	write the four-digit income year 22–23 income year, write 2023).	A	
If revoking or varying a family trust election, print R f and complete and attach the <i>Family trust electi</i>		в	
Interposed entity election status			
If the trust or fund has an existing election, write the earliest i or fund is making one or more elections this year, wri specified and complete an <i>Interposed entity election or re</i>	te the earliest income year being	c	
If revoking an interposed entity and attach the <i>Interposed er</i>	v election, print R , and complete otity election or revocation 2023 .	D 🗌	

Section K: Declarations



Penalties may be imposed for false or misleading information in addition to penalties relating to any tax shortfalls.

Important

Before making this declaration check to ensure that all income has been disclosed and the annual return, all attached schedules and any additional documents are true and correct in every detail. If you leave labels blank, you will have specified a zero amount or the label was not applicable to you. If you are in doubt about any aspect of the annual return, place all the facts before the ATO.

Privacy

The ATO is authorised by the *Taxation Administration Act 1953* to request the provision of tax file numbers (TFNs). We will use the TFN to identify the entity in our records. It is not an offence not to provide the TFN. However if you do not provide the TFN, the processing of this form may be delayed.

Taxation law authorises the ATO to collect information and disclose it to other government agencies. For information about your privacy go to **ato.gov.au/privacy**

TRUSTEE'S OR DIRECTOR'S DECLARATION:

I declare that, the current trustees and directors have authorised this annual return and it is documented as such in the SMSF's records. I have received a copy of the audit report and are aware of any matters raised therein. The information on this annual return, including any attached schedules and additional documentation is true and correct.

Authorised trustee's, director's or public officer's signature	
	Day Month Year
	Date / /
Preferred trustee or director contact details:	
Title: Mr Mrs Miss Ms Other	
Family name	
Burges	
First given name Other given names	
Neville Phillips	
Phone number	
Email address	
traleepc@outlook.com	
Non-individual trustee name (if applicable)	
Tralee Pastoral Co Pty Ltd	
ABN of non-individual trustee	
Time taken to prepare and complete this annual return	Hrs
The Commissioner of Taxation, as Registrar of the Australian Business Register, may us provide on this annual return to maintain the integrity of the register. For further information	
TAX AGENT'S DECLARATION: I declare that the <i>Self-managed superannuation fund annual return</i> 2023 has been prepar provided by the trustees, that the trustees have given me a declaration stating that the info correct, and that the trustees have authorised me to lodge this annual return. Tax agent's signature	
	Day Month Year
Tax agent's contact details	
Title: Mr X Mrs Miss Ms Other	
Family name	
Carter	
First given name Other given names	
Lindsay Raymond	
Tax agent's practice	
Carter Woodgate Pty Ltd	
Tax agent's phone number Reference number	Tax agent number
0892502144 BURGNP	64104000

SMSF Audit - Document Checklist

	Yes	No	N/A
Copy of signed Audit Engagement Letter by the Trustees			
Copy of signed Trustee Representation Letter			
Copy of Financial Statements			
Copy of Tax Return completed			
Proof of Trustees (individual – document signed by Trustees accepting to act as Trustees or Company Trustee confirmation of Directors)			
Copy of signed Pension Documentations			
Copy of signed Bare Trust if there is a LRBA in the Fund			
Actuarial Certificate (if Fund is partially in Accumulation and Pension phase)			
Life Insurance Statements			
Corporate Trustee Annual Statement - ASIC			
ATO Portal Reports			
Investment Summary Report			
Members Statements			
Notes to Financial Statements			
Statement of Taxable Income / Income Tax Provision			
Change of Trustee (signed)			
Members added / resigned (signed)			
Latest version of Trust Deed (signed)			
Amended Investment Strategy (signed)			

	Yes	No	N/A
Change in tax status i.e.: Member moved from accumulation to pension phase			
ATO correspondence received relating to any significant events			
Prior year Audit Management Letter points addressed			
Minutes in place or drafted for actions taken during income year .			
Copy of signed Fund Trust Deed			
Copy of signed Member applications and Trustee consents			
Copy of signed ATO Trustee Declarations (appointments after 1 July 2007)			
Any ATO correspondence received relating to any significant events			
Copy of signed Latest Binding Death Benefit Nominations on files			
General authority (should external verifications required for bank, employer or insurance company)			
Copy of signed Engagement Letter and Audit Representation Letter			
Copy of signed Financial Statements (including notes), Member Statements, Trial Balance, General Ledger for current year			
Is Corporate Trustee a sole purpose SMSF Trustee			
Minutes in place or drafted for actions taken during income year			
Bank statements which show full details such as account name, closing balances as at 30 June			
Bank confirmation recommended for balances > 10% of asset value and/or where originals not received			

Share in Listed and Unlisted Companies / Trusts

Dividend notices and trust distributions/annual tax statements		
SRN/HIN details (including holding name and postcode)		
Acquisition and disposal documentation		
Financials and Tax Return for Unlisted Unit Trust		
Share holding statement / Portfolio statement		

	Yes	No	N/A
Annual Tax Statements and transaction reports			
Annual portfolio / holding statement			

Related Party Investments

Financial statements (property in related entities–also complete the Property section)		
Evidence of ownership		
Market value calculations / Trustee valuation calculations		

Investment Property

Copy of property Title Deeds documents e.g. title search		
Documentation to support value of the property		
Copy of most recent lease agreements, including details on lessee		
Evidence of rental being at market rates		
Insurance policy		
Acquisition and disposal documentation		
Bare Trust Documentations (if SMSF has borrowings)		

Other Assets (e.g.: artwork, jewellery, wine, sundry debtors, loans)

Acquisition documentation to support ownership, and disposal documentation		
Documentation to support value		
Lease / loan agreements, including details on lessee / recipient		
Evidence of rental / interest being at market rates		
Details of asset location and insurance policy		
Confirmation asset not for private use and/or enjoyment by Members or related parties		

Other Liabilities

	Yes	No	N/A
Supporting documentation			
Member benefit calculate			

Income & Expenditure

Contributions - confirmation from employer for concessional contributions, work test confirmation for Member who is over 65 and wants to make contributions.		
Insurance – copy of policy confirming ownership, life insured, cover type and premiums		
Pension / benefit payments – condition of release (under 65), PAYG summary (under 60)		
Other income and expenses documentation		
Pension Minute for Fund with balance over \$1.6m		
CGT relief calculation		

Tax

Annual return completed for the current year		
Tax losses, both Revenue and Capital, carried over from previous year tax return to		
the current year correctly		
Income tax calculation / work papers		
Payment documentation - including PAYG and Supervisory Levy		
Actuarial certificate, if applicable		

THE NP BURGES SUPERANNUATION FUND

Detailed Purchase and Disposal Report

For The Period 01 July 2022 - 30 June 2023

Transaction Date	Description	Units	Unit Price \$	Amount \$
Shares in Liste	d Companies (Australian) (77600)			
Agl Energy (AG	<u>GK.AX)</u>			
01/07/2022	Demerger - AGK.AX & AGL.AX	(1,121.00)	0.00	0.00
01/07/2022	Demerger - AGK.AX & AGL.AX	0.00		0.00
		(1,121.00)		0.00
AGL Energy Li	mited (AGL.AX)			
01/07/2022	Demerger - AGK.AX & AGL.AX	1,121.00	0.00	0.00
		1,121.00		0.00
Anz Banking G	roup (ANZ.AX)			
02/08/2022	Rights Offer - ANZ	6.00	18.90	113.40
29/06/2023	Buy - ANZ	324.00	23.55	7,629.36
		330.00		7,742.76
Aurizon Holding	gs Limited (AZJ.AX)			
09/03/2023	Buy - AZJ	3,500.00	3.41	11,927.00
	<i>.</i>	3,500.00		11,927.00
Endeavour Gro	pup Limited (EDV.AX)			
03/10/2022	Buy - EDV	1,000.00	7.23	7,231.95
19/10/2022	Buy - EDV	1,150.00	7.09	8,158.03
29/06/2023	Buy - EDV	1,100.00	6.39	7,023.50
		3,250.00		22,413.48
Magellan Glob	al Trust (MGG.AX)			
01/07/2022	Demerger - MGG.AX & MGF.AX	(10,250.00)	0.00	0.00
01/07/2022	Demerger - MGG.AX & MGF.AX	0.00	0.00	(17,562.40)
01/01/2022		(10,250.00)		(17,562.40)
Modibook Brive	ate Limited (MPL.AX)	(10,200100)		(11,002.10)
22/12/2022	Buy - MPL	4,200.00	2.96	12,438.64
09/03/2023	Sell - MPL	4,200.00	2.96	(12,438.64)
09/03/2023		0.00	2.30	0.00
Damatual Fault		0.00		0.00
	ty Investment Company Limited (PIC.AX)	00 000 00	4.40	00,400,00
01/07/2022	Demerger - PPTE.AX & PIC.AX	26,000.00	1.10	28,493.96
		26,000.00		28,493.96
	ty Investment Company Ltd - Options 09-22 (PICOA.AX)	<i>/</i>		
03/09/2022	Options Expired - PICOA	(26,000.00)	0.00	0.00
		(26,000.00)		0.00
	ty Investment Company (PPTE.AX)			
01/07/2022	Demerger - PPTE.AX & PIC.AX	(26,000.00)	0.00	0.00
01/07/2022	Demerger - PPTE.AX & PIC.AX	0.00		(28,493.96)
		(26,000.00)		(28,493.96)
Washington H	Soul Pattinson & Company Limited (SOL.AX)			
01/08/2022	Buy - SOL	500.00	25.68	12,839.70
		500.00		12,839.70
Woodside Ener	rgy Group Ltd (WDS.AX)			
11/11/2022	Sell - WDS	(388.00)	39.43	(15,297.17)
		(388.00)		(15,297.17)

Stapled Securities (78000)

THE NP BURGES SUPERANNUATION FUND

Detailed Purchase and Disposal Report

For The Period 01 July 2022 - 30 June 2023

Transaction Date	Description	Units	Unit Price \$	Amount \$
Dexus (DXS.A	<u>X2)</u>			
09/05/2023	Buy - DXS	1,900.00	7.97	15,136.69
29/06/2023	Buy - DXS	1,000.00	7.98	7,982.00
		2,900.00		23,118.69
Units in Listed	<u>Unit Trusts (Australian) (78200)</u>			
Bunnings Ware	ehouse (BWP.AX)			
03/10/2022	Buy - BWP	1,400.00	3.73	5,228.00
		1,400.00		5,228.00
Magellan Glob	al Fund (MGF.AX1)			
01/07/2022	Demerger - MGG.AX & MGF.AX	10,250.00	1.71	17,562.40
01/08/2022	Buy - MGF	5,000.00	1.45	7,231.44
01/08/2022	Buy - MGF	5,500.00	1.44	7,914.20
30/06/2023	Adjust to Market Value - MGF			(649.90)
		20,750.00		32,058.14

Capital gains tax (CGT) schedule

2023

When completing this form

Print clearly, using a black or dark blue pen only.



Do not use correction fluid or covering stickers.

Sign next to any corrections with your full signature (not initials).

- Use in conjunction with company, trust, fund income tax return or the self-managed superannuation fund annual return.
- Refer to the Guide to capital gains tax 2023 available on our website at ato.gov.au for instructions on how to complete this schedule.

Tax file number (TFN) Provided

We are authorised by law to request your TFN. You do not have to quote your TFN. However, if you don't it could increase the chance of delay or error in processing your form.

Australian business number (ABN)

Taxpayer's name

THE NP BURGES SUPERANNUATION FUND

1 Current year capital gains and capital losses

Shares in companies	Capital gain		Capital loss
listed on an Australian securities exchange	A \$	1,862 K \$	6
Other shares	В\$	L \$	
Units in unit trusts listed on an Australian securities exchange	C \$	6,578 M\$	
Other units	D \$	N \$	
Real estate situated in Australia	E \$	O \$	
Other real estate	F \$	Р\$	
Amount of capital gains from a trust (including a managed fund)	G \$		
Collectables	Н\$	Q \$	
Other CGT assets and any other CGT events	I \$	R \$	
Amount of capital gain previously deferred under transitional CGT relief for superannuation funds	S \$		s at labels K to R and write 2 label A – Total current year
Total current year capital gains	J \$	8,440	

694

100017996BW

		Tax File Number	Provided
2	Capital losses		
-	Total current year capital losses	A \$	694
	Total current year capital losses applied	в\$	694
	Total prior year net capital losses applied	C \$	7,746
	Total capital losses transferred in applied (only for transfers involving a foreign bank branch or permanent establishment of a foreign financial entity)	D \$	
	Total capital losses applied	E \$	8,440
		Add amounts at B , C and	d D .
3	Unapplied net capital losses carried forward		
	Net capital losses from collectables carried forward to later income years	A \$	
	Other net capital losses carried forward to later income years	В\$	17,695
		Add amounts at A and B to label V – Net capital la to later income years or	osses carried forward
4	CGT discount		
	Total CGT discount applied	A \$	
5	CGT concessions for small business		
	Small business active asset reduction	A \$	
	Small business retirement exemption	в\$	
	Small business rollover	C \$	
	Total small business concessions applied	D \$	
6	Net capital gain		
	Net capital gain	A \$	
		1J less 2E less 4A less 5 zero). Transfer the amour capital gain on your tax	nt at A to label A – Net

100017996BW

	Tax File	e Number	Provided]
7	7 Earnout arrangements			-
	Are you a party to an earnout arrangement? A Yes, as a buyer Yes, as (Print \mathcal{X} in the appropriate box.)	s a seller	No]
	If you are a party to more than one earnout arrangement, copy and attach a separat details requested here for each additional earnout arrangement.	te sheet to this	s schedule providing the	
	How many years does the earnout arrangement run for?			
	What year of that arrangement are you in?			
	If you are the seller, what is the total estimated capital proceeds from the earnout arrangement?			
	Amount of any capital gain or loss you made under E \$		/	S
	Request for amendment If you received or provided a financial benefit under a look-through earnout right crewish to seek an amendment to that earlier income year, complete the following:	ated in an earl	ier income year and you	
	Income year earnout right created F]		
	Amended net capital gain or capital losses carried forward G \$			s]
8	8 Other CGT information required (if applicable)		COD	-)E
	Small business 15 year exemption – exempt capital gains A \$		/]
	Capital gains disregarded by a foreign resident B \$			
	Capital gains disregarded as a result of a scrip for scrip rollover C\$			
	Capital gains disregarded as a result of an inter-company asset rollover D\$			
	Capital gains disregarded by a demerging entity E \$			

Tax File Number Prov

Provided

Taxpayer's declaration

If the schedule is not lodged with the income tax return you are required to sign and date the schedule.

Important

Before making this declaration check to ensure that all the information required has been provided on this form and any attachments to this form, and that the information provided is true and correct in every detail. If you are in doubt about any aspect of the tax return, place all the facts before the ATO. The income tax law imposes heavy penalties for false or misleading statements.

Privacy

Taxation law authorises the ATO to collect information and disclose it to other government agencies. This includes personal information of the person authorised to sign the declaration. For information about your privacy go to ato.gov.au/privacy

I declare that the information on this form is true and correct.	
Signature	
	Date Day Month Year / / / /
Contact name Neville Phillips Burges	
Daytime contact number (include area code)	

Cannot generate PAYG Payment Summary (Income Stream) report. No documents have been previously prepared during the reporting period. Please prepare the documents from the PAYG Payment Summary screen.