

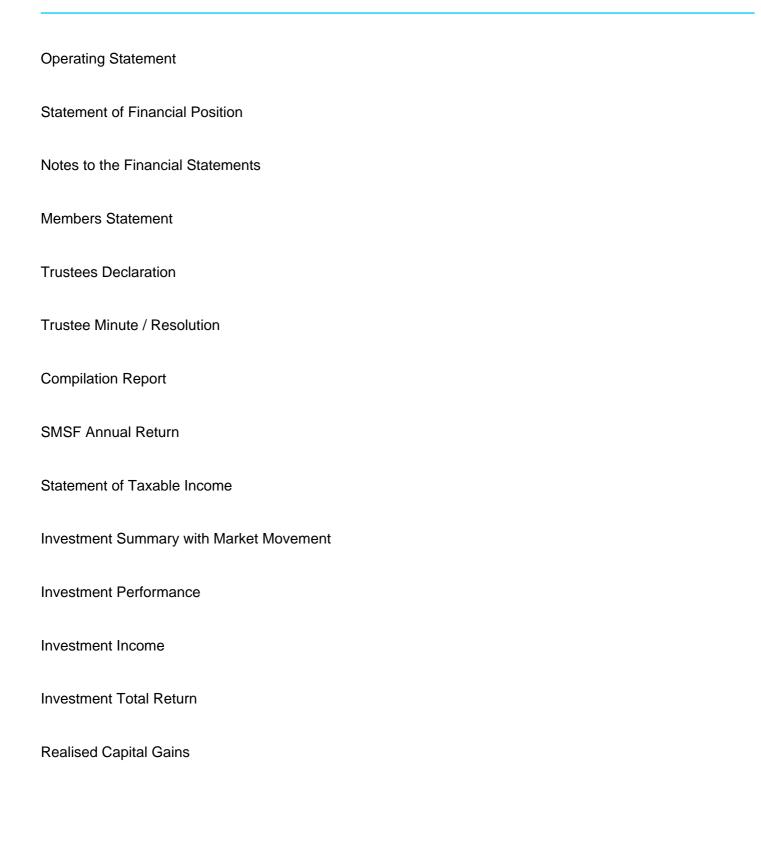
Financial statements and reports for the year ended 30 June 2022

Coles Choice Meats Pty Ltd Superannuation Fund

Prepared for: Beverley Joy Coles and Rodney Coles

Coles Choice Meats Pty Ltd Superannuation Fund Reports Index





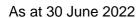
Operating Statement



For the year ended 30 June 2022

For the year ended 30 June 2022			
	Note	2022	2021
		\$	\$
Income			
Investment Income			
Trust Distributions	12	1,218	1,123
Dividends Received	11	29,476	12,340
Interest Received		3	1
Property Income	13	4,240	4,160
Contribution Income			
Employer Contributions		12,133	10,942
Total Income		47,070	28,566
Expenses			
Property Expenses - Council Rates		411	667
Property Expenses - Repairs Maintenance		0	372
Property Expenses - Sundry Expenses		413	392
Property Expenses - Water Rates		574	271
	_	1,398	1,702
Investment Losses			
Changes in Market Values	14	56,443	(143,774)
Total Expenses	_	57,841	(142,072)
Benefits accrued as a result of operations before income tax	_	(10,771)	170,638
Income Tax Expense	15	(1,260)	357
Benefits accrued as a result of operations	_	(9,511)	170,280

Statement of Financial Position





	Note	2022	2021
		\$	\$
Assets			
Investments			
Managed Investments (Australian)	2	25,399	27,696
Real Estate Properties (Australian - Non Residential)	3	122,792	122,792
Shares in Listed Companies (Australian)	4	489,665	474,635
Stapled Securities	5	0	11,065
Units in Listed Unit Trusts (Australian)	6	3,429	4,632
Total Investments	_	641,285	640,820
Other Assets			
Reinvestment Residual Account		115	142
Distributions Receivable		1,036	791
ANZ V2 Plus #40437		4,425	16,506
Income Tax Refundable		995	0
Total Other Assets	_	6,571	17,439
Total Assets	_	647,856	658,259
Less:			
Liabilities			
Income Tax Payable		0	892
Total Liabilities		0	892
Net assets available to pay benefits	_	647,856	657,367
Represented by:			
Liability for accrued benefits allocated to members' accounts	8, 9		
Coles, Rodney Mark - Accumulation		156,958	156,901
Coles, Beverley - Accumulation		490,898	500,466
		647,856	657,367

Notes to the Financial Statements

For the year ended 30 June 2022



Note 1: Summary of Significant Accounting Policies

The trustees have prepared the financial statements on the basis that the superannuation fund is a non-reporting entity because there are no users dependent on general purpose financial statements. The financial statements are therefore special purpose financial statements that have been prepared in order to meet the requirements of the Superannuation Industry (Supervision) Act 1993 and associated Regulations, the trust deed of the fund and the needs of members.

The financial statements have been prepared on a cash basis and are based on historical costs, except for investments which have been measured at market value.

The following significant accounting policies, which are consistent with the policies applied in the previous period unless otherwise stated, have been adopted in the preparation of the financial statements.

The financial statements were authorised for issue by the Trustee(s).

a. Measurement of Investments

The fund initially recognises:

- (i) an investment when it controls the future economic benefits expected to flow from the asset. For financial assets, the trade date is considered to be the date on which control of the future economic benefits attributable to the asset passes to the fund; and
- (ii) a financial liability on the date it becomes a party to the contractual provisions of the instrument.

Investments of the fund have been measured at market value, which refers to the amount that a willing buyer could reasonably be expected to pay to acquire the asset from a willing seller if the following assumptions were made:

- that the buyer and the seller deal with each other at arm's length in relation to the sale;
- that the sale occurred after proper marketing of the asset; and
- that the buyer and the seller acted knowledgeably and prudentially in relation to the sale.

Market value has been determined as follows:

- (i) shares and other securities listed on the Australian Securities Exchange by reference to the relevant market quotations at the end of the reporting period;
- (ii) units in managed funds by reference to the unit redemption price at the end of the reporting period;
- (iii) fixed-interest securities by reference to the redemption price at the end of the reporting period;
- (iv) unlisted investments are stated at trustees' assessment based on estimated market value at balance date or where necessary, an external valuer's opinion; and
- (v) investment properties at the trustees' assessment of the market value or where necessary a qualified independent valuer's opinion at the end of reporting period.

Financial liabilities, such as trade creditors and other payables, are measured at the gross value of the outstanding balance at the end of the reporting period. The trustees have determined that the gross values of the fund's financial liabilities is equivalent to their market values. Any remeasurement changes in the gross values of non-current financial liabilities (including liabilities for members' accrued benefits) are recognised in the operating statement in the periods in which they occur.

b. Cash and Cash Equivalents

Cash and cash equivalents include cash on hand and at call, deposits with banks and short-term, highly liquid investments that are readily convertible to cash and subject to an insignificant risk of change in value.

c. Revenue

Revenue is recognised at the fair value of the consideration received or receivable.

Interest revenue

Interest revenue is recognised in respect of fixed-interest securities, and cash and cash equivalent balances. Interest revenue is recognised upon receipt.

Notes to the Financial Statements

For the year ended 30 June 2022



Dividend revenue

Dividend revenue is recognised when the dividend has been paid or, in the case of dividend reinvestment schemes, when the dividend is credited to the benefit of the fund.

Rental revenue

Rental revenue arising from operating leases on investment properties is recognised upon receipt.

Distribution revenue

Distributions from unit trusts and managed funds are recognised as at the date the unit value is quoted ex-distribution and if not received at the end of the reporting period, are reflected in the statement of financial position as a receivable at market value.

Remeasurement changes in market values

Remeasurement changes in the market values of assets are recognised as income and determined as the difference between the market value at year-end or consideration received (if sold during the year) and the market value as at the prior year-end or cost (if acquired during the period).

d. Liability for Accrued Benefits

The liability for accrued benefits represents the fund's present obligation to pay benefits to members and beneficiaries, and has been calculated as the difference between the carrying amount of the assets and the carrying amount of the other payables and income tax liabilities as at the end of the reporting period.

e. Critical Accounting Estimates and Judgements

The preparation of financial statements requires the trustees to make judgements, estimates and assumptions that affect the application of accounting policies and the reported amounts of assets and liabilities, income and expenses. Actual results may differ from these estimates.

Estimates and underlying assumptions are reviewed on an ongoing basis. Revisions to accounting estimates are recognised in the period in which the estimate is revised and in any future period affected.

Note 2: Managed Investments (Australian)		
	2022 \$	2021 \$
Watermark Absolute Return Fd - B Cl	9,537	8,826
Magellan Global Fund (open Class) (managed Fund)	15,862	18,870
	25,399	27,696
Note 3: Real Estate Properties (Australian - Non Residential)		
	2022	2021
	\$	\$
Electrical Power Connection (Lots 550, 551 & 566	0.700	2,790
New Road, Spalding SA 5454	2,790	_,, ••
· · · · · · · · · · · · · · · · · · ·	120,002	120,002

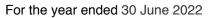
Notes to the Financial Statements

For the year ended 30 June 2022



Note 4: Shares in Listed Companies (Australian)	2022 \$	2021 \$
AMP Limited	5,730	6,750
Australia And New Zealand Banking Group Limited	81,313	98,778
Argo Investments Limited	22,000	22,325
BHP Group Limited	53,625	63,141
Commonwealth Bank Of Australia.	62,001	66,014
Cobalt Blue Holdings Limited	49,600	21,600
Coda Minerals Ltd	5,980	0
Centrex Limited	5,250	0
Endeavour Group Limited	11,355	0
Magellan Global Fund.	13	72
National Australia Bank Limited	43,906	40,143
Nickel Industries Limited	9,750	0
Origin Energy Limited	4,888	3,703
Pointsbet Holdings Limited	6,700	0
Pendal Group Limited	13,260	8,060
QBE Insurance Group Limited	0	16,185
South32 Limited	0	14,650
Santos Limited	10,529	10,061
Strike Energy Limited	5,100	6,400
Torrens Mining Limited	0	9,600
Westpac Banking Corporation	61,172	56,782
Woodside Energy Group Ltd	23,371	0
Wesfarmers Limited	14,124	19,267
Woodside Petroleum Ltd	0	11,105
	489,667	474,636
Note 5: Stapled Securities	2022 \$	2021 \$
Sydney Airport	0	11,065
	0	11,065

Notes to the Financial Statements





2022 \$	2021 \$
3,429	4,632
3,429	4,632
2022 \$	2021 \$
657,367	487,086
(9,511)	170,281
0	0
647,856	657,367
	\$ 3,429 3,429 2022 \$ 657,367 (9,511) 0

Note 9: Vested Benefits

Vested benefits are benefits that are not conditional upon continued membership of the fund (or any factor other than resignation from the plan) and include benefits which members were entitled to receive had they terminated their fund membership as at the end of the reporting period.

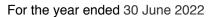
	2022 \$\$	2021 \$_
Vested Benefits	647,856	657,367

Note 10: Guaranteed Benefits

No guarantees have been made in respect of any part of the liability for accrued benefits.

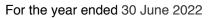
Note 11: Dividends

	2022 \$	2021 \$
AMP Limited	0	600
Argo Investments Limited	750	700
Australia And New Zealand Banking Group Limited	5,046	2,061
Australian Leaders Fund Limited	0	279
BHP Group Limited	13,198	2,686






Commonwealth Bank Of Australia.	2,502	1,603
National Australia Bank Limited	1,967	898
Origin Energy Limited	166	178
Pendal Group Limited	890	370
Santos Limited	277	131
South32 Limited	0	90
Wesfarmers Limited	558	581
Westpac Banking Corporation	3,186	1,905
Woodside Petroleum Ltd	936	258
	29,476	12,340
Note 12: Trust Distributions	2022	2021
	\$	\$
Magellan Global Fund.	187	94
Magellan Global Fund (open Class) (managed	349	697
Fund) Watermark Absolute Return Fd - B Cl	682	0
Mag Global Equities	0	332
	1,218	1,123
Note 13: Rental Income		
	2022 \$	2021 \$
Lots 550, 551, 556 New Road, Spalding SA 5454	4,240	4,160
	4,240	4,160
Note 14: Changes in Market ValuesUnrealised Movements in Market \	Value 2022 \$	2021 \$
Managed Investments (Australian) Magellan Global Fund (open Class) (managed Fund)	(3,008)	2,380
Watermark Absolute Return Fd - B Cl	711	(410)
	(2,297)	1,971
Shares in Listed Companies (Australian) AMP Limited	(1,020)	(4,380)
		4,350



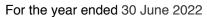


Australian Leaders Fund Limited 0 5,434 BHP Group Limited (9,516) 16,575 Centrex Limited 590 0 Cobalt Blue Holdings Limited 28,000 14,122 Coda Minerals Ltd (14,220) 0 Commonwealth Bank Of Australia. (6,502) 19,961 Endeavour Group Limited (346) 0 Jervois Global Limited (346) 0 Jervois Global Fund. (59) 72 National Australia Bank Limited 1,793 12,228 Nickel Industries Limited (3,238) 0 Origin Energy Limited (3,238) 0 Origin Energy Limited (7,975) 2,090 Pointsbet Holdings Limited (7,975) 2,090 Pointsbet Holdings Limited (10,3399) 0 QBE Insurance Group Limited (4,390) 4,390 Santos Limited (4,390) 4,390 Strike Energy Limited (5,062) 4,617 Wesfarmers Limited (5,062) 4,617 Wesfarmers Limited	Australia And New Zealand Banking Group Limited	(22,524)	33,207
Centrex Limited 590 0 Cobalt Blue Holdings Limited 28,000 14,122 Coda Minerals Ltd (14,220) 0 Commonwealth Bank Of Australia. (6,502) 19,961 Endeavour Group Limited (346) 0 Jervois Global Limited (346) 0 Magellan Global Fund. (59) 72 National Australia Bank Limited 1,793 12,228 Nickel Industries Limited (3,238) 0 Origin Energy Limited (1,018) (1,045) Pendal Group Limited (795) 2,090 Pointsbet Holdings Limited (10,399) 0 QBE Insurance Group Limited (2,596) 1,481 Santos Limited (4,390) 4,390 Strike Energy Limited (1,300) 2,200 Torrens Mining Limited (690) 690 Westarmers Limited (5,062) 4,617 Westpace Banking Corporation (17,109) 16,845 Woodside Energy Group Ltd (244) 0 Woodside Petroleu	Australian Leaders Fund Limited	0	5,434
Cobalt Blue Holdings Limited 28,000 14,122 Coda Minerals Ltd (14,220) 0 Commonwealth Bank Of Australia. (6,502) 19,961 Endeavour Group Limited (346) 0 Jervois Global Limited (59) 72 Nadional Australia Bank Limited 1,793 12,228 Nickel Industries Limited (3,238) 0 Origin Energy Limited (7,975) 2,090 Pointsbet Holdings Limited (10,399) 0 QBE Insurance Group Limited (2,596) 1,481 Santos Limited (4,390) 4,390 Strike Energy Limited (1,300) 2,200 Torrens Mining Limited (6,90) 690 Westarmers Limited (5,062) 4,617 Westpac Banking Corporation (17,109) 16,845 Woodside Energy Group Ltd (244) 0 Woodside Petroleum Ltd 5,545 280 Total Strike Sydney Airport 775 575 Stapled Securities Sydney Airport 775 575	BHP Group Limited	(9,516)	16,575
Coda Minerals Ltd (14,220) 0 Commonwealth Bank Of Australia. (6,502) 19,961 Endeavour Group Limited (346) 0 Jervois Global Limited 0 1,610 Magellan Global Fund. (59) 72 National Australia Bank Limited 1,793 12,228 Nickel Industries Limited (3,238) 0 Origin Energy Limited 1,018 (1,045) Pendal Group Limited (7,975) 2,090 Pointsbet Holdings Limited (10,399) 0 QBE Insurance Group Limited (2,596) 1,481 Santos Limited 468 2,540 South32 Limited (4,390) 4,390 Strike Energy Limited (1,300) 2,200 Torrens Mining Limited (690) 690 Westpac Banking Corporation (17,109) 16,845 Woodside Energy Group Ltd (244) 0 Woodside Energy Group Ltd (70,101) 137,265 Stapled Securities 775 575 Sydney Airport	Centrex Limited	590	0
Commonwealth Bank Of Australia. (6,502) 19,961 Endeavour Group Limited (346) 0 Jervois Global Limited 0 1,610 Magellan Global Fund. (59) 72 National Australia Bank Limited 1,793 12,228 Nickel Industries Limited (3,238) 0 Origin Energy Limited 1,018 (1,045) Pendal Group Limited (7,975) 2,090 Pointsbet Holdings Limited (10,399) 0 QBE Insurance Group Limited (2,596) 1,481 Santos Limited 468 2,540 South32 Limited (4,390) 4,390 Strike Energy Limited (1,300) 2,200 Torrens Mining Limited (690) 690 Westpace Banking Corporation (17,109) 16,845 Woodside Energy Group Ltd (244) 0 Woodside Petroleum Ltd 5,545 280 Woodside Petroleum Ltd 5,545 280 Stapled Securities Sydney Airport 775 575 Units in L	Cobalt Blue Holdings Limited	28,000	14,122
Endeavour Group Limited (346) 0 Jervois Global Limited 0 1,610 Magellan Global Fund. (59) 72 National Australia Bank Limited 1,793 12,228 Nickel Industries Limited (3,238) 0 Origin Energy Limited 1,018 (1,045) Pendal Group Limited (7,975) 2,090 Pointsbet Holdings Limited (10,399) 0 QBE Insurance Group Limited (2,596) 1,481 Santos Limited 468 2,540 South32 Limited (4,390) 4,390 Strike Energy Limited (4,390) 4,390 Wesfarmers Limited (690) 690 Wesfarmers Limited (5,062) 4,617 Westpac Banking Corporation (17,109) 16,845 Woodside Energy Group Ltd (244) 0 Woodside Petroleum Ltd 5,545 280 Stapled Securities 775 575 Sydney Airport 775 575 Units in Listed Unit Trusts (Australian)	Coda Minerals Ltd	(14,220)	0
Jervois Global Limited 0 1,610 Magellan Global Fund. (59) 72 National Australia Bank Limited 1,793 12,228 Nickel Industries Limited (3,238) 0 Origin Energy Limited 1,018 (1,045) Pendal Group Limited (7,975) 2,090 Pointsbet Holdings Limited (10,399) 0 OBE Insurance Group Limited (2,596) 1,481 Santos Limited 468 2,540 South32 Limited (4,390) 4,390 Strike Energy Limited (1,300) 2,200 Torrens Mining Limited (690) 690 Westpace Banking Corporation (17,109) 16,845 Woodside Energy Group Ltd (244) 0 Woodside Petroleum Ltd 5,545 280 Stapled Securities 775 575 Sydney Airport 775 575 Units in Listed Unit Trusts (Australian) (1,420) Mag Global Equities 0 (1,420)	Commonwealth Bank Of Australia.	(6,502)	19,961
Magellan Global Fund. (59) 72 National Australia Bank Limited 1,793 12,228 Nickel Industries Limited (3,238) 0 Origin Energy Limited 1,018 (1,045) Pendal Group Limited (7,975) 2,090 Pointsbet Holdings Limited (10,399) 0 OBE Insurance Group Limited (2,596) 1,481 Santos Limited 468 2,540 South32 Limited (4,390) 4,390 Strike Energy Limited (1,300) 2,200 Torrens Mining Limited (690) 690 Westarmers Limited (5,062) 4,617 Westpac Banking Corporation (17,109) 16,845 Woodside Energy Group Ltd (244) 0 Woodside Petroleum Ltd 5,545 280 Stapled Securities Sydney Airport 775 575 Total 775 575 Units in Listed Unit Trusts (Australian) (1,420)	Endeavour Group Limited	(346)	0
National Australia Bank Limited 1,793 12,228 Nickel Industries Limited (3,238) 0 Origin Energy Limited 1,018 (1,045) Pendal Group Limited (7,975) 2,090 Pointsbet Holdings Limited (10,399) 0 QBE Insurance Group Limited (2,596) 1,481 Santos Limited 468 2,540 South32 Limited (4,390) 4,390 Strike Energy Limited (1,300) 2,200 Torrens Mining Limited (690) 690 Westarmers Limited (5,062) 4,617 Westpac Banking Corporation (17,109) 16,845 Woodside Energy Group Ltd (244) 0 Woodside Petroleum Ltd 5,545 280 Stapled Securities 775 575 Sydney Airport 775 575 Units in Listed Unit Trusts (Australian) Mag Global Equities 0 (1,420)	Jervois Global Limited	0	1,610
Nickel Industries Limited (3,238) 0 Origin Energy Limited 1,018 (1,045) Pendal Group Limited (7,975) 2,090 Pointsbet Holdings Limited (10,399) 0 QBE Insurance Group Limited (2,596) 1,481 Santos Limited 468 2,540 South32 Limited (4,390) 4,390 Strike Energy Limited (1,300) 2,200 Torrens Mining Limited (690) 690 Westfarmers Limited (5,062) 4,617 Westpac Banking Corporation (17,109) 16,845 Woodside Energy Group Ltd (244) 0 Woodside Petroleum Ltd 5,545 280 Stapled Securities 775 575 Sydney Airport 775 575 Units in Listed Unit Trusts (Australian) Mag Global Equities 0 (1,420)	Magellan Global Fund.	(59)	72
Origin Energy Limited 1,018 (1,045) Pendal Group Limited (7,975) 2,090 Pointsbet Holdings Limited (10,399) 0 QBE Insurance Group Limited (2,596) 1,481 Santos Limited 468 2,540 South32 Limited (4,390) 4,390 Strike Energy Limited (1,300) 2,200 Torrens Mining Limited (690) 690 Westarmers Limited (5,062) 4,617 Westpace Banking Corporation (17,109) 16,845 Woodside Energy Group Ltd (244) 0 Woodside Petroleum Ltd 5,545 280 Stapled Securities 775 575 Sydney Airport 775 575 Units in Listed Unit Trusts (Australian) Mag Global Equities 0 (1,420)	National Australia Bank Limited	1,793	12,228
Pendal Group Limited (7,975) 2,090 Pointsbet Holdings Limited (10,399) 0 QBE Insurance Group Limited (2,596) 1,481 Santos Limited 468 2,540 South32 Limited (4,390) 4,390 Strike Energy Limited (1,300) 2,200 Torrens Mining Limited (690) 690 Westparces Limited (5,062) 4,617 Westpace Banking Corporation (17,109) 16,845 Woodside Energy Group Ltd (244) 0 Woodside Petroleum Ltd 5,545 280 (70,101) 137,265 Stapled Securities Sydney Airport 775 575 Units in Listed Unit Trusts (Australian) Mag Global Equities 0 (1,420)	Nickel Industries Limited	(3,238)	0
Pointsbet Holdings Limited (10,399) 0 QBE Insurance Group Limited (2,596) 1,481 Santos Limited 468 2,540 South32 Limited (4,390) 4,390 Strike Energy Limited (1,300) 2,200 Torrens Mining Limited (690) 690 Westfarmers Limited (5,062) 4,617 Westpac Banking Corporation (17,109) 16,845 Woodside Energy Group Ltd (244) 0 Woodside Petroleum Ltd 5,545 280 Stapled Securities 775 575 Sydney Airport 775 575 Units in Listed Unit Trusts (Australian) Mag Global Equities 0 (1,420)	Origin Energy Limited	1,018	(1,045)
QBE Insurance Group Limited (2,596) 1,481 Santos Limited 468 2,540 South32 Limited (4,390) 4,390 Strike Energy Limited (1,300) 2,200 Torrens Mining Limited (690) 690 Wesfarmers Limited (5,062) 4,617 Westpac Banking Corporation (17,109) 16,845 Woodside Energy Group Ltd (244) 0 Woodside Petroleum Ltd 5,545 280 (70,101) 137,265 Stapled Securities Sydney Airport 775 575 Units in Listed Unit Trusts (Australian) 0 (1,420)	Pendal Group Limited	(7,975)	2,090
Santos Limited 468 2,540 South32 Limited (4,390) 4,390 Strike Energy Limited (1,300) 2,200 Torrens Mining Limited (690) 690 Wesfarmers Limited (5,062) 4,617 Westpac Banking Corporation (17,109) 16,845 Woodside Energy Group Ltd (244) 0 Woodside Petroleum Ltd 5,545 280 Stapled Securities Sydney Airport 775 575 Units in Listed Unit Trusts (Australian) 0 (1,420)	Pointsbet Holdings Limited	(10,399)	0
South32 Limited (4,390) 4,390 Strike Energy Limited (1,300) 2,200 Torrens Mining Limited (690) 690 Wesfarmers Limited (5,062) 4,617 Westpac Banking Corporation (17,109) 16,845 Woodside Energy Group Ltd (244) 0 Woodside Petroleum Ltd 5,545 280 Stapled Securities Sydney Airport 775 575 Units in Listed Unit Trusts (Australian) Mag Global Equities 0 (1,420)	QBE Insurance Group Limited	(2,596)	1,481
Strike Energy Limited (1,300) 2,200 Torrens Mining Limited (690) 690 Wesfarmers Limited (5,062) 4,617 Westpac Banking Corporation (17,109) 16,845 Woodside Energy Group Ltd (244) 0 Woodside Petroleum Ltd 5,545 280 (70,101) 137,265 Stapled Securities Sydney Airport 775 575 Units in Listed Unit Trusts (Australian) Mag Global Equities 0 (1,420)	Santos Limited	468	2,540
Torrens Mining Limited (690) 690 Wesfarmers Limited (5,062) 4,617 Westpac Banking Corporation (17,109) 16,845 Woodside Energy Group Ltd (244) 0 Woodside Petroleum Ltd 5,545 280 (70,101) 137,265 Stapled Securities 775 575 Sydney Airport 775 575 Units in Listed Unit Trusts (Australian) 0 (1,420)	South32 Limited	(4,390)	4,390
Wesfarmers Limited (5,062) 4,617 Westpac Banking Corporation (17,109) 16,845 Woodside Energy Group Ltd (244) 0 Woodside Petroleum Ltd 5,545 280 (70,101) 137,265 Stapled Securities Sydney Airport 775 575 Units in Listed Unit Trusts (Australian) Mag Global Equities 0 (1,420)	Strike Energy Limited	(1,300)	2,200
Westpac Banking Corporation (17,109) 16,845 Woodside Energy Group Ltd (244) 0 Woodside Petroleum Ltd 5,545 280 (70,101) 137,265 Stapled Securities 775 575 Sydney Airport 775 575 Units in Listed Unit Trusts (Australian) 0 (1,420) Mag Global Equities 0 (1,420)	Torrens Mining Limited	(690)	690
Woodside Energy Group Ltd (244) 0 Woodside Petroleum Ltd 5,545 280 (70,101) 137,265 Stapled Securities 775 575 Sydney Airport 775 575 Units in Listed Unit Trusts (Australian) 0 (1,420)	Wesfarmers Limited	(5,062)	4,617
Woodside Petroleum Ltd 5,545 280 (70,101) 137,265 Stapled Securities Sydney Airport 775 575 775 575 Units in Listed Unit Trusts (Australian) 0 (1,420)	Westpac Banking Corporation	(17,109)	16,845
Stapled Securities	Woodside Energy Group Ltd	(244)	0
Stapled Securities Sydney Airport 775 575 775 575 Units in Listed Unit Trusts (Australian) Mag Global Equities 0 (1,420)	Woodside Petroleum Ltd	5,545	280
Sydney Airport 775 575 This in Listed Unit Trusts (Australian) Mag Global Equities 0 (1,420)		(70,101)	137,265
Sydney Airport 775 575 This in Listed Unit Trusts (Australian) Mag Global Equities 0 (1,420)	Stanled Securities		
Units in Listed Unit Trusts (Australian) Mag Global Equities 0 (1,420)		775	575
Mag Global Equities 0 (1,420)		775	575
		0	(1,420)
		(1,203)	





	(1,203)	(926)
Total Unrealised Movement	(72,825)	138,883
Realised Movements in Market Value	2022 \$	2021 \$
Shares in Listed Companies (Australian) Australian Leaders Fund Limited	0	(4,028)
Cobalt Blue Holdings Limited	0	5,968
Jervois Global Limited	0	696
QBE Insurance Group Limited	5,219	2,254
South32 Limited	5,599	0
Torrens Mining Limited	2,780	0
	13,598	4,890
Stapled Securities Sydney Airport	2,783	0
	2,783	0
Total Realised Movement	16,381	4,890
Changes in Market Values	(56,444)	143,773
Note 15: Income Tax Expense The components of tax expense comprise	2022 \$	2021 \$
Current Tax	(1,260)	358
Income Tax Expense	(1,260)	358
The prima facie tax on benefits accrued before income tax is reconciled Prima facie tax payable on benefits accrued before income tax at 15% Less: Tax effect of:	to the income tax as follows: (1,616)	25,596
Increase in MV of Investments	0	20,832
Realised Accounting Capital Gains	2,457	734





Accounting Trust Distributions	183	168
Tax Adjustment - Capital Works Expenditure (D1)	10	10
Add: Tax effect of:		
Decrease in MV of Investments	10,924	0
Franking Credits	1,837	760
Foreign Credits	2	5
Net Capital Gains	2,398	822
Taxable Trust Distributions	88	12
Distributed Foreign Income	14	12
Rounding	(2)	(2)
Income Tax on Taxable Income or Loss	10,995	5,461
Less credits:		
Franking Credits	12,245	5,070
Foreign Credits	10	34
Current Tax or Refund	(1,260)	357

15/06/1996

Members Statement



Rodney Mark Coles 2 Roderick Street Spalding, South Australia, 5454, Australia

Your Details

Date of Birth:

Age:
63
Tax File Number:
Provided

Date Joined Fund:
01/07/2019

Service Period Start Date:

Date Left Fund:

Member Code: COLROD00001A
Account Start Date: 01/07/2019

Account Phase: Accumulation Phase

Account Description: Accumulation

Nominated Beneficiaries:

N/A

Nomination Type: N/A

Vested Benefits: 156,958

Total Death Benefit: 156,958

Your Balance

Total Benefits 156,958

Preservation Components

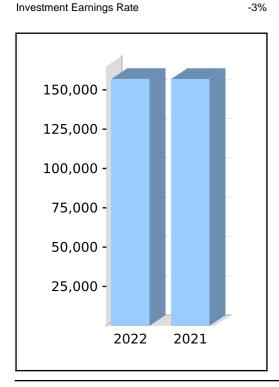
Preserved 155,933

Unrestricted Non Preserved

Restricted Non Preserved 1,025

Tax Components

Tax Free 8,379
Taxable 148,579
Investment Earnings Rate -3%



Your Detailed Account Summary

This Year

Opening balance at 01/07/2021 156,901

Increases to Member account during the period

Employer Contributions 5,681

Personal Contributions (Concessional)

Personal Contributions (Non Concessional)

Government Co-Contributions

Other Contributions

Proceeds of Insurance Policies

Transfers In

Net Earnings (2,564)

Internal Transfer In

Decreases to Member account during the period

Pensions Paid

Contributions Tax 852
Income Tax 2,208

No TFN Excess Contributions Tax

Excess Contributions Tax

Refund Excess Contributions

Division 293 Tax

Insurance Policy Premiums Paid

Management Fees

Member Expenses

Benefits Paid/Transfers Out

Superannuation Surcharge Tax

Internal Transfer Out

Closing balance at 30/06/2022 156,958

15/06/1996

Members Statement



Beverley Joy Coles 2 Roderick Street Spalding, South Australia, 5454, Australia

Your Details

Date of Birth:

Age:

59

Tax File Number:

Provided

Provided

O1/07/2019

Date Left Fund:

Service Period Start Date:

Member Code: COLBEV00001A
Account Start Date: 01/07/2019

Account Phase: Accumulation Phase

Account Description: Accumulation

Nominated Beneficiaries: N/A
Nomination Type: N/A
Vested Benefits: 490,898

Total Death Benefit: 490,898

Your Balance

Total Benefits 490,898

Preservation Components

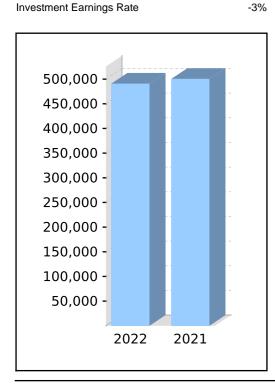
Preserved 489,873

Unrestricted Non Preserved

Restricted Non Preserved 1,025

Tax Components

Tax Free 7,399
Taxable 483,499
Investment Earnings Rate -3%



		_
l Your Detaile	d Account	·Summar\

Opening balance at 01/07/2021 This Year 500,466

Increases to Member account during the period

Employer Contributions 6,453

Personal Contributions (Concessional)

Personal Contributions (Non Concessional)

Government Co-Contributions

Other Contributions

Proceeds of Insurance Policies

Transfers In

Net Earnings (8,087)

Internal Transfer In

Decreases to Member account during the period

Pensions Paid

Contributions Tax 968
Income Tax 6,966

No TFN Excess Contributions Tax

Excess Contributions Tax
Refund Excess Contributions

Division 293 Tax

Insurance Policy Premiums Paid

Management Fees

Member Expenses

Benefits Paid/Transfers Out Superannuation Surcharge Tax

Internal Transfer Out

Closing balance at 30/06/2022 490,898





The trustees have determined that the fund is not a reporting entity and that the special purpose financial statements should be prepared in accordance with the accounting policies described in Note 1 to the financial statements.

The trustees declare that:

- (i) the financial statements and notes to the financial statements for the year ended 30 June 2022 present fairly, in all material respects, the financial position of the superannuation fund at 30 June 2022 and the results of its operations for the year ended on that date in accordance with the accounting policies described in Note 1 to the financial statements;
- (ii) the financial statements and notes to the financial statements have been prepared in accordance with the requirements of the trust deed; and
- (iii) the operation of the superannuation fund has been carried out in accordance with its trust deed and in compliance with the requirements of the Superannuation Industry (Supervision) Act 1993 and associated Regulations during the year ended 30 June 2022.

Beverley Joy Coles	
Trustee	
Rodney Coles	
Trustee	

Dated this day of2022

Signed in accordance with a resolution of the trustees by:

PRESENT:

TAX AGENTS:

Minutes of a meeting of the Trustee(s)



held on 08 November 2022 at 2 Roderick Street, Spalding, South Australia 5454

Beverley Joy Coles and Rodney Coles

MINUTES:	The Chair reported that the minutes of the previous meeting had been signed as a true record.
FINANCIAL STATEMENTS OF SUPERANNUATION FUND:	It was resolved that the financial statements would be prepared as special purpose financial statements as, in the opinion of the trustee(s), the superannuation fund is a non-reporting entity and therefore is not required to comply with all Australian Accounting Standards.
	The Chair tabled the financial statements and notes to the financial statements of the superannuation fund in respect of the year ended 30 June 2022 and it was resolved that such statements be and are hereby adopted as tabled.
TRUSTEE'S DECLARATION:	It was resolved that the trustee's declaration of the superannuation fund be signed.
ANNUAL RETURN:	Being satisfied that the fund had complied with the requirements of the Superannuation Industry (Supervision) Act 1993 (SISA) and Regulations during the year ended 30 June 2022, it was resolved that the annual return be approved, signed and lodged with the Australian Taxation Office.
TRUST DEED:	The Chair tabled advice received from the fund's legal adviser confirming that the fund's trust deed is consistent with all relevant superannuation and trust law.
INVESTMENT STRATEGY:	The allocation of the fund's assets and the fund's investment performance over this financial year were reviewed and found to be within the acceptable ranges outlined in the investment strategy. After considering the risk, rate of return and liquidity of the investments and the ability of the fund to discharge its existing liabilities, it was resolved that the investment strategy continues to reflect the purposes and circumstances of the fund and its members. Accordingly, no changes in the investment strategy were required.
INSURANCE COVER:	The trustee(s) reviewed the current life and total and permanent disability insurance coverage on offer to the members and resolved that the current insurance arrangements were appropriate for the fund.
ALLOCATION OF INCOME:	It was resolved that the income of the fund would be allocated to the members based on their average daily balance (an alternative allocation basis may be percentage of opening balance).
INVESTMENT ACQUISITIONS:	It was resolved to ratify the investment acquisitions throughout the financial year ended 30 June 2022.
INVESTMENT DISPOSALS:	It was resolved to ratify the investment disposals throughout the financial year ended 30 June 2022.
AUDITORS:	It was resolved that
	Anthony Boys
	of
	Po Box 3376, Rundle Mall, South Australia 5000
	act as auditors of the Fund for the next financial year.

It was resolved that

Minutes of a meeting of the Trustee(s)



held on 08 November 2022 at 2 Roo

d	derick Street, Spalding, South Australia 5454				
	Simon Langston				
	act as tax agents of the Fund for the next financial year.				
	Each of the trustee(s) confirmed that they are qualified to act as trustee(s) of the fund and that they are not disqualified persons as defined by s 120 of the SISA.				
	It was resolved that the contributions during the year be allocated to members on the basis of the schedule provided by the principal Fund employer.				
	The trustee has ensured that any rollover made to the Fund, meets the requirements of the Fund's deed and does not breach the superannuation laws in relation to:				
	 making rollover between Funds; and, breaching the Fund or the member investment strategy. 				
	The trustee has reviewed the rollover and received advice that the rollover is in accordance with the Trust Deed and the rules of the Fund and the superannuation laws. As such the trustee has resolved to accept the rollover on behalf of the member.				
	The trustee has ensured that any payment of benefits made from the Fund, meets the requirements of the Fund's deed and does not breach the superannuation laws in relation to:				
	 making payments to members; and, breaching the Fund or the member investment strategy. 				
	The trustee has reviewed the payment of the benefit and received advice that				
	the transfer is in accordance with the Deed and the superannuation laws. As				
	such the trustee has resolved to allow the payment of the benefits on behalf of				
	the member.				
	All resolutions for this meeting were made in accordance with the SISA and Regulations.				
	There being no further business the meeting then closed.				
	Signed as a true record —				

CLOSURE:

TRUSTEE STATUS:

CONTRIBUTIONS RECEIVED:

ACCEPTANCE OF ROLLOVERS:

PAYMENT OF BENEFITS:

Beverley Joy Coles

Chairperson

Compilation Report

SA

We have compiled the accompanying special purpose financial statements of the Coles Choice Meats Pty Ltd Superannuation Fund which comprise the statement of financial position as at 30 June 2022 the operating statement for the year then ended, a summary of significant accounting policies and other explanatory notes. The specific purpose for which the special purpose financial statements

have been prepared is set out in Note 1 to the financial statements.

The Responsibility of the Trustee

The Trustee of Coles Choice Meats Pty Ltd Superannuation Fund are solely responsible for the information contained in the special purpose financial statements, the reliability, accuracy and completeness of the information and for the determination that the financial

reporting framework used is appropriate to meet their needs and for the purpose that the financial statements were prepared.

Our Responsibility

On the basis of information provided by the Trustee, we have compiled the accompanying special purpose financial statements in accordance with the financial reporting framework as described in Note 1 to the financial statements and APES 315: Compilation of

Financial Information.

We have applied our expertise in accounting and financial reporting to compile these financial statements in accordance with the financial reporting framework described in Note 1 to the financial statements. We have complied with the relevant ethical requirements

of APES 110: Code of Ethics for Professional Accountants.

Assurance Disclaimer

Since a compilation engagement is not an assurance engagement, we are not required to verify the reliability, accuracy or completeness of the information provided to us by management to compile these financial statements. Accordingly, we do not express

an audit opinion or a review conclusion on these financial statements.

The special purpose financial statements were compiled exclusively for the benefit of the directors of the trustee company who are responsible for the reliability, accuracy and completeness of the information used to compile them. We do not accept responsibility for

the contents of the special purpose financial statements.

Simon Langston

of

64 French Street, Netherby, South Australia 5062

Signed:

Dated: 08/11/2022

Self-managed superannuation fund annual return 2022

To complete this annual return

this	ly self-managed superannuation funds (SMSFs) can complete s annual return. All other funds must complete the <i>Fund ome tax return 2022</i> (NAT 71287).		se BL	early, using a BLACK pen only. OCK LETTERS and print one character per b	OX.
•	The Self-managed superannuation fund annual return instructions 2022 (NAT 71606) (the instructions) can assist you to complete this annual return. The SMSF annual return cannot be used to notify us of a change in fund membership. You must update fund details via ABR.gov.au or complete the Change of details for superannuation entities form (NAT 3036).	_	Aus GPC [inse of ye For C	in ALL applicable boxes. In ALL applicable	
S	ection A: Fund information			To assist processing, write the fund's TF	N at
1	Tax file number (TFN)			the top of pages 3, 5, 7, 9 and 11.	
	The ATO is authorised by law to request your TFN. You are the chance of delay or error in processing your annual retu				ncrease
2	Name of self-managed superannuation fund (SMSF	=)			
3	Australian business number (ABN) (if applicable)				
4	Current postal address				
Sub	ourb/town			State/territory Postco	de
5	Annual return status Is this an amendment to the SMSF's 2022 return?	A	No	Yes	
	Is this the first required return for a newly registered SMSF?	В	No	Yes	

Who should complete this annual return?

6 SMSF auditor Auditor's name Title: Mr Mrs Miss Ms Other Family name First given name Other given names SMSF Auditor Number Auditor's phone number Postal address Suburb/town State/territory Postcode Date audit was completed A

Was Part A of the audit report qualified?

Was Part B of the audit report qualified?

C No Yes

If Part B of the audit report was qualified, have the reported issues been rectified?

D No Yes

7 Electronic funds transfer (EFT)

We need your self-managed super fund's financial institution details to pay any super payments and tax refunds owing to you.

A Fund's financial institution account details

This account is used for super contributions and rollovers. Do not provide a tax agent account here.

Fund BSB number Fund account number

Fund account name

I would like my tax refunds made to this account. Go to C.

B Financial institution account details for tax refunds

This account is used for tax refunds. You can provide a tax agent account here.

BSB number Account number

Account name

C Electronic service address alias

Provide the electronic service address alias (ESA) issued by your SMSF messaging provider. (For example, SMSFdataESAAlias). See instructions for more information.

Status of SMSF Australian superannuation fund A No Fund benefit structure Yes В Code Does the fund trust deed allow acceptance of C No Yes the Government's Super Co-contribution and Low Income Super Amounts? Was the fund wound up during the income year? Have all tax lodgment Month If yes, provide the date on which the fund was wound up and payment No Yes obligations been met? 10 Exempt current pension income Did the fund pay retirement phase superannuation income stream benefits to one or more members in the income year? To claim a tax exemption for current pension income, you must pay at least the minimum benefit payment under the law. Record exempt current pension income at Label A. No Go to Section B: Income. Yes Exempt current pension income amount A\$ Which method did you use to calculate your exempt current pension income? Segregated assets method **B** Unsegregated assets method C Was an actuarial certificate obtained? D Yes Did the fund have any other income that was assessable? E Yes Go to Section B: Income. Choosing 'No' means that you do not have any assessable income, including no-TFN quoted contributions. No Go to Section C: Deductions and non-deductible expenses. (Do **not** complete Section B: Income.) If you are entitled to claim any tax offsets, you can list

these at Section D: Income tax calculation statement.

Section B: Income

Do not complete this section if all superannuation interests in the SMSF were supporting superannuation income streams in the retirement phase for the entire year, there was no other income that was assessable, and you have not realised a deferred notional gain. If you are entitled to claim any tax offsets, you can record these at Section D: Income tax calculation statement. If the total capital loss or total capital gain is greater than 11 Income \$10,000 or you elected to use the transitional CGT relief in Did you have a capital gains tax G No Yes 2017 and the deferred notional gain has been realised, (CGT) event during the year? complete and attach a Capital gains tax (CGT) schedule 2022. Code Have you applied an M No exemption or rollover? Net capital gain A\$ Gross rent and other leasing and hiring income Gross interest Forestry managed investment **X**\$ scheme income Gross foreign income Loss D1 \$ Net foreign income D\$ Australian franking credits from a New Zealand company E\$ Number Transfers from F\$ foreign funds Gross payments where **H** \$ ABN not quoted Loss Calculation of assessable contributions Gross distribution 1\$ Assessable employer contributions from partnerships **R1**\$ Unfranked dividend J \$ amount plus Assessable personal contributions *Franked dividend **R2** \$ **K** \$ amount plus **No-TFN-quoted contributions *Dividend franking L\$ credit **R3** \$ Code *Gross trust (an amount must be included even if it is zero) M \$ distributions Transfer of liability to life insurance less company or PST Assessable contributions **R6**\$ **R**\$ (R1 plus R2 plus R3 less R6) Calculation of non-arm's length income Code 'Net non-arm's length private company dividends **S**\$ *Other income **U1** \$ 'Assessable income plus *Net non-arm's length trust distributions due to changed tax status of fund **U2** \$ Net non-arm's plus *Net other non-arm's length income length income U\$ (subject to 45% tax rate) (**U1** plus **U2** plus **U3**) U3 \$ Loss #This is a mandatory **GROSS INCOME** label. (Sum of labels A to U) *If an amount is Exempt current pension income Y\$ entered at this label, check the instructions Loss

to ensure the correct

tax treatment has been applied.

TOTAL ASSESSABLE

INCOME (W less Y)

Section C: Deductions and non-deductible expenses

12 Deductions and non-deductible expenses

Under 'Deductions' list all expenses and allowances you are entitled to claim a deduction for. Under 'Non-deductible expenses', list all other expenses or normally allowable deductions that you cannot claim as a deduction (for example, all expenses related to exempt current pension income should be recorded in the 'Non-deductible expenses' column).

	DEDUCTIONS	NON-DEDUCTIBL	LE EXPENSES
Interest expenses within Australia	A1 \$	A2 \$	
Interest expenses overseas	B1 \$	B2 \$	
Capital works expenditure	рιφ	D2 \$	
Decline in value of depreciating assets		E2 \$	
Insurance premiums – members	F1 \$	F2 \$	
SMSF auditor fee	H1 \$	H2 \$	
Investment expenses	I1 \$	12 \$	
Management and administration expenses	J1 \$	J2 \$	
Forestry managed investment scheme expense	U1 \$	U2\$	Code
Other amounts	L1 \$	L2 \$	
Tax losses deducted	M1 \$		

TOTAL DEDUCTIONS

N \$

(Total A1 to M1)

TOTAL NON-DEDUCTIBLE EXPENSES

Y \$

(Total A2 to L2)

*TAXABLE INCOME OR LOSS LO

0\$

*This is a mandatory label.

(TOTAL ASSESSABLE INCOME less TOTAL DEDUCTIONS) TOTAL SMSF EXPENSES **Z** \$

(N plus Y)

Section D: Income tax calculation statement

#Important:

Section B label R3, Section C label O and Section D labels A,T1, J, T5 and I are mandatory. If you leave these labels blank, you will have specified a zero amount.

13 Calculation statement

Please refer to the Self-managed superannuation fund annual return instructions 2022 on how to complete the calculation statement. *Taxable income **A**\$

(an amount must be included even if it is zero)

*Tax on taxable **T1** \$

(an amount must be included even if it is zero)

#Tax on no-TFN-quoted **J** (contributions

(an amount must be included even if it is zero)

Gross tax B \$

(T1 plus J)

Foreign income tax offset

C1\$

Rebates and tax offsets Non-refundable non-carry forward tax offsets

C2\$

(C1 plus C2)

SUBTOTAL 1

T2 \$

C\$

(B less C - cannot be less than zero)

Early stage venture capital limited partnership tax offset

D1\$

Early stage venture capital limited partnership tax offset carried forward from previous year

D2\$

Early stage investor tax offset

D3\$

Early stage investor tax offset carried forward from previous year

D4\$

Non-refundable carry forward tax offsets

D\$

(D1 plus D2 plus D3 plus D4)

SUBTOTAL 2

T3 \$

(T2 less D - cannot be less than zero)

Complying fund's franking credits tax offset

E1\$

No-TFN tax offset

E2\$

National rental affordability scheme tax offset

E3\$

Exploration credit tax offset

Refundable tax offsets

E4\$

(E1 plus E2 plus E3 plus E4)

*TAX PAYABLE **T5** \$

(T3 less E - cannot be less than zero)

Section 102AAM interest charge

G\$

E\$

Credit for interest on early payments amount of interest

H1\$

Credit for tax withheld – foreign resident withholding (excluding capital gains)

H2\$

Credit for tax withheld – where ABN or TFN not quoted (non-individual)

H3\$

Credit for TFN amounts withheld from payments from closely held trusts

H5\$

Credit for interest on no-TFN tax offset

H6\$

Credit for foreign resident capital gains withholding amounts

H8\$

Eligible credits

H\$

(H1 plus H2 plus H3 plus H5 plus H6 plus H8)

*Tax offset refunds

(Remainder of refundable tax offsets)

1\$

(unused amount from label **E** – an amount must be included even if it is zero)

PAYG instalments raised

K\$

Supervisory levy

Supervisory levy adjustment for wound up funds

Supervisory levy adjustment for new funds

N \$

AMOUNT DUE OR REFUNDABLE

S\$

A positive amount at **S** is what you owe, while a negative amount is refundable to you.

(T5 plus G less H less I less K plus L less M plus N)

*This is a mandatory label.

Section E: Losses

14 Losses

If total loss is greater than \$100,000, complete and attach a Losses schedule 2022.

Tax losses carried forward U \$ to later income years

Net capital losses carried **V** \$ forward to later income years

Section F: Member information **MEMBER 1** Mrs Other Title: Mr Miss Ms Family name First given name Other given names Day Month Member's TFN Date of birth See the Privacy note in the Declaration. OPENING ACCOUNT BALANCE \$ Contributions Proceeds from primary residence disposal Refer to instructions for completing these labels. **H**\$ Employer contributions Month **A**\$ H1 Receipt date ABN of principal employer Assessable foreign superannuation fund amount 1\$ Personal contributions Non-assessable foreign superannuation fund amount **B**\$ J \$ CGT small business retirement exemption Transfer from reserve: assessable amount **C**\$ **K**\$ CGT small business 15-year exemption amount Transfer from reserve: non-assessable amount L\$ Personal injury election Contributions from non-complying funds and previously non-complying funds **E**\$ Spouse and child contributions Any other contributions **F**\$ (including Super Co-contributions Other third party contributions and Low Income Super Amounts) **G**\$ **M** \$ TOTAL CONTRIBUTIONS N \$ (Sum of labels A to M) Allocated earnings or losses Loss Other transactions 0\$ Inward rollovers and transfers Accumulation phase account balance **P**\$ **S1**\$ Outward rollovers and transfers Retirement phase account balance **Q** \$ - Non CDBİS Lump Sum payments Code **S2**\$ R1 \$ Retirement phase account balance - CDBIS Income stream payments Code **S3**\$ **R2** \$ TRIS Count CLOSING ACCOUNT BALANCE

Accumulation phase value X1 \$

Retirement phase value X2 \$

Outstanding limited recourse borrowing arrangement amount

(S1 plus S2 plus S3)

Title: Mr Mrs Miss Ms Other Family name First given name Other given names Day Month Member's TFN Date of birth See the Privacy note in the Declaration. OPENING ACCOUNT BALANCE \$ Contributions Proceeds from primary residence disposal Refer to instructions for completing these labels. **H**\$ Employer contributions **A**\$ H1 Receipt date ABN of principal employer Assessable foreign superannuation fund amount Personal contributions Non-assessable foreign superannuation fund amount **B**\$ J \$ CGT small business retirement exemption Transfer from reserve: assessable amount **C**\$ **K**\$ CGT small business 15-year exemption amount Transfer from reserve: non-assessable amount **D** \$ L \$ Personal injury election Contributions from non-complying funds and previously non-complying funds **E**\$ **T**\$ Spouse and child contributions **F**\$ Any other contributions (including Super Co-contributions Other third party contributions and Low Income Super Amounts) **G**\$ **M** \$ TOTAL CONTRIBUTIONS N \$ (Sum of labels A to M) Allocated earnings or losses Loss Other transactions 0\$ Inward rollovers and transfers Accumulation phase account balance **P**\$ **S1**\$ Outward rollovers and transfers Retirement phase account balance **Q** \$ - Non CDBİS Lump Sum payments Code **S2**\$ R1 \$ Retirement phase account balance - CDBIS Income stream payments Code **S3**\$ **R2** \$ TRIS Count CLOSING ACCOUNT BALANCE \$\$ (S1 plus S2 plus S3) Accumulation phase value X1 \$ Retirement phase value X2 \$ Outstanding limited recourse borrowing arrangement amount

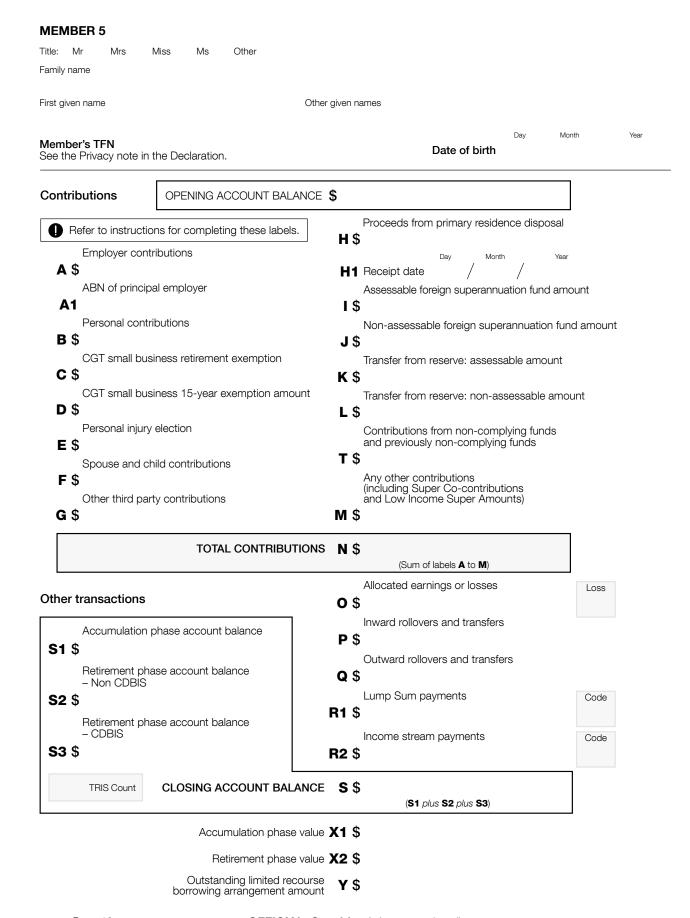
MEMBER 2

MEMBER 3 Mrs Miss Other Title: Mr Ms Family name First given name Other given names Day Month Member's TFN Date of birth See the Privacy note in the Declaration. OPENING ACCOUNT BALANCE \$ Contributions Proceeds from primary residence disposal Refer to instructions for completing these labels. **H**\$ Employer contributions **A**\$ H1 Receipt date ABN of principal employer Assessable foreign superannuation fund amount 1\$ Personal contributions Non-assessable foreign superannuation fund amount **B**\$ J \$ CGT small business retirement exemption Transfer from reserve: assessable amount **C**\$ **K**\$ CGT small business 15-year exemption amount Transfer from reserve: non-assessable amount L\$ Personal injury election Contributions from non-complying funds and previously non-complying funds **E**\$ Spouse and child contributions Any other contributions **F**\$ (including Super Co-contributions Other third party contributions and Low Income Super Amounts) **G**\$ **M** \$ TOTAL CONTRIBUTIONS N \$ (Sum of labels A to M) Allocated earnings or losses Loss Other transactions 0\$ Inward rollovers and transfers Accumulation phase account balance **P**\$ **S1**\$ Outward rollovers and transfers Retirement phase account balance **Q** \$ - Non CDBİS Lump Sum payments Code **S2**\$ R1 \$ Retirement phase account balance CDBIS Income stream payments Code **S3**\$ **R2** \$ TRIS Count CLOSING ACCOUNT BALANCE **S**\$ (S1 plus S2 plus S3) Accumulation phase value X1 \$ Retirement phase value X2 \$ Outstanding limited recourse

borrowing arrangement amount

Title: Mr Mrs Miss Ms Other Family name First given name Other given names Day Month Member's TFN Date of birth See the Privacy note in the Declaration. OPENING ACCOUNT BALANCE \$ Contributions Proceeds from primary residence disposal Refer to instructions for completing these labels. **H**\$ Employer contributions **A**\$ H1 Receipt date ABN of principal employer Assessable foreign superannuation fund amount Personal contributions Non-assessable foreign superannuation fund amount **B**\$ J \$ CGT small business retirement exemption Transfer from reserve: assessable amount **C**\$ **K**\$ CGT small business 15-year exemption amount Transfer from reserve: non-assessable amount **D** \$ L \$ Personal injury election Contributions from non-complying funds and previously non-complying funds **E**\$ **T**\$ Spouse and child contributions **F**\$ Any other contributions (including Super Co-contributions Other third party contributions and Low Income Super Amounts) **G**\$ **M** \$ TOTAL CONTRIBUTIONS N \$ (Sum of labels A to M) Allocated earnings or losses Loss Other transactions 0\$ Inward rollovers and transfers Accumulation phase account balance **P**\$ **S1**\$ Outward rollovers and transfers Retirement phase account balance **Q** \$ - Non CDBİS Lump Sum payments Code **S2**\$ R1 \$ Retirement phase account balance - CDBIS Income stream payments Code **S3**\$ **R2** \$ TRIS Count CLOSING ACCOUNT BALANCE \$\$ (S1 plus S2 plus S3) Accumulation phase value X1 \$ Retirement phase value X2 \$ Outstanding limited recourse borrowing arrangement amount

MEMBER 4



Title: Mr Mrs Miss Ms Other Family name First given name Other given names Day Month Member's TFN Date of birth See the Privacy note in the Declaration. OPENING ACCOUNT BALANCE \$ Contributions Proceeds from primary residence disposal Refer to instructions for completing these labels. **H**\$ Employer contributions **A**\$ H1 Receipt date ABN of principal employer Assessable foreign superannuation fund amount Personal contributions Non-assessable foreign superannuation fund amount **B**\$ J \$ CGT small business retirement exemption Transfer from reserve: assessable amount **C**\$ **K**\$ CGT small business 15-year exemption amount Transfer from reserve: non-assessable amount **D** \$ L \$ Personal injury election Contributions from non-complying funds and previously non-complying funds **E**\$ **T**\$ Spouse and child contributions **F**\$ Any other contributions (including Super Co-contributions Other third party contributions and Low Income Super Amounts) **G**\$ **M** \$ TOTAL CONTRIBUTIONS N \$ (Sum of labels A to M) Allocated earnings or losses Loss Other transactions 0\$ Inward rollovers and transfers Accumulation phase account balance **P**\$ **S1**\$ Outward rollovers and transfers Retirement phase account balance **Q** \$ - Non CDBİS Lump Sum payments Code **S2**\$ R1 \$ Retirement phase account balance - CDBIS Income stream payments Code **S3**\$ **R2** \$ TRIS Count CLOSING ACCOUNT BALANCE \$\$ (S1 plus S2 plus S3) Accumulation phase value X1 \$ Retirement phase value X2 \$ Outstanding limited recourse borrowing arrangement amount

MEMBER 6

Section G: Supplementary member information

IEMBER 7 tle: Mr Mrs Miss Ms Other amily name	Accol stat	
st given name	Other given names	
ember's TFN Date of bigger the Privacy note in the Declaration.	irth If deceased, date Month Year Day Month /	of death Year
ontributions OPENING ACCOUNT BA	ALANCE \$	
Refer to instructions for completing these labels. Employer contributions	Proceeds from primary residence dispose H \$ Day Month Y	il ear
A \$ ABN of principal employer A1	H1 Receipt date / / Assessable foreign superannuation fund a	mount
Personal contributions B \$ CGT small business retirement exemption	Non-assessable foreign superannuation f	und amount
CGT small business 15-year exemption amount	Transfer from reserve: assessable amoun K \$ Transfer from reserve: non-assessable an	
D \$ Personal injury election E \$	Contributions from non-complying funds and previously non-complying funds	
Spouse and child contributions F \$ Other third party contributions G \$	T \$ Any other contributions (including Super Co-contributions and Low Income Super M \$	Amounts)
TOTAL CONTRIB	UTIONS N \$	
ther transactions	Allocated earnings or losses • \$	Loss
Accumulation phase account balance	Inward rollovers and transfers P \$	
Retirement phase account balance - Non CDBIS	Outward rollovers and transfers	
Retirement phase account balance – CDBIS	Lump Sum payments R1 \$ Income stream payments	Code
S3 \$	R2 \$	
TRIS Count CLOSING ACCOUNT BA	ALANCE \$ \$ (S1 plus S2 plus S3)	
Accumulation pha	se value X1 \$	

Outstanding limited recourse borrowing arrangement amount ${\bf Y}\ {\bf \$}$

MEMBER 8 Code Account Other Title: Mr Mrs Miss Ms status Family name First given name Other given names Member's TFN Date of birth If deceased, date of death See the Privacy note in the Declaration. Month Day Month Contributions OPENING ACCOUNT BALANCE \$ Proceeds from primary residence disposal Refer to instructions for completing these labels. **H**\$ Employer contributions **A** \$ H1 Receipt date ABN of principal employer Assessable foreign superannuation fund amount 1\$ Personal contributions Non-assessable foreign superannuation fund amount **B**\$ J\$ CGT small business retirement exemption Transfer from reserve: assessable amount **C**\$ **K**\$ CGT small business 15-year exemption amount Transfer from reserve: non-assessable amount **D** \$ L\$ Personal injury election Contributions from non-complying funds E\$ and previously non-complying funds Spouse and child contributions **T**\$ **F**\$ Any other contributions (including Super Co-contributions and Low Income Super Amounts) Other third party contributions **M**\$ **G**\$ TOTAL CONTRIBUTIONS N \$ (Sum of labels A to M) Allocated earnings or losses Loss Other transactions 0\$ Inward rollovers and transfers Accumulation phase account balance **S1**\$ Outward rollovers and transfers Retirement phase account balance **Q**\$ - Non CDBİS Lump Sum payments Code **S2** \$ R1 \$ Retirement phase account balance - CDBIS Income stream payments Code **S3**\$ **R2** \$ TRIS Count CLOSING ACCOUNT BALANCE \$\$ (S1 plus S2 plus S3) Accumulation phase value X1 \$

OFFICIAL: Sensitive (when completed)

Retirement phase value X2 \$

Outstanding limited recourse borrowing arrangement amount

MEMBER 9 Code Account Mrs Miss Other Title: Mr Ms status Family name First given name Other given names Member's TFN Date of birth If deceased, date of death See the Privacy note in the Declaration. Day Month Contributions OPENING ACCOUNT BALANCE \$ Proceeds from primary residence disposal Refer to instructions for completing these labels. **H**\$ Employer contributions **A** \$ **H1** Receipt date ABN of principal employer Assessable foreign superannuation fund amount 1\$ Personal contributions Non-assessable foreign superannuation fund amount **B**\$ J\$ CGT small business retirement exemption Transfer from reserve: assessable amount **C** \$ **K**\$ CGT small business 15-year exemption amount Transfer from reserve: non-assessable amount **D** \$ **L** \$ Personal injury election Contributions from non-complying funds E\$ and previously non-complying funds Spouse and child contributions **T** \$ **F**\$ Any other contributions (including Super Co-contributions and Low Income Super Amounts) Other third party contributions **M**\$ **G** \$ TOTAL CONTRIBUTIONS N \$ (Sum of labels A to M) Allocated earnings or losses Loss Other transactions 0\$ Inward rollovers and transfers Accumulation phase account balance **S1**\$ Outward rollovers and transfers Retirement phase account balance **Q**\$ - Non CDBİS Lump Sum payments Code **S2**\$ R1 \$ Retirement phase account balance - CDBIS Income stream payments Code **S3**\$ **R2** \$ TRIS Count CLOSING ACCOUNT BALANCE \$\$ (S1 plus S2 plus S3)

Accumulation phase value X1 \$

Retirement phase value X2 \$

Outstanding limited recourse borrowing arrangement amount **Y** \$

MEMBER 10 Code Account Other Title: Mr Mrs Miss Ms status Family name First given name Other given names Member's TFN Date of birth If deceased, date of death See the Privacy note in the Declaration. Month Day Month Contributions OPENING ACCOUNT BALANCE \$ Proceeds from primary residence disposal Refer to instructions for completing these labels. **H**\$ Employer contributions **A** \$ H1 Receipt date ABN of principal employer Assessable foreign superannuation fund amount 1\$ Personal contributions Non-assessable foreign superannuation fund amount **B**\$ J\$ CGT small business retirement exemption Transfer from reserve: assessable amount **C**\$ **K**\$ CGT small business 15-year exemption amount Transfer from reserve: non-assessable amount **D** \$ L\$ Personal injury election Contributions from non-complying funds E\$ and previously non-complying funds Spouse and child contributions **T**\$ **F**\$ Any other contributions (including Super Co-contributions and Low Income Super Amounts) Other third party contributions **M**\$ **G**\$ TOTAL CONTRIBUTIONS N \$ (Sum of labels A to M) Allocated earnings or losses Loss Other transactions 0\$ Inward rollovers and transfers Accumulation phase account balance **S1**\$ Outward rollovers and transfers Retirement phase account balance **Q**\$ - Non CDBİS Lump Sum payments Code **S2** \$ R1 \$ Retirement phase account balance - CDBIS Income stream payments Code **S3**\$ **R2** \$ TRIS Count CLOSING ACCOUNT BALANCE \$\$ (S1 plus S2 plus S3) Accumulation phase value X1 \$

Retirement phase value X2 \$

Outstanding limited recourse borrowing arrangement amount

MEMBER 11 Code Account Miss Other Title: Mr Mrs Ms status Family name First given name Other given names Member's TFN If deceased, date of death Date of birth See the Privacy note in the Declaration. Day Month Contributions OPENING ACCOUNT BALANCE \$ Proceeds from primary residence disposal Refer to instructions for completing these labels. **H**\$ Employer contributions **A** \$ **H1** Receipt date ABN of principal employer Assessable foreign superannuation fund amount 1\$ Personal contributions Non-assessable foreign superannuation fund amount **B**\$ J\$ CGT small business retirement exemption Transfer from reserve: assessable amount **C** \$ **K**\$ CGT small business 15-year exemption amount Transfer from reserve: non-assessable amount **D** \$ **L** \$ Personal injury election Contributions from non-complying funds E\$ and previously non-complying funds Spouse and child contributions **T** \$ **F**\$ Any other contributions (including Super Co-contributions and Low Income Super Amounts) Other third party contributions **M**\$ **G** \$ TOTAL CONTRIBUTIONS N \$ (Sum of labels A to M) Allocated earnings or losses Loss Other transactions 0\$ Inward rollovers and transfers Accumulation phase account balance **S1**\$ Outward rollovers and transfers Retirement phase account balance **Q**\$ - Non CDBİS Lump Sum payments Code **S2**\$ R1 \$ Retirement phase account balance - CDBIS Income stream payments Code **S3**\$ **R2** \$ TRIS Count CLOSING ACCOUNT BALANCE \$\$

Accumulation phase value X1 \$

Retirement phase value X2 \$

Outstanding limited recourse borrowing arrangement amount **Y** \$

(S1 plus S2 plus S3)

MEMBER 12 Code Account Title: Mr Mrs Miss Ms Other status Family name First given name Other given names Member's TFN Date of birth If deceased, date of death See the Privacy note in the Declaration. Day Month Contributions OPENING ACCOUNT BALANCE \$ Proceeds from primary residence disposal Refer to instructions for completing these labels. **H**\$ Employer contributions **A** \$ **H1** Receipt date ABN of principal employer Assessable foreign superannuation fund amount 1\$ Personal contributions Non-assessable foreign superannuation fund amount **B**\$ J\$ CGT small business retirement exemption Transfer from reserve: assessable amount **C**\$ **K**\$ CGT small business 15-year exemption amount Transfer from reserve: non-assessable amount **D** \$ L\$ Personal injury election Contributions from non-complying funds E\$ and previously non-complying funds Spouse and child contributions **T** \$ **F**\$ Any other contributions (including Super Co-contributions and Low Income Super Amounts) Other third party contributions **M**\$ **G** \$ TOTAL CONTRIBUTIONS N \$ (Sum of labels A to M) Allocated earnings or losses Loss Other transactions 0\$ Inward rollovers and transfers Accumulation phase account balance **S1**\$ Outward rollovers and transfers Retirement phase account balance **Q**\$ - Non CDBİS Lump Sum payments Code **S2**\$ R1 \$ Retirement phase account balance - CDBIS Income stream payments Code **S3**\$ **R2** \$ CLOSING ACCOUNT BALANCE \$ \$ TRIS Count (S1 plus S2 plus S3) Accumulation phase value X1 \$

Retirement phase value X2 \$

Outstanding limited recourse borrowing arrangement amount

Section H: Assets and liabilities 15 ASSETS Listed trusts A \$ 15a Australian managed investments Unlisted trusts **B** \$ Insurance policy C\$ Other managed investments **D** \$ 15b Australian direct investments Cash and term deposits **E**\$ Limited recourse borrowing arrangements Debt securities **F**\$ Australian residential real property Loans G\$ **J1**\$ Australian non-residential real property Listed shares **H** \$ **J2**\$ Unlisted shares | | \$ Overseas real property **J3**\$ Limited recourse J \$ borrowing arrangements Australian shares **J4**\$ Non-residential **K**\$ real property Overseas shares Residential **J5**\$ real property Collectables and personal use assets **M** \$ Other **J6**\$ Other assets **O** \$ Property count **J7** Crypto-Currency N \$ 15c Other investments 15d Overseas direct investments Overseas shares **P**\$ Overseas non-residential real property Q \$ Overseas residential real property **R** \$ Overseas managed investments **\$**\$ Other overseas assets **T** \$ TOTAL AUSTRALIAN AND OVERSEAS ASSETS U\$ (Sum of labels A to T) 15e In-house assets Did the fund have a loan to, lease to A No \$ Yes or investment in, related parties (known as in-house assets)

at the end of the income year?

15f Limited recourse borrowing arrangements

If the fund had an LRBA were the LRBA borrowings from a licensed

A No Yes financial institution?

Did the members or related parties of the fund use personal guarantees or other security for the LRBA?

B No Yes

16 LIABILITIES

Borrowings for limited recourse borrowing arrangements

V1 \$

Permissible temporary borrowings

V2\$

Other borrowings

V3\$ **V** \$ Borrowings

> Total member closing account balances **W** \$

(total of all CLOSING ACCOUNT BALANCEs from Sections F and G)

Reserve accounts

Other liabilities

TOTAL LIABILITIES Z \$

Section I: Taxation of financial arrangements

17 Taxation of financial arrangements (TOFA)

Total TOFA gains **H** \$

Total TOFA losses | \$

Section J: Other information

Family trust election status

If the trust or fund has made, or is making, a family trust election, write the four-digit income year specified of the election (for example, for the 2021–22 income year, write 2022).

If revoking or varying a family trust election, print ${\bf R}$ for revoke or print ${\bf V}$ for variation, and complete and attach the Family trust election, revocation or variation 2022.

Interposed entity election status

If the trust or fund has an existing election, write the earliest income year specified. If the trust or fund is making one or more elections this year, write the earliest income year being specified and complete an Interposed entity election or revocation 2022 for each election.

> If revoking an interposed entity election, print R, and complete and attach the Interposed entity election or revocation 2022.

OFFICIAL: Sensitive (when completed)

Section I	< :	Dec	larations
-----------	---------------	-----	-----------

Penalties may be imposed for false or misleading information in addition to penalties relating to any tax shortfalls.

Important

Before making this declaration check to ensure that all income has been disclosed and the annual return, all attached schedules and any additional documents are true and correct in every detail. If you leave labels blank, you will have specified a zero amount or the label was not applicable to you. If you are in doubt about any aspect of the annual return, place all the facts before the ATO.

The ATO is authorised by the Taxation Administration Act 1953 to request the provision of tax file numbers (TFNs). We will use the TFN to identify the entity in our records. It is not an offence not to provide the TFN. However if you do not provide the TFN, the processing of this form may be delayed.

Taxation law authorises the ATO to collect information and disclose it to other government agencies. For information about your privacy go to ato.gov.au/privacy

TRUSTEE'S OR DIRECTOR'S DECLARATION:

I declare that, the current trustees and directors have authorised this annual return and it is documented as such in the SMSF's records. I have received a copy of the audit report and are aware of any matters raised therein. The information on this annual return, including any attached schedules and additional documentation is true and correct.

Authorised trustee's, dire	ctor's or public officer's signature			
		Day Day	Month /	Year
Preferred trustee or	director contact details:			
Title: Mr Mrs M Family name	fliss Ms Other			
First given name	Other given names			
Phone number Email address				
Non-individual trustee na	me (if applicable)			
ABN of non-individual tru	istee			
	Time taken to prepare and complete this annual return	Hrs		
	of Taxation, as Registrar of the Australian Business Register, may u al return to maintain the integrity of the register. For further informa			s which you
provided by the trustees	ARATION: naged superannuation fund annual return 2022 has been prepared that the trustees have given me a declaration stating that the interest have authorized me to lodge this annual return.			

correct, and that the trustees have authorised me to lodge this annual return.

Tax agent's signature

Tax agont 3 signature										
					Date	Day	/	Month	/	Year
Tax agent's contac	t details	S								
Title: Mr Mrs	Miss	Ms	Other							
Family name										
First given name				Other given names						
Tax agent's practice										
Tax agent's phone num	nber			Reference number		Tax age	ent nu	ımber		



For the year ended 30 June 2022



(1,627.61)

2022 (10,771.00)Benefits accrued as a result of operations Less Realised Accounting Capital Gains 16,382.00 Accounting Trust Distributions 1,218.00 Tax Adjustment - Capital Works Expenditure (D1) 70.00 17,670.00 Add Decrease in MV of investments 72,825.00 Franking Credits 12,245.00 Foreign Credits 10.00 **Net Capital Gains** 15,986.00 **Taxable Trust Distributions** 586.00 Distributed Foreign income 90.00 101,742.00 SMSF Annual Return Rounding (3.00)**Taxable Income or Loss** 73,298.00 Income Tax on Taxable Income or Loss 10,994.70 Less Franking Credits 12,244.80 Foreign Credits 10.01 **CURRENT TAX OR REFUND** (1,260.11)Supervisory Levy 259.00 Income Tax Instalments Paid (626.50)

AMOUNT DUE OR REFUNDABLE

^{*} Distribution tax components review process has not been completed for the financial year.

Coles Choice Meats Pty Ltd Superannuation Fund Investment Summary with Market Movement



As at 30 June 2022

nvestmen	t	Units	Market Price	Market Value	Average Cost	Accounting Cost	Overall	Unrealised Current Year	_ Realised Movemen
Cash/Bank	Accounts								
	ANZ V2 Plus #40437		4,424.590000	4,424.59	4,424.59	4,424.59			
				4,424.59		4,424.59			
Managed I	nvestments (Australian)								
MGOC.AX	Magellan Global Fund (open Class) (managed Fund)	6,837.00	2.320000	15,861.84	2.41	16,490.00	(628.16)	(3,008.28)	0.00
ETL5025AU	Watermark Absolute Return Fd - B Cl	9,000.00	1.059700	9,537.30	1.03	9,235.80	301.50	711.00	0.00
				25,399.14		25,725.80	(326.66)	(2,297.28)	0.00
Real Estate	e Properties (Australian - Non R	Residential)							
	Electrical Power Connection (Lots 550, 551 & 566 New Road, Spalding SA 5454		2,790.080000	2,790.08	2,790.08	2,790.08			
	Lots 550, 551, 556 New Road, Spalding SA 5454		120,001.760000	120,001.76	120,001.76	120,001.76			
				122,791.84		122,791.84			
Shares in I	Listed Companies (Australian)								
AMP.AX	AMP Limited	6,000.00	0.955000	5,730.00	2.17	13,013.52	(7,283.52)	(1,020.00)	0.00
ARG.AX	Argo Investments Limited	2,500.00	8.800000	22,000.00	8.96	22,395.36	(395.36)	(325.00)	0.00
ANZ.AX	Australia And New Zealand Banking Group Limited	3,691.00	22.030000	81,312.73	23.11	85,286.11	(3,973.38)	(22,523.62)	0.00
BHP.AX	BHP Group Limited	1,300.00	41.250000	53,625.00	23.79	30,927.92	22,697.08	(9,516.00)	0.00
CXM.AX	Centrex Limited	35,000.00	0.150000	5,250.00	0.13	4,660.00	590.00	590.00	0.00
COB.AX	Cobalt Blue Holdings Limited	80,000.00	0.620000	49,600.00	0.10	8,088.00	41,512.00	28,000.00	0.00
COD.AX	Coda Minerals Ltd	23,000.00	0.260000	5,980.00	0.88	20,200.00	(14,220.00)	(14,220.00)	0.00
CBA.AX	Commonwealth Bank Of Australia.	686.00	90.380000	62,000.68	65.68	45,053.24	16,947.44	(6,501.79)	0.00
EDV.AX	Endeavour Group Limited	1,500.00	7.570000	11,355.00	7.80	11,701.25	(346.25)	(346.25)	0.00
MGFO.AX	Magellan Global Fund.	2,559.00	0.004998	12.79	0.00	0.00	12.79	(58.86)	0.00
NAB.AX	National Australia Bank Limited	1,603.00	27.390000	43,906.17	25.64	41,093.03	2,813.14	1,793.25	0.00
NIC.AX	Nickel Industries Limited	10,000.00	0.975000	9,750.00	1.30	12,988.30	(3,238.30)	(3,238.30)	0.00
DRG.AX	Origin Energy Limited	853.00	5.730000	4,887.69	10.19	8,690.10	(3,802.41)	1,017.70	0.00
PDL.AX	Pendal Group Limited	3,000.00	4.420000	13,260.00	8.01	24,034.93	(10,774.93)	(7,974.93)	0.00
PBH.AX	Pointsbet Holdings Limited	2,500.00	2.680000	6,700.00	6.84	17,099.16	(10,399.16)	(10,399.16)	0.00
QBE.AX	QBE Insurance Group Limited	0.00	12.150000	0.00	0.00	0.00	0.00	(2,596.46)	5,219.48
STO.AX	Santos Limited	1,419.00	7.420000	10,528.98	8.03	11,393.20	(864.22)	468.27	0.00

11:31:29

29 08/11/2022

Investment Summary with Market Movement



Investme	nt	Units	Market	Market	Average	Accounting		Unrealised	Realised
			Price	Value	Cost	Cost	Overall	Current Year	Movement
S32.AX	South32 Limited	0.00	3.940000	0.00	0.00	0.00	0.00	(4,390.00)	5,599.20
STX.AX	Strike Energy Limited	20,000.00	0.255000	5,100.00	0.27	5,310.00	(210.00)	(1,300.00)	0.00
TRN.AX	Torrens Mining Limited	0.00	0.130000	0.00	0.00	0.00	0.00	(690.00)	2,780.00
WES.AX	Wesfarmers Limited	337.00	41.910000	14,123.67	29.56	9,960.76	4,162.91	(5,061.93)	0.00
WBC.AX	Westpac Banking Corporation	3,137.00	19.500000	61,171.50	24.04	75,418.23	(14,246.73)	(17,109.18)	0.00
WDS.AX	Woodside Energy Group Ltd	734.00	31.840000	23,370.56	32.17	23,614.08	(243.52)	(243.52)	0.00
WPL.AX	Woodside Petroleum Ltd	0.00	28.990000	0.00	0.00	0.00	0.00	5,545.24	0.00
				489,664.77		470,927.19	18,737.58	(70,100.54)	13,598.68
Stapled S	Securities								
SYD.AX	Sydney Airport	0.00	8.720000	0.00	0.00	0.00	0.00	775.47	2,782.94
				0.00		0.00	0.00	775.47	2,782.94
Units in L	isted Unit Trusts (Australian)								
MGF.AX	Magellan Global Fund.	2,559.00	1.340000	3,429.06	1.62	4,138.00	(708.94)	(1,202.73)	0.00
				3,429.06		4,138.00	(708.94)	(1,202.73)	0.00
				645,709.40		628,007.42	17,701.98	(72,825.08)	16,381.62

Coles Choice Meats Pty Ltd Superannuation Fund Investment Performance

LSA

As at 30 June 2022

Investme	nt	Opening Value	Purchases / Additions	Sales / Reductions	Closing Value	Realised Market Gain	Unrealised Market Gain	Net Income	Income and Market Gain	Return %
Bank Acco	ounts									
	ANZ V2 Plus #40437	16,505.50	0.00	0.00	4,424.59	0.00	0.00	3.20	3.20	0.02 %
		16,505.50	0.00	0.00	4,424.59	0.00	0.00	3.20	3.20	0.02 %
Managed I	nvestments (Australian)									
MGOC.AX	Magellan Global Fund (open Class) (managed Fund)	18,870.12	0.00	0.00	15,861.84	0.00	(3,008.28)	348.69	(2,659.59)	(14.09) %
ETL5025AU	Watermark Absolute Return Fd - B Cl	8,826.30	0.00	0.00	9,537.30	0.00	711.00	729.85	1,440.85	16.32 %
		27,696.42	0.00	0.00	25,399.14	0.00	(2,297.28)	1,078.54	(1,218.74)	(4.40) %
Real Estat	e Properties (Australian - No	on Residential)								
	Electrical Power Connection (Lots 550, 551 & 566 New Road, Spalding SA 5454	2,790.08	0.00	0.00	2,790.08	0.00	0.00	0.00	0.00	0.00 %
	Lots 550, 551, 556 New Road, Spalding SA 5454	120,001.76	0.00	0.00	120,001.76	0.00	0.00	2,842.04	2,842.04	2.37 %
		122,791.84	0.00	0.00	122,791.84	0.00	0.00	2,842.04	2,842.04	2.31 %
Shares in	Listed Companies (Australia	an)								
AMP.AX	AMP Limited	6,750.00	0.00	0.00	5,730.00	0.00	(1,020.00)	0.00	(1,020.00)	(15.11) %
ARG.AX	Argo Investments Limited	22,325.00	0.00	0.00	22,000.00	0.00	(325.00)	1,071.43	746.43	3.34 %
ANZ.AX	Australia And New Zealand Banking Group Limited	98,778.35	5,058.00	0.00	81,312.73	0.00	(22,523.62)	7,208.77	(15,314.85)	(14.75) %
BHP.AX	BHP Group Limited	63,141.00	0.00	0.00	53,625.00	0.00	(9,516.00)	18,854.88	9,338.88	14.79 %
CXM.AX	Centrex Limited	0.00	4,660.00	0.00	5,250.00	0.00	590.00	0.00	590.00	12.66 %
COB.AX	Cobalt Blue Holdings Limited	21,600.00	0.00	0.00	49,600.00	0.00	28,000.00	0.00	28,000.00	129.63 %
COD.AX	Coda Minerals Ltd	0.00	20,200.00	0.00	5,980.00	0.00	(14,220.00)	0.00	(14,220.00)	(70.40) %
CBA.AX	Commonwealth Bank Of Australia.	66,014.07	2,488.40	0.00	62,000.68	0.00	(6,501.79)	3,573.57	(2,928.22)	(4.27) %
EDV.AX	Endeavour Group Limited	0.00	11,701.25	0.00	11,355.00	0.00	(346.25)	0.00	(346.25)	(2.96) %

08/11/2022 11:31:30

Investment Performance



Investme	nt	Opening Value	Purchases / Additions	Sales / Reductions	Closing Value	Realised Market Gain	Unrealised Market Gain	Net Income	Income and Market Gain	Return %
MGFO.AX	Magellan Global Fund.	71.65	0.00	0.00	12.79	0.00	(58.86)	0.00	(58.86)	(82.15) %
NAB.AX	National Australia Bank Limited	40,142.82	1,970.10	0.00	43,906.17	0.00	1,793.25	2,810.22	4,603.47	10.93 %
NIC.AX	Nickel Industries Limited	0.00	12,988.30	0.00	9,750.00	0.00	(3,238.30)	0.00	(3,238.30)	(24.93) %
ORG.AX	Origin Energy Limited	3,702.71	167.28	0.00	4,887.69	0.00	1,017.70	165.96	1,183.66	30.59 %
PDL.AX	Pendal Group Limited	8,060.00	13,174.93	0.00	13,260.00	0.00	(7,974.93)	928.15	(7,046.78)	(33.18) %
PBH.AX	Pointsbet Holdings Limited	0.00	17,099.16	0.00	6,700.00	0.00	(10,399.16)	0.00	(10,399.16)	(60.82) %
QBE.AX	QBE Insurance Group Limited	16,185.00	0.00	13,588.54	0.00	5,219.48	(2,596.46)	0.00	2,623.02	101.02 %
STO.AX	Santos Limited	10,060.71	0.00	0.00	10,528.98	0.00	468.27	373.81	842.08	8.37 %
S32.AX	South32 Limited	14,650.00	0.00	10,260.00	0.00	5,599.20	(4,390.00)	0.00	1,209.20	27.54 %
STX.AX	Strike Energy Limited	6,400.00	0.00	0.00	5,100.00	0.00	(1,300.00)	0.00	(1,300.00)	(20.31) %
TRN.AX	Torrens Mining Limited	9,600.00	8,510.00	17,420.00	0.00	2,780.00	(690.00)	0.00	2,090.00	302.90 %
WES.AX	Wesfarmers Limited	19,266.60	581.00	662.00	14,123.67	0.00	(5,061.93)	797.43	(4,264.50)	(22.23) %
WBC.AX	Westpac Banking Corporation	56,782.00	21,498.68	0.00	61,171.50	0.00	(17,109.18)	4,551.41	(12,557.77)	(16.04) %
WDS.AX	Woodside Energy Group Ltd	0.00	23,614.08	0.00	23,370.56	0.00	(243.52)	0.00	(243.52)	(1.03) %
WPL.AX	Woodside Petroleum Ltd	11,105.00	0.00	16,650.24	0.00	0.00	5,545.24	1,337.09	6,882.33	(124.11) %
		474,634.91	143,711.18	58,580.78	489,664.77	13,598.68	(70,100.54)	41,672.72	(14,829.14)	(2.65) %
Stapled S	ecurities									
SYD.AX	Sydney Airport	11,064.69	0.00	11,840.16	0.00	2,782.94	775.47	0.00	3,558.41	(458.87) %
		11,064.69	0.00	11,840.16	0.00	2,782.94	775.47	0.00	3,558.41	(458.87) %
Units in Li	isted Unit Trusts (Australian)								
MGF.AX	Magellan Global Fund.	4,631.79	0.00	0.00	3,429.06	0.00	(1,202.73)	187.32	(1,015.41)	(21.92) %
		4,631.79	0.00	0.00	3,429.06	0.00	(1,202.73)	187.32	(1,015.41)	(21.92) %
		657,325.15	143,711.18	70,420.94	645,709.40	16,381.62	(72,825.08)	45,783.82	(10,659.64)	(1.46) %

Coles Choice Meats Pty Ltd Superannuation Fund Investment Income Report



Investmer	nt	Total Income	Franked	Unfranked	Interest/ Other	Franking Credits	Foreign Income	Foreign Credits * 1	ssessable Income (Excl. Capital Gains) * 2	Other TFN Deductions Credits	Distributed Capital Gains	Non- Assessable Payments
Bank Acc	ounts											
	ANZ V2 Plus #40437	3.20			3.20	0.00	0.00	0.00	3.20		0.00	0.00
		3.20			3.20	0.00	0.00	0.00	3.20		0.00	0.00
Managed	Investments (Australian)											
MGOC.AX	Magellan Global Fund (open Class) (managed Fund)	348.69	0.00	0.00		0.00	0.00	0.00	0.00	0.00	125.93	159.79
ETL5025AU	J Watermark Absolute Return Fd - B Cl	681.70	75.01	25.76	485.36	48.15	67.44	0.24	701.96	0.00	6.95	17.77
		1,030.39	75.01	25.76	485.36	48.15	67.44	0.24	701.96	0.00	132.88	177.56
Real Estat	te Properties (Australian - No	on Residential)										
	Lots 550, 551, 556 New Road, Spalding SA 5454	4,240.00							4,240.00			
		4,240.00							4,240.00			
Shares in	Listed Companies (Australia	an)										
ARG.AX	Argo Investments Limited	750.00	750.00	0.00		321.43			1,071.43	0.00		
ANZ.AX	Australia And New Zealand Banking Group Limited	5,046.14	5,046.14	0.00		2,162.63			7,208.77	0.00		
BHP.AX	BHP Group Limited	13,198.42	13,198.42	0.00		5,656.46			18,854.88	0.00		
CBA.AX	Commonwealth Bank Of Australia.	2,501.50	2,501.50	0.00		1,072.07			3,573.57	0.00		
NAB.AX	National Australia Bank Limited	1,967.15	1,967.15	0.00		843.07			2,810.22	0.00		
ORG.AX	Origin Energy Limited	165.96		165.96					165.96	0.00		
PDL.AX	Pendal Group Limited	890.00	89.00	801.00		38.15			928.15	0.00		
STO.AX	Santos Limited	276.75	226.48	50.27		97.06			373.81	0.00		
WES.AX	Wesfarmers Limited	558.20	558.20	0.00		239.23			797.43	0.00		
WBC.AX	Westpac Banking Corporation	3,185.99	3,185.99	0.00		1,365.42			4,551.41	0.00		
WPL.AX	Woodside Petroleum Ltd	935.96	935.96	0.00		401.13			1,337.09	0.00		
		29,476.07	28,458.84	1,017.23		12,196.65			41,672.72	0.00		
Units in L	isted Unit Trusts (Australian)										
MGF.AX	Magellan Global Fund.	187.32	0.00	0.00		0.00	22.38	9.77	32.15	0.00	136.39	39.46
		187.32	0.00	0.00		0.00	22.38	9.77	32.15	0.00	136.39	39.46

Investment Income Report





						(Eval Conital Other			Distributed	Non-	
	Total			Interest/	Franking	Foreign	Foreign	(Excl. Capital	TFN Deductions	Capital	Assessable
Investment	Income	Franked	Unfranked	Other	Credits	Income	Credits * 1	Gains) * 2		Gains	Payments
	34,936.98	28,533.85	1,042.99	488.56	12,244.80	89.82	10.01	46,650.03	0.00	269.27	217.02

Total Assessable Income	46,919.30
Net Capital Gain	269.27
Assessable Income (Excl. Capital Gains)	46,650.03

^{* 1} Includes foreign credits from foreign capital gains.

^{* 2} Assessable Income in the SMSF Annual Return will be different as capital gains and losses from disposals of assets have not been included. For a breakdown of Distributed Capital Gains and Non-Assessable Payments refer to Distributions Reconciliation Report.

Coles Choice Meats Pty Ltd Superannuation Fund Investment Total Return Report



Investmen	t	Units	Market Price	Market Value	Accounting Cost	Unrealised Gain/(Loss)	Gain/ (Loss)%	YTD Income* (Gross)	Income Since * Held (Gross)
Cash/Bank	Accounts								
	ANZ V2 Plus #40437		4,424.590000	4,424.59	4,424.59			3.20	116.0
			_	4,424.59	4,424.59			3.20	116.0
Managed I	nvestments (Australian)								
MGOC.AX	Magellan Global Fund (open Class) (managed Fund)	6,837.00	2.320000	15,861.84	16,490.00	(628.16)	(3.81) %	348.69	1,080.0
ETL5025AU	Watermark Absolute Return Fd - B Cl	9,000.00	1.059700	9,537.30	9,235.80	301.50	3.26 %	730.09	730.0
				25,399.14	25,725.80	(326.66)	(1.27) %	1,078.78	1,810.1
Real Estat	e Properties (Australian - No	on Residential)							
	Electrical Power Connection (Lots 550, 551 & 566 New Road, Spalding SA 5454		2,790.080000	2,790.08	2,790.08				
	Lots 550, 551, 556 New Road, Spalding SA 5454		120,001.760000	120,001.76	120,001.76			4,240.00	16,720.0
				122,791.84	122,791.84			4,240.00	16,720.0
Shares in	Listed Companies (Australia	an)							
AMP.AX	AMP Limited	6,000.00	0.955000	5,730.00	13,013.52	(7,283.52)	(55.97) %		1,317.9
ARG.AX	Argo Investments Limited	2,500.00	8.800000	22,000.00	22,395.36	(395.36)	(1.77) %	1,071.43	2,071.4
ANZ.AX	Australia And New Zealand Banking Group Limited	3,691.00	22.030000	81,312.73	85,286.11	(3,973.38)	(4.66) %	7,208.77	27,580.6
BHP.AX	BHP Group Limited	1,300.00	41.250000	53,625.00	30,927.92	22,697.08	73.39 %	18,854.88	32,445.6
CXM.AX	Centrex Limited	35,000.00	0.150000	5,250.00	4,660.00	590.00	12.66 %		
COB.AX	Cobalt Blue Holdings Limited	80,000.00	0.620000	49,600.00	8,088.00	41,512.00	513.25 %		
COD.AX	Coda Minerals Ltd	23,000.00	0.260000	5,980.00	20,200.00	(14,220.00)	(70.40) %		
CBA.AX	Commonwealth Bank Of Australia.	686.00	90.380000	62,000.68	45,053.24	16,947.44	37.62 %	3,573.57	14,746.5
EDV.AX	Endeavour Group Limited	1,500.00	7.570000	11,355.00	11,701.25	(346.25)	(2.96) %		
MGFO.AX	Magellan Global Fund.	2,559.00	0.004998	12.79	0.00	12.79	0.00 %		
NAB.AX	National Australia Bank Limited	1,603.00	27.390000	43,906.17	41,093.03	2,813.14	6.85 %	2,810.22	9,030.8
NIC.AX	Nickel Industries Limited	10,000.00	0.975000	9,750.00	12,988.30	(3,238.30)	(24.93) %		
ORG.AX	Origin Energy Limited	853.00	5.730000	4,887.69	8,690.10	(3,802.41)	(43.76) %	165.96	817.8

Coles Choice Meats Pty Ltd Superannuation Fund Investment Total Return Report



Investment	t	Units	Market Price	Market Value	Accounting Cost	Unrealised Gain/(Loss)	Gain/ (Loss)%	YTD Income* (Gross)	Income Since* Held (Gross)
PDL.AX	Pendal Group Limited	3,000.00	4.420000	13,260.00	24,034.93	(10,774.93)	(44.83) %	928.15	2,369.38
PBH.AX	Pointsbet Holdings Limited	2,500.00	2.680000	6,700.00	17,099.16	(10,399.16)	(60.82) %		
STO.AX	Santos Limited	1,419.00	7.420000	10,528.98	11,393.20	(864.22)	(7.59) %	373.81	1,281.91
STX.AX	Strike Energy Limited	20,000.00	0.255000	5,100.00	5,310.00	(210.00)	(3.95) %		
WES.AX	Wesfarmers Limited	337.00	41.910000	14,123.67	9,960.76	4,162.91	41.79 %	797.43	4,140.16
WBC.AX	Westpac Banking Corporation	3,137.00	19.500000	61,171.50	75,418.23	(14,246.73)	(18.89) %	4,551.41	15,200.61
WDS.AX	Woodside Energy Group Ltd	734.00	31.840000	23,370.56	23,614.08	(243.52)	(1.03) %		
				489,664.77	470,927.19	18,737.58	3.98 %	40,335.63	111,002.90
Units in Lis	sted Unit Trusts (Australian)							
MGF.AX	Magellan Global Fund.	2,559.00	1.340000	3,429.06	4,138.00	(708.94)	(17.13) %	197.09	290.75
				3,429.06	4,138.00	(708.94)	(17.13) %	197.09	290.75
			_	645,709.40	628,007.42	17,701.98	2.82 %	45,854.70	129,939.86

^{*} Gross income includes the cash component and credits

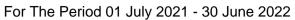
Realised Capital Gains Report

For The Period 01 July 2021 - 30 June 2022



Investment Accounting Treatment						Tax Treatment							
Purchase Contract Date	Disposal Contract Date	Units	Cost	Proceeds	Accounting Profit/(Loss)	Adjusted Cost Base	Reduced Cost Base	Indexed Cost Base	Indexed Gains	Discounted Gains (Gross)	Other Gains	Capita Loss	
Managed Inve	estments (Austi	ralian)											
ETL5025AU	J1 - Watermark	Absolute Returr	n Fd - B Cl										
		0.00	0.00	0.00	0.00	0.00	0.00	0.00	0.00	10.22	0.14	0.00	
		0.00	0.00	0.00	0.00	0.00	0.00	0.00	0.00	10.22	0.14	0.00	
MGOC.AX1	I - Magellan Glo	bal Fund (open	Class) (manage	ed Fund)									
		0.00	0.00	0.00	0.00	0.00	0.00	0.00	0.00	188.90	0.00	0.00	
		0.00	0.00	0.00	0.00	0.00	0.00	0.00	0.00	188.90	0.00	0.00	
		0.00	0.00	0.00	0.00	0.00	0.00	0.00	0.00	199.12	0.14	0.00	
Shares in List	ted Companies	(Australian)											
QBE.AX - C	QBE Insurance G	Group Limited											
18/09/2020	18/08/2021	1,500.00	13,588.54	18,808.02	5,219.48	13,588.54	13,588.54	0.00	0.00	0.00	5,219.48	0.00	
		1,500.00	13,588.54	18,808.02	5,219.48	13,588.54	13,588.54	0.00	0.00	0.00	5,219.48	0.00	
S32.AX - S	outh32 Limited												
30/10/2020	01/09/2021	5,000.00	10,260.00	15,859.20	5,599.20	10,260.00	10,260.00	0.00	0.00	0.00	5,599.20	0.00	
		5,000.00	10,260.00	15,859.20	5,599.20	10,260.00	10,260.00	0.00	0.00	0.00	5,599.20	0.00	
TRN.AX - T	orrens Mining L	imited											
19/01/2021	02/05/2022	40,000.00	17,420.00	20,200.00	2,780.00	8,910.00	8,910.00	0.00	0.00	0.00	0.00	(830.00)	
03/12/2021	02/05/2022	50,288.00	0.00	0.00	0.00	7,150.32	7,150.32	0.00	0.00	0.00	3,007.86	0.00	
03/12/2021	02/05/2022	9,712.00	0.00	0.00	0.00	1,359.68	1,359.68	0.00	0.00	0.00	602.14	0.00	
		100,000.00	17,420.00	20,200.00	2,780.00	17,420.00	17,420.00	0.00	0.00	0.00	3,610.00	(830.00)	
		106,500.00	41,268.54	54,867.22	13,598.68	41,268.54	41,268.54	0.00	0.00	0.00	14,428.68	(830.00)	

Realised Capital Gains Report





Investment		ounting Treatme		Tax Treatment								
Purchase Contract Date	Disposal Contract Date	Units	Cost	Proceeds	Accounting Profit/(Loss)	Adjusted Cost Base	Reduced Cost Base	Indexed Cost Base	Indexed Gains	Discounted Gains (Gross)	Other Gains	Capita Los
Stapled Secu	rities											
SYD.AX1 -	Sydney Airport											
26/10/2016	13/08/2021	1,600.00	10,422.00	12,243.31	1,821.31	10,489.54	10,489.54	0.00	0.00	1,753.77	0.00	0.0
25/08/2020	13/08/2021	311.00	1,418.16	2,379.79	961.63	1,431.29	1,431.29	0.00	0.00	0.00	948.50	0.0
		1,911.00	11,840.16	14,623.10	2,782.94	11,920.83	11,920.83	0.00	0.00	1,753.77	948.50	0.0
		1,911.00	11,840.16	14,623.10	2,782.94	11,920.83	11,920.83	0.00	0.00	1,753.77	948.50	0.0
Units in Liste	d Unit Trusts (A	ustralian)										
MGF.AX - N	Magellan Global F	und.										
		0.00	0.00	0.00	0.00	0.00	0.00	0.00	0.00	37.86	0.00	0.0
		0.00	0.00	0.00	0.00	0.00	0.00	0.00	0.00	166.73	0.00	0.0
		0.00	0.00	0.00	0.00	0.00	0.00	0.00	0.00	204.59	0.00	0.0
		0.00	0.00	0.00	0.00	0.00	0.00	0.00	0.00	204.59	0.00	0.0
		108,411.00	53,108.70	69,490.32	16,381.62	53,189.37	53,189.37	0.00	0.00	2,157.48	15,377.32	(830.00