Seaton SF Reports Index

Statement of Financial Position

Operating Statement

Notes to the Financial Statements

Trustees Declaration

Compilation Report

Members Statement

Trustee Minute / Resolution

Statement of Taxable Income

Investment Summary

Investment Income

Realised Capital Gains

SMSF Annual Return

Capital Gains Schedule

Losses Schedule

General Ledger - Audit View

Trial Balance

Seaton SF Statement of Financial Position

Not	e 2022	2021
	\$	\$
Assets		
Investments		
Managed Investments (Australian)	2 2,159,006.85	2,768,122.39
Total Investments	2,159,006.85	2,768,122.39
Other Assets		
Distributions Receivable	131,972.68	114,258.42
Cash at Bank	426,991.34	228,844.86
GST Refundable	1,356.34	594.81
Income Tax Refundable	8,389.13	1,982.10
Total Other Assets	568,709.49	345,680.19
Total Assets	2,727,716.34	3,113,802.58
Net assets available to pay benefits	2,727,716.34	3,113,802.58
Represented by:		
Liability for accrued benefits allocated to members' accounts 4, 4	5	
Seaton, Graeme Robert - Pension (Pension)	798,418.78	899,824.09
Seaton, Graeme Robert - Pension (Account Based Pension 2)	375,503.74	445,637.48
Seaton, Judith Anne - Pension (Pension)	817,677.21	917,089.09
Seaton, Judith Anne - Accumulation	356,902.57	397,704.97
Seaton, Judith Anne - Pension (Account Based Pension 2)	379,214.04	453,546.95
Total Liability for accrued benefits allocated to members' accounts	2,727,716.34	3,113,802.58

Seaton SF Operating Statement

For the year ended 30 June 2022

	Note	2022	2021
		\$	\$
Income			
Investment Income			
Trust Distributions	7	168,764.20	156,758.70
Interest Received		270.33	208.63
Contribution Income			
Personal Concessional		26,254.20	25,000.00
Personal Non Concessional		0.00	300,000.00
Total Income		195,288.73	481,967.33
Expenses			
Accountancy Fees		4,345.00	4,070.00
Administration Costs		275.00	275.00
ATO Supervisory Levy		259.00	259.00
Auditor's Remuneration		495.00	495.00
Investment Expenses		10,407.53	8,128.90
		15,781.53	13,227.90
Member Payments			
Pensions Paid		114,000.00	114,000.00
Refund Excess Contributions		26,254.20	0.00
Investment Losses			
Changes in Market Values	8	433,728.37	(279,500.10)
Total Expenses		589,764.10	(152,272.20)
Benefits accrued as a result of operations before income tax		(394,475.37)	634,239.53
Income Tax Expense	9	(8,389.13)	(1,982.10)
Benefits accrued as a result of operations		(386,086.24)	636,221.63

Notes to the Financial Statements

For the year ended 30 June 2022

Note 1: Summary of Significant Accounting Policies

The trustees have prepared the financial statements on the basis that the superannuation fund is a non-reporting entity because there are no users dependent on general purpose financial statements. The financial statements are therefore special purpose financial statements that have been prepared in order to meet the requirements of the Superannuation Industry (Supervision) Act 1993 and accompanying Regulations, the trust deed of the fund and the needs of members.

The financial statements have also been prepared on a cash basis and are based on historical costs, except for investments, which have been measured at market values.

The following significant accounting policies, which are consistent with the policies applied in the previous period unless otherwise stated, have been adopted in the preparation of the financial statements.

The financial statements were authorised for issue by the Director(s).

a. Measurement of Investments

The fund initially recognises:

- (i) an investment when it controls the future economic benefits expected to flow from the asset. For financial assets, the trade date is considered to be the date on which control of the future economic benefits attributable to the asset passes to the fund; and
- (ii) a financial liability on the date it becomes a party to the contractual provisions of the instrument.

Investments of the fund have been measured at their market values, which refers to the amount that a willing buyer could reasonably be expected to pay to acquire the asset from a willing seller if the following assumptions were made:

- that the buyer and the seller deal with each other at arm's length in relation to the sale;
- that the sale occurred after proper marketing of the asset; and
- that the buyer and the seller acted knowledgeably and prudentially in relation to the sale.

Market values have been determined as follows:

- shares and other securities listed on the Australian Securities Exchange by reference to the relevant market quotations at the end of the reporting period;
- (ii) units in managed funds by reference to the unit redemption price at the end of the reporting period;
- (iii) fixed-interest securities by reference to the redemption price at the end of the reporting period;
- (iv) unlisted investments are stated at trustees' assessment based on estimated market value at balance date or where necessary, an external valuer's opinion; and
- (v) investment properties at the trustees' assessment of the market value or where necessary a qualified independent valuer's opinion at the end of reporting period.

Financial liabilities, such as trade creditors and other payables, are measured at the gross value of the outstanding balance at the end of the reporting period. The trustees have determined that the gross values of the fund's financial liabilities are equivalent to their market values. Any remeasurement changes in the gross values of non-current financial liabilities (including liabilities for members' accrued benefits) are recognised in the operating statement in the periods in which they occur.

b. Cash and Cash Equivalents

Cash and cash equivalents include cash on hand and at call, deposits with banks and short-term, highly liquid investments that are readily convertible to cash and subject to an insignificant risk of change in value.

c. Revenue

Revenue is recognised at the fair value of the consideration received or receivable.

Interest revenue

Interest revenue is recognised in respect of fixed-interest securities, and cash and cash equivalent balances. Interest revenue is recognised upon receipt.

Notes to the Financial Statements

For the year ended 30 June 2022

Dividend revenue

Dividend revenue is recognised when the dividend has been paid or, in the case of dividend reinvestment schemes, when the dividend is credited to the benefit of the fund.

Rental revenue

Rental revenue arising from operating leases on investment properties is recognised upon receipt.

Distribution revenue

Distributions from unit trusts and managed funds are recognised as at the date the unit value is quoted ex-distribution and if not received at the end of the reporting period, are reflected in the statement of financial position as a receivable at market value.

Remeasurement changes in market values

Remeasurement changes in the market values of assets are recognised as income and are determined as the difference between the market value at year-end or consideration received (if sold during the year) and the market value as at the prior year-end or cost (if the investment was acquired during the period).

d. Liability for Accrued Benefits

The liability for accrued benefits represents the fund's present obligation to pay benefits to members and beneficiaries and has been calculated as the difference between the carrying amount of the assets and the carrying amount of the other payables and income tax liabilities as at the end of the reporting period.

e. Goods and Services Tax (GST)

Revenues, expenses and assets are recognised net of the amount of GST, except where the amount of GST incurred is not recoverable from the Australian Taxation Office (ATO).

The net amount of GST recoverable from, or payable to, the ATO is included with other receivables or other payables in the statement of financial position.

f. Critical Accounting Estimates and Judgements

The preparation of financial statements requires the trustees to make judgements, estimates and assumptions that affect the application of accounting policies and the reported amounts of assets and liabilities, income and expenses. Actual results may differ from these estimates.

Estimates and underlying assumptions are reviewed on an ongoing basis. Revisions to accounting estimates are recognised in the period in which the estimate is revised and in any future period affected.

Note 2: Managed Investments (Australian)

	2022 \$	2021 \$
APN AREIT Fund	65,345.19	77,747.76
Hyperion Small Growth Companies Fd	65,959.53	0.00
Pendal Wholesale Property Securities	60,238.19	79,338.97
Bentham Ws Global Income Fund	121,267.01	96,762.00
SGH Ice	104,599.98	150,992.79
Fidelity Global Emerging Markets Fund (managed Fund)	0.00	111,538.74

Notes to the Financial Statements

For the year ended 30 June 2022

Fidelity Aust Equities Fund	204,549.67	171,116.83
Fidelity Global Emerging Markets Fd	92,939.27	0.00
Franklin Global Growth Fund-Cl W	157,208.51	194,502.56
Franklin Templeton Multisec Bnd Fd W	67,680.14	81,511.42
Greencape Wsale Broadcap Fund	208,324.91	178,447.46
Ardea Real Outcome Fund	67,322.04	73,064.05
Investors Mutual Australian Share Fund	185,643.66	155,536.57
Janus Henderson Aust Fixed Interest	110,641.70	126,538.70
Henderson Tactical Income Trust	46,410.54	50,060.81
IFP Global Franchise	160,112.01	181,754.81
Arrowstreet Global Equity Fund	0.00	91,497.14
Magellan Global Fund	0.00	168,405.40
Magellan Infrastructure Fd	122,656.47	119,632.59
Platinum - Japan Fund	63,190.67	76,341.27
Platinum - Asia Fund	0.00	49,073.43
Pendal Wsale Smaller Companies Fund	0.00	158,739.73
Schroder Wholesale Aust Equity Fund	0.00	123,705.38
Bndywn GlbOpp FxdInc T A Cl	31,488.71	0.00
Legg Msn Brandywine Glbl Incm OptFd	92,110.58	104,803.62
Resolution Cap Glbl Prop Sec Fund	131,318.07	147,010.36
	2,159,006.85	2,768,122.39

Note 4: Liability for Accrued Benefits

	2022 \$	2021 \$
Liability for accrued benefits at beginning of year	3,113,802.58	2,477,580.95
Benefits accrued as a result of operations	(386,086.24)	636,221.63
Current year member movements	0.00	0.00
Liability for accrued benefits at end of year	2,727,716.34	3,113,802.58

Notes to the Financial Statements

For the year ended 30 June 2022

Vested benefits are benefits which are not conditional upon continued membership of the fund (or any factor other than resignation from the plan) and include benefits which members were entitled to receive had they terminated their fund membership as at the end of the reporting period.

	2022	2021 \$
Vested Benefits	2,727,716.34	3,113,802.58

Note 6: Guaranteed Benefits

No guarantees have been made in respect of any part of the liability for accrued benefits.

Notes to the Financial Statements

For the year ended 30 June 2022

e 7: Trust Distributions	2022 \$	2021 \$
Franklin Global Growth Fund-Cl W	331.88	0.00
Bentham Ws Global Income Fund	3,731.65	5,783.79
Resolution Cap Glbl Prop Sec Fund	4,507.09	2,491.34
Fidelity Global Emerging Markets Fd	810.04	0.00
Investors Mutual Australian Share Fund	21,784.08	8,385.14
Platinum - Japan Fund	7,268.64	1,398.58
Fidelity Aust Equities Fund	28,011.61	7,431.45
Magellan Infrastructure Fd	4,864.10	5,012.06
Greencape Wsale Broadcap Fund	23,845.16	11,516.30
Magellan Global Fund	5,080.72	4,875.40
SGH Ice	16,024.12	13,946.9 ⁻
Hyperion Small Growth Companies Fd	7,044.03	0.00
Janus Henderson Aust Fixed Interest	291.22	5,007.12
Bndywn GlbOpp FxdInc T A Cl	2,164.04	0.00
Ardea Real Outcome Fund	5,636.58	2,884.28
APN AREIT Fund	4,226.64	4,226.64
Pendal Wholesale Property Securities	8,978.74	12,351.98
Henderson Tactical Income Trust	1,783.07	1,976.5
IFP Global Franchise	22,380.79	10,410.1
Pendal Wsale Smaller Companies Fund	0.00	21,445.66
Platinum - Asia Fund	0.00	9,719.33
Schroder Wholesale Aust Equity Fund	0.00	2,818.16
Arrowstreet Global Equity Fund	0.00	16,991.83
Fidelity Global Emerging Markets Fund (managed Fund)	0.00	175.52
Legg Msn Brandywine Glbl Incm OptFd	0.00	7,910.59
	168,764.20	156,758.70

Note 8: Changes in Market ValuesUnrealised Movements in Market Value		
	2022	
	\$	\$
Managed Investments (Australian)		
APN AREIT Fund	(12,402.57)	13,071.06
Ardea Real Outcome Fund	(5,742.01)	(2,877.90)
Aldea Heal Outcome Fund	(3,742.01)	(2,077.90)
Arrowstreet Global Equity Fund	(16,497.14)	4,076.84

Notes to the Financial Statements

For the year ended 30 June 2022

lised Movements in Market Value	2022 \$	2021 \$
al Unrealised Movement	(479,115.54)	239,998.80
	(479,115.54)	239,998.80
Walter Scott Global Equity Fund	0.00	(41,506.91)
Schroder Wholesale Aust Equity Fund	(23,705.38)	22,754.63
SGH Ice	(46,392.81)	33,496.18
Resolution Cap Glbl Prop Sec Fund	(15,692.29)	23,032.10
Platinum - Japan Fund	(13,150.60)	10,663.37
Platinum - International Fund	0.00	8,645.25
Platinum - Asia Fund	926.57	(1,970.29)
Pendal Wsale Smaller Companies Fund	6,260.27	18,495.99
Pendal Wholesale Property Securities	(19,100.78)	7,488.17
Magellan Infrastructure Fd	3,023.88	1,183.65
Magellan Global Fund	(33,405.40)	8,099.32
Legg Msn Brandywine Glbl Incm OptFd	(12,693.04)	131.94
Lazard Emerging Markets Equity Fund	0.00	16,974.38
Janus Henderson Aust Fixed Interest	(15,897.00)	(1,878.96
Investors Mutual Australian Share Fund	(19,892.91)	13,101.43
IFP Global Franchise	(21,642.80)	9,330.65
Hyperion Small Growth Companies Fd	(54,040.47)	0.00
Henderson Tactical Income Trust	(3,650.27)	(2,119.05)
Greencape Wsale Broadcap Fund	(50,122.55)	27,807.66
Franklin Templeton Multisec Bnd Fd W	(13,831.28)	(158.17)
Franklin Global Growth Fund-Cl W	(37,294.05)	28,602.06
Fidelity Global Emerging Markets Fund (managed Fund)	(11,538.74)	11,538.74
Fidelity Global Emerging Markets Fd	(7,060.73)	0.00
Fidelity Aust Equities Fund	(46,567.16)	28,016.40
Bndywn GlbOpp FxdInc T A Cl		

Managed Investments (Australian)

Notes to the Financial Statements

For the year ended 30 June 2022

Arrowstreet Global Equity Fund	19,238.59	0.00
Lazard Emerging Markets Equity Fund	0.00	(11,739.29)
Magellan Global Fund	8,027.60	0.00
Pendal Wsale Smaller Companies Fund	(4,040.75)	0.00
Platinum - Asia Fund	(4,578.73)	0.00
Platinum - International Fund	0.00	364.31
Schroder Wholesale Aust Equity Fund	26,740.46	0.00
Walter Scott Global Equity Fund	0.00	50,876.28
	45,387.17	39,501.30
otal Realised Movement	45,387.17	39,501.30
otal Market Movement	(433,728.37)	279,500.10
lote 9: Income Tax Expense		
The components of tax expense comprise	2022 \$	2021 \$
Current Tax	(8,389.13)	(1,982.10)
Income Tax Expense	(8,389.13)	(1,982.10)
Income Tax Expense The prima facie tax on benefits accrued before income tax is reconcile		(1,982.10)
	ed to the income tax as follows:	
The prima facie tax on benefits accrued before income tax is reconcile	ed to the income tax as follows:	
The prima facie tax on benefits accrued before income tax is reconcile Prima facie tax payable on benefits accrued before income tax at 15% Less:	ed to the income tax as follows:	(1,982.10) 95,135.93 45,000.00

	0.00	00,000.02
Exempt Pension Income	20,403.00	21,978.90
Realised Accounting Capital Gains	6,808.08	5,925.20
Accounting Trust Distributions	25,314.63	23,513.81
Other Non Taxable Income	38.59	0.00
Add: Tax effect of:		
Other Non Deductible Expenses	3,938.13	0.00
Decrease in MV of Investments	71,867.33	0.00

Notes to the Financial Statements

For the year ended 30 June 2022

Pension non deductible expenses	1,963.65	1,343.10
Pension Payments	17,100.00	17,100.00
Franking Credits	2,208.53	1,020.47
Foreign Credits	233.37	293.46
Net Capital Gains	13,517.25	15,211.20
Taxable Trust Distributions	5,531.60	3,719.15
Distributed Foreign Income	1,911.64	3,575.45
Rounding	0.21	0.32
Income Tax on Taxable Income or Loss	6,536.10	4,981.35
Less credits:		
Franking Credits	14,723.51	6,803.15
Foreign Credits	201.72	160.30
Current Tax or Refund	(8,389.13)	(1,982.10)

The directors of the trustee company have determined that the fund is not a reporting entity and that the special purpose financial statements should be prepared in accordance with the accounting policies described in Note 1 to the financial statements.

In the opinion of the directors of the trustee company:

- the financial statements and notes to the financial statements for the year ended 30 June 2022 present fairly, in all material respects, the financial position of the superannuation fund at 30 June 2022 and the results of its operations for the year then ended in accordance with the accounting policies described in Note 1 to the financial statements;
- (ii) the financial statements and notes to the financial statements have been prepared in accordance with the requirements of the trust deed; and
- (iii) the operation of the superannuation fund has been carried out in accordance with its trust deed and in compliance with the requirements of the Superannuation Industry (Supervision) Act 1993 and associated Regulations during the year ended 30 June 2022.

Signed in accordance with a resolution of the directors of the trustee company by:

Graeme Robert Seaton G & J Seaton Pty Ltd Director

Judith Anne Seaton
G & J Seaton Pty Ltd
Director

.....

Dated this day of2022

Seaton SF Compilation Report

We have compiled the accompanying special purpose financial statements of the Seaton SF which comprise the statement of financial position as at 30/06/2022 the operating statement for the year then ended, a summary of significant accounting policies and other explanatory notes. The specific purpose for which the special purpose financial statements have been prepared is set out in Note 1 to the financial statements.

The Responsibility of the Trustee

The Trustee of Seaton SF are solely responsible for the information contained in the special purpose financial statements, the reliability, accuracy and completeness of the information and for the determination that the financial reporting framework used is appropriate to meet their needs and for the purpose that the financial statements were prepared.

Our Responsibility

On the basis of information provided by the Trustee, we have compiled the accompanying special purpose financial statements in accordance with the financial reporting framework as described in Note 1 to the financial statements and APES 315: Compilation of Financial Information.

We have applied our expertise in accounting and financial reporting to compile these financial statements in accordance with the financial reporting framework described in Note 1 to the financial statements. We have complied with the relevant ethical requirements of APES 110: Code of Ethics for Professional Accountants.

Assurance Disclaimer

Since a compilation engagement is not an assurance engagement, we are not required to verify the reliability, accuracy or completeness of the information provided to us by management to compile these financial statements. Accordingly, we do not express an audit opinion or a review conclusion on these financial statements.

The special purpose financial statements were compiled exclusively for the benefit of the directors of the trustee company who are responsible for the reliability, accuracy and completeness of the information used to compile them. We do not accept responsibility for the contents of the special purpose financial statements.

Michelle Gargar

of

Superannuation Professionals Pty Ltd Suite 2A, Ground Floor Suite 2A, Ground Floor, 140 Bundall Road, Bundall, Queensland 4217

Signed:

Dated: 10/10/2022

Graeme Robert Seaton 36 Long Street West Graceville, Queensland, 4075, Australia

Your Details		Nominated Beneficiaries:	N/A
Date of Birth :	Provided	Nomination Type:	N/A
Age:	69	Vested Benefits:	798,418.78
Tax File Number:	Provided	Total Death Benefit:	798,418.78
Date Joined Fund:	05/04/2014	Current Salary:	0.00
Service Period Start Date:	05/04/2014	Previous Salary:	0.00
Date Left Fund:		Disability Benefit:	0.00
Member Code:	SEAGRA00001P		
Account Start Date:	01/08/2014		
Account Phase:	Retirement Phase		
Account Description:	Pension		

Your Balance		Your Detailed Account Summary	
Total Benefits	798,418.78		This Year
		Opening balance at 01/07/2021	899,824.09
Preservation Components			033,024.03
Preserved	663,089.79	Increases to Member account during the period	
Jnrestricted Non Preserved	135,328.99	Employer Contributions	
Restricted Non Preserved		Personal Contributions (Concessional)	
Fox Componente		Personal Contributions (Non Concessional)	
Tax Components	776 046 57	Government Co-Contributions	
Fax Free (97.20%) Faxable	776,046.57	Other Contributions	
axable	22,372.21	Proceeds of Insurance Policies	
		Transfers In	
		Net Earnings	(77,386.94)
		Internal Transfer In	
		Decreases to Member account during the period	
		Pensions Paid	24,018.37
		Contributions Tax	
		Income Tax	
		No TFN Excess Contributions Tax	
		Excess Contributions Tax	
		Refund Excess Contributions	
		Division 293 Tax	
		Insurance Policy Premiums Paid	
		Management Fees	
		Member Expenses	
		Benefits Paid/Transfers Out	
		Superannuation Surcharge Tax	
		Internal Transfer Out	
		Closing balance at 30/06/2022	798,418.78

Graeme Robert Seaton 36 Long Street West Graceville, Queensland, 4075, Australia

Your Details		Nominated Beneficiaries:	Judith Anne Seaton
Date of Birth :	Provided	Nomination Type:	N/A
Age:	69	Vested Benefits:	375,503.74
Tax File Number:	Provided	Total Death Benefit:	375,503.74
Date Joined Fund:	05/04/2014	Current Salary:	0.00
Service Period Start Date:		Previous Salary:	0.00
Date Left Fund:		Disability Benefit:	0.00
Member Code:	SEAGRA00003P		
Account Start Date:	01/11/2017		
Account Phase:	Retirement Phase		
Account Description:	Account Based Pension 2		

Your Balance		Your Detailed Account Summary	
Total Benefits	375,503.74		This Year
		Opening balance at 01/07/2021	445,637.48
Preservation Components			
Preserved	94,449.84	Increases to Member account during the period	
Unrestricted Non Preserved	281,053.90	Employer Contributions	
Restricted Non Preserved		Personal Contributions (Concessional)	
Tax Components		Personal Contributions (Non Concessional)	
Tax Free (71.56%)	268,715.84	Government Co-Contributions	
Taxable	106,787.90	Other Contributions	
Тахаріе	100,787.90	Proceeds of Insurance Policies	
		Transfers In	
		Net Earnings	(37,152.11)
		Internal Transfer In	
		Decreases to Member account during the period	
		Pensions Paid	32,981.63
		Contributions Tax	
		Income Tax	
		No TFN Excess Contributions Tax	
		Excess Contributions Tax	
		Refund Excess Contributions	
		Division 293 Tax	
		Insurance Policy Premiums Paid	
		Management Fees	
		Member Expenses	
		Benefits Paid/Transfers Out	
		Superannuation Surcharge Tax	
		Internal Transfer Out	
		Closing balance at 30/06/2022	375,503.74

Judith Anne Seaton 36 Long Street West Graceville, Queensland, 4075, Australia

Your Details		Nominated Beneficiaries:	N/A
Date of Birth :	Provided	Nomination Type:	N/A
Age:	65	Vested Benefits:	817,677.21
Tax File Number:	Provided	Total Death Benefit:	817,677.21
Date Joined Fund:	05/04/2014	Current Salary:	0.00
Service Period Start Date:	05/04/2014	Previous Salary:	0.00
Date Left Fund:		Disability Benefit:	0.00
Member Code:	SEAJUD00001P		
Account Start Date:	01/08/2014		
Account Phase:	Retirement Phase		
Account Description:	Pension		

Your Balance		Your Detailed Account Summary	
Total Benefits	817,677.21	-	This Maar
		Opening balance at 01/07/2021	This Year 917,089.09
Preservation Components		Opening balance at 01/07/2021	917,009.09
Preserved	662,751.26	Increases to Member account during the period	
Jnrestricted Non Preserved	154,925.95	Employer Contributions	
Restricted Non Preserved		Personal Contributions (Concessional)	
ax Components		Personal Contributions (Non Concessional)	
ax Components Fax Free (97.14%)	794,325.87	Government Co-Contributions	
Taxable	23,351.34	Other Contributions	
axable	23,331.34	Proceeds of Insurance Policies	
		Transfers In	
		Net Earnings	(79,087.75)
		Internal Transfer In	
		Decreases to Member account during the period	
		Pensions Paid	20,324.13
		Contributions Tax	
		Income Tax	
		No TFN Excess Contributions Tax	
		Excess Contributions Tax	
		Refund Excess Contributions	
		Division 293 Tax	
		Insurance Policy Premiums Paid	
		Management Fees	
		Member Expenses	
		Benefits Paid/Transfers Out	
		Superannuation Surcharge Tax	
		Internal Transfer Out	
		Closing balance at 30/06/2022	817,677.21

Judith Anne Seaton 36 Long Street West Graceville, Queensland, 4075, Australia

Your Details		Nominated Beneficiaries:	N/A
Date of Birth :	Provided	Nomination Type:	N/A
Age:	65	Vested Benefits:	356,902.57
Tax File Number:	Provided	Total Death Benefit:	356,902.57
Date Joined Fund:	05/04/2014	Current Salary:	0.00
Service Period Start Date:		Previous Salary:	0.00
Date Left Fund:		Disability Benefit:	0.00
Member Code:	SEAJUD00002A		
Account Start Date:	05/04/2014		
Account Phase:	Accumulation Phase		
Account Description:	Accumulation		

Your Balance		Your Detailed Account Summary	
Total Benefits	356,902.57		This Year
		Opening balance at 01/07/2021	397,704.97
Preservation Components			551,104.51
Preserved	397,704.97	Increases to Member account during the period	
Jnrestricted Non Preserved	(40,802.40)	Employer Contributions	
Restricted Non Preserved		Personal Contributions (Concessional)	26,254.20
ax Components		Personal Contributions (Non Concessional)	
ax Free	300,000.00	Government Co-Contributions	
ax hee	56,902.57	Other Contributions	
axable	50,502.57	Proceeds of Insurance Policies	
		Transfers In	
		Net Earnings	(34,266.30)
		Internal Transfer In	
		Decreases to Member account during the period	
		Pensions Paid	
		Contributions Tax	3,938.13
		Income Tax	2,597.97
		No TFN Excess Contributions Tax	
		Excess Contributions Tax	
		Refund Excess Contributions	26,254.20
		Division 293 Tax	
		Insurance Policy Premiums Paid	
		Management Fees	
		Member Expenses	
		Benefits Paid/Transfers Out	
		Superannuation Surcharge Tax	
		Internal Transfer Out	
		Closing balance at 30/06/2022	356,902.57

Judith Anne Seaton 36 Long Street West Graceville, Queensland, 4075, Australia

Your Details		Nominated Beneficiaries:	Graeme Robert Seaton
Date of Birth :	Provided	Nomination Type:	N/A
Age:	65	Vested Benefits:	379,214.04
Tax File Number:	Provided	Total Death Benefit:	379,214.04
Date Joined Fund:	05/04/2014	Current Salary:	0.00
Service Period Start Date:		Previous Salary:	0.00
Date Left Fund:		Disability Benefit:	0.00
Member Code:	SEAJUD00003P		
Account Start Date:	01/11/2017		
Account Phase:	Retirement Phase		
Account Description:	Account Based Pension 2		

Your Balance		Your Detailed Account Summary	
Total Benefits	379,214.04		This Year
		Opening balance at 01/07/2021	453,546.95
Preservation Components		opening balance at 61/01/2021	400,040.00
Preserved	338,332.73	Increases to Member account during the period	
Inrestricted Non Preserved	40,881.31	Employer Contributions	
Restricted Non Preserved		Personal Contributions (Concessional)	
ax Components		Personal Contributions (Non Concessional)	
ax Components fax Free (70.23%)	266,304.96	Government Co-Contributions	
ax filee (70.23%)	112,909.08	Other Contributions	
axable	112,909.00	Proceeds of Insurance Policies	
		Transfers In	
		Net Earnings	(37,657.04)
		Internal Transfer In	
		Decreases to Member account during the period	
		Pensions Paid	36,675.87
		Contributions Tax	
		Income Tax	
		No TFN Excess Contributions Tax	
		Excess Contributions Tax	
		Refund Excess Contributions	
		Division 293 Tax	
		Insurance Policy Premiums Paid	
		Management Fees	
		Member Expenses	
		Benefits Paid/Transfers Out	
		Superannuation Surcharge Tax	
		Internal Transfer Out	
		Closing balance at 30/06/2022	379,214.04

Memorandum of Resolutions of the Director(s) of G & J Seaton Pty Ltd ACN: 167850786

ATF Seaton SF

FINANCIAL STATEMENTS OF SUPERANNUATION FUND:	It was resolved that the financial statements would be prepared as special purpose financial statements as, in the opinion of the trustee(s), the superannuation fund is a non-reporting entity and therefore is not required to comply with all Australian Accounting Standards.
	The Chair tabled the financial statements and notes to the financial statements of the superannuation fund in respect of the year ended 30 June 2022 and it was resolved that such statements be and are hereby adopted as tabled.
ANNUAL RETURN:	Being satisfied that the fund had complied with the requirements of the Superannuation Industry (Supervision) Act 1993 (SISA) and Regulations during the year ended 30 June 2022, it was resolved that the annual return be approved, signed and lodged with the Australian Taxation Office.
INVESTMENT STRATEGY:	The allocation of the fund's assets and the fund's investment performance over the financial year were reviewed and found to be within the acceptable ranges outlined in the investment strategy. After considering the risk, rate of return and liquidity of the investments and the ability of the fund to discharge its existing liabilities, it was resolved that the investment strategy continues to reflect the purposes and circumstances of the fund and its members. Accordingly, no changes in the investment strategy were required.
INSURANCE COVER:	The trustee(s) reviewed the current life and total and permanent disability insurance coverage on offer to the members and resolved that the current insurance arrangements were appropriate for the fund.
ALLOCATION OF INCOME:	It was resolved that the income of the fund would be allocated to the members based on their average daily balance (an alternative allocation basis may be percentage of opening balance).
INVESTMENT ACQUISITIONS:	It was resolved to ratify the investment acquisitions throughout the financial year ended 30 June 2022.
INVESTMENT DISPOSALS:	It was resolved to ratify the investment disposals throughout the financial year ended 30 June 2022.
AUDITORS:	It was resolved that
	Tony Boys
	of
	GPO Box 3376, Rundle Mall, South Australia 5000
	act as auditors of the Fund for the next financial year.
TAX AGENTS:	It was resolved that
	Superannuation Professionals Pty Ltd
	act as tax agents of the Fund for the next financial year.
PAYMENT OF BENEFITS:	The trustee has ensured that any payment of benefits made from the Fund, meets the requirements of the Fund's deed and does not breach the superannuation laws in relation to:
	1. making payments to members; and,
	2. breaching the Fund or the member investment strategy.
	The trustee has reviewed the payment of the benefit and received advice that

Memorandum of Resolutions of the Director(s) of

G & J Seaton Pty Ltd ACN: 167850786

ATF Seaton SF

the transfer is in accordance with the Deed and the superannuation laws. As such the trustee has resolved to allow the payment of the benefits on behalf of the member.

CLOSURE:

Signed as a true record -

.....

Graeme Robert Seaton

10 October 2022

.....

Judith Anne Seaton 10 October 2022

Seaton SF Statement of Taxable Income

For the year ended 30 June 2022

	2022
	\$
Benefits accrued as a result of operations	(394,475.37)
Less	
Other Non Taxable Income	257.26
Exempt current pension income	136,020.00
Realised Accounting Capital Gains	45,387.17
Accounting Trust Distributions	168,764.20
	350,428.63
Add	
Other Non Deductible Expenses	26,254.20
Decrease in MV of investments	479,115.54
SMSF non deductible expenses	13,091.00
Pension Payments	114,000.00
Franking Credits	14,723.51
Foreign Credits	1,555.77
Net Capital Gains	90,115.00
Taxable Trust Distributions	36,877.36
Distributed Foreign income	12,744.26
	788,476.64
SMSF Annual Return Rounding	1.36
Taxable Income or Loss	43,574.00
Income Tax on Taxable Income or Loss	6,536.10
Less	
Franking Credits	14,723.51
Foreign Credits	201.72
CURRENT TAX OR REFUND	(8,389.13)
Supervisory Levy	259.00
AMOUNT DUE OR REFUNDABLE	(8,130.13)

Seaton SF Investment Summary Report

Investment	Units	Market Price	Market Value	Average Cost	Accounting Cost	Unrealised Gain/(Loss)	Gain/ (Loss)%	Portfolio Weight%
Cash/Bank Accounts								
Cash at Bank		426,991.340000	426,991.34	426,991.34	426,991.34			16.51 %
			426,991.34		426,991.34			16.51 %
Managed Investments (Australian)								
APN0008AU APN AREIT Fund	50,643.41	1.290300	65,345.19	1.42	71,808.59	(6,463.40)	(9.00) %	2.53 %
HOW0098AU Ardea Real Outcome Fund	77,177.62	0.872300	67,322.04	0.97	75,000.00	(7,677.96)	(10.24) %	2.60 %
CSA0038AU Bentham Ws Global Income Fund	120,591.70	1.005600	121,267.01	1.08	130,000.00	(8,732.99)	(6.72) %	4.69 %
SSB0014AU Bndywn GlbOpp FxdInc T A Cl	30,008.40	1.049330	31,488.71	1.17	35,000.00	(3,511.29)	(10.03) %	1.22 %
FID0008AU Fidelity Aust Equities Fund	6,354.27	32.190900	204,549.67	32.26	205,000.00	(450.33)	(0.22) %	7.91 %
FID0031AU Fidelity Global Emerging Markets Fd	4,718.52	19.696700	92,939.27	21.19	100,000.00	(7,060.73)	(7.06) %	3.59 %
FRT0009AU Franklin Global Growth Fund-Cl	80,323.17	1.957200	157,208.51	1.68	135,000.00	22,208.51	16.45 %	6.08 %
FRT0011AU Franklin Templeton Multisec Bnd Fd W	87,873.46	0.770200	67,680.14	1.14	100,000.00	(32,319.86)	(32.32) %	2.62 %
HOW0034AU Greencape Wsale Broadcap Fund	144,349.30	1.443200	208,324.91	1.53	220,988.74	(12,663.83)	(5.73) %	8.06 %
IOF0145AU Henderson Tactical Income Trust	47,406.07	0.979000	46,410.54	1.06	50,438.92	(4,028.38)	(7.99) %	1.79 %
BNT0101AU Hyperion Small Growth Companies Fd	19,691.18	3.349700	65,959.53	6.09	120,000.00	(54,040.47)	(45.03) %	2.55 %
MAQ0404AU IFP Global Franchise	74,501.89	2.149100	160,112.01	2.08	155,000.00	5,112.01	3.30 %	6.19 %
IML0002AU Investors Mutual Australian Share Fund	69,081.85	2.687300	185,643.66	3.04	210,000.00	(24,356.34)	(11.60) %	7.18 %
IOF0046AU Janus Henderson Aust Fixed Interest	118,017.81	0.937500	110,641.70	1.10	130,000.00	(19,358.30)	(14.89) %	4.28 %
SSB0515AU Legg Msn Brandywine Glbl Incm OptFd	87,780.37	1.049330	92,110.58	1.25	110,000.00	(17,889.42)	(16.26) %	3.56 %
MGE0002AU Magellan Infrastructure Fd	92,473.21	1.326400	122,656.47	1.28	118,551.21	4,105.26	3.46 %	4.74 %
BTA0061AU Pendal Wholesale Property Securities	118,859.88	0.506800	60,238.19	0.65	77,726.10	(17,487.91)	(22.50) %	2.33 %
PLA0003AU Platinum - Japan Fund	16,692.82	3.785500	63,190.67	3.00	50,000.00	13,190.67	26.38 %	2.44 %
WHT0015AU Resolution Cap Glbl Prop Sec Fund	79,174.04	1.658600	131,318.07	1.77	140,000.00	(8,681.93)	(6.20) %	5.08 %

Seaton SF Investment Summary Report

Investment	Units	Market Price	Market Value	Average Cost	Accounting Cost	Unrealised Gain/(Loss)	Gain/ (Loss)%	Portfolio Weight%
ETL0062AU SGH Ice	60,462.42	1.730000	104,599.98	2.07	125,000.00	(20,400.02)	(16.32) %	4.04 %
			2,159,006.85		2,359,513.56	(200,506.71)	(8.50) %	83.49 %
			2,585,998.19		2,786,504.90	(200,506.71)	(7.20) %	100.00 %

Seaton SF Investment Income Report

Investment	Total Income	Franked	Unfranked	Interest/ Other	Franking Credits	Foreign Income	A Foreign Credits * 1	ssessable Income (Excl. Capital Gains) * 2		Other eductions	Distributed Capital Gains	Non- Assessable Payments
Bank Accounts												
Cash at Bank	270.33			270.33	0.00	0.00	0.00	270.33			0.00	0.00
	270.33			270.33	0.00	0.00	0.00	270.33			0.00	0.00
Managed Investments (Australian)												
APN0008AU APN AREIT Fund	4,226.64	22.95	3.88	1,507.58	25.74	60.69	3.89	1,624.73		0.00	3,488.51	(856.97)
HOW0098AU Ardea Real Outcome Fund	5,636.58			5,013.17	0.00	623.41	0.00	5,636.58		0.00	0.00	0.00
CSA0038AU Bentham Ws Global Income Fund	3,731.65	1.44	0.00	310.43	1.53	2,028.35	2.19	2,343.94		0.00	0.00	1,391.43
SSB0014AU Bndywn GlbOpp FxdInc T A Cl	2,164.04				0.00	0.00	0.00	0.00		0.00	0.00	2,164.04
FID0008AU Fidelity Aust Equities Fund	28,011.61	9,285.75	665.23	24.36	4,804.73	79.65	7.47	14,867.19	0.00	0.00	17,956.62	0.00
FID0031AU Fidelity Global Emerging Markets Fd	810.04	0.00	0.00	0.00	0.00	810.04	195.03	1,005.07	0.00	0.00	0.00	0.00
FRT0009AU Franklin Global Growth Fund-Cl W	331.88				0.00	0.00	0.00	0.00		0.00	331.88	0.00
HOW0034AUGreencape Wsale Broadcap Fund	23,845.16	6,561.76	465.62	22.70	3,972.03	237.32	37.77	11,297.20		0.00	16,557.76	0.00
IOF0145AU Henderson Tactical Income Trust	1,783.07	12.82	1.39	1,643.50	8.24	78.68	2.79	1,747.42		0.00	1.06	45.62
BNT0101AU Hyperion Small Growth Companies Fd	7,044.03				2,228.00	0.00	28.57	2,256.57		257.26	7,044.02	257.27
MAQ0404AU IFP Global Franchise	22,380.79			0.77	0.00	3,760.46	377.13	4,138.36		0.00	18,619.56	0.00
IML0002AU Investors Mutual Australian Share Fund	21,784.08	4,966.40	956.21	326.68	2,814.41	558.04	77.24	9,698.98		0.00	14,085.56	891.19
IOF0046AU Janus Henderson Aust Fixed Interest	291.22			2.65	0.00	0.00	0.00	2.65		0.00	0.00	288.57
MGE0001AU Magellan Global Fund	5,080.72	0.00	0.00	0.00	0.00	278.41	121.59	400.00	0.00	0.00	4,802.30	0.01
MGE0002AU Magellan Infrastructure Fd	4,864.10	11.64	0.01	23.01	5.86	1.88	0.00	42.40	0.00	0.00	0.00	4,827.56
BTA0061AU Pendal Wholesale Property Securities	8,978.74	38.51	71.54	812.37	36.01	24.38	0.50	983.31		0.00	14,791.66	(6,759.72)
PLA0003AU Platinum - Japan Fund	7,268.64	0.00	0.00	3,449.56	0.00	603.88	191.03	4,244.47	0.00	0.00	3,215.20	0.00
WHT0015AU Resolution Cap Glbl Prop Sec Fund	4,507.09	0.15		145.84	0.08	3,579.71	477.15	4,202.93		0.00	768.60	12.79
ETL0062AU SGH Ice	16,024.12	456.39	49.28	23.77	826.88	19.36	33.42	1,409.10		0.00	14,870.70	604.62

Seaton SF Investment Income Report

As at 30 June 2022

Investment	Total Income	Franked	Unfranked	Interest/ Other	Franking Credits	Foreign Income	A Foreign Credits * 1	ssessable Income (Excl. Capital Gains) * 2		Other eductions	Distributed Capital Gains	Non- Assessable Payments
	168,764.20	21,357.81	2,213.16	13,306.39	14,723.51	12,744.26	1,555.77	65,900.90	0.00	257.26	116,533.43	2,866.41
	169,034.53	21,357.81	2,213.16	13,576.72	14,723.51	12,744.26	1,555.77	66,171.23	0.00	257.26	116,533.43	2,866.41

Total Assessable Income	143,862.77
Net Capital Gain	77,691.54
Assessable Income (Excl. Capital Gains)	66,171.23

* 1 Includes foreign credits from foreign capital gains.

* 2 Assessable Income in the SMSF Annual Return will be different as capital gains and losses from disposals of assets have not been included.

For a breakdown of Distributed Capital Gains and Non-Assessable Payments refer to Distributions Reconciliation Report.

For The Period 01 July 2021 - 30 June 2022

Investment		Acc	counting Treatme	ent					Tax Treatme	ent		
Purchase Contract Date	Disposal Contract Date	Units	Cost	Proceeds	Accounting Profit/(Loss)	Adjusted Cost Base	Reduced Cost Base	Indexed Cost Base	Indexed Gains	Discounted Gains (Gross)	Other Gains	Capita Loss
Managed Invo	estments (Austral	ian)										
APN0008A	U - APN AREIT Fu	nd										
		0.00	0.00	0.00	0.00	0.00	0.00	0.00	0.00	3,480.73	7.77	0.00
		0.00	0.00	0.00	0.00	0.00	0.00	0.00	0.00	3,480.73	7.77	0.0
BNT0101A	.U9 - Hyperion Sma	II Growth Co	mpanies Fd									
		0.00	0.00	0.00	0.00	0.00	0.00	0.00	0.00	7,044.02	0.00	0.00
		0.00	0.00	0.00	0.00	0.00	0.00	0.00	0.00	7,044.02	0.00	0.0
BTA0061A	U - Pendal Wholes	ale Property	Securities									
		0.00	0.00	0.00	0.00	0.00	0.00	0.00	0.00	14,791.66	0.00	0.0
		0.00	0.00	0.00	0.00	0.00	0.00	0.00	0.00	14,791.66	0.00	0.0
ETL0062A	U - SGH Ice											
		0.00	0.00	0.00	0.00	0.00	0.00	0.00	0.00	14,870.70	0.00	0.0
		0.00	0.00	0.00	0.00	0.00	0.00	0.00	0.00	14,870.70	0.00	0.0
FEMX.AX -	- Fidelity Global Em	erging Mark	ets Fund (mana	ged Fund)								
21/12/2020	21/12/2020	4,718.52	100,000.00	100,000.00	0.00	100,000.00	100,000.00	0.00	0.00	0.00	0.00*	0.0
		4,718.52	100,000.00	100,000.00	0.00	100,000.00	100,000.00	0.00	0.00	0.00	0.00	0.0
FID0008AU	J - Fidelity Aust Equ	uities Fund										
		0.00	0.00	0.00	0.00	0.00	0.00	0.00	0.00	17,956.62	0.00	0.0
		0.00	0.00	0.00	0.00	0.00	0.00	0.00	0.00	17,956.62	0.00	0.0
FRT0009A	U - Franklin Global	Growth Fun	d-CI W									
		0.00	0.00	0.00	0.00	0.00	0.00	0.00	0.00	331.88	0.00	0.0

For The Period 01 July 2021 - 30 June 2022

nvestment		Acc	ounting Treatme	nt					Tax Treatme	ent		
urchase ontract Date	Disposal Contract Date	Units	Cost	Proceeds	Accounting Profit/(Loss)	Adjusted Cost Base	Reduced Cost Base	Indexed Cost Base	Indexed Gains	Discounted Gains (Gross)	Other Gains	Capita Loss
lanaged Inve	estments (Austr	alian)										
		0.00	0.00	0.00	0.00	0.00	0.00	0.00	0.00	331.88	0.00	0.0
HOW0034A	U - Greencape \	Wsale Broadca	ip Fund									
		0.00	0.00	0.00	0.00	0.00	0.00	0.00	0.00	16,557.76	0.00	0.00
		0.00	0.00	0.00	0.00	0.00	0.00	0.00	0.00	16,557.76	0.00	0.0
IML0002AU	- Investors Mutu	ual Australian S	Share Fund									
		0.00	0.00	0.00	0.00	0.00	0.00	0.00	0.00	14,085.56	0.00	0.00
		0.00	0.00	0.00	0.00	0.00	0.00	0.00	0.00	14,085.56	0.00	0.00
IOF0145AU	I - Henderson Ta	ctical Income	Trust									
		0.00	0.00	0.00	0.00	0.00	0.00	0.00	0.00	1.06	0.00	0.00
		0.00	0.00	0.00	0.00	0.00	0.00	0.00	0.00	1.06	0.00	0.00
MAQ0404A	U - IFP Global F	ranchise										
		0.00	0.00	0.00	0.00	0.00	0.00	0.00	0.00	18,619.56	0.00	0.00
		0.00	0.00	0.00	0.00	0.00	0.00	0.00	0.00	18,619.56	0.00	0.00
MAQ0464A	U - Arrowstreet (Global Equity F	und									
17/10/2017	11/10/2021	24,103.36	25,000.00	28,916.80	3,916.80	25,000.00	25,000.00	0.00	0.00	3,916.80	0.00	0.00
14/07/2014	11/10/2021	54,448.44	50,000.00	65,321.79	15,321.79	50,000.00	50,000.00	0.00	0.00	15,321.79	0.00	0.00
		78,551.80	75,000.00	94,238.59	19,238.59	75,000.00	75,000.00	0.00	0.00	19,238.59	0.00	0.00
MGE0001A	U - Magellan Glo	bal Fund										
12/10/2021	08/03/2022	36,961.74	100,000.00	90,168.17	(9,831.83)	100,000.00	100,000.00	0.00	0.00	0.00	0.00	(9,831.83
21/12/2020	08/03/2022	28,239.47	70,000.00	68,890.19	(1,109.81)	68,881.79	68,881.79	0.00	0.00	8.41	0.00	0.00

For The Period 01 July 2021 - 30 June 2022

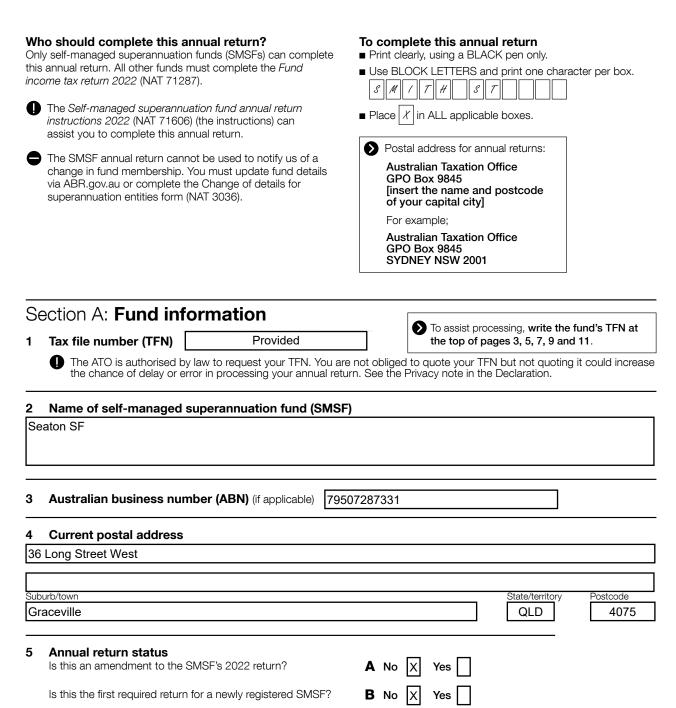
nvestment		Ace	counting Treatme	ent					Tax Treatme	ent		
urchase ontract Date	Disposal Contract Date	Units	Cost	Proceeds	Accounting Profit/(Loss)	Adjusted Cost Base	Reduced Cost Base	Indexed Cost Base	Indexed Gains	Discounted Gains (Gross)	Other Gains	Capita Loss
lanaged Inve	estments (Austra	alian)										
11/02/2016	08/03/2022	34,420.67	65,000.00	83,969.24	18,969.24	71,225.00	71,225.00	0.00	0.00	12,744.24	0.00	0.00
		0.00	0.00	0.00	0.00	0.00	0.00	0.00	0.00	4,802.30	0.00	0.00
		99,621.88	235,000.00	243,027.60	8,027.60	240,106.79	240,106.79	0.00	0.00	17,554.95	0.00	(9,831.83
PLA0003Al	J - Platinum - Jap	oan Fund										
		0.00	0.00	0.00	0.00	0.00	0.00	0.00	0.00	3,215.20	0.00	0.00
		0.00	0.00	0.00	0.00	0.00	0.00	0.00	0.00	3,215.20	0.00	0.00
PLA0004Al	J - Platinum - Asi	ia Fund										
09/07/2014 0 —	08/10/2021	18,026.46	50,000.00	45,421.27	(4,578.73)	50,000.00	50,000.00	0.00	0.00	0.00	0.00	(4,578.73)
		18,026.46	50,000.00	45,421.27	(4,578.73)	50,000.00	50,000.00	0.00	0.00	0.00	0.00	(4,578.73)
RFA0819A	U - Pendal Wsale	e Smaller Com	panies Fund									
02/11/2017	08/10/2021	40,325.83	100,000.00	95,628.67	(4,371.33)	98,228.09	98,228.09	0.00	0.00	0.00	0.00	(2,599.41)
11/02/2016	08/10/2021	27,549.37	65,000.00	65,330.58	330.58	63,705.14	63,705.14	0.00	0.00	1,625.43	0.00	0.00
		67,875.20	165,000.00	160,959.25	(4,040.75)	161,933.23	161,933.23	0.00	0.00	1,625.43	0.00	(2,599.41)
SCH0101A	U - Schroder Wh	olesale Aust E	quity Fund									
30/06/2020	08/10/2021	0.00	0.00	0.00	0.00	0.00	0.00	0.00	0.00	0.00	0.00	0.00
14/07/2014	08/10/2021	42,680.32	50,000.00	63,448.57	13,448.57	62,369.66	62,369.66	0.00	0.00	1,078.91	0.00	0.00
16/05/2014	08/10/2021	42,574.93	50,000.00	63,291.89	13,291.89	62,339.12	62,339.12	0.00	0.00	952.77	0.00	0.00
		85,255.26	100,000.00	126,740.46	26,740.46	124,708.78	124,708.78	0.00	0.00	2,031.68	0.00	0.00
WHT0015A	U22 - Resolution	o Cap Glbl Pro	p Sec Fund									
		0.00	0.00	0.00	0.00	0.00	0.00	0.00	0.00	768.60	0.00	0.00

For The Period 01 July 2021 - 30 June 2022

Investment		Accour	nting Treatmer	nt					Tax Treatme	ent		
Purchase Contract Date	•	Inits	Cost	Proceeds	Accounting Profit/(Loss)	Adjusted Cost Base	Reduced Cost Base	Indexed Cost Base	Indexed Gains	Discounted Gains (Gross)	Other Gains	Capital Loss
Managed Invo	estments (Australian)											
		0.00	0.00	0.00	0.00	0.00	0.00	0.00	0.00	768.60	0.00	0.00
	354,04	49.12 7	725,000.00	770,387.17	45,387.17	751,748.80	751,748.80	0.00	0.00	152,174.00	7.77	(17,009.97)
	354,04	49.12 7	725,000.00	770,387.17	45,387.17	751,748.80	751,748.80	0.00	0.00	152,174.00	7.77	(17,009.97)

* The contract date for this capital gain is outside the financial year and will be included in the relevant financial year for tax purposes

Self-managed superannuation **2022** fund annual return



Tax File Number Provided

6 SMSF auditor

Auditor's name
Title: Mr X Mrs Miss Ms Other
Family name
Boys
First given name Other given names
Tony
SMSF Auditor Number Auditor's phone number
100014140 0410712708
Postal address
GPO Box 3376
Suburb/town State/territory Postcode
Rundle Mall SA 5000
Date audit was completed A A A A A A A A A A A A A A A A A A A
Was Part A of the audit report qualified? B No X Yes
Was Part B of the audit report qualified? C No X Yes
If Part B of the audit report was qualified, have the reported issues been rectified? D No D Yes D

7 Electronic funds transfer (EFT)

We need your self-managed super fund's financial institution details to pay any super payments and tax refunds owing to you.

A Fund's financial institution account details

This account is used for super contributions and rollovers. Do not provide a tax agent account here.

Fund BSB number		Fund account number						
Fund account name								
I would like my tax refunds made to this account. \mathbf{X} Go to C.								

B Financial institution account details for tax refunds

This account is used for tax refunds. You can provide a tax agent account here.

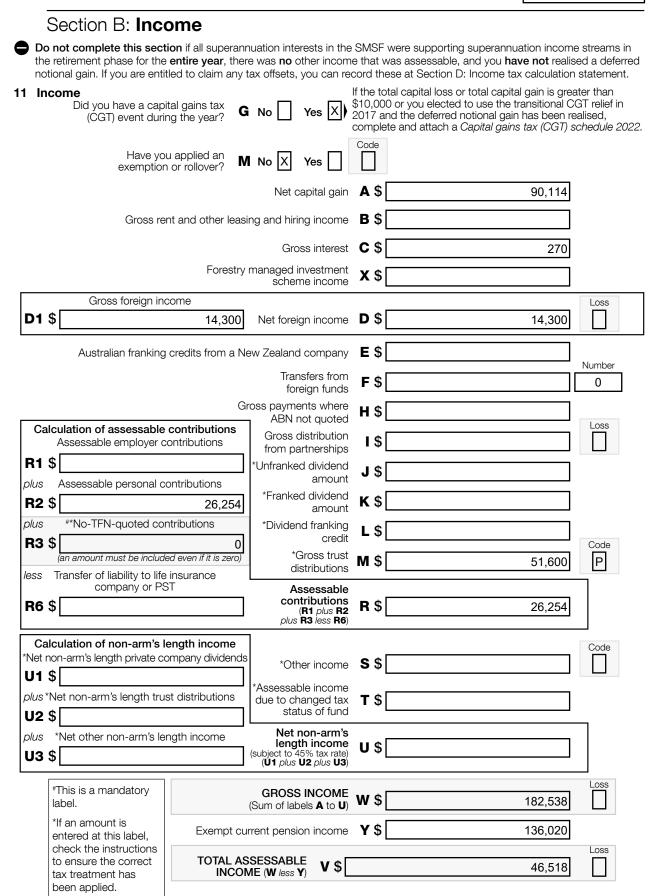
BSB number Account name

Account number

C Electronic service address alias

Provide the electronic service address alias (ESA) issued by your SMSF messaging provider. (For example, SMSFdataESAAlias). See instructions for more information.

				Tax File Number Provided			
8	Status of SMSF	Australian superannuation fund	A No	Yes X	Fund benefit structu	ire B	A Code
		e fund trust deed allow acceptance of /ernment's Super Co-contribution and Low Income Super Amounts?	C No	Yes X			
9	Was the fund wound up during the income year?						
	No X Yes)	If yes, provide the date on / which the fund was wound up /	Month	Year	Have all tax lodgment and payment obligations been met?	No	Yes
10	Exempt current pension income						
	Did the fund pay retirement phase superannuation income stream benefits to one or more members in the income year?						
	To claim a tax exemption for current pension income, you must pay at least the minimum benefit payment under the law. Record exempt current pension income at Label A.						the law.
	No Go to Section B: Income.						
	Yes X Exempt cu	urrent pension income amount A\$	13	6,020			
	Which method did you use to calculate your exempt current pension income?						
		Segregated assets method B					
	Unsegregated assets method $C(X)$ Was an actuarial certificate obtained? D Yes X Did the fund have any other income that was assessable?						
	E Yes X Go to	Section B: Income.					
	No Choosing 'No' means that you do not have any assessable income, including no-TFN quoted contributions. Go to Section C: Deductions and non-deductible expenses. (Do not complete Section B: Income.)						ons.
		led to claim any tax offsets, you can lis on D: Income tax calculation statement					



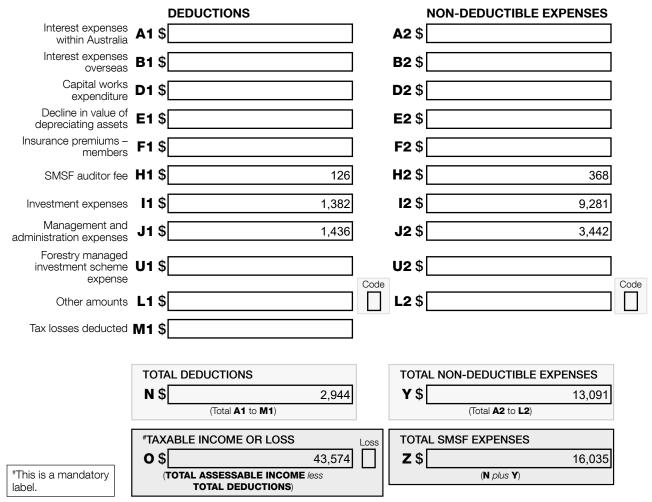
Page 4

OFFICIAL: Sensitive (when completed)

Section C: Deductions and non-deductible expenses

12 Deductions and non-deductible expenses

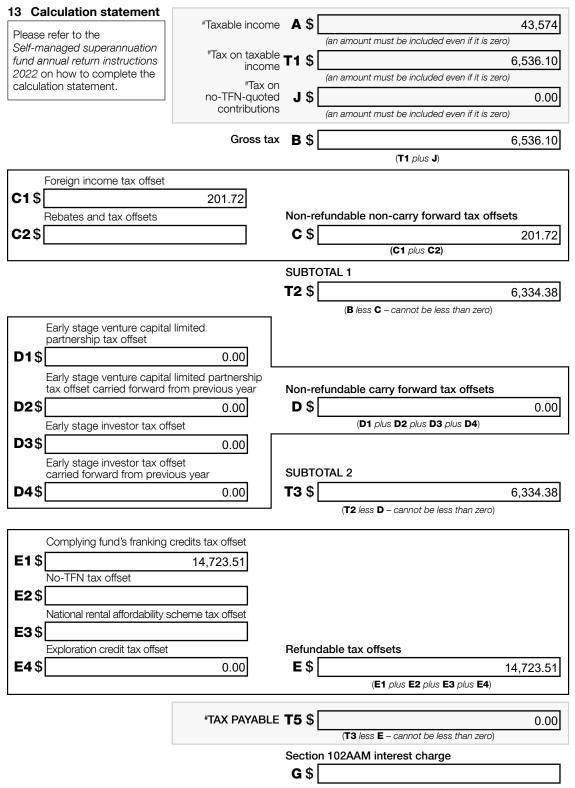
Under 'Deductions' list all expenses and allowances you are entitled to claim a deduction for. Under 'Non-deductible expenses', list all other expenses or normally allowable deductions that you cannot claim as a deduction (for example, all expenses related to exempt current pension income should be recorded in the 'Non-deductible expenses' column).



Section D: Income tax calculation statement

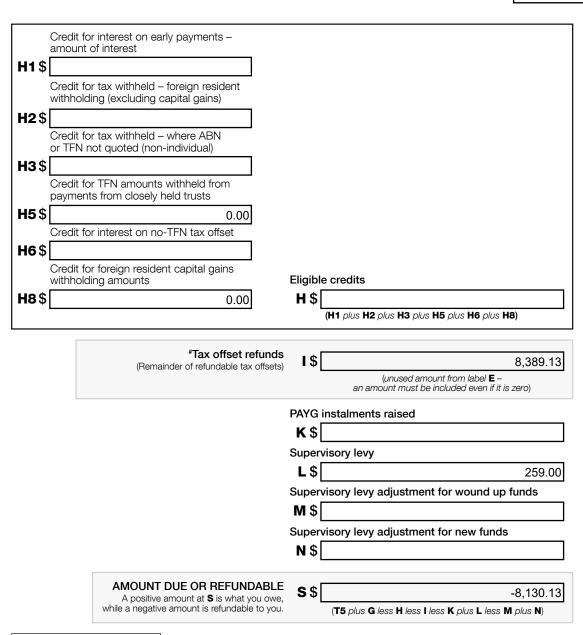
#Important:

Section B label R3, Section C label O and Section D labels A,T1, J, T5 and I are mandatory. If you leave these labels blank, you will have specified a zero amount.



OFFICIAL: Sensitive (when completed)

Tax File Number Provided




*This is a mandatory label.

Section E: Losses

14 Losses

If total loss is greater than \$100,000, complete and attach a Losses schedule 2022. Tax losses carried forward to later income years

Net capital losses carried forward to later income years



Section F: Member information						
MEMBER 1 Title: Mr X Mrs Miss Other						
Family name						
Seaton						
	er giver	n n	ames			
Graeme Robert			Day Month	Year		
Member's TFN See the Privacy note in the Declaration. Provided			Date of birth Provide			
Contributions OPENING ACCOUNT BALANCE	\$		1,345,461.57			
Refer to instructions for completing these labels.		•	Proceeds from primary residence disposal			
Employer contributions	Н	\$	Day Month Year			
A \$	Н	11	Receipt date / / / /			
ABN of principal employer			Assessable foreign superannuation fund amount			
A1	I	\$				
Personal contributions	_		Non-assessable foreign superannuation fund amount	unt		
B \$	J	\$				
CGT small business retirement exemption C \$	к	¢	Transfer from reserve: assessable amount			
CGT small business 15-year exemption amount	n	φ	Transfer from reserve: non-assessable amount			
D \$	L	\$				
Personal injury election			Contributions from non-complying funds			
E \$	т	¢	and previously non-complying funds			
Spouse and child contributions		Φ	Any other contributions			
F \$			(including Super Co-contributions			
Other third party contributions G	Μ	\$	and Low Income Super Amounts)			
		Ψ				
TOTAL CONTRIBUTIONS	5 N	\$				
			(Sum of labels A to M)			
Other transactions	~	¢	Allocated earnings or losses	1		
	0	Φ	Inward rollovers and transfers	l		
Accumulation phase account balance	Р	\$				
S1 \$0.00	•	Ψ	Outward rollovers and transfers			
Retirement phase account balance – Non CDBIS	Q	\$				
S2 \$ 1,173,922.52			Lump Sum payments Code	е		
Retirement phase account balance	R1	\$				
- CDBIS			Income stream payments Code	e		
S3 \$ 0.00	R2	\$	57,000.00 M	l		
0 TRIS Count CLOSING ACCOUNT BALANCE	S	\$	(S1 plus S2 plus S3)			
Accumulation phase value	• X1	\$				
Retirement phase value	• X2	\$				
Outstanding limited recourse borrowing arrangement amount	e Y	\$				

Tax File Number Provided

I

Tax File Number Provided **MEMBER 2** Mrs X Miss Ms Other Title: Mr Family name Seaton First given name Other given names Judith Anne Day Month Year Member's TFN See the Privacy note in the Declaration. Provided Date of birth Provided Contributions OPENING ACCOUNT BALANCE \$ 1,768,341.01 Proceeds from primary residence disposal Refer to instructions for completing these labels. **H**\$ Employer contributions Day Month Yea **A** \$ H1 Receipt date ABN of principal employer Assessable foreign superannuation fund amount A1 1\$ Personal contributions Non-assessable foreign superannuation fund amount В\$ 26,254.20 **J**\$ CGT small business retirement exemption Transfer from reserve: assessable amount **C** \$ **K**\$ CGT small business 15-year exemption amount Transfer from reserve: non-assessable amount **D** \$ L \$ Personal injury election Contributions from non-complying funds and previously non-complying funds **E** \$ Т\$ Spouse and child contributions Any other contributions **F** \$ (including Super Co-contributions Other third party contributions and Low Income Super Amounts) **G** \$ **M** \$ TOTAL CONTRIBUTIONS 26,254.20 N \$ (Sum of labels A to M) Allocated earnings or losses Loss Other transactions **O** \$ 157,547.19 L Inward rollovers and transfers Accumulation phase account balance Р\$ S1 \$ 356,902.57 Outward rollovers and transfers Retirement phase account balance **Q** \$ - Non CDBIS Lump Sum payments Code **S2** \$ 1,196,891.25 **R1**\$ 26,254.20 G Retirement phase account balance CDBIS Income stream payments Code **S3**\$ 0.00 **R2** \$ 57,000.00 Μ 0 TRIS Count CLOSING ACCOUNT BALANCE **S** \$ 1,553,793.82 (S1 plus S2 plus S3) Accumulation phase value X1 \$ Retirement phase value X2 \$ Outstanding limited recourse **Y** \$ borrowing arrangement amount

Tax File Number Provided

15	Section H: Assets and liabilities							
15a	Australian managed investments	Listed trusts	A \$					
		Unlisted trusts	в\$					
		Insurance policy	c \$					
	Ot	her managed investments		2,159,006				
15b	Australian direct investments	Cash and term deposits	E \$	426,991				
	Limited recourse borrowing arrangement							
	Australian residential real property	_						
	J1 \$	Loans	G \$					
	Australian non-residential real property	Listed shares	Н\$					
	J2 \$ Overseas real property	Unlisted shares	I \$					
	J3 \$				٦			
	Australian shares	Limited recourse borrowing arrangements	J \$					
	J4 \$	Non-residential	к \$		-			
	Overseas shares	real property Residential						
	J5 \$	real property	L \$					
	Other	Collectables and personal use assets	м \$					
	J6 \$	Other assets		141,718				
	Property count		•					
	J7							
15c	Other investments	Crypto-Currency	N \$					
15d	Overseas direct investments	Overseas shares	Р\$					
	Overseas no	on-residential real property	Q \$					
	Overse	as residential real property	R \$					
	Overse	eas managed investments	S \$					
		Other overseas assets	т \$					
	TOTAL AUSTRALIAN AN (Sum of lab	ND OVERSEAS ASSETS bels A to T)	U \$	2,727,715				
15e	In-house assets Did the fund have a loan to, lease to or investment in, related parties (known as in-house assets) at the end of the income year?		\$					

			Tax File Number	Provided
15f	Limited recourse borrowing arrangements If the fund had an LRBA were the LRBA borrowings from a licensed financial institution? Did the members or related parties of the fund use personal guarantees or other security for the LRBA?	A No Yes B No Yes		
16	LIABILITIES Borrowings for limited recourse borrowing arrangements V1 \$ Permissible temporary borrowings V2 \$ Other borrowings		¢ [
	Total member clos (total of all CLOSING ACCOUNT BALANCEs fro	ing account balances om Sections F and G) W Reserve accounts X	\$	2,727,715

Section I: Taxation of financial arrangements 17 Taxation of financial arrangements (TOFA) Total TOFA gains H \$ Total TOFA losses I \$ Section J: Other information Family trust election status

Family trust election status		
If the trust or fund has made, or is making, a family trust election, wr specified of the election (for example, for the 2021)		
If revoking or varying a family trust election, print R for and complete and attach the <i>Family trust election</i> ,	revoke or print V for variation, , revocation or variation 2022. B	
Interposed entity election status		
If the trust or fund has an existing election, write the earliest inco- or fund is making one or more elections this year, write specified and complete an <i>Interposed entity election or revo</i>	the earliest income year being C	
If revoking an interposed entity e and attach the <i>Interposed entit</i>	ection, print R , and complete p election or revocation 2022.	

Date

Section K: Declarations



Penalties may be imposed for false or misleading information in addition to penalties relating to any tax shortfalls.

Important

Before making this declaration check to ensure that all income has been disclosed and the annual return, all attached schedules and any additional documents are true and correct in every detail. If you leave labels blank, you will have specified a zero amount or the label was not applicable to you. If you are in doubt about any aspect of the annual return, place all the facts before the ATO.

Privacy

The ATO is authorised by the *Taxation Administration Act 1953* to request the provision of tax file numbers (TFNs). We will use the TFN to identify the entity in our records. It is not an offence not to provide the TFN. However if you do not provide the TFN, the processing of this form may be delayed.

Taxation law authorises the ATO to collect information and disclose it to other government agencies. For information about your privacy go to **ato.gov.au/privacy**

TRUSTEE'S OR DIRECTOR'S DECLARATION:

I declare that, the current trustees and directors have authorised this annual return and it is documented as such in the SMSF's records. I have received a copy of the audit report and are aware of any matters raised therein. The information on this annual return, including any attached schedules and additional documentation is true and correct.

Authorised trustee's,	director's or public officer's signature	

Title: Mr X Mrs Miss	Ms Other				
Family name					
Seaton					
First given name		Other given names			
Graeme Robert					
Phone number					
Non-individual trustee name	(if applicable)				
G & J Seaton Pty Ltd					
ABN of non-individual trustee		and complete this annual return	n Hrs		
The Commissioner of Taxation, as Registrar of the Australian Business Register, may use the ABN and business details which you provide on this annual return to maintain the integrity of the register. For further information, refer to the instructions.					
	ed superannuation fund to the trustees have giver	n me a declaration stating that t	prepared in accordance with information the information provided to me is true and		
Tax agent's signature					
			Day Month Year		
Tax agent's contact det	ails				
Title: Mr Mrs X Miss	Ms Other				
Family name					
Gargar					
First given name		Other given names			
Michelle					
Tax agent's practice					
Superannuation Profession	onals Pty Ltd				
Tax agent's phone number		Reference number	Tax agent number		
+61756496824		SEATSF	25966377		

Capital gains tax (CGT) schedule

2022

When completing this form	

Print clearly, using a black or dark blue pen only.

Use BLOCK L	_ETTERS a	and print	one chara	acter in e	ach box.
3 M I T	H S	T			

Do not use correction fluid or covering stickers.

Sign next to any corrections with your full signature (not initials).

- Use in conjunction with company, trust, fund income tax return or the self-managed superannuation fund annual return.
- Refer to the Guide to capital gains tax 2022 available on our website at ato.gov.au for instructions on how to complete this schedule.

 Tax file number (TFN)
 Provided

 Image: the set of the

However, if you don't it could increase the chance of delay or error in processing your form.

Australian business number (ABN) 79507287331

Taxpayer's name

Seaton SF

1 Current year capital gains and capital losses

Shares in companies		Capital gain	Capital loss
listed on an Australian securities exchange	A \$		К\$
Other shares	В\$		L \$
Units in unit trusts listed on an Australian securities exchange	C \$		M\$17,009
Other units	D \$		N \$
Real estate situated in Australia	Е\$		O \$
Other real estate	F \$		Р\$
Amount of capital gains from a trust (including a managed fund)	G \$	152,180	
Collectables	Н\$		Q \$
Other CGT assets and any other CGT events	I\$		R \$
Amount of capital gain previously deferred under transitional CGT relief for superannuation funds	S \$	0	Add the amounts at labels K to R and write the total in item 2 label A – Total current year capital losses .
Total current year capital gains	J \$	152,180	

100017996BW

		Tax File Number	Provided
2	Capital losses		
	Total current year capital losses	A \$	17,009
	Total current year capital losses applied	в\$	17,009
	Total prior year net capital losses applied	C \$	
	Total capital losses transferred in applied (only for transfers involving a foreign bank branch or permanent establishment of a foreign financial entity)		
	Total capital losses applied	E \$	17,009
		Add amounts at B , C an	d D .
3	Unapplied net capital losses carried forward		
	Net capital losses from collectables carried forward to later income years	A \$	
	Other net capital losses carried forward to later income years	В\$	
		Add amounts at A and E to label V – Net capital I to later income years o	osses carried forward
4	CGT discount		
	Total CGT discount applied	A \$	45,057
5	CGT concessions for small business		
	Small business active asset reduction	A \$	
	Small business retirement exemption	в\$	
	Small business rollover	C \$	
	Total small business concessions applied	D \$	
6	Net capital gain		
•	Net capital gain	A \$	90,114
		1J less 2E less 4A less 5 zero). Transfer the amoun capital gain on your tax	5D (cannot be less than nt at A to label A – Net

100017996BW

		Tax File Number	Provided
7	Earnout arrangements		
	Are you a party to an earnout arrangement? A Yes, as a buyer \square (Print \mathcal{X} in the appropriate box.)	Yes, as a seller	No
	If you are a party to more than one earnout arrangement, copy and attac details requested here for each additional earnout arrangement.	ch a separate sheet to thi	s schedule providing the
	How many years does the earnout arrangement run for?		
	What year of that arrangement are you in?		
	If you are the seller, what is the total estimated capital proceeds from the earnout arrangement? D \$		
	Amount of any capital gain or loss you made under E \$		
	Request for amendment		
	If you received or provided a financial benefit under a look-through earnout rig to seek an amendment to that earlier income year, complete the following:	ght created in an earlier ir	ncome year and you wish
	Income year earnout right created F		
	Amended net capital gain or capital losses carried forward G \$		
8	Other CGT information required (if applicable)		CODE
	Small business 15 year exemption – exempt capital gains ${\ \ \ A \ \ }$		/
	Capital gains disregarded by a foreign resident B \$		
	Capital gains disregarded as a result of a scrip for scrip rollover $$ C \$		
	Capital gains disregarded as a result of an inter-company asset rollover $$ D \$		
	Capital gains disregarded by a demerging entity E \$		

Tax File Number Prov

Provided

Taxpayer's declaration

If the schedule is not lodged with the income tax return you are required to sign and date the schedule.

Important

Before making this declaration check to ensure that all the information required has been provided on this form and any attachments to this form, and that the information provided is true and correct in every detail. If you are in doubt about any aspect of the tax return, place all the facts before the ATO. The income tax law imposes heavy penalties for false or misleading statements.

Privacy

Taxation law authorises the ATO to collect information and disclose it to other government agencies. This includes personal information of the person authorised to sign the declaration. For information about your privacy go to ato.gov.au/privacy

I declare that the information on this form is true and correct.	
Signature	
	Date
	Day Month Year
Contact name	
Graeme Robert Seaton	
Daytime contact number (include area code)	

100017996BP

2022

Losses schedule

Companies and trusts that do not join consolidated groups should complete and attach this schedule to their 2022 tax return. Superannuation funds should complete and attach this schedule to their 2022 tax return. Print neatly in BLOCK LETTERS with a black or blue ballpoint pen only. Print one letter or number in each box. Do not use correction fluid or tape. Place χ in all applicable boxes. Refer to *Losses schedule instructions 2022*, available on our website **ato.gov.au** for instructions on how to complete this schedule. Tax file number (TFN) Provided Name of entity Seaton SF

Australian business number

79507287331

Part A - Losses carried forward to the 2022-23 income year - excludes film losses

1	Tax losses carried forward to later inco	ome years		
		Year of loss		·
		G021–22	В	
		2020–G1	С	
		2019–20	D	
		2018–19	Ε	
		2017–18	F	
		2016–17 and earlier income years	G	
		Total	U	
	Transfer the	amount at U to the Tax losses carried	forw	ard to later income years label on your tax return.

2 Net capital losses carried forward to later income years

Year of loss	
2021–22	н
2020–21	1
2019–20	J
2018–19	К
2017–18	L
2016–17 and earlier income years	Μ
Total	v
Transfer the amount at V to the Net capital losses carried for	www.execution.come years label on your tax return

...

		-	Tax File Number	Provided
Part B – Ownership and b	ousiness continuity	/ te	est – company and	listed widely held trust only
Complete item 3 of Part B if a loss is being of the second se	carried forward to later income ye	ears	and the business co	ontinuity test has to be
satis ied in relation to that loss. Do not complete items 1 or 2 of Part B if, in				deduction, applied
against a net capital gain or, in the case of co	ompanies, losses have not been	tran	sferred in or out.	
Whether continuity of majority	Year of loss			
ownership test passed	2021–22	A	Yes No	
Note: If the entity has deducted, applied, transferred in or transferred out (as applicable) in the 2021–22 income year a loss incurred in	2020–21	В	Yes No	
any of the listed years, print X in the Yes or No box to indicate whether the entity has satis ied	2019–20	С	Yes No	
the continuity of majority ownership test in respect of that loss.	2018–19	D	Yes No	
	2017–18	Е		
	2016–17 and earlier	F		
	income years	•		
2 Amount of losses deducted/applied for business continuity test is satisfied – e		orit	y ownership test is	not passed but the
	Tax losses	G		
	Net capital losses	н		
B Losses carried forward for which the applied in later years – excludes film losse		be	satisfied before th	ey can be deducted/
	Tax losses	I		
	Net capital losses	J		
	_			
Do current year loss provisions apply Is the company required to calculate its taxa	ble income or tax loss for			
the year under Subdivision 165-B or its net cap for the year under Subdivision 165-CB of the <i>Ir</i>	bital gain or net capital loss ncome Tax Assessment Act	K	Yes No	
<i>1997</i> (ITAA 1997)?				
Part C – Unrealised losses - co	ompany only			
Note: These questions relate to the operation of	Subdivision 165-CC of ITAA 1997.			
Has a changeover time occurred in relation to after 1.00pm by legal time in the Australian Ca 11 November 1999?		L	Yes No	
If you printed \boldsymbol{X} in the \boldsymbol{No} box at $\boldsymbol{L},$ do not compl	ete M , N or O .			
At the changeover time did the company satist net asset value test under section 152-15 of IT.		М	Yes No	
If you printed X in the No box at M , has the cor it had an unrealised net loss at the changeover		N	Yes No	
If you printed X in the Yes box at N , what was unrealised net loss calculated under section 16		0		

	Та	x File Number	Provided
Part D – Life insurance companies			
Complying superannuation class tax losses carried forward to later income years	Ρ		
Complying superannuation net capital losses carried forward to later income years	Q		
Part E – Controlled foreign company losses			
Current year CFC losses	м		
CFC losses deducted	Ν		
CFC losses carried forward	0		
Part F – Tax losses reconciliation statement			
Balance of tax losses brought forward from the prior income year	Α		
ADD Uplift of tax losses of designated infrastructure project entities	в		
SUBTRACT Net forgiven amount of debt	_		
	_		
ADD Tax loss incurred (if any) during current year	D		
ADD Tax loss amount from conversion of excess franking offsets	Ε		
SUBTRACT Net exempt income	F		
SUBTRACT Tax losses forgone	G		
SUBTRACT Tax losses deducted	H		
SUBTRACT Tax losses transferred out under Subdivision 170-A (only for transfers involving a foreign bank branch or a PE of a foreign financial entity)	I		
Total tax losses carried forward to later income years	J		
Transfer the amount at J to the Tax losses carried for	ware	d to later income yea	rs label on your tax return.

Tax File Number Provided
If the schedule is not lodged with the income tax return you are required to sign and date the schedule.
Important Before making this declaration check to ensure that all the information required has been provided on this form and any attachments to this form, and that the information provided is true and correct in every detail. If you are in doubt about any aspect of the tax return, place all the facts before the ATO. The income tax law imposes heavy penalties for false or misleading statements.
Privacy Taxation law authorises the ATO to collect information and disclose it to other government agencies. This includes personal information of the person authorised to sign the declaration. For information about your privacy go to ato.gov.au/privacy

Taxpayer's declaration

I declare that the information on this form is true and correct.

Signature

		Day	Month		Year
	Date	/		/	
Contact person Da	aytime contact	number (i	nclude a	rea c	ode)
Graeme Robert Seaton					

For The Period 01 July 2021 - 30 June 2022

Transaction Date	Transaction Source	Processed Date	Last Modified By	Transaction Type	Description	Units	Amount \$	Balance \$
Distributions Re	eceived (23800)							
<u>APN AREIT F</u>	und (APN0008AU)							
10/08/2021	Bank Data Service	23/09/2022	michelle@pamilyaacco untants.com.au	o Bank Statement	APNFM LTD CLRACC AREIT02156 Distrib 50		(352.22)	(352.22)
10/09/2021	Bank Data Service	23/09/2022	michelle@pamilyaacco untants.com.au	o Bank Statement	APNFM LTD CLRACC AREIT02156 Distrib 50 [System Matched Income Data]		(352.22)	(704.44)
11/10/2021	Bank Data Service	23/09/2022	michelle@pamilyaacco untants.com.au	o Bank Statement	APNFM LTD CLRACC AREIT02156 Distrib 50		(352.22)	(1,056.66)
10/11/2021	Bank Data Service	23/09/2022	michelle@pamilyaacco untants.com.au	o Bank Statement	APNFM LTD CLRACC AREIT02156 Distrib 50 [System Matched Income Data]		(352.22)	(1,408.88)
10/12/2021	Bank Data Service	23/09/2022	michelle@pamilyaacco untants.com.au	o Bank Statement	APNFM LTD CLRACC AREIT02156 Distrib 50		(352.22)	(1,761.10)
10/01/2022	Bank Data Service	23/09/2022	michelle@pamilyaacco untants.com.au	o Bank Statement	APNFM LTD CLRACC AREIT02156 Distrib 50 [System Matched Income Data]		(352.22)	(2,113.32)
10/02/2022	Bank Data Service	23/09/2022	michelle@pamilyaacco untants.com.au	o Bank Statement	APNFM LTD CLRACC AREIT02156 Distrib 50		(352.22)	(2,465.54)
10/03/2022	Bank Data Service	23/09/2022	michelle@pamilyaacco untants.com.au	o Bank Statement	APNFM LTD CLRACC AREIT02156 Distrib 50 [System Matched Income Data]		(352.22)	(2,817.76)
11/04/2022	Bank Data Service	23/09/2022	michelle@pamilyaacco untants.com.au	o Bank Statement	APNFM LTD CLRACC AREIT02156 Distrib 50 [System Matched Income Data]		(352.22)	(3,169.98)
10/05/2022	Bank Data Service	23/09/2022	michelle@pamilyaacco untants.com.au	o Bank Statement	APNFM LTD CLRACC AREIT02156 Distrib 50 [System Matched Income Data]		(352.22)	(3,522.20)
10/06/2022	Bank Data Service	23/09/2022	michelle@pamilyaacco untants.com.au	o Bank Statement	APNFM LTD CLRACC AREIT02156 Distrib 50		(352.22)	(3,874.42)
30/06/2022	michelle@pamilyaacco untants.com.au	23/09/2022	michelle@pamilyaacco untants.com.au	o General Journal	APn AREIT dist rec		(352.22)	(4,226.64)
30/06/2022	michelle@pamilyaacco untants.com.au	23/09/2022		General Journal	APN0008AU - APN AREIT Fund - Custom Tax Data - 30/06/2022		0.00	(4,226.64)
							(4,226.64)	(4,226.64)
Hyperion Sma	Il Growth Companies Fd ((BNT0101AU9)						
30/06/2022	michelle@pamilyaacco untants.com.au	23/09/2022	michelle@pamilyaacco untants.com.au	o General Journal	Hyperion Small growth distn receivable		(7,044.03)	(7,044.03)
30/06/2022	michelle@pamilyaacco untants.com.au	23/09/2022		General Journal	BNT0101AU9 - Hyperion Small Growth Companies Fd - Custom Tax Data - 30/06/2022		0.00	(7,044.03)
							(7,044.03)	(7,044.03)

Pendal Wholesale Property Securities (BTA0061AU)

Transaction Date	Transaction Source	Processed Date	Last Modified By	Transaction Type	Description	Units	Amount \$	Balance \$
07/10/2021	Bank Data Service	23/09/2022	michelle@pamilyaacco untants.com.au	Bank Statement	PENDAL PENDAL0002567388 50		(237.72)	(237.72)
07/01/2022	Bank Data Service	23/09/2022	michelle@pamilyaacco untants.com.au	Bank Statement	PENDAL PENDAL0002657408 50		(594.31)	(832.03)
06/04/2022	Bank Data Service	23/09/2022	michelle@pamilyaacco untants.com.au	Bank Statement	PENDAL PENDAL0002919488 50		(582.42)	(1,414.45)
30/06/2022	michelle@pamilyaacco untants.com.au	23/09/2022	michelle@pamilyaacco untants.com.au	General Journal	Pendal Property securities distn receivable		(7,564.29)	(8,978.74)
30/06/2022	michelle@pamilyaacco untants.com.au	23/09/2022		General Journal	BTA0061AU - Pendal Wholesale Property Securities - Custom Tax Data - 30/06/2022		0.00	(8,978.74)
							(8,978.74)	(8,978.74)
Bentham Ws (Global Income Fund (CSA	<u>(0038AU)</u>						
10/08/2021	Bank Data Service	23/09/2022	michelle@pamilyaacco untants.com.au	Bank Statement	FPSL DISTRIBUTIO FPL DI 400207032 50		(241.90)	(241.90)
08/09/2021	Bank Data Service	23/09/2022	michelle@pamilyaacco untants.com.au	Bank Statement	FPSL DISTRIBUTIO FPL DI 400207032 50		(240.71)	(482.61)
13/10/2021	Bank Data Service	23/09/2022	michelle@pamilyaacco untants.com.au	Bank Statement	FPSL DISTRIBUTIO FPL DI 400207032 50		(240.98)	(723.59)
08/11/2021	Bank Data Service	23/09/2022	michelle@pamilyaacco untants.com.au	Bank Statement	FPSL DISTRIBUTIO FPL DI 400207032 50		(316.09)	(1,039.68)
08/12/2021	Bank Data Service	23/09/2022	michelle@pamilyaacco untants.com.au	Bank Statement	FPSL DISTRIBUTIO FPL DI 400207032 50		(315.77)	(1,355.45)
11/01/2022	Bank Data Service	23/09/2022	michelle@pamilyaacco untants.com.au	Bank Statement	FPSL DISTRIBUTIO FPL DI 400207032 50		(314.35)	(1,669.80)
08/02/2022	Bank Data Service	23/09/2022	michelle@pamilyaacco untants.com.au	Bank Statement	FPSL DISTRIBUTIO FPL DI 400207032 50		(315.73)	(1,985.53)
08/03/2022	Bank Data Service	23/09/2022	michelle@pamilyaacco untants.com.au	Bank Statement	FPSL DISTRIBUTIO FPL DI 400207032 50		(317.06)	(2,302.59)
12/04/2022	Bank Data Service	23/09/2022	michelle@pamilyaacco untants.com.au	Bank Statement	FPSL DISTRIBUTIO FPL DI 400207032 50		(316.49)	(2,619.08)
09/05/2022	Bank Data Service	23/09/2022	michelle@pamilyaacco untants.com.au	Bank Statement	FPSL DISTRIBUTIO FPL DI 400207032 50		(318.48)	(2,937.56)
08/06/2022	Bank Data Service	23/09/2022	michelle@pamilyaacco untants.com.au	Bank Statement	FPSL DISTRIBUTIO FPL DI 400207032 50		(316.76)	(3,254.32)
30/06/2022	michelle@pamilyaacco untants.com.au	23/09/2022	michelle@pamilyaacco untants.com.au	General Journal	Bentham global distn receivable		(477.33)	(3,731.65)
30/06/2022	michelle@pamilyaacco	23/09/2022		General Journal	CSA0038AU - Bentham Ws Global Income Fund -		0.00	(3,731.65)
	untants.com.au				Custom Tax Data - 30/06/2022		(3,731.65)	(3,731.65)

Transaction Date	Transaction Source	Processed Date	Last Modified By	Transaction Type	Description	Units Amount \$	Balance \$
SGH Ice (ETL	<u>.0062AU)</u>						
10/01/2022	Bank Data Service	23/09/2022	michelle@pamilyaacco untants.com.au	Bank Statement	SGH SGH0002660096 50	(604.62)	(604.62)
30/06/2022	michelle@pamilyaacco untants.com.au	23/09/2022	michelle@pamilyaacco untants.com.au	General Journal	SGH distn receivable	(15,419.50)	(16,024.12)
30/06/2022	michelle@pamilyaacco untants.com.au	23/09/2022		General Journal	ETL0062AU - SGH Ice - Custom Tax Data - 30/06/2022	0.00	(16,024.12)
						(16,024.12)	(16,024.12)
Fidelity Aust E	Equities Fund (FID0008AU	<u>l)</u>					
11/10/2021	Bank Data Service	23/09/2022	michelle@pamilyaacco untants.com.au	Bank Statement	FIL RESPONSIBLE FIL0004597606 50 [System Matched Income Data]	(95.74)	(95.74)
11/01/2022	Bank Data Service	23/09/2022	michelle@pamilyaacco untants.com.au	Bank Statement	FIL RESPONSIBLE FIL0004778635 50 [System Matched Income Data]	(3,497.54)	(3,593.28)
08/04/2022	Bank Data Service	23/09/2022	michelle@pamilyaacco untants.com.au	Bank Statement	FIL RESPONSIBLE FIL0004876049 50	(3,060.57)	(6,653.85)
30/06/2022	michelle@pamilyaacco untants.com.au	23/09/2022	michelle@pamilyaacco untants.com.au	General Journal	Fidelity Aust dist receivable	(21,357.76)	(28,011.61)
30/06/2022	michelle@pamilyaacco untants.com.au	23/09/2022		General Journal	FID0008AU - Fidelity Aust Equities Fund - Generate Tax Data - 30/06/2022	0.00	(28,011.61)
						(28,011.61)	(28,011.61)
Fidelity Global	I Emerging Markets Fd (Fl	ID0031AU3)					
30/06/2022	michelle@pamilyaacco untants.com.au	03/10/2022	michelle@pamilyaacco untants.com.au	General Journal	Fidelity Global distn receivable	(810.04)	(810.04)
30/06/2022	michelle@pamilyaacco untants.com.au	03/10/2022		General Journal	FID0031AU3 - Fidelity Global Emerging Markets Fd - Generate Tax Data - 30/06/2022	0.00	(810.04)
						(810.04)	(810.04)
Frenklin Clebs	al Crowth Fund CLW (FD]					(810.04)	(810.04)
	al Growth Fund-CI W (FR	,					
30/06/2022	michelle@pamilyaacco untants.com.au		michelle@pamilyaacco untants.com.au	General Journal	Franklin Global distn receivable	(331.88)	× ,
30/06/2022	michelle@pamilyaacco untants.com.au	23/09/2022		General Journal	FRT0009AU - Franklin Global Growth Fund-Cl W - Custom Tax Data - 30/06/2022	0.00	(331.88)
						(331.88)	(331.88)
Greencape W	sale Broadcap Fund (HO	<u>N0034AU)</u>					
13/10/2021	Bank Data Service	23/09/2022	michelle@pamilyaacco untants.com.au	Bank Statement	FPL DISTRIBUTION FPL DI 400206786 50	(1,627.27)	(1,627.27)

For The Period 01 July 2021 - 30 June 2022

Transaction Date	Transaction Source	Processed Date	Last Modified By	Transaction Type	Description	Units Amount \$	Balance \$
13/01/2022	Bank Data Service	23/09/2022	michelle@pamilyaacco untants.com.au	Bank Statement	FPL DISTRIBUTION FPL DI 400206786 50	(1,157.33)	(2,784.60)
12/04/2022	Bank Data Service	23/09/2022	michelle@pamilyaacco untants.com.au	Bank Statement	FPL DISTRIBUTION FPL DI 400206786 50	(930.59)	(3,715.19)
30/06/2022	michelle@pamilyaacco untants.com.au	23/09/2022	michelle@pamilyaacco untants.com.au	General Journal	Greencape Broadcap distn receivable	(20,129.97)	(23,845.16)
30/06/2022	michelle@pamilyaacco untants.com.au	23/09/2022		General Journal	HOW0034AU - Greencape Wsale Broadcap Fund - Custom Tax Data - 30/06/2022	0.00	(23,845.16)
						(23,845.16)	(23,845.16)
Ardea Real Ou	utcome Fund (HOW0098A	<u>4U)</u>					
13/10/2021	Bank Data Service	23/09/2022	michelle@pamilyaacco untants.com.au	Bank Statement	FPL DISTRIBUTION FPL DI 400298288 50	(579.65)	(579.65)
12/01/2022	Bank Data Service	23/09/2022	michelle@pamilyaacco untants.com.au	Bank Statement	FPL DISTRIBUTION FPL DI 400298288 50	(351.10)	(930.75)
12/04/2022	Bank Data Service	23/09/2022	michelle@pamilyaacco untants.com.au	Bank Statement	FPL DISTRIBUTION FPL DI 400298288 50	(347.65)	(1,278.40)
30/06/2022	michelle@pamilyaacco untants.com.au	23/09/2022	michelle@pamilyaacco untants.com.au	General Journal	Ardea distn receivable	(4,358.18)	(5,636.58)
30/06/2022	michelle@pamilyaacco untants.com.au	23/09/2022		General Journal	HOW0098AU - Ardea Real Outcome Fund - Custom Tax Data - 30/06/2022	0.00	(5,636.58)
						(5,636.58)	(5,636.58)
Investors Mutu	ual Australian Share Fund	<u>I (IML0002AU)</u>					
07/01/2022	Bank Data Service	23/09/2022	michelle@pamilyaacco untants.com.au	Bank Statement	INVESTORS MUTUAL Distribution IML00 50	(4,144.91)	(4,144.91)
30/06/2022	michelle@pamilyaacco untants.com.au	23/09/2022	michelle@pamilyaacco untants.com.au	General Journal	Investors Mutual distn receivable	(17,639.17)	(21,784.08)
30/06/2022	michelle@pamilyaacco untants.com.au	23/09/2022		General Journal	IML0002AU - Investors Mutual Australian Share Fund - Custom Tax Data - 30/06/2022	0.00	(21,784.08)
						(21,784.08)	(21,784.08)
Janus Hender	son Aust Fixed Interest (I	<u>OF0046AU)</u>					
08/10/2021	Bank Data Service	23/09/2022	michelle@pamilyaacco untants.com.au	Bank Statement	Janus Henderson 200025427 DVND 56	(291.22)	(291.22)
30/06/2022	michelle@pamilyaacco untants.com.au	23/09/2022		General Journal	IOF0046AU - Janus Henderson Aust Fixed Interest - Custom Tax Data - 30/06/2022	0.00	(291.22)
	unants.com.au				interest - Custoni Tax Data - 30/00/2022	(291.22)	(291.22)

Henderson Tactical Income Trust (IOF0145AU)

For The Period 01 July 2021 - 30 June 2022

Transaction Date	Transaction Source	Processed Date	Last Modified By	Transaction Type	Description	Units Amount	Balance \$\$\$
10/01/2022	Bank Data Service	23/09/2022	michelle@pamilyaacco untants.com.au	Bank Statement	Janus Henderson 200025427 DVND 56	(86.85	i) (86.85)
07/04/2022	Bank Data Service	23/09/2022	michelle@pamilyaacco untants.com.au	Bank Statement	Janus Henderson 200025427 DVND 56	(332.84	419.69)
30/06/2022	michelle@pamilyaacco untants.com.au	23/09/2022	michelle@pamilyaacco untants.com.au	General Journal	Henderson Tactical distn receivable	(1,363.38	3) (1,783.07)
30/06/2022	michelle@pamilyaacco untants.com.au	23/09/2022		General Journal	IOF0145AU - Henderson Tactical Income Trust - Custom Tax Data - 30/06/2022	0.0	0 (1,783.07)
IFP Global Fra	anchise (MAQ0404AU)					(1,783.07	^{''}) (1,783.07)
30/06/2022	michelle@pamilyaacco	23/09/2022	michelle@pamilyaacco	General Journal	IFP distn receivable	(22,380.79	9) (22,380.79)
30/06/2022	untants.com.au michelle@pamilyaacco untants.com.au	23/09/2022	untants.com.au	General Journal	MAQ0404AU - IFP Global Franchise - Custom Tax Data - 30/06/2022	0.0	0 (22,380.79)
	untanto.oom.au				Data 00/00/2022	(22,380.79	9) (22,380.79)
Magellan Glob	<u>bal Fund (MGE0001AU)</u>						
19/01/2022	Bank Data Service	23/09/2022	michelle@pamilyaacco untants.com.au	Bank Statement	MAGELLAN MAGELLAN0002668956 50	(5,080.72	?) (5,080.72)
30/06/2022	michelle@pamilyaacco untants.com.au	23/09/2022		General Journal	MGE0001AU - Magellan Global Fund - Generate Tax Data - 30/06/2022	0.0	0 (5,080.72)
						(5,080.72	2) (5,080.72)
Magellan Infra	astructure Fd (MGE0002A	<u>U)</u>					
19/01/2022	Bank Data Service	23/09/2022	michelle@pamilyaacco untants.com.au	Bank Statement	MAGELLAN MAGELLAN0002648809 50	(2,459.80	0) (2,459.80)
30/06/2022	michelle@pamilyaacco untants.com.au		michelle@pamilyaacco untants.com.au	General Journal	Magellan Infrastructure distn receivable	(2,404.30	0) (4,864.10)
30/06/2022	michelle@pamilyaacco untants.com.au	23/09/2022		General Journal	MGE0002AU - Magellan Infrastructure Fd - Generate Tax Data - 30/06/2022	0.0	0 (4,864.10)
						(4,864.10)) (4,864.10)
Platinum - Jap	pan Fund (PLA0003AU)						
30/06/2022	michelle@pamilyaacco untants.com.au	23/09/2022	michelle@pamilyaacco untants.com.au	General Journal	Platinum Japan distn receivable	(7,268.64) (7,268.64)
30/06/2022	michelle@pamilyaacco untants.com.au	23/09/2022		General Journal	PLA0003AU - Platinum - Japan Fund - Generate Tax Data - 30/06/2022	0.0	0 (7,268.64)
						(7,268.64	(7,268.64)

Bndywn GlbOpp FxdInc T A Cl (SSB0014AU2)

Transaction Date	Transaction Source	Processed Date	Last Modified By	Transaction Type	Description	Units	Amount \$	Balance \$
10/01/2022	Bank Data Service	23/09/2022	michelle@pamilyaacco untants.com.au	Bank Statement	LEGG 10028421/DISTRIB DVND 56		(2,164.04)	(2,164.04)
30/06/2022	michelle@pamilyaacco untants.com.au	23/09/2022		General Journal	SSB0014AU2 - Bndywn GlbOpp FxdInc T A CI - Custom Tax Data - 30/06/2022		0.00	(2,164.04)
							(2,164.04)	(2,164.04)
Resolution Ca	p Glbl Prop Sec Fund (WI	<u>HT0015AU22)</u>						
15/10/2021	Bank Data Service	23/09/2022	michelle@pamilyaacco untants.com.au	Bank Statement	PINNACLE FUND SE Distribution WHT00 50 [System Matched Income Data]		(633.34)	(633.34)
17/01/2022	Bank Data Service	23/09/2022	michelle@pamilyaacco untants.com.au	Bank Statement	PINNACLE FUND SE Distribution WHT00 50		(430.93)	(1,064.27)
14/04/2022	Bank Data Service	23/09/2022	michelle@pamilyaacco untants.com.au		RESCAP RED/DIST REF: 2359289 50		(371.64)	(1,435.91)
30/06/2022	michelle@pamilyaacco untants.com.au	23/09/2022	michelle@pamilyaacco untants.com.au	General Journal	Resolution cap distn receivable		(3,071.18)	(4,507.09)
30/06/2022	michelle@pamilyaacco untants.com.au	23/09/2022		General Journal	WHT0015AU22 - Resolution Cap Glbl Prop Sec Fund - Custom Tax Data - 30/06/2022		0.00	(4,507.09)
							(4,507.09)	(4,507.09)
Contributions (2	24200)							
(Contributions) Seaton, Judith Anne - A	ccumulation (S	EAJUD00002A)					
10/02/2022	Bank Data Service	03/10/2022	michelle@pamilyaacco untants.com.au	Bank Statement	Graeme Seaton ATO refund 50		(16,254.20)	(16,254.20)
11/02/2022	Bank Data Service	03/10/2022	michelle@pamilyaacco untants.com.au	Bank Statement	GRAEME SEATON ATO refund 50		(10,000.00)	(26,254.20)
							(26,254.20)	(26,254.20)
Changes in Mar	ket Values of Investmen	<u>ts (24700)</u>						
Changes in M	arket Values of Investmer	<u>ts (24700)</u>						
01/07/2021	SYSTEM	03/10/2022		System Journal	Unrealised Gain writeback as at 01/07/2021 (FEMX.AX)		11,538.74	11,538.74
08/10/2021	Bank Data Service	23/09/2022	michelle@pamilyaacco untants.com.au	Bank Statement	PLATINUM INVEST PLAT72888PAF CWDL 50 (PLA0004AU)		4,578.73	16,117.47
08/10/2021	SYSTEM	23/09/2022		System Journal	Unrealised Gain writeback as at 08/10/2021 (PLA0004AU)		(926.57)	15,190.90
08/10/2021	Bank Data Service	23/09/2022	michelle@pamilyaacco untants.com.au	Bank Statement	pendal pendal000002574764 50 (RFA0819AU)		4,040.75	19,231.65
08/10/2021	SYSTEM	23/09/2022		System Journal	Unrealised Gain writeback as at 08/10/2021 (RFA0819AU)		(6,260.27)	12,971.38

Transaction Date	Transaction Source	Processed Date	Last Modified By	Transaction Type	Description	Units	Amount \$	Balance \$
08/10/2021	Bank Data Service	23/09/2022	michelle@pamilyaacco untants.com.au	Bank Statement	SCHRODER INVESTM SCH0004629517 50 (SCH0101AU)		(26,740.46)	(13,769.08)
08/10/2021	SYSTEM	23/09/2022		System Journal	Unrealised Gain writeback as at 08/10/2021 (SCH0101AU)		23,705.38	9,936.30
11/10/2021	Bank Data Service	23/09/2022	michelle@pamilyaacco untants.com.au	Bank Statement	MIML 1 85954 14518 50 (MAQ0464AU)		(19,238.59)	(9,302.29)
11/10/2021	SYSTEM	23/09/2022		System Journal	Unrealised Gain writeback as at 11/10/2021 (MAQ0464AU)		16,497.14	7,194.85
08/03/2022	Bank Data Service	23/09/2022	michelle@pamilyaacco untants.com.au	Bank Statement	MAGELLAN MAGELLAN0002891651 50 (Auto reprocessed due to distribution entered / deleted on 30/06/2022) (MGE0001AU)		(8,027.60)	(832.75)
08/03/2022	SYSTEM	23/09/2022		System Journal	Unrealised Gain writeback as at 08/03/2022 (MGE0001AU)		33,405.40	32,572.65
30/06/2022	Michelle Gargar	25/09/2022		System Journal	Revaluation - 30/06/2022 @ \$1.658600 (Custom) - 79,174.042600 Units on hand (WHT0015AU)		15,692.29	48,264.94
30/06/2022	Michelle Gargar	25/09/2022		System Journal	Revaluation - 30/06/2022 @ \$5.900000 (System Price) - 4,718.520000 Units on hand (FEMX.AX)		83,699.47	131,964.41
30/06/2022	Michelle Gargar	25/09/2022		System Journal	Revaluation - 30/06/2022 @ \$1.443200 (Custom) - 144,349.302300 Units on hand (HOW0034AU)		50,122.55	182,086.96
30/06/2022	Michelle Gargar	25/09/2022		System Journal	Revaluation - 30/06/2022 @ \$1.957200 (Custom) - 80,323.170000 Units on hand (FRT0009AU)		37,294.05	219,381.01
30/06/2022	Michelle Gargar	25/09/2022		System Journal	Revaluation - 30/06/2022 @ \$1.005600 (Custom) - 120,591.695200 Units on hand (CSA0038AU)		5,494.99	224,876.00
30/06/2022	Michelle Gargar	25/09/2022		System Journal	Revaluation - 30/06/2022 @ \$2.149100 (Custom) - 74,501.890000 Units on hand (MAQ0404AU)		21,642.80	246,518.80
30/06/2022	Michelle Gargar	25/09/2022		System Journal	Revaluation - 30/06/2022 @ \$1.986600 (Exit) - 60,462.416600 Units on hand (ETL0062AU)		30,878.15	277,396.95
30/06/2022	Michelle Gargar	25/09/2022		System Journal	Revaluation - 30/06/2022 @ \$0.937500 (Custom) - 118,017.809400 Units on hand (IOF0046AU)		15,897.00	293,293.95
30/06/2022	Michelle Gargar	25/09/2022		System Journal	Revaluation - 30/06/2022 @ \$0.506800 (Custom) - 118,859.880000 Units on hand (BTA0061AU)		19,100.78	312,394.73
30/06/2022	Michelle Gargar	25/09/2022		System Journal	Revaluation - 30/06/2022 @ \$0.979000 (Custom) - 47,406.072000 Units on hand		3,650.27	316,045.00

For The Period 01 July 2021 - 30 June 2022

Transaction Date	Transaction Source	Processed Date	Last Modified By	Transaction Type	Description	Units	Amount \$	Balance \$
					(IOF0145AU)			
30/06/2022	Michelle Gargar	25/09/2022		System Journal	Revaluation - 30/06/2022 @ \$0.872300 (Custom) - 77,177.617000 Units on hand (HOW0098AU)		5,742.01	321,787.01
30/06/2022	Michelle Gargar	25/09/2022		System Journal	Revaluation - 30/06/2022 @ \$1.049330 (Custom) - 87,780.372000 Units on hand (SSB0515AU)		12,693.04	334,480.05
30/06/2022	Michelle Gargar	25/09/2022		System Journal	Revaluation - 30/06/2022 @ \$3.785500 (Custom) - 16,692.820000 Units on hand (PLA0003AU)		13,150.60	347,630.65
30/06/2022	Michelle Gargar	25/09/2022		System Journal	Revaluation - 30/06/2022 @ \$1.049330 (Exit) - 30,008.400000 Units on hand (SSB0014AU)		3,511.29	351,141.94
30/06/2022	Michelle Gargar	25/09/2022		System Journal	Revaluation - 30/06/2022 @ \$0.770200 (Custom) - 87,873.460000 Units on hand (FRT0011AU)		13,831.28	364,973.22
30/06/2022	Michelle Gargar	25/09/2022		System Journal	Revaluation - 30/06/2022 @ \$1.290300 (Custom) - 50,643.410000 Units on hand (APN0008AU)		12,402.57	377,375.79
30/06/2022	Michelle Gargar	25/09/2022		System Journal	Revaluation - 30/06/2022 @ \$3.349700 (Custom) - 19,691.176700 Units on hand (BNT0101AU)		54,040.47	431,416.26
30/06/2022	Michelle Gargar	25/09/2022		System Journal	Revaluation - 30/06/2022 @ \$2.687300 (Custom) - 69,081.851700 Units on hand (IML0002AU)		19,892.91	451,309.17
30/06/2022	Michelle Gargar	25/09/2022		System Journal	Revaluation - 30/06/2022 @ \$1.326400 (Custom) - 92,473.212400 Units on hand (MGE0002AU)		(3,023.88)	448,285.29
30/06/2022	Michelle Gargar	25/09/2022		System Journal	Revaluation - 30/06/2022 @ \$32.190900 (Custom) - 6,354.270000 Units on hand (FID0008AU)		46,567.16	494,852.45
30/06/2022	Michelle Gargar	03/10/2022		System Journal	Revaluation - 30/06/2022 @ \$0.000000 - 0.000000 Units on hand (FEMX.AX)		(83,699.47)	411,152.98
30/06/2022	Michelle Gargar	03/10/2022		System Journal	Revaluation - 30/06/2022 @ \$19.696700 (Custom) - 4,718.520000 Units on hand (FID0031AU)		7,060.73	418,213.71
30/06/2022	Michelle Gargar	10/10/2022		System Journal	Revaluation - 30/06/2022 @ \$1.730000 (Custom) - 60,462.416600 Units on hand (ETL0062AU)		15,514.66	433,728.37
							433,728.37	433,728.37

Interest Received (25000)

Transaction Date	Transaction Source	Processed Date	Last Modified By	Transaction Type	Description	Units	Amount \$	Balance \$
Cash at Bank	(MBL962850210)							
30/07/2021	Bank Data Service	31/07/2021		Bank Statement	MACQUARIE CMA INTEREST PAID INTR 73		(29.63)	(29.63)
31/08/2021	Bank Data Service	01/09/2021		Bank Statement	MACQUARIE CMA INTEREST PAID INTR 73		(32.85)	(62.48)
30/09/2021	Bank Data Service	01/10/2021		Bank Statement	MACQUARIE CMA INTEREST PAID INTR 73		(30.89)	(93.37)
29/10/2021	Bank Data Service	30/10/2021		Bank Statement	MACQUARIE CMA INTEREST PAID INTR 73		(31.42)	(124.79)
30/11/2021	Bank Data Service	01/12/2021		Bank Statement	MACQUARIE CMA INTEREST PAID INTR 73		(15.29)	(140.08)
31/12/2021	Bank Data Service	01/01/2022		Bank Statement	MACQUARIE CMA INTEREST PAID INTR 73		(9.23)	(149.31)
31/01/2022	Bank Data Service	23/09/2022	michelle@pamilyaacco untants.com.au	Bank Statement	MACQUARIE CMA INTEREST PAID INTR 73		(9.21)	(158.52)
28/02/2022	Bank Data Service	23/09/2022	michelle@pamilyaacco untants.com.au	Bank Statement	MACQUARIE CMA INTEREST PAID INTR 73		(7.99)	(166.51)
31/03/2022	Bank Data Service	01/04/2022		Bank Statement	MACQUARIE CMA INTEREST PAID INTR 73		(16.84)	(183.35)
29/04/2022	Bank Data Service	30/04/2022		Bank Statement	MACQUARIE CMA INTEREST PAID INTR 73		(17.62)	(200.97)
31/05/2022	Bank Data Service	01/06/2022		Bank Statement	MACQUARIE CMA INTEREST PAID INTR 73		(19.20)	(220.17)
30/06/2022	Bank Data Service	01/07/2022		Bank Statement	MACQUARIE CMA INTEREST PAID INTR 73		(50.16)	(270.33)
							(270.33)	(270.33)
Accountancy Fe	<u>ees (30100)</u>							
Accountancy	<u>Fees (30100)</u>							
11/10/2021	Bank Data Service	10/10/2022	michelle@pamilyaacco untants.com.au	Bank Statement	SP TAX & ACC INV 2911 DT		4,345.00	4,345.00
							4,345.00	4,345.00
Administration	<u>Costs (30200)</u>							
Administration	n Costs (30200)							
11/10/2021	Bank Data Service	10/10/2022	michelle@pamilyaacco untants.com.au	Bank Statement	SP TAX & ACC INV 2911 DT		275.00	275.00
							275.00	275.00
ATO Superviso	r <u>y Levy (30400)</u>							
ATO Supervis	<u>sory Levy (30400)</u>							
14/10/2021	Bank Data Service	23/09/2022	michelle@pamilyaacco	Bank Statement	ATO ATO007000015353783 50		259.00	259.00
			untants.com.au				259.00	259.00

Transaction Date	Transaction Source	Processed Date	Last Modified By	Transaction Type	Description	Units Amount \$	Balance \$
Auditor's Remu	ineration (30700)						
Auditor's Rem	nuneration (30700)						
11/10/2021	Bank Data Service	10/10/2022	michelle@pamilyaacco	Bank Statement	SP TAX & ACC INV 2911 DT	495.00	495.00
			untants.com.au			495.00	495.00
Investment Exp	enses (37500)						
-	xpenses (00029)						
16/07/2021	Bank Data Service	10/10/2022	michelle@pamilyaacco	Bank Statement	JUNE 2021 IMS FEE DT	2,585.42	2,585.42
			untants.com.au				,
14/10/2021	Bank Data Service	10/10/2022	michelle@pamilyaacco untants.com.au	Bank Statement	SEPT 2021 IMS FEE DT	2,628.53	5,213.95
14/01/2022	Bank Data Service	10/10/2022	michelle@pamilyaacco	Bank Statement	DECEMBER 2021 IMS FEE DT	2,724.85	7,938.80
14/04/2022	Bank Data Service	10/10/2022	untants.com.au michelle@pamilyaacco	Bank Statement	30 MARCH 2022 IMS FEE DT	2,468.73	10,407.53
			untants.com.au			10,407.53	10,407.53
Danalana Daid	(44000)					10,407.55	10,407.55
Pensions Paid (· - · · /-					
			nsion) (SEAGRA00001P)				
01/07/2021	Bank Data Service	02/07/2021		Bank Statement	PP TO GR & JA SEATON 46	1,751.67	,
30/07/2021	Bank Data Service	31/07/2021		Bank Statement	PP TO GR & JA SEATON 46	1,751.67	
01/09/2021	Bank Data Service	02/09/2021		Bank Statement	PP TO GR & JA SEATON 46	1,751.67	5,255.01
01/10/2021	Bank Data Service	02/10/2021		Bank Statement	PP TO GR & JA SEATON 46	1,751.67	7,006.68
01/11/2021	Bank Data Service	02/11/2021		Bank Statement	PP TO GR & JA SEATON 46	1,751.67	8,758.35
01/12/2021	Bank Data Service	02/12/2021		Bank Statement	PP TO GR & JA SEATON 46	1,751.67	10,510.02
31/12/2021	Bank Data Service	01/01/2022		Bank Statement	PP TO GR & JA SEATON 46	1,751.67	12,261.69
01/02/2022	Bank Data Service	02/02/2022		Bank Statement	PP TO GR & JA SEATON 46	1,751.67	14,013.36
01/03/2022	Bank Data Service	02/03/2022		Bank Statement	PP TO GR & JA SEATON 46	1,751.67	15,765.03
01/04/2022	Bank Data Service	02/04/2022		Bank Statement	PP TO GR & JA SEATON 46	1,751.67	17,516.70
29/04/2022	Bank Data Service	30/04/2022		Bank Statement	PP TO GR & JA SEATON 46	1,751.67	19,268.37
01/06/2022	Bank Data Service	10/10/2022	michelle@pamilyaacco untants.com.au	Bank Statement	PP TO GR & JA SEATON 46	4,750.00	24,018.37

For The Period 01 July 2021 - 30 June 2022

Transaction Date	Transaction Source	Processed Date	Last Modified By	Transaction Type	Description	Units	Amount \$	Balance \$
							24,018.37	24,018.37
(Pensions Pai	d) Seaton, Graeme Robe	ert - Pension (Ac	count Based Pension 2)	(SEAGRA00003P)				
01/07/2021	Bank Data Service	02/07/2021		Bank Statement	PP TO GR & JA SEATON 46		2,998.33	2,998.33
30/07/2021	Bank Data Service	31/07/2021		Bank Statement	PP TO GR & JA SEATON 46		2,998.33	5,996.66
01/09/2021	Bank Data Service	02/09/2021		Bank Statement	PP TO GR & JA SEATON 46		2,998.33	8,994.99
01/10/2021	Bank Data Service	02/10/2021		Bank Statement	PP TO GR & JA SEATON 46		2,998.33	11,993.32
01/11/2021	Bank Data Service	02/11/2021		Bank Statement	PP TO GR & JA SEATON 46		2,998.33	14,991.65
01/12/2021	Bank Data Service	02/12/2021		Bank Statement	PP TO GR & JA SEATON 46		2,998.33	17,989.98
31/12/2021	Bank Data Service	01/01/2022		Bank Statement	PP TO GR & JA SEATON 46		2,998.33	20,988.31
01/02/2022	Bank Data Service	02/02/2022		Bank Statement	PP TO GR & JA SEATON 46		2,998.33	23,986.64
01/03/2022	Bank Data Service	02/03/2022		Bank Statement	PP TO GR & JA SEATON 46		2,998.33	26,984.97
01/04/2022	Bank Data Service	02/04/2022		Bank Statement	PP TO GR & JA SEATON 46		2,998.33	29,983.30
29/04/2022	Bank Data Service	30/04/2022		Bank Statement	PP TO GR & JA SEATON 46		2,998.33	32,981.63
							32,981.63	32,981.63
Pensions Pai	d) Seaton, Judith Anne -	Pension (Pension	on) (SEAJUD00001P)					
01/07/2021	Bank Data Service	02/07/2021		Bank Statement	PP TO GR & JA SEATON 46		1,415.83	1,415.83
30/07/2021	Bank Data Service	31/07/2021		Bank Statement	PP TO GR & JA SEATON 46		1,415.83	2,831.66
01/09/2021	Bank Data Service	02/09/2021		Bank Statement	PP TO GR & JA SEATON 46		1,415.83	4,247.49
01/10/2021	Bank Data Service	02/10/2021		Bank Statement	PP TO GR & JA SEATON 46		1,415.83	5,663.32
01/11/2021	Bank Data Service	02/11/2021		Bank Statement	PP TO GR & JA SEATON 46		1,415.83	7,079.15
01/12/2021	Bank Data Service	02/12/2021		Bank Statement	PP TO GR & JA SEATON 46		1,415.83	8,494.98
31/12/2021	Bank Data Service	01/01/2022		Bank Statement	PP TO GR & JA SEATON 46		1,415.83	9,910.81
01/02/2022	Bank Data Service	02/02/2022		Bank Statement	PP TO GR & JA SEATON 46		1,415.83	11,326.64
01/03/2022	Bank Data Service	02/03/2022		Bank Statement	PP TO GR & JA SEATON 46		1,415.83	12,742.47
01/04/2022	Bank Data Service	02/04/2022		Bank Statement	PP TO GR & JA SEATON 46		1,415.83	14,158.30
29/04/2022	Bank Data Service	30/04/2022		Bank Statement	PP TO GR & JA SEATON 46		1,415.83	15,574.13
01/06/2022	Bank Data Service	10/10/2022	michelle@pamilyaacc		PP TO GR & JA SEATON 46		4,750.00	20,324.13
			untants.com.au				20 324 13	20 324 13

20,324.13 20,324.13

Transaction Date	Transaction Source	Processed Date	Last Modified By	Transaction Type	Description	Units	Amount \$	Balance \$
(Pensions Pa	id) Seaton, Judith Anne -	Pension (Accou	int Based Pension 2) (S	EAJUD00003P)				
01/07/2021	Bank Data Service	02/07/2021		Bank Statement	PP TO GR & JA SEATON 46		3,334.17	3,334.17
30/07/2021	Bank Data Service	31/07/2021		Bank Statement	PP TO GR & JA SEATON 46		3,334.17	6,668.34
01/09/2021	Bank Data Service	02/09/2021		Bank Statement	PP TO GR & JA SEATON 46		3,334.17	10,002.51
01/10/2021	Bank Data Service	02/10/2021		Bank Statement	PP TO GR & JA SEATON 46		3,334.17	13,336.68
01/11/2021	Bank Data Service	02/11/2021		Bank Statement	PP TO GR & JA SEATON 46		3,334.17	16,670.85
01/12/2021	Bank Data Service	02/12/2021		Bank Statement	PP TO GR & JA SEATON 46		3,334.17	20,005.02
31/12/2021	Bank Data Service	01/01/2022		Bank Statement	PP TO GR & JA SEATON 46		3,334.17	23,339.19
01/02/2022	Bank Data Service	02/02/2022		Bank Statement	PP TO GR & JA SEATON 46		3,334.17	26,673.36
01/03/2022	Bank Data Service	02/03/2022		Bank Statement	PP TO GR & JA SEATON 46		3,334.17	30,007.53
01/04/2022	Bank Data Service	02/04/2022		Bank Statement	PP TO GR & JA SEATON 46		3,334.17	33,341.70
29/04/2022	Bank Data Service	30/04/2022		Bank Statement	PP TO GR & JA SEATON 46		3,334.17	36,675.87
							36,675.87	36,675.87
Refund Excess	Contributions (46600)							
(Refund Exce	ss Contributions) Seaton	<u>, Judith Anne - A</u>	Accumulation (SEAJUD	<u>00002A)</u>				
31/01/2022	Bank Data Service	03/10/2022	michelle@pamilyaacuuntants.com.au	co Bank Statement	ATO TAX PAYMENT DD		26,254.20	26,254.20
							26,254.20	26,254.20
Income Tax Exp	<u>oense (48500)</u>							
Income Tax E	<u>xpense (48500)</u>							
30/06/2022	Michelle Gargar	10/10/2022		System Journal	Create Entries - Franking Credits Adjustment - 30/06/2022		(14,723.51)	(14,723.51)
30/06/2022	Michelle Gargar	10/10/2022		System Journal	Create Entries - Foreign Credits Adjustment - 30/06/2022		(201.72)	(14,925.23)
30/06/2022	Michelle Gargar	10/10/2022		System Journal	Create Entries - Income Tax Expense - 30/06/2022		6,536.10	(8,389.13)
							(8,389.13)	(8,389.13)
Profit/Loss Allo	ecation Account (49000)	1						
Profit/Loss All	location Account (49000)							
01/07/2021	SYSTEM	02/07/2021		System Journal	System Member Journals		(1,415.83)	(1,415.83)

Transaction Date	Transaction Source	Processed Date	Last Modified By	Transaction Type	Description	Units	Amount \$	Balance \$
01/07/2021	SYSTEM	02/07/2021		System Journal	System Member Journals		(3,334.17)	(4,750.00)
01/07/2021	SYSTEM	02/07/2021		System Journal	System Member Journals		(2,998.33)	(7,748.33)
01/07/2021	SYSTEM	02/07/2021		System Journal	System Member Journals		(1,751.67)	(9,500.00)
30/07/2021	SYSTEM	31/07/2021		System Journal	System Member Journals		(1,415.83)	(10,915.83)
30/07/2021	SYSTEM	31/07/2021		System Journal	System Member Journals		(3,334.17)	(14,250.00)
30/07/2021	SYSTEM	31/07/2021		System Journal	System Member Journals		(2,998.33)	(17,248.33)
30/07/2021	SYSTEM	31/07/2021		System Journal	System Member Journals		(1,751.67)	(19,000.00)
01/09/2021	SYSTEM	02/09/2021		System Journal	System Member Journals		(1,415.83)	(20,415.83)
01/09/2021	SYSTEM	02/09/2021		System Journal	System Member Journals		(3,334.17)	(23,750.00)
01/09/2021	SYSTEM	02/09/2021		System Journal	System Member Journals		(2,998.33)	(26,748.33)
01/09/2021	SYSTEM	02/09/2021		System Journal	System Member Journals		(1,751.67)	(28,500.00)
01/10/2021	SYSTEM	02/10/2021		System Journal	System Member Journals		(1,415.83)	(29,915.83)
01/10/2021	SYSTEM	02/10/2021		System Journal	System Member Journals		(3,334.17)	(33,250.00)
01/10/2021	SYSTEM	02/10/2021		System Journal	System Member Journals		(2,998.33)	(36,248.33)
01/10/2021	SYSTEM	02/10/2021		System Journal	System Member Journals		(1,751.67)	(38,000.00)
01/11/2021	SYSTEM	02/11/2021		System Journal	System Member Journals		(1,415.83)	(39,415.83)
01/11/2021	SYSTEM	02/11/2021		System Journal	System Member Journals		(3,334.17)	(42,750.00)
01/11/2021	SYSTEM	02/11/2021		System Journal	System Member Journals		(2,998.33)	(45,748.33)
01/11/2021	SYSTEM	02/11/2021		System Journal	System Member Journals		(1,751.67)	(47,500.00)
01/12/2021	SYSTEM	02/12/2021		System Journal	System Member Journals		(1,415.83)	(48,915.83)
01/12/2021	SYSTEM	02/12/2021		System Journal	System Member Journals		(3,334.17)	(52,250.00)
01/12/2021	SYSTEM	02/12/2021		System Journal	System Member Journals		(2,998.33)	(55,248.33)
01/12/2021	SYSTEM	02/12/2021		System Journal	System Member Journals		(1,751.67)	(57,000.00)
31/12/2021	SYSTEM	01/01/2022		System Journal	System Member Journals		(1,415.83)	(58,415.83)
31/12/2021	SYSTEM	01/01/2022		System Journal	System Member Journals		(3,334.17)	(61,750.00)
31/12/2021	SYSTEM	01/01/2022		System Journal	System Member Journals		(2,998.33)	(64,748.33)
31/12/2021	SYSTEM	01/01/2022		System Journal	System Member Journals		(1,751.67)	(66,500.00)
31/01/2022	SYSTEM	03/10/2022		System Journal	System Member Journals		(26,254.20)	(92,754.20)
01/02/2022	SYSTEM	02/02/2022		System Journal	System Member Journals		(1,415.83)	(94,170.03)

Transaction Date	Transaction Source	Processed Date	Last Modified By	Transaction Type	Description	Units	Amount \$	Balance \$
01/02/2022	SYSTEM	02/02/2022		System Journal	System Member Journals		(3,334.17)	(97,504.20)
01/02/2022	SYSTEM	02/02/2022		System Journal	System Member Journals		(2,998.33)	(100,502.53)
01/02/2022	SYSTEM	02/02/2022		System Journal	System Member Journals		(1,751.67)	(102,254.20)
10/02/2022	SYSTEM	03/10/2022		System Journal	System Member Journals		13,816.07	(88,438.13)
11/02/2022	SYSTEM	03/10/2022		System Journal	System Member Journals		8,500.00	(79,938.13)
01/03/2022	SYSTEM	02/03/2022		System Journal	System Member Journals		(1,415.83)	(81,353.96)
01/03/2022	SYSTEM	02/03/2022		System Journal	System Member Journals		(3,334.17)	(84,688.13)
01/03/2022	SYSTEM	02/03/2022		System Journal	System Member Journals		(2,998.33)	(87,686.46)
01/03/2022	SYSTEM	02/03/2022		System Journal	System Member Journals		(1,751.67)	(89,438.13)
01/04/2022	SYSTEM	02/04/2022		System Journal	System Member Journals		(1,415.83)	(90,853.96)
01/04/2022	SYSTEM	02/04/2022		System Journal	System Member Journals		(3,334.17)	(94,188.13)
01/04/2022	SYSTEM	02/04/2022		System Journal	System Member Journals		(2,998.33)	(97,186.46)
01/04/2022	SYSTEM	02/04/2022		System Journal	System Member Journals		(1,751.67)	(98,938.13)
29/04/2022	SYSTEM	30/04/2022		System Journal	System Member Journals		(1,415.83)	(100,353.96)
29/04/2022	SYSTEM	30/04/2022		System Journal	System Member Journals		(3,334.17)	(103,688.13)
29/04/2022	SYSTEM	30/04/2022		System Journal	System Member Journals		(2,998.33)	(106,686.46)
29/04/2022	SYSTEM	30/04/2022		System Journal	System Member Journals		(1,751.67)	(108,438.13)
01/06/2022	SYSTEM	10/10/2022		System Journal	System Member Journals		(4,750.00)	(113,188.13)
01/06/2022	SYSTEM	10/10/2022		System Journal	System Member Journals		(4,750.00)	(117,938.13)
30/06/2022	Michelle Gargar	10/10/2022		System Journal	Create Entries - Profit/Loss Allocation - 30/06/2022		(77,386.94)	(195,325.07)
30/06/2022	Michelle Gargar	10/10/2022		System Journal	Create Entries - Profit/Loss Allocation - 30/06/2022		(37,152.11)	(232,477.18)
30/06/2022	Michelle Gargar	10/10/2022		System Journal	Create Entries - Profit/Loss Allocation - 30/06/2022		(79,087.75)	(311,564.93)
30/06/2022	Michelle Gargar	10/10/2022		System Journal	Create Entries - Profit/Loss Allocation - 30/06/2022		(34,266.30)	(345,831.23)
30/06/2022	Michelle Gargar	10/10/2022		System Journal	Create Entries - Profit/Loss Allocation - 30/06/2022		(37,657.04)	(383,488.27)
30/06/2022	Michelle Gargar	10/10/2022		System Journal	Create Entries - Income Tax Expense Allocation - 30/06/2022		(2,597.97)	(386,086.24)
							(386,086.24)	(386,086.24)

Balance	Amount \$	Units	Description	Transaction Type	Last Modified By	Processed Date	Transaction Source	Transaction Date
				<u>01P)</u>	(Pension) (SEAGRA000	obert - Pension (ance) Seaton, Graeme Ro	(Opening Bala
(805,274.82)			Opening Balance				Opening Balance	01/07/2021
(899,824.09)	(94,549.27)		Close Period Journal	System Journal		20/09/2022	99625	01/07/2021
(899,824.09)	(94,549.27)							
				2) (SEAGRA00003P)	(Account Based Pensior	obert - Pension (ance) Seaton, Graeme Ro	(Opening Bala
(400,829.26)			Opening Balance				Opening Balance	01/07/2021
(445,637.48)	(44,808.22)		Close Period Journal	System Journal		20/09/2022	99625	01/07/2021
(445,637.48)	(44,808.22)							
				1	nsion) (SEAJUD00001P	e - Pension (Pen	ance) Seaton, Judith Anno	(Opening Bala
(817,995.73)			Opening Balance				Opening Balance	01/07/2021
(917,089.09)	(99,093.36)		Close Period Journal	System Journal		20/09/2022	99625	01/07/2021
(917,089.09)	(99,093.36)							
					n (SEAJUD00002A)	e - Accumulation	ance) Seaton, Judith Anno	(Opening Bala
(43,767.67)			Opening Balance				Opening Balance	01/07/2021
(397,704.97)	(353,937.30)		Close Period Journal	System Journal		20/09/2022	99625	01/07/2021
(397,704.97)	(353,937.30)							
				(SEAJUD00003P)	count Based Pension 2)	e - Pension (Acc	ance) Seaton, Judith Anno	(Opening Bala
(409,713.47)			Opening Balance				Opening Balance	01/07/2021
(453,546.95)	(43,833.48)		Close Period Journal	System Journal		20/09/2022	99625	01/07/2021
(453,546.95)	(43,833.48)							
							<u>52420)</u>	ontributions (5
					EAJUD00002A)	ccumulation (SE) Seaton, Judith Anne - A	(Contributions)
(325,000.00)			Opening Balance				Opening Balance	01/07/2021
0.00	325,000.00		Close Period Journal	System Journal		20/09/2022	99625	01/07/2021
(16,254.20)	(16,254.20)		System Member Journals	System Journal		03/10/2022	SYSTEM	10/02/2022
(26,254.20)	(10,000.00)		System Member Journals	System Journal		03/10/2022	SYSTEM	11/02/2022
(26,254.20)	298,745.80							

For The Period 01 July 2021 - 30 June 2022

Transaction Date	Transaction Source	Processed Date	Last Modified By	Transaction Type	Description	Units Amount \$	Balance \$
(Share of Prof	fit/(Loss)) Seaton, Graem	e Robert - Pens	sion (Pension) (SEAGRA	<u>\00001P)</u>			
01/07/2021	Opening Balance				Opening Balance		(130,560.96)
01/07/2021	99625	20/09/2022		System Journal	Close Period Journal	130,560.96	0.00
30/06/2022	Michelle Gargar	10/10/2022		System Journal	Create Entries - Profit/Loss Allocation - 30/06/2022	77,386.94	77,386.94
						207,947.90	77,386.94
(Share of Prof	fit/(Loss)) Seaton, Graem	e Robert - Pens	tion (Account Based Per	nsion 2) (SEAGRA00003F			
01/07/2021	Opening Balance				Opening Balance		(65,796.53)
01/07/2021	99625	20/09/2022		System Journal	Close Period Journal	65,796.53	0.00
30/06/2022	Michelle Gargar	10/10/2022		System Journal	Create Entries - Profit/Loss Allocation - 30/06/2022	37,152.11	37,152.11
						102,948.64	37,152.11
(Share of Prof	fit/(Loss)) Seaton, Judith	Anne - Pension	(Pension) (SEAJUD000	<u>001P)</u>			
01/07/2021	Opening Balance				Opening Balance		(132,754.17)
01/07/2021	99625	20/09/2022		System Journal	Close Period Journal	132,754.17	0.00
30/06/2022	Michelle Gargar	10/10/2022		System Journal	Create Entries - Profit/Loss Allocation - 30/06/2022	79,087.75	79,087.75
						211,841.92	79,087.75
(Share of Prof	fit/(Loss)) Seaton, Judith	Anne - Accumu	lation (SEAJUD00002A)	L			
01/07/2021	Opening Balance				Opening Balance		(33,918.65)
01/07/2021	99625	20/09/2022		System Journal	Close Period Journal	33,918.65	0.00
30/06/2022	Michelle Gargar	10/10/2022		System Journal	Create Entries - Profit/Loss Allocation - 30/06/2022	34,266.30	34,266.30
						68,184.95	34,266.30
(Share of Prof	fit/(Loss)) Seaton, Judith	Anne - Pension	(Account Based Pensio	<u>n 2) (SEAJUD00003P)</u>			
01/07/2021	Opening Balance				Opening Balance		(67,172.67)
01/07/2021	99625	20/09/2022		System Journal	Close Period Journal	67,172.67	0.00
30/06/2022	Michelle Gargar	10/10/2022		System Journal	Create Entries - Profit/Loss Allocation - 30/06/2022	37,657.04	37,657.04
						104,829.71	37,657.04

Income Tax (53330)

Transaction Date	Transaction Source	Processed Date	Last Modified By	Transaction Type	Description	Units	Amount \$	Balance \$
(Income Tax)	Seaton, Judith Anne - Ad	cumulation (SE	AJUD00002A)					
01/07/2021	Opening Balance				Opening Balance			1,231.35
01/07/2021	99625	20/09/2022		System Journal	Close Period Journal		(1,231.35)	0.00
30/06/2022	Michelle Gargar	10/10/2022		System Journal	Create Entries - Income Tax Expense Allocation - 30/06/2022		2,597.97	2,597.97
							1,366.62	2,597.97
Contributions 1	<u> Fax (53800)</u>							
(Contributions	<u>s Tax) Seaton, Judith Anr</u>	ne - Accumulatio	<u>n (SEAJUD00002A)</u>					
01/07/2021	Opening Balance				Opening Balance			3,750.00
01/07/2021	99625	20/09/2022		System Journal	Close Period Journal		(3,750.00)	0.00
10/02/2022	SYSTEM	03/10/2022		System Journal	System Member Journals		2,438.13	2,438.13
11/02/2022	SYSTEM	03/10/2022		System Journal	System Member Journals		1,500.00	3,938.13
							188.13	3,938.13
Pensions Paid	<u>(54160)</u>							
<u>(Pensions Pa</u>	id) Seaton, Graeme Robe	ert - Pension (Pe	ension) (SEAGRA00001	<u>P)</u>				
01/07/2021	Opening Balance				Opening Balance			36,011.69
01/07/2021	SYSTEM	02/07/2021		System Journal	System Member Journals		1,751.67	37,763.36
01/07/2021	99625	20/09/2022		System Journal	Close Period Journal		(36,011.69)	1,751.67
30/07/2021	SYSTEM	31/07/2021		System Journal	System Member Journals		1,751.67	3,503.34
01/09/2021	SYSTEM	02/09/2021		System Journal	System Member Journals		1,751.67	5,255.01
01/10/2021	SYSTEM	02/10/2021		System Journal	System Member Journals		1,751.67	7,006.68
01/11/2021	SYSTEM	02/11/2021		System Journal	System Member Journals		1,751.67	8,758.35
01/12/2021	SYSTEM	02/12/2021		System Journal	System Member Journals		1,751.67	10,510.02
31/12/2021	SYSTEM	01/01/2022		System Journal	System Member Journals		1,751.67	12,261.69
01/02/2022	SYSTEM	02/02/2022		System Journal	System Member Journals		1,751.67	14,013.36
01/03/2022	SYSTEM	02/03/2022		System Journal	System Member Journals		1,751.67	15,765.03
01/04/2022	SYSTEM	02/04/2022		System Journal	System Member Journals		1,751.67	17,516.70
29/04/2022	SYSTEM	30/04/2022		System Journal	System Member Journals		1,751.67	19,268.37
01/06/2022	SYSTEM	10/10/2022		System Journal	System Member Journals		4,750.00	24,018.37

Transaction Date	Transaction Source	Processed Date	Last Modified By	Transaction Type	Description	Units /	Amount \$	Balance \$
						(11	1,993.32)	24,018.37
(Pensions Pa	id) Seaton, Graeme Robe	ert - Pension (Ac	count Based Pension 2) (SEAGRA00003P)				
01/07/2021	Opening Balance				Opening Balance			20,988.31
01/07/2021	SYSTEM	02/07/2021		System Journal	System Member Journals		2,998.33	23,986.64
01/07/2021	99625	20/09/2022		System Journal	Close Period Journal	(20	0,988.31)	2,998.33
30/07/2021	SYSTEM	31/07/2021		System Journal	System Member Journals		2,998.33	5,996.66
01/09/2021	SYSTEM	02/09/2021		System Journal	System Member Journals		2,998.33	8,994.99
01/10/2021	SYSTEM	02/10/2021		System Journal	System Member Journals		2,998.33	11,993.32
01/11/2021	SYSTEM	02/11/2021		System Journal	System Member Journals		2,998.33	14,991.65
01/12/2021	SYSTEM	02/12/2021		System Journal	System Member Journals		2,998.33	17,989.98
31/12/2021	SYSTEM	01/01/2022		System Journal	System Member Journals		2,998.33	20,988.31
01/02/2022	SYSTEM	02/02/2022		System Journal	System Member Journals		2,998.33	23,986.64
01/03/2022	SYSTEM	02/03/2022		System Journal	System Member Journals		2,998.33	26,984.97
01/04/2022	SYSTEM	02/04/2022		System Journal	System Member Journals		2,998.33	29,983.30
29/04/2022	SYSTEM	30/04/2022		System Journal	System Member Journals		2,998.33	32,981.63
						1	1,993.32	32,981.63
(Pensions Pa	id) Seaton, Judith Anne -	Pension (Pensi	on) (SEAJUD00001P)					
01/07/2021	Opening Balance				Opening Balance			33,660.81
01/07/2021	SYSTEM	02/07/2021		System Journal	System Member Journals		1,415.83	35,076.64
01/07/2021	99625	20/09/2022		System Journal	Close Period Journal	(33	3,660.81)	1,415.83
30/07/2021	SYSTEM	31/07/2021		System Journal	System Member Journals		1,415.83	2,831.66
01/09/2021	SYSTEM	02/09/2021		System Journal	System Member Journals		1,415.83	4,247.49
01/10/2021	SYSTEM	02/10/2021		System Journal	System Member Journals		1,415.83	5,663.32
01/11/2021	SYSTEM	02/11/2021		System Journal	System Member Journals		1,415.83	7,079.15
01/12/2021	SYSTEM	02/12/2021		System Journal	System Member Journals		1,415.83	8,494.98
31/12/2021	SYSTEM	01/01/2022		System Journal	System Member Journals		1,415.83	9,910.81
01/02/2022	SYSTEM	02/02/2022		System Journal	System Member Journals		1,415.83	11,326.64
01/03/2022	SYSTEM	02/03/2022		System Journal	System Member Journals		1,415.83	12,742.47
01/04/2022	SYSTEM	02/04/2022		System Journal	System Member Journals		1,415.83	14,158.30

Transaction Date	Transaction Source	Processed Date	Last Modified By	Transaction Type	Description	Units	Amount \$	Balance \$
29/04/2022	SYSTEM	30/04/2022		System Journal	System Member Journals		1,415.83	15,574.13
01/06/2022	SYSTEM	10/10/2022		System Journal	System Member Journals		4,750.00	20,324.13
							(13,336.68)	20,324.13
(Pensions Pai	id) Seaton, Judith Anne -	Pension (Accou	unt Based Pension 2) (SE	AJUD00003P)				
01/07/2021	Opening Balance				Opening Balance			23,339.19
01/07/2021	SYSTEM	02/07/2021		System Journal	System Member Journals		3,334.17	26,673.36
01/07/2021	99625	20/09/2022		System Journal	Close Period Journal		(23,339.19)	3,334.17
30/07/2021	SYSTEM	31/07/2021		System Journal	System Member Journals		3,334.17	6,668.34
01/09/2021	SYSTEM	02/09/2021		System Journal	System Member Journals		3,334.17	10,002.51
01/10/2021	SYSTEM	02/10/2021		System Journal	System Member Journals		3,334.17	13,336.68
01/11/2021	SYSTEM	02/11/2021		System Journal	System Member Journals		3,334.17	16,670.85
01/12/2021	SYSTEM	02/12/2021		System Journal	System Member Journals		3,334.17	20,005.02
31/12/2021	SYSTEM	01/01/2022		System Journal	System Member Journals		3,334.17	23,339.19
01/02/2022	SYSTEM	02/02/2022		System Journal	System Member Journals		3,334.17	26,673.36
01/03/2022	SYSTEM	02/03/2022		System Journal	System Member Journals		3,334.17	30,007.53
01/04/2022	SYSTEM	02/04/2022		System Journal	System Member Journals		3,334.17	33,341.70
29/04/2022	SYSTEM	30/04/2022		System Journal	System Member Journals		3,334.17	36,675.87
							13,336.68	36,675.87
Refund Excess	Contributions (58000)							
(Refund Exce	ss Contributions) Seaton	, Judith Anne - A	Accumulation (SEAJUD00	<u>0002A)</u>				
31/01/2022	SYSTEM	03/10/2022		System Journal	System Member Journals		26,254.20	26,254.20
							26,254.20	26,254.20
Bank Accounts	<u>(60400)</u>							
Cash at Bank	(MBL962850210)							
01/07/2021	Opening Balance				Opening Balance			228,844.86
01/07/2021	Bank Data Service	02/07/2021		Bank Statement	PP TO GR & JA SEATON 46		(9,500.00)	219,344.86
07/07/2021	Bank Data Service	08/07/2021		Bank Statement	SCHRODER INVESTM SCH0004469143 50 [Amount Receivable ref 186836140]		1,487.12	220,831.98
09/07/2021	Bank Data Service	23/09/2022	michelle@pamilyaac	Bank Statement	MIML 1 85954 14376 50		16,776.73	237,608.71

Transaction Date	Transaction Source	Processed Date	Last Modified By	Transaction Type	Description	Units	Amount \$	Balance \$
			countants.com.au					
09/07/2021	Bank Data Service	23/09/2022	michelle@pamilyaacco untants.com.au	Bank Statement	MIML 1 85954 14378 50		10,410.11	248,018.82
09/07/2021	Bank Data Service	23/09/2022	michelle@pamilyaacco	Bank Statement	PENDAL PENDAL0002318258 50		18,051.90	266,070.72
12/07/2021	Bank Data Service	23/09/2022	michelle@pamilyaacco untants.com.au	Bank Statement	INVESTORS MUTUAL Distribution IML00 50		6,799.65	272,870.37
12/07/2021	Bank Data Service	23/09/2022	michelle@pamilyaacco untants.com.au	Bank Statement	PENDAL PENDAL0002316149 50		11,139.60	284,009.97
12/07/2021	Bank Data Service	23/09/2022	michelle@pamilyaacco	Bank Statement	APNFM LTD CLRACC AREIT02156 Distrib 50		352.22	284,362.19
13/07/2021	Bank Data Service	23/09/2022	michelle@pamilyaacco untants.com.au	Bank Statement	LEGG 10028421/DISTRIB DVND 56		3,313.21	287,675.40
14/07/2021	Bank Data Service	15/07/2021		Bank Statement	PLATINUM INVEST PJF 72888CPAMdis21 50		1,398.58	289,073.98
14/07/2021	Bank Data Service	15/07/2021		Bank Statement	PLATINUM INVEST PAF 72888CPAMdis21 50		9,719.33	298,793.31
14/07/2021	Bank Data Service	23/09/2022	michelle@pamilyaacco untants.com.au	Bank Statement	PINNACLE FUND SE Distribution WHT00 50		577.45	299,370.76
14/07/2021	Bank Data Service	23/09/2022	michelle@pamilyaacco untants.com.au	Bank Statement	FPSL DISTRIBUTIO FPL DI 400207032 50		1,046.19	300,416.95
14/07/2021	Bank Data Service	23/09/2022	michelle@pamilyaacco untants.com.au	b Bank Statement	SGH SGH0002408015 50		13,560.00	313,976.95
15/07/2021	Bank Data Service	23/09/2022	michelle@pamilyaacco untants.com.au	Bank Statement	Janus Henderson 200025427 DVND 56		2,492.00	316,468.95
15/07/2021	Bank Data Service	23/09/2022	michelle@pamilyaacco untants.com.au	Bank Statement	Janus Henderson 200025427 DVND 56		805.08	317,274.03
15/07/2021	Bank Data Service	23/09/2022	michelle@pamilyaacco untants.com.au	Bank Statement	FPL DISTRIBUTION FPL DI 400206786 50		4,361.40	321,635.43
16/07/2021	Bank Data Service	10/10/2022	michelle@pamilyaacco untants.com.au	Bank Statement	JUNE 2021 IMS FEE DT		(2,774.60)	318,860.83
16/07/2021	Bank Data Service	23/09/2022	michelle@pamilyaacco untants.com.au	Bank Statement	FIL RESPONSIBLE FIL0004494766 50		175.52	319,036.35
16/07/2021	Bank Data Service	23/09/2022	michelle@pamilyaacco untants.com.au	Bank Statement	FIL RESPONSIBLE FIL0004483770 50		6,090.61	325,126.96
21/07/2021	Bank Data Service	22/07/2021		Bank Statement	MAGELLAN MAGELLAN0002312426 50 [Amount Receivable ref 187355628]		2,506.03	327,632.99
21/07/2021	Bank Data Service	22/07/2021		Bank Statement	MAGELLAN MAGELLAN0002524109 50		3,195.67	330,828.66
30/07/2021	Bank Data Service	31/07/2021		Bank Statement	PP TO GR & JA SEATON 46		(9,500.00)	321,328.66
30/07/2021	Bank Data Service	31/07/2021		Bank Statement	MACQUARIE CMA INTEREST PAID INTR 73		29.63	321,358.29
10/08/2021	Bank Data Service	23/09/2022	michelle@pamilyaac	Bank Statement	FPSL DISTRIBUTIO FPL DI 400207032 50		241.90	321,600.19

Transaction Date	Transaction Source	Processed Date	Last Modified By	Transaction Type	Description	Units	Amount \$	Balance \$
			countants.com.au					
10/08/2021	Bank Data Service	23/09/2022	michelle@pamilyaacc untants.com.au	o Bank Statement	APNFM LTD CLRACC AREIT02156 Distrib 50		352.22	321,952.41
31/08/2021	Bank Data Service	01/09/2021		Bank Statement	MACQUARIE CMA INTEREST PAID INTR 73		32.85	321,985.26
01/09/2021	Bank Data Service	02/09/2021		Bank Statement	PP TO GR & JA SEATON 46		(9,500.00)	312,485.26
08/09/2021	Bank Data Service	23/09/2022	michelle@pamilyaacc untants.com.au	o Bank Statement	FPSL DISTRIBUTIO FPL DI 400207032 50		240.71	312,725.97
10/09/2021	Bank Data Service	23/09/2022	michelle@pamilyaacc untants.com.au	o Bank Statement	APNFM LTD CLRACC AREIT02156 Distrib 50 [System Matched Income Data]		352.22	313,078.19
30/09/2021	Bank Data Service	01/10/2021		Bank Statement	MACQUARIE CMA INTEREST PAID INTR 73		30.89	313,109.08
01/10/2021	Bank Data Service	02/10/2021		Bank Statement	PP TO GR & JA SEATON 46		(9,500.00)	303,609.08
07/10/2021	Bank Data Service	23/09/2022	michelle@pamilyaacc untants.com.au	o Bank Statement	PENDAL PENDAL0002567388 50		237.72	303,846.80
08/10/2021	Bank Data Service	23/09/2022	michelle@pamilyaacc untants.com.au	o Bank Statement	PLATINUM INVEST PLAT72888PAF CWDL 50		45,421.27	349,268.07
08/10/2021	Bank Data Service	23/09/2022	michelle@pamilyaacc untants.com.au	o Bank Statement	pendal pendal000002574764 50		160,959.25	510,227.32
08/10/2021	Bank Data Service	23/09/2022	michelle@pamilyaacc untants.com.au	o Bank Statement	SCHRODER INVESTM SCH0004629517 50		126,740.46	636,967.78
08/10/2021	Bank Data Service	23/09/2022	michelle@pamilyaacc untants.com.au	o Bank Statement	Janus Henderson 200025427 DVND 56		291.22	637,259.00
11/10/2021	Bank Data Service	10/10/2022	michelle@pamilyaacc untants.com.au	o Bank Statement	SP TAX & ACC INV 2911 DT		(5,115.00)	632,144.00
11/10/2021	Bank Data Service	23/09/2022	michelle@pamilyaacc untants.com.au	o Bank Statement	MIML 1 85954 14518 50		94,238.59	726,382.59
11/10/2021	Bank Data Service	23/09/2022	michelle@pamilyaacc untants.com.au	o Bank Statement	FIL RESPONSIBLE FIL0004597606 50 [System Matched Income Data]		95.74	726,478.33
11/10/2021	Bank Data Service	23/09/2022	michelle@pamilyaacc untants.com.au	o Bank Statement	APNFM LTD CLRACC AREIT02156 Distrib 50		352.22	726,830.55
12/10/2021	Bank Data Service	23/09/2022	michelle@pamilyaacc untants.com.au	o Bank Statement	FUNDS TFR TO LEGG MASON FUNDS APP A/C DD		(35,000.00)	691,830.55
12/10/2021	Bank Data Service	23/09/2022	michelle@pamilyaacc untants.com.au	o Bank Statement	FUNDS TFR TO FIDELITY APP A/C DD		(80,000.00)	611,830.55
12/10/2021	Bank Data Service	23/09/2022	michelle@pamilyaacc untants.com.au	o Bank Statement	FUNDS TFR TO PINNACLE APP DD		(120,000.00)	491,830.55
12/10/2021	Bank Data Service	23/09/2022	michelle@pamilyaacc untants.com.au	o Bank Statement	FUNDS TFR TO IML AS RE - APPS A/C DD		(50,000.00)	441,830.55
12/10/2021	Bank Data Service	23/09/2022	michelle@pamilyaacc untants.com.au	o Bank Statement	FUNDS TFR TO MAGELLAN ASSET MGMT LTD AT DD		(100,000.00)	341,830.55

Transaction Date	Transaction Source	Processed Date	Last Modified By	Transaction Type	Description	Units	Amount \$	Balance \$
13/10/2021	Bank Data Service	23/09/2022	michelle@pamilyaacco untants.com.au	Bank Statement	FPL WHOLESALE AP FPL DD 400206786 13		(80,000.00)	261,830.55
13/10/2021	Bank Data Service	23/09/2022	michelle@pamilyaacco untants.com.au	Bank Statement	FPL DISTRIBUTION FPL DI 400206786 50		1,627.27	263,457.82
13/10/2021	Bank Data Service	23/09/2022	michelle@pamilyaacco untants.com.au	Bank Statement	FPL DISTRIBUTION FPL DI 400298288 50		579.65	264,037.47
13/10/2021	Bank Data Service	23/09/2022	michelle@pamilyaacco untants.com.au	Bank Statement	FPSL DISTRIBUTIO FPL DI 400207032 50		240.98	264,278.45
13/10/2021	Bank Data Service	23/09/2022	michelle@pamilyaacco untants.com.au	Bank Statement	FPSL APPLICATION FPL DD 400207032 13		(30,000.00)	234,278.45
14/10/2021	Bank Data Service	10/10/2022	michelle@pamilyaacco untants.com.au	Bank Statement	SEPT 2021 IMS FEE DT		(2,820.86)	231,457.59
14/10/2021	Bank Data Service	23/09/2022	michelle@pamilyaacco untants.com.au	Bank Statement	ATO ATO007000015353783 50		1,723.10	233,180.69
15/10/2021	Bank Data Service	23/09/2022	michelle@pamilyaacco untants.com.au	Bank Statement	PINNACLE FUND SE Distribution WHT00 50 [System Matched Income Data]		633.34	233,814.03
29/10/2021	Bank Data Service	30/10/2021		Bank Statement	MACQUARIE CMA INTEREST PAID INTR 73		31.42	233,845.45
01/11/2021	Bank Data Service	02/11/2021		Bank Statement	PP TO GR & JA SEATON 46		(9,500.00)	224,345.45
08/11/2021	Bank Data Service	23/09/2022	michelle@pamilyaacco untants.com.au	Bank Statement	FPSL DISTRIBUTIO FPL DI 400207032 50		316.09	224,661.54
10/11/2021	Bank Data Service	23/09/2022	michelle@pamilyaacco untants.com.au	Bank Statement	APNFM LTD CLRACC AREIT02156 Distrib 50 [System Matched Income Data]		352.22	225,013.76
30/11/2021	Bank Data Service	01/12/2021		Bank Statement	MACQUARIE CMA INTEREST PAID INTR 73		15.29	225,029.05
01/12/2021	Bank Data Service	02/12/2021		Bank Statement	PP TO GR & JA SEATON 46		(9,500.00)	215,529.05
08/12/2021	Bank Data Service	23/09/2022	michelle@pamilyaacco untants.com.au	Bank Statement	FPSL DISTRIBUTIO FPL DI 400207032 50		315.77	215,844.82
10/12/2021	Bank Data Service	23/09/2022	michelle@pamilyaacco untants.com.au	Bank Statement	APNFM LTD CLRACC AREIT02156 Distrib 50		352.22	216,197.04
31/12/2021	Bank Data Service	01/01/2022		Bank Statement	PP TO GR & JA SEATON 46		(9,500.00)	206,697.04
31/12/2021	Bank Data Service	01/01/2022		Bank Statement	MACQUARIE CMA INTEREST PAID INTR 73		9.23	206,706.27
07/01/2022	Bank Data Service	23/09/2022	michelle@pamilyaacco untants.com.au	Bank Statement	PENDAL PENDAL0002657408 50		594.31	207,300.58
07/01/2022	Bank Data Service	23/09/2022	michelle@pamilyaacco untants.com.au	Bank Statement	INVESTORS MUTUAL Distribution IML00 50		4,144.91	211,445.49
10/01/2022	Bank Data Service	23/09/2022	michelle@pamilyaacco untants.com.au	Bank Statement	Janus Henderson 200025427 DVND 56		86.85	211,532.34
10/01/2022	Bank Data Service	23/09/2022	michelle@pamilyaacco untants.com.au	Bank Statement	SGH SGH0002660096 50		604.62	212,136.96

Transaction Date	Transaction Source	Processed Date	Last Modified By	Transaction Type	Description	Units	Amount \$	Balance \$
10/01/2022	Bank Data Service	23/09/2022	michelle@pamilyaacco untants.com.au	Bank Statement	APNFM LTD CLRACC AREIT02156 Distrib 50 [System Matched Income Data]		352.22	212,489.18
10/01/2022	Bank Data Service	23/09/2022	michelle@pamilyaacco untants.com.au	Bank Statement	LEGG 10028421/DISTRIB DVND 56		2,164.04	214,653.22
11/01/2022	Bank Data Service	23/09/2022	michelle@pamilyaacco untants.com.au	Bank Statement	FIL RESPONSIBLE FIL0004778635 50 [System Matched Income Data]		3,497.54	218,150.76
11/01/2022	Bank Data Service	23/09/2022	michelle@pamilyaacco untants.com.au	Bank Statement	FPSL DISTRIBUTIO FPL DI 400207032 50		314.35	218,465.11
12/01/2022	Bank Data Service	23/09/2022	michelle@pamilyaacco untants.com.au	Bank Statement	FPL DISTRIBUTION FPL DI 400298288 50		351.10	218,816.21
13/01/2022	Bank Data Service	23/09/2022	michelle@pamilyaacco untants.com.au	Bank Statement	FPL DISTRIBUTION FPL DI 400206786 50		1,157.33	219,973.54
14/01/2022	Bank Data Service	10/10/2022	michelle@pamilyaacco untants.com.au	Bank Statement	DECEMBER 2021 IMS FEE DT		(2,924.23)	217,049.31
17/01/2022	Bank Data Service	23/09/2022	michelle@pamilyaacco untants.com.au	Bank Statement	PINNACLE FUND SE Distribution WHT00 50		430.93	217,480.24
19/01/2022	Bank Data Service	23/09/2022	michelle@pamilyaacco untants.com.au	Bank Statement	MAGELLAN MAGELLAN0002668956 50		5,080.72	222,560.96
19/01/2022	Bank Data Service	23/09/2022	michelle@pamilyaacco untants.com.au	Bank Statement	MAGELLAN MAGELLAN0002648809 50		2,459.80	225,020.76
31/01/2022	Bank Data Service	03/10/2022	michelle@pamilyaacco untants.com.au	Bank Statement	ATO TAX PAYMENT DD		(26,254.20)	198,766.56
31/01/2022	Bank Data Service	23/09/2022	michelle@pamilyaacco untants.com.au	Bank Statement	MACQUARIE CMA INTEREST PAID INTR 73		9.21	198,775.77
01/02/2022	Bank Data Service	02/02/2022	unaneroomaa	Bank Statement	PP TO GR & JA SEATON 46		(9,500.00)	189,275.77
08/02/2022	Bank Data Service	23/09/2022	michelle@pamilyaacco untants.com.au	Bank Statement	FPSL DISTRIBUTIO FPL DI 400207032 50		315.73	189,591.50
10/02/2022	Bank Data Service	03/10/2022	michelle@pamilyaacco untants.com.au	Bank Statement	Graeme Seaton ATO refund 50		16,254.20	205,845.70
10/02/2022	Bank Data Service	23/09/2022	michelle@pamilyaacco untants.com.au	Bank Statement	APNFM LTD CLRACC AREIT02156 Distrib 50		352.22	206,197.92
11/02/2022	Bank Data Service	03/10/2022	michelle@pamilyaacco untants.com.au	Bank Statement	GRAEME SEATON ATO refund 50		10,000.00	216,197.92
28/02/2022	Bank Data Service	23/09/2022	michelle@pamilyaacco untants.com.au	Bank Statement	MACQUARIE CMA INTEREST PAID INTR 73		7.99	216,205.91
01/03/2022	Bank Data Service	02/03/2022		Bank Statement	PP TO GR & JA SEATON 46		(9,500.00)	206,705.91
08/03/2022	Bank Data Service	23/09/2022	michelle@pamilyaacco untants.com.au	Bank Statement	FPSL DISTRIBUTIO FPL DI 400207032 50		317.06	207,022.97
08/03/2022	Bank Data Service	23/09/2022	michelle@pamilyaacco untants.com.au	Bank Statement	MAGELLAN MAGELLAN0002891651 50 (Auto reprocessed due to distribution entered /		243,027.60	450,050.57

Transaction Date	Transaction Source	Processed Date	Last Modified By	Transaction Type	Description	Units	Amount \$	Balance \$
					deleted on 30/06/2022)			
10/03/2022	Bank Data Service	23/09/2022	michelle@pamilyaacco untants.com.au	Bank Statement	APNFM LTD CLRACC AREIT02156 Distrib 50 [System Matched Income Data]		352.22	450,402.79
31/03/2022	Bank Data Service	01/04/2022		Bank Statement	MACQUARIE CMA INTEREST PAID INTR 73		16.84	450,419.63
01/04/2022	Bank Data Service	02/04/2022		Bank Statement	PP TO GR & JA SEATON 46		(9,500.00)	440,919.63
06/04/2022	Bank Data Service	23/09/2022	michelle@pamilyaacco untants.com.au	Bank Statement	PENDAL PENDAL0002919488 50		582.42	441,502.05
07/04/2022	Bank Data Service	23/09/2022	michelle@pamilyaacco untants.com.au	Bank Statement	Janus Henderson 200025427 DVND 56		332.84	441,834.89
08/04/2022	Bank Data Service	23/09/2022	michelle@pamilyaacco untants.com.au	Bank Statement	FIL RESPONSIBLE FIL0004876049 50		3,060.57	444,895.46
11/04/2022	Bank Data Service	23/09/2022	michelle@pamilyaacco untants.com.au		APNFM LTD CLRACC AREIT02156 Distrib 50 [System Matched Income Data]		352.22	445,247.68
12/04/2022	Bank Data Service	23/09/2022	michelle@pamilyaacco untants.com.au	Bank Statement	FPL DISTRIBUTION FPL DI 400206786 50		930.59	446,178.27
12/04/2022	Bank Data Service	23/09/2022	michelle@pamilyaacco untants.com.au	Bank Statement	FPL DISTRIBUTION FPL DI 400298288 50		347.65	446,525.92
12/04/2022	Bank Data Service	23/09/2022	michelle@pamilyaacco untants.com.au		FPSL DISTRIBUTIO FPL DI 400207032 50		316.49	446,842.41
14/04/2022	Bank Data Service	10/10/2022	michelle@pamilyaacco untants.com.au	Bank Statement	30 MARCH 2022 IMS FEE DT		(2,649.37)	444,193.04
14/04/2022	Bank Data Service	23/09/2022	michelle@pamilyaacco untants.com.au	Bank Statement	RESCAP RED/DIST REF: 2359289 50		371.64	444,564.68
29/04/2022	Bank Data Service	30/04/2022		Bank Statement	PP TO GR & JA SEATON 46		(9,500.00)	435,064.68
29/04/2022	Bank Data Service	30/04/2022		Bank Statement	MACQUARIE CMA INTEREST PAID INTR 73		17.62	435,082.30
09/05/2022	Bank Data Service	23/09/2022	michelle@pamilyaacco untants.com.au	Bank Statement	FPSL DISTRIBUTIO FPL DI 400207032 50		318.48	435,400.78
10/05/2022	Bank Data Service	23/09/2022	michelle@pamilyaacco untants.com.au	Bank Statement	APNFM LTD CLRACC AREIT02156 Distrib 50 [System Matched Income Data]		352.22	435,753.00
31/05/2022	Bank Data Service	01/06/2022		Bank Statement	MACQUARIE CMA INTEREST PAID INTR 73		19.20	435,772.20
01/06/2022	Bank Data Service	10/10/2022	michelle@pamilyaacco untants.com.au	Bank Statement	PP TO GR & JA SEATON 46		(9,500.00)	426,272.20
08/06/2022	Bank Data Service	23/09/2022	michelle@pamilyaacco untants.com.au	Bank Statement	FPSL DISTRIBUTIO FPL DI 400207032 50		316.76	426,588.96
10/06/2022	Bank Data Service	23/09/2022	michelle@pamilyaacco untants.com.au	Bank Statement	APNFM LTD CLRACC AREIT02156 Distrib 50		352.22	426,941.18
30/06/2022	Bank Data Service	01/07/2022		Bank Statement	MACQUARIE CMA INTEREST PAID INTR 73		50.16	426,991.34
							198,146.48	426,991.34

Transaction Date	Transaction Source	Processed Date	Last Modified By	Transaction Type	Description	Units	Amount \$	Balance
Distributions R	<u>eceivable (61800)</u>							
APN AREIT F	Fund (APN0008AU)							
01/07/2021	Opening Balance				Opening Balance			352.22
12/07/2021	Bank Data Service	23/09/2022	michelle@pamilyaacco untants.com.au	Bank Statement	APNFM LTD CLRACC AREIT02156 Distrib 50		(352.22)	0.00
30/06/2022	michelle@pamilyaacco untants.com.au	23/09/2022	michelle@pamilyaacco untants.com.au	o General Journal	APn AREIT dist rec		352.22	352.22
							0.00	352.22
Hyperion Sma	all Growth Companies Fd	<u>(BNT0101AU9)</u>	1					
30/06/2022	michelle@pamilyaacco untants.com.au	23/09/2022	michelle@pamilyaacco untants.com.au	o General Journal	Hyperion Small growth distn receivable		7,044.03	7,044.03
							7,044.03	7,044.03
Pendal Whole	esale Property Securities	(<u>BTA0061AU)</u>						
01/07/2021	Opening Balance				Opening Balance			11,139.60
12/07/2021	Bank Data Service	23/09/2022	michelle@pamilyaacco untants.com.au	Bank Statement	PENDAL PENDAL0002316149 50		(11,139.60)	0.00
30/06/2022	michelle@pamilyaacco untants.com.au	23/09/2022	michelle@pamilyaacco untants.com.au	o General Journal	Pendal Property securities distn receivable		7,564.29	7,564.29
							(3,575.31)	7,564.29
Bentham Ws	Global Income Fund (CS)	<u> 40038AU)</u>						
01/07/2021	Opening Balance				Opening Balance			1,046.19
14/07/2021	Bank Data Service	23/09/2022	michelle@pamilyaacco untants.com.au	Bank Statement	FPSL DISTRIBUTIO FPL DI 400207032 50		(1,046.19)	0.00
30/06/2022	michelle@pamilyaacco untants.com.au	23/09/2022	michelle@pamilyaacco untants.com.au	o General Journal	Bentham global distn receivable		477.33	477.33
							(568.86)	477.33
<u>SGH Ice (ETL</u>	<u>L0062AU)</u>							
01/07/2021	Opening Balance				Opening Balance			13,560.00
14/07/2021	Bank Data Service	23/09/2022	michelle@pamilyaacco untants.com.au	Bank Statement	SGH SGH0002408015 50		(13,560.00)	0.00
30/06/2022	michelle@pamilyaacco untants.com.au	23/09/2022	michelle@pamilyaacco untants.com.au	o General Journal	SGH distn receivable		15,419.50	15,419.50
	unanto.com.au		unants.com.au				1,859.50	15,419.50

For The Period 01 July 2021 - 30 June 2022

Transaction Date	Transaction Source	Processed Date	Last Modified By	Transaction Type	Description	Units	Amount \$	Balance \$
Fidelity Globa	I Emerging Markets Fund	(managed Fur	d) (FEMX.AX)					
01/07/2021	Opening Balance				Opening Balance			175.52
16/07/2021	Bank Data Service	23/09/2022	michelle@pamilyaacco untants.com.au	Bank Statement	FIL RESPONSIBLE FIL0004494766 50		(175.52)	0.00
Fidelity Aust F	<u> Equities Fund (FID0008AL</u>	Ŋ					(175.52)	0.00
01/07/2021	Opening Balance	4			Opening Balance			6,090.61
16/07/2021	Bank Data Service	23/09/2022	michelle@pamilyaacco untants.com.au	Bank Statement	FIL RESPONSIBLE FIL0004483770 50		(6,090.61)	0.00
30/06/2022	michelle@pamilyaacco	23/09/2022	michelle@pamilyaacco	General Journal	Fidelity Aust dist receivable		21,357.76	21,357.76
	untants.com.au		untants.com.au				15,267.15	21,357.76
Fidelity Globa	I Emerging Markets Fd (F	ID0031AU3)						
30/06/2022	michelle@pamilyaacco untants.com.au	03/10/2022	michelle@pamilyaacco untants.com.au	General Journal	Fidelity Global distn receivable		810.04	810.04
							810.04	810.04
Franklin Glob	al Growth Fund-CI W (FR	<u>T0009AU)</u>						
30/06/2022	michelle@pamilyaacco untants.com.au	23/09/2022	michelle@pamilyaacco untants.com.au	General Journal	Franklin Global distn receivable		331.88	331.88
							331.88	331.88
Greencape W	/sale Broadcap Fund (HO)	<u>W0034AU)</u>						
01/07/2021	Opening Balance				Opening Balance			4,361.40
15/07/2021	Bank Data Service	23/09/2022	michelle@pamilyaacco untants.com.au	Bank Statement	FPL DISTRIBUTION FPL DI 400206786 50		(4,361.40)	0.00
30/06/2022	michelle@pamilyaacco untants.com.au	23/09/2022	michelle@pamilyaacco untants.com.au	General Journal	Greencape Broadcap distn receivable		20,129.97	20,129.97
							15,768.57	20,129.97
Ardea Real O	utcome Fund (HOW0098)	<u>AU)</u>						
30/06/2022	michelle@pamilyaacco untants.com.au	23/09/2022	michelle@pamilyaacco untants.com.au	General Journal	Ardea distn receivable		4,358.18	4,358.18
							4,358.18	4,358.18

Investors Mutual Australian Share Fund (IML0002AU)

Transaction Date	Transaction Source	Processed Date	Last Modified By Transaction Type	Description	Units Amount \$	Balance \$
01/07/2021	Opening Balance			Opening Balance		6,799.67
12/07/2021	Bank Data Service	23/09/2022	michelle@pamilyaacco Bank Statement untants.com.au	INVESTORS MUTUAL Distribution IML00 50	(6,799.65)	0.02
30/06/2022	michelle@pamilyaacco untants.com.au	23/09/2022	michelle@pamilyaacco General Journal untants.com.au	Investors Mutual distn receivable	17,639.17	17,639.19
					10,839.52	17,639.19
Janus Hender	rson Aust Fixed Interest (I	<u>OF0046AU)</u>				
01/07/2021	Opening Balance			Opening Balance		2,492.00
15/07/2021	Bank Data Service	23/09/2022	michelle@pamilyaacco Bank Statement untants.com.au	Janus Henderson 200025427 DVND 56	(2,492.00)	0.00
					(2,492.00)	0.00
<u>Henderson Ta</u>	actical Income Trust (IOFC	<u>)145AU)</u>				
01/07/2021	Opening Balance			Opening Balance		805.08
15/07/2021	Bank Data Service	23/09/2022	michelle@pamilyaacco Bank Statement untants.com.au	Janus Henderson 200025427 DVND 56	(805.08)	0.00
30/06/2022	michelle@pamilyaacco untants.com.au	23/09/2022	michelle@pamilyaacco General Journal untants.com.au	Henderson Tactical distn receivable	1,363.38	1,363.38
					558.30	1,363.38
IFP Global Fra	anchise (MAQ0404AU)					
01/07/2021	Opening Balance			Opening Balance		10,410.11
09/07/2021	Bank Data Service	23/09/2022	michelle@pamilyaacco Bank Statement untants.com.au	MIML 1 85954 14378 50	(10,410.11)	0.00
30/06/2022	michelle@pamilyaacco untants.com.au	23/09/2022	michelle@pamilyaacco General Journal untants.com.au	IFP distn receivable	22,380.79	22,380.79
					11,970.68	22,380.79
Arrowstreet G	lobal Equity Fund (MAQ0	<u>464AU)</u>				
01/07/2021	Opening Balance			Opening Balance		16,776.73
09/07/2021	Bank Data Service	23/09/2022	michelle@pamilyaacco Bank Statement untants.com.au	MIML 1 85954 14376 50	(16,776.73)	0.00
					(16,776.73)	0.00
<u>Magellan Glob</u>	<u>pal Fund (MGE0001AU)</u>					
01/07/2021	Opening Balance			Opening Balance		3,195.67
21/07/2021	Bank Data Service	22/07/2021	Bank Statement	MAGELLAN MAGELLAN0002524109 50	(3,195.67)	0.00

Transaction Date	Transaction Source	Processed Date	Last Modified By	Transaction Type	Description	Units	Amount \$	Balance \$
							(3,195.67)	0.00
Magellan Infra	astructure Fd (MGE0002A	<u>(U)</u>						
01/07/2021	Opening Balance				Opening Balance			2,506.03
21/07/2021	Bank Data Service	22/07/2021		Bank Statement	MAGELLAN MAGELLAN0002312426 50 [Amount Receivable ref 187355628]		(2,506.03)	0.00
30/06/2022	michelle@pamilyaacco untants.com.au	23/09/2022	michelle@pamilyaacco untants.com.au	General Journal	Magellan Infrastructure distn receivable		2,404.30	2,404.30
							(101.73)	2,404.30
<u>Platinum - Jap</u>	pan Fund (PLA0003AU)							
01/07/2021	Opening Balance				Opening Balance			1,398.58
14/07/2021	Bank Data Service	15/07/2021		Bank Statement	PLATINUM INVEST PJF 72888CPAMdis21 50		(1,398.58)	0.00
30/06/2022	michelle@pamilyaacco untants.com.au	23/09/2022	michelle@pamilyaacco untants.com.au	General Journal	Platinum Japan distn receivable		7,268.64	7,268.64
	unanoioonnaa		unanio.com.ad				5,870.06	7,268.64
<u>Platinum - Asi</u>	ia Fund (PLA0004AU)							
01/07/2021	Opening Balance				Opening Balance			9,719.33
14/07/2021	Bank Data Service	15/07/2021		Bank Statement	PLATINUM INVEST PAF 72888CPAMdis21 50		(9,719.33)	0.00
							(9,719.33)	0.00
Pendal Wsale	e Smaller Companies Fun	<u>d (RFA0819AU)</u>						
01/07/2021	Opening Balance				Opening Balance			18,051.90
09/07/2021	Bank Data Service	23/09/2022	michelle@pamilyaacco untants.com.au	Bank Statement	PENDAL PENDAL0002318258 50		(18,051.90)	0.00
			unanio.com.ad				(18,051.90)	0.00
Schroder Who	olesale Aust Equity Fund	(<u>SCH0101AU)</u>						
01/07/2021	Opening Balance				Opening Balance			1,487.12
07/07/2021	Bank Data Service	08/07/2021		Bank Statement	SCHRODER INVESTM SCH0004469143 50 [Amount Receivable ref 186836140]		(1,487.12)	0.00
							(1,487.12)	0.00
<u>Legg Msn Bra</u>	andywine Glbl Incm OptFc	I (SSB0515AU)						
01/07/2021	Opening Balance				Opening Balance			3,313.21
13/07/2021	Bank Data Service	23/09/2022	michelle@pamilyaac	Bank Statement	LEGG 10028421/DISTRIB DVND 56		(3,313.21)	0.00

Transaction Date	Transaction Source	Processed Date	Last Modified By	Transaction Type	Description	Units	Amount \$	Balance \$
			countants.com.au					
							(3,313.21)	0.00
Resolution Ca	p Glbl Prop Sec Fund (W	<u>/HT0015AU22)</u>						
01/07/2021	Opening Balance				Opening Balance			577.45
14/07/2021	Bank Data Service	23/09/2022	michelle@pamilyaacco untants.com.au	Bank Statement	PINNACLE FUND SE Distribution WHT00 50		(577.45)	0.00
30/06/2022	michelle@pamilyaacco untants.com.au	23/09/2022	michelle@pamilyaacco untants.com.au	General Journal	Resolution cap distn receivable		3,071.18	3,071.18
							2,493.73	3,071.18
naged Invest	ments (Australian) (747	<u>00)</u>						
APN AREIT F	und (APN0008AU)							
01/07/2021	Opening Balance				Opening Balance	50,643.41		77,747.76
30/06/2022	Michelle Gargar	25/09/2022		System Journal	Revaluation - 30/06/2022 @ \$1.290300 (Custom) - 50,643.410000 Units on hand		(12,402.57)	65,345.19
						50,643.41	(12,402.57)	65,345.19
Hyperion Sma	Il Growth Companies Fd	<u>(BNT0101AU9)</u>						
12/10/2021	Bank Data Service	23/09/2022	michelle@pamilyaacco untants.com.au	Bank Statement	FUNDS TFR TO PINNACLE APP DD	19,691.18	120,000.00	120,000.00
30/06/2022	Michelle Gargar	25/09/2022	unanoioonnaa	System Journal	Revaluation - 30/06/2022 @ \$3.349700 (Custom) - 19,691.176700 Units on hand		(54,040.47)	65,959.53
						19,691.18	65,959.53	65,959.53
Pendal Whole	sale Property Securities ((<u>BTA0061AU)</u>						
01/07/2021	Opening Balance				Opening Balance	118,859.88		79,338.97
30/06/2022	Michelle Gargar	25/09/2022		System Journal	Revaluation - 30/06/2022 @ \$0.506800 (Custom) - 118,859.880000 Units on hand		(19,100.78)	60,238.19
						118,859.88	(19,100.78)	60,238.19
Bentham Ws (Global Income Fund (CSA	<u> 40038AU)</u>						
01/07/2021	Opening Balance				Opening Balance	92,171.84		96,762.00
13/10/2021	Bank Data Service	23/09/2022	michelle@pamilyaacco untants.com.au	Bank Statement	FPSL APPLICATION FPL DD 400207032 13	28,419.86	30,000.00	126,762.00
30/06/2022	Michelle Gargar	25/09/2022	unanto.com.au	System Journal	Revaluation - 30/06/2022 @ \$1.005600 (Custom) - 120,591.695200 Units on hand		(5,494.99)	121,267.01
						120,591.70	24,505.01	121,267.01

Transaction Date	Transaction Source	Processed Date	Last Modified By	Transaction Type	Description	Units	Amount \$	Balance \$
<u>SGH Ice (ETL</u>	.0062AU)							
01/07/2021	Opening Balance				Opening Balance	60,462.42		150,992.79
30/06/2022	Michelle Gargar	25/09/2022		System Journal	Revaluation - 30/06/2022 @ \$1.986600 (Exit) - 60,462.416600 Units on hand		(30,878.15)	120,114.64
30/06/2022	Michelle Gargar	10/10/2022		System Journal	Revaluation - 30/06/2022 @ \$1.730000 (Custom) - 60,462.416600 Units on hand		(15,514.66)	104,599.98
						60,462.42	(46,392.81)	104,599.98
Fidelity Globa	I Emerging Markets Fund	(managed Fun	<u>d) (FEMX.AX)</u>					
01/07/2021	Opening Balance				Opening Balance	4,718.52		111,538.74
01/07/2021	michelle@pamilyaacco untants.com.au	03/10/2022		General Journal	adjust the Fidelity emerging allocation to the correct code	(4,718.52)	(100,000.00)	11,538.74
01/07/2021	SYSTEM	03/10/2022		System Journal	Unrealised Gain writeback as at 01/07/2021		(11,538.74)	0.00
30/06/2022	Michelle Gargar	25/09/2022		System Journal	Revaluation - 30/06/2022 @ \$5.900000 (System Price) - 4,718.520000 Units on hand		(83,699.47)	(83,699.47)
30/06/2022	Michelle Gargar	03/10/2022		System Journal	Revaluation - 30/06/2022 @ \$0.000000 - 0.000000 Units on hand		83,699.47	0.00
						0.00	(111,538.74)	0.00
Fidelity Aust E	Equities Fund (FID0008AL	<u>J)</u>						
01/07/2021	Opening Balance				Opening Balance	4,384.07		171,116.83
12/10/2021	Bank Data Service	23/09/2022	michelle@pamilyaacco untants.com.au	Bank Statement	FUNDS TFR TO FIDELITY APP A/C DD	1,970.20	80,000.00	251,116.83
30/06/2022	Michelle Gargar	25/09/2022		System Journal	Revaluation - 30/06/2022 @ \$32.190900 (Custom) - 6,354.270000 Units on hand		(46,567.16)	204,549.67
						6,354.27	33,432.84	204,549.67
Fidelity Globa	I Emerging Markets Fd (F	ID0031AU3)						
01/07/2021	michelle@pamilyaacco untants.com.au	03/10/2022		General Journal	adjust the Fidelity emerging allocation to the correct code	4,718.52	100,000.00	100,000.00
30/06/2022	Michelle Gargar	03/10/2022		System Journal	Revaluation - 30/06/2022 @ \$19.696700 (Custom) - 4,718.520000 Units on hand		(7,060.73)	92,939.27
						4,718.52	92,939.27	92,939.27
Franklin Globa	al Growth Fund-CI W (FR	<u>T0009AU)</u>						
01/07/2021	Opening Balance				Opening Balance	80,323.17		194,502.56
30/06/2022	Michelle Gargar	25/09/2022		System Journal	Revaluation - 30/06/2022 @ \$1.957200		(37,294.05)	157,208.51

Transaction Date	Transaction Source	Processed Date	Last Modified By	Transaction Type	Description	Units	Amount \$	Balance \$
					(Custom) - 80,323.170000 Units on hand			
						80,323.17	(37,294.05)	157,208.51
Franklin Temp	pleton Multisec Bnd Fd V	<u>V (FRT0011AU)</u>						
01/07/2021	Opening Balance				Opening Balance	87,873.46		81,511.42
30/06/2022	Michelle Gargar	25/09/2022		System Journal	Revaluation - 30/06/2022 @ \$0.770200 (Custom) - 87,873.460000 Units on hand		(13,831.28)	67,680.14
						87,873.46	(13,831.28)	67,680.14
Greencape W	sale Broadcap Fund (HC	<u>DW0034AU)</u>						
01/07/2021	Opening Balance				Opening Balance	99,669.05		178,447.46
13/10/2021	Bank Data Service	23/09/2022	michelle@pamilyaaccount	Bank Statement	FPL WHOLESALE AP FPL DD 400206786 13	44,680.26	80,000.00	258,447.46
30/06/2022	Michelle Gargar	25/09/2022		System Journal	Revaluation - 30/06/2022 @ \$1.443200 (Custom) - 144,349.302300 Units on hand		(50,122.55)	208,324.91
						144,349.30	29,877.45	208,324.91
Ardea Real O	utcome Fund (HOW0098	<u>BAU)</u>						
01/07/2021	Opening Balance				Opening Balance	77,177.62		73,064.05
30/06/2022	Michelle Gargar	25/09/2022		System Journal	Revaluation - 30/06/2022 @ \$0.872300 (Custom) - 77,177.617000 Units on hand		(5,742.01)	67,322.04
						77,177.62	(5,742.01)	67,322.04
Investors Mut	ual Australian Share Fun	<u>nd (IML0002AU)</u>						
01/07/2021	Opening Balance				Opening Balance	52,849.67		155,536.57
12/10/2021	Bank Data Service	23/09/2022	michelle@pamilyaaccount	b Bank Statement	FUNDS TFR TO IML AS RE - APPS A/C DD	16,232.19	50,000.00	205,536.57
30/06/2022	Michelle Gargar	25/09/2022		System Journal	Revaluation - 30/06/2022 @ \$2.687300 (Custom) - 69,081.851700 Units on hand		(19,892.91)	185,643.66
						69,081.85	30,107.09	185,643.66
Janus Hender	rson Aust Fixed Interest	(IOF0046AU)						
01/07/2021	Opening Balance				Opening Balance	118,017.81		126,538.70
30/06/2022	Michelle Gargar	25/09/2022		System Journal	Revaluation - 30/06/2022 @ \$0.937500 (Custom) - 118,017.809400 Units on hand		(15,897.00)	110,641.70
						118,017.81	(15,897.00)	110,641.70
<u>Henderson Ta</u>	actical Income Trust (IOF	<u>0145AU)</u>						

Transaction Date	Transaction Source	Processed Date	Last Modified By Tran	nsaction Type	Description	Units	Amount \$	Balance \$
01/07/2021	Opening Balance				Opening Balance	47,406.07		50,060.81
30/06/2022	Michelle Gargar	25/09/2022	Syst	tem Journal	Revaluation - 30/06/2022 @ \$0.979000 (Custom) - 47,406.072000 Units on hand		(3,650.27)	46,410.54
						47,406.07	(3,650.27)	46,410.54
IFP Global Fra	anchise (MAQ0404AU)							
01/07/2021	Opening Balance				Opening Balance	74,501.89		181,754.81
30/06/2022	Michelle Gargar	25/09/2022	Syst	tem Journal	Revaluation - 30/06/2022 @ \$2.149100 (Custom) - 74,501.890000 Units on hand		(21,642.80)	160,112.01
						74,501.89	(21,642.80)	160,112.01
Arrowstreet G	lobal Equity Fund (MAQ	<u>0464AU)</u>						
01/07/2021	Opening Balance				Opening Balance	78,551.80		91,497.14
11/10/2021	Bank Data Service	23/09/2022	michelle@pamilyaacco Bank untants.com.au	k Statement	MIML 1 85954 14518 50	(78,551.80)	(75,000.00)	16,497.14
11/10/2021	SYSTEM	23/09/2022	Syst	tem Journal	Unrealised Gain writeback as at 11/10/2021		(16,497.14)	0.00
						0.00	(91,497.14)	0.00
Magellan Glob	<u>bal Fund (MGE0001AU)</u>							
01/07/2021	Opening Balance				Opening Balance	62,660.14		168,405.40
12/10/2021	Bank Data Service	23/09/2022	michelle@pamilyaacco Bank untants.com.au	k Statement	FUNDS TFR TO MAGELLAN ASSET MGMT LTD AT DD	36,961.74	100,000.00	268,405.40
08/03/2022	Bank Data Service	23/09/2022	michelle@pamilyaacco Banł untants.com.au	k Statement	MAGELLAN MAGELLAN0002891651 50 (Auto reprocessed due to distribution entered / deleted on 30/06/2022)	(99,621.88)	(235,000.00)	33,405.40
08/03/2022	SYSTEM	23/09/2022	Syst	tem Journal	Unrealised Gain writeback as at 08/03/2022		(33,405.40)	0.00
						0.00	(168,405.40)	0.00
Magellan Infra	astructure Fd (MGE0002/	<u>AU)</u>						
01/07/2021	Opening Balance				Opening Balance	92,473.21		119,632.59
30/06/2022	Michelle Gargar	25/09/2022	Syst	tem Journal	Revaluation - 30/06/2022 @ \$1.326400 (Custom) - 92,473.212400 Units on hand		3,023.88	122,656.47
						92,473.21	3,023.88	122,656.47
<u>Platinum - Jap</u>	pan Fund (PLA0003AU)							
01/07/2021	Opening Balance				Opening Balance	16,692.82		76,341.27
30/06/2022	Michelle Gargar	25/09/2022	Syst	tem Journal	Revaluation - 30/06/2022 @ \$3.785500 (Custom) - 16,692.820000 Units on hand		(13,150.60)	63,190.67

For The Period 01 July 2021 - 30 June 2022

Transaction Date	Transaction Source	Processed Date	Last Modified By	Transaction Type	Description	Units	Amount \$	Balance \$
						16,692.82	(13,150.60)	63,190.67
<u> Platinum - Asi</u>	ia Fund (PLA0004AU)							
01/07/2021	Opening Balance				Opening Balance	18,026.46		49,073.43
08/10/2021	Bank Data Service	23/09/2022	michelle@pamilyaacco untants.com.au	Bank Statement	PLATINUM INVEST PLAT72888PAF CWDL 50	(18,026.46)	(50,000.00)	(926.57)
08/10/2021	SYSTEM	23/09/2022		System Journal	Unrealised Gain writeback as at 08/10/2021		926.57	0.00
						0.00	(49,073.43)	0.00
Pendal Wsale	Smaller Companies Fur	nd (RFA0819AU)	L					
01/07/2021	Opening Balance				Opening Balance	67,875.20		158,739.73
08/10/2021	Bank Data Service	23/09/2022	michelle@pamilyaacco untants.com.au	Bank Statement	pendal pendal000002574764 50	(67,875.20)	(165,000.00)	(6,260.27)
08/10/2021	SYSTEM	23/09/2022		System Journal	Unrealised Gain writeback as at 08/10/2021		6,260.27	0.00
						0.00	(158,739.73)	0.00
Schroder Who	olesale Aust Equity Fund	I (SCH0101AU)						
01/07/2021	Opening Balance				Opening Balance	85,255.26		123,705.38
08/10/2021	Bank Data Service	23/09/2022	michelle@pamilyaacco untants.com.au	Bank Statement	SCHRODER INVESTM SCH0004629517 50	(85,255.26)	(100,000.00)	23,705.38
08/10/2021	SYSTEM	23/09/2022		System Journal	Unrealised Gain writeback as at 08/10/2021		(23,705.38)	0.00
						0.00	(123,705.38)	0.00
Bndywn GlbO	0pp FxdInc T A CI (SSB0	<u>014AU2)</u>						
12/10/2021	Bank Data Service	23/09/2022	michelle@pamilyaacco untants.com.au	Bank Statement	FUNDS TFR TO LEGG MASON FUNDS APP A/C DD	30,008.40	35,000.00	35,000.00
30/06/2022	Michelle Gargar	25/09/2022		System Journal	Revaluation - 30/06/2022 @ \$1.049330 (Exit) - 30,008.400000 Units on hand		(3,511.29)	31,488.71
						30,008.40	31,488.71	31,488.71
Legg Msn Bra	andywine Glbl Incm OptF	<u>d (SSB0515AU)</u>						
01/07/2021	Opening Balance				Opening Balance	87,780.37		104,803.62
30/06/2022	Michelle Gargar	25/09/2022		System Journal	Revaluation - 30/06/2022 @ \$1.049330 (Custom) - 87,780.372000 Units on hand		(12,693.04)	92,110.58
						87,780.37	(12,693.04)	92,110.58
Resolution Ca	ap Glbl Prop Sec Fund (V	NHT0015AL122)						

Resolution Cap Glbl Prop Sec Fund (WHT0015AU22)

Transaction Date	Transaction Source	Processed Date	Last Modified By	Transaction Type	Description	Units	Amount \$	Balance \$
01/07/2021	Opening Balance				Opening Balance	79,174.04		147,010.36
30/06/2022	Michelle Gargar	25/09/2022		System Journal	Revaluation - 30/06/2022 @ \$1.658600 (Custom) - 79,174.042600 Units on hand		(15,692.29)	131,318.07
						79,174.04	(15,692.29)	131,318.07
GST Payable/Re	<u>efundable (84000)</u>							
GST Payable	/Refundable (84000)							
01/07/2021	Opening Balance				Opening Balance			594.81
16/07/2021	Bank Data Service	10/10/2022	michelle@pamilyaacco untants.com.au	Bank Statement	JUNE 2021 IMS FEE DT		189.18	783.99
14/10/2021	Bank Data Service	10/10/2022	michelle@pamilyaacco untants.com.au	Bank Statement	SEPT 2021 IMS FEE DT		192.33	976.32
14/01/2022	Bank Data Service	10/10/2022	michelle@pamilyaacco untants.com.au	Bank Statement	DECEMBER 2021 IMS FEE DT		199.38	1,175.70
14/04/2022	Bank Data Service	10/10/2022	michelle@pamilyaacco untants.com.au	Bank Statement	30 MARCH 2022 IMS FEE DT		180.64	1,356.34
							761.53	1,356.34
Income Tax Pay	yable/Refundable (8500	0)						
Income Tax F	ayable/Refundable (8500	<u>(00</u>						
01/07/2021	Opening Balance				Opening Balance			1,982.10
14/10/2021	Bank Data Service	23/09/2022	michelle@pamilyaacco untants.com.au	Bank Statement	ATO ATO007000015353783 50		(1,982.10)	0.00
30/06/2022	Michelle Gargar	10/10/2022		System Journal	Create Entries - Franking Credits Adjustment - 30/06/2022		14,723.51	14,723.51
30/06/2022	Michelle Gargar	10/10/2022		System Journal	Create Entries - Foreign Credits Adjustment - 30/06/2022		201.72	14,925.23
30/06/2022	Michelle Gargar	10/10/2022		System Journal	Create Entries - Income Tax Expense - 30/06/2022		(6,536.10)	8,389.13
							6,407.03	8,389.13

Last Year	Code	Account Name	Units	Debits \$	Credits \$
	23800	Distributions Received		÷	
(4,226.64)	23800/APN0008AU	APN AREIT Fund			4,226.64
	23800/BNT0101AU9	Hyperion Small Growth Companies Fd			7,044.03
(12,351.98)	23800/BTA0061AU	Pendal Wholesale Property Securities			8,978.74
(5,783.79)	23800/CSA0038AU	Bentham Ws Global Income Fund			3,731.65
(13,946.91)	23800/ETL0062AU	SGH Ice			16,024.12
(175.52)	23800/FEMX.AX	Fidelity Global Emerging Markets Fund (managed Fund)			
(7,431.45)	23800/FID0008AU	Fidelity Aust Equities Fund			28,011.61
	23800/FID0031AU3	Fidelity Global Emerging Markets Fd			810.04
	23800/FRT0009AU	Franklin Global Growth Fund-Cl W			331.88
(11,516.30)	23800/HOW0034AU	Greencape Wsale Broadcap Fund			23,845.16
(2,884.28)	23800/HOW0098AU	Ardea Real Outcome Fund			5,636.58
(8,385.14)	23800/IML0002AU	Investors Mutual Australian Share Fund			21,784.08
(5,007.12)	23800/IOF0046AU	Janus Henderson Aust Fixed Interest			291.22
(1,976.51)	23800/IOF0145AU	Henderson Tactical Income Trust			1,783.07
(10,410.11)	23800/MAQ0404AU	IFP Global Franchise			22,380.79
(16,991.83)	23800/MAQ0464AU	Arrowstreet Global Equity Fund			
(4,875.40)	23800/MGE0001AU	Magellan Global Fund			5,080.72
(5,012.06)	23800/MGE0002AU	Magellan Infrastructure Fd			4,864.10
(1,398.58)	23800/PLA0003AU	Platinum - Japan Fund			7,268.64
(9,719.33)	23800/PLA0004AU	Platinum - Asia Fund			
(21,445.66)	23800/RFA0819AU	Pendal Wsale Smaller Companies Fund			
(2,818.16)	23800/SCH0101AU	Schroder Wholesale Aust Equity Fund			
	23800/SSB0014AU2	Bndywn GlbOpp FxdInc T A Cl			2,164.04
(7,910.59)	23800/SSB0515AU	Legg Msn Brandywine Glbl Incm OptFd			
(2,491.34)	23800/WHT0015AU22	Resolution Cap Glbl Prop Sec Fund			4,507.09
	24200	Contributions			
(325,000.00)	24200/SEAJUD00002A	(Contributions) Seaton, Judith Anne - Accumulation			26,254.20

ast Year	Code	Account Name	Units Debits	Credit
(279,500.10)	24700	Changes in Market Values of Investments	\$ 433,728.37	
	25000	Interest Received		
(208.63)	25000/MBL962850210	Cash at Bank		270.3
4,070.00	30100	Accountancy Fees	4,345.00	
275.00	30200	Administration Costs	275.00	
259.00	30400	ATO Supervisory Levy	259.00	
495.00	30700	Auditor's Remuneration	495.00	
	37500	Investment Expenses		
8,128.90	37500/00029	Investment Expenses	10,407.53	
	41600	Pensions Paid		
36,011.69	41600/SEAGRA00001 P	(Pensions Paid) Seaton, Graeme Robert - Pension (Pension)	24,018.37	
20,988.31	41600/SEAGRA00003 P	(Pensions Paid) Seaton, Graeme Robert - Pension (Account Based Pension 2)	32,981.63	
33,660.81	41600/SEAJUD00001P	(Pensions Paid) Seaton, Judith Anne - Pension (Pension)	20,324.13	
23,339.19	41600/SEAJUD00003P	(Pensions Paid) Seaton, Judith Anne - Pension (Account Based Pension 2)	36,675.87	
	46600	Refund Excess Contributions		
	46600/SEAJUD00002A	(Refund Excess Contributions) Seaton, Judith Anne - Accumulation	26,254.20	
(1,982.10)	48500	Income Tax Expense		8,389.1
636,221.63	49000	Profit/Loss Allocation Account		386,086.24
	50010	Opening Balance		
(805,274.82)	50010/SEAGRA00001 P	(Opening Balance) Seaton, Graeme Robert - Pension (Pension)		899,824.0
(400,829.26)	50010/SEAGRA00003 P	(Opening Balance) Seaton, Graeme Robert - Pension (Account Based Pension 2)		445,637.4
(817,995.73)	50010/SEAJUD00001P	(Opening Balance) Seaton, Judith Anne - Pension (Pension)		917,089.0
(43,767.67)	50010/SEAJUD00002A	(Opening Balance) Seaton, Judith Anne - Accumulation		397,704.9
(409,713.47)	50010/SEAJUD00003P	(Opening Balance) Seaton, Judith Anne - Pension (Account Based Pension 2)		453,546.9
	52420	Contributions		
(325,000.00)	52420/SEAJUD00002A	(Contributions) Seaton, Judith Anne - Accumulation		26,254.20

Last Year	Code	Account Name	Units	Debits	Credits
	53100	Share of Profit/(Loss)		\$	\$
				77.000.07	
(130,560.96)	53100/SEAGRA00001 P	(Share of Profit/(Loss)) Seaton, Graeme Robert - Pension (Pension)		77,386.94	
(65,796.53)	53100/SEAGRA00003 P	(Share of Profit/(Loss)) Seaton, Graeme Robert - Pension (Account Based Pension 2)		37,152.11	
(132,754.17)	53100/SEAJUD00001P	(Share of Profit/(Loss)) Seaton, Judith Anne - Pension (Pension)		79,087.75	
(33,918.65)	53100/SEAJUD00002A	(Share of Profit/(Loss)) Seaton, Judith Anne - Accumulation		34,266.30	
(67,172.67)	53100/SEAJUD00003P	(Share of Profit/(Loss)) Seaton, Judith Anne - Pension (Account Based Pension 2)		37,657.04	
	53330	Income Tax			
1,231.35	53330/SEAJUD00002A	(Income Tax) Seaton, Judith Anne - Accumulation		2,597.97	
	53800	Contributions Tax			
3,750.00	53800/SEAJUD00002A	(Contributions Tax) Seaton, Judith Anne - Accumulation		3,938.13	
	54160	Pensions Paid			
36,011.69	54160/SEAGRA00001 P	(Pensions Paid) Seaton, Graeme Robert - Pension (Pension)		24,018.37	
20,988.31	54160/SEAGRA00003 P	(Pensions Paid) Seaton, Graeme Robert - Pension (Account Based Pension 2)		32,981.63	
33,660.81	54160/SEAJUD00001P	(Pensions Paid) Seaton, Judith Anne - Pension (Pension)		20,324.13	
23,339.19	54160/SEAJUD00003P	(Pensions Paid) Seaton, Judith Anne - Pension (Account Based Pension 2)		36,675.87	
	58000	Refund Excess Contributions			
	58000/SEAJUD00002A	(Refund Excess Contributions) Seaton, Judith Anne - Accumulation		26,254.20	
	60400	Bank Accounts			
228,844.86	60400/MBL962850210	Cash at Bank		426,991.34	
	61800	Distributions Receivable			
352.22	61800/APN0008AU	APN AREIT Fund		352.22	
	61800/BNT0101AU9	Hyperion Small Growth Companies Fd		7,044.03	
11,139.60	61800/BTA0061AU	Pendal Wholesale Property Securities		7,564.29	
1,046.19	61800/CSA0038AU	Bentham Ws Global Income Fund		477.33	
13,560.00	61800/ETL0062AU	SGH Ice		15,419.50	

Last Year	Code	Account Name	Units	Debits ¢	Credits
175.52	61800/FEMX.AX	Fidelity Global Emerging Markets Fund (managed Fund)		\$	\$ 0.00
6,090.61	61800/FID0008AU	Fidelity Aust Equities Fund		21,357.76	
	61800/FID0031AU3	Fidelity Global Emerging Markets Fd		810.04	
0.00	61800/FRT0009AU	Franklin Global Growth Fund-Cl W		331.88	
4,361.40	61800/HOW0034AU	Greencape Wsale Broadcap Fund		20,129.97	
0.00	61800/HOW0098AU	Ardea Real Outcome Fund		4,358.18	
6,799.67	61800/IML0002AU	Investors Mutual Australian Share Fund		17,639.19	
2,492.00	61800/IOF0046AU	Janus Henderson Aust Fixed Interest			0.00
805.08	61800/IOF0145AU	Henderson Tactical Income Trust		1,363.38	
10,410.11	61800/MAQ0404AU	IFP Global Franchise		22,380.79	
16,776.73	61800/MAQ0464AU	Arrowstreet Global Equity Fund			0.00
3,195.67	61800/MGE0001AU	Magellan Global Fund			0.00
2,506.03	61800/MGE0002AU	Magellan Infrastructure Fd		2,404.30	
1,398.58	61800/PLA0003AU	Platinum - Japan Fund		7,268.64	
9,719.33	61800/PLA0004AU	Platinum - Asia Fund			0.00
18,051.90	61800/RFA0819AU	Pendal Wsale Smaller Companies Fund			0.00
1,487.12	61800/SCH0101AU	Schroder Wholesale Aust Equity Fund			0.00
3,313.21	61800/SSB0515AU	Legg Msn Brandywine Glbl Incm OptFd			0.00
577.45	61800/WHT0015AU22	Resolution Cap Glbl Prop Sec Fund		3,071.18	
	74700	Managed Investments (Australian)			
77,747.76	74700/APN0008AU	APN AREIT Fund	50,643.4100	65,345.19	
	74700/BNT0101AU9	Hyperion Small Growth Companies Fd	19,691.1767	65,959.53	
79,338.97	74700/BTA0061AU	Pendal Wholesale Property Securities	118,859.8800	60,238.19	
96,762.00	74700/CSA0038AU	Bentham Ws Global Income Fund	120,591.6952	121,267.01	
150,992.79	74700/ETL0062AU	SGH Ice	60,462.4166	104,599.98	
111,538.74	74700/FEMX.AX	Fidelity Global Emerging Markets Fund (managed Fund)	0.0000		0.00
171,116.83	74700/FID0008AU	Fidelity Aust Equities Fund	6,354.2700	204,549.67	
	74700/FID0031AU3	Fidelity Global Emerging Markets Fd	4,718.5200	92,939.27	

As at 30 June 2022

Last Year	Code	Account Name	Units	Debits	Credits
				\$	\$
194,502.56	74700/FRT0009AU	Franklin Global Growth Fund-Cl W	80,323.1700	157,208.51	
81,511.42	74700/FRT0011AU	Franklin Templeton Multisec Bnd Fd W	87,873.4600	67,680.14	
178,447.46	74700/HOW0034AU	Greencape Wsale Broadcap Fund	144,349.3023	208,324.91	
73,064.05	74700/HOW0098AU	Ardea Real Outcome Fund	77,177.6170	67,322.04	
155,536.57	74700/IML0002AU	Investors Mutual Australian Share Fund	69,081.8517	185,643.66	
126,538.70	74700/IOF0046AU	Janus Henderson Aust Fixed Interest	118,017.8094	110,641.70	
50,060.81	74700/IOF0145AU	Henderson Tactical Income Trust	47,406.0720	46,410.54	
181,754.81	74700/MAQ0404AU	IFP Global Franchise	74,501.8900	160,112.01	
91,497.14	74700/MAQ0464AU	Arrowstreet Global Equity Fund	0.0000		0.00
168,405.40	74700/MGE0001AU	Magellan Global Fund	0.0000		0.00
119,632.59	74700/MGE0002AU	Magellan Infrastructure Fd	92,473.2124	122,656.47	
76,341.27	74700/PLA0003AU	Platinum - Japan Fund	16,692.8200	63,190.67	
49,073.43	74700/PLA0004AU	Platinum - Asia Fund	0.0000		0.00
158,739.73	74700/RFA0819AU	Pendal Wsale Smaller Companies Fund	0.0000		0.00
123,705.38	74700/SCH0101AU	Schroder Wholesale Aust Equity Fund	0.0000		0.00
	74700/SSB0014AU2	Bndywn GlbOpp FxdInc T A Cl	30,008.4000	31,488.71	
104,803.62	74700/SSB0515AU	Legg Msn Brandywine Glbl Incm OptFd	87,780.3720	92,110.58	
147,010.36	74700/WHT0015AU22	Resolution Cap Glbl Prop Sec Fund	79,174.0426	131,318.07	
594.81	84000	GST Payable/Refundable		1,356.34	
1,982.10	85000	Income Tax Payable/Refundable		8,389.13	
				3,729,820.88	3,729,820.88
				5,125,520.00	5,123,020.00

Current Year Profit/(Loss): (394,475.37)