

Prepared for: R&B McDougall Super Pty Ltd

R&B McDougall Superannuation Fund Reports Index

Projected Pension Calculation
Investment Performance
Statement of Financial Position
Operating Statement
Notes to the Financial Statements
Compilation Report
Trustees Declaration
Consolidated Members Statement
SMSF Annual Return

Yearly Projected Pension Calculation Report

As at 01 July 2022

Member Name	Member Code	Pension Type	Pension Start/ Conversion Date	Age (as at 01/07/2022)	Opening Balance	Minimum Amount *	Maximum Amount	Tax Free %	Min Tax Free Payments	Min Taxable Payments
McDougall, Rhondda	MCDRHO00008P	Account Based Pension	05/11/2020	65	677,100.93	16,930.00	N/A	30.07	5,090.85	11,839.15
				_	677,100.93	16,930.00			5,090.85	11,839.15
				_	677,100.93	16,930.00			5,090.85	11,839.15

^{*} COVID-19 50% reduction has been applied to the minimum pension amount

Investme	nt	Opening Value	Purchases / Additions	Sales / Reductions	Closing Value	Realised Market Gain	Unrealised Market Gain	Net Income	Income and Market Gain	Return %
Bank Acco	ounts									
	Macquarie Cash Management 3154	43,626.37	0.00	0.00	27,636.95	0.00	0.00	30.95	30.95	0.07 %
	Netwealth Cash Account 060270	70,205.95	0.00	0.00	46,875.33	0.00	0.00	5.79	5.79	0.01 %
		113,832.32	0.00	0.00	74,512.28	0.00	0.00	36.74	36.74	0.03 %
Derivative	s (Options, Hybrids, Future	Contracts)								
FXUSD	FXUSD	1,482.78	53,039.58	53,907.80	582.94	(51.18)	(31.62)	0.00	(82.80)	(13.47) %
MFGO.AX	Magellan Financial Group Limited	0.00	0.00	0.00	19.11	0.00	19.11	0.00	19.11	0.00 %
		1,482.78	53,039.58	53,907.80	602.05	(51.18)	(12.51)	0.00	(63.69)	(10.36) %
Fixed Inte	rest Securities (Australian) -	Unitised								
PPCHB.AX	Peet Limited	13,105.24	0.00	0.00	12,838.00	0.00	(267.24)	612.20	344.96	2.63 %
QUBHA.AX	Qube Holdings Limited	12,718.20	0.00	12,752.75	0.00	(98.56)	34.55	189.78	125.77	(364.02) %
		25,823.44	0.00	12,752.75	12,838.00	(98.56)	(232.69)	801.98	470.73	3.60 %
Managed I	nvestments (Australian)									
HOW3590A	Lennox Australian Small Comp Fd	0.00	24,000.00	0.00	17,747.33	0.00	(6,252.67)	1,078.85	(5,173.82)	(21.56) %
ETL0019AU	PIMCO Global Credit Fd - Wsale Cl	238,857.60	0.00	162,109.71	70,412.50	(2,109.71)	(6,335.39)	348.74	(8,096.36)	(10.55) %
		238,857.60	24,000.00	162,109.71	88,159.83	(2,109.71)	(12,588.06)	1,427.59	(13,270.18)	(13.17) %
Shares in	Listed Companies (Australia	an)								
AMC.AX	Amcor Plc	16,476.57	0.00	0.00	19,645.56	0.00	3,168.99	712.98	3,881.97	23.56 %
APX.AX	Appen Limited	9,384.00	0.00	16,674.40	0.00	(9,537.60)	7,290.40	(13.55)	(2,260.75)	31.01 %
ANZ.AX	Australia And New Zealand Banking Group Limited	21,140.65	0.00	0.00	16,544.53	0.00	(4,596.12)	1,503.46	(3,092.66)	(14.63) %
ANZPD.AX	Australia And New Zealand Banking Group Limited	15,216.72	0.00	15,409.56	0.00	(209.56)	192.84	186.16	169.44	(87.87) %
ANZPE.AX	Australia And New Zealand Banking Group Limited	15,534.40	14,045.93	29,419.92	0.00	(337.59)	(160.41)	345.96	(152.04)	(94.78) %

Investme	nt	Opening Value	Purchases / Additions	Sales / Reductions	Closing Value	Realised Market Gain	Unrealised Market Gain	Net Income	Income and Market Gain	Return %
ANZPI.AX	Australia And New Zealand Banking Group Limited	0.00	25,200.00	0.00	24,887.52	0.00	(312.48)	633.69	321.21	1.27 %
BHP.AX	BHP Group Limited	47,598.60	0.00	16,027.04	24,502.50	(1,069.46)	(7,069.06)	10,064.66	1,926.14	6.10 %
BIN.AX	Bingo Industries Limited	9,748.06	0.00	9,408.18	0.00	64.21	(339.88)	475.02	199.35	58.65 %
BXB.AX	Brambles Limited	14,746.16	0.00	0.00	13,805.19	0.00	(940.97)	426.21	(514.76)	(3.49) %
COH.AX	Cochlear Limited	16,861.89	0.00	0.00	13,312.90	0.00	(3,548.99)	197.65	(3,351.34)	(19.88) %
COL.AX	Coles Group Limited.	15,449.36	0.00	0.00	16,100.24	0.00	650.88	787.77	1,438.65	9.31 %
CBA.AX	Commonwealth Bank Of Australia.	33,256.71	0.00	11,649.11	16,991.44	(2,202.95)	(4,616.16)	7,970.52	1,151.41	5.33 %
CBAPD.AX	Commonwealth Bank Of Australia.	13,074.15	17,010.15	0.00	29,588.16	0.00	(496.14)	796.23	300.09	1.00 %
CBAPF.AX	Commonwealth Bank Of Australia.	0.00	29,177.89	29,177.89	0.00	(277.89)	0.00	246.00	(31.89)	0.00 %
CBAPI.AX	Commonwealth Bank Of Australia.	13,199.28	16,009.99	28,837.98	0.00	312.39	(371.29)	114.75	55.85	15.04 %
CBAPK.AX	Commonwealth Bank Of Australia.	0.00	28,900.00	0.00	27,744.00	0.00	(1,156.00)	179.43	(976.57)	(3.38) %
CSL.AX	CSL Limited	35,648.75	0.00	0.00	33,632.50	0.00	(2,016.25)	376.57	(1,639.68)	(4.60) %
EDV.AX	Endeavour Group Limited	2,648.09	0.00	0.00	0.00	2,755.89	(2,648.09)	0.00	107.80	4.07 %
IAGPD.AX	Insurance Australia Group Limited	15,476.36	14,984.09	0.00	29,580.00	0.00	(880.45)	1,330.09	449.64	1.48 %
MBLPD.AX	Macquarie Bank Limited	0.00	30,000.00	0.00	29,145.00	0.00	(855.00)	692.26	(162.74)	(0.54) %
MBLPC.AX	Macquarie Bank Limited (Netwealth Portfolio)	13,170.85	15,911.97	0.00	27,832.08	0.00	(1,250.74)	1,223.01	(27.73)	(0.10) %
MQG.AX	Macquarie Group Limited	24,559.51	27,353.04	0.00	49,353.00	0.00	(2,559.55)	1,096.35	(1,463.20)	(2.82) %
MQGPD.AX	Macquarie Group Limited	15,833.37	13,921.00	0.00	28,569.78	0.00	(1,184.59)	1,115.24	(69.35)	(0.23) %
MFG.AX	Magellan Financial Group Limited	11,418.32	0.00	0.00	2,739.04	0.00	(8,679.28)	628.08	(8,051.20)	(70.51) %
NABPF.AX	National Australia Bank Limited	13,162.58	15,992.62	0.00	28,024.11	0.00	(1,131.09)	1,050.52	(80.57)	(0.28) %
NCM.AX	Newcrest Mining Limited	14,839.36	0.00	0.00	12,262.43	0.00	(2,576.93)	550.42	(2,026.51)	(13.66) %
NXT.AX	Nextdc Limited	9,737.06	0.00	0.00	8,735.44	0.00	(1,001.62)	0.00	(1,001.62)	(10.29) %
ORG.AX	Origin Energy Limited	12,055.23	0.00	0.00	15,316.29	0.00	3,261.06	534.59	3,795.65	31.49 %

Investmer	nt	Opening Value	Purchases / Additions	Sales / Reductions	Closing Value	Realised Market Gain	Unrealised Market Gain	Net Income	Income and Market Gain	Return %
RHCPA.AX	Ramsay Health Care Limited	15,808.19	13,923.96	0.00	28,300.60	0.00	(1,431.55)	1,353.70	(77.85)	(0.26) %
RMD.AX	Resmed Inc	18,640.44	0.00	0.00	17,462.61	0.00	(1,177.83)	94.09	(1,083.74)	(5.81) %
SUNPF.AX	Suncorp Group Limited	12,811.25	16,991.46	29,732.35	0.00	(324.07)	(70.36)	198.53	(195.90)	(278.43) %
SUNPI.AX	Suncorp Group Limited	0.00	75,000.00	0.00	72,375.00	0.00	(2,625.00)	1,616.93	(1,008.07)	(1.34) %
WES.AX	Wesfarmers Limited	11,524.50	0.00	390.00	8,172.45	0.00	(2,962.05)	473.58	(2,488.47)	(22.35) %
WBC.AX	Westpac Banking Corporation	18,970.35	0.00	0.00	14,332.50	0.00	(4,637.85)	1,270.50	(3,367.35)	(17.75) %
WBCPI.AX	Westpac Banking Corporation (Netwealth Portfolio)	13,125.00	15,972.34	0.00	28,295.55	0.00	(801.79)	993.52	191.73	0.66 %
WDS.AX	Woodside Energy Group Ltd	0.00	21,862.62	0.00	29,229.12	0.00	7,366.50	0.00	7,366.50	33.69 %
WPL.AX	Woodside Petroleum Ltd	18,012.31	0.00	18,701.65	0.00	(23.35)	689.34	2,168.75	2,834.74	(411.23) %
WOW.AX	Woolworths Group Limited	16,052.73	0.00	0.00	14,987.60	0.00	(1,065.13)	565.34	(499.79)	(3.11) %
		535,180.80	392,257.06	205,428.08	681,467.14	(10,849.99)	(40,542.64)	41,959.01	(9,433.62)	(1.31) %
Shares in I	isted Companies (Oversea	s)								
MMM.NYE	3M Co.	14,305.17	0.00	12,533.45	0.00	586.79	(1,771.72)	127.53	(1,057.40)	(59.68) %
BABA.NYE	Alibaba Group Holding Ltd - ADR	15,425.15	0.00	0.00	8,401.22	0.00	(7,023.93)	0.00	(7,023.93)	(45.54) %
GOOGL.	Alphabet Inc - Ordinary Shares - Class A	32,565.88	0.00	0.00	31,578.89	0.00	(986.99)	0.00	(986.99)	(3.03) %
AMZN.NDQ	Amazon.com Inc.	27,528.62	25,892.95	25,892.95	18,468.62	0.00	(9,060.00)	0.00	(9,060.00)	(32.91) %
AXP.NYE	American Express Co.	20,714.35	0.00	0.00	18,914.61	0.00	(1,799.74)	166.41	(1,633.33)	(7.89) %
AAPL.NDQ	Apple Inc.	27,033.98	0.00	0.00	29,321.19	0.00	2,287.21	128.48	2,415.69	8.94 %
APTV.NYE	Aptiv PLC	18,674.81	0.00	0.00	11,482.44	0.00	(7,192.37)	0.00	(7,192.37)	(38.51) %
BRKB.NYE	BRKB.NYE	24,834.14	0.00	0.00	26,506.76	0.00	1,672.62	0.00	1,672.62	6.74 %
COST.NDQ	Costco Wholesale Corp	14,775.62	0.00	14,177.58	0.00	3,278.92	(598.04)	101.84	2,782.72	465.31 %
FB.NDQ	Facebook Inc - Ordinary Shares - Class A	26,433.01	0.00	21,547.10	0.00	(1,988.28)	(4,885.91)	2.06	(6,872.13)	(140.65) %
GILD.NDQ	Gilead Sciences Inc.	13,775.67	0.00	0.00	13,458.41	0.00	(317.26)	420.21	102.95	0.75 %
HD.NYE	Home Depot, Inc.	13,609.60	0.00	0.00	12,712.80	0.00	(896.80)	220.97	(675.83)	(4.97) %

Investme	nt	Opening Value	Purchases / Additions	Sales / Reductions	Closing Value	Realised Market Gain	Unrealised Market Gain	Net Income	Income and Market Gain	Return %
JNJ.NYE	Johnson & Johnson	11,864.44	0.00	0.00	13,914.27	0.00	2,049.83	224.61	2,274.44	19.17 %
JPM.NYE	JPMorgan Chase & Co.	20,951.64	0.00	0.00	16,481.10	0.00	(4,470.54)	379.00	(4,091.54)	(19.53) %
MA.NYE	Mastercard Incorporated - Ordinary Shares - Class A	14,607.50	0.00	0.00	13,738.43	0.00	(869.07)	54.44	(814.63)	(5.58) %
MRK.NYE	Merck & Co Inc	10,268.38	0.00	0.00	13,073.74	0.00	2,805.36	252.35	3,057.71	29.78 %
MSFT.NDQ	Microsoft Corporation	33,239.26	0.00	0.00	34,225.21	0.00	985.95	215.87	1,201.82	3.62 %
OGN.NYE	Organon & Co.	363.22	0.00	0.00	440.92	0.00	77.70	9.74	87.44	24.07 %
PYPL.NDQ	PayPal Holdings Inc	20,214.67	0.00	0.00	5,262.54	0.00	(14,952.13)	0.00	(14,952.13)	(73.97) %
PFE.NYE	Pfizer Inc.	11,124.41	0.00	0.00	16,210.75	0.00	5,086.34	331.19	5,417.53	48.70 %
TSM.NYE	Taiwan Semiconductor Manufacturing - ADR	12,019.21	0.00	0.00	8,884.58	0.00	(3,134.63)	153.21	(2,981.42)	(24.81) %
TME.NYE	Tencent Music Entertainment Group - ADR	15,215.74	0.00	0.00	5,370.52	0.00	(9,845.22)	0.00	(9,845.22)	(64.70) %
TSLA.NDQ	Tesla Inc	19,036.68	0.00	0.00	20,528.12	0.00	1,491.44	0.00	1,491.44	7.83 %
		418,581.15	25,892.95	74,151.08	318,975.12	1,877.43	(51,347.90)	2,787.91	(46,682.56)	(12.61) %
Shares in	Unlisted Private Companies	s (Australian)								
Greatcell	Greatcell Energy Pty Ltd	0.00	75,000.00	0.00	75,000.00	0.00	0.00	0.00	0.00	0.00 %
LavaBlue	Lava Blue Ltd ACN 605 427 478	125,000.00	0.00	0.00	200,000.00	0.00	75,000.00	0.00	75,000.00	60.00 %
		125,000.00	75,000.00	0.00	275,000.00	0.00	75,000.00	0.00	75,000.00	37.50 %
Stapled Se	ecurities									
SYD.AX	Sydney Airport	17,121.03	0.00	19,711.72	0.00	4,724.66	2,590.69	0.00	7,315.35	(282.37) %
TCL.AX	Transurban Group	17,574.05	1,781.00	0.00	19,729.36	0.00	374.31	553.72	928.03	4.79 %
		34,695.08	1,781.00	19,711.72	19,729.36	4,724.66	2,965.00	553.72	8,243.38	49.17 %
Units in Li	sted Unit Trusts (Australian)								
PLUS.AX	Vaneck Australian Corporate Bond PLUS Etf	38,534.81	0.00	0.00	32,868.53	0.00	(5,666.28)	862.26	(4,804.02)	(12.47) %
SUBD.AX	Vaneck Australian Subordinated Debt Etf	39,090.60	0.00	0.00	37,582.38	0.00	(1,508.22)	707.93	(800.29)	(2.05) %

Investme	ent	Opening Value	Purchases / Additions	Sales / Reductions	Closing Value	Realised Market Gain	Unrealised Market Gain	Net Income	Income and Market Gain	Return %
VAP.AX	Vanguard Australian Property Securities Index Etf	108,497.51	0.00	0.00	91,124.00	0.00	(17,373.51)	4,200.39	(13,173.12)	(12.14) %
		186,122.92	0.00	0.00	161,574.91	0.00	(24,548.01)	5,770.58	(18,777.43)	(10.09) %
		1,679,576.09	571,970.59	528,061.14	1,632,858.69	(6,507.35)	(51,306.81)	53,337.53	(4,476.63)	(0.26) %

Statement of Financial Position

As at 30 June 2022

	Note	2022	2021
		\$	\$
Assets			
Investments			
Derivatives (Options, Hybrids, Future Contracts)	2	602.05	1,482.78
Fixed Interest Securities (Australian) - Unitised	3	12,838.00	25,823.44
Managed Investments (Australian)	4	88,159.83	238,857.60
Shares in Listed Companies (Australian)	5	681,467.14	535,180.80
Shares in Listed Companies (Overseas)	6	318,975.12	418,581.15
Shares in Unlisted Private Companies (Australian)	7	275,000.00	125,000.00
Stapled Securities	8	19,729.36	34,695.08
Units in Listed Unit Trusts (Australian)	9	161,574.91	186,122.92
Total Investments	-	1,558,346.41	1,565,743.77
Other Assets			
Distributions Receivable		3,276.72	4,888.88
Macquarie Cash Management 3154		27,636.95	43,626.37
Netwealth Cash Account 060270		46,875.33	70,205.95
Income Tax Refundable		9,370.87	1,953.77
Total Other Assets	-	87,159.87	120,674.97
Total Assets	-	1,645,506.28	1,686,418.74
Less:			
Liabilities			
Deferred Tax Liability		911.08	4,374.43
Total Liabilities	-	911.08	4,374.43
Net assets available to pay benefits	-	1,644,595.20	1,682,044.31
Represented by:			
Liability for accrued benefits allocated to members' accounts	11, 12		
		967,494.27	980,288.44
McDougall, Rhondda - Accumulation		,	
McDougall, Rhondda - Accumulation McDougall, Rhondda - Pension (Account Based Pension)		677,100.93	701,755.87

The accompanying notes form part of these financial statements.

Operating Statement

For the year ended 30 June 2022

	Note	2022	2021
		\$	\$
Income			
Investment Income			
Trust Distributions	15	7,545.07	10,632.41
Dividends Received	14	34,561.59	8,910.14
Interest Received		889.97	896.04
Transfers In		0.00	1,603,043.06
Total Income		42,996.63	1,623,481.65
Expenses			
Accountancy Fees		2,431.14	0.00
Administration Fees		1,418.59	784.03
ATO Supervisory Levy		518.00	0.00
Auditor's Remuneration		385.00	0.00
Advisor Fees		15,049.24	10,838.29
Investment Expenses		1,023.84	1,095.80
	•	20,825.81	12,718.12
Member Payments			
Pensions Paid		14,640.00	9,760.00
Investment Losses			
Changes in Market Values	16	57,814.15	(83,461.44)
Total Expenses		93,279.96	(60,983.32)
Benefits accrued as a result of operations before income tax		(50,283.33)	1,684,464.97
Income Tax Expense	17	(12,834.22)	2,420.66
Benefits accrued as a result of operations	•	(37,449.11)	1,682,044.31

The accompanying notes form part of these financial statements.

Notes to the Financial Statements

For the year ended 30 June 2022

Note 1: Summary of Significant Accounting Policies

The trustees have prepared the financial statements on the basis that the Superannuation Fund is not a reporting entity because it is not publicly accountable and is not required by law or governing document to prepare financial statements that comply with Australian Accounting Standards. The financial statements are therefore special purpose financial statements that have been prepared in order to meet the requirements of the Superannuation Industry (Supervision) Act 1993 and associated Regulations, the trust deed of the Fund and the needs of members.

The financial statements have been prepared on a cash basis and are based on historical costs, except for investments which have been measured at market value.

The following significant accounting policies, which are consistent with the policies applied in the previous period unless otherwise stated, have been adopted in the preparation of the financial statements.

The financial statements were authorised for issue by the Director(s).

a. Measurement of Investments

The Fund initially recognises:

- (i) an investment when it controls the future economic benefits expected to flow from the asset. For financial assets, the trade date is considered to be the date on which control of the future economic benefits attributable to the asset passes to the Fund; and
- (ii) a financial liability on the date it becomes a party to the contractual provisions of the instrument.

Investments of the Fund have been measured at market value, which refers to the amount that a willing buyer could reasonably be expected to pay to acquire an asset from a willing seller if the following assumptions were made:

- that the buyer and the seller deal with each other at arm's length in relation to the sale;
- that the sale occurred after proper marketing of the asset; and
- that the buyer and the seller acted knowledgeably and prudentially in relation to the sale.

Market value has been determined as follows:

- (i) shares and other securities listed on the Australian Securities Exchange by reference to the relevant market quotations at the end of the reporting period;
- (ii) units in managed funds by reference to the unit redemption price at the end of the reporting period;
- (iii) fixed-interest securities by reference to the redemption price at the end of the reporting period;
- (iv) unlisted investments are stated at trustees' assessment based on estimated market value at balance date or where necessary, an external valuer's opinion; and
- (v) investment properties at the trustees' assessment of the market value or where necessary a qualified independent valuer's opinion at the end of reporting period.

Financial liabilities, such as trade creditors and other payables, are measured at the gross value of the outstanding balance at the end of the reporting period. The trustees have determined that the gross values of the Fund's financial liabilities is equivalent to their market values. Any remeasurement changes in the gross values of non-current financial liabilities (including liabilities for members' accrued benefits) are recognised in the operating statement in the periods in which they occur.

b. Cash and Cash Equivalents

Cash and cash equivalents include cash on hand and at call, deposits with banks and short-term, highly liquid investments that are readily convertible to cash and subject to an insignificant risk of change in value.

c. Revenue

Revenue is recognised to the extent that it is probable that the economic benefits will flow to the Fund and the revenue can be reliably measured. Revenue is recognised at the fair value of the consideration received or receivable.

Notes to the Financial Statements

For the year ended 30 June 2022

Interest revenue

Interest revenue is recognised in respect of fixed-interest securities, and cash and cash equivalent balances. Interest revenue is recognised upon receipt.

Dividend revenue

Dividend revenue is recognised when the dividend has been paid or, in the case of dividend reinvestment schemes, when the dividend is credited to the benefit of the fund.

Rental revenue

Rental revenue arising from operating leases on investment properties is recognised upon receipt.

Distribution revenue

Distributions from unit trusts and managed funds are recognised as at the date the unit value is quoted ex-distribution and if not received at the end of the reporting period, are reflected in the statement of financial position as a receivable at market value.

Remeasurement changes in market values

Remeasurement changes in the market values of assets are recognised as income and determined as the difference between the market value at year-end or consideration received (if sold during the year) and the market value as at the prior year-end or cost (if acquired during the period).

Contributions

Contributions and transfers in are recognised when the control and the benefits from the revenue have been attained and are recorded by the Fund, gross of any taxes, in the period to which they relate.

d. Liability for Accrued Benefits

The liability for accrued benefits represents the Fund's present obligation to pay benefits to members and beneficiaries, and has been calculated as the difference between the carrying amount of the assets and the carrying amount of the other payables and income tax liabilities as at the end of the reporting period.

e. Income Tax

The income tax expense (income) for the year comprises current income tax expense (income) and deferred tax expense (income).

Current tax expense charged to profit or loss is the tax payable on taxable income. Current tax liabilities (assets) are therefore measured at the amounts expected to be paid to (recovered from) the relevant taxation authority.

Deferred income tax expense reflects movements in deferred tax liability balances during the year as well as unused tax losses.

No deferred income tax is recognised from the initial recognition of an asset or liability where there is no effect on accounting or taxable profit or loss.

Deferred tax assets and liabilities are calculated at the tax rates that are expected to apply to the period when the asset is realised or the liability is settled, and their measurement also reflects the manner in which the trustees expect to recover or settle the carrying amount of the related asset or liability.

Deferred tax assets relating to temporary differences and unused tax losses are recognised only to the extent that it is probable that future taxable profit will be available against which the benefits of the deferred tax asset can be utilised.

f. Critical Accounting Estimates and Judgements

The preparation of financial statements requires the trustees to make judgements, estimates and assumptions that affect the application of accounting policies and the reported amounts of assets and liabilities, income and expenses. Actual results may differ from these estimates.

Notes to the Financial Statements

For the year ended 30 June 2022

Estimates and underlying assumptions are reviewed on an ongoing basis. Revisions to accounting estimates are recognised in the period in which the estimate is revised and in any future period affected.

Note 2: Derivatives (Options, Hybrids, Future Contracts)		
	2022 \$	2021 \$
FXUSD	582.94	1,482.78
Magellan Financial Group Limited	19.11	0.00
	602.05	1,482.78
Note 3: Fixed Interest Securities (Australian) - Unitised		0004
	2022 \$	2021 \$
Peet Limited	12,838.00	13,105.24
Qube Holdings Limited	0.00	12,718.20
	12,838.00	25,823.44
Note 4: Managed Investments (Australian)		
Note 4. Managea investments (Australian)	2022 \$	2021 \$
PIMCO Global Credit Fd -Wsale Cl	70,412.50	238,857.60
Lennox Australian Small Comp Fd	17,747.33	0.00
	88,159.83	238,857.60
Note 5: Shares in Listed Companies (Australian)		
· · · ·	2022 \$	2021 \$
Amcor Plc	19,645.56	16,476.57
Australia And New Zealand Banking Group Limited	16,544.53	21,140.65
Australia And New Zealand Banking Group Limited	0.00	15,216.72
Australia And New Zealand Banking Group Limited	0.00	15,534.40
Australia And New Zealand Banking Group Limited	24,887.52	0.00
Appen Limited	0.00	9,384.00
BHP Group Limited	24,502.50	47,598.60
Bingo Industries Limited	0.00	9,748.06
Brambles Limited	13,805.19	14,746.16
Commonwealth Bank Of Australia.	16,991.44	33,256.71
Commonwealth Bank Of Australia.	29,588.16	13,074.15

Notes to the Financial Statements

Commonwealth Bank Of Australia.	0.00	13,199.28
Commonwealth Bank Of Australia.	27,744.00	0.00
Cochlear Limited	13,312.90	16,861.89
Coles Group Limited.	16,100.24	15,449.36
CSL Limited	33,632.50	35,648.75
Endeavour Group Limited	0.00	2,648.09
Insurance Australia Group Limited	29,580.00	15,476.36
Macquarie Bank Limited (Netwealth Portfolio)	27,832.08	13,170.85
Macquarie Bank Limited	29,145.00	0.00
Magellan Financial Group Limited	2,739.04	11,418.32
Macquarie Group Limited	49,353.00	24,559.51
Macquarie Group Limited	28,569.78	15,833.37
National Australia Bank Limited	28,024.11	13,162.58
Newcrest Mining Limited	12,262.43	14,839.36
Nextdc Limited	8,735.44	9,737.06
Origin Energy Limited	15,316.29	12,055.23
Ramsay Health Care Limited	28,300.60	15,808.19
Resmed Inc	17,462.61	18,640.44
Suncorp Group Limited	0.00	12,811.25
Suncorp Group Limited	72,375.00	0.00
Westpac Banking Corporation	14,332.50	18,970.35
Westpac Banking Corporation (Netwealth Portfolio)	28,295.55	13,125.00
Woodside Energy Group Ltd	29,229.12	0.00
Wesfarmers Limited	8,172.45	11,524.50
Woolworths Group Limited	14,987.60	16,052.73
Woodside Petroleum Ltd	0.00	18,012.31
	681,467.14	535,180.80
Note 6: Shares in Listed Companies (Overseas)	2022	2021
	\$	\$
Apple Inc.	29,321.19	27,033.98
Amazon.com Inc.	18,468.62	27,528.62
Aptiv PLC	11,482.44	18,674.81

Notes to the Financial Statements

American Express Co.	18,914.61	20,714.35
Alibaba Group Holding Ltd - ADR	8,401.22	15,425.15
BRKB.NYE	26,506.76	24,834.14
Costco Wholesale Corp	0.00	14,775.62
Facebook Inc - Ordinary Shares - Class A	0.00	26,433.01
Gilead Sciences Inc.	13,458.41	13,775.67
Alphabet Inc - Ordinary Shares - Class A	31,578.89	32,565.88
Home Depot, Inc.	12,712.80	13,609.60
Johnson & Johnson	13,914.27	11,864.44
JPMorgan Chase & Co.	16,481.10	20,951.64
Mastercard Incorporated - Ordinary Shares - Class A	13,738.43	14,607.50
3M Co.	0.00	14,305.17
Merck & Co Inc	13,073.74	10,268.38
Microsoft Corporation	34,225.21	33,239.26
Organon & Co.	440.92	363.22
Pfizer Inc.	16,210.75	11,124.41
PayPal Holdings Inc	5,262.54	20,214.67
Tencent Music Entertainment Group - ADR	5,370.52	15,215.74
Tesla Inc	20,528.12	19,036.68
Taiwan Semiconductor Manufacturing - ADR	8,884.58	12,019.21
	318,975.12	418,581.15
Note 7: Shares in Unlisted Private Companies (Australian)	2022 \$	2021 \$
Greatcell Energy Pty Ltd	75,000.00	0.00
Lava Blue Ltd ACN 605 427 478	200,000.00	125,000.00
	275,000.00	125,000.00
Note 8: Stapled Securities	2022	2021
Sydney Airport	0.00	17,121.03
Transurban Group	19,729.36	17,574.05
	19,729.36	34,695.08

Notes to the Financial Statements

For the year ended 30 June 2022

Note 9: Units in Listed Unit Trusts (Australian)		
	2022 \$	2021 \$
Vaneck Australian Corporate Bond PLUS Etf	32,868.53	38,534.81
Vaneck Australian Subordinated Debt Etf	37,582.38	39,090.60
Vanguard Australian Property Securities Index Etf	91,124.00	108,497.51
	161,574.91 ————	186,122.92
Note 10: Banks and Term Deposits		
	2022	2021
Banks	\$	\$
Macquarie Cash Management 3154	27,636.95	43,626.37
Netwealth Cash Account 060270	46,875.33	70,205.95
	74,512.28	113,832.32
Note 11: Liability for Accrued Benefits		
•	2022 \$	2021 \$
Liability for accrued benefits at beginning of year	1,682,044.31	0.00
Benefits accrued as a result of operations	(37,449.11)	1,682,044.31
Current year member movements	0.00	0.00
Liability for accrued benefits at end of year	1,644,595.20	1,682,044.31

Note 12: Vested Benefits

Vested benefits are benefits that are not conditional upon continued membership of the fund (or any factor other than resignation from the plan) and include benefits which members were entitled to receive had they terminated their fund membership as at the end of the reporting period.

	2022 \$	2021 \$
Vested Benefits	1,644,595.20	1,682,044.31

Note 13: Guaranteed Benefits

No guarantees have been made in respect of any part of the liability for accrued benefits.

Note 14: Dividends

2022 2021

Notes to the Financial Statements

	\$	\$
BM Co.	76.38	147.45
Amcor Plc	712.98	330.30
American Express Co.	166.41	72.68
Appen Limited	31.04	21.62
Apple Inc.	128.48	56.80
Aurizon Holdings Limited	0.00	595.59
Australia And New Zealand Banking Group Limited	2,051.45	364.65
BHP Group Limited	7,081.14	1,285.12
Bingo Industries Limited	332.51	0.00
Brambles Limited	377.66	0.00
CSL Limited	376.57	168.64
Challenger Limited	0.00	152.22
Cochlear Limited	197.65	77.05
Coles Group Limited.	551.44	298.32
Commonwealth Bank Of Australia.	1,104.51	263.64
Commonwealth Bank of Australia	5,615.24	499.50
Costco Wholesale Corp	21.07	37.29
ailead Sciences Inc.	420.21	290.35
lome Depot, Inc.	220.97	97.61
nsurance Australia Group Limited	1,381.34	348.89
ntel Corp.	0.00	50.85
PMorgan Chase & Co.	379.00	165.74
Johnson & Johnson	224.61	100.85
Macquarie Bank Limited	590.96	0.00
Macquarie Bank Limited (Netwealth Portfolio)	1,087.78	121.82
Macquarie Group Limited	1,948.78	261.41
Magellan Financial Group Limited	475.30	205.85
Mastercard Incorporated - Ordinary Shares - Class	54.44	23.69
Nerck & Co Inc	252.35	117.22
dicrosoft Corporation	215.87	93.12
lational Australia Bank Limited	771.25	258.46
Newcrest Mining Limited	385.29	113.32
Organon & Co.	9.74	0.00
Origin Energy Limited	534.59	334.12
Pfizer Inc.	331.19	151.18
Ramsay Health Care Limited	983.46	260.93

Notes to the Financial Statements

· , · · · · · · · · · · · · · · · · · · ·		
tesmed Inc	94.09	40.12
suncorp Group Limited	1,356.58	179.96
aiwan Semiconductor Manufacturing - ADR	153.21	0.00
reasury Wine Estates Limited	0.00	133.65
Vesfarmers Limited	331.50	171.60
Vestpac Banking Corporation	889.35	426.30
Vestpac Banking Corporation (Netwealth Portfolio)	731.33	245.05
Voodside Petroleum Ltd	1,518.13	124.05
Voolworths Group Limited	395.74	223.13
	34,561.59	8,910.14
15: Trust Distributions	2022	2021
	\$	\$
aneck Australian Subordinated Debt Etf	707.93	492.48
ransurban Group	547.43	438.43
IMCO Global Credit Fd -Wsale Cl	348.74	4,261.70
ennox Australian Small Comp Fd	923.92	0.00
anguard Australian Property Securities Index Etf	4,154.79	4,823.90
aneck Australian Corporate Bond PLUS Etf	862.26	615.90
	7,545.07	10,632.41
16: Changes in Market Values		
alised Movements in Market Value	2022 \$	2021 \$
rivatives (Options, Hybrids, Future Contracts) FXUSD	(31.62)	44.97
Magellan Financial Group Limited	19.11	0.00
	(12.51)	44.97
ced Interest Securities (Australian) - Unitised Peet Limited	(267.24)	52.24
		(34.55)
Qube Holdings Limited	34.55	
Qube Holdings Limited	(232.69)	17.69

Notes to the Financial Statements

PIMCO Global Credit Fd -Wsale Cl	(6,335.39)	(4,570.63)
	(12,588.06)	(4,570.63)
hares in Listed Companies (Australian) Amcor Plc	3,168.99	(241.50)
Appen Limited	7,290.40	(7,290.40)
Australia And New Zealand Banking Group Limited	(312.48)	0.00
Australia And New Zealand Banking Group Limited	(4,596.12)	3,593.40
Australia And New Zealand Banking Group Limited	(160.41)	160.41
Australia And New Zealand Banking Group Limited	192.84	(192.84)
BHP Group Limited	(7,069.06)	6,908.18
Bingo Industries Limited	(339.88)	339.88
Brambles Limited	(940.97)	1,221.65
CSL Limited	(2,016.25)	(1,154.59)
Cochlear Limited	(3,548.99)	2,451.18
Coles Group Limited.	650.88	(824.52)
Commonwealth Bank Of Australia.	(496.14)	229.22
Commonwealth Bank Of Australia.	(371.29)	371.29
Commonwealth Bank Of Australia.	(4,616.16)	6,503.92
Commonwealth Bank Of Australia.	(1,156.00)	0.00
Endeavour Group Limited	(2,648.09)	2,648.09
Insurance Australia Group Limited	(880.45)	51.25
Macquarie Bank Limited	(855.00)	0.00
Macquarie Bank Limited (Netwealth Portfolio)	(1,250.74)	(35.44)
Macquarie Group Limited	(1,184.59)	551.32
Macquarie Group Limited	(2,559.55)	2,249.26
Magellan Financial Group Limited	(8,679.28)	(810.79)
National Australia Bank Limited	(1,131.09)	380.42
Newcrest Mining Limited	(2,576.93)	(1,154.46)
Nextdc Limited	(1,001.62)	81.25
Origin Energy Limited	3,261.06	(1,935.84)
Ramsay Health Care Limited	(1,431.55)	276.81

Notes to the Financial Statements

Resmed Inc	(1,177.83)	2,782.47
Suncorp Group Limited	(2,625.00)	0.00
Suncorp Group Limited	(70.36)	70.36
Wesfarmers Limited	(2,962.05)	1,865.69
Westpac Banking Corporation	(4,637.85)	4,031.79
Westpac Banking Corporation (Netwealth Portfolio)	(801.79)	209.96
Woodside Energy Group Ltd	7,366.50	0.00
Woodside Petroleum Ltd	689.34	(689.34)
Woolworths Group Limited	(1,065.13)	149.48
	(40,542.64)	22,797.56
Shares in Listed Companies (Overseas)		
3M Co.	(1,771.72)	1,771.72
Alibaba Group Holding Ltd - ADR	(7,023.93)	(3,224.16)
Alphabet Inc - Ordinary Shares - Class A	(986.99)	7,988.22
Amazon.com Inc.	(9,060.00)	1,635.67
American Express Co.	(1,799.74)	4,947.05
Apple Inc.	2,287.21	2,562.35
Aptiv PLC	(7,192.37)	3,979.18
BRKB.NYE	1,672.62	4,019.02
Costco Wholesale Corp	(598.04)	598.04
Facebook Inc - Ordinary Shares - Class A	(4,885.91)	4,885.91
Gilead Sciences Inc.	(317.26)	1,467.61
Home Depot, Inc.	(896.80)	2,060.49
JPMorgan Chase & Co.	(4,470.54)	4,259.58
Johnson & Johnson	2,049.83	984.29
Mastercard Incorporated - Ordinary Shares - Class A	(869.07)	968.85
Merck & Co Inc	2,805.36	484.33
Microsoft Corporation	985.95	6,648.51
Organon & Co.	77.70	(625.07)
PayPal Holdings Inc	(14,952.13)	5,140.91
Pfizer Inc.	5,086.34	(357.65)
Taiwan Semiconductor Manufacturing - ADR	(3,134.63)	931.67

Notes to the Financial Statements

Tencent Music Entertainment Group - ADR	(9,845.22)	(1,411.76)
Tesla Inc	1,491.44	2,281.16
	(51,347.90)	51,995.92
Shares in Unlisted Private Companies (Australian) Lava Blue Ltd ACN 605 427 478	75,000.00	0.00
	75,000.00	0.00
Stapled Securities Sydney Airport	2,590.69	(2,590.69)
Transurban Group	374.31	372.36
	2,965.00	(2,218.33)
Units in Listed Unit Trusts (Australian) Vaneck Australian Corporate Bond PLUS Etf	(5,666.28)	(552.81)
Vaneck Australian Subordinated Debt Etf	(1,508.22)	367.19
Vanguard Australian Property Securities Index Etf	(17,373.51)	8,339.90
	(24,548.01)	8,154.28
Total Unrealised Movement	(51,306.81)	76,221.46
Realised Movements in Market Value	2022 \$	2021 \$
Derivatives (Options, Hybrids, Future Contracts) FXUSD	(51.18)	(802.59)
	(51.18)	(802.59)
Fixed Interest Securities (Australian) - Unitised Qube Holdings Limited	(98.56)	0.00
	(98.56)	0.00
Managed Investments (Australian) PIMCO Global Credit Fd -Wsale Cl	(2,109.71)	0.00
	(2,109.71)	0.00
Shares in Listed Companies (Australian) Afterpay Limited	0.00	5,722.76
Appen Limited	(9,537.60)	0.00
• •		

Notes to the Financial Statements

Australia And New Zealand Banking Group Limited	(209.56)	0.00
Australia And New Zealand Banking Group Limited	(337.59)	0.00
BHP Group Limited	(1,069.46)	0.00
Bingo Industries Limited	64.21	0.00
Challenger Limited	0.00	381.12
Commonwealth Bank Of Australia.	(2,202.95)	0.00
Commonwealth Bank Of Australia.	(277.89)	0.00
Commonwealth Bank Of Australia.	312.39	0.00
Endeavour Group Limited	2,755.89	0.00
Suncorp Group Limited	(324.07)	0.00
Treasury Wine Estates Limited	0.00	989.97
Woodside Petroleum Ltd	(23.35)	0.00
	(10,849.99)	7,314.55
Shares in Listed Companies (Overseas) 3M Co.	586.79	0.00
Costco Wholesale Corp	3,278.92	0.00
Facebook Inc - Ordinary Shares - Class A	(1,988.28)	0.00
Intel Corp.	0.00	783.97
Organon & Co.	0.00	(55.93)
	1,877.43	728.04
Stapled Securities Sydney Airport	4,724.66	0.00
Sydney Allport		
	4,724.66	0.00
Total Realised Movement	(6,507.35)	7,240.00
Changes in Market Values	(57,814.16)	83,461.46
Note 17: Income Tax Expense		
The components of tax expense comprise	2022 \$	2021 \$
Current Tax	(9,370.87)	(1,953.77)
Deferred Tax Liability/Asset	(3,463.35)	4,374.43

Notes to the Financial Statements

For the year ended 30 June 2022

Income Tax Expense	(12,834.22)	2,420.66
The prima facie tax on benefits accrued before income tax is reconciled to	the income tax as follows:	
Prima facie tax payable on benefits accrued before income tax at 15%	(7,542.50)	252,669.75
Less: Tax effect of:		
Non Taxable Transfer In	0.00	240,456.46
Increase in MV of Investments	0.00	11,433.2
Exempt Pension Income	3,166.35	1,940.5
Realised Accounting Capital Gains	(976.10)	1,086.00
Accounting Trust Distributions	1,131.76	1,594.86
Add: Tax effect of:		
Decrease in MV of Investments	7,696.02	0.0
SMSF Non-Deductible Expenses	1,248.45	82.6
Pension Payments	2,196.00	1,464.0
Franking Credits	1,704.71	368.8
Foreign Credits	175.06	90.6
Net Capital Gains	0.00	1,336.8
Taxable Trust Distributions	467.58	673.9
Distributed Foreign Income	52.24	624.7
Rounding	6.90	55.6
Income Tax on Taxable Income or Loss	2,682.45	855.90
Less credits:		
Franking Credits	11,364.74	2,459.10
Foreign Credits	688.58	350.5
Current Tax or Refund	(9,370.87)	(1,953.77

Note 18: Subsequent Event - COVID-19

The Coronavirus (Covid-19) pandemic is expected to cause material decline in the market value of the fund investments. The trustees are aware of the uncertainty surrounding the global markets during this time and the effects it will have on the value of the

Notes to the Financial Statements

For the year ended 30 June 2022

fund investments after the reporting date.



R&B McDougall Superannuation Fund Self-Managed Superannuation Fund Independent Audit Report for the year ended 30 June 2022

Approved SMSF auditor details

Narendra Kasandaria Name

Postal Address PO Box 715, Parramatta, NSW 2124

SMSF Auditor Number (SAN) 100268166

Self-managed superannuation fund details

Self-managed Super Fund (SMSF) Name **R&B McDougall Superannuation Fund**

Australian Business Number (ABN) 70 215 942 791

Address 62 Laycock Road, Penshurst, NSW 2222

Year of Income Being Audited 2022

To the SMSF trustees of the R&B McDougall Superannuation Fund



02 7227 9335



🔀 audit@smsfauditingaustralia.com.au



www.smsfauditingaustralia.com.au

PO Box 715, Parramatta, NSW 2124

ABN 31 630 161 205



PART A: FINANCIAL AUDIT

Opinion

I have audited the special purpose financial report of the R&B McDougall Superannuation Fund comprising the statement of financial position as at 30 June 2022, and the operating statement, a summary of significant accounting policies and other explanatory notes.

In my opinion, the financial report presents fairly in all material respects, in accordance with the accounting policies described in the notes to the financial report, the financial position of the fund at 30 June 2022 and the results of its operations for the year then ended.

Basis for Opinion

My audit has been conducted in accordance with the Australian Auditing Standards issued by the Auditing and Assurance Standard Board. My responsibilities under those standards are further described in the Approved SMSF Auditor's Responsibilities for the Audit of the Financial Report section of this report.

I am independent of the SMSF in accordance with the auditor independence requirements of the Accounting Professional and Ethical Standards Board's APES 110 Code of Ethics for Professional Accountants (including Independence Standards) (the Code) that are relevant to this audit and as required by the Superannuation Industry (Supervision) Regulations 1994 (SISR). I have also fulfilled my other ethical responsibilities in accordance with the Code. In particular, neither myself, my firm or my network firm assumed a management responsibility for the fund. My firm or network firm did not prepare the financial statements for the fund. Where my firm or network firm provided any other nonassurance services to the fund, we are satisfied that those services were not prohibited under the Code and any independence threats arising have been eliminated or reduced to an acceptable level by the application of safeguards.

I believe that the audit evidence I have obtained is sufficient and appropriate to provide a basis for my opinion.

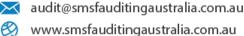
Emphasis of matter - Basis of Accounting

I draw attention to note 1 of the financial report, which describes the basis of accounting. The financial report has been prepared to assist R&B McDougall Superannuation Fund meet the requirements of the SMSF's governing rules, the Superannuation Industry (Supervision) Act 1993 (SISA) and the SISR. As a result, the financial report may not be suitable for other purposes and should not be distributed to parties other than the trustees. My opinion is not modified in respect of this matter.













Responsibilities of SMSF Trustees for the Financial Report

Each SMSF trustee (individual trustee or director of corporate trustee) is responsible for the preparation and fair presentation of the financial report in accordance with the financial reporting requirements of the SMSF's governing rules, the SISA and the SISR. Each trustee is also responsible for such internal controls as they determine are necessary to enable the preparation and fair presentation of a financial report that is free from material misstatement, whether due to fraud or error.

In preparing the financial report, the trustees are responsible for assessing the fund's ability to continue as a going concern, disclosing, as applicable, matters relating to going concern and using the going concern basis of accounting unless the trustees intend to wind-up the fund or have no realistic alternative but to do so.

Each SMSF trustee is responsible for overseeing the fund's financial reporting process.

Approved SMSF Auditor's Responsibility for the Audit of the Financial Report

My objectives are to obtain reasonable assurance about whether the financial report as a whole is free from material misstatement, whether due to fraud or error, and to issue the auditor's report that includes my opinion. Reasonable assurance is a high level of assurance, but is not a guarantee that an audit conducted in accordance with the Australian Auditing Standards will always detect a material misstatement when it exists. Misstatements can arise from fraud or error and are considered material if, individually or in aggregate, they could reasonably be expected to influence the economic decisions of trustees taken on the basis of this financial report.

As part of an audit in accordance with Australian Auditing Standards, I exercise professional judgment and maintain professional skepticism throughout the audit. I also:

- Identify and assess the risks of material misstatement of the financial report, whether due to fraud or error, design and perform audit procedures responsive to those risks, and obtain audit evidence that is sufficient and appropriate to provide a basis for my opinion. The risk of not detecting a material misstatement resulting from fraud is higher than for one resulting from error, as fraud may involve collusion, forgery, intentional omissions, misrepresentations, or the override of an internal control.
- Obtain an understanding of internal controls relevant to the audit in order to design audit procedures that are appropriate in the circumstances, but not for the purpose of expressing an opinion on the effectiveness of the fund's internal control.
- Evaluate the appropriateness of accounting policies used and the reasonableness of accounting estimates and related disclosures made by the trustees.
- Conclude on the appropriateness of trustees' use of the going concern basis of accounting and, based on the audit evidence obtained, whether a material uncertainty exists related to events or conditions that may cast significant doubt on the fund's ability to continue as a going concern. If I conclude that a material uncertainty exists, I am required to draw attention in the auditor's report to the related disclosures in the financial report or, if such disclosures are inadequate, to





PO Box 715, Parramatta, NSW 2124

🔀 audit@smsfauditingaustralia.com.au

ABN 31 630 161 205



modify my opinion. My conclusions are based on the audit evidence obtained up to the date of the auditor's report. However, future events or conditions may cause the fund to cease to continue as a going concern.

 Evaluate the overall presentation, structure and content of the financial report, including the disclosures, and whether the financial report represents the underlying transactions and events in a manner that achieves fair presentation.

I have communicated with the trustees regarding, among other matters, the planned scope and timing of the audit and significant audit findings, including any significant deficiencies in internal control that I may identify during the audit.

PART B: COMPLIANCE ENGAGEMENT

Opinion

I have undertaken a reasonable assurance engagement on R&B McDougall Superannuation Fund's compliance, in all material respects, with the applicable provisions of the SISA and the SISR as listed below ("the listed provisions") for the year ended 30 June 2022.

Sections: 17A, 35AE, 35B, 35C(2), 62, 65, 66, 67, 67A, 67B, 82-85, 103, 104, 104A, 105, 109, 126K Regulations: 1.06(9A), 4.09, 4.09A, 5.03, 5.08, 6.17, 7.04, 8.02B, 13.12, 13.13, 13.14, 13.18AA

In my opinion, each trustee of R&B McDougall Superannuation Fund has complied in all material respects, with the listed provisions, for the year ended 30 June 2022.

Basis for Opinion

I have conducted my engagement in accordance with Standard on Assurance Engagements ASAE 3100 Compliance Engagements issued by the Auditing and Assurance Standards Board.

I believe that the evidence I have obtained is sufficient and appropriate to provide a basis for my opinion.

Independence and Quality Control

I have complied with the independence and other ethical requirements relating to assurance engagements, and applied Auditing Standards ASQM 1 Quality Management for Firms that Perform Audits or Reviews of Financial Reports and Other Financial Information, or Other Assurance or Related Services Engagements in undertaking this assurance engagement. In particular, neither myself, my firm or my network firm assumed a management responsibility for the fund. Where my firm or network firm provided any other non-assurance services to the fund, we are satisfied that those services were not prohibited under the Code and any independence threats arising have been eliminated or reduced to an acceptable level by the application of safeguards.







🔀 audit@smsfauditingaustralia.com.au www.smsfauditingaustralia.com.au

PO Box 715, Parramatta, NSW 2124

ABN 31 630 161 205



SMSF Trustees' Responsibility for Compliance

Each SMSF trustee is responsible for complying with the listed provisions and for the identification of risks that threaten compliance with the listed provisions, controls which will mitigate those risks and monitoring ongoing compliance.

Approved SMSF Auditor's Responsibility for the Compliance Report

My responsibility is to express an opinion on the trustees' compliance, in all material respects, with the listed provisions, for the year ended 30 June 2022. ASAE 3100 Compliance Engagements requires I plan and perform my procedures to obtain reasonable assurance about whether the trustee have complied, in all material respects, with the listed provisions for the year ended 30 June 2022.

An assurance engagement to report on the trustees' compliance with the listed provisions involves performing procedures to obtain evidence about the compliance activity and controls implemented to meet the compliance requirements. The procedures selected depend on my judgement, including the identification and assessment of risks of material non-compliance.

My procedures included examination, on a test basis, of evidence supporting compliance with those requirements of the listed provisions for the year ended 30 June 2022.

These tests have not been performed continuously throughout the period, were not designed to detect all instances of non-compliance, and have not covered any other provisions of the SISA and the SISR apart from those specified.

Inherent Limitations

Due to the inherent limitations of an assurance engagement, together with the internal control structure it is possible that fraud, error, or non-compliance with the listed provisions may occur and not be detected.

A reasonable assurance engagement for the year ended 30 June 2022 does not provide assurance on whether compliance with the listed provisions will continue in the future.

Narendra Kasandaria

Date - 03/04/2023







APPENDIX 1- Explanation of listed sections and regulations in compliance engagement

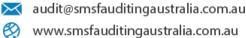
This appendix is included to assist trustees with the meaning of the legislation and regulations listed above.

Section or Regulation	Explanation
S17A	The fund must meet the definition of a self-managed super fund (SMSF)
S35AE	The trustees must keep and maintain accounting records for a minimum of five years
S35B	The trustees must prepare, sign and retain accounts and statements
S35(C)(2)	The trustees must provide the auditor with the necessary documents to complete the audit in a
	timely and professional manner; and within 14 days of a written request from the auditor
S62	The fund must be maintained for the sole purpose of providing benefits to any or all of the following:
	fund members upon their retirement
	 fund members upon reaching a prescribed age
	• the dependents of a fund member in the case of the member's death before retirement
S65	The trustees must not loan monies or provide financial assistance to any member or relative at any time during the financial year
S66	The trustees must not acquire any assets (not listed as an exemption) from any member or related party of the fund
S67	The trustees of the fund must not borrow any money or maintain an existing borrowing (not listed as an exemption)
S67A & 67B	The fund must comply with the limited recourse borrowing arrangement rules when borrowing to purchase single acquirable asset or replacement assets (not listed as an exception to the borrowing rules)
S82-85	The trustee must comply with the in-house asset rules
S103	The trustees must keep minutes of all meetings and retain the minutes for a minimum of 10 years
S104	The trustee must keep up to date records of all trustee or director of corporate trustee changes and trustee consents for a minimum of 10 years
S104A	Trustees who became a trustee on or after 1 July 2007, must sign and retain a trustee declaration
S105	The trustee must ensure that copies of all member or beneficiary reports are kept for a minimum of 10 years
S109	All investment transactions must be made and maintained at arms-length – that is, purchase, sale price and income from an asset reflects a true market value / rate of return
S126K	A disqualified person cannot be a trustee, investment manager or custodian of a superannuation fund
SubReg	Pension payments must be made at least annually and must be at least the amount calculated
1.06(9A)	under Schedule 7









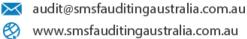




Reg 4.09	Trustees must formulate, regularly review and give effect to an investment strategy for the fund
Reg 4.09A	The assets of the SMSF must be held separately from any assets held by the trustee personally
	or by a standard employer sponsor or an associate of the standard employer
Reg 5.03	Investment returns must be allocated to members in a manner that is fair and reasonable
Reg 5.08	Member minimum benefits must be maintained in the fund until transferred, rolled over,
	allotted (to the member's spouse) or cashed in a permitted fashion
Reg 6.17	Payments of member benefits must be made in accordance with Part 6 or Part 7A of the
	regulations and be permitted by the trust deed
Reg 7.04	Contributions can only be accepted in accordance with the applicable rules for the year being
	audited
Reg 8.02B	When preparing accounts and statements required by subsection 35B(1) of SISA, an asset must
	be valued at its market value
Reg 13.12	Trustees must not recognise an assignment of a super interest of a member or beneficiary
Reg 13.13	Trustees must not recognise a charge over or in relation to a member's benefits
Reg 13.14	Trustees must not give a charge over, or in relation to, an asset of the fund
Reg 13.18AA	Investments in collectables and personal use assets must be maintained in accordance with
	prescribed rules









Compilation Report

We have compiled the accompanying special purpose financial statements of the R&B McDougall Superannuation Fund which the statements of the R&B McDougall Superannuation for the R&B McDougall Sup

comprise the statement of financial position as at 30 June 2022, the operating statement for the year then ended, a summary of

significant accounting policies and other explanatory notes. The specific purpose for which the special purpose financial statements

have been prepared is set out in Note 1 to the financial statements.

The Responsibility of the Trustee(s)

The Trustee(s) of R&B McDougall Superannuation Fund are solely responsible for the information contained in the special purpose

financial statements, the reliability, accuracy and completeness of the information and for the determination that the financial

reporting framework used is appropriate to meet their needs and for the purpose that the financial statements were prepared.

Our Responsibility

On the basis of information provided by the Trustee(s), we have compiled the accompanying special purpose financial statements in

accordance with the financial reporting framework as described in Note 1 to the financial statements and APES 315: Compilation of

Financial Information.

We have applied our expertise in accounting and financial reporting to compile these financial statements in accordance with the

financial reporting framework described in Note 1 to the financial statements. We have complied with the relevant ethical

requirements of APES 110: Code of Ethics for Professional Accountants.

Assurance Disclaimer

Since a compilation engagement is not an assurance engagement, we are not required to verify the reliability, accuracy or

completeness of the information provided to us by management to compile these financial statements. Accordingly, we do not

express an audit opinion or a review conclusion on these financial statements.

The special purpose financial statements were compiled exclusively for the benefit of the directors of the trustee company who are

responsible for the reliability, accuracy and completeness of the information used to compile them. We do not accept responsibility

for the contents of the special purpose financial statements.

John Curley

of

Unit 5 113 Darling St, PO Box 424, Dubbo, New South Wales 2830

Signed:

Dated: 03/04/2023

R&B McDougall Superannuation Fund Trustees Declaration

R&B McDougall Super Pty Ltd ACN: 644394712

The directors of the trustee company have determined that the Fund is not a reporting entity and that these special purpose financial statements should be prepared in accordance with the accounting policies described in Note 1 to the financial statements.

The directors of the trustee company declare that:

- (i) the financial statements and notes to the financial statements for the year ended 30 June 2022 present fairly, in all material respects, the financial position of the Superannuation Fund at 30 June 2022 and the results of its operations for the year ended on that date in accordance with the accounting policies described in Note 1 to the financial statements;
- (ii) the financial statements and notes to the financial statements have been prepared in accordance with the requirements of the trust deed; and
- (iii) the operation of the superannuation fund has been carried out in accordance with its trust deed and in compliance with the requirements of the Superannuation Industry (Supervision) Act 1993 and associated Regulations during the year ended 30 June 2022.

Specifically, the directors of the trustee company declare that:

- in accordance with s120 of the Superannuation Industry (Supervision) Act 1993, no individual trustee has been or is a disqualified person;
- the Fund has satisfactory title to all assets, all assets are unencumbered and free from charge as prescribed by s50 of the Superannuation Industry (Supervision) Act 1993 and reg13.14 of the Superannuation Industry (Supervision) Regulations 1994; and
- to the knowledge of the directors of the trustee company, there have been no events or transactions subsequent to the balance date which could have a material impact on the Fund. Where such events have occurred, the effect of such events has been accounted and noted in the Fund's financial statements.

Signed in accordance with a resolution of the directors of the trustee company by:

Bruce McDougall

R&B McDougall Super Pty Ltd

Director

Rhondda McDougall

R&B McDougall Super Pty Ltd

Director

Members Statement

Bruce McDougall 62 Laycock Road

Penshurst, New South Wales, 2222, Australia

Your Details

Date of Birth : Provided Age: 69
Tax File Number: Provided

Date Joined Fund: 20/09/2020 Service Period Start Date: 20/09/2020

Date Left Fund:

Member Code: Consolidated
Account Start Date: 20/09/2020
Account Type: Consolidated
Account Description: Consolidated

Nominated Beneficiaries:

N/A

Nomination Type:

N/A

Vested Benefits:

Total Death Benefit:

Your Balance

Total Benefits

Preservation Components

Preserved

Unrestricted Non Preserved Restricted Non Preserved

Tax Components

Tax Free Taxable

Your Detailed Account Summary

This Year

Opening balance at 01/07/2021

Increases to Member account during the period

Employer Contributions

Personal Contributions (Concessional)

Personal Contributions (Non Concessional)

Government Co-Contributions

Other Contributions

Proceeds of Insurance Policies

Transfers In Net Earnings

Internal Transfer In

Decreases to Member account during the period

Pensions Paid

Contributions Tax

Income Tax

No TFN Excess Contributions Tax

Excess Contributions Tax

Refund Excess Contributions

Division 293 Tax

Insurance Policy Premiums Paid

Management Fees

Member Expenses

Benefits Paid/Transfers Out

Superannuation Surcharge Tax

Internal Transfer Out

Closing balance at 30/06/2022

0.00

Members Statement

Rhondda McDougall 62 Laycock Road

Penshurst, New South Wales, 2222, Australia

Your Details

Provided

Bruce McDougall

Date of Birth:

TOVIC

Nomination Type: N/A

Age:

65

Vested Benefits:
Total Death Benefit:

Nominated Beneficiaries:

1,644,595.20 1,644,595.20

Tax File Number:

Provided

Date Joined Fund:

20/09/2020 15/07/2002

Service Period Start Date:

Date Left Fund:

Member Code:

Consolidated

Account Start Date:

20/09/2020

Account Type:

Consolidated

Account Description:

Consolidated

Your Balance

Total Benefits

1,644,595.20

Preservation Components

Preserved

Unrestricted Non Preserved

1,644,595.20

Restricted Non Preserved

Tax Components

Tax Free

483,386.78

Taxable

1,161,208.42

Your Detailed Account Summary

This Year

Opening balance at

01/07/2021

1,682,044.31

Increases to Member account during the period

Employer Contributions

Personal Contributions (Concessional)

Personal Contributions (Non Concessional)

Government Co-Contributions

Other Contributions

Proceeds of Insurance Policies

Transfers In

Net Earnings (23,590.01)

Internal Transfer In

Decreases to Member account during the period

Pensions Paid 14,640.00

Contributions Tax

Income Tax (780.90)

No TFN Excess Contributions Tax

Excess Contributions Tax
Refund Excess Contributions

Division 293 Tax

Insurance Policy Premiums Paid

Management Fees Member Expenses

Benefits Paid/Transfers Out Superannuation Surcharge Tax

Internal Transfer Out

Closing balance at 30/06/2022 1,644,595.20

Self-managed superannuation fund annual return 2022

To complete this annual return

sing a BLACK pen only. ETTERS and print one character per box.
ress for annual returns: Taxation Office 9845 name and postcode upital city] ole; Taxation Office 9845 NSW 2001
o assist processing, write the fund's TFN at
ne top of pages 3, 5, 7, 9 and 11.
ote your TFN but not quoting it could increase note in the Declaration.
State/territory Postcode
State/territory Postcode

Who should complete this annual return?

6 SMSF auditor Auditor's name Title: Mr Mrs Miss Ms Other Family name First given name Other given names SMSF Auditor Number Auditor's phone number Postal address Suburb/town State/territory Postcode Date audit was completed A

7 Electronic funds transfer (EFT)

Was Part A of the audit report qualified?

Was Part B of the audit report qualified?

If Part B of the audit report was qualified,

have the reported issues been rectified?

We need your self-managed super fund's financial institution details to pay any super payments and tax refunds owing to you.

Yes

Yes

Yes

A Fund's financial institution account details

This account is used for super contributions and rollovers. Do not provide a tax agent account here.

B No

C No

D No

Fund BSB number Fund account number

Fund account name

I would like my tax refunds made to this account. Go to C.

B Financial institution account details for tax refunds

This account is used for tax refunds. You can provide a tax agent account here.

BSB number Account number

Account name

C Electronic service address alias

Provide the electronic service address alias (ESA) issued by your SMSF messaging provider. (For example, SMSFdataESAAlias). See instructions for more information.

Status of SMSF Australian superannuation fund A No Fund benefit structure Yes В Code Does the fund trust deed allow acceptance of C No Yes the Government's Super Co-contribution and Low Income Super Amounts? Was the fund wound up during the income year? Have all tax lodgment Month If yes, provide the date on which the fund was wound up and payment No Yes obligations been met? 10 Exempt current pension income Did the fund pay retirement phase superannuation income stream benefits to one or more members in the income year? To claim a tax exemption for current pension income, you must pay at least the minimum benefit payment under the law. Record exempt current pension income at Label A. No Go to Section B: Income. Yes Exempt current pension income amount A\$ Which method did you use to calculate your exempt current pension income? Segregated assets method **B** Unsegregated assets method C Was an actuarial certificate obtained? D Yes Did the fund have any other income that was assessable? E Yes Go to Section B: Income. Choosing 'No' means that you do not have any assessable income, including no-TFN quoted contributions. No Go to Section C: Deductions and non-deductible expenses. (Do **not** complete Section B: Income.) f you are entitled to claim any tax offsets, you can list

these at Section D: Income tax calculation statement.

Section B: Income

Do not complete this section if all superannuation interests in the SMSF were supporting superannuation income streams in the retirement phase for the entire year, there was no other income that was assessable, and you have not realised a deferred notional gain. If you are entitled to claim any tax offsets, you can record these at Section D: Income tax calculation statement.

11 Income Did you have a capital gains tax (CGT) event during the year?	7 2017 and the deferred notional complete and attach a Capital g	the transitional CGT relief in gain has been realised,
Have you applied ar exemption or rollover?		
	Net capital gain A\$	
Gross rent and other	r leasing and hiring income B \$	
	Gross interest C \$	
For	estry managed investment scheme income X \$	
Gross foreign income		Loss
D1 \$	Net foreign income D \$	
Australian franking credits from	n a New Zealand company E \$	Number
	Transfers from foreign funds F \$	Number
	Gross payments where ABN not quoted H \$	Loss
Calculation of assessable contribution Assessable employer contributions	I Gross distribution - +	2000
R1 \$	*Unfranked dividend amount	
plus Assessable personal contributions R2 \$	*Franked dividend amount K \$	
plus #*No-TFN-quoted contributions	*Dividend franking credit	
R3 \$ (an amount must be included even if it is.	zero) *Gross trust M &	Code
less Transfer of liability to life insurance	distributions	
company or PST R6 \$	Assessable contributions (R1 plus R2 plus R3 less R6)	
Calculation of non-arm's length incor *Net non-arm's length private company divid U1 \$		Code
plus*Net non-arm's length trust distribution	*Assessable income due to changed tax status of fund	
U2 \$	N	
plus *Net other non-arm's length income U3 \$	length income (subject to 45% tax rate) (U1 plus U2 plus U3)	
#This is a mandatory	CDOSS INCOME	Loss
label. *If an amount is	(Sum of labels A to U) W \$	
entered at this label, check the instructions	pt current pension income Y\$	Lass
to ensure the correct TOTA	AL ASSESSABLE NCOME (W less Y) V \$	Loss

Section C: Deductions and non-deductible expenses

12 Deductions and non-deductible expenses

Under 'Deductions' list all expenses and allowances you are entitled to claim a deduction for. Under 'Non-deductible expenses', list all other expenses or normally allowable deductions that you cannot claim as a deduction (for example, all expenses related to exempt current pension income should be recorded in the 'Non-deductible expenses' column).

	DEDUCTIONS	NON-DEDUCTIBLE EXPENSES	
Interest expenses within Australia	A1 \$	A2 \$	
Interest expenses overseas		B2 \$	
Capital works expenditure	D1 \$	D2 \$	
Decline in value of depreciating assets		E2 \$	
Insurance premiums – members	F1 \$	F2 \$	
SMSF auditor fee	H1 \$	H2 \$	
Investment expenses	I1 \$	I2 \$	
Management and administration expenses	J1 \$	J2 \$	
Forestry managed investment scheme expense	U1 \$	U2 \$	Code
Other amounts	L1 \$	L2 \$	
Tax losses deducted	M1 \$		

TOTAL DEDUCTIONS

N \$

(Total A1 to M1)

TOTAL NON-DEDUCTIBLE EXPENSES

Y \$

(Total A2 to L2)

*TAXABLE INCOME OR LOSS

0\$

#This is a mandatory

label.

(TOTAL ASSESSABLE INCOME less TOTAL DEDUCTIONS)

TOTAL SMSF EXPENSES **Z** \$

(N plus Y)

OFFICIAL: Sensitive (when completed)

Section D: Income tax calculation statement

#Important:

Section B label R3, Section C label O and Section D labels A,T1, J, T5 and I are mandatory. If you leave these labels blank, you will have specified a zero amount.

13 Calculation statement

Please refer to the Self-managed superannuation fund annual return instructions 2022 on how to complete the calculation statement.

*Taxable income **A**\$

(an amount must be included even if it is zero)

*Tax on taxable **T1** \$

(an amount must be included even if it is zero)

*Tax on no-TFN-quoted **J** (contributions

(an amount must be included even if it is zero)

Gross tax B \$

(T1 plus J)

Foreign income tax offset

C1\$

Rebates and tax offsets Non-refundable non-carry forward tax offsets

C2\$

(C1 plus C2)

SUBTOTAL 1

T2 \$

C\$

(B less C - cannot be less than zero)

Early stage venture capital limited partnership tax offset

D1\$

Early stage venture capital limited partnership tax offset carried forward from previous year

D2\$

Early stage investor tax offset

D3\$

Early stage investor tax offset carried forward from previous year

D4\$

Non-refundable carry forward tax offsets

D\$

(D1 plus D2 plus D3 plus D4)

SUBTOTAL 2

T3 \$

(T2 less D - cannot be less than zero)

Complying fund's franking credits tax offset

E1\$

No-TFN tax offset

E2\$

National rental affordability scheme tax offset

E3\$

Exploration credit tax offset

Refundable tax offsets

E4\$

(E1 plus E2 plus E3 plus E4)

*TAX PAYABLE **T5** \$

(T3 less E - cannot be less than zero)

Section 102AAM interest charge

G\$

E\$

Credit for interest on early payments amount of interest

H1\$

Credit for tax withheld – foreign resident withholding (excluding capital gains)

H2\$

Credit for tax withheld – where ABN or TFN not quoted (non-individual)

H3\$

Credit for TFN amounts withheld from payments from closely held trusts

H5\$

Credit for interest on no-TFN tax offset

H6\$

Credit for foreign resident capital gains withholding amounts

H8\$

Eligible credits

H\$

(H1 plus H2 plus H3 plus H5 plus H6 plus H8)

*Tax offset refunds

(Remainder of refundable tax offsets)

1\$

(unused amount from label **E** – an amount must be included even if it is zero)

PAYG instalments raised

K\$

Supervisory levy

Supervisory levy adjustment for wound up funds

Supervisory levy adjustment for new funds

N\$

AMOUNT DUE OR REFUNDABLE

S\$

A positive amount at **S** is what you owe, while a negative amount is refundable to you.

(T5 plus G less H less I less K plus L less M plus N)

*This is a mandatory label.

Section E: Losses

14 Losses

If total loss is greater than \$100,000, complete and attach a Losses schedule 2022.

Tax losses carried forward U \$ to later income years

Net capital losses carried **V** \$ forward to later income years

OFFICIAL: Sensitive (when completed)

Section F: Member information **MEMBER 1** Mrs Other Title: Mr Miss Ms Family name First given name Other given names Day Month Member's TFN Date of birth See the Privacy note in the Declaration. OPENING ACCOUNT BALANCE \$ Contributions Proceeds from primary residence disposal Refer to instructions for completing these labels. **H**\$ Employer contributions Month **A**\$ H1 Receipt date ABN of principal employer Assessable foreign superannuation fund amount 1\$ Personal contributions Non-assessable foreign superannuation fund amount **B**\$ J \$ CGT small business retirement exemption Transfer from reserve: assessable amount **C**\$ **K**\$ CGT small business 15-year exemption amount Transfer from reserve: non-assessable amount L\$ Personal injury election Contributions from non-complying funds and previously non-complying funds **E**\$ Spouse and child contributions Any other contributions **F**\$ (including Super Co-contributions Other third party contributions and Low Income Super Amounts) **G**\$ **M** \$ TOTAL CONTRIBUTIONS N \$ (Sum of labels A to M) Allocated earnings or losses Loss Other transactions 0\$ Inward rollovers and transfers Accumulation phase account balance **P**\$ **S1**\$ Outward rollovers and transfers Retirement phase account balance **Q** \$ - Non CDBİS Lump Sum payments Code **S2**\$ R1 \$ Retirement phase account balance - CDBIS Income stream payments Code **S3**\$ **R2** \$ TRIS Count CLOSING ACCOUNT BALANCE

Accumulation phase value X1 \$

Retirement phase value X2 \$

(S1 plus S2 plus S3)

Title: Mr Mrs Miss Ms Other Family name First given name Other given names Day Month Member's TFN Date of birth See the Privacy note in the Declaration. OPENING ACCOUNT BALANCE \$ Contributions Proceeds from primary residence disposal Refer to instructions for completing these labels. **H**\$ Employer contributions **A**\$ H1 Receipt date ABN of principal employer Assessable foreign superannuation fund amount Personal contributions Non-assessable foreign superannuation fund amount **B**\$ J \$ CGT small business retirement exemption Transfer from reserve: assessable amount **C**\$ **K**\$ CGT small business 15-year exemption amount Transfer from reserve: non-assessable amount **D** \$ L \$ Personal injury election Contributions from non-complying funds and previously non-complying funds **E**\$ **T**\$ Spouse and child contributions **F**\$ Any other contributions (including Super Co-contributions Other third party contributions and Low Income Super Amounts) **G**\$ **M** \$ TOTAL CONTRIBUTIONS N \$ (Sum of labels A to M) Allocated earnings or losses Loss Other transactions 0\$ Inward rollovers and transfers Accumulation phase account balance **P**\$ **S1**\$ Outward rollovers and transfers Retirement phase account balance **Q** \$ - Non CDBİS Lump Sum payments Code **S2**\$ R1 \$ Retirement phase account balance - CDBIS Income stream payments Code **S3**\$ **R2** \$ TRIS Count CLOSING ACCOUNT BALANCE \$\$ (S1 plus S2 plus S3) Accumulation phase value X1 \$ Retirement phase value X2 \$ Outstanding limited recourse borrowing arrangement amount

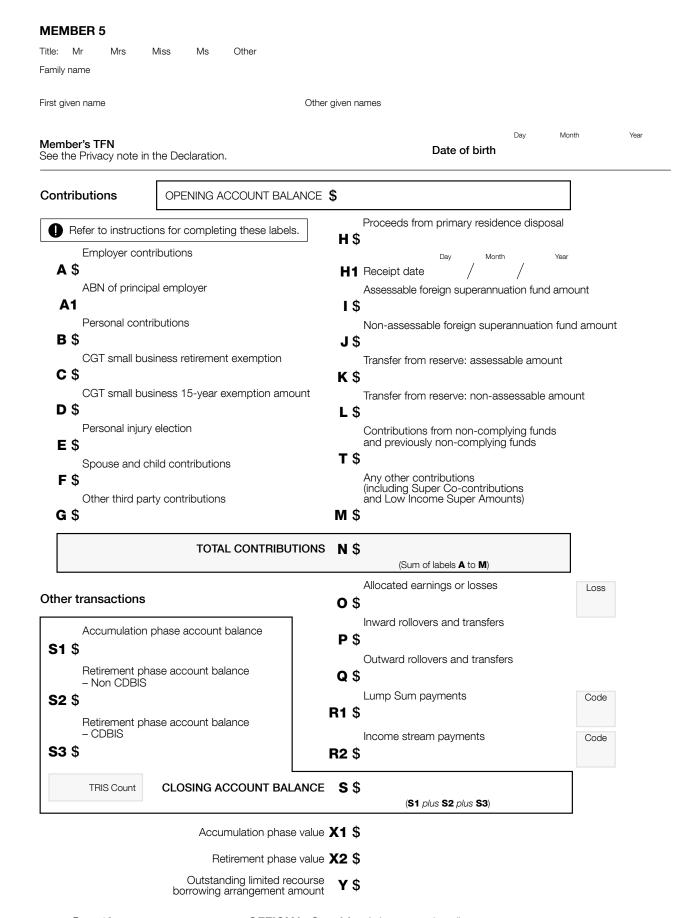
MEMBER 2

MEMBER 3 Mrs Miss Other Title: Mr Ms Family name First given name Other given names Day Month Member's TFN Date of birth See the Privacy note in the Declaration. OPENING ACCOUNT BALANCE \$ Contributions Proceeds from primary residence disposal Refer to instructions for completing these labels. **H**\$ Employer contributions **A**\$ H1 Receipt date ABN of principal employer Assessable foreign superannuation fund amount 1\$ Personal contributions Non-assessable foreign superannuation fund amount **B**\$ J \$ CGT small business retirement exemption Transfer from reserve: assessable amount **C**\$ **K**\$ CGT small business 15-year exemption amount Transfer from reserve: non-assessable amount L\$ Personal injury election Contributions from non-complying funds and previously non-complying funds **E**\$ Spouse and child contributions Any other contributions **F**\$ (including Super Co-contributions Other third party contributions and Low Income Super Amounts) **G**\$ **M** \$ TOTAL CONTRIBUTIONS N \$ (Sum of labels A to M) Allocated earnings or losses Loss Other transactions 0\$ Inward rollovers and transfers Accumulation phase account balance **P**\$ **S1**\$ Outward rollovers and transfers Retirement phase account balance **Q** \$ - Non CDBİS Lump Sum payments Code **S2**\$ R1 \$ Retirement phase account balance CDBIS Income stream payments Code **S3**\$ **R2** \$ TRIS Count CLOSING ACCOUNT BALANCE **S**\$ (S1 plus S2 plus S3) Accumulation phase value X1 \$ Retirement phase value X2 \$ Outstanding limited recourse

borrowing arrangement amount

Title: Mr Mrs Miss Ms Other Family name First given name Other given names Day Month Member's TFN Date of birth See the Privacy note in the Declaration. OPENING ACCOUNT BALANCE \$ Contributions Proceeds from primary residence disposal Refer to instructions for completing these labels. **H**\$ Employer contributions **A**\$ H1 Receipt date ABN of principal employer Assessable foreign superannuation fund amount Personal contributions Non-assessable foreign superannuation fund amount **B**\$ J \$ CGT small business retirement exemption Transfer from reserve: assessable amount **C**\$ **K**\$ CGT small business 15-year exemption amount Transfer from reserve: non-assessable amount **D** \$ L \$ Personal injury election Contributions from non-complying funds and previously non-complying funds **E**\$ **T**\$ Spouse and child contributions **F**\$ Any other contributions (including Super Co-contributions Other third party contributions and Low Income Super Amounts) **G**\$ **M** \$ TOTAL CONTRIBUTIONS N \$ (Sum of labels A to M) Allocated earnings or losses Loss Other transactions 0\$ Inward rollovers and transfers Accumulation phase account balance **P**\$ **S1**\$ Outward rollovers and transfers Retirement phase account balance **Q** \$ - Non CDBİS Lump Sum payments Code **S2**\$ R1 \$ Retirement phase account balance - CDBIS Income stream payments Code **S3**\$ **R2** \$ TRIS Count CLOSING ACCOUNT BALANCE \$\$ (S1 plus S2 plus S3) Accumulation phase value X1 \$ Retirement phase value X2 \$ Outstanding limited recourse borrowing arrangement amount

MEMBER 4



Title: Mr Mrs Miss Ms Other Family name First given name Other given names Day Month Member's TFN Date of birth See the Privacy note in the Declaration. OPENING ACCOUNT BALANCE \$ Contributions Proceeds from primary residence disposal Refer to instructions for completing these labels. **H**\$ Employer contributions **A**\$ H1 Receipt date ABN of principal employer Assessable foreign superannuation fund amount Personal contributions Non-assessable foreign superannuation fund amount **B**\$ J \$ CGT small business retirement exemption Transfer from reserve: assessable amount **C**\$ **K**\$ CGT small business 15-year exemption amount Transfer from reserve: non-assessable amount **D** \$ L \$ Personal injury election Contributions from non-complying funds and previously non-complying funds **E**\$ **T**\$ Spouse and child contributions **F**\$ Any other contributions (including Super Co-contributions Other third party contributions and Low Income Super Amounts) **G**\$ **M** \$ TOTAL CONTRIBUTIONS N \$ (Sum of labels A to M) Allocated earnings or losses Loss Other transactions 0\$ Inward rollovers and transfers Accumulation phase account balance **P**\$ **S1**\$ Outward rollovers and transfers Retirement phase account balance **Q** \$ - Non CDBİS Lump Sum payments Code **S2**\$ R1 \$ Retirement phase account balance - CDBIS Income stream payments Code **S3**\$ **R2** \$ TRIS Count CLOSING ACCOUNT BALANCE \$\$ (S1 plus S2 plus S3) Accumulation phase value X1 \$ Retirement phase value X2 \$ Outstanding limited recourse borrowing arrangement amount

MEMBER 6

Section G: Supplementary member information

IEMBER 7 tle: Mr Mrs Miss Ms Other amily name	Accol stat	
st given name	Other given names	
ember's TFN Date of bigger the Privacy note in the Declaration.	irth If deceased, date Month Year Day Month /	of death Year
ontributions OPENING ACCOUNT BA	ALANCE \$	
Refer to instructions for completing these labels. Employer contributions	Proceeds from primary residence dispose H \$	il ear
A \$ ABN of principal employer A1	H1 Receipt date / / Assessable foreign superannuation fund a	mount
Personal contributions B \$ CGT small business retirement exemption	Non-assessable foreign superannuation f	und amount
CGT small business 15-year exemption amount	Transfer from reserve: assessable amoun K \$ Transfer from reserve: non-assessable an	
D \$ Personal injury election E \$	Contributions from non-complying funds and previously non-complying funds	
Spouse and child contributions F \$ Other third party contributions G \$	T \$ Any other contributions (including Super Co-contributions and Low Income Super M \$	Amounts)
TOTAL CONTRIB	UTIONS N \$	
ther transactions	Allocated earnings or losses • \$	Loss
Accumulation phase account balance	Inward rollovers and transfers P \$	
Retirement phase account balance - Non CDBIS	Outward rollovers and transfers	
Retirement phase account balance – CDBIS	Lump Sum payments R1 \$ Income stream payments	Code
S3 \$	R2 \$	
TRIS Count CLOSING ACCOUNT BA	ALANCE \$ \$ (S1 plus S2 plus S3)	
Accumulation pha	se value X1 \$	

Outstanding limited recourse borrowing arrangement amount ${\bf Y}\ {\bf \$}$

MEMBER 8 Code Account Other Title: Mr Mrs Miss Ms status Family name First given name Other given names Member's TFN Date of birth If deceased, date of death See the Privacy note in the Declaration. Month Day Month Contributions OPENING ACCOUNT BALANCE \$ Proceeds from primary residence disposal Refer to instructions for completing these labels. **H**\$ Employer contributions **A** \$ H1 Receipt date ABN of principal employer Assessable foreign superannuation fund amount 1\$ Personal contributions Non-assessable foreign superannuation fund amount **B**\$ J\$ CGT small business retirement exemption Transfer from reserve: assessable amount **C**\$ **K**\$ CGT small business 15-year exemption amount Transfer from reserve: non-assessable amount **D** \$ L\$ Personal injury election Contributions from non-complying funds E\$ and previously non-complying funds Spouse and child contributions **T**\$ **F**\$ Any other contributions (including Super Co-contributions and Low Income Super Amounts) Other third party contributions **M**\$ **G** \$ TOTAL CONTRIBUTIONS N \$ (Sum of labels A to M) Allocated earnings or losses Loss Other transactions 0\$ Inward rollovers and transfers Accumulation phase account balance **S1**\$ Outward rollovers and transfers Retirement phase account balance **Q**\$ - Non CDBİS Lump Sum payments Code **S2** \$ R1 \$ Retirement phase account balance - CDBIS Income stream payments Code **S3**\$ **R2** \$ TRIS Count CLOSING ACCOUNT BALANCE \$\$ (S1 plus S2 plus S3) Accumulation phase value X1 \$

OFFICIAL: Sensitive (when completed)

Retirement phase value X2 \$

MEMBER 9 Code Account Mrs Miss Other Title: Mr Ms status Family name First given name Other given names Member's TFN Date of birth If deceased, date of death See the Privacy note in the Declaration. Day Month Contributions OPENING ACCOUNT BALANCE \$ Proceeds from primary residence disposal Refer to instructions for completing these labels. **H**\$ Employer contributions **A** \$ **H1** Receipt date ABN of principal employer Assessable foreign superannuation fund amount 1\$ Personal contributions Non-assessable foreign superannuation fund amount **B**\$ J\$ CGT small business retirement exemption Transfer from reserve: assessable amount **C** \$ **K**\$ CGT small business 15-year exemption amount Transfer from reserve: non-assessable amount **D** \$ **L** \$ Personal injury election Contributions from non-complying funds E\$ and previously non-complying funds Spouse and child contributions **T** \$ **F**\$ Any other contributions (including Super Co-contributions and Low Income Super Amounts) Other third party contributions **M**\$ **G** \$ TOTAL CONTRIBUTIONS N \$ (Sum of labels A to M) Allocated earnings or losses Loss Other transactions 0\$ Inward rollovers and transfers Accumulation phase account balance **S1**\$ Outward rollovers and transfers Retirement phase account balance **Q**\$ - Non CDBİS Lump Sum payments Code **S2**\$ R1 \$ Retirement phase account balance - CDBIS Income stream payments Code **S3**\$ **R2** \$ TRIS Count CLOSING ACCOUNT BALANCE \$\$ (S1 plus S2 plus S3)

Accumulation phase value X1 \$

Retirement phase value X2 \$

MEMBER 10 Code Account Other Title: Mr Mrs Miss Ms status Family name First given name Other given names Member's TFN Date of birth If deceased, date of death See the Privacy note in the Declaration. Month Day Month Contributions OPENING ACCOUNT BALANCE \$ Proceeds from primary residence disposal Refer to instructions for completing these labels. **H**\$ Employer contributions **A** \$ H1 Receipt date ABN of principal employer Assessable foreign superannuation fund amount 1\$ Personal contributions Non-assessable foreign superannuation fund amount **B**\$ J\$ CGT small business retirement exemption Transfer from reserve: assessable amount **C**\$ **K**\$ CGT small business 15-year exemption amount Transfer from reserve: non-assessable amount **D** \$ L\$ Personal injury election Contributions from non-complying funds E\$ and previously non-complying funds Spouse and child contributions **T**\$ **F**\$ Any other contributions (including Super Co-contributions and Low Income Super Amounts) Other third party contributions **M**\$ **G**\$ TOTAL CONTRIBUTIONS N \$ (Sum of labels A to M) Allocated earnings or losses Loss Other transactions 0\$ Inward rollovers and transfers Accumulation phase account balance **S1**\$ Outward rollovers and transfers Retirement phase account balance **Q**\$ - Non CDBİS Lump Sum payments Code **S2** \$ R1 \$ Retirement phase account balance - CDBIS Income stream payments Code **S3**\$ **R2** \$ TRIS Count CLOSING ACCOUNT BALANCE \$\$ (S1 plus S2 plus S3) Accumulation phase value X1 \$

Retirement phase value X2 \$

MEMBER 11 Code Account Miss Other Title: Mr Mrs Ms status Family name First given name Other given names Member's TFN If deceased, date of death Date of birth See the Privacy note in the Declaration. Day Month Contributions OPENING ACCOUNT BALANCE \$ Proceeds from primary residence disposal Refer to instructions for completing these labels. **H**\$ Employer contributions **A** \$ **H1** Receipt date ABN of principal employer Assessable foreign superannuation fund amount 1\$ Personal contributions Non-assessable foreign superannuation fund amount **B**\$ J\$ CGT small business retirement exemption Transfer from reserve: assessable amount **C** \$ **K**\$ CGT small business 15-year exemption amount Transfer from reserve: non-assessable amount **D** \$ **L** \$ Personal injury election Contributions from non-complying funds E\$ and previously non-complying funds Spouse and child contributions **T**\$ **F**\$ Any other contributions (including Super Co-contributions and Low Income Super Amounts) Other third party contributions **M**\$ **G** \$ TOTAL CONTRIBUTIONS N \$ (Sum of labels A to M) Allocated earnings or losses Loss Other transactions 0\$ Inward rollovers and transfers Accumulation phase account balance **S1**\$ Outward rollovers and transfers Retirement phase account balance **Q**\$ - Non CDBİS Lump Sum payments Code **S2**\$ R1 \$ Retirement phase account balance - CDBIS Income stream payments Code **S3**\$ **R2** \$ TRIS Count CLOSING ACCOUNT BALANCE \$\$

Accumulation phase value X1 \$

(S1 plus S2 plus S3)

Retirement phase value X2 \$

MEMBER 12 Code Account Title: Mr Mrs Miss Ms Other status Family name First given name Other given names Member's TFN Date of birth If deceased, date of death See the Privacy note in the Declaration. Day Month Contributions OPENING ACCOUNT BALANCE \$ Proceeds from primary residence disposal Refer to instructions for completing these labels. **H**\$ Employer contributions **A** \$ **H1** Receipt date ABN of principal employer Assessable foreign superannuation fund amount 1\$ Personal contributions Non-assessable foreign superannuation fund amount **B**\$ J\$ CGT small business retirement exemption Transfer from reserve: assessable amount **C**\$ **K**\$ CGT small business 15-year exemption amount Transfer from reserve: non-assessable amount **D** \$ L\$ Personal injury election Contributions from non-complying funds E\$ and previously non-complying funds Spouse and child contributions **T** \$ **F**\$ Any other contributions (including Super Co-contributions and Low Income Super Amounts) Other third party contributions **M**\$ **G** \$ TOTAL CONTRIBUTIONS N \$ (Sum of labels A to M) Allocated earnings or losses Loss Other transactions 0\$ Inward rollovers and transfers Accumulation phase account balance **S1**\$ Outward rollovers and transfers Retirement phase account balance **Q**\$ - Non CDBİS Lump Sum payments Code **S2**\$ R1 \$ Retirement phase account balance - CDBIS Income stream payments Code **S3**\$ **R2** \$ CLOSING ACCOUNT BALANCE \$ \$ TRIS Count (S1 plus S2 plus S3) Accumulation phase value X1 \$

Retirement phase value X2 \$

Section H: Assets and liabilities 15 ASSETS Listed trusts A \$ 15a Australian managed investments Unlisted trusts **B** \$ Insurance policy C\$ Other managed investments **D** \$ 15b Australian direct investments Cash and term deposits **E**\$ Limited recourse borrowing arrangements Debt securities **F**\$ Australian residential real property Loans G \$ **J1**\$ Australian non-residential real property Listed shares **H** \$ **J2**\$ Unlisted shares | | \$ Overseas real property **J3**\$ Limited recourse J \$ borrowing arrangements Australian shares **J4**\$ Non-residential **K**\$ real property Overseas shares Residential **J5**\$ real property Collectables and personal use assets **M** \$ Other **J6**\$ Other assets **O** \$ Property count **J7** Crypto-Currency N \$ 15c Other investments 15d Overseas direct investments Overseas shares **P**\$ Overseas non-residential real property Q \$ Overseas residential real property **R** \$ Overseas managed investments **\$**\$ Other overseas assets **T** \$ TOTAL AUSTRALIAN AND OVERSEAS ASSETS U\$ (Sum of labels A to T) 15e In-house assets Did the fund have a loan to, lease to A No \$ Yes or investment in, related parties (known as in-house assets)

at the end of the income year?

15f Limited recourse borrowing arrangements

If the fund had an LRBA were the LRBA borrowings from a licensed

A No Yes financial institution?

Did the members or related parties of the fund use personal guarantees or other security for the LRBA?

B No Yes

16 LIABILITIES

Borrowings for limited recourse borrowing arrangements

V1 \$

Permissible temporary borrowings

V2\$

Other borrowings

V3\$ **V** \$ Borrowings

> Total member closing account balances **W** \$

(total of all CLOSING ACCOUNT BALANCEs from Sections F and G)

Reserve accounts

Other liabilities

TOTAL LIABILITIES Z \$

Section I: Taxation of financial arrangements

17 Taxation of financial arrangements (TOFA)

Total TOFA gains **H** \$

Total TOFA losses | \$

Section J: Other information

Family trust election status

If the trust or fund has made, or is making, a family trust election, write the four-digit income year specified of the election (for example, for the 2021–22 income year, write 2022).

If revoking or varying a family trust election, print ${\bf R}$ for revoke or print ${\bf V}$ for variation, and complete and attach the Family trust election, revocation or variation 2022.

Interposed entity election status

If the trust or fund has an existing election, write the earliest income year specified. If the trust or fund is making one or more elections this year, write the earliest income year being specified and complete an Interposed entity election or revocation 2022 for each election.

> If revoking an interposed entity election, print R, and complete and attach the Interposed entity election or revocation 2022.

OFFICIAL: Sensitive (when completed)

Section K:	Dec	laratio	ns
------------	-----	---------	----

Penalties may be imposed for false or misleading information in addition to penalties relating to any tax shortfalls.

Important

Before making this declaration check to ensure that all income has been disclosed and the annual return, all attached schedules and any additional documents are true and correct in every detail. If you leave labels blank, you will have specified a zero amount or the label was not applicable to you. If you are in doubt about any aspect of the annual return, place all the facts before the ATO.

The ATO is authorised by the Taxation Administration Act 1953 to request the provision of tax file numbers (TFNs). We will use the TFN to identify the entity in our records. It is not an offence not to provide the TFN. However if you do not provide the TFN, the processing of this form may be delayed.

Taxation law authorises the ATO to collect information and disclose it to other government agencies. For information about your privacy go to ato.gov.au/privacy

TRUSTEE'S OR DIRECTOR'S DECLARATION:

I declare that, the current trustees and directors have authorised this annual return and it is documented as such in the SMSF's records. I have received a copy of the audit report and are aware of any matters raised therein. The information on this annual return, including any attached schedules and additional documentation is true and correct.

Authorised trustee's, dire	ctor's or public officer's signature			
		Day Day	Month /	Year
Preferred trustee or	director contact details:			
Title: Mr Mrs Mrs Mrs Mrs Mrs Mrs Mrs Mrs Mrs	fliss Ms Other			
First given name	Other given names			
Phone number Email address				
Non-individual trustee na	me (if applicable)			
ABN of non-individual tru	istee			
	Time taken to prepare and complete this annual return	Hrs		
	of Taxation, as Registrar of the Australian Business Register, may u al return to maintain the integrity of the register. For further informa			s which you
provided by the trustees	ARATION: naged superannuation fund annual return 2022 has been preparent that the trustees have given me a declaration stating that the interest have authorized me to lodge this annual return.			

correct, and that the trustees have authorised me to lodge this annual return.

Tax agent's signature

Tax agents signature										
					Date	Day	/	Month	/	Year
Tax agent's contac	ct details	S								
Title: Mr Mrs	Miss	Ms	Other							
Family name										
First given name				Other given names						
Tax agent's practice										
Tax agent's phone nun	nber			Reference number		Tax age	ent n	umbei	•	