

For the year ended 30 June 2022

Financial Statements

Member's Statements

SMSF Annual Return

Audit Report

Superannuation Professionals Pty Ltd ABN: 57 146 775 715 Phone: (07) 5555 5400 Fax: (07) 5510 3572 Suite 2A Ground Floor 140 Bundall Road Bundall QLD 4217

PO Box 5535 Gold Coast MC QLD 9726

www.financialprofessionals.com.au

Financial statements and reports for the year ended 30 June 2022

Gary Olsen Superannuation Fund

Prepared for: Furniture Discounts Pty Ltd

Gary Olsen Superannuation Fund Statement of Financial Position

As at 30 June 2022

	Note	2022	2021
		\$	\$
Assets			
Investments			
Managed Investments (Australian)	2	1,763,536.91	2,006,459.41
Shares in Listed Companies (Australian)	3	152,000.00	127,200.00
Units in Listed Unit Trusts (Australian)	4	252,229.53	291,642.12
Total Investments	-	2,167,766.44	2,425,301.53
Other Assets			
Distributions Receivable		95,330.59	79,053.66
Macquarie - Cash Management Account		5,548.02	1,770.85
UBank - SMSF Saver		41.53	41.40
AMP SuperEdge Saver		269,066.52	54,065.98
AMP Notice Account		31,712.85	31,534.20
AMP TD 559		0.00	100,000.00
UBank TD 5507		0.00	100,000.00
Income Tax Refundable		13,382.28	3,898.87
Total Other Assets	-	415,081.79	370,364.96
Total Assets	-	2,582,848.23	2,795,666.49
Net assets available to pay benefits	-	2,582,848.23	2,795,666.49
Represented by:			
Liability for accrued benefits allocated to members' accounts	6, 7		
Olsen, Gary Ormonde Ernest - Pension (Account Based Pension 2)		922,921.90	995,810.63
Olsen, Gary Ormonde Ernest - Pension (Pension)		902,171.63	972,934.17
Olsen, Gary Ormonde Ernest - Accumulation		757,754.70	826,921.69
Total Liability for accrued benefits allocated to members' accounts	-	2,582,848.23	2,795,666.49

The accompanying notes form part of these financial statements.

Gary Olsen Superannuation Fund Operating Statement

	Note	2022	2021
		\$	\$
Income			
Investment Income			
Trust Distributions	10	124,838.67	104,756.17
Dividends Received	9	10,000.00	4,000.00
Interest Received		4,184.88	4,420.05
Total Income		139,023.55	113,176.22
Expenses			
Accountancy Fees		3,190.00	3,190.00
Administration Costs		275.00	275.00
ATO Supervisory Levy		259.00	259.00
Auditor's Remuneration		495.00	495.00
		4,219.00	4,219.00
Member Payments			
Pensions Paid		49,225.00	88,944.97
Investment Losses			
Changes in Market Values	11	287,535.09	(328,398.88)
Total Expenses		340,979.09	(235,234.91)
Benefits accrued as a result of operations before income tax		(201,955.54)	348,411.13
Income Tax Expense	12	(13,382.28)	(3,898.87)
Benefits accrued as a result of operations		(188,573.26)	352,310.00

Notes to the Financial Statements

For the year ended 30 June 2022

Note 1: Summary of Significant Accounting Policies

The trustees have prepared the financial statements on the basis that the superannuation fund is a non-reporting entity because there are no users dependent on general purpose financial statements. The financial statements are therefore special purpose financial statements that have been prepared in order to meet the requirements of the Superannuation Industry (Supervision) Act 1993 and accompanying Regulations, the trust deed of the fund and the needs of members.

The financial statements have also been prepared on a cash basis and are based on historical costs, except for investments, which have been measured at market values.

The following significant accounting policies, which are consistent with the policies applied in the previous period unless otherwise stated, have been adopted in the preparation of the financial statements.

The financial statements were authorised for issue by the Director(s).

a. Measurement of Investments

The fund initially recognises:

- an investment when it controls the future economic benefits expected to flow from the asset. For financial assets, the trade date is considered to be the date on which control of the future economic benefits attributable to the asset passes to the fund; and
- (ii) a financial liability on the date it becomes a party to the contractual provisions of the instrument.

Investments of the fund have been measured at their market values, which refers to the amount that a willing buyer could reasonably be expected to pay to acquire the asset from a willing seller if the following assumptions were made:

- that the buyer and the seller deal with each other at arm's length in relation to the sale;
- that the sale occurred after proper marketing of the asset; and
- that the buyer and the seller acted knowledgeably and prudentially in relation to the sale.

Market values have been determined as follows:

- shares and other securities listed on the Australian Securities Exchange by reference to the relevant market quotations at the end of the reporting period;
- (ii) units in managed funds by reference to the unit redemption price at the end of the reporting period;
- (iii) fixed-interest securities by reference to the redemption price at the end of the reporting period;
- (iv) unlisted investments are stated at trustees' assessment based on estimated market value at balance date or where necessary, an external valuer's opinion; and
- (v) investment properties at the trustees' assessment of the market value or where necessary a qualified independent valuer's opinion at the end of reporting period.

Financial liabilities, such as trade creditors and other payables, are measured at the gross value of the outstanding balance at the end of the reporting period. The trustees have determined that the gross values of the fund's financial liabilities are equivalent to their market values. Any remeasurement changes in the gross values of non-current financial liabilities (including liabilities for members' accrued benefits) are recognised in the operating statement in the periods in which they occur.

b. Cash and Cash Equivalents

Cash and cash equivalents include cash on hand and at call, deposits with banks and short-term, highly liquid investments that are readily convertible to cash and subject to an insignificant risk of change in value.

c. Revenue

Revenue is recognised at the fair value of the consideration received or receivable.

Interest revenue

Interest revenue is recognised in respect of fixed-interest securities, and cash and cash equivalent balances. Interest revenue is recognised upon receipt.

Notes to the Financial Statements

For the year ended 30 June 2022

Dividend revenue

Dividend revenue is recognised when the dividend has been paid or, in the case of dividend reinvestment schemes, when the dividend is credited to the benefit of the fund.

Rental revenue

Rental revenue arising from operating leases on investment properties is recognised upon receipt.

Distribution revenue

Distributions from unit trusts and managed funds are recognised as at the date the unit value is quoted ex-distribution and if not received at the end of the reporting period, are reflected in the statement of financial position as a receivable at market value.

Remeasurement changes in market values

Remeasurement changes in the market values of assets are recognised as income and are determined as the difference between the market value at year-end or consideration received (if sold during the year) and the market value as at the prior year-end or cost (if the investment was acquired during the period).

d. Liability for Accrued Benefits

The liability for accrued benefits represents the fund's present obligation to pay benefits to members and beneficiaries and has been calculated as the difference between the carrying amount of the assets and the carrying amount of the other payables and income tax liabilities as at the end of the reporting period.

e. Critical Accounting Estimates and Judgements

The preparation of financial statements requires the trustees to make judgements, estimates and assumptions that affect the application of accounting policies and the reported amounts of assets and liabilities, income and expenses. Actual results may differ from these estimates.

Estimates and underlying assumptions are reviewed on an ongoing basis. Revisions to accounting estimates are recognised in the period in which the estimate is revised and in any future period affected.

Note 2: Managed Investments (Australian)

	2022 \$	2021 \$
Ausbil Ausbil MicroCap Fd	85,340.50	109,403.00
BlackRock Adv Aust Equity Fund	82,656.09	92,597.22
Charter Hall Maxim Proprty Secs Fd	40,058.89	46,619.22
Cromwell Phoenix Prop Sec Fund	35,470.51	41,745.32
Pimco Aust Bond Fund - Wholesale	122,947.74	139,469.81
Fidelity Aust Equities Fd	74,394.46	90,203.36
Greencape Broadcap Fund	76,676.16	95,122.64
Investors Mutual Australian Share F	71,083.07	77,846.72
Macquarie Income Opp Fund	127,026.07	135,374.94
IFP Global Franchise	117,624.26	133,469.14

~~~~

....

# Notes to the Financial Statements

For the year ended 30 June 2022

| Note 6: Liability for Accrued Benefits                                | 2022<br>\$   | 2021<br>\$   |
|-----------------------------------------------------------------------|--------------|--------------|
|                                                                       | 252,229.53   | 291,642.12   |
| Spdr S&p World Ex Australia Fund                                      | 75,764.24    | 94,260.24    |
| Vanguard Msci Index International Shares Etf                          | 87,635.29    | 95,853.88    |
| Ishares Europe ETF - Chess Depositary Interests<br>1:1 Isheu350       | 88,830.00    | 101,528.00   |
| Note 4: Units in Listed Unit Trusts (Australian)                      | 2022<br>\$   | 2021<br>\$   |
|                                                                       | 152,000.00   | 127,200.00   |
| Pm Capital Global Opportunities Fund Limited -<br>Ordinary Fully Paid | 152,000.00   | 127,200.00   |
| Note 3: Shares in Listed Companies (Australian)                       | 2022<br>\$   | 2021<br>\$   |
|                                                                       | 1,763,536.91 | 2,006,459.41 |
| Schroder Wholesale Aust Equity Fund                                   | 139,544.46   | 142,240.26   |
| Schroder Fixed Income Fd Ws Class                                     | 123,394.24   | 142,926.71   |
| UBS Australian Bond Fund                                              | 115,527.66   | 135,964.80   |
| Perpetual's Wholesale Australian Share Fund                           | 131,222.78   | 139,918.08   |
| Magellan Global Fd                                                    | 93,345.76    | 110,183.17   |
| Arrowstreet Global Equity Fund                                        | 154,578.34   | 171,822.55   |
| Macquarie Aust Small Comps Fund                                       | 93,062.05    | 107,530.58   |

| Liability for accrued benefits at beginning of year | 2,795,666.49 | 2,443,356.49 |
|-----------------------------------------------------|--------------|--------------|
| Benefits accrued as a result of operations          | (188,573.26) | 352,310.00   |
| Current year member movements                       | (24,245.00)  | 0.00         |
| Liability for accrued benefits at end of year       | 2,582,848.23 | 2,795,666.49 |

# Notes to the Financial Statements

For the year ended 30 June 2022

Vested benefits are benefits which are not conditional upon continued membership of the fund (or any factor other than resignation from the plan) and include benefits which members were entitled to receive had they terminated their fund membership as at the end of the reporting period.

|                 | 2022         | 2021<br>\$   |
|-----------------|--------------|--------------|
| Vested Benefits | 2,582,848.23 | 2,795,666.49 |

#### Note 8: Guaranteed Benefits

No guarantees have been made in respect of any part of the liability for accrued benefits.

#### Note 9: Dividends

|                                                                       | 2022<br>\$ | 2021<br>\$ |
|-----------------------------------------------------------------------|------------|------------|
| Pm Capital Global Opportunities Fund Limited -<br>Ordinary Fully Paid | 10,000.00  | 4,000.00   |
|                                                                       | 10,000.00  | 4,000.00   |

# Notes to the Financial Statements

| e 10: Trust Distributions                        | 2022<br>\$ | 2021      |
|--------------------------------------------------|------------|-----------|
| Cromwell Phoenix Prop Sec Fund                   | 2,801.21   | 1,547.87  |
| Macq Australian Shares Fund                      | 10,013.98  | 4,775.01  |
| Greencape Broadcap Fund                          | 9,044.96   | 6,138.85  |
| Pimco Aust Bond Fund - Wholesale                 | 835.14     | 2,124.25  |
| BlackRock Adv Aust Equity Fund                   | 4,074.92   | 2,382.50  |
| Investors Mutual Australian Share F              | 8,341.14   | 4,196.80  |
| Schroder Fixed Income Fd Ws Class                | 2,419.65   | 2,601.4   |
| Fidelity Aust Equities Fd                        | 10,203.43  | 3,917.4   |
| Macquarie Aust Small Comps Fund                  | 2,676.21   | 1,102.8   |
| UBS Australian Bond Fund                         | 1,352.63   | 5,950.8   |
| Ausbil Ausbil MicroCap Fd                        | 7,027.37   | 10,169.5  |
| Magellan Global Fd                               | 4,181.68   | 4,091.4   |
| Vanguard Msci Index International Shares Etf     | 1,710.80   | 1,856.3   |
| Ishares Europe ETF - Chess Depositary Interests  | 3,125.28   | 1,900.7   |
| 1:1 Isheu350<br>Spdr S&p World Ex Australia Fund | 10,536.47  | 1,349.4   |
| Perpetual's Wholesale Australian Share Fund      | 14,143.63  | 1,950.33  |
| Charter Hall Maxim Proprty Secs Fd               | 1,888.85   | 943.20    |
| Macquarie Income Opp Fund                        | 1,310.53   | 4,960.1   |
| Schroder Wholesale Aust Equity Fund              | 2,767.19   | 3,240.4   |
| Arrowstreet Global Equity Fund                   | 9,941.84   | 31,908.9  |
| IFP Global Franchise                             | 16,441.76  | 7,647.6   |
|                                                  | 124,838.67 | 104,756.1 |

| Note 11: Changes in Market ValuesUnrealised Movements in Market Value |             |            |  |  |
|-----------------------------------------------------------------------|-------------|------------|--|--|
|                                                                       | 2022<br>\$  | 2021<br>\$ |  |  |
| Managed Investments (Australian)<br>Arrowstreet Global Equity Fund    | (17,244.21) | 7,655.90   |  |  |
| Ausbil Ausbil MicroCap Fd                                             | (24,062.50) | 37,809.57  |  |  |
| BlackRock Adv Aust Equity Fund                                        | (9,941.13)  | 18,953.18  |  |  |
| Charter Hall Maxim Proprty Secs Fd                                    | (6,560.33)  | 11,468.06  |  |  |
| Cromwell Phoenix Prop Sec Fund                                        | (6,274.81)  | 9,368.84   |  |  |
| Fidelity Aust Equities Fd                                             | (15,808.90) | 14,768.70  |  |  |
| Greencape Broadcap Fund                                               | (18,446.48) | 14,823.06  |  |  |

# Notes to the Financial Statements

| IFP Global Franchise                                                                                             | (15,844.88)  | 2,977.42   |
|------------------------------------------------------------------------------------------------------------------|--------------|------------|
| Investors Mutual Australian Share F                                                                              | (6,763.65)   | 6,557.33   |
| Macq Australian Shares Fund                                                                                      | (14,438.02)  | 14,801.96  |
| Macquarie Aust Small Comps Fund                                                                                  | (14,468.53)  | 26,510.77  |
| Macquarie Income Opp Fund                                                                                        | (8,348.87)   | (4,160.42) |
| Magellan Global Fd                                                                                               | (16,837.41)  | 2,623.80   |
| Perpetual's Wholesale Australian Share Fund                                                                      | (8,695.30)   | 36,885.10  |
| Pimco Aust Bond Fund - Wholesale                                                                                 | (16,522.07)  | (4,067.40) |
| Schroder Fixed Income Fd Ws Class                                                                                | (19,532.47)  | (1,249.59) |
| Schroder Wholesale Aust Equity Fund                                                                              | (2,695.80)   | 26,163.98  |
| UBS Australian Bond Fund                                                                                         | (20,437.14)  | (6,492.67) |
|                                                                                                                  | (242,922.50) | 215,397.59 |
| Shares in Listed Companies (Australian)<br>Pm Capital Global Opportunities Fund Limited -<br>Ordinary Fully Paid | (5,200.00)   | 55,200.00  |
|                                                                                                                  | (5,200.00)   | 55,200.00  |
| Units in Listed Unit Trusts (Australian)<br>Ishares Europe ETF - Chess Depositary Interests<br>1:1 Isheu350      | (12,698.00)  | 18,158.00  |
| Spdr S&p World Ex Australia Fund                                                                                 | (18,496.00)  | 19,813.84  |
| Vanguard Msci Index International Shares Etf                                                                     | (8,218.59)   | 19,829.45  |
|                                                                                                                  | (39,412.59)  | 57,801.29  |
| Total Unrealised Movement                                                                                        | (287,535.09) | 328,398.88 |
| Realised Movements in Market Value                                                                               | 2022<br>\$   | 2021<br>\$ |
| Fotal Realised Movement                                                                                          | 0.00         | 0.00       |
| Fotal Market Movement                                                                                            | (287,535.09) | 328,398.88 |
| Note 12: Income Tax Expense                                                                                      |              |            |
| The components of tax expense comprise                                                                           | 2022<br>\$   | 2021<br>\$ |
| Current Tax                                                                                                      | (13,382.28)  | (3,898.87) |
|                                                                                                                  |              |            |

# Notes to the Financial Statements

| Income Tax Expense                                                      | (13,382.28)                | (3,898.87) |
|-------------------------------------------------------------------------|----------------------------|------------|
|                                                                         |                            |            |
| The prima facie tax on benefits accrued before income tax is reconciled | d to the income tax as fol | lows:      |
| Prima facie tax payable on benefits accrued before income tax at 15%    | (30,293.33)                | 52,261.67  |
| Less:<br>Tax effect of:                                                 |                            |            |
| Increase in MV of Investments                                           | 0.00                       | 49,259.83  |
| Exempt Pension Income                                                   | 15,128.85                  | 12,398.85  |
| Accounting Trust Distributions                                          | 18,725.80                  | 15,713.43  |
| Add:<br>Tax effect of:                                                  |                            |            |
| Decrease in MV of Investments                                           | 43,130.26                  | 0.00       |
| Pension non deductible expenses                                         | 417.15                     | 420.00     |
| Pension Payments                                                        | 7,383.75                   | 13,341.75  |
| Franking Credits                                                        | 2,831.75                   | 1,247.94   |
| Foreign Credits                                                         | 348.99                     | 257.12     |
| Net Capital Gains                                                       | 9,042.90                   | 7,883.10   |
| Taxable Trust Distributions                                             | 4,996.79                   | 4,709.19   |
| Distributed Foreign Income                                              | 2,184.41                   | 2,173.93   |
| Rounding                                                                | (0.07)                     | 0.11       |
| Income Tax on Taxable Income or Loss                                    | 6,187.95                   | 4,922.70   |
| Less credits:                                                           |                            |            |
| Franking Credits                                                        | 18,878.34                  | 8,319.59   |
| Foreign Credits                                                         | 691.89                     | 501.98     |
| Current Tax or Refund                                                   | (13,382.28)                | (3,898.87) |

The directors of the trustee company have determined that the fund is not a reporting entity and that the special purpose financial statements should be prepared in accordance with the accounting policies described in Note 1 to the financial statements.

In the opinion of the directors of the trustee company:

- the financial statements and notes to the financial statements for the year ended 30 June 2022 present fairly, in all material respects, the financial position of the superannuation fund at 30 June 2022 and the results of its operations for the year then ended in accordance with the accounting policies described in Note 1 to the financial statements;
- (ii) the financial statements and notes to the financial statements have been prepared in accordance with the requirements of the trust deed; and
- (iii) the operation of the superannuation fund has been carried out in accordance with its trust deed and in compliance with the requirements of the Superannuation Industry (Supervision) Act 1993 and associated Regulations during the year ended 30 June 2022.

Signed in accordance with a resolution of the directors of the trustee company by:



Gary Ormonde Ernest Olsen Furniture Discounts Pty Ltd Director

Sep 28, 2022 Dated this ...... day of ......2022

# **Compilation Report**

We have compiled the accompanying special purpose financial statements of the Gary Olsen Superannuation Fund which comprise the statement of financial position as at 30/06/2022 the operating statement for the year then ended, a summary of significant accounting policies and other explanatory notes. The specific purpose for which the special purpose financial statements have been prepared is set out in Note 1 to the financial statements.

#### The Responsibility of the Trustee

The Trustee of Gary Olsen Superannuation Fund are solely responsible for the information contained in the special purpose financial statements, the reliability, accuracy and completeness of the information and for the determination that the financial reporting framework used is appropriate to meet their needs and for the purpose that the financial statements were prepared.

### **Our Responsibility**

On the basis of information provided by the Trustee, we have compiled the accompanying special purpose financial statements in accordance with the financial reporting framework as described in Note 1 to the financial statements and APES 315: Compilation of Financial Information.

We have applied our expertise in accounting and financial reporting to compile these financial statements in accordance with the financial reporting framework described in Note 1 to the financial statements. We have complied with the relevant ethical requirements of APES 110: Code of Ethics for Professional Accountants.

#### Assurance Disclaimer

Since a compilation engagement is not an assurance engagement, we are not required to verify the reliability, accuracy or completeness of the information provided to us by management to compile these financial statements. Accordingly, we do not express an audit opinion or a review conclusion on these financial statements.

The special purpose financial statements were compiled exclusively for the benefit of the directors of the trustee company who are responsible for the reliability, accuracy and completeness of the information used to compile them. We do not accept responsibility for the contents of the special purpose financial statements.

Michelle Gargar

#### of

Superannuation Professionals Pty Ltd Suite 2A, Ground Floor Suite 2A, Ground Floor, 140 Bundall Road, Bundall, Queensland 4217

Signed: Michelle Gargar

Dated: 15/09/2022

# Gary Olsen Superannuation Fund **Members Statement**

Gary Ormonde Ernest Olsen Ocean Sands 59/11-17 Hughes Avenue Main Beach, Queensland, 4217, Australia

# Your Details

| Your Details               |                         | Nominated Beneficiaries: | N/A        |
|----------------------------|-------------------------|--------------------------|------------|
| Date of Birth :            | Provided                | Nomination Type:         | N/A        |
| Age:                       | 71                      | Vested Benefits:         | 922,921.90 |
| Tax File Number:           | Provided                | Total Death Benefit:     | 922,921.90 |
| Date Joined Fund:          | 03/05/2011              | Current Salary:          | 0.00       |
| Service Period Start Date: | 05/02/1979              | Previous Salary:         | 0.00       |
| Date Left Fund:            |                         | Disability Benefit:      | 0.00       |
| Member Code:               | OLSGAR00001P            |                          |            |
| Account Start Date:        | 30/06/2017              |                          |            |
| Account Phase:             | Retirement Phase        |                          |            |
| Account Description:       | Account Based Pension 2 |                          |            |

| Your Balance               |            | Your Detailed Account Summary                 |             |
|----------------------------|------------|-----------------------------------------------|-------------|
| Total Benefits             | 922,921.90 |                                               | This Year   |
|                            |            | Opening balance at 01/07/2021                 | 995,810.63  |
| Preservation Components    |            | Opening balance at 01/07/2021                 | 995,610.05  |
| Preserved                  |            | Increases to Member account during the period |             |
| Inrestricted Non Preserved | 922,921.90 | Employer Contributions                        |             |
| Restricted Non Preserved   |            | Personal Contributions (Concessional)         |             |
| 'av Componente             |            | Personal Contributions (Non Concessional)     |             |
| ax Components              | 196 422 24 | Government Co-Contributions                   |             |
| ax Free (20.20%)           | 186,432.31 | Other Contributions                           |             |
| Taxable                    | 736,489.59 | Proceeds of Insurance Policies                |             |
|                            |            | Transfers In                                  |             |
|                            |            | Net Earnings                                  | (47,988.73) |
|                            |            | Internal Transfer In                          |             |
|                            |            | Decreases to Member account during the period |             |
|                            |            | Pensions Paid                                 | 24,900.00   |
|                            |            | Contributions Tax                             |             |
|                            |            | Income Tax                                    |             |
|                            |            | No TFN Excess Contributions Tax               |             |
|                            |            | Excess Contributions Tax                      |             |
|                            |            | Refund Excess Contributions                   |             |
|                            |            | Division 293 Tax                              |             |
|                            |            | Insurance Policy Premiums Paid                |             |
|                            |            | Management Fees                               |             |
|                            |            | Member Expenses                               |             |
|                            |            | Benefits Paid/Transfers Out                   |             |
|                            |            | Superannuation Surcharge Tax                  |             |
|                            |            | Internal Transfer Out                         |             |
|                            |            | Closing balance at 30/06/2022                 | 922,921.90  |

# Gary Olsen Superannuation Fund **Members Statement**

Gary Ormonde Ernest Olsen Ocean Sands 59/11-17 Hughes Avenue Main Beach, Queensland, 4217, Australia

# Your Details

| Your Details               |                  | Nominated Beneficiaries: | N/A        |
|----------------------------|------------------|--------------------------|------------|
| Date of Birth :            | Provided         | Nomination Type:         | N/A        |
| Age:                       | 71               | Vested Benefits:         | 902,171.63 |
| Tax File Number:           | Provided         | Total Death Benefit:     | 902,171.63 |
| Date Joined Fund:          | 03/05/2011       | Current Salary:          | 0.00       |
| Service Period Start Date: | 05/02/1979       | Previous Salary:         | 0.00       |
| Date Left Fund:            |                  | Disability Benefit:      | 0.00       |
| Member Code:               | OLSGAR00002P     |                          |            |
| Account Start Date:        | 23/09/2015       |                          |            |
| Account Phase:             | Retirement Phase |                          |            |
| Account Description:       | Pension          |                          |            |

| Your Balance               |            | Your Detailed Account Summary                 |             |
|----------------------------|------------|-----------------------------------------------|-------------|
| Total Benefits             | 902,171.63 |                                               | This Year   |
|                            |            | Opening balance at 01/07/2021                 | 972,934.17  |
| Preservation Components    |            |                                               | 372,334.17  |
| Preserved                  | 456,809.58 | Increases to Member account during the period |             |
| Unrestricted Non Preserved | 445,362.05 | Employer Contributions                        |             |
| Restricted Non Preserved   |            | Personal Contributions (Concessional)         |             |
| Tax Components             |            | Personal Contributions (Non Concessional)     |             |
| Tax Free (81.74%)          | 744,523.31 | Government Co-Contributions                   |             |
| Taxable                    | 157,648.32 | Other Contributions                           |             |
| Тахаріе                    | 157,040.52 | Proceeds of Insurance Policies                |             |
|                            |            | Transfers In                                  |             |
|                            |            | Net Earnings                                  | (46,437.54) |
|                            |            | Internal Transfer In                          |             |
|                            |            | Decreases to Member account during the period |             |
|                            |            | Pensions Paid                                 | 24,325.00   |
|                            |            | Contributions Tax                             |             |
|                            |            | Income Tax                                    |             |
|                            |            | No TFN Excess Contributions Tax               |             |
|                            |            | Excess Contributions Tax                      |             |
|                            |            | Refund Excess Contributions                   |             |
|                            |            | Division 293 Tax                              |             |
|                            |            | Insurance Policy Premiums Paid                |             |
|                            |            | Management Fees                               |             |
|                            |            | Member Expenses                               |             |
|                            |            | Benefits Paid/Transfers Out                   |             |
|                            |            | Superannuation Surcharge Tax                  |             |
|                            |            | Internal Transfer Out                         |             |
|                            |            | Closing balance at 30/06/2022                 | 902,171.63  |

# Gary Olsen Superannuation Fund Members Statement

Gary Ormonde Ernest Olsen Ocean Sands 59/11-17 Hughes Avenue Main Beach, Queensland, 4217, Australia

| Your Details               |                    | Nominated Beneficiaries: | N/A        |
|----------------------------|--------------------|--------------------------|------------|
| Date of Birth :            | Provided           | Nomination Type:         | N/A        |
| Age:                       | 71                 | Vested Benefits:         | 757,754.70 |
| Tax File Number:           | Provided           |                          |            |
| Date Joined Fund:          | 03/05/2011         |                          |            |
| Service Period Start Date: |                    |                          |            |
| Date Left Fund:            |                    |                          |            |
| Member Code:               | OLSGAR00003A       |                          |            |
| Account Start Date:        | 03/05/2011         |                          |            |
| Account Phase:             | Accumulation Phase |                          |            |
| Account Description:       | Accumulation       |                          |            |

| Your Balance               |            | Your Detailed Account Summary                 |             |
|----------------------------|------------|-----------------------------------------------|-------------|
| Total Benefits             | 757,754.70 |                                               | This Year   |
|                            |            | Opening balance at 01/07/2021                 | 826,921.69  |
| Preservation Components    |            |                                               |             |
| Preserved                  | 368,857.12 | Increases to Member account during the period |             |
| Unrestricted Non Preserved | 388,897.58 | Employer Contributions                        |             |
| Restricted Non Preserved   |            | Personal Contributions (Concessional)         |             |
| Tax Components             |            | Personal Contributions (Non Concessional)     |             |
| Tax Free                   | 467,159.35 | Government Co-Contributions                   |             |
| Taxable                    | 290,595.35 | Other Contributions                           |             |
|                            |            | Proceeds of Insurance Policies                |             |
|                            |            | Transfers In                                  |             |
|                            |            | Net Earnings                                  | (38,734.04) |
|                            |            | Internal Transfer In                          |             |
|                            |            | Decreases to Member account during the period |             |
|                            |            | Pensions Paid                                 |             |
|                            |            | Contributions Tax                             |             |
|                            |            | Income Tax                                    | 6,187.95    |
|                            |            | No TFN Excess Contributions Tax               |             |
|                            |            | Excess Contributions Tax                      |             |
|                            |            | Refund Excess Contributions                   |             |
|                            |            | Division 293 Tax                              |             |
|                            |            | Insurance Policy Premiums Paid                |             |
|                            |            | Management Fees                               |             |
|                            |            | Member Expenses                               |             |
|                            |            | Benefits Paid/Transfers Out                   | 24,245.00   |
|                            |            | Superannuation Surcharge Tax                  |             |
|                            |            | Internal Transfer Out                         |             |
|                            |            | Closing balance at 30/06/2022                 | 757,754.70  |

# Memorandum of Resolutions of the Director(s) of Furniture Discounts Pty Ltd ACN: 009712136

ATF Gary Olsen Superannuation Fund

| FINANCIAL STATEMENTS OF<br>SUPERANNUATION FUND: | It was resolved that the financial statements would be prepared as special<br>purpose financial statements as, in the opinion of the trustee(s), the<br>superannuation fund is a non-reporting entity and therefore is not required to<br>comply with all Australian Accounting Standards.                                                                                                                                                                                                                                                                         |
|-------------------------------------------------|--------------------------------------------------------------------------------------------------------------------------------------------------------------------------------------------------------------------------------------------------------------------------------------------------------------------------------------------------------------------------------------------------------------------------------------------------------------------------------------------------------------------------------------------------------------------|
|                                                 | The Chair tabled the financial statements and notes to the financial statements of the superannuation fund in respect of the year ended 30 June 2022 and it was resolved that such statements be and are hereby adopted as tabled.                                                                                                                                                                                                                                                                                                                                 |
| ANNUAL RETURN:                                  | Being satisfied that the fund had complied with the requirements of the Superannuation Industry (Supervision) Act 1993 (SISA) and Regulations during the year ended 30 June 2022, it was resolved that the annual return be approved, signed and lodged with the Australian Taxation Office.                                                                                                                                                                                                                                                                       |
| INVESTMENT STRATEGY:                            | The allocation of the fund's assets and the fund's investment performance over<br>the financial year were reviewed and found to be within the acceptable ranges<br>outlined in the investment strategy. After considering the risk, rate of return and<br>liquidity of the investments and the ability of the fund to discharge its existing<br>liabilities, it was resolved that the investment strategy continues to reflect the<br>purposes and circumstances of the fund and its members. Accordingly, no<br>changes in the investment strategy were required. |
| INSURANCE COVER:                                | The trustee(s) reviewed the current life and total and permanent disability insurance coverage on offer to the members and resolved that the current insurance arrangements were appropriate for the fund.                                                                                                                                                                                                                                                                                                                                                         |
| ALLOCATION OF INCOME:                           | It was resolved that the income of the fund would be allocated to the members<br>based on their average daily balance (an alternative allocation basis may be<br>percentage of opening balance).                                                                                                                                                                                                                                                                                                                                                                   |
| INVESTMENT ACQUISITIONS:                        | It was resolved to ratify the investment acquisitions throughout the financial year ended 30 June 2022.                                                                                                                                                                                                                                                                                                                                                                                                                                                            |
| INVESTMENT DISPOSALS:                           | It was resolved to ratify the investment disposals throughout the financial year ended 30 June 2022.                                                                                                                                                                                                                                                                                                                                                                                                                                                               |
| AUDITORS:                                       | It was resolved that                                                                                                                                                                                                                                                                                                                                                                                                                                                                                                                                               |
|                                                 | Tony Boys                                                                                                                                                                                                                                                                                                                                                                                                                                                                                                                                                          |
|                                                 | of                                                                                                                                                                                                                                                                                                                                                                                                                                                                                                                                                                 |
|                                                 | GPO Box 3376, Rundle Mall, South Australia 5000                                                                                                                                                                                                                                                                                                                                                                                                                                                                                                                    |
|                                                 | act as auditors of the Fund for the next financial year.                                                                                                                                                                                                                                                                                                                                                                                                                                                                                                           |
| TAX AGENTS:                                     | It was resolved that                                                                                                                                                                                                                                                                                                                                                                                                                                                                                                                                               |
|                                                 | Superannuation Professionals Pty Ltd                                                                                                                                                                                                                                                                                                                                                                                                                                                                                                                               |
|                                                 | act as tax agents of the Fund for the next financial year.                                                                                                                                                                                                                                                                                                                                                                                                                                                                                                         |
| PAYMENT OF BENEFITS:                            | The trustee has ensured that any payment of benefits made from the Fund, meets the requirements of the Fund's deed and does not breach the superannuation laws in relation to:                                                                                                                                                                                                                                                                                                                                                                                     |
|                                                 | 1. making payments to members; and,                                                                                                                                                                                                                                                                                                                                                                                                                                                                                                                                |
|                                                 | 2. breaching the Fund or the member investment strategy.                                                                                                                                                                                                                                                                                                                                                                                                                                                                                                           |
|                                                 | The trustee has reviewed the payment of the benefit and received advice that                                                                                                                                                                                                                                                                                                                                                                                                                                                                                       |

# Memorandum of Resolutions of the Director(s) of

Furniture Discounts Pty Ltd ACN: 009712136

ATF Gary Olsen Superannuation Fund

the transfer is in accordance with the Deed and the superannuation laws. As such the trustee has resolved to allow the payment of the benefits on behalf of the member.

CLOSURE:

Signed as a true record -

G Olsen 8, 2022 16:15 GMT+10)

.....

Gary Ormonde Ernest Olsen 15 September 2022

# Gary Olsen Superannuation Fund **Statement of Taxable Income**

For the year ended 30 June 2022

|                                            | 2022         |
|--------------------------------------------|--------------|
|                                            | \$           |
| Benefits accrued as a result of operations | (201,955.54) |
| Less                                       |              |
| Exempt current pension income              | 100,859.00   |
| Accounting Trust Distributions             | 124,838.67   |
|                                            | 225,697.67   |
| Add                                        |              |
| Decrease in MV of investments              | 287,535.09   |
| SMSF non deductible expenses               | 2,781.00     |
| Pension Payments                           | 49,225.00    |
| Franking Credits                           | 18,878.34    |
| Foreign Credits                            | 2,326.63     |
| Net Capital Gains                          | 60,286.00    |
| Taxable Trust Distributions                | 33,311.92    |
| Distributed Foreign income                 | 14,562.72    |
|                                            | 468,906.70   |
| SMSF Annual Return Rounding                | (0.49)       |
| Taxable Income or Loss                     | 41,253.00    |
| Income Tax on Taxable Income or Loss       | 6,187.95     |
| Less                                       |              |
| Franking Credits                           | 18,878.34    |
| Foreign Credits                            | 691.89       |
|                                            |              |
| CURRENT TAX OR REFUND                      | (13,382.28)  |
| Supervisory Levy                           | 259.00       |
| AMOUNT DUE OR REFUNDABLE                   | (13,123.28)  |

| Investment                                                                   | Units      | Market Price   | Market Value | Average Cost | Accounting Cost | Unrealised<br>Gain/(Loss) | Gain/<br>(Loss)% | Portfolio<br>Weight% |
|------------------------------------------------------------------------------|------------|----------------|--------------|--------------|-----------------|---------------------------|------------------|----------------------|
| Cash/Bank Accounts                                                           |            | 31 712 850000  | 31 712 85    | 31 712 85    | 31 712 85       |                           |                  | 1 28 %               |
| AMP SuperEdge Saver                                                          |            | 269,066.520000 | 269,066.52   | 269,066.52   | 269,066.52      |                           |                  | 10.88 %              |
| Macquarie - Cash Management                                                  |            | 5,548.020000   | 5,548.02     | 5,548.02     | 5,548.02        |                           |                  | 0.22 %               |
| UBank - SMSF Saver                                                           |            | 41.530000      | 41.53        | 41.53        | 41.53           |                           |                  | 0.00 %               |
|                                                                              |            |                | 306,368.92   |              | 306,368.92      |                           |                  | 12.38 %              |
| Managed Investments (Australian)<br>MAQ0464AU Arrowstreet Global Equity Fund | 147,512.49 | 1.047900       | 154,578.34   | 1.05         | 154,876.23      | (297.89)                  | (0.19) %         | 6.25 %               |
| AAP0007AU Ausbil Ausbil MicroCap Fd                                          | 22,152.26  | 3.852451       | 85,340.50    | 3.84         | 85,000.00       | 340.50                    | 0.40 %           | 3.45 %               |
| BAR0814AU BlackRock Adv Aust Equity                                          | 65,650.09  | 1.259040       | 82,656.09    | 1.29         | 85,000.00       | (2,343.91)                | (2.76) %         | 3.34 %               |
| COL0001AU Charter Hall Maxim Proprty<br>Secs Fd                              | 41,732.36  | 0.959900       | 40,058.89    | 1.08         | 45,000.00       | (4,941.11)                | (10.98) %        | 1.62 %               |
| CRM0008AU Cromwell Phoenix Prop Sec<br>Fund                                  | 32,129.09  | 1.104000       | 35,470.51    | 1.40         | 45,000.00       | (9,529.49)                | (21.18) %        | 1.43 %               |
| FID0008AU Fidelity Aust Equities Fd                                          | 2,311.04   | 32.190900      | 74,394.46    | 36.78        | 85,000.00       | (10,605.54)               | (12.48) %        | 3.01 %               |
| HOW0034AU Greencape Broadcap Fund                                            | 53,129.27  | 1.443200       | 76,676.16    | 1.60         | 85,000.00       | (8,323.84)                | (6.79) %         | 3.10 %               |
| MAQ0404AU IFP Global Franchise                                               | 54,731.87  | 2.149100       | 117,624.26   | 2.25         | 123,070.62      | (5,446.36)                | (4.43) %         | 4.75 %               |
| IML0002AU Investors Mutual Australian<br>Share F                             | 26,451.48  | 2.687300       | 71,083.07    | 3.21         | 85,000.00       | (13,916.93)               | (16.37) %        | 2.87 %               |
| MAQ0443AU Macq Australian Shares Fund                                        | 47,887.28  | 1.661900       | 79,583.87    | 1.78         | 85,000.00       | (5,416.13)                | (6.37) %         | 3.22 %               |
| MAQ0454AU Macquarie Aust Small Comps<br>Fund                                 | 33,055.82  | 2.815300       | 93,062.05    | 2.57         | 85,000.00       | 8,062.05                  | 9.48 %           | 3.76 %               |
| MAQ0277AU Macquarie Income Opp Fund                                          | 140,081.68 | 0.906800       | 127,026.07   | 1.02         | 142,800.22      | (15,774.15)               | (11.05) %        | 5.13 %               |
| MGE0001AU Magellan Global Fd                                                 | 40,996.86  | 2.276900       | 93,345.76    | 2.56         | 105,000.00      | (11,654.24)               | (11.10) %        | 3.77 %               |
| PER0049AU Perpetual's Wholesale                                              | 90,153.40  | 1.455550       | 131,222.78   | 1.24         | 111,838.31      | 19,384.47                 | 17.33 %          | 5.30 %               |
| ETL0015AU Pimco Aust Bond Fund -<br>Wholesale                                | 140,255.24 | 0.876600       | 122,947.74   | 1.02         | 143,000.00      | (20,052.26)               | (14.02) %        | 4.97 %               |
| SCH0028AU Schroder Fixed Income Fd                                           | 121,319.68 | 1.017100       | 123,394.24   | 1.12         | 135,642.74      | (12,248.50)               | (9.03) %         | 4.99 %               |

Gary Olsen Superannuation Fund Investment Summary Report

As at 30 June 2022

| As at 30    | As at 30 June 2022                                                       |            |              |              |              |                 |                           |                  |                      |
|-------------|--------------------------------------------------------------------------|------------|--------------|--------------|--------------|-----------------|---------------------------|------------------|----------------------|
| Investment  | ł                                                                        | Units      | Market Price | Market Value | Average Cost | Accounting Cost | Unrealised<br>Gain/(Loss) | Gain/<br>(Loss)% | Portfolio<br>Weight% |
|             | Ws Class                                                                 |            |              |              |              |                 |                           |                  |                      |
| SCH0101AL   | SCH0101AU Schroder Wholesale Aust                                        | 98,029.12  | 1.423500     | 139,544.46   | 1.22         | 120,000.00      | 19,544.46                 | 16.29 %          | 5.64 %               |
| SBC0813AL   | SBC0813AU UBS Australian Bond Fund                                       | 122,967.17 | 0.939500     | 115,527.66   | 1.12         | 137,235.21      | (21,707.55)               | (15.82) %        | 4.67 %               |
|             |                                                                          |            |              | 1,763,536.91 |              | 1,858,463.33    | (94,926.42)               | (5.11) %         | 71.28 %              |
| Shares in   | Shares in Listed Companies (Australian)                                  | u)         |              |              |              |                 |                           |                  |                      |
| PGF.AX      | Pm Capital Global<br>Opportunities Fund Limited -<br>Ordinary Fully Paid | 100,000.00 | 1.520000     | 152,000.00   | 1.18         | 118,400.00      | 33,600.00                 | 28.38 %          | 6.14 %               |
|             |                                                                          |            |              | 152,000.00   |              | 118,400.00      | 33,600.00                 | 28.38 %          | 6.14 %               |
| Units in Li | Units in Listed Unit Trusts (Australian)                                 |            |              |              |              |                 |                           |                  |                      |
| IEU.AX      | Ishares Europe ETF - Chess<br>Depositary Interests 1:1<br>Isheu350       | 1,400.00   | 63.450000    | 88,830.00    | 60.46        | 84,644.00       | 4,186.00                  | 4.95 %           | 3.59 %               |
| WXOZ.AX     | Spdr S&p World Ex Australia<br>Fund                                      | 2,312.00   | 32.770000    | 75,764.24    | 32.38        | 74,869.11       | 895.13                    | 1.20 %           | 3.06 %               |
| VGS.AX      | Vanguard Msci Index<br>International Shares Etf                          | 989.00     | 88.610000    | 87,635.29    | 75.62        | 74,784.84       | 12,850.45                 | 17.18 %          | 3.54 %               |
|             |                                                                          |            |              | 252,229.53   |              | 234,297.95      | 17,931.58                 | 7.65 %           | 10.19 %              |
|             |                                                                          |            |              | 2,474,135.36 |              | 2,517,530.20    | (43,394.84)               | (1.72) %         | 100.00 %             |
|             |                                                                          |            |              |              |              |                 |                           |                  |                      |

|                                                                              |                 |          |           |                    |                     |                   | 1                      | Assessable Income            | Othor                     | Distributed      | -non                   |
|------------------------------------------------------------------------------|-----------------|----------|-----------|--------------------|---------------------|-------------------|------------------------|------------------------------|---------------------------|------------------|------------------------|
| Investment                                                                   | Total<br>Income | Franked  | Unfranked | Interest/<br>Other | Franking<br>Credits | Foreign<br>Income | Foreign<br>Credits * 1 | (Excl. Capital<br>Gains) * 2 | TFN Deductions<br>Credits | Capital<br>Gains | Assessable<br>Payments |
| Bank Accounts                                                                |                 |          |           |                    |                     |                   |                        |                              |                           |                  |                        |
| AMP Notice Account                                                           | 178.65          |          |           | 178.65             | 0.00                | 00.00             | 00.0                   | 178.65                       |                           | 0.00             | 0.00                   |
| AMP SuperEdge Saver                                                          | 1,459.65        |          |           | 1,459.65           | 0.00                | 0.00              | 00.0                   | 1,459.65                     |                           | 0.00             | 0.00                   |
| Macquarie - Cash Management<br>Account                                       | 0.56            |          |           | 0.56               | 0.00                | 0.00              | 0.00                   | 0.56                         |                           | 0.00             | 00.0                   |
| UBank - SMSF Saver                                                           | 0.13            |          |           | 0.13               | 0.00                | 0.00              | 00.0                   | 0.13                         |                           | 0.00             | 00.00                  |
|                                                                              | 1,638.99        |          |           | 1,638.99           | 0.00                | 0.00              | 00.0                   | 1,638.99                     |                           | 0.00             | 0.00                   |
| Managed Investments (Australian)<br>MAQ0464AU Arrowstreet Global Equity Fund | 9,941.84        |          |           | 0.46               | 0.00                | 3,189.84          | 640.95                 | 3,831.25                     | 0.00                      | 6,751.54         | 0.00                   |
| AAP0007AU Ausbil Ausbil MicroCap Fd                                          | 7,027.37        | 0.00     |           |                    | 393.42              | 0.00              | 00.0                   | 393.42                       | 0.00                      | 7,027.37         | 0.00                   |
| BAR0814AU BlackRock Adv Aust Equity Fund                                     | 4,074.92        | 3,529.28 | 326.33    | 43.77              | 1,661.52            | 106.96            | 7.34                   | 5,675.20                     | 0.00                      | 0.00             | 68.58                  |
| COL0001AU Charter Hall Maxim Proprty Secs<br>Ed                              | 1,888.85        | 43.64    | 63.68     | 221.60             | 35.60               | 15.50             | 2.65                   | 382.67                       | 0.00                      | 1,167.80         | 376.63                 |
| CRM0008AU Cromwell Phoenix Prop Sec Fund                                     | 2,801.21        | 480.09   | 27.19     | 498.72             | 245.33              | 127.26            | 00.0                   | 1,378.59                     | 0.00                      | 1,670.64         | (2.69)                 |
| FID0008AU Fidelity Aust Equities Fd                                          | 10,203.43       | 3,388.42 | 246.33    | 8.91               | 1,764.91            | 28.97             | 2.72                   | 5,440.26                     | 0.00 0.00                 | 6,530.80         | 0.00                   |
| HOW0034AU Greencape Broadcap Fund                                            | 9,044.96        | 2,489.01 | 176.62    | 8.61               | 1,506.67            | 90.02             | 14.33                  | 4,285.26                     | 0.00                      | 6,280.70         | 00.0                   |
| MAQ0404AU IFP Global Franchise                                               | 16,441.76       |          |           | 0.57               | 00.00               | 2,762.57          | 277.05                 | 3,040.19                     | 0.00                      | 13,678.62        | 0.00                   |
| IML0002AU Investors Mutual Australian Share<br>F                             | 8,341.14        | 1,901.64 | 366.13    | 125.07             | 1,077.64            | 213.68            | 29.57                  | 3,713.73                     | 0.00                      | 5,393.36         | 341.26                 |
| MAQ0443AU Macq Australian Shares Fund                                        | 10,013.98       | 3,754.50 | 232.53    | 61.07              | 1,767.37            | 38.92             | 1.64                   | 5,856.03                     | 0.00                      | 5,900.72         | 26.24                  |
| MAQ0454AU Macquarie Aust Small Comps<br>Fund                                 | 2,676.21        | 1,259.53 | 183.23    | 843.37             | 904.79              | 175.11            | 39.81                  | 3,405.84                     | 0.00                      | 00.00            | 214.97                 |
| MAQ0277AU Macquarie Income Opp Fund                                          | 1,310.53        |          |           | 421.82             | 00.00               | 888.63            | 0.96                   | 1,311.41                     | 0.00                      | 00.00            | 0.08                   |
| MGE0001AU Magellan Global Fd                                                 | 4,181.68        | 0.00     | 0.00      | 0.00               | 00.00               | 467.23            | 204.05                 | 671.28                       | 0.00 0.00                 | 4,975.42         | (1,260.97)             |
| PER0049AU Perpetual's Wholesale Australian<br>Share Fund                     | 14,143.63       | 5,370.01 | 448.81    | 10.78              | 2,465.09            | 259.35            | 40.33                  | 8,594.37                     | 0.00                      | 8,054.68         | 0.00                   |
| ETL0015AU Pimco Aust Bond Fund -<br>Wholesale                                | 835.14          |          |           |                    | 00.0                | 0.00              | 00.0                   | 0.00                         | 0.00                      | 00.0             | 835.14                 |
| SCH0028AU Schroder Fixed Income Fd Ws                                        | 2,419.65        | 0.00     |           | 13.11              | 0.00                | 16.14             | 00.0                   | 29.25                        | 0.00                      | 0.00             | 2,390.40               |
|                                                                              |                 |          |           |                    |                     |                   |                        |                              |                           |                  |                        |

Gary Olsen Superannuation Fund Investment Income Report

As at 30 June 2022

| Fund        | 1 |
|-------------|---|
| uation      |   |
| Superannua: |   |
| Olsen       |   |
| Gary        |   |

Investment Income Report

As at 30 June 2022

| Investment                                                                      | Total<br>Income | Franked   | Unfranked | Interest/<br>Other | Franking<br>Credits | Foreign<br>Income | As<br>Foreign<br>Credits * 1 | Assessable Income<br>(Excl. Capital<br>Gains) *2 | S    | Other<br>TFN Deductions<br>dits | Distributed<br>Capital<br>Gains | Non-<br>Assessable<br>Payments |
|---------------------------------------------------------------------------------|-----------------|-----------|-----------|--------------------|---------------------|-------------------|------------------------------|--------------------------------------------------|------|---------------------------------|---------------------------------|--------------------------------|
| Class                                                                           |                 |           |           |                    |                     |                   |                              |                                                  |      |                                 |                                 |                                |
| SCH0101AU Schroder Wholesale Aust Equity                                        | 2,767.19        | 5,536.49  | 748.91    | 100.52             | 2,770.28            | 278.22            | 37.05                        | 9,471.47                                         |      | 0.00                            | 13,328.96                       | (17,225.91)                    |
| SBC0813AU UBS Australian Bond Fund                                              | 1,352.63        |           |           | 366.52             | 0.00                | 10.78             | 00.0                         | 377.30                                           |      | 0.00                            | 0.00                            | 975.33                         |
|                                                                                 | 109,466.12      | 27,752.61 | 2,819.76  | 2,724.90           | 14,592.62           | 8,669.18          | 1,298.45                     | 57,857.52                                        | 0.00 | 0.00                            | 80,760.61                       | (13,260.94                     |
| Shares in Listed Companies (Australian)                                         | (               |           |           |                    |                     |                   |                              |                                                  |      |                                 |                                 |                                |
| PGF.AX Pm Capital Global Opportunities<br>Fund Limited - Ordinary Fully<br>Paid | 10,000.00       | 10,000.00 | 0.00      |                    | 4,285.72            |                   |                              | 14,285.72                                        |      | 0.00                            |                                 |                                |
|                                                                                 | 10,000.00       | 10,000.00 | 0.00      |                    | 4,285.72            |                   |                              | 14,285.72                                        |      | 0.00                            |                                 |                                |
| Term Deposits                                                                   |                 |           |           |                    |                     |                   |                              |                                                  |      |                                 |                                 |                                |
| AMP TD 559                                                                      | 1,495.89        |           |           | 1,495.89           | 0.00                | 0.00              | 0.00                         | 1,495.89                                         |      |                                 | 0.00                            | 0.00                           |
| UBank TD 5507                                                                   | 1,050.00        |           |           | 1,050.00           | 0.00                | 0.00              | 00.0                         | 1,050.00                                         |      |                                 | 0.00                            | 0.00                           |
|                                                                                 | 2,545.89        |           |           | 2,545.89           | 0.00                | 0.00              | 0.00                         | 2,545.89                                         |      |                                 | 00.0                            | 0.00                           |
| Units in Listed Unit Trusts (Australian)                                        |                 |           |           |                    |                     |                   |                              |                                                  |      |                                 |                                 |                                |
| IEU.AX Ishares Europe ETF - Chess<br>Depositary Interests 1:1 Isheu350          | 3,125.28        | 0.00      | 0.00      | 0.00               | 0.00                | 3,125.28          | 552.73                       | 3,678.01                                         | 0.00 | 0.00                            | 0.00                            | 0.00                           |
| WXOZ.AX Spdr S&p World Ex Australia<br>Fund                                     | 10,536.47       | 0.00      | 0.00      | 0.17               | 00.00               | 1,379.92          | 255.76                       | 1,635.85                                         | 0.00 | 0.00                            | 9,156.38                        | 0.00                           |
| VGS.AX Vanguard Msci Index<br>International Shares Eff                          | 1,710.80        | 0.00      | 0.00      | 14.48              | 0.00                | 1,388.34          | 219.69                       | 1,622.51                                         | 0.00 | 0.00                            | 494.74                          | (186.76)                       |
|                                                                                 | 15,372.55       | 0.00      | 0.00      | 14.65              | 0.00                | 5,893.54          | 1,028.18                     | 6,936.37                                         | 0.00 | 0.00                            | 9,651.12                        | (186.76)                       |
|                                                                                 | 139,023.55      | 37,752.61 | 2,819.76  | 6,924.43           | 18,878.34           | 14,562.72         | 2,326.63                     | 83,264.49                                        | 0.00 | 0.00                            | 90,411.73                       | (13,447.70                     |

Assessable Income (Excl. Capital Gains) 83,264.49 Net Capital Gain 60,286.24 Total Assessable Income 143,550.73

- Includes foreign credits from foreign capital gains.
   Assessable Income in the SMSF Annual Return will be different as capital gains and losses from disposals of assets have not been included.
  - For a breakdown of Distributed Capital Gains and Non-Assessable Payments refer to Distributions Reconciliation Report.

| Gary Olsen Superannuation Fund<br>Realised Capital Gains Report | rui IIIE reliou ui Juiy 2021 - Ju Julie 2022 |
|-----------------------------------------------------------------|----------------------------------------------|
|-----------------------------------------------------------------|----------------------------------------------|

|                           | rui iiie reiloa ui July 2021 - Ju Julie 2022     | - 20 JUNE 202    | 22                   |          |                             |                       |                      |                      |                  |                             |                |                 |
|---------------------------|--------------------------------------------------|------------------|----------------------|----------|-----------------------------|-----------------------|----------------------|----------------------|------------------|-----------------------------|----------------|-----------------|
| Investment                |                                                  | Accountir        | Accounting Treatment |          |                             |                       |                      |                      | Tax Treatment    | nt                          |                |                 |
| Purchase<br>Contract Date | Disposal<br>Contract Date                        | Units            | Cost                 | Proceeds | Accounting<br>Profit/(Loss) | Adjusted<br>Cost Base | Reduced<br>Cost Base | Indexed<br>Cost Base | Indexed<br>Gains | Discounted<br>Gains (Gross) | Other<br>Gains | Capital<br>Loss |
| Managed Inve              | Managed Investments (Australian)                 |                  |                      |          |                             |                       |                      |                      |                  |                             |                |                 |
| AAP0007AL                 | AAP0007AU1 - Ausbil Ausbil MicroCap Fd           | roCap Fd         |                      |          |                             |                       |                      |                      |                  |                             |                |                 |
|                           |                                                  | 0.00             | 0.00                 | 0.00     | 00.0                        | 0.00                  | 0.00                 | 00.0                 | 00.0             | 7,027.37                    | 0.00           | 00.0            |
|                           |                                                  | 0.00             | 0.00                 | 00.0     | 0.00                        | 0.00                  | 0.00                 | 0.00                 | 0.00             | 7,027.37                    | 0.00           | 0.00            |
| COL0001AL                 | COL0001AU - Charter Hall Maxim Proprty Secs Fd   | m Proprty Secs   | Fd                   |          |                             |                       |                      |                      |                  |                             |                |                 |
|                           |                                                  | 0.00             | 0.00                 | 0.00     | 00.0                        | 0.00                  | 0.00                 | 00.0                 | 00.0             | 1,167.80                    | 0.00           | 00.00           |
|                           |                                                  | 0.00             | 0.00                 | 00.0     | 0.00                        | 0.00                  | 0.00                 | 0.00                 | 0.00             | 1,167.80                    | 0.00           | 0.00            |
| CRM0008AI                 | CRM0008AU - Cromwell Phoenix Prop Sec Fund       | K Prop Sec Fund  | q                    |          |                             |                       |                      |                      |                  |                             |                |                 |
|                           |                                                  | 0.00             | 0.00                 | 0.00     | 00.0                        | 0.00                  | 0.00                 | 0.00                 | 00.00            | 1,670.64                    | 0.00           | 00.00           |
|                           |                                                  | 0.00             | 0.00                 | 0.00     | 0.00                        | 0.00                  | 0.00                 | 0.00                 | 0.00             | 1,670.64                    | 0.00           | 0.00            |
| FID0008AU                 | FID0008AU13 - Fidelity Aust Equities Fd          | lities Fd        |                      |          |                             |                       |                      |                      |                  |                             |                |                 |
|                           |                                                  | 0.00             | 0.00                 | 0.00     | 00.0                        | 0.00                  | 0.00                 | 00.0                 | 0.00             | 6,530.80                    | 0.00           | 0.00            |
|                           |                                                  | 0.00             | 0.00                 | 0.00     | 0.00                        | 0.00                  | 0.00                 | 0.00                 | 0.00             | 6,530.80                    | 0.00           | 0.00            |
| HOW0034A                  | HOW0034AU1 - Greencape Broadcap Fund             | adcap Fund       |                      |          |                             |                       |                      |                      |                  |                             |                |                 |
|                           |                                                  | 0.00             | 0.00                 | 0.00     | 00.0                        | 0.00                  | 0.00                 | 0.00                 | 0.00             | 6,280.70                    | 0.00           | 0.00            |
|                           |                                                  | 0.00             | 0.00                 | 0.00     | 0.00                        | 0.00                  | 0.00                 | 0.00                 | 0.00             | 6,280.70                    | 0.00           | 0.00            |
| IML0002AU                 | IML0002AU6 - Investors Mutual Australian Share F | Australian Share | Ц<br>Ф               |          |                             |                       |                      |                      |                  |                             |                |                 |
| I                         |                                                  | 0.00             | 0.00                 | 0.00     | 0.00                        | 0.00                  | 0.00                 | 0.00                 | 0.00             | 5,393.36                    | 00.0           | 0.00            |
|                           |                                                  | 0.00             | 0.00                 | 0.00     | 0.00                        | 0.00                  | 0.00                 | 00.0                 | 00.00            | 5,393.36                    | 0.00           | 00.00           |
| MAQ0404AI                 | MAQ0404AU - IFP Global Franchise                 | lise             |                      |          |                             |                       |                      |                      |                  |                             |                |                 |
|                           |                                                  | 0.00             | 0.00                 | 0.00     | 0.00                        | 0.00                  | 0.00                 | 0.00                 | 0.00             | 13,678.62                   | 00.0           | 0.00            |
|                           |                                                  |                  |                      |          |                             |                       |                      |                      |                  |                             |                |                 |

| Gary Olsen Superannuation Fund | <b>Realised Capital Gains Report</b> | For The Period 01 July 2021 - 30 June 2022 |
|--------------------------------|--------------------------------------|--------------------------------------------|
|--------------------------------|--------------------------------------|--------------------------------------------|

| For The Pe                | For The Period 01 July 2021 - 30 June 2022              | - 30 June 20      | 22                           |          |                             |                       |                      |                      |                                     |                                   |                |                 |
|---------------------------|---------------------------------------------------------|-------------------|------------------------------|----------|-----------------------------|-----------------------|----------------------|----------------------|-------------------------------------|-----------------------------------|----------------|-----------------|
| Purchase<br>Contract Date | Disposal<br>Contract Date                               | Units             | Accounting Ireatment<br>Cost | Proceeds | Accounting<br>Profit/(Loss) | Adjusted<br>Cost Base | Reduced<br>Cost Base | Indexed<br>Cost Base | Iax Ireatment<br>Indexed<br>Gains G | nt<br>Discounted<br>Gains (Gross) | Other<br>Gains | Capital<br>Loss |
| Managed Inv               | Managed Investments (Australian)                        | (u                |                              |          |                             |                       |                      |                      |                                     |                                   |                |                 |
|                           |                                                         | 0.00              | 0.00                         | 0.00     | 0.00                        | 0.00                  | 0.00                 | 0.00                 | 0.00                                | 13,678.62                         | 0.00           | 00.0            |
| MAQ0443,                  | MAQ0443AU2 - Macq Australian Shares Fund                | n Shares Fund     |                              |          |                             |                       |                      |                      |                                     |                                   |                |                 |
|                           |                                                         | 0.00              | 0.00                         | 0.00     | 0.00                        | 0.00                  | 0.00                 | 0.00                 | 0.00                                | 5,867.08                          | 33.64          | 0.00            |
|                           |                                                         | 0.00              | 0.00                         | 0.00     | 0.00                        | 0.00                  | 0.00                 | 0.00                 | 00.0                                | 5,867.08                          | 33.64          | 0.00            |
| MAQ0464,                  | MAQ0464AU - Arrowstreet Global Equity Fund              | oal Equity Fund   |                              |          |                             |                       |                      |                      |                                     |                                   |                |                 |
|                           |                                                         | 0.00              | 0.00                         | 0.00     | 00.0                        | 0.00                  | 0.00                 | 0.00                 | 0.00                                | 6,749.92                          | 1.62           | 00.00           |
|                           |                                                         | 0.00              | 0.00                         | 0.00     | 0.00                        | 0.00                  | 0.00                 | 00.0                 | 00.0                                | 6,749.92                          | 1.62           | 0.00            |
| MGE0001/                  | MGE0001AU2 - Magellan Global Fd                         | al Fd             |                              |          |                             |                       |                      |                      |                                     |                                   |                |                 |
|                           |                                                         | 0.00              | 0.00                         | 0.00     | 0.00                        | 0.00                  | 0.00                 | 0.00                 | 0.00                                | 4,975.42                          | 0.00           | 00.00           |
|                           |                                                         | 0.00              | 0.00                         | 0.00     | 0.00                        | 0.00                  | 0.00                 | 0.00                 | 00.0                                | 4,975.42                          | 0.00           | 0.00            |
| PER00494                  | PER0049AU - Perpetual's Wholesale Australian Share Fund | esale Australian  | Share Fund                   |          |                             |                       |                      |                      |                                     |                                   |                |                 |
|                           |                                                         | 0.00              | 0.00                         | 0.00     | 0.00                        | 0.00                  | 0.00                 | 0.00                 | 0.00                                | 8,054.68                          | 0.00           | 00.00           |
|                           |                                                         | 0.00              | 0.00                         | 0.00     | 0.00                        | 0.00                  | 0.00                 | 0.00                 | 0.00                                | 8,054.68                          | 0.00           | 0.00            |
| SCH0101/                  | SCH0101AU - Schroder Wholesale Aust Equity Fund         | sale Aust Equity  | Fund                         |          |                             |                       |                      |                      |                                     |                                   |                |                 |
|                           |                                                         | 0.00              | 0.00                         | 00.0     | 0.00                        | 0.00                  | 00.0                 | 0.00                 | 0.00                                | 13,328.96                         | 00.0           | 0.00            |
|                           |                                                         | 0.00              | 0.00                         | 00.0     | 00.0                        | 0.00                  | 0.00                 | 0.00                 | 0.00                                | 13,328.96                         | 0.00           | 00.0            |
|                           |                                                         | 0.00              | 0.00                         | 0.00     | 0.00                        | 0.00                  | 0.00                 | 0.00                 | 0.00                                | 80,725.35                         | 35.26          | 00.0            |
| Units in List             | Units in Listed Unit Trusts (Australian)                | ralian)           |                              |          |                             |                       |                      |                      |                                     |                                   |                |                 |
| VGS.AX1                   | VGS.AX1 - Vanguard Msci Index International Shares Eff  | x International S | hares Etf                    |          |                             |                       |                      |                      |                                     |                                   |                |                 |
|                           |                                                         | 0.00              | 0.00                         | 0.00     | 0.00                        | 0.00                  | 0.00                 | 0.00                 | 0.00                                | 494.74                            | 0.00           | 00.00           |
|                           |                                                         |                   |                              |          |                             |                       |                      |                      |                                     |                                   |                |                 |

# Gary Olsen Superannuation Fund Realised Capital Gains Report For The Period 01 July 2021 - 30 June 2022

| Investment                |                                                  | Accounti       | Accounting Treatment |          |                             |                       |                      |                      | Tax Treatment    | int                         |                |                 |
|---------------------------|--------------------------------------------------|----------------|----------------------|----------|-----------------------------|-----------------------|----------------------|----------------------|------------------|-----------------------------|----------------|-----------------|
| Purchase<br>Contract Date | Purchase Disposal<br>Contract Date Contract Date | Units          | Cost                 | Proceeds | Accounting<br>Profit/(Loss) | Adjusted<br>Cost Base | Reduced<br>Cost Base | Indexed<br>Cost Base | Indexed<br>Gains | Discounted<br>Gains (Gross) | Other<br>Gains | Capital<br>Loss |
| Units in Liste            | Units in Listed Unit Trusts (Australian)         | alian)         |                      |          |                             |                       |                      |                      |                  |                             |                |                 |
|                           |                                                  | 0.00           | 0.00                 | 0.00     | 0.00                        | 0.00                  | 0.00                 | 0.00                 | 00.00            | 494.74                      | 0.00           | 0.00            |
| WXOZ.AX                   | WXOZ.AX - Spdr S&p World Ex Australia Fund       | Australia Fund |                      |          |                             |                       |                      |                      |                  |                             |                |                 |
|                           |                                                  | 0.00           | 00.0                 | 0.00     | 00.0                        | 0.00                  | 0.00                 | 0.00                 | 0.00             | 9,156.38                    | 0.00           | 0.00            |
|                           |                                                  | 0.00           | 00.0                 | 0.00     | 00.0                        | 0.00                  | 0.00                 | 0.00                 | 0.00             | 9,156.38                    | 0.00           | 0.00            |
|                           |                                                  | 0.00           | 0.00                 | 0.00     | 00.00                       | 0.00                  | 0.00                 | 0.00                 | 0.00             | 9,651.12                    | 0.00           | 0.00            |
|                           |                                                  | 0.00           | 0.00                 | 0.00     | 0.00                        | 0.00                  | 0.00                 | 0.00                 | 0.00             | 90,376.47                   | 35.26          | 0.00            |
|                           |                                                  |                |                      |          |                             |                       |                      |                      |                  |                             |                |                 |

|                                  | <b>Detailed Report</b> |
|----------------------------------|------------------------|
| <b>Olsen Superannuation Fund</b> | sed Capital Gains - D  |
| Gary Olser                       | Unrealised             |

As at 30 June 2022

| Investment Contra | Contract Date                                  | Units              | Cost       | Tax Deferred<br>/Depreciation | CGT Cost Base | Market Value | Projected Profit<br>/(Loss) | Taxable Profit<br>Indexation | Taxable Profit<br>Discounted | Taxable Profit<br>Notional |
|-------------------|------------------------------------------------|--------------------|------------|-------------------------------|---------------|--------------|-----------------------------|------------------------------|------------------------------|----------------------------|
| Managed Inve      | Managed Investments (Australian)               |                    |            |                               |               |              |                             |                              |                              |                            |
| AAP0007A          | AAP0007AU1 - Ausbil Ausbil MicroCap Fd         | croCap Fd          |            |                               |               |              |                             |                              |                              |                            |
|                   | 27/11/2019                                     | 22,152.26          | 85,000.00  | 81.86                         | 84,918.14     | 85,340.5024  | 422.36                      | 00.0                         | 281.57                       | 0.00                       |
|                   |                                                | 22,152.26          | 85,000.00  | 81.86                         | 84,918.14     | 85,340.5024  | 422.36                      | 0.00                         | 281.57                       | 0.00                       |
| BAR0814A          | BAR0814AU - BlackRock Adv Aust Equity Fund     | wst Equity Fund    |            |                               |               |              |                             |                              |                              |                            |
|                   | 27/11/2019                                     | 65,650.09          | 85,000.00  | (61.24)                       | 85,061.24     | 82,656.0893  | (2,405.15)                  | 0.00                         | 00.00                        | 0.00                       |
|                   |                                                | 65,650.09          | 85,000.00  | (61.24)                       | 85,061.24     | 82,656.0893  | (2,405.15)                  | 0.00                         | 0.00                         | 0.00                       |
| COL0001A          | COL0001AU - Charter Hall Maxim Proprty Secs Fd | im Proprty Secs Fd |            |                               |               |              |                             |                              |                              |                            |
|                   | 28/11/2019                                     | 41,732.36          | 45,000.00  | 901.07                        | 44,098.93     | 40,058.8890  | (4,040.04)                  | 00.0                         | 0.00                         | 0.00                       |
|                   |                                                | 41,732.36          | 45,000.00  | 901.07                        | 44,098.93     | 40,058.8890  | (4,040.04)                  | 0.00                         | 0.00                         | 0.00                       |
| CRM0008A          | CRM0008AU - Cromwell Phoenix Prop Sec Fund     | ix Prop Sec Fund   |            |                               |               |              |                             |                              |                              |                            |
|                   | 28/11/2019                                     | 32,129.09          | 45,000.00  | 875.14                        | 44,124.86     | 35,470.5126  | (8,654.35)                  | 00.00                        | 0.00                         | 0.00                       |
|                   |                                                | 32,129.09          | 45,000.00  | 875.14                        | 44,124.86     | 35,470.5126  | (8,654.35)                  | 0.00                         | 0.00                         | 0.00                       |
| ETL0015AL         | ETL0015AU - Pimco Aust Bond Fund - Wholesale   | Fund - Wholesale   |            |                               |               |              |                             |                              |                              |                            |
|                   | 19/01/2015                                     | 48,309.18          | 50,000.00  | 893.31                        | 49,106.69     | 42,347.8260  | (6,758.86)                  | 0.00                         | 0.00                         | 0.00                       |
|                   | 01/12/2015                                     | 14,776.87          | 15,000.00  | 273.25                        | 14,726.75     | 12,953.4036  | (1,773.35)                  | 0.00                         | 0.00                         | 0.00                       |
|                   | 27/09/2016                                     | 9,871.67           | 10,000.00  | 182.54                        | 9,817.46      | 8,653.5044   | (1,163.95)                  | 00.00                        | 0.00                         | 0.00                       |
|                   | 28/09/2016                                     | 9,875.57           | 10,000.00  | 182.61                        | 9,817.39      | 8,656.9227   | (1,160.46)                  | 00.00                        | 0.00                         | 0.00                       |
|                   | 04/10/2016                                     | 24,858.31          | 25,000.00  | 459.67                        | 24,540.33     | 21,790.7924  | (2,749.54)                  | 00.00                        | 0.00                         | 0.00                       |
|                   | 12/09/2019                                     | 32,563.65          | 33,000.00  | 596.65                        | 32,403.35     | 28,545.2930  | (3,858.06)                  | 00.0                         | 0.00                         | 0.00                       |
|                   |                                                | 140,255.24         | 143,000.00 | 2,588.03                      | 140,411.97    | 122,947.7421 | (17,464.22)                 | 0.00                         | 0.00                         | 0.00                       |
| FID0008AU         | FID0008AU13 - Fidelity Aust Equities Fd        | uities Fd          |            |                               |               |              |                             |                              |                              |                            |

|                                | <b>Detailed Report</b>     |
|--------------------------------|----------------------------|
| Gary Olsen Superannuation Fund | Unrealised Capital Gains - |

As at 30 June 2022

| Investment   | Contract Date                                    | Units              | Cost      | Tax Deferred<br>/Depreciation | CGT Cost Base | Market Value | Projected Profit<br>/(Loss) | Taxable Profit<br>Indexation | Taxable Profit<br>Discounted | Taxable Profit<br>Notional |
|--------------|--------------------------------------------------|--------------------|-----------|-------------------------------|---------------|--------------|-----------------------------|------------------------------|------------------------------|----------------------------|
| Managed Inve | Managed Investments (Australian)                 | _                  |           |                               |               |              |                             |                              |                              |                            |
| FID0008AI    | FID0008AU13 - Fidelity Aust Equities Fd          | lities Fd          |           |                               |               |              |                             |                              |                              |                            |
|              | 15/10/2019                                       | 550.44             | 20,000.00 | 19.86                         | 19,980.14     | 17,719.1590  | (2,260.98)                  | 0.00                         | 0.00                         | 0.00                       |
|              | 16/10/2019                                       | 137.61             | 5,000.00  | 4.96                          | 4,995.04      | 4,429.7897   | (565.25)                    | 0.00                         | 0.00                         | 0.00                       |
|              | 14/11/2019                                       | 1,622.99           | 60,000.00 | 58.56                         | 59,941.44     | 52,245.5088  | (7,695.94)                  | 0.00                         | 0.00                         | 0.00                       |
|              |                                                  | 2,311.04           | 85,000.00 | 83.38                         | 84,916.62     | 74,394.4575  | (10,522.17)                 | 0.00                         | 0.00                         | 0.00                       |
| HOW0034,     | HOW0034AU1 - Greencape Broadcap Fund             | adcap Fund         |           |                               |               |              |                             |                              |                              |                            |
|              | 28/10/2019                                       | 15,924.58          | 25,000.00 | 20.56                         | 24,979.44     | 22,982.3556  | (1,997.08)                  | 0.00                         | 0.00                         | 0.00                       |
|              | 22/11/2019                                       | 37,204.69          | 60,000.00 | 48.05                         | 59,951.95     | 53,693.8054  | (6,258.15)                  | 0.00                         | 0.00                         | 0.00                       |
|              |                                                  | 53,129.27          | 85,000.00 | 68.61                         | 84,931.39     | 76,676.1610  | (8,255.23)                  | 0.00                         | 0.00                         | 0.00                       |
| IML0002A     | IML0002AU6 - Investors Mutual Australian Share F | Australian Share F |           |                               |               |              |                             |                              |                              |                            |
|              | 07/11/2019                                       | 15,575.84          | 50,000.00 | (429.66)                      | 50,429.66     | 41,856.9516  | (8,572.71)                  | 0.00                         | 0.00                         | 0.00                       |
|              | 22/11/2019                                       | 10,875.64          | 35,000.00 | (300.00)                      | 35,300.00     | 29,226.1203  | (6,073.88)                  | 0.00                         | 0.00                         | 0.00                       |
|              |                                                  | 26,451.48          | 85,000.00 | (729.66)                      | 85,729.66     | 71,083.0719  | (14,646.59)                 | 0.00                         | 0.00                         | 0.00                       |
| MAQ0277/     | MAQ0277AU - Macquarie Income Opp Fund            | e Opp Fund         |           |                               |               |              |                             |                              |                              |                            |
|              | 06/03/2015                                       | 19,548.43          | 20,000.00 | 20.76                         | 19,979.24     | 17,726.5163  | (2,252.72)                  | 0.00                         | 0.00                         | 0.00                       |
|              | 31/08/2016                                       | 160.01             | 163.58    | 0.17                          | 163.41        | 145.0971     | (18.31)                     | 0.00                         | 0.00                         | 0.00                       |
|              | 27/09/2016                                       | 19,542.70          | 20,000.00 | 20.76                         | 19,979.24     | 17,721.3204  | (2,257.92)                  | 0.00                         | 0.00                         | 0.00                       |
|              | 30/09/2016                                       | 208.38             | 212.84    | 0.22                          | 212.62        | 188.9590     | (23.66)                     | 0.00                         | 0.00                         | 0.00                       |
|              | 04/10/2016                                       | 24,423.60          | 25,000.00 | 25.94                         | 24,974.06     | 22,147.3205  | (2,826.74)                  | 0.00                         | 0.00                         | 0.00                       |
|              | 31/10/2016                                       | 214.74             | 219.53    | 0.23                          | 219.30        | 194.7262     | (24.58)                     | 0.00                         | 0.00                         | 0.00                       |
|              | 30/11/2016                                       | 216.71             | 219.96    | 0.23                          | 219.73        | 196.5126     | (23.22)                     | 0.00                         | 0.00                         | 0.00                       |
|              | 31/12/2016                                       | 162.23             | 165.30    | 0.17                          | 165.13        | 147.1102     | (18.02)                     | 0.00                         | 0.00                         | 0.00                       |
|              |                                                  |                    |           |                               |               |              |                             |                              |                              |                            |

| As at 30 June 2022 | le 2022                               |           |           | -                             |               |              |                             |                              |                              |                            |
|--------------------|---------------------------------------|-----------|-----------|-------------------------------|---------------|--------------|-----------------------------|------------------------------|------------------------------|----------------------------|
| Investment         | Contract Date                         | Units     | Cost      | Tax Deferred<br>/Depreciation | CGT Cost Base | Market Value | Projected Profit<br>/(Loss) | Taxable Profit<br>Indexation | Taxable Profit<br>Discounted | Taxable Profit<br>Notional |
| Managed Inve       | Managed Investments (Australian)      |           |           |                               |               |              |                             |                              |                              |                            |
| MAQ0277,           | MAQ0277AU - Macquarie Income Opp Fund | Dpp Fund  |           |                               |               |              |                             |                              |                              |                            |
|                    | 31/01/2017                            | 161.72    | 165.54    | 0.17                          | 165.37        | 146.6477     | (18.72)                     | 0.00                         | 0.00                         | 0.00                       |
|                    | 28/02/2017                            | 161.61    | 165.78    | 0.17                          | 165.61        | 146.5479     | (19.06)                     | 0.00                         | 0.00                         | 0.00                       |
|                    | 31/03/2017                            | 161.39    | 166.02    | 0.17                          | 165.85        | 146.3485     | (19.50)                     | 0.00                         | 0.00                         | 0.00                       |
|                    | 30/04/2017                            | 322.89    | 332.54    | 0.34                          | 332.20        | 292.7967     | (39.40)                     | 0.00                         | 0.00                         | 0.00                       |
|                    | 31/05/2017                            | 323.07    | 333.51    | 0.34                          | 333.17        | 292.9599     | (40.21)                     | 0.00                         | 0.00                         | 0.00                       |
|                    | 30/06/2017                            | 1,981.90  | 2,016.98  | 2.11                          | 2,014.87      | 1,797.1869   | (217.69)                    | 0.00                         | 0.00                         | 0.00                       |
|                    | 30/06/2017                            | 45,885.96 | 46,629.31 | 1.04                          | 46,628.27     | 41,609.3885  | (5,018.88)                  | 0.00                         | 0.00                         | 0.00                       |
|                    | 31/07/2017                            | 222.46    | 226.95    | 0.01                          | 226.94        | 201.7267     | (25.22)                     | 0.00                         | 0.00                         | 0.00                       |
|                    | 31/08/2017                            | 223.44    | 227.39    | 0.01                          | 227.38        | 202.6154     | (24.77)                     | 0.00                         | 0.00                         | 0.00                       |
|                    | 30/09/2017                            | 223.50    | 227.84    | 0.01                          | 227.83        | 202.6698     | (25.17)                     | 0.00                         | 0.00                         | 0.00                       |
|                    | 31/10/2017                            | 223.15    | 228.28    | 0.01                          | 228.27        | 202.3524     | (25.92)                     | 0.00                         | 0.00                         | 0.00                       |
|                    | 30/11/2017                            | 223.67    | 228.73    | 0.01                          | 228.72        | 202.8240     | (25.90)                     | 0.00                         | 0.00                         | 0.00                       |
|                    | 31/12/2017                            | 223.90    | 229.18    | 0.01                          | 229.17        | 203.0325     | (26.14)                     | 0.00                         | 0.00                         | 0.00                       |
|                    | 31/01/2018                            | 167.64    | 172.12    | 0.00                          | 172.12        | 152.0160     | (20.10)                     | 0.00                         | 0.00                         | 0.00                       |
|                    | 28/02/2018                            | 168.53    | 172.47    | 0.00                          | 172.47        | 152.8230     | (19.64)                     | 0.00                         | 0.00                         | 0.00                       |
|                    | 31/03/2018                            | 112.70    | 115.15    | 0.00                          | 115.15        | 102.1964     | (12.95)                     | 0.00                         | 0.00                         | 0.00                       |
|                    | 30/04/2018                            | 225.98    | 230.52    | 0.01                          | 230.51        | 204.9187     | (25.60)                     | 0.00                         | 0.00                         | 0.00                       |
|                    | 31/05/2018                            | 283.78    | 288.72    | 0.01                          | 288.71        | 257.3317     | (31.38)                     | 0.00                         | 0.00                         | 0.00                       |
|                    | 30/06/2018                            | 1,067.41  | 1,075.31  | 0.02                          | 1,075.29      | 967.9274     | (107.36)                    | 0.00                         | 0.00                         | 0.00                       |
|                    | 31/07/2018                            | 231.55    | 233.68    | 0.01                          | 233.67        | 209.9695     | (23.71)                     | 0.00                         | 0.00                         | 0.00                       |
|                    | 31/08/2018                            | 231.89    | 234.14    | 0.01                          | 234.13        | 210.2779     | (23.86)                     | 0.00                         | 0.00                         | 0.00                       |
|                    | 30/09/2018                            | 174.28    | 175.95    | 0.00                          | 175.95        | 158.0371     | (17.91)                     | 0.00                         | 0.00                         | 00.00                      |

| As at 30 June 2022 | e 2022                                       |                    |            |                               |               |              |                             |                              |                              |                            |
|--------------------|----------------------------------------------|--------------------|------------|-------------------------------|---------------|--------------|-----------------------------|------------------------------|------------------------------|----------------------------|
| Investment         | Contract Date                                | Units              | Cost       | Tax Deferred<br>/Depreciation | CGT Cost Base | Market Value | Projected Profit<br>/(Loss) | Taxable Profit<br>Indexation | Taxable Profit<br>Discounted | Taxable Profit<br>Notional |
| Managed Inve       | Managed Investments (Australian)             |                    |            |                               |               |              |                             |                              |                              |                            |
| MAQ0277A           | MAQ0277AU - Macquarie Income Opp Fund        | ₁e Opp Fund        |            |                               |               |              |                             |                              |                              |                            |
|                    | 31/10/2018                                   | 174.99             | 176.21     | 0.00                          | 176.21        | 158.6809     | (17.53)                     | 0.00                         | 0.00                         | 0.00                       |
|                    | 30/11/2018                                   | 175.85             | 176.48     | 0.00                          | 176.48        | 159.4608     | (17.02)                     | 0.00                         | 0.00                         | 0.00                       |
|                    | 31/12/2018                                   | 175.97             | 176.74     | 0.00                          | 176.74        | 159.5696     | (17.17)                     | 0.00                         | 0.00                         | 0.00                       |
|                    | 31/01/2019                                   | 116.77             | 118.00     | 0.00                          | 118.00        | 105.8870     | (12.11)                     | 0.00                         | 0.00                         | 0.00                       |
|                    | 28/02/2019                                   | 116.47             | 118.12     | 0.00                          | 118.12        | 105.6150     | (12.50)                     | 0.00                         | 0.00                         | 0.00                       |
|                    | 31/03/2019                                   | 173.94             | 177.35     | 0.00                          | 177.35        | 157.7288     | (19.62)                     | 0.00                         | 0.00                         | 0.00                       |
|                    | 12/09/2019                                   | 21,668.47          | 22,000.00  | 0.49                          | 21,999.51     | 19,648.9686  | (2,350.54)                  | 00.00                        | 0.00                         | 0.00                       |
|                    |                                              | 140,081.68         | 142,800.22 | 73.44                         | 142,726.79    | 127,026.0676 | (15,700.75)                 | 0.00                         | 0.00                         | 0.00                       |
| MAQ0404A           | MAQ0404AU - IFP Global Franchise             | chise              |            |                               |               |              |                             |                              |                              |                            |
|                    | 10/07/2015                                   | 8,773.85           | 20,000.00  | 0.00                          | 20,000.00     | 18,855.8810  | (1,144.12)                  | 0.00                         | 0.00                         | 0.00                       |
|                    | 16/07/2015                                   | 4,317.42           | 10,000.00  | 0.00                          | 10,000.00     | 9,278.5673   | (721.43)                    | 0.00                         | 0.00                         | 0.00                       |
|                    | 30/11/2015                                   | 6,480.32           | 15,000.00  | 0.00                          | 15,000.00     | 13,926.8557  | (1,073.14)                  | 0.00                         | 0.00                         | 0.00                       |
|                    | 30/06/2017                                   | 2,833.13           | 6,307.39   | 0.00                          | 6,307.39      | 6,088.6797   | (218.71)                    | 0.00                         | 0.00                         | 0.00                       |
|                    | 30/06/2017                                   | 27,469.71          | 61,040.44  | 0.00                          | 61,040.44     | 59,035.1538  | (2,005.29)                  | 0.00                         | 0.00                         | 0.00                       |
|                    | 30/06/2018                                   | 4,857.44           | 10,722.79  | 0.00                          | 10,722.79     | 10,439.1243  | (283.67)                    | 0.00                         | 0.00                         | 0.00                       |
|                    |                                              | 54,731.87          | 123,070.62 | 0.00                          | 123,070.62    | 117,624.2618 | (5,446.36)                  | 0.00                         | 0.00                         | 0.00                       |
| MAQ0443A           | MAQ0443AU2 - Macq Australian Shares Fund     | n Shares Fund      |            |                               |               |              |                             |                              |                              |                            |
|                    | 21/10/2019                                   | 14,202.12          | 25,000.00  | 51.68                         | 24,948.32     | 23,602.5032  | (1,345.82)                  | 0.00                         | 0.00                         | 0.00                       |
|                    | 22/11/2019                                   | 33,685.16          | 60,000.00  | 122.58                        | 59,877.42     | 55,981.3674  | (3,896.05)                  | 0.00                         | 0.00                         | 0.00                       |
|                    |                                              | 47,887.28          | 85,000.00  | 174.26                        | 84,825.74     | 79,583.8706  | (5,241.87)                  | 0.00                         | 0.00                         | 0.00                       |
| MAQ0454A           | MAQ0454AU1 - Macquarie Aust Small Comps Fund | t Small Comps Fund | q          |                               |               |              |                             |                              |                              |                            |

| As at 30 June 2022 | le 2022                                                 |                     |            |                               |               |              |                             |                              |                              |                            |
|--------------------|---------------------------------------------------------|---------------------|------------|-------------------------------|---------------|--------------|-----------------------------|------------------------------|------------------------------|----------------------------|
| Investment         | Contract Date                                           | Units               | Cost       | Tax Deferred<br>/Depreciation | CGT Cost Base | Market Value | Projected Profit<br>/(Loss) | Taxable Profit<br>Indexation | Taxable Profit<br>Discounted | Taxable Profit<br>Notional |
| Managed Inve       | Managed Investments (Australian)                        |                     |            |                               |               |              |                             |                              |                              |                            |
| MAQ0454/           | MAQ0454AU1 - Macquarie Aust Small Comps Fund            | Small Comps Func    | 7          |                               |               |              |                             |                              |                              |                            |
|                    | 21/10/2019                                              | 9,704.97            | 25,000.00  | 284.27                        | 24,715.73     | 27,322.4020  | 2,606.68                    | 0.00                         | 1,737.78                     | 0.00                       |
|                    | 22/11/2019                                              | 23,350.85           | 60,000.00  | 683.99                        | 59,316.01     | 65,739.6480  | 6,423.63                    | 0.00                         | 4,282.43                     | 0.00                       |
|                    |                                                         | 33,055.82           | 85,000.00  | 968.26                        | 84,031.74     | 93,062.0500  | 9,030.31                    | 0.00                         | 6,020.21                     | 0.00                       |
| MAQ0464/           | MAQ0464AU - Arrowstreet Global Equity Fund              | al Equity Fund      |            |                               |               |              |                             |                              |                              |                            |
|                    | 22/01/2015                                              | 45,065.34           | 50,000.00  | 0.00                          | 50,000.00     | 47,223.9698  | (2,776.03)                  | 0.00                         | 0.00                         | 0.00                       |
|                    | 10/07/2015                                              | 19,623.23           | 20,000.00  | 0.00                          | 20,000.00     | 20,563.1827  | 563.18                      | 0.00                         | 375.46                       | 0.00                       |
|                    | 16/07/2015                                              | 19,344.23           | 20,000.00  | 0.00                          | 20,000.00     | 20,270.8186  | 270.82                      | 0.00                         | 180.55                       | 0.00                       |
|                    | 30/11/2015                                              | 14,935.78           | 15,000.00  | 0.00                          | 15,000.00     | 15,651.2039  | 651.20                      | 0.00                         | 434.14                       | 0.00                       |
|                    | 31/12/2016                                              | 221.40              | 224.23     | 0.00                          | 224.23        | 232.0051     | 7.78                        | 0.00                         | 5.18                         | 0.00                       |
|                    | 30/06/2017                                              | 2,868.02            | 2,820.41   | 0.00                          | 2,820.41      | 3,005.3982   | 184.99                      | 0.00                         | 123.33                       | 0.00                       |
|                    | 30/06/2017                                              | 9,952.79            | 9,800.51   | 0.00                          | 9,800.51      | 10,429.5286  | 629.02                      | 0.00                         | 419.35                       | 0.00                       |
|                    | 31/12/2017                                              | 192.25              | 207.02     | 0.00                          | 207.02        | 201.4588     | (5.56)                      | 0.00                         | 0.00                         | 0.00                       |
|                    | 30/06/2018                                              | 11,033.00           | 11,435.70  | 0.00                          | 11,435.70     | 11,561.4807  | 125.78                      | 0.00                         | 83.85                        | 0.00                       |
|                    | 10/07/2018                                              | 23,891.44           | 25,000.00  | 0.00                          | 25,000.00     | 25,035.8400  | 35.84                       | 0.00                         | 23.89                        | 0.00                       |
|                    | 31/12/2018                                              | 385.01              | 388.36     | 00.00                         | 388.36        | 403.4520     | 15.09                       | 0.00                         | 10.06                        | 0.00                       |
|                    |                                                         | 147,512.49          | 154,876.23 | 0.00                          | 154,876.23    | 154,578.3384 | (297.89)                    | 0.00                         | 1,655.80                     | 0.00                       |
| MGE0001/           | MGE0001AU2 - Magellan Global Fd                         | l Fd                |            |                               |               |              |                             |                              |                              |                            |
|                    | 30/09/2019                                              | 9,882.99            | 25,000.00  | (1,958.09)                    | 26,958.09     | 22,502.5697  | (4,455.52)                  | 0.00                         | 0.00                         | 0.00                       |
|                    | 14/11/2019                                              | 31,113.88           | 80,000.00  | (6,164.51)                    | 86,164.51     | 70,843.1861  | (15,321.32)                 | 0.00                         | 0.00                         | 0.00                       |
|                    |                                                         | 40,996.86           | 105,000.00 | (8,122.60)                    | 113,122.60    | 93,345.7558  | (19,776.84)                 | 0.00                         | 0.00                         | 0.00                       |
| PER0049A           | PER0049AU - Perpetual's Wholesale Australian Share Fund | ssale Australian Sh | are Fund   |                               |               |              |                             |                              |                              |                            |

| As at 30 June 2022 | ne 2022                                                 |                     |            |                               |               |              |                             |                              |                              |                            |
|--------------------|---------------------------------------------------------|---------------------|------------|-------------------------------|---------------|--------------|-----------------------------|------------------------------|------------------------------|----------------------------|
| Investment         | Contract Date                                           | Units               | Cost       | Tax Deferred<br>/Depreciation | CGT Cost Base | Market Value | Projected Profit<br>/(Loss) | Taxable Profit<br>Indexation | Taxable Profit<br>Discounted | Taxable Profit<br>Notional |
| Managed Inve       | Managed Investments (Australian)                        |                     |            |                               |               |              |                             |                              |                              |                            |
| PER0049/           | PER0049AU - Perpetual's Wholesale Australian Share Fund | esale Australian Sh | are Fund   |                               |               |              |                             |                              |                              |                            |
|                    | 30/06/2017                                              | 82,635.68           | 101,838.31 | 0.00                          | 101,838.31    | 120,280.3669 | 18,442.05                   | 0.00                         | 12,294.70                    | 0.00                       |
|                    | 09/07/2018                                              | 7,517.72            | 10,000.00  | 0.00                          | 10,000.00     | 10,942.4130  | 942.41                      | 0.00                         | 628.28                       | 0.00                       |
|                    |                                                         | 90,153.40           | 111,838.31 | 0.00                          | 111,838.31    | 131,222.7799 | 19,384.46                   | 0.00                         | 12,922.98                    | 0.00                       |
| SBC0813/           | SBC0813AU - UBS Australian Bond Fund                    | ond Fund            |            |                               |               |              |                             |                              |                              |                            |
|                    | 09/11/2015                                              | 45,081.60           | 50,000.00  | 357.57                        | 49,642.43     | 42,354.1613  | (7,288.27)                  | 0.00                         | 0.00                         | 0.00                       |
|                    | 30/11/2015                                              | 13,483.15           | 15,000.00  | 106.94                        | 14,893.06     | 12,667.4157  | (2,225.64)                  | 0.00                         | 0.00                         | 0.00                       |
|                    | 01/01/2016                                              | 396.78              | 439.24     | 3.15                          | 436.09        | 372.7786     | (63.31)                     | 0.00                         | 0.00                         | 0.00                       |
|                    | 01/04/2016                                              | 633.49              | 707.54     | 5.02                          | 702.52        | 595.1601     | (107.36)                    | 0.00                         | 0.00                         | 0.00                       |
|                    | 30/06/2016                                              | 1,663.28            | 1,858.55   | 13.19                         | 1,845.36      | 1,562.6525   | (282.70)                    | 0.00                         | 0.00                         | 0.00                       |
|                    | 28/09/2016                                              | 17,757.26           | 20,000.00  | 140.84                        | 19,859.16     | 16,682.9439  | (3,176.21)                  | 0.00                         | 0.00                         | 0.00                       |
|                    | 29/09/2016                                              | 492.79              | 553.11     | 3.91                          | 549.20        | 462.9781     | (86.22)                     | 0.00                         | 0.00                         | 0.00                       |
|                    | 04/10/2016                                              | 22,405.45           | 25,000.00  | 177.71                        | 24,822.29     | 21,049.9193  | (3,772.37)                  | 0.00                         | 0.00                         | 0.00                       |
|                    | 01/01/2017                                              | 658.36              | 713.40     | 5.22                          | 708.18        | 618.5302     | (89.65)                     | 0.00                         | 0.00                         | 0.00                       |
|                    | 01/04/2017                                              | 657.70              | 718.01     | 5.22                          | 712.79        | 617.9082     | (94.89)                     | 0.00                         | 0.00                         | 0.00                       |
|                    | 30/06/2017                                              | 2,009.06            | 2,175.81   | 15.94                         | 2,159.87      | 1,887.5100   | (272.36)                    | 0.00                         | 0.00                         | 0.00                       |
|                    | 01/10/2017                                              | 684.76              | 736.67     | 5.43                          | 731.24        | 643.3367     | (87.90)                     | 0.00                         | 0.00                         | 0.00                       |
|                    | 05/01/2018                                              | 683.00              | 741.47     | 5.42                          | 736.05        | 641.6832     | (94.37)                     | 0.00                         | 0.00                         | 0.00                       |
|                    | 06/04/2018                                              | 685.51              | 746.25     | 5.44                          | 740.81        | 644.0404     | (96.77)                     | 0.00                         | 0.00                         | 0.00                       |
|                    | 30/06/2018                                              | 1,429.46            | 1,547.25   | 11.34                         | 1,535.91      | 1,342.9795   | (192.93)                    | 0.00                         | 0.00                         | 0.00                       |
|                    | 01/10/2018                                              | 704.28              | 761.05     | 5.59                          | 755.46        | 661.6758     | (93.79)                     | 0.00                         | 0.00                         | 0.00                       |
|                    | 01/01/2019                                              | 699.21              | 765.98     | 5.55                          | 760.43        | 656.9040     | (103.53)                    | 0.00                         | 0.00                         | 0.00                       |
|                    | 01/04/2019                                              | 686.08              | 770.88     | 5.44                          | 765.44        | 644.5722     | (120.87)                    | 0.00                         | 0.00                         | 0.00                       |

Ac at 30 hina 2022

| As at 30 June 2022 | 1e 2022                                       |                   |            |                               |               |              |                             |                              |                              |                            |
|--------------------|-----------------------------------------------|-------------------|------------|-------------------------------|---------------|--------------|-----------------------------|------------------------------|------------------------------|----------------------------|
| Investment         | Contract Date                                 | Units             | Cost       | Tax Deferred<br>/Depreciation | CGT Cost Base | Market Value | Projected Profit<br>/(Loss) | Taxable Profit<br>Indexation | Taxable Profit<br>Discounted | Taxable Profit<br>Notional |
| Managed Inve       | Managed Investments (Australian)              |                   |            |                               |               |              |                             |                              |                              |                            |
| SBC0813A           | SBC0813AU - UBS Australian Bond Fund          | ond Fund          |            |                               |               |              |                             |                              |                              |                            |
|                    | 12/09/2019                                    | 12,155.94         | 14,000.00  | 96.42                         | 13,903.58     | 11,420.5084  | (2,483.08)                  | 0.00                         | 0.00                         | 0.00                       |
|                    |                                               | 122,967.17        | 137,235.21 | 975.33                        | 136,259.87    | 115,527.6581 | (20,732.22)                 | 0.00                         | 0.00                         | 0.00                       |
| SCH00284           | SCH0028AU - Schroder Fixed Income Fd Ws Class | icome Fd Ws Class |            |                               |               |              |                             |                              |                              |                            |
|                    | 04/11/2015                                    | 44,798.85         | 50,000.00  | (4,367.53)                    | 54,367.53     | 45,564.9135  | (8,802.61)                  | 0.00                         | 0.00                         | 00.00                      |
|                    | 30/11/2015                                    | 13,502.57         | 15,000.00  | (1,316.39)                    | 16,316.39     | 13,733.4594  | (2,582.93)                  | 0.00                         | 0.00                         | 00.00                      |
|                    | 31/12/2015                                    | 688.81            | 758.52     | (67.15)                       | 825.67        | 700.5909     | (125.08)                    | 0.00                         | 0.00                         | 0.00                       |
|                    | 31/03/2016                                    | 47.04             | 52.35      | (4.59)                        | 56.94         | 47.8393      | (9.10)                      | 0.00                         | 0.00                         | 00.00                      |
|                    | 30/06/2016                                    | 1,661.39          | 1,842.15   | (161.97)                      | 2,004.12      | 1,689.8005   | (314.32)                    | 0.00                         | 0.00                         | 00.00                      |
|                    | 28/09/2016                                    | 17,911.52         | 20,000.00  | (1,746.23)                    | 21,746.23     | 18,217.8040  | (3,528.42)                  | 0.00                         | 0.00                         | 00.00                      |
|                    | 30/09/2016                                    | 466.70            | 518.78     | (45.50)                       | 564.28        | 474.6772     | (89.60)                     | 0.00                         | 0.00                         | 00.00                      |
|                    | 04/10/2016                                    | 22,577.44         | 25,000.00  | (2,201.12)                    | 27,201.12     | 22,963.5148  | (4,237.60)                  | 0.00                         | 0.00                         | 0.00                       |
|                    | 30/12/2016                                    | 1,000.20          | 1,078.42   | (97.51)                       | 1,175.93      | 1,017.3075   | (158.62)                    | 0.00                         | 0.00                         | 0.00                       |
|                    | 31/03/2017                                    | 346.23            | 376.14     | (33.75)                       | 409.89        | 352.1466     | (57.75)                     | 0.00                         | 0.00                         | 00.00                      |
|                    | 30/06/2017                                    | 1,803.82          | 1,941.81   | (175.86)                      | 2,117.67      | 1,834.6632   | (283.00)                    | 0.00                         | 0.00                         | 00.00                      |
|                    | 30/09/2017                                    | 526.62            | 562.59     | (51.34)                       | 613.93        | 535.6269     | (78.30)                     | 0.00                         | 0.00                         | 00.00                      |
|                    | 29/12/2017                                    | 529.30            | 570.32     | (51.60)                       | 621.92        | 538.3503     | (83.57)                     | 0.00                         | 0.00                         | 0.00                       |
|                    | 29/03/2018                                    | 531.99            | 575.03     | (51.86)                       | 626.89        | 541.0890     | (85.81)                     | 0.00                         | 0.00                         | 0.00                       |
|                    | 29/06/2018                                    | 534.62            | 579.47     | (52.12)                       | 631.59        | 543.7576     | (87.83)                     | 0.00                         | 0.00                         | 0.00                       |
|                    | 28/09/2018                                    | 537.35            | 581.79     | (53.94)                       | 635.73        | 546.5398     | (89.19)                     | 0.00                         | 0.00                         | 0.00                       |
|                    | 31/12/2018                                    | 540.01            | 592.77     | (54.20)                       | 646.97        | 549.2451     | (97.73)                     | 0.00                         | 0.00                         | 0.00                       |
|                    | 29/03/2019                                    | 542.75            | 612.60     | (54.48)                       | 667.08        | 552.0293     | (115.05)                    | 0.00                         | 0.00                         | 0.00                       |
|                    | 12/09/2019                                    | 12,772.48         | 15,000.00  | (965.76)                      | 15,965.76     | 12,990.8890  | (2,974.87)                  | 0.00                         | 0.00                         | 0.00                       |

| Managed Investments (Australian)         SCH0028AU - Schroder Fixed Income Fd Ws Class         121,319.68         SCH0101AU - Schroder Wholesale Aust Equity Fund         29/11/2016         2/11/2016         7,721.41         09/07/2018         09/07/2018         A6,328.47 | come Fd Ws Clas<br>121,319.68<br>de Aust Equity Fu<br>43,979.24  |                    |             |              |                |              |      |           |      |
|---------------------------------------------------------------------------------------------------------------------------------------------------------------------------------------------------------------------------------------------------------------------------------|------------------------------------------------------------------|--------------------|-------------|--------------|----------------|--------------|------|-----------|------|
| SCH0028AU - Schroder Fixed Inc<br>SCH0101AU - Schroder Wholesa<br>29/11/2016<br>09/07/2018<br>09/07/2018                                                                                                                                                                        | 20me Fd Ws Clas<br>121,319.68<br>lle Aust Equity Fu<br>43,979.24 |                    |             |              |                |              |      |           |      |
| SCH0101AU - Schroder Wholesa<br>29/11/2016<br>09/07/2018<br>09/07/2018                                                                                                                                                                                                          | <b>121,319.68</b><br>Ile Aust Equity Fu<br>43,979.24             | S                  |             |              |                |              |      |           |      |
| SCH0101AU - Schroder Wholesa<br>29/11/2016<br>09/07/2018<br>09/07/2018                                                                                                                                                                                                          | lle Aust Equity Fu<br>43,979.24<br>7 721.11                      | 135,642.74         | (11,552.91) | 147,195.64   | 123,394.2439   | (23,801.38)  | 0.00 | 0.00      | 0.00 |
| 29/11/2016<br>09/07/2018<br>09/07/2018                                                                                                                                                                                                                                          | 43,979.24                                                        | pu                 |             |              |                |              |      |           |      |
| 09/07/2018<br>09/07/2018                                                                                                                                                                                                                                                        | 1 7 7 4 4 4                                                      | 50,000.00          | (20,543.74) | 70,543.74    | 62,604.4507    | (7,939.29)   | 0.00 | 0.00      | 0.00 |
| 09/07/2018                                                                                                                                                                                                                                                                      | 1 + 1 7 1, 1                                                     | 10,000.00          | (2,963.09)  | 12,963.09    | 10,991.4293    | (1,971.66)   | 0.00 | 0.00      | 0.00 |
|                                                                                                                                                                                                                                                                                 | 46,328.47                                                        | 60,000.00          | (17,778.55) | 77,778.55    | 65,948.5753    | (11,829.98)  | 00.0 | 0.00      | 0.00 |
|                                                                                                                                                                                                                                                                                 | 98,029.12                                                        | 120,000.00         | (41,285.38) | 161,285.38   | 139,544.4553   | (21,740.93)  | 0.00 | 0.00      | 0.00 |
|                                                                                                                                                                                                                                                                                 | 1,280,546.20                                                     | 1,858,463.33       | (54,962.41) | 1,913,425.73 | 1,763,536.9072 | (149,888.86) | 0.00 | 20,880.56 | 0.00 |
| Shares in Listed Companies (Australian)                                                                                                                                                                                                                                         | ralian)                                                          |                    |             |              |                |              |      |           |      |
| PGF.AX - Pm Capital Global Opportunities Fund Limited - Ordinary Fully Paid                                                                                                                                                                                                     | ortunities Fund Li                                               | mited - Ordinary   | Fully Paid  |              |                |              |      |           |      |
| 30/06/2017                                                                                                                                                                                                                                                                      | 80,000.00                                                        | 88,400.00          | 0.00        | 88,400.00    | 121,600.0000   | 33,200.00    | 0.00 | 22,133.33 | 0.00 |
| 19/08/2021                                                                                                                                                                                                                                                                      | 20,000.00                                                        | 30,000.00          | 00.0        | 30,000.00    | 30,400.0000    | 400.00       | 00.0 | 0.00      | 0.00 |
|                                                                                                                                                                                                                                                                                 | 100,000.00                                                       | 118,400.00         | 00.0        | 118,400.00   | 152,000.0000   | 33,600.00    | 0.00 | 22,133.33 | 0.00 |
|                                                                                                                                                                                                                                                                                 | 100,000.00                                                       | 118,400.00         | 0.00        | 118,400.00   | 152,000.0000   | 33,600.00    | 0.0  | 22,133.33 | 0.00 |
| Units in Listed Unit Trusts (Australian)                                                                                                                                                                                                                                        | ian)                                                             |                    |             |              |                |              |      |           |      |
| IEU.AX - Ishares Europe ETF - Chess Depositary Interests 1:1 Isheu350                                                                                                                                                                                                           | hess Depositary I                                                | nterests 1:1 Isher | u350        |              |                |              |      |           |      |
| 10/08/2015                                                                                                                                                                                                                                                                      | 1,400.00                                                         | 84,644.00          | 00.0        | 84,644.00    | 88,830.0000    | 4,186.00     | 00.0 | 2,790.67  | 0.00 |
|                                                                                                                                                                                                                                                                                 | 1,400.00                                                         | 84,644.00          | 0.00        | 84,644.00    | 88,830.0000    | 4,186.00     | 0.0  | 2,790.67  | 0.00 |
| VGS.AX1 - Vanguard Msci Index International Shares Etf                                                                                                                                                                                                                          | International Sha                                                | res Etf            |             |              |                |              |      |           |      |
| 29/04/2019                                                                                                                                                                                                                                                                      | 778.00                                                           | 58,537.94          | (824.88)    | 59,362.82    | 68,938.5800    | 9,575.76     | 0.00 | 6,383.84  | 0.00 |
| 15/07/2019                                                                                                                                                                                                                                                                      | 211.00                                                           | 16,246.90          | (228.46)    | 16,475.36    | 18,696.7100    | 2,221.35     | 0.00 | 1,480.90  | 00.0 |

2022

Ac at 30 hi

# **Unrealised Capital Gains - Detailed Report**

As at 30 June 2022

| Investment     | Contract Date                                          | Units             | Cost         | Tax Deferred<br>/Depreciation | CGT Cost Base | Market Value   | Projected Profit<br>/(Loss) | Taxable Profit<br>Indexation | Taxable Profit<br>Discounted | Taxable Profit<br>Notional |
|----------------|--------------------------------------------------------|-------------------|--------------|-------------------------------|---------------|----------------|-----------------------------|------------------------------|------------------------------|----------------------------|
| Units in Liste | Units in Listed Unit Trusts (Australian)               | alian)            |              |                               |               |                |                             |                              |                              |                            |
| VGS.AX1        | VGS.AX1 - Vanguard Msci Index International Shares Eff | International Sha | tres Etf     |                               |               |                |                             |                              |                              |                            |
|                |                                                        | 989.00            | 74,784.84    | (1,053.34)                    | 75,838.18     | 87,635.2900    | 11,797.11                   | 0.00                         | 7,864.74                     | 0.00                       |
| WXOZ.AX        | WXOZ.AX - Spdr S&p World Ex Australia Fund             | Australia Fund    |              |                               |               |                |                             |                              |                              |                            |
|                | 29/04/2019                                             | 1,811.00          | 58,603.82    | 0.00                          | 58,603.82     | 59,346.4700    | 742.65                      | 0.00                         | 495.10                       | 0.00                       |
|                | 15/07/2019                                             | 501.00            | 16,265.29    | 0.00                          | 16,265.29     | 16,417.7700    | 152.48                      | 00.00                        | 101.65                       | 0.00                       |
|                |                                                        | 2,312.00          | 74,869.11    | 00.0                          | 74,869.11     | 75,764.2400    | 895.13                      | 0.00                         | 596.75                       | 0.00                       |
|                |                                                        | 4,701.00          | 234,297.95   | (1,053.34)                    | 235,351.29    | 252,229.5300   | 16,878.24                   | 0.00                         | 11,252.16                    | 0.00                       |
|                |                                                        |                   | 2,211,161.28 | (56,015.75)                   | 2,267,177.02  | 2,167,766.4372 | (99,410.62)                 | 0.00                         | 54,266.05                    | 0.00                       |

#### **ENGAGEMENT LETTER**

#### To: Gary Olsen, Gary Olsen Superannuation Fund

#### Scope

You have requested that we audit the financial report of Gary Olsen Superannuation Fund, which comprises the balance sheet as at 30 June 2022, and the income statement for the year then ended a summary of significant accounting policies, other explanatory notes and the trustees' declaration. We are pleased to confirm our acceptance and our understanding of this engagement by means of this letter. Our audit will be conducted with the objective of expressing an opinion on the financial report and compliance with the *Superannuation Industry Supervisory Act 1993*.

We will conduct our audit in accordance with Australian Auditing Standards. Those Auditing Standards require that we comply with relevant ethical requirements relating to audit engagements and plan and perform the audit to obtain reasonable assurance whether the financial report is free from material misstatement. An audit involves performing audit procedures to obtain audit evidence about the amounts and disclosures in the financial report. The procedures selected depend on the auditor's judgement, including the assessment of the risks of material misstatement of the financial report, whether due to fraud or error. An audit also includes evaluating the appropriateness of the financial reporting framework, accounting policies used and the reasonableness of accounting estimates made by the Trustees, as well as evaluating the overall presentation of the financial report.

Because of the test nature and other inherent limitations of an audit, together with the inherent limitations of any accounting and internal control system, there is an unavoidable risk that even some material misstatements may remain undiscovered. In making our risk assessments, we consider internal control relevant to the entity's preparation of the financial report in order to design audit procedures that are appropriate in the circumstances, but not for the purpose of expressing an opinion on the effectiveness of the entity's internal control.

We take this opportunity to remind you that the responsibility for the preparation and fair presentation of the financial report in accordance with Australian Accounting Standards (including the Australian Accounting Interpretations) and the *Superannuation Industry Supervisory Act 1993* is that of the trustees. Our auditor's report will explain that the trustees are responsible for the preparation and the fair presentation of the financial report in accordance with the applicable financial reporting framework and this responsibility includes:

- designing, implementing and maintaining internal control relevant to the preparation of a financial report that is free from misstatement, whether due to fraud or error;
- selecting and applying appropriate accounting policies; and
- making accounting estimates that are reasonable in the circumstances.

As part of our audit process, we will request from the trustees written confirmation concerning representations made to us in connection with the audit.

#### Other Matters under the Corporations Act 2001

#### Independence

We confirm that, to the best of our knowledge and belief, we currently meet the independence requirements of the *Corporations Act 2001* in relation to the audit of the financial report. In conducting our audit of the financial report, should we become aware that we have contravened the independence requirements of the *Corporations Act 2001*, we shall notify you on a timely basis.

We look forward to your full cooperation and make available to us whatever records, documentation and other information we request in connection with our audit.

Please sign and return the attached copy of this letter to indicate that it is in accordance with your understanding of the arrangements for our audit of the financial report.

Yours faithfully,

.....

A.W. Boys Registered SMSF Auditor 100014140 Dated

Acknowledged on behalf of, Gary Olsen Superannuation Fund by

G OLSEN G Olsen (Sep 28, 2022 16:15 GMT+10)

Gary Olsen Director

Dated Sep 28, 2022

## Audit Representation Letter from Trustee(s)

## **Gary Olsen Superannuation Fund**

#### Year ended 30 June 2022

To the auditor,

Dear Sir,

With respect to the audit of the financial statements of the above mentioned fund for the year ended stated, the following representations are made which are true and correct to the best of my (our) knowledge and belief that will address the necessary compliance requirements of the *Superannuation Industry (Supervision) Act 1993*.

#### Preparation of the ATO Income Tax & Regulatory Return

The information disclosed in the annual return is complete and accurate.

#### Sole Purpose of the Fund

The sole purpose of the Fund is to provide retirement and/or death benefits to its members and/or beneficiaries.

#### **Accounting Policies**

All the significant accounting policies of the Fund are adequately described in the Financial Statements and the Notes thereto. These policies are consistently applied unless specifically noted in the Financial Statements and Notes.

#### Fund Books/Records/Minutes

All financial books, records and relevant material relating to the transactions and activities of the Fund have been made available to you, including minutes of the Trustees' meetings, the Trust Deed (as amended) and the Rules of the Fund. The Financial Statements accurately disclose the Revenue and Expenses and the full extent of the Assets and Liabilities of the Fund.

#### Asset Form

The assets of the Fund are being held in an acceptable form suitable for the benefit of the members of the Fund, and have been stated at their net market value.

#### **Ownership and Pledging of Assets**

- 1. The Fund has satisfactory title to all assets shown in the Financial Statements
- 2. Investments are registered in the name of Gary Olsen Superannuation Fund
- 3. No assets of the Fund have been pledged to secure liabilities of the Fund or of any other fund or entity.

#### Investments

- 1. Investments are carried in the books at their net market value.
- 2. Amounts stated are considered reasonable in the current market condition, and there has not been any permanent diminution in their value below the amounts recorded in the Financial Statements.
- 3. There are no commitments, fixed or contingent, for the purchase or sale of long term investments.
- 4. Investment transactions and investments held are in accordance with the Investment Strategy, which has been determined with due regard to risk, return, liquidity and diversity.
- 5. The Trustee(s) have complied with all the Investment Standards stipulated in the Regulations relating to the SIS Act as amended.

#### **Trust Deed Amendments**

All amendments (if any) to the Trust Deed were made in order for the Fund to comply with the SIS Act, Regulations and any other applicable legislation relating to the operation and governance of the Fund.

#### **Governing Rules**

The Fund is being conducted in accordance with its Trust Deed and Governing Rules.

#### Legislative Requirements

The Fund is being conducted in accordance with the *Superannuation Industry (Supervision) Act* 1993, and the Regulations of the said Act.

#### **Trustee Responsibilities**

The Trustees are aware of their responsibilities to the Members and the various regulatory bodies.

#### **Trustee Covenants**

The Trustee(s) have complied with all the Trustee Covenants set out in section 52 of the *Superannuation (Supervision) Act 1993*.

#### Disqualified person not to act as a Trustee

There is no reason why any Trustee should be prohibited from acting as a Trustee of this Superannuation Fund.

#### **Information to Members**

Information relating to the transactions and activities of the Fund has been supplied in a timely manner.

#### Meetings

Meetings have been conducted in accordance with the Trust Deed and the requirements of the SIS Act. Resolutions and issues on which the Trustee(s) have voted, or on which they were required to vote have been passed by at least a 2/3rds majority of the Trustees.

### **Subsequent Events**

Since the end of the financial year stated in the Financial Statements till the date of this letter, there have been no events or transactions that would have a material effect upon the Fund either financially or operationally.

Yours faithfully

G Olsen (Sep 28, 2022 16:15 GMT+10)

Gary Olsen

# Self-managed superannuation **2022**

| Onl<br>this    | <ul> <li><b>ho should complete this annual return?</b></li> <li>Ily self-managed superannuation funds (SMSFs) can complete annual return. All other funds must complete the <i>Fund ome tax return 2022</i> (NAT 71287).</li> <li>The Self-managed superannuation fund annual return instructions 2022 (NAT 71606) (the instructions) can assist you to complete this annual return.</li> <li>The SMSF annual return cannot be used to notify us of a change in fund membership. You must update fund details via ABR.gov.au or complete the Change of details for superannuation entities form (NAT 3036).</li> </ul> | <ul> <li>Use BLOCK LETTERS and print one character per box.</li> <li>Im I T H I T I I I I I I I I I I I I I I I</li></ul> |
|----------------|------------------------------------------------------------------------------------------------------------------------------------------------------------------------------------------------------------------------------------------------------------------------------------------------------------------------------------------------------------------------------------------------------------------------------------------------------------------------------------------------------------------------------------------------------------------------------------------------------------------------|---------------------------------------------------------------------------------------------------------------------------|
| Se             | ection A: Fund information                                                                                                                                                                                                                                                                                                                                                                                                                                                                                                                                                                                             |                                                                                                                           |
| 1              | Tax file number (TFN) Provided                                                                                                                                                                                                                                                                                                                                                                                                                                                                                                                                                                                         | To assist processing, write the fund's TFN at the top of pages 3, 5, 7, 9 and 11.                                         |
|                | The ATO is authorised by law to request your TFN. You the chance of delay or error in processing your annual                                                                                                                                                                                                                                                                                                                                                                                                                                                                                                           | u are not obliged to quote your TFN but not quoting it could increase return. See the Privacy note in the Declaration.    |
| <b>2</b><br>Ga | Name of self-managed superannuation fund (SM<br>ary Olsen Superannuation Fund                                                                                                                                                                                                                                                                                                                                                                                                                                                                                                                                          | 1SF)                                                                                                                      |
| 3              | Australian business number (ABN) (if applicable)                                                                                                                                                                                                                                                                                                                                                                                                                                                                                                                                                                       | 19308386113                                                                                                               |
| 4              | Current postal address                                                                                                                                                                                                                                                                                                                                                                                                                                                                                                                                                                                                 |                                                                                                                           |
| Oc             | cean Sands                                                                                                                                                                                                                                                                                                                                                                                                                                                                                                                                                                                                             |                                                                                                                           |
| 59             | /11-17 Hughes Avenue                                                                                                                                                                                                                                                                                                                                                                                                                                                                                                                                                                                                   |                                                                                                                           |
|                | purb/town                                                                                                                                                                                                                                                                                                                                                                                                                                                                                                                                                                                                              | State/territory Postcode                                                                                                  |
| Ma             | ain Beach                                                                                                                                                                                                                                                                                                                                                                                                                                                                                                                                                                                                              | QLD 4217                                                                                                                  |
| 5              | Annual return status<br>Is this an amendment to the SMSF's 2022 return?<br>Is this the first required return for a newly registered SMSF?                                                                                                                                                                                                                                                                                                                                                                                                                                                                              | A No X Yes<br>? B No X Yes                                                                                                |

Tax File Number Provided

#### SMSF auditor 6

| Auditor's name                                                                            |                 |           |
|-------------------------------------------------------------------------------------------|-----------------|-----------|
| Title: Mr X Mrs Miss Ms Other                                                             |                 |           |
| Family name                                                                               |                 |           |
| Boys                                                                                      |                 |           |
| First given name Other given names                                                        |                 |           |
| Tony                                                                                      |                 |           |
| SMSF Auditor Number Auditor's phone number                                                |                 |           |
| 100014140 0410712708                                                                      |                 |           |
| Postal address                                                                            |                 |           |
| GPO Box 3376                                                                              |                 |           |
|                                                                                           |                 |           |
| Suburb/town                                                                               | State/territory | Postcode  |
|                                                                                           |                 | 1 0310000 |
|                                                                                           |                 | 5000      |
| Rundle Mall         Day         Month         Year                                        | SA              | 5000      |
| Rundle Mall                                                                               |                 | 5000      |
| Rundle Mall                                                                               |                 | 5000      |
| Rundle Mall       Date audit was completed     A       12     /       09     /       2022 |                 | 5000      |

#### 7 Electronic funds transfer (EFT)

We need your self-managed super fund's financial institution details to pay any super payments and tax refunds owing to you.

#### A Fund's financial institution account details

This account is used for super contributions and rollovers. Do not provide a tax agent account here.

| Fund BSB number      | 182512 | Fund account number | 961570140 |  |  |  |
|----------------------|--------|---------------------|-----------|--|--|--|
| Fund account name    |        |                     |           |  |  |  |
| Macquarie-CashManage |        |                     |           |  |  |  |

I would like my tax refunds made to this account.  $\overline{|X|}$  Go to C.

#### Financial institution account details for tax refunds В

This account is used for tax refunds. You can provide a tax agent account here.

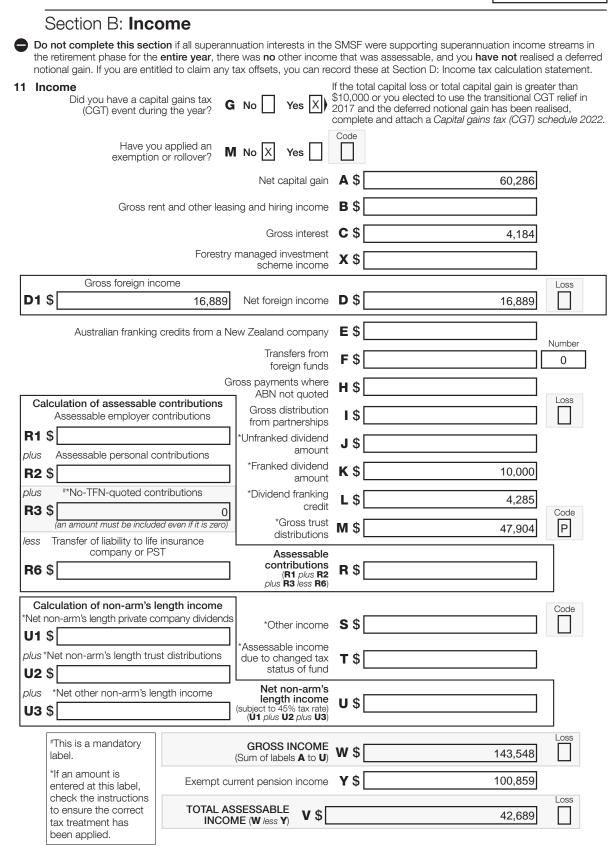
| BSB number                       |  | Account number |  |  |  |  |
|----------------------------------|--|----------------|--|--|--|--|
| Account name                     |  |                |  |  |  |  |
|                                  |  |                |  |  |  |  |
|                                  |  |                |  |  |  |  |
|                                  |  |                |  |  |  |  |
| Electronic service address alias |  |                |  |  |  |  |

#### С Electronic service address alias

Provide the electronic service address alias (ESA) issued by your SMSF messaging provider. (For example, SMSFdataESAAlias). See instructions for more information.

BGLSF360

|    |                       |                                                                                                         |                                   | Тах                                  | File Number                                | Provideo                    | 1         |      |
|----|-----------------------|---------------------------------------------------------------------------------------------------------|-----------------------------------|--------------------------------------|--------------------------------------------|-----------------------------|-----------|------|
| 8  | Status of SMSF        | Australian superannuation fund                                                                          | <b>A</b> No                       | Yes X                                | Fund bene                                  | fit structure               | BA        | Code |
|    |                       | fund trust deed allow acceptance of<br>ernment's Super Co-contribution and<br>Low Income Super Amounts? | <b>C</b> No                       | Yes X                                |                                            |                             |           |      |
| 9  | Was the fund wou      | und up during the income year                                                                           | ?                                 |                                      |                                            |                             |           |      |
|    | No X Yes ) if w       | yes, provide the date on hich the fund was wound up /                                                   | Month                             | Year                                 | Have all tax lo<br>and p<br>obligations be | payment Na                  | Ye        | es 🗌 |
| 10 | Exempt current p      | ension income                                                                                           |                                   |                                      |                                            |                             |           |      |
|    | • •                   | ement phase superannuation income                                                                       | stream benef                      | its to one or                        | more members                               | in the incom                | e year?   |      |
|    |                       | exemption for current pension income<br>t current pension income at Label A.                            | , you must pa                     | y at least the                       | e minimum bene                             | fit payment u               | inder the | law. |
|    | No D Go to Section    | on B: Income.                                                                                           |                                   |                                      |                                            |                             |           |      |
|    | Yes X Exempt cur      | rrent pension income amount <b>A \$</b> [                                                               | 10                                | 0,859                                |                                            |                             |           |      |
|    | Which meth            | nod did you use to calculate your exe                                                                   | mpt current pe                    | ension incor                         | ne?                                        |                             |           |      |
|    |                       | Segregated assets method B                                                                              |                                   |                                      |                                            |                             |           |      |
|    | L                     | Unsegregated assets method CX                                                                           | Was an actu                       | arial certifica                      | ate obtained?                              | D Yes X                     |           |      |
|    | Did the fund have any | y other income that was assessable?                                                                     |                                   |                                      |                                            |                             |           |      |
|    | E Yes X) Go to S      | ection B: Income.                                                                                       |                                   |                                      |                                            |                             |           |      |
|    | No Choosir<br>Go to S | ng 'No' means that you do not have a<br>lection C: Deductions and non-deduc                             | any assessable<br>ctible expenses | e income, in<br>s. (Do <b>not</b> co | cluding no-TFN<br>omplete Section          | quoted contr<br>B: Income.) | ibutions. |      |
|    |                       | ed to claim any tax offsets, you can lis<br>n D: Income tax calculation statemer                        |                                   |                                      |                                            |                             |           |      |



**OFFICIAL: Sensitive** (when completed)

## Section C: Deductions and non-deductible expenses

#### 12 Deductions and non-deductible expenses

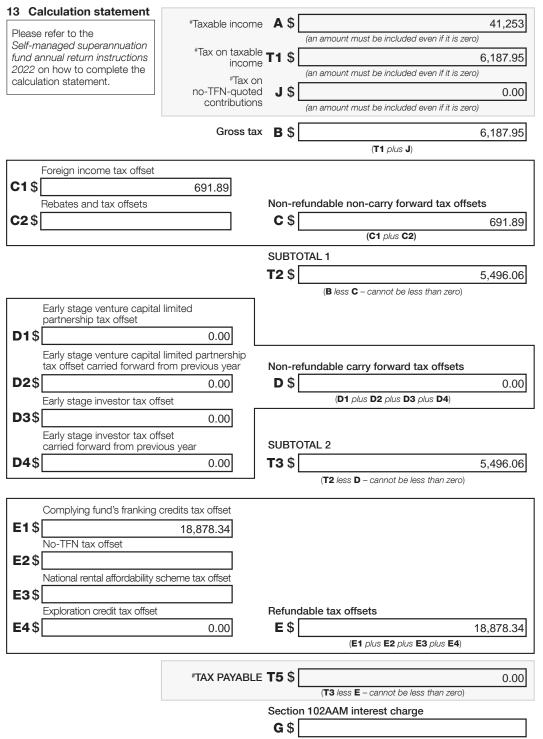
Under 'Deductions' list all expenses and allowances you are entitled to claim a deduction for. Under 'Non-deductible expenses', list all other expenses or normally allowable deductions that you cannot claim as a deduction (for example, all expenses related to exempt current pension income should be recorded in the 'Non-deductible expenses' column).

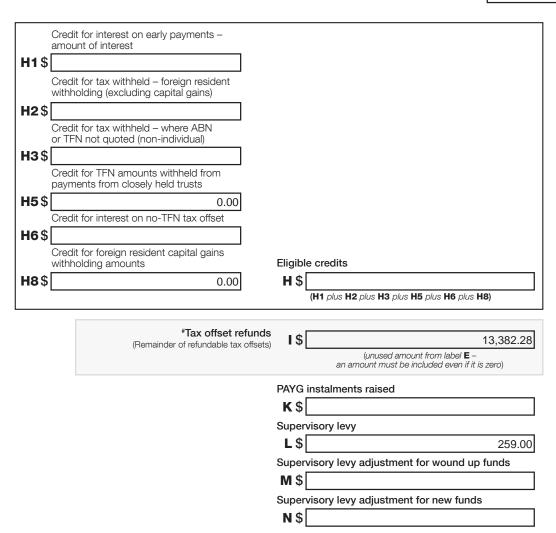
|                                                  | DEDUCTIONS                                                     | NON-DEDUCTIBLE EXPENSES                                               |
|--------------------------------------------------|----------------------------------------------------------------|-----------------------------------------------------------------------|
| Interest expenses<br>within Australia            | A1 \$                                                          | A2 \$                                                                 |
| Interest expenses<br>overseas                    | B1 \$                                                          | B2 \$                                                                 |
| Capital works<br>expenditure                     | D1 \$                                                          | D2 \$                                                                 |
| Decline in value of<br>depreciating assets       | E1 \$                                                          | E2 \$                                                                 |
| – Insurance premiums<br>members                  | F1 \$                                                          | F2 \$                                                                 |
| SMSF auditor fee                                 | H1 \$ 147                                                      | H2 \$347                                                              |
| Investment expenses                              | l1 \$                                                          | 12 \$                                                                 |
| Management and<br>administration expenses        | J1 \$ 1,289                                                    | <b>J2</b> \$ 2,434                                                    |
| Forestry managed<br>investment scheme<br>expense | U1 \$                                                          | U2 \$ Code                                                            |
| Other amounts                                    |                                                                | L2 \$                                                                 |
| Tax losses deducted                              | M1 \$                                                          |                                                                       |
|                                                  | TOTAL DEDUCTIONS N \$ 1,436 (Total A1 to M1)                   | Y\$         2,781           (Total A2 to L2)         (Total A2 to L2) |
|                                                  | *TAXABLE INCOME OR LOSS                                        | TOTAL SMSF EXPENSES                                                   |
| <sup>#</sup> This is a mandatory label.          | O \$ 41,253 (TOTAL ASSESSABLE INCOME /ess<br>TOTAL DEDUCTIONS) | <b>Z \$</b> ( <b>N</b> plus <b>Y</b> )                                |

### Section D: Income tax calculation statement

#### #Important:

Section B label R3, Section C label O and Section D labels A,T1, J, T5 and I are mandatory. If you leave these labels blank, you will have specified a zero amount.





|  | AMOUNT DUE OR REFUNDABLE<br>A positive amount at <b>S</b> is what you owe,<br>while a negative amount is refundable to you. | <b>S</b> \$[ | -13,123.28                                            |
|--|-----------------------------------------------------------------------------------------------------------------------------|--------------|-------------------------------------------------------|
|  |                                                                                                                             |              | (T5 plus G less H less I less K plus L less M plus N) |

<sup>#</sup>This is a mandatory label.

# Section E: Losses

14 Losses

If total loss is greater than \$100,000, complete and attach a Losses schedule 2022. Tax losses carried forward to later income years

Net capital losses carried forward to later income years  $\ensuremath{\textbf{V}}$ 

\$

|                                         |                                 |                   | Tax File Number Provided                                     |
|-----------------------------------------|---------------------------------|-------------------|--------------------------------------------------------------|
| Section F                               | : Member inform                 | ation             |                                                              |
|                                         |                                 |                   |                                                              |
| MEMBER 1                                |                                 |                   |                                                              |
| Title: Mr X Mrs                         | Miss Ms Other                   |                   |                                                              |
| Family name                             |                                 |                   |                                                              |
| Olsen                                   |                                 | 0.1               |                                                              |
| First given name Gary Ormonde Erne      | ot                              | Other giver       | n names                                                      |
| Gary Official Effe                      | 51                              |                   | Day Month Year                                               |
| Member's TFN<br>See the Privacy note in | the Declaration. Provided       |                   | Date of birth Provided                                       |
| Contributions                           | OPENING ACCOUNT BAL             | ANCE \$           | 2,795,666.49                                                 |
| Befer to instruction                    | ons for completing these labels | •                 | Proceeds from primary residence disposal                     |
|                                         |                                 | <sup></sup> H     | I \$                                                         |
| Employer cont                           | tributions                      |                   | Day Month Year                                               |
|                                         |                                 | н                 |                                                              |
| ABN of princip                          | ai empioyei                     |                   | Assessable foreign superannuation fund amount                |
| Personal contr                          | ributions                       | '                 | Non-assessable foreign superannuation fund amount            |
| B \$                                    |                                 |                   | IS                                                           |
| - +                                     | siness retirement exemption     | 0                 | Transfer from reserve: assessable amount                     |
| <b>C</b> \$                             |                                 | к                 |                                                              |
| CGT small bus                           | siness 15-year exemption amo    |                   | Transfer from reserve: non-assessable amount                 |
| D \$                                    |                                 | L                 | . \$                                                         |
| Personal injury                         | / election                      |                   | Contributions from non-complying funds                       |
| E \$                                    |                                 | _                 | and previously non-complying funds                           |
|                                         | hild contributions              | Т                 | \$                                                           |
| F \$                                    |                                 |                   | Any other contributions<br>(including Super Co-contributions |
|                                         | rty contributions               |                   | and Low Income Super Amounts)                                |
| <b>G</b> \$                             |                                 | M                 | I \$                                                         |
|                                         | TOTAL CONTRIBU                  |                   | \$                                                           |
|                                         | TO TAL CONTRIBU                 |                   | (Sum of labels <b>A</b> to <b>M</b> )                        |
|                                         |                                 |                   | Allocated earnings or losses                                 |
| Other transactions                      |                                 | 0                 | Allocated earnings or losses Loss                            |
| F                                       |                                 |                   | Inward rollovers and transfers                               |
|                                         | phase account balance           | Р                 |                                                              |
| S1 \$                                   | 757,754.70                      |                   | Outward rollovers and transfers                              |
|                                         | ase account balance             | 0                 |                                                              |
|                                         |                                 |                   | Lump Sum payments Code                                       |
| <b>S2</b> \$                            | 1,825,093.53                    | R1                |                                                              |
| Retirement ph<br>– CDBIS                | ase account balance             |                   |                                                              |
| S3 \$                                   | 0.00                            | R2                | Income stream payments Code                                  |
|                                         | 0.00                            | n2                | 49,225.00                                                    |
| 0 TRIS Count                            | CLOSING ACCOUNT BAL             | ANCE S            | \$ 2,582,848.23                                              |
|                                         |                                 | •                 | (S1 plus S2 plus S3)                                         |
|                                         | <b>A 1 1 1</b>                  |                   |                                                              |
|                                         | Accumulation phase              | e value X1        | ۵                                                            |
|                                         | Retirement phase                | e value <b>X2</b> | 2 \$                                                         |
|                                         | Outstanding limited re-         | course 🗸          | / \$                                                         |
|                                         | borrowing arrangement a         | imount T          | Ψ                                                            |

OFFICIAL: Sensitive (when completed)

Tax File Number Provided

| 5 4  | Section H: Assets and lia                         | bilities                             |   |         |           |
|------|---------------------------------------------------|--------------------------------------|---|---------|-----------|
|      | Australian managed investments                    | Listed trusts                        | A | \$      | 252,229   |
|      |                                                   | Unlisted trusts                      | в | :<br>\$ |           |
|      |                                                   | Insurance policy                     |   |         |           |
|      |                                                   |                                      |   |         | 4 700 500 |
|      | Oti                                               | her managed investments              | D | 5       | 1,763,536 |
| 5b / | Australian direct investments                     | Cash and term deposits               | Ε | \$      | 306,368   |
|      | Limited recourse borrowing arrangements           | s Debt securities                    | F | \$      |           |
|      | Australian residential real property <b>J1 \$</b> | Loans                                | G | : \$[   |           |
|      | Australian non-residential real property          |                                      |   | . r     | 152.000   |
|      | J2 \$                                             | Listed shares                        |   |         | 152,000   |
|      | Overseas real property                            | Unlisted shares                      | - | \$      |           |
|      | J3 \$                                             | Limited recourse                     | J | \$      |           |
|      | Australian shares                                 |                                      |   |         |           |
|      | Overseas shares                                   | Non-residential real property        | n | \$      |           |
|      | J5 \$                                             | Residential real property            | L | . \$[   |           |
|      | Other                                             | Collectables and personal use assets | Μ | \$      |           |
|      | J6 \$                                             | Other assets                         | 0 | • \$[   | 108,712   |
|      | Property count                                    |                                      | - | - L     | ,         |
|      |                                                   |                                      |   |         |           |
| 5c ( | Other investments                                 | Crypto-Currency                      | Ν | \$      |           |
| 5d ( | Overseas direct investments                       | Overseas shares                      | Ρ | \$      |           |
|      | Overseas no                                       | on-residential real property         | Q | \$[     |           |
|      | Oversea                                           | as residential real property         | R | \$      |           |
|      | Overse                                            | eas managed investments              | S | ; \$[   |           |
|      |                                                   | Other overseas assets                |   |         |           |
|      |                                                   | ND OVERSEAS ASSETS                   |   | . г     | 2,582,845 |

|      |                                                                                                                                        |                   |             |        |       | Tax File Number  | Provided  |   |
|------|----------------------------------------------------------------------------------------------------------------------------------------|-------------------|-------------|--------|-------|------------------|-----------|---|
| 15f  | Limited recourse borrowing arrangements                                                                                                |                   |             |        |       |                  |           |   |
|      | If the fund had an LRBA were the LRBA<br>borrowings from a licensed<br>financial institution?                                          | <b>A</b> No       | Yes         | ]      |       |                  |           |   |
|      | Did the members or related parties of the<br>fund use personal guarantees or other<br>security for the LRBA?                           | B No              | Yes         | ]      |       |                  |           |   |
| 16   | LIABILITIES                                                                                                                            |                   |             |        |       |                  |           |   |
|      | Borrowings for limited recourse                                                                                                        | ]                 |             |        |       |                  |           |   |
|      | borrowing arrangements                                                                                                                 |                   |             |        |       |                  |           |   |
|      | Permissible temporary borrowings                                                                                                       |                   |             |        |       |                  |           |   |
|      | V2 \$                                                                                                                                  |                   |             |        |       |                  |           |   |
|      | Other borrowings                                                                                                                       |                   |             |        |       |                  |           | - |
|      | V3 \$                                                                                                                                  | Во                | rrowings    | V      | \$    |                  |           |   |
|      | Total member clos                                                                                                                      | sing account k    | alances     | 14/    | ¢     |                  | 0 500 045 |   |
|      | (total of all CLOSING ACCOUNT BALANCEs fr                                                                                              | om Sections       | F and G)    | W      | φ     |                  | 2,582,845 |   |
|      |                                                                                                                                        | Reserve a         | iccounts    | Х      | \$    |                  |           |   |
|      |                                                                                                                                        | Other             | liabilities | Y      | \$    |                  |           |   |
|      |                                                                                                                                        | TOTAL LI          | ABILITIES   | Ζ      | \$    |                  | 2,582,845 |   |
|      |                                                                                                                                        |                   |             |        |       |                  |           |   |
|      | ction I: Taxation of financia                                                                                                          |                   | geme        | nts    | 5     |                  |           |   |
| 17   | Taxation of financial arrangements (TOF                                                                                                | -A)<br>Total TOFA | anina U     | ۴Γ     |       |                  |           |   |
|      |                                                                                                                                        | IOLAI TOLA        |             | ٦¢     |       |                  |           |   |
|      |                                                                                                                                        | Total TOFA I      | osses       | \$_    |       |                  |           |   |
|      |                                                                                                                                        |                   |             |        |       |                  |           |   |
| Se   | ction J: Other information                                                                                                             |                   |             |        |       |                  |           |   |
| Fam  | ily trust election status                                                                                                              |                   |             |        |       |                  |           |   |
|      | If the trust or fund has made, or is making, a fan<br><b>specified</b> of the election (for ex                                         |                   |             |        |       |                  | A         |   |
|      | If revoking or varying a family trust<br>and complete and attach the <i>l</i>                                                          |                   |             |        |       |                  | в 🗌       |   |
| Inte | rposed entity election status                                                                                                          |                   |             |        |       |                  |           |   |
|      | If the trust or fund has an existing election,<br>or fund is making one or more elect<br>specified and complete an <i>Interposed e</i> | tions this year,  | write the   | earlie | est i | ncome year being |           |   |

If revoking an interposed entity election, print **R**, and complete and attach the *Interposed entity election or revocation 2022*.

## Section K: Declarations

Penalties may be imposed for false or misleading information in addition to penalties relating to any tax shortfalls.

#### Important

Before making this declaration check to ensure that all income has been disclosed and the annual return, all attached schedules and any additional documents are true and correct in every detail. If you leave labels blank, you will have specified a zero amount or the label was not applicable to you. If you are in doubt about any aspect of the annual return, place all the facts before the ATO.

#### Privacy

The ATO is authorised by the *Taxation Administration Act 1953* to request the provision of tax file numbers (TFNs). We will use the TFN to identify the entity in our records. It is not an offence not to provide the TFN. However if you do not provide the TFN, the processing of this form may be delayed.

Taxation law authorises the ATO to collect information and disclose it to other government agencies. For information about your privacy go to **ato.gov.au/privacy** 

#### TRUSTEE'S OR DIRECTOR'S DECLARATION:

I declare that, the current trustees and directors have authorised this annual return and it is documented as such in the SMSF's records. I have received a copy of the audit report and are aware of any matters raised therein. The information on this annual return, including any attached schedules and additional documentation is true and correct.

Authorised trustee's, director's or public officer's signature


| <u>G Olsen</u>                                                                                                                                                                                                                                                                                                                                                                                                                                                                                                                                                                                                                                                                                                                                                                                                                                                                                                                                                                                                                                                                                                                                                                                                                                                                                                                                                                                                        | <b>Sep</b> 28, 202                                                                                   |
|-----------------------------------------------------------------------------------------------------------------------------------------------------------------------------------------------------------------------------------------------------------------------------------------------------------------------------------------------------------------------------------------------------------------------------------------------------------------------------------------------------------------------------------------------------------------------------------------------------------------------------------------------------------------------------------------------------------------------------------------------------------------------------------------------------------------------------------------------------------------------------------------------------------------------------------------------------------------------------------------------------------------------------------------------------------------------------------------------------------------------------------------------------------------------------------------------------------------------------------------------------------------------------------------------------------------------------------------------------------------------------------------------------------------------|------------------------------------------------------------------------------------------------------|
| 6 Olsen (Sep 28, 2022 16:15 GMT+10) Preferred trustee or director contact details:                                                                                                                                                                                                                                                                                                                                                                                                                                                                                                                                                                                                                                                                                                                                                                                                                                                                                                                                                                                                                                                                                                                                                                                                                                                                                                                                    | Date 7777                                                                                            |
|                                                                                                                                                                                                                                                                                                                                                                                                                                                                                                                                                                                                                                                                                                                                                                                                                                                                                                                                                                                                                                                                                                                                                                                                                                                                                                                                                                                                                       |                                                                                                      |
| Title:         Mr         X         Mrs         Ms         Other           Family name         Family nam |                                                                                                      |
| Olsen                                                                                                                                                                                                                                                                                                                                                                                                                                                                                                                                                                                                                                                                                                                                                                                                                                                                                                                                                                                                                                                                                                                                                                                                                                                                                                                                                                                                                 |                                                                                                      |
| First given name Other given names                                                                                                                                                                                                                                                                                                                                                                                                                                                                                                                                                                                                                                                                                                                                                                                                                                                                                                                                                                                                                                                                                                                                                                                                                                                                                                                                                                                    |                                                                                                      |
| Gary Ormonde Ernest                                                                                                                                                                                                                                                                                                                                                                                                                                                                                                                                                                                                                                                                                                                                                                                                                                                                                                                                                                                                                                                                                                                                                                                                                                                                                                                                                                                                   |                                                                                                      |
|                                                                                                                                                                                                                                                                                                                                                                                                                                                                                                                                                                                                                                                                                                                                                                                                                                                                                                                                                                                                                                                                                                                                                                                                                                                                                                                                                                                                                       |                                                                                                      |
| Phone number 0401842421                                                                                                                                                                                                                                                                                                                                                                                                                                                                                                                                                                                                                                                                                                                                                                                                                                                                                                                                                                                                                                                                                                                                                                                                                                                                                                                                                                                               |                                                                                                      |
| Email address                                                                                                                                                                                                                                                                                                                                                                                                                                                                                                                                                                                                                                                                                                                                                                                                                                                                                                                                                                                                                                                                                                                                                                                                                                                                                                                                                                                                         |                                                                                                      |
|                                                                                                                                                                                                                                                                                                                                                                                                                                                                                                                                                                                                                                                                                                                                                                                                                                                                                                                                                                                                                                                                                                                                                                                                                                                                                                                                                                                                                       |                                                                                                      |
| Non-individual trustee name (if applicable)                                                                                                                                                                                                                                                                                                                                                                                                                                                                                                                                                                                                                                                                                                                                                                                                                                                                                                                                                                                                                                                                                                                                                                                                                                                                                                                                                                           |                                                                                                      |
| Furniture Discounts Pty Ltd                                                                                                                                                                                                                                                                                                                                                                                                                                                                                                                                                                                                                                                                                                                                                                                                                                                                                                                                                                                                                                                                                                                                                                                                                                                                                                                                                                                           |                                                                                                      |
| ABN of non-individual trustee                                                                                                                                                                                                                                                                                                                                                                                                                                                                                                                                                                                                                                                                                                                                                                                                                                                                                                                                                                                                                                                                                                                                                                                                                                                                                                                                                                                         |                                                                                                      |
|                                                                                                                                                                                                                                                                                                                                                                                                                                                                                                                                                                                                                                                                                                                                                                                                                                                                                                                                                                                                                                                                                                                                                                                                                                                                                                                                                                                                                       |                                                                                                      |
| Time taken to prepare and complete this annual return                                                                                                                                                                                                                                                                                                                                                                                                                                                                                                                                                                                                                                                                                                                                                                                                                                                                                                                                                                                                                                                                                                                                                                                                                                                                                                                                                                 | Hrs                                                                                                  |
| The Commissioner of Taxation, as Registrar of the Australian Business Register, may us provide on this annual return to maintain the integrity of the register. For further informat                                                                                                                                                                                                                                                                                                                                                                                                                                                                                                                                                                                                                                                                                                                                                                                                                                                                                                                                                                                                                                                                                                                                                                                                                                  |                                                                                                      |
| <b>TAX AGENT'S DECLARATION:</b><br>I declare that the <i>Self-managed superannuation fund annual return 2022</i> has been prepa<br>provided by the trustees, that the trustees have given me a declaration stating that the int<br>correct, and that the trustees have authorised me to lodge this annual return.                                                                                                                                                                                                                                                                                                                                                                                                                                                                                                                                                                                                                                                                                                                                                                                                                                                                                                                                                                                                                                                                                                     |                                                                                                      |
| Tax agent's signature                                                                                                                                                                                                                                                                                                                                                                                                                                                                                                                                                                                                                                                                                                                                                                                                                                                                                                                                                                                                                                                                                                                                                                                                                                                                                                                                                                                                 |                                                                                                      |
| Michelle Gargar                                                                                                                                                                                                                                                                                                                                                                                                                                                                                                                                                                                                                                                                                                                                                                                                                                                                                                                                                                                                                                                                                                                                                                                                                                                                                                                                                                                                       | Day         Month         Year           Date         15         /         09         /         2022 |
| Tax agent's contact details                                                                                                                                                                                                                                                                                                                                                                                                                                                                                                                                                                                                                                                                                                                                                                                                                                                                                                                                                                                                                                                                                                                                                                                                                                                                                                                                                                                           |                                                                                                      |
| Title: Mr Mrs X Miss Ms Other                                                                                                                                                                                                                                                                                                                                                                                                                                                                                                                                                                                                                                                                                                                                                                                                                                                                                                                                                                                                                                                                                                                                                                                                                                                                                                                                                                                         |                                                                                                      |
| Family name                                                                                                                                                                                                                                                                                                                                                                                                                                                                                                                                                                                                                                                                                                                                                                                                                                                                                                                                                                                                                                                                                                                                                                                                                                                                                                                                                                                                           |                                                                                                      |
| Gargar                                                                                                                                                                                                                                                                                                                                                                                                                                                                                                                                                                                                                                                                                                                                                                                                                                                                                                                                                                                                                                                                                                                                                                                                                                                                                                                                                                                                                |                                                                                                      |
| First given name Other given names                                                                                                                                                                                                                                                                                                                                                                                                                                                                                                                                                                                                                                                                                                                                                                                                                                                                                                                                                                                                                                                                                                                                                                                                                                                                                                                                                                                    |                                                                                                      |
| Michelle                                                                                                                                                                                                                                                                                                                                                                                                                                                                                                                                                                                                                                                                                                                                                                                                                                                                                                                                                                                                                                                                                                                                                                                                                                                                                                                                                                                                              |                                                                                                      |
| Tax agent's practice                                                                                                                                                                                                                                                                                                                                                                                                                                                                                                                                                                                                                                                                                                                                                                                                                                                                                                                                                                                                                                                                                                                                                                                                                                                                                                                                                                                                  |                                                                                                      |
| Superannuation Professionals                                                                                                                                                                                                                                                                                                                                                                                                                                                                                                                                                                                                                                                                                                                                                                                                                                                                                                                                                                                                                                                                                                                                                                                                                                                                                                                                                                                          |                                                                                                      |
| Tax agent's phone number Reference number                                                                                                                                                                                                                                                                                                                                                                                                                                                                                                                                                                                                                                                                                                                                                                                                                                                                                                                                                                                                                                                                                                                                                                                                                                                                                                                                                                             | Tax agent number                                                                                     |
| +61756496824 GAOLSF                                                                                                                                                                                                                                                                                                                                                                                                                                                                                                                                                                                                                                                                                                                                                                                                                                                                                                                                                                                                                                                                                                                                                                                                                                                                                                                                                                                                   | 25966377                                                                                             |

2022

## Capital gains tax (CGT) schedule

#### When completing this form

Print clearly, using a black or dark blue pen only.



Do not use correction fluid or covering stickers.

- Sign next to any corrections with your full signature (not initials).
- Use in conjunction with company, trust, fund income tax return or the self-managed superannuation fund annual return.
- Refer to the Guide to capital gains tax 2022 available on our website at ato.gov.au for instructions on how to complete this schedule.

Tax file number (TFN) Provided

We are authorised by law to request your TFN. You do not have to quote your TFN. However, if you don't it could increase the chance of delay or error in processing your form.

Australian business number (ABN) |19308386113

Taxpayer's name

Gary Olsen Superannuation Fund

#### 1 Current year capital gains and capital losses

| Shares in companies                                                                                           |      | Capital gain |             | Capital loss                                                                                                                      |
|---------------------------------------------------------------------------------------------------------------|------|--------------|-------------|-----------------------------------------------------------------------------------------------------------------------------------|
| listed on an Australian<br>securities exchange                                                                | A \$ |              | К\$         |                                                                                                                                   |
| Other shares                                                                                                  | В\$  |              | L \$        |                                                                                                                                   |
| Units in unit trusts<br>listed on an Australian<br>securities exchange                                        | С\$  | 9,651        | М\$         |                                                                                                                                   |
| Other units                                                                                                   | D \$ |              | N \$        |                                                                                                                                   |
| Real estate situated<br>in Australia                                                                          | Е\$  |              | Ο\$         |                                                                                                                                   |
| Other real estate                                                                                             | F \$ |              | Р\$         |                                                                                                                                   |
| Amount of capital gains<br>from a trust (including<br>a managed fund)                                         | G\$  | 80,760       |             |                                                                                                                                   |
| Collectables                                                                                                  | Н\$  |              | <b>Q</b> \$ |                                                                                                                                   |
| Other CGT assets and any other CGT events                                                                     | I \$ |              | R \$        |                                                                                                                                   |
| Amount of capital gain<br>previously deferred<br>under transitional<br>CGT relief for<br>superannuation funds | S \$ | 0            | the to      | the amounts at labels <b>K</b> to <b>R</b> and write<br>otal in item 2 label <b>A – Total current year</b><br><b>tal losses</b> . |
| Total current year capital gains                                                                              | J \$ | 90,411       |             |                                                                                                                                   |

|   |                                                                                                                                                                 | Tax File Number                                                                   | Provided                 |
|---|-----------------------------------------------------------------------------------------------------------------------------------------------------------------|-----------------------------------------------------------------------------------|--------------------------|
| 2 | Capital losses                                                                                                                                                  |                                                                                   |                          |
|   | Total current year capital losses                                                                                                                               | A \$                                                                              |                          |
|   | Total current year capital losses applied                                                                                                                       | в\$                                                                               |                          |
|   | Total prior year net capital losses applied                                                                                                                     | C \$                                                                              |                          |
|   | Total capital losses transferred in applied<br>(only for transfers involving a foreign bank branch or<br>permanent establishment of a foreign financial entity) | D \$                                                                              |                          |
|   | Total capital losses applied                                                                                                                                    | E \$                                                                              |                          |
|   |                                                                                                                                                                 | Add amounts at <b>B</b> , <b>C</b> an                                             | d <b>D</b> .             |
| 3 | Unapplied net capital losses carried forward                                                                                                                    |                                                                                   |                          |
|   | Net capital losses from collectables carried forward to later income years                                                                                      | A \$                                                                              |                          |
|   | Other net capital losses carried forward to later income years                                                                                                  | в\$                                                                               |                          |
|   |                                                                                                                                                                 | Add amounts at A and E<br>to label V – Net capital I<br>to later income years o   | osses carried forward    |
| 4 | CGT discount                                                                                                                                                    |                                                                                   |                          |
|   | Total CGT discount applied                                                                                                                                      | A \$                                                                              | 30,125                   |
| 5 | CGT concessions for small business                                                                                                                              |                                                                                   |                          |
|   | Small business active asset reduction                                                                                                                           | A \$                                                                              |                          |
|   | Small business retirement exemption                                                                                                                             | в\$                                                                               |                          |
|   | Small business rollover                                                                                                                                         | C \$                                                                              |                          |
|   | Total small business concessions applied                                                                                                                        | D \$                                                                              |                          |
| 6 | Net capital gain                                                                                                                                                |                                                                                   |                          |
| 5 | Net capital gain                                                                                                                                                | A \$                                                                              | 60,286                   |
|   |                                                                                                                                                                 | 1J less 2E less 4A less 5<br>zero). Transfer the amou<br>capital gain on your tax | nt at A to label A – Net |

|   | Tax File Number Provided                                                                                                                                                                                       |
|---|----------------------------------------------------------------------------------------------------------------------------------------------------------------------------------------------------------------|
| 7 | Earnout arrangements                                                                                                                                                                                           |
|   | Are you a party to an earnout arrangement? A Yes, as a buyer Yes, as a seller No                                                                                                                               |
|   | If you are a party to more than one earnout arrangement, copy and attach a separate sheet to this schedule providing the details requested here for each additional earnout arrangement.                       |
|   | How many years does the earnout arrangement run for?                                                                                                                                                           |
|   | What year of that arrangement are you in?                                                                                                                                                                      |
|   | If you are the seller, what is the total estimated capital proceeds from the earnout arrangement? <b>D</b> \$                                                                                                  |
|   | Amount of any capital gain or loss you made under <b>E \$</b>                                                                                                                                                  |
|   | Request for amendment                                                                                                                                                                                          |
|   | If you received or provided a financial benefit under a look-through earnout right created in an earlier income year and you wish<br>to seek an amendment to that earlier income year, complete the following: |
|   | Income year earnout right created <b>F</b>                                                                                                                                                                     |
|   | Amended net capital gain or capital losses carried forward <b>G</b>                                                                                                                                            |
| 8 | Other CGT information required (if applicable)                                                                                                                                                                 |
|   | Small business 15 year exemption – exempt capital gains A \$                                                                                                                                                   |
|   | Capital gains disregarded by a foreign resident <b>B</b> \$                                                                                                                                                    |
|   | Capital gains disregarded as a result of a scrip for scrip rollover C\$                                                                                                                                        |
|   | Capital gains disregarded as a result of an inter-company asset rollover D\$                                                                                                                                   |
|   | Capital gains disregarded by a demerging entity E\$                                                                                                                                                            |

Tax File Number Provided

## Taxpayer's declaration

If the schedule is not lodged with the income tax return you are required to sign and date the schedule.

#### Important

Before making this declaration check to ensure that all the information required has been provided on this form and any attachments to this form, and that the information provided is true and correct in every detail. If you are in doubt about any aspect of the tax return, place all the facts before the ATO. The income tax law imposes heavy penalties for false or misleading statements.

#### Privacy

Taxation law authorises the ATO to collect information and disclose it to other government agencies. This includes personal information of the person authorised to sign the declaration. For information about your privacy go to ato.gov.au/privacy

I declare that the information on this form is true and correct.

Signature

| G OLSEN<br>G Olsen (Sep 28, 2022 16:15 GMT+10) | Date<br>Day Year Year Year Year Year |
|------------------------------------------------|--------------------------------------|
| Contact name                                   |                                      |
| Gary Ormonde Ernest Olsen                      |                                      |
| Daytime contact number (include area code)     |                                      |
| 0404040404                                     |                                      |

0401842421

#### **Electronic Lodgment Declaration (SMSF)**

This declaration is to be completed where the tax return is to be lodged via an approved ATO electronic channel. It is the responsibility of the taxpayer to retain this declaration for a period of five years after the declaration is made, penalties may apply for failure to do so.

#### Privacy

The ATO is authorised by the Taxation Administration Act 1953 to request the provision of tax file numbers (TFNs). The ATO will use the TFNs to identify each partner or beneficiary or entity in our records. It is not an offence not to provide the TFNs. However, you cannot lodge your tax return electronically if you do not quote your TFN.

Taxation law authorises the ATO to collect information and disclose it to other government agencies, including personal information about the person authorised to sign the declaration. For information about privacy go to ato.gov.au/privacy

#### The Australian Business Register

The Commissioner of Taxation, as Registrar of the Australian Business Register, may use the ABN and business details which you provide on this tax return to maintain the integrity of the register.

Please refer to the privacy statement on the Australian Business Register (ABR) website (www.abr.gov.au) for further information - it outlines our commitment to safeguarding your details.

#### Electronic funds transfer - direct debit

Where you have requested an EFT direct debit some of your details will be provided to your financial institution and the Tax Office's sponsor bank to facilitate the payment of your taxation liability from your nominated account.

| Tax File Number | Name of Fund                   | Year |
|-----------------|--------------------------------|------|
| Provided        | Gary Olsen Superannuation Fund | 2022 |

I authorise my tax agent to electronically transmit this tax return via an approved ATO electronic channel.

#### Important

Before making this declaration please check to ensure that all income has been disclosed and the tax return is true and correct in every detail. If you are in doubt about any aspect of the tax return, place all the facts before the Tax Office. The tax law provides heavy penalties for false or misleading statements on tax returns.

Declaration: I declare that:

- All the information provided to the agent for the preparation of this tax return, including any applicable schedules
- is true and correct; and
- I authorise the agent to lodge this tax return.

| Signature of Partner, Trustee, or Director | <u>G DUSEN</u><br>G Olsen (Sep 28, 2022 16:15 GMT+10) | Date | Sep 28, 2022 |
|--------------------------------------------|-------------------------------------------------------|------|--------------|
| Director                                   | G Olsen (Sep 28, 2022 16:15 GMT+10)                   | Date | Sep 28, 2022 |

#### ELECTRONIC FUNDS TRANSFER CONSENT

This declaration is to be completed when an electronic funds transfer (EFT) of a refund is requested and the tax return is being lodged through an approved ATO electronic channel.

This declaration must be signed by the partner, trustee, director or public officer prior to the EFT details being transmitted to the Tax Office. If you elect for an EFT, all details below must be completed.

Important: Care should be taken when completing EFT details as the payment of any refund will be made to the account specified.

Sep 28, 2022 16:15 GMT+10)

| Account Name   | Macquarie-CashManage |                  |        |
|----------------|----------------------|------------------|--------|
| Account Number | 182512 961570140     | Client Reference | GAOLSF |
|                |                      |                  |        |

Date Sep 28, 2022

I authorise the refund to be deposited directly to the specified account

Signature

#### **Tax Agent's Declaration**

#### I declare that:

- I have prepared this tax return in accordance with the information supplied by the partner, trustee, director or public officer
- I have received a declaration made by the entity that the information provided to me for the preparation of this tax return is true and correct; and
- I am authorised by the partner, trustee, director or public officer to lodge this tax return, including any applicable schedules.

| Agent's signature | Michelle Gargar   | <sub>Date</sub> Sep 28, 2022 |
|-------------------|-------------------|------------------------------|
| Contact name      | Michelle Gargar   | Client Reference GAOLSF      |
| Agent's Phone Nun | nber +61756496824 | Tax Agent Number 25966377    |

## Superannuation lump sum pre-payment statement

Warning: This form has been designed to assist you to prepare the Australian Tax Office's Superannuation lump sum pre-payment statement. It cannot be lodged with the Australian Tax Office and should not be given to fund members.

# PART 1 – SUPERANNUATION PROVIDER TO COMPLETE

## Section A: Superannuation provider details

#### 1 Superannuation fund, ADF, RSA or annuity provider name

GARY OLSEN SUPERANNUATION FUND

#### 2 Postal address

| 00    | CEAN SANDS                               |                        |   |                 |          |
|-------|------------------------------------------|------------------------|---|-----------------|----------|
|       | /11-17 HUGHES AVENUE                     |                        |   |                 |          |
|       |                                          |                        |   |                 |          |
| Sub   | burb/town/locality                       |                        |   | State/territory | Postcode |
| MA    | AIN BEACH                                |                        |   | QLD             | 4217     |
| 3     | Australian business number (ABN) or w    | ithholder payer number |   |                 |          |
|       | 19308386113                              |                        |   |                 |          |
| 4     | Authorised contact person                |                        |   |                 |          |
| Title | e: MR                                    |                        |   |                 |          |
| Fam   | nily name                                |                        |   |                 |          |
| OL    | SEN                                      |                        |   |                 |          |
| First | t given name                             | Other given names      |   |                 |          |
| GA    | ARY ORMONDE ERNEST                       |                        |   |                 |          |
| 5     | Daytime phone number (include area code) | 0401842421             | ] |                 |          |

## Section B: Member's details

#### 6 Your full name

| Title:     | MR                                                   |                   |                 |                  |
|------------|------------------------------------------------------|-------------------|-----------------|------------------|
| Family n   | ame                                                  |                   |                 |                  |
| OLSE       | N                                                    |                   |                 |                  |
| First give | n name                                               | Other given names |                 |                  |
| GARY       | ORMONDE ERNEST                                       |                   |                 |                  |
| OCEA       | urrent postal address<br>N SANDS<br>17 HUGHES AVENUE |                   |                 |                  |
| r          | own/locality<br>BEACH                                |                   | State/territory | Postcode<br>4217 |

8 Date of birth PROVIDED

## Section C: Superannuation lump sum payment details

| 9  | Lump sum payment is calculated to this date | 3 MARCH 2022      |          |
|----|---------------------------------------------|-------------------|----------|
| 10 | Superannuation lump su                      | components        |          |
|    | Taxable component                           |                   |          |
|    | Taxed element                               | 7735.06           |          |
|    | Untaxed element                             |                   |          |
|    | Tax-free component                          | 10614.94          |          |
|    | Total amount                                | 18350.00          |          |
| 11 | Preservation amounts of                     | he superannuation | lump sum |
|    | Preserved amount                            | 6                 |          |
|    | Restricted non-preserved                    | 6                 |          |
|    | Unrestricted non-preserved                  | <b>1</b> 8350.00  |          |

Section D: Superannuation provider's signature

\$

18350.00

12 Date the statement is issued to the member

13 Member is to return statement by

**Total amount** 

14 Superannuation fund's, ADF's, RSA's or annuity provider's signature

Date

# PART 2 - MEMBER TO COMPLETE

## Section E: Cash amount

Pay me a gross cash amount of: \$ 18350.00 1 I understand that this amount may be subject to tax.

You may wish to speak with a tax professional or your superannuation fund, ADF, RSA or annuity provider to make sure you are aware of your tax obligations and superannuation roll over options.

## Section F: Rollover payment

Roll over my payment to: (provide the full name of fund, RSA or annuity provider) 2

**Fund ABN** 3

#### 4 Superannuation fund, ADF, RSA or annuity provider postal address:

| Sub | urb/town/locality          | State/territory | Postcode |
|-----|----------------------------|-----------------|----------|
|     |                            |                 |          |
| 5   | Member account number      |                 |          |
| 6   | Roll over an amount of: \$ |                 |          |

## Section G: Member's declaration

I authorise my superannuation lump sum to be paid as instructed on this statement.

Name (print in block letters)

#### GARY ORMONDE ERNEST OLSEN

# Signature

| G Olsen                             |  |
|-------------------------------------|--|
| G Olsen (Sep 28, 2022 16:15 GMT+10) |  |

Date

Sep 28, 2022

You should keep a copy of the statement for your records for a period of five years.

Warning: This form has been designed to assist you to prepare the Australian Tax Office's Superannuation lump sum pre-payment statement. It cannot be lodged with the Australian Tax Office and should not be given to fund members.

## PAYG Payment Summary - Superannuation Lump Sum

Payment summary for year ending 30 June 2022

Warning: This form has been designed to assist you to prepare the Australian Tax Office's PAYG Payment Summary Statement. It cannot be lodged with the Australian Tax Office and should not be given to fund members.

| Section A: Payee details                                                                 |                                               |
|------------------------------------------------------------------------------------------|-----------------------------------------------|
| Tax file number PROVIDED                                                                 |                                               |
| Surname or family name                                                                   |                                               |
| OLSEN                                                                                    |                                               |
| Given name(s)                                                                            |                                               |
| GARY ORMONDE ERNEST                                                                      |                                               |
| Residential address                                                                      |                                               |
| OCEAN SANDS 59/11-17 HUGHES AVENUE                                                       |                                               |
| Suburb/town/locality                                                                     | State/territory Postcode                      |
| MAIN BEACH                                                                               | QLD 4217                                      |
| Day         Month         Year           Date of birth (if known)         PROVIDED       |                                               |
| Section B: Payment details                                                               |                                               |
| Date of payment 03 MARCH 2022                                                            |                                               |
| TOTAL TAX WITHHELD \$                                                                    |                                               |
| Taxable component                                                                        |                                               |
| Taxed element \$7735.06                                                                  |                                               |
|                                                                                          |                                               |
| Untaxed element \$                                                                       |                                               |
| Tax-free component \$10614.94                                                            |                                               |
| Is this payment a death benefit? No X Yes                                                |                                               |
| Type of death benefit     Trustee of deceased estate     or No                           | n-dependant                                   |
| Section C: Payer details Australian business nu                                          | umber (ABN) or withholding payer number (WPN) |
| You <b>must</b> also complete this section 19308386113                                   | Branch<br>number                              |
| Name (use the same name that appears on your activity statement)                         |                                               |
| GARY OLSEN SUPERANNUATION FUND                                                           |                                               |
| Privacy – For information about your privacy visit our website at ato.gov.au/privacy     |                                               |
| DECLARATION – I declare that the information given on this form is complete and correct. |                                               |
| Signature of authorised person G Olsen (Sep 28, 2022 16:15 GMT+10)                       | Date Sep 28, 2022                             |

NOTICE TO PAYEE If this payment summary shows an amount in the total tax withheld box, you must lodge a tax return. If no tax was withheld, you may still have to lodge a tax return. If you have already lodged your tax return, you may need to lodge an amendment request. For more information about this payment summary, lodging your tax return or an amendment request, you can : - visit www.ato.gov.au - refer to TaxPack - phone 13 28 61

## Superannuation lump sum pre-payment statement

Warning: This form has been designed to assist you to prepare the Australian Tax Office's Superannuation lump sum pre-payment statement. It cannot be lodged with the Australian Tax Office and should not be given to fund members.

# **PART 1 – SUPERANNUATION PROVIDER TO COMPLETE**

## Section A: Superannuation provider details

#### Superannuation fund, ADF, RSA or annuity provider name 1

GARY OLSEN SUPERANNUATION FUND

#### 2 Postal address

|          | EAN SANDS<br>11-17 HUGHES AVENUE                                                    |                       |                     |          |
|----------|-------------------------------------------------------------------------------------|-----------------------|---------------------|----------|
| Subu     | urb/town/locality                                                                   |                       | <br>State/territory | Postcode |
| MA       | IN BEACH                                                                            |                       | QLD                 | 4217     |
| 3        | Australian business number (ABN) or wit<br>19308386113<br>Authorised contact person | thholder payer number |                     |          |
| Title:   | -                                                                                   |                       |                     |          |
|          | ily name                                                                            |                       |                     |          |
| <u> </u> | SEN                                                                                 |                       |                     |          |
|          | given name                                                                          | Other given names     |                     |          |
|          | RY ORMONDE ERNEST                                                                   |                       |                     |          |
| 5        | Daytime phone number (include area code)                                            | 0401842421            |                     |          |
| Se       | ection B: Member's details                                                          |                       |                     |          |
| 6        | Your full name                                                                      |                       |                     |          |
| Title:   | MR                                                                                  |                       |                     |          |
| <u> </u> | ily name                                                                            |                       |                     |          |
| OL       | SEN                                                                                 |                       |                     |          |
| First    | given name                                                                          | Other given names     |                     |          |
| GA       | RY ORMONDE ERNEST                                                                   |                       |                     |          |
| 7        | Current postal address                                                              |                       |                     |          |
|          | EAN SANDS<br>11-17 HUGHES AVENUE                                                    |                       |                     |          |
| Subu     | urb/town/locality                                                                   |                       | State/territory     | Postcode |
|          |                                                                                     |                       |                     |          |

QLD

4217

8

MAIN BEACH

Date of birth PROVIDED

## Section C: Superannuation lump sum payment details

| 9  | Lump sum payment is<br>calculated to this date | 03 MARCH 2022                 |
|----|------------------------------------------------|-------------------------------|
| 10 | Superannuation lump su<br>Taxable component    | um components                 |
|    | Taxed element                                  | <b>\$</b> 7735.06             |
|    | Untaxed element                                | \$                            |
|    | Tax-free component                             | <b>\$</b> 10614.94            |
|    | Total amount                                   | <b>\$</b> 18350.00            |
| 11 | Preservation amounts o                         | f the superannuation lump sum |
|    | Preserved amount                               | \$                            |
|    | Restricted non-preserved                       | \$                            |
|    | Unrestricted non-preserved                     | <b>\$</b> 18350.00            |

Section D: Superannuation provider's signature

18350.00

\$

12 Date the statement is issued to the member

13 Member is to return statement by

**Total amount** 

14 Superannuation fund's, ADF's, RSA's or annuity provider's signature

Date

# PART 2 - MEMBER TO COMPLETE

## Section E: Cash amount

Pay me a gross cash amount of: \$ 18350.00 1 I understand that this amount may be subject to tax.

You may wish to speak with a tax professional or your superannuation fund, ADF, RSA or annuity provider to make sure you are aware of your tax obligations and superannuation roll over options.

## Section F: Rollover payment

Roll over my payment to: (provide the full name of fund, RSA or annuity provider) 2

**Fund ABN** 3

#### 4 Superannuation fund, ADF, RSA or annuity provider postal address:

| Sub | burb/town/locality         | State/territory | Postcode |
|-----|----------------------------|-----------------|----------|
|     |                            |                 |          |
| 5   | Member account number      |                 |          |
| 6   | Roll over an amount of: \$ |                 |          |

## Section G: Member's declaration

I authorise my superannuation lump sum to be paid as instructed on this statement.

Name (print in block letters)

#### GARY ORMONDE ERNEST OLSEN

## Signature G Olsen Date ep 28, 2022 16:15 GMT+10) Sep 28, 2022 You should keep a copy of the statement for your records for a period of five years.

Warning: This form has been designed to assist you to prepare the Australian Tax Office's Superannuation lump sum pre-payment statement. It cannot be lodged with the Australian Tax Office and should not be given to fund members.

## PAYG Payment Summary - Superannuation Lump Sum

Payment summary for year ending 30 June 2022

Warning: This form has been designed to assist you to prepare the Australian Tax Office's PAYG Payment Summary Statement. It cannot be lodged with the Australian Tax Office and should not be given to fund members.

| Section A: Payee details                                                                    |
|---------------------------------------------------------------------------------------------|
| Tax file number PROVIDED                                                                    |
| Surname or family name OLSEN                                                                |
| Given name(s)                                                                               |
| GARY ORMONDE ERNEST                                                                         |
| Residential address                                                                         |
| OCEAN SANDS                                                                                 |
| Suburb/town/locality Postcode                                                               |
| MAIN BEACH QLD 4217                                                                         |
| Date of birth (if known) PROVIDED                                                           |
| Section B: Payment details                                                                  |
| Date of payment 03 MARCH 2022                                                               |
| TOTAL TAX WITHHELD \$                                                                       |
| Taxable component                                                                           |
| Taxed element \$7735.06                                                                     |
| Untaxed element \$                                                                          |
| Tax-free component \$10614.94                                                               |
| Is this payment a death benefit? No $X$ Yes                                                 |
| Type of death benefit     Trustee of deceased estate     or Non-dependant                   |
| Section C: Payer details Australian business number (ABN) or withholding payer number (WPN) |
| You must also complete this section 19308386113 Branch number                               |
|                                                                                             |
| Name (use the same name that appears on your activity statement)                            |
| GARY OLSEN SUPERANNUATION FUND                                                              |
| Privacy – For information about your privacy visit our website at ato.gov.au/privacy        |
| DECLARATION – I declare that the information given on this form is complete and correct.    |
| Signature of<br>authorised<br>person Date Sep 28, 2022 16:15 GMT+10)                        |

NOTICE TO PAYEE If this payment summary shows an amount in the total tax withheld box, you must lodge a tax return. If no tax was withheld, you may still have to lodge a tax return. If you have already lodged your tax return, you may need to lodge an amendment request. For more information about this payment summary, lodging your tax return or an amendment request, you can : - visit www.ato.gov.au - refer to TaxPack - phone 13 28 61



30 August 2022

Reference number: 124290214

The Trustees Gary Olsen Superannuation Fund c/o Superannuation Professionals PO Box 5535 **GOLD COAST MC QLD 9726** 

Dear Trustees,

#### SECTION 295.390 ACTUARY'S CERTIFICATE OF EXEMPT INCOME

This certificate has been prepared for the Trustees of Gary Olsen Superannuation Fund to certify the exempt income proportion in accordance with section 295.390 of the Income Tax Assessment Act ("ITAA") 1997 for the 2021/22 income year.

I hereby certify that the proportion of the applicable income of Gary Olsen Superannuation Fund ("the Fund") for the year ending 30 June 2022 that should be exempt from income tax is: **70.262%** 

This exempt income proportion does not apply to income earned on segregated current pension assets and segregated non-current assets.

Further details of my calculation and the information on which it is based are contained in the appendices and covering email. These form part of my report and should be read in their entirety.

- Appendix A: Information used to calculate the exempt income proportion
- Appendix B: Fund liabilities
- Appendix C: Exempt current pension income result and adequacy opinion
- Appendix D: Apportioning expenses

I confirm that this actuarial certificate has been prepared in accordance with Professional Standard 406 issued by the Institute of Actuaries of Australia and other relevant professional standards and guidance notes.

Yours sincerely,

Doug McBirnie, B.Sc. (Hons), FIAA

This certificate has been prepared by Accurium Pty Limited, ABN 13 009 492 219 (Accurium). It is not intended to be legal advice and should not be relied upon as such. Before acting on any of the information contained in this certificate we recommend that you obtain appropriate professional advice. Accurium has prepared the certificate based on the data provided by you (or on your behalf). Whilst all care is taken in the preparation of this certificate no warranty is given and Accurium accepts no responsibility for errors or omissions beyond our reasonable control. For further information about the terms of our services, please refer to the terms and conditions at www.accurium.com.au

### Fund data and financials

This certificate has been prepared at the request of, and based on data supplied by, Superannuation Professionals on behalf of the Trustees for the 2021/22 income year. A summary of the data supplied to us for the purpose of calculating the exempt income proportion is provided below:

| Name of fund: | Gary Olsen Superannuation Fund |
|---------------|--------------------------------|
| Fund ABN:     | 19308386113                    |
| Trustee:      | Furniture Discounts Pty Ltd    |
| Member:       | (1) Gary Ormonde Ernest Olsen  |

|                                                                                                                                     | Member 1    |
|-------------------------------------------------------------------------------------------------------------------------------------|-------------|
| Date of birth                                                                                                                       | 29 Mar 1951 |
| Value of retirement phase income streams as at 1 Jul 2021                                                                           | \$1,968,745 |
| Value of retirement phase income streams at 1 Jul 2021<br>excluding liabilities in respect to segregated current pension<br>assets. | \$1,968,745 |

The aggregate operating statement information is:

| Assets available at 1 July 2021                 | \$2,795,666 |
|-------------------------------------------------|-------------|
| Less                                            |             |
| Accumulation account withdrawals                | \$24,245    |
| Pension payments and lump sum withdrawals       | \$49,225    |
| Equals                                          |             |
| Balance before income and expenses              | \$2,722,196 |
| Preliminary net income                          | (\$152,425) |
| Gross assets available at year end (before tax) | \$2,569,772 |

We understand that the financial information provided to us when applying for this certificate may be unaudited. Should the financial information provided to us change, as a result of audit or otherwise, this may affect the results of our calculations and we recommend you apply for an amended certificate.

In addition to relying on the data provided to us, we have made the following assumption when completing this actuarial certificate:

 The tax exempt percentage calculation was completed based on the data supplied to us, no further assumptions were required.

The information provided to us indicated that this Fund had disregarded small fund assets, as defined in section 295.387 of the ITAA 1997. The Fund therefore had no segregated current pension assets or segregated noncurrent assets and could not use the segregated method to claim exempt current pension income during the income year.

#### Minimum pension standards

Based on the information provided, the Fund contains only accumulation and account-based type income stream benefits (commonly referred to as pensions). These include allocated pensions, market linked pensions, and account-based income streams (including transition to retirement pensions). The Fund contains no other types of income stream benefits such as defined benefits in growth or pension phase.

The Superannuation Industry Supervision (SIS) Regulations for account-based income streams include a requirement for a minimum amount to be paid to the member over the year depending on the member's age, opening account balance date of commencement. Where the minimum pension standards are not met the earnings on the assets supporting that income stream may not be eligible for an exemption from income tax, and the exempt income proportion shown in this certificate may not be correct. It was confirmed upon submission of the data for this report that all assets shown as supporting retirement phase superannuation income streams are eligible for an exemption from income tax by virtue of having met the minimum pension standards for the Income year. We have not checked that this is the case and recommend that the Fund's auditor satisfies him or herself that the relevant standards have been met.

#### Segregated current pension assets

Section 295.385 of the ITAA 1997 defines segregated current pension assets as those assets that are set aside to solely support retirement phase income streams. Assessable income (excluding non-arm's length income and assessable contributions) earned on these assets is exempt from income tax.

Guidance from the Australian Tax Office states that where a fund's only superannuation liabilities are in respect of account-based retirement phase income streams at a particular point in time, the fund's assets are deemed to be segregated current pension assets. The eligible income earned during a period where a fund is 100% in retirement phase is therefore exempt from tax under the segregated method.

However, as long as the fund was not solely in retirement phase for the entire income year, trustee(s) can choose to treat periods of the year where the fund is 100% in retirement phase as unsegregated and therefore claim exempt income solely using the proportionate method. Trustee(s) must choose to claim exempt income in this manner as, if no choice is made, periods which are 100% in retirement phase must claim exempt income under the segregated method.

An exception to the above is where a fund has disregarded small fund assets and is therefore unable to use the segregated method. Disregarded small fund assets are defined under section 295.387 of ITAA 1997 and apply where an SMSF or small-APRA fund have a retirement phase income stream in an income year and at the previous 30 June:

- A member of the fund had a total superannuation balance (including accounts outside that fund) of over \$1.6 million, and
- That member was the recipient of a retirement phase income stream in any fund.

A fund will not have disregarded small fund assets if all fund assets were solely supporting retirement phase interests for the entire income year.

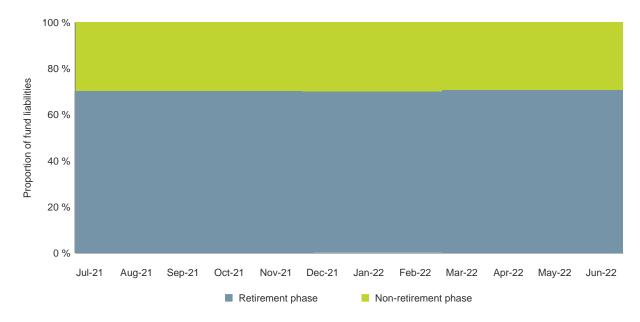
Based on the information provided, our calculations assume that:

• The Fund had disregarded small fund assets for the 2022 income year and therefore had no segregated current pension assets.

#### Segregated non-current assets

Segregated non-current assets as defined in section 295.395 of ITAA 1997 are those assets set aside solely to support non-retirement phase superannuation liabilities such as accumulation interests. A separate actuary's certificate is required in order to segregate such assets. We understand that the Fund had no segregated non-current assets during the income year.

### Illustration of liabilities



The following chart illustrates the Fund's liabilities during the income year:

The green non-retirement phase liabilities represent accumulation interests, reserves and non-retirement phase transition to retirement income streams in the Fund over the income year. The grey unsegregated retirement phase liabilities represent retirement phase income streams that were not segregated current pension assets.

The liabilities shown in grey and green are those that are used to calculate the exempt income proportion. These liabilities are known as 'unsegregated' and eligible income earned on assets supporting these liabilities will claim ECPI based on the exempt income proportion in this actuarial certificate.

## Exempt income proportion

Superannuation funds claiming exempt current pension income ("ECPI") under section 295.390 of the ITAA 1997, known as the proportionate or unsegregated method, are required to obtain an actuary's certificate prior to lodgement of the fund's income tax return. The proportion of the applicable income, excluding income earned on segregated current pension assets and segregated non-current assets, for the year ending 30 June 2022 that should be exempt from income tax is calculated as follows:

| Average value of current pension liabilities |   | \$1,931,610 |   | 70.0000/ |
|----------------------------------------------|---|-------------|---|----------|
| Average value of superannuation liabilities  | = | \$2,749,171 | = | 70.262%  |

Within the requirements of legislation and the Fund's Trust Deed and Rules, the Trustees may have discretion about how income and expenses are allocated at the member level. We have not checked the terms of the Fund's Trust Deed and Rules. The daily weighted average calculation of the exempt income proportion provides a fair and reasonable method of apportioning these items between the member accounts at year end for income earned on assets that are not segregated assets and is provided below:

|                              | Member 1 | Fund    |
|------------------------------|----------|---------|
| Exempt income proportion     | 70.262%  | 70.262% |
| Non-exempt income proportion | 29.738%  | 29.738% |

The above proportions are unlikely to be appropriate for allocating income earned on segregated assets.

# Calculating the fund's exempt current pension income for the purpose of your tax return

The exempt income proportion is applied to net ordinary assessable income including net capital gains, but excluding assessable contributions, non-arm's length income and income including capital gains or losses derived from any segregated assets. The Trustee would calculate ECPI as follows:

Total ECPI = Eligible income \* Exempt income proportion + Income on segregated current pension assets

Unutilised capital losses (except capital losses on segregated current pension assets) can be carried forward until they can be offset against assessable capital gains.

### Adequacy opinion and methodology

By definition, the liabilities of an account-based member interest or reserve at a particular time, in the absence of any unusual terms or guarantees, are equal to the value of the assets backing it. Therefore no specific assumption has been made (or is needed) regarding rates of return on the Fund's assets; pension increases; or the liability calculation discount rate. As such, I am satisfied that the amount of the assets at the end of the year, if accumulated together with the Fund's future earnings and contributions, will provide the amount required to discharge in full the liabilities as they fall due. No recommendation is needed with regard to future contributions.

The average values used in the exempt income proportion are determined using a daily weighted average calculation which takes into account relevant information such as the opening balances of each member account, any reserves, and the size and timing of any member transactions during the income year. Unless otherwise stated, all member transactions including pension commencements and commutations are assumed to occur immediately at the start of each day. More information on the methodology used can be found at <a href="https://portal.accurium.com.au/content/certs/methodology-guide.pdf">https://portal.accurium.com.au/content/certs/methodology-guide.pdf</a>

#### Methods for apportioning expenses

A superannuation fund can generally deduct expenses to the extent they were incurred in producing assessable income. Where an expense can be attributed to solely producing assessable income then it can be deducted from assessable income it its entirety. Where it is solely attributable to non-assessable income it is entirely non-deductible. However, expenses that cannot be attributed to solely producing exempt income or solely producing assessable income need to be apportioned to determine how much can be deducted.

A fair and reasonable approach must be used to determine what proportion of such an expense can be deducted. A common industry approach has used the tax exempt proportion provided in the fund's actuarial certificate to determine an appropriate deductibility proportion as follows:

Expense deductibility proportion = 1 – actuarial exempt income proportion

This generally represents the proportion of fund's total income that is assessable during an income year. It is therefore a fair and reasonable approach to apportioning an expense that relates to the whole fund for that income year.

However, superannuation liabilities supported by segregated current pension assets are excluded from the actuarial exempt income proportion calculation. This includes assets which were deemed to be segregated at a particular time due to the fund only having retirement phase superannuation liabilities at that time.

Where a fund does have segregated current pension assets, the approach above is likely to underestimate the extent to which an expense was incurred in producing exempt income, and therefore overstate the amount that can be reasonably deducted.

For those funds wishing to use the actuarial exempt income proportion as the basis for the deductibility of expenses we have determined below a deductibility proportion that takes into account all fund liabilities over the income year. This may be different to (1 – actuarial exempt income proportion) where the fund has segregated current pension assets and may be a fair and reasonable deductible proportion for expenses which must be apportioned and relate to the whole income year.

### Expense deductibility proportion

The following deductible proportion has been determined based on all fund liabilities, including any segregated current pension assets identified in Appendix B, using the same methodology as the exempt income proportion described in Appendix C.

| Expense deductibility proportion: | 29.738% |
|-----------------------------------|---------|
|                                   |         |

This is not intended to be tax advice and you should determine whether this deductible proportion is appropriate for this fund and for each relevant fund expense prior to use.

## SELF-MANAGED SUPERANNUATION FUND INDEPENDENT AUDITOR'S REPORT

Approved SMSF auditor details Name: Anthony William Boys Business name: SUPER AUDITS Business postal address: Box 3376 RUNDLE MALL 5000 SMSF auditor number (SAN): 100014140

Self-managed superannuation fund details

Self-managed superannuation fund (SMSF) name: Gary Olsen Superannuation Fund

Australian business number (ABN) or tax file number (TFN): 19 308 386 113

Address: Ocean Sands 59/11-17 Hughes Avenue, MAIN BEACH QLD 4217

Year of income being audited 1 July 2021 – 30 June 2022

To the SMSF trustee

To the trustee of the Gary Olsen Superannuation Fund

Liability limited by a scheme approved under Professional Standards Legislation 23 154 028 216 2 Box 3376, Rundle Mall SA 5000 0 0410 712 708 tony.boys32@gmail.com www.superaudits.com.au

AUDITING DUE DILIGENCE FORENSIC ACCOUNTING

#### Part A: Financial audit

#### Opinion

I have audited the special purpose financial report of the Gary Olsen Superannuation Fund comprising; the Profit & Loss Statement for the financial year ending 30 June 2022, the Balance Sheet as at 30 June 2022 and the Notes to and forming part of the Accounts for the year ended 30 June 2022 of the Gary Olsen Superannuation Fund for the year ended 30 June 2022.

In my opinion, the financial report, presents fairly, in all material respects, in accordance with the accounting policies described in the notes to the financial report, the financial position of the fund at 30 June 2022 and the results of its operations for the year then ended.

#### Basis for Opinion

My audit has been conducted in accordance with Australian Auditing Standards<sup>1</sup>. My responsibilities under those standards are further described in the Approved SMSF Auditor's Responsibilities for the Audit of the Financial Report section of this report. I am independent of the SMSF in accordance with the auditor independence requirements of the Accounting Professional and Ethical Standards Board's APES 110 Code of Ethics for Professional Accountants (including Independence Standards) (the Code) that are relevant to this audit and as required by the Superannuation Industry (Supervision) Regulations 1994 (SISR). I have also fulfilled my other ethical responsibilities in accordance with the Code. In particular, neither myself, my firm or my network firm assumed a management responsibility for the fund. My firm did not prepare the financial statements for the fund but it was only a routine or mechanical service and appropriate safeguards were applied). Where my firm provided any other non-assurance services to the fund, we are satisfied that those services were not prohibited under the Code and any independence threats arising have been eliminated or reduced to an acceptable level by the application of safeguards.

I believe that the audit evidence I have obtained is sufficient and appropriate to provide a basis for my audit opinion.

#### Emphasis of Matter - Basis of accounting

I draw attention to note 1 of the financial report, which describes the basis of accounting. The financial report has been prepared to assist the Gary Olsen Superannuation Fund meet the requirements of the SMSF's governing rules, the Superannuation Industry (Supervision) Act 1993 (SISA) and the SISR. As a result, the financial report may not be suitable for other purposes and should not be distributed to parties other than the trustee. My opinion is not modified in respect of this matter.

2

Liability limited by a scheme approved under Professional Standards Legislation

AUDITING

FORENSIC ACCOUNTING

<sup>&</sup>lt;sup>1</sup>The Australian Auditing Standards issued by the Auditing and Assurance Standards Board.

#### Responsibilities of SMSF trustee for the financial report

Each SMSF trustee (individual trustee or director of the corporate trustee) is responsible for the preparation and fair presentation of the financial report in accordance with the financial reporting requirements of the SMSF's governing rules, the SISA and the SISR. Each trustee is also responsible for such internal controls as they determine are necessary to enable the preparation and fair presentation of a financial report that is free from material misstatement, whether due to fraud or error.

In preparing the financial report, the trustee is responsible for assessing the fund's ability to continue as a going concern, disclosing, as applicable, matters relating to going concern and using the going concern basis of accounting unless the trustee intend to wind-up the fund, or have no realistic alternative but to do so. The going concern basis of accounting is appropriate when it is reasonably foreseeable that the fund will be able to meet its liabilities as they fall due.

Each SMSF trustee is responsible for overseeing the fund's financial reporting process.

#### Approved SMSF auditor's responsibilities for the audit of the financial report

My objectives are to obtain reasonable assurance about whether the financial report as a whole is free from material misstatement, whether due to fraud or error, and to issue an auditor's report that includes my opinion. Reasonable assurance is a high level of assurance, but is not a guarantee that an audit conducted in accordance with the Australian Auditing Standards will always detect a material misstatement when it exists. Misstatements can arise from fraud or error and are considered material if, individually or in aggregate, they could reasonably be expected to influence the economic decisions of trustee taken on the basis of this financial report.

As part of an audit in accordance with Australian Auditing Standards, I exercise professional judgment and maintain professional scepticism throughout the audit. I also:

- Identify and assess the risks of material misstatement of the financial report, whether due to fraud or error, design and perform audit procedures responsive to those risks, and obtain audit evidence that is sufficient and appropriate to provide a basis for my opinion. The risk of not detecting a material misstatement resulting from fraud is higher than for one resulting from error, as fraud may involve collusion, forgery, intentional omissions, misrepresentations, or the override of internal control.
- Obtain an understanding of internal controls relevant to the audit in order to design audit procedures that are appropriate in the circumstances, but not for the purpose of expressing an opinion on the effectiveness of the fund's internal control.
- Evaluate the appropriateness of accounting policies used and the reasonableness of accounting estimates and related disclosures made by the trustee.

AUDITING DUE DILIGENCE FORENSIC ACCOUNTING

- Conclude on the appropriateness of trustees' use of the going concern basis of accounting and, based on the audit evidence obtained, whether a material uncertainty exists related to events or conditions that may cast significant doubt on the fund's ability to continue as a going concern. If I conclude that a material uncertainty exists, I am required to draw attention in the auditor's report to the related disclosures in the financial report or, if such disclosures are inadequate, to modify my opinion. My conclusions are based on the audit evidence obtained up to the date of the auditor's report. However, future events or conditions may cause the fund to cease to continue as a going concern.
- Evaluate the overall presentation, structure and content of the financial report, including the disclosures, and whether the financial report represents the underlying transactions and events in a manner that achieves fair presentation.

I have communicated with the trustee and or the trustee's authorised representative regarding, among other matters, the planned scope and timing of the audit and significant audit findings, including any significant deficiencies in internal control that I identify during the audit.

#### Part B: Compliance engagement Opinion

I have undertaken a reasonable assurance engagement on the Gary Olsen Superannuation Fund's compliance, in all material respects, with applicable provisions of the SISA and the SISR as listed below ("the listed provisions") for the year ended 30 June 2022.

Sections: 17A, 34, 35AE, 35B, 35C (2), 35 (D) (1), 52 (2), 62, 65, 66, 67,67A, 67B, 82-85, 103, 104, 104A, 105, 109, 126K

Regulations: 1.06(9A), 4.09, 4.09A, 5.03, 5.08, 6.17, 7.04, 8.02B, 13.12, 13.13, 13.14, 13.18AA 13.22 (B and C)

In my opinion, each trustee of the Gary Olsen Superannuation Fund has complied, in all material respects, with the listed provisions, for the year ended 30 June 2022

#### Basis for Opinion

I have conducted my engagement in accordance with Standard on Assurance Engagements ASAE 3100 Compliance Engagements issued by the Auditing and Assurance Standards Board.

I believe that the evidence I have obtained is sufficient and appropriate to provide a basis for my opinion.

#### Independence and quality control

I have complied with the independence and other ethical requirements relating to assurance engagements and applied Auditing Standards ASQC 1 Quality Control for Firms that Perform Audits and Reviews of Financial Reports and Other Financial Information, and Other Assurance Engagements in undertaking this assurance engagement. In particular, neither myself, my firm or my network firm assumed a management responsibility for the fund. Where my firm provided any other non-assurance services to the fund, we are satisfied that those services were not prohibited under the Code and any independence threats arising have been eliminated or reduced to an acceptable level by the application of safeguards.

AUDITING DUE DILIGENCE FORENSIC ACCOUNTING

4



#### SMSF trustees' responsibilities

Each SMSF trustee is responsible for complying with the listed provisions and for the identification of risks that threaten compliance with the listed provisions, controls which will mitigate those risks and monitoring ongoing compliance.

#### Approved SMSF auditor's responsibilities

My responsibility is to express an opinion on the trustees' compliance, in all material respects, with the listed provisions for the year ended 30 June 2022. ASAE 3100 Compliance Engagements requires that I plan and perform my procedures to obtain reasonable assurance about whether the trustee has complied, in all material respects, with the listed provisions for the year ended 30 June 2022.

An assurance engagement to report on the trustees' compliance with the listed provisions involves performing procedures to obtain evidence about the compliance activity and controls implemented to meet the compliance requirements. The procedures selected depend on my judgement, including the identification and assessment of risks of material non-compliance.

My procedures included examination, on a test basis, of evidence supporting compliance with those requirements of the listed provisions for the year ended 30 June 2022.

These tests have not been performed continuously throughout the period, were not designed to detect all instances of non-compliance and have not covered any other provisions of the SISA and the SISR apart from those specified.

#### Inherent limitations

Due to the inherent limitations of an assurance engagement, together with the internal control structure it is possible that fraud, error, or non-compliance with the listed provisions may occur and not be detected.

A reasonable assurance engagement for the year ended 30 June 2022 does not provide assurance on whether compliance with the listed provisions will continue in the future.

SMSF Auditor: A.W. Boys

SMSF Auditor's signature

SMSF Auditor's signature Date: 12<sup>th</sup> September 2022

Liability limited by a scheme approved under Professional Standards Legislation

AUDITING DUE DILIGENCE

FORENSIC ACCOUNTING



The Trustees Gary Olsen Superannuation Fund Ocean Sands 59/11-17 Hughes Avenue MAIN BEACH QLD 4217 A.W. Boys Box 3376 Rundle Mall 5000 12<sup>th</sup> September 2022

Dear Trustee,

I have completed the audit of the Gary Olsen Superannuation Fund for the financial year ending 30 June 2022. The Trustee has complied in all material respects with the *Superannuation Industry (Supervision) Act 1993* and Regulations. *The trustee is requested to minute all nonstandard significant events and transactions in the AGM minutes of the Fund.* 

The Trustee is required to maintain the financial records of the Fund for a minimum of five years and the minutes of meetings are to be retained for ten years.

It is recommended that the trustee review their Investment Strategy annually to ensure the strategy meets the objectives of the members having regard to risk, return, liquidity and diversification of investments. Further, the trustee should determine whether the Fund should hold a contract of insurance that provides insurance cover for one or more members of the Fund.

Thank you for your professionalism and full cooperation throughout the audit process.

Should you have any queries regarding any of the above please contact me on 0410 712708.

Yours sincerely

SMSF Auditor's signature

Tony Boys SMSF Auditor Number (SAN) 100014140 Registered Company Auditor 67793

> AUDITING DUE DILIGENCE FORENSIC ACCOUNTING

Liability limited by a scheme approved under Professional Standards Legislation

6

# Appendix 1 – Explanation of listed sections and regulations in compliance engagement

This appendix is included to assist with the meaning of the legislation and regulations listed above

| Section or<br>Regulation | Explanation                                                                                                                                                                                             |
|--------------------------|---------------------------------------------------------------------------------------------------------------------------------------------------------------------------------------------------------|
| S17A                     | The fund must meet the definition of an SMSF                                                                                                                                                            |
| S35AE                    | The trustees must keep and maintain accounting records for a minimum of five years                                                                                                                      |
| S35B                     | The trustees must prepare, sign and retain accounts and statements                                                                                                                                      |
| S35C(2)                  | The trustees must provide the auditor with the necessary documents to complete the audit in a timely and professional manner; and within 14 days of a written request from the auditor                  |
| S62                      | The fund must be maintained for the sole purpose of providing benefits to any or all of the following:                                                                                                  |
|                          | fund members upon their retirement                                                                                                                                                                      |
|                          | fund members upon reaching a prescribed age                                                                                                                                                             |
|                          | <ul> <li>the dependants of a fund member in the case of the member's death before<br/>retirement</li> </ul>                                                                                             |
| S65                      | The trustees must not loan monies or provide financial assistance to any member or relative at any time during the financial year                                                                       |
| S66                      | The trustees must not acquire any assets (not listed as an exception) from any member or related party of the fund                                                                                      |
| S67                      | The trustees of the fund must not borrow any money or maintain an existing borrowing (not listed as an exception)                                                                                       |
| S67A & 67B               | The fund must comply with the limited recourse borrowing arrangement rules when borrowing to purchase single acquirable asset or replacement assets (not listed as an exception to the borrowing rules) |

| S82-85               | The trustees must comply with the in-house asset rules                                                                                                                           |
|----------------------|----------------------------------------------------------------------------------------------------------------------------------------------------------------------------------|
| S103                 | The trustees must keep minutes of all meetings and retain the minutes for a minimum of 10 years                                                                                  |
| S104                 | The trustees must keep up to date records of all trustee or director of corporate trustee changes and trustee consents for a minimum of 10 years                                 |
| S104A                | Trustees who became a trustee on or after 1 July 2007 must sign and retain a trustee declaration                                                                                 |
| S105                 | The trustees must ensure that copies of all member or beneficiary reports are kept for a minimum of 10 years                                                                     |
| S109                 | All investment transactions must be made and maintained at arms- length – that is, purchase, sale price and income from an asset reflects a true market value/rate of return     |
| S126K                | A disqualified person cannot be a trustee, investment manager or custodian of a superannuation fund                                                                              |
| Sub Reg 1.06<br>(9A) | Pension payments must be made at least annually, and must be at least the amount calculated under Schedule 7                                                                     |
| Reg 4.09             | Trustees must formulate, regularly review and give effect to an investment strategy for the fund                                                                                 |
| Reg 4.09A            | The assets of the SMSF must be held separately from any assets held by the trustee personally or by a standard employer sponsor or an associate of the standard employer sponsor |
| Reg 5.03             | Investment returns must be allocated to members in a manner that is fair and reasonable                                                                                          |
| Reg 5.08             | Member minimum benefits must be maintained in the fund until transferred, rolled over allotted (to the member's spouse) or cashed out in a permitted fashion                     |
| Reg 6.17             | Payments of member benefits must be made in accordance with Part 6 or Part 7A of the regulations and be permitted by the trust deed                                              |

| Reg 7.04    | Contributions can only be accepted in accordance with the applicable rules for the year being audited                     |
|-------------|---------------------------------------------------------------------------------------------------------------------------|
| Reg 8.02B   | When preparing accounts and statements required by subsection 35B(1) of SISA, an asset must be valued at its market value |
| Reg 13.12   | Trustees must not recognise an assignment of a super interest of a member or beneficiary                                  |
| Reg 13.13   | Trustees must not recognise a charge over or in relation to a member's benefits                                           |
| Reg 13.14   | Trustees must not give a charge over, or in relation to, an asset of the fund                                             |
| Reg 13.18AA | Investments in collectables and personal use assets must be maintained in accordance with prescribed rules                |

# Gary Olsen SF - 2022 Signing Pack

Final Audit Report

2022-09-28

| Created:        | 2022-09-28                                   |
|-----------------|----------------------------------------------|
| By:             | Ross Rickard (advice@finprof.com.au)         |
| Status:         | Signed                                       |
| Transaction ID: | CBJCHBCAABAAtOWdNygmqYl6iBO_qom93trttMoHoAnn |

# "Gary Olsen SF - 2022 Signing Pack" History

- Document created by Ross Rickard (advice@finprof.com.au) 2022-09-28 0:25:55 AM GMT- IP address: 139.218.117.210
- Document emailed to garyolsen1@bigpond.com for signature 2022-09-28 - 0:50:06 AM GMT
- Email viewed by garyolsen1@bigpond.com 2022-09-28 - 1:15:41 AM GMT- IP address: 101.179.110.145
- Signer garyolsen1@bigpond.com entered name at signing as G Olsen 2022-09-28 - 6:15:52 AM GMT- IP address: 101.179.110.145
- Document e-signed by G Olsen (garyolsen1@bigpond.com) Signature Date: 2022-09-28 - 6:15:53 AM GMT - Time Source: server- IP address: 101.179.110.145
- Document emailed to Michelle Gargar (michelle@pamilyaaccountants.com.au) for signature 2022-09-28 - 6:15:55 AM GMT
- Email viewed by Michelle Gargar (michelle@pamilyaaccountants.com.au) 2022-09-28 - 6:21:14 AM GMT- IP address: 110.143.236.6
- Document e-signed by Michelle Gargar (michelle@pamilyaaccountants.com.au) Signature Date: 2022-09-28 - 6:21:41 AM GMT - Time Source: server- IP address: 110.143.236.6
- Agreement completed. 2022-09-28 - 6:21:41 AM GMT