# **Workpapers - 2021 Financial Year**

J. A. & K. Superannuation Fund

Preparer: Jelly Cadiang Reviewer: Steven Lee Printed: 07 March 2022

# **Lead Schedule**

#### 2021 Financial Year

Code	Workpaper	CY Balance	LY Balance	Change	Status
23800	Distributions Received	(\$747.50)		100%	Completed
23900	Dividends Received	(\$2,947.27)	(\$1,588.21)	85.57%	Completed
24200	Contributions	(\$48,956.25)	(\$40,000.00)	22.39%	Completed
24700	Changes in Market Values of Investments	(\$30,191.84)	\$16,439.12	(283.66)%	Completed
24800	Changes in Market Values of Other Assets		(\$5,460.57)	100%	Completed
25000	Interest Received	(\$2,515.62)	(\$2,362.59)	6.48%	Completed
25500	Lease and Hire Income	(\$156,905.84)	(\$138,512.40)	13.28%	Completed
30100	Accountancy Fees	\$2,489.09	\$3,025.00	(17.72)%	Completed
30400	ATO Supervisory Levy	\$518.00	\$259.00	100%	Completed
30700	Auditor's Remuneration	\$909.09		100%	Completed
30800	ASIC Fees	\$55.00	\$54.00	1.85%	Completed
30900	Advisor Fees	\$200.00		100%	Completed
31500	Bank Charges	\$8.55	\$7.90	8.23%	Completed
33400	Depreciation	\$55,302.56	\$68,878.20	(19.71)%	Completed
39000	Life Insurance Premiums	\$4,059.72	\$3,551.07	14.32%	Completed
46000	Benefits Paid/Transfers Out	\$75,000.00		100%	Completed
48500	Income Tax Expense	\$23,717.06	(\$1,447.30)	(1738.71)%	Completed

Code	Workpaper	CY Balance	LY Balance	Change	Status
49000	Profit/Loss Allocation Account	\$80,005.49	\$97,156.78	(17.65)%	Completed
50000	Members	(\$897,142.27)	(\$817,136.78)	9.79%	Completed
60400	Bank Accounts	\$494,759.99	\$303,081.71	63.24%	Completed
60800	Term Deposits		\$170,020.12	100%	Completed
61800	Distributions Receivable	\$747.50		100%	Completed
68000	Sundry Debtors	\$25,371.77		100%	Completed
76000	Other Assets	\$226,047.60	\$279,274.00	(19.06)%	Completed
76550	Plant and Equipment (at written down value) - Unitised	\$4,304.64	\$5,380.80	(20)%	Completed
77600	Shares in Listed Companies (Australian)	\$111,962.34	\$57,080.69	96.15%	Completed
78200	Units in Listed Unit Trusts (Australian)	\$38,532.00		100%	Completed
84000	GST Payable/Refundable	(\$1,796.35)	(\$6,977.00)	(74.25)%	Completed
85000	Income Tax Payable /Refundable	(\$15,534.12)	(\$3,734.38)	315.98%	Completed
86000	PAYG Payable	(\$2,526.00)	(\$3,861.00)	(34.58)%	Completed
89000	Deferred Tax Liability/Asset	\$15,272.90	\$16,871.84	(9.48)%	Completed
А	Financial Statements				Completed
В	Permanent Documents				Completed
С	Other Documents				Completed

Code	Workpaper	CY Balance	LY Balance	Change	Status
D	Pension Documentation				Completed
E	Estate Planning				Completed

# 23800 - Distributions Received

#### 2021 Financial Year

Preparer Jelly Cad	iang Reviewer Steven Lee	Status	s Completed	
Account Code	Description	CY Balance	LY Balance	Change
NDQ.AX1	Betashares Nasdaq 100 Etf	(\$747.50)		100%
	TOTAL	CY Balance	LY Balance	_
		(\$747.50)		_

### **Supporting Documents**

- O Distribution Reconciliation Report (Report)
- O Distribution\_NDQ.pdf NDQ.AX1

#### **Standard Checklist**

- ✓ Attach a copy of all Tax Statements
- ☑ Attach a copy of Distribution Reconciliation Report
- ☑ Ensure all Distributions have been reviewed on <u>Distribution Tax Automation</u>

# **Distribution Reconciliation Report**

For The Period 01 July 2020 - 30 June 2021

	Non Primary Production Income (A) * 1		A) * <sub>1</sub>		Distribut	ed Capital Gains	(B) * <sub>2</sub>		Foreign In	come* <sub>3</sub>	Non-Assessable					
Date	Payment Received	Franked	Unfranked	Interest/ Other	Franking Credits	Discounted (After Discount)	Rate * 5	CGT Concession	Indexed	Other	Foreign Income	Foreign Credits	Tax Exempt	Tax Free	Γax Deferred / AMIT <sup>*</sup> <sub>6</sub>	Taxable Income
Units in Liste	d Unit Trusts (Aus	tralian)														
NDQ.AX Beta	ashares Nasdaq 100	) Etf														
30/06/2021	747.50						S								0.00	
30/06/2021	0.00	0.00	0.00	0.00	0.00	684.38	1	684.38	0.00	0.00	40.74	31.02	0.00	0.00	0.00	756.14
	747.50	0.00	0.00	0.00	0.00	684.38		684.38	0.00	0.00	40.74	31.02	0.00	0.00	0.00	756.14
Net C	Cash Distribution:	747.50														
_	747.50	0.00	0.00	0.00	0.00	684.38		684.38	0.00	0.00	40.74	31.02	0.00	0.00	0.00	756.14

# **Distribution Reconciliation Report**

For The Period 01 July 2020 - 30 June 2021

		Non	Primary Produ	ıction Income (	A) * <sub>1</sub>		Distribute	ed Capital Gains	(B) * <sub>2</sub>		Foreign In	come* <sub>3</sub>		lon-Assessa	ble	
Date	Payment Received	Franked	Unfranked	Interest/ Other	Franking Credits	Discounted (After Discount)	Rate * 5	CGT Concession	Indexed	Other	Foreign Income	Foreign Credits	Tax Exempt	Tax Free	Tax Deferred / AMIT*6	Taxable Income
TOTAL	747.50	0.00	0.00	0.00	0.00	684.38		684.38	0.00	0.00	40.74	31.02	0.00	0.00	0.00	756.14

#### **Total Distributed Gains**

Discount Rate	Discounted	Gross
Superfund 1/3	0.00	0.00
Individual 50%(I)	684.38	1,368.76
Total	684.38	1,368.76

<sup>\* 1</sup> Summary of Non Primary Production Income (A)

Tax Label	Franked	Unfranked	Interest/Other	Less Other Deduction	Income Before Credits * 7	Franking Credits	Total Including Credits
11M Gross trust distributions	0.00	0.00	0.00	0.00	0.00	0.00	0.00

<sup>\* 2</sup> Forms part of the Net Capital Gains calculation for Tax Label 11A.

Taxable Income in the SMSF Annual Return will be different due to application of Capital Losses in Net Capital Gain calculation and application of different discount method.

<sup>\*&</sup>lt;sub>3</sub> Forms part of the Foreign Credits calculation for Tax Label 11D, D1, 13C1.

<sup>\* 4</sup> Taxable Income is designed to match Tax Statement provided by Fund Manager.

<sup>\*5</sup> This is the discount rate selected for the transaction. "S" being Super Funds at 1/3 and "I" being Individual at 50%.

<sup>\*6</sup> AMIT cost base net increase is reflected as negative amount i.e. negative tax deferred and AMIT cost base net decrease is reflected as positive amount i.e. positive tax deferred.

<sup>\*&</sup>lt;sub>7</sub> Sum of Income Before Credits reconciles with Taxable Trust Distributions in Statement of Taxable Income.

Variance between Payment Received and Net Cash Distribution.



PO BOX 3076 DURAL NSW 2158

Responsible Entity: BetaShares Capital Ltd ABN 78 139 566 868 | AFSL 341181 ARSN 169 907 564

Part A: Your details

All Registry communications to: C/- Link Market Services Limited Locked Bag A14, Sydney South, NSW, 1235

Telephone: +61 1300 420 094

ASX Code: NDQ

Email: registrars@linkmarketservices.com.au Website: www.linkmarketservices.com.au

005 032000

J A & K PTY LTD <J A & K SUPER FUND A/C> **Date:** 31 July 2021 **Reference No.:** X\*\*\*\*\*\*1749

# BETASHARES NASDAQ 100 ETF Attribution Managed Investment Trust Member Annual Statement for the year ended 30 June 2021

Part B: Summary of 2021 tax return (supplementary section) items for a resident individual Non Australian residents should seek independent Australian tax advice.

Tax return (supplementary section)	Amount	Tax return label
Share of net income from trusts, less net capital gains, foreign income and franked distributions	\$0.00	13U
Franked distribution from trusts	\$0.00	13C
Other deductions relating to non-primary production income	\$0.00	13Y
Share of franking credits from franked dividends	\$0.00	13Q
Share of credit for foreign resident withholding amounts (excluding capital gains)	\$0.00	13A
Share of credit for tax amounts withheld	\$662.00	13R
Net capital gain	\$684.38	18A
Total current year capital gains	\$1,368.76	18H
Credit for foreign resident capital gains withholding amounts	\$0.00	18X
Assessable foreign source income	\$71.76	20E
Other net foreign source income	\$71.76	20M
Australian franking credits from a New Zealand franking company	\$0.00	20F
Foreign income tax offset *	\$31.02	200
Early stage venture capital limited partnership: current year tax offset	\$0.00	T7K
Early stage investor: current year tax offset	\$0.00	T8L
Other refundable tax offsets: Exploration credits	\$0.00	T9P

<sup>\*</sup>To work out your foreign income tax offset (FITO) entitlement, see **20 Foreign source income and foreign assets or property** or the Guide to foreign tax offset rules 2021.

#### Part B: Capital gains tax information - Additional information for item 18

	Amount	
Capital gains - discounted method	\$1,368.76	(gross amount)
Capital gains - indexation method	\$0.00	
Capital gains - other method	\$0.00	
Total current year capital gains	\$1,368.76	



	Cash	Tax paid or	Attributable
	distributions	Franking credit	amount
		(grossed up)	
Australian Income			
Dividends - unfranked amount declared to be CFI	\$0.00		\$0.00
Dividends - unfranked amount not declared to be CFI	\$0.00		\$0.00
Dividends - less LIC capital gain deduction	\$0.00		\$0.00
Interest (subject to non - resident withholding tax)	\$0.00		\$0.00
Interest (not subject to non - resident withholding tax)	\$0.00		\$0.00
Other assessable Australian income	\$0.00		\$0.00
Clean Building MIT Income	\$0.00		\$0.00
Less other allowable trust deductions	\$0.00		\$0.00
NCMI – Non-primary production	\$0.00		\$0.00
Excluded from NCMI – Non-primary production	\$0.00		\$0.00
Non-primary production income	\$0.00		\$0.00
Dividends - Franked amount	\$0.00	\$0.00	\$0.00
Capital Gains	,		,
Capital gains - discounted method - TAP	\$0.00		\$0.00
Capital gains - discounted method - TAP - NCMI	\$0.00		\$0.00
Capital gains - discounted method - TAP - Excluded from NCMI	\$0.00		\$0.00
Capital gains - discounted method - NTAP	\$684.38	\$0.00	\$684.38
Capital gains - discounted method - NTAP - NCMI	\$0.00	φ0.00	\$0.00
Capital gains - discounted method - NTAP - Excluded from NCMI	\$0.00		\$0.00
Capital gains - discounted method - NTAI - Excluded from NCMI  Capital gains - discounted method - TAP - Clean building MIT	\$0.00		\$0.00
	\$0.00		\$0.00
Capital gains - indexation method - TAP			
Capital gains - indexation method - NTAP	\$0.00		\$0.00
Capital gains - other method - TAP	\$0.00		\$0.00
Capital gains - other method - TAP - NCMI	\$0.00		\$0.00
Capital gains - other method - TAP - Excluded from NCMI	\$0.00		\$0.00
Capital gains - other method - NTAP	\$0.00	\$0.00	\$0.00
Capital gains - other method - NTAP - NCMI	\$0.00		\$0.00
Capital gains - other method - NTAP - Excluded from NCMI	\$0.00		\$0.00
Capital gains - other method - TAP - Clean building MIT	\$0.00		\$0.00
Net capital gains	\$684.38		\$684.38
AMIT CGT gross up amount			\$684.38
Other capital gains distribution	\$684.38		
Total current year capital gains	\$1,368.76	\$0.00	\$1,368.76
Foreign Income			
Other net foreign source income	\$40.74	\$31.02	\$71.76
Australian franking credit from a New Zealand franking company		\$0.00	\$0.00
CFC income	\$0.00		\$0.00
Transferor trust income	\$0.00		\$0.00
Total foreign income	\$40.74	\$31.02	\$71.76
Other Non-assessable Amounts			
Net exempt income	\$0.00		
Non-assessable non-exempt amount	\$0.00		
Other non-attributable amounts	\$0.00		
Total Non-assessable amounts	\$0.00		
Gross Cash Distribution	\$1,409.50		
Other deductions from Distribution			
Less: Other Withholding Tax	\$0.00		
Less: TFN/ABN Withholding Tax	\$662.00		
Net Cash Distribution	\$747.50		

Under the AMIT tax rules, a fund may distribute a cash amount that is different to the taxable income attributed by the fund to investors. This can give rise to a cost base adjustment disclosed in Part E of this statement.

#### Part D: Tax offsets

Tax offsets	Amount
Franking credit tax offset	\$0.00
Foreign income tax offsets - excluding capital gains	\$31.02
Foreign income tax offsets - foreign capital gains (discounted method)	\$0.00
Foreign income tax offsets - foreign capital gains (other method)	\$0.00
Australian franking credits from a New Zealand franking company	\$0.00
Total tax offsets	\$31.02
Part E: Attribution Managed Investment Trust ('AMIT') cost base adjustments	
AMIT cost base net increase amount	\$0.00
AMIT cost base net decrease amount	\$0.00

#### Part F: Payment summary information for the year ended 30 June 2021

	Attribution/Amount	Tax paid
Total fund payment	\$0.00	\$0.00
Interest Income	\$0.00	\$0.00
Unfranked dividend not declared to be CFI	\$0.00	\$0.00
Deemed payment - Dividend	\$0.00	\$0.00
Deemed payment - Interest	\$0.00	\$0.00
Deemed payment - Royalties	\$0.00	\$0.00
Deemed payment - Fund payment	\$0.00	\$0.00

#### **BetaShares funds and AMIT**

BetaShares funds are governed by the Attribution Managed Investment Trust tax rules (AMIT). The AMIT rules were introduced to simplify and make fairer the taxation of investors holding managed investment funds. Under these rules, the taxable income attributed to you for a fund's income year may be different to the cash distribution(s) you receive during the year. This can give rise to a cost base adjustment disclosed in Part E of this statement. This cost base adjustment should be taken into account upon disposal of the units when calculating your capital gain/loss.

You will be assessed for tax on the amount attributed to you by BetaShares, and this is the amount you must include in your tax return. Please refer to <a href="https://www.betashares.com.au/tax">https://www.betashares.com.au/tax</a> for further information about the AMIT tax regime.

#### Tax Guide

The Annual Tax Guide contains general information about how to use this statement when you complete your 2021 Tax Return. To view the 2021 Tax Guide, please visit: <a href="http://www.betashares.com.au/TaxGuide">http://www.betashares.com.au/TaxGuide</a>

This statement contains important information. Please retain it for taxation purposes as a charge may be levied for replacement.

To view or change your Unitholder details, please visit our investor website at www.linkmarketservices.com.au





Responsible Entity: BetaShares Capital Ltd ABN 78 139 566 868 | AFSL 341181 ARSN 169 907 564 All Registry communications to: C/- Link Market Services Limited Locked Bag A14, Sydney South, NSW, 1235 Telephone: +61 1300 420 094 ASX Code: NDQ

Email: registrars@linkmarketservices.com.au Website: www.linkmarketservices.com.au

երրելիսիսկայիլիերկային

005 027570

J A & K PTY LTD <J A & K SUPER FUND A/C> PO BOX 3076 DURAL NSW 2158

#### **Distribution Advice**

Payment date:16 July 2021Record date:2 July 2021Reference no.:X\*\*\*\*\*\*\*\*1749

TFN/ABN NOT RECEIVED OR RECORDED

Dear Unitholder,

#### **BETASHARES NASDAQ 100 ETF**

#### Distribution statement for the period ended 30 June 2021

A distribution payment has been made in respect of your units as at the record date. The final details of the distribution components (including any non-assessable amounts) is advised in the Attribution Managed Investment Trust Member Annual (AMMA) Statement for the year ended 30 June 2021.

Visit our investor website at <u>www.linkmarketservices.com.au</u> where you can view and change your details, including electing to receive distribution notifications by email going forward.

Class Description	Rate per Unit	Participating Unit	s Gross Amount
Ordinary Units	\$1.17458128	1,200	\$1,409.50

Net Amount: \$747.50

\$662.00

\*Less: Resident Withholding Tax:

#### IMPORTANT:

\*WE DO NOT HAVE YOUR TFN/ABN. Resident Withholding Tax has been deducted as your TFN or ABN has not been recorded as at the record date. Please visit www.linkmarketservices.com.au to provide your TFN or ABN.

#### **PAYMENT REMITTED TO:**

COMMONWEALTH BANK OF AUSTRALIA 48 MARTIN PLACE SYDNEY NSW 2000

Account Name: J A & K PTY LTD ATF J A & K SUPE

BSB: 062-000 ACC: \*\*\*\*9921

Direct Credit Reference No.: 001262205951

This statement contains important information; Please retain this statement for taxation purposes as a charge may be levied for replacement.



# 23900 - Dividends Received

#### 2021 Financial Year

Preparer Jelly Cadia	ang Reviewer Steven Lee	Status	<b>Completed</b>	
Account Code	Description	CY Balance	LY Balance	Change
CBA.AXW	Commonwealth Bank Of Australia.	(\$781.20)		100%
NAB.AX	National Australia Bank Limited	(\$628.20)	(\$869.01)	(27.71)%
WBC.AX	Westpac Banking Corporation	(\$1,537.87)	(\$719.20)	113.83%
	TOTAL	CY Balance	LY Balance	
		(\$2,947.27)	(\$1,588.21)	

### **Supporting Documents**

- Investment Income Comparison Report Report
- O Dividend Reconciliation Report Report
- O Dividends.pdf CBA.AXW

#### **Standard Checklist**

- ✓ Attach copies of all dividend statements
- ☑ Attach copy of Dividend Reconciliation Report
- ☑ Attach copy of Investment Income Comparison Report

# **Dividend Reconciliation Report**

For The Period 01 July 2020 - 30 June 2021

			Australian Income			Foreign Income		Withh	eld	
Date	Net Payment Received	Unfranked	Franked	Franking Credits	Foreign Income	Foreign Credits	NZ Credits	TFN Withheld	Non-Resident	LIC Deduction
Shares in Listed Co	mpanies (Australian)									
CBA.AX Commonwe	ealth Bank Of Australia.									
30/09/2020	308.70	0.00	308.70	132.30						
30/03/2021	472.50	0.00	472.50	202.50						
	781.20	0.00	781.20	334.80						
NAB.AX National Au	ustralia Bank Limited									
03/07/2020	314.10	0.00	314.10	134.61						
10/12/2020	314.10	0.00	314.10	134.61						
	628.20	0.00	628.20	269.22						
WBC.AX Westpac B	Banking Corporation									
18/12/2020	278.69	0.00	278.69	119.44						
25/06/2021	1,259.18	0.00	1,259.18	539.65						
	1,537.87	0.00	1,537.87	659.09						
	2,947.27	0.00	2,947.27	1,263.11						

# **Dividend Reconciliation Report**

For The Period 01 July 2020 - 30 June 2021

	_	Australian Income Foreign Income			Withh					
Date	Net Payment Received	Unfranked	Franked	Franking Credits	Foreign Income	Foreign Credits	NZ Credits	TFN Withheld	Non-Resident	LIC Deduction
TOTAL	2,947.27	0.00	2,947.27	1,263.11						

#### Tax Return Reconciliation

	Totals	Tax Return Label
Unfranked	0.00	J
Franked Dividends	2,947.27	K
Franking Credits	1,263,11	L

# **Investment Income Comparison Report**

As at 30 June 2021

		Ledger Data			ASX & UUT Data						
Investment		Transaction Date	Income Amount	Franking Credit	Date Payab	e Ex Div/Dist Date	Units On Hand	45 Day Qualified	Amount per share/unit	Estimated Income	Estimated Franking*
Reconciled											
Shares in List	ted Companies (Australian)										
CBA.AX	Commonwealth Bank Of Australia.	30/09/2020	308.70	132.30	30/09/2020	19/08/2020	315.00	315.00	0.9800	308.70	132.30
CBA.AX	Commonwealth Bank Of Australia.	30/03/2021	472.50	202.50	30/03/2021	16/02/2021	315.00	315.00	1.5000	472.50	202.50
NAB.AX	National Australia Bank Limited	03/07/2020	314.10	134.61	03/07/2020	01/05/2020	1,047.00	1,047.00	0.3000	314.10	134.61
NAB.AX	National Australia Bank Limited	10/12/2020	314.10	134.61	10/12/2020	12/11/2020	1,047.00	1,047.00	0.3000	314.10	134.61
WBC.AX	Westpac Banking Corporation	18/12/2020	278.69	119.44	18/12/2020	11/11/2020	899.00	899.00	0.3100	278.69	119.44
WBC.AX	Westpac Banking Corporation	25/06/2021	1,259.18	539.65	25/06/2021	13/05/2021	2,171.00	2,171.00	0.5800	1,259.18	539.65
		-	2,947.27	1,263.11					3.9700	2,947.27	1,263.11
Units in Liste	d Unit Trusts (Australian)										
NDQ.AX	Betashares Nasdaq 100 Etf	30/06/2021	1,409.50	0.00							
NDQ.AX	Betashares Nasdaq 100 Etf				16/07/2021	01/07/2021	1,200.00	1,200.00	1.1746	1,409.50	0.00
		-	1,409.50	0.00					1.1746	1,409.50	0.00
		=	4,356.77	1,263.11					5.1446	4,356.77	1,263.11

<sup>\*</sup>Franking credit is estimated using 45 day qualified units. The estimation might not be accurate for preference shares and hedging arrangements.

# Payment Advice



### **COMMONWEALTH BANK OF AUSTRALIA**

ABN: 48 123 123 124

JA&KPTYLTD<JA&KSUPERFUNDA/C> PO BOX 3076 **DURAL NSW** 2158

#### All Registry communications to:

Commonwealth Bank of Australia

Locked Bag A14, Sydney South, NSW, 1235

Telephone: 1800 022 440 ASX Code: CBA

Email: cba@linkmarketservices.com.au Website: www.linkmarketservices.com.au

#### **DIVIDEND STATEMENT**

X\*\*\*\*\*\*1749 Reference No.: Payment Date: 30 September 2020 Record Date: 20 August 2020

Security Description	Dividend Rate per Share	Participating Shares	Unfranked Amount	Franked Amount	Total Payment	Franking Credit
CBA - ORDINARY SHARES	\$0.98	315	\$0.00	\$308.70	\$308.70	\$132.30
	Le	\$0.00				
	N	et Amount		AUD 308.70		
	R					
			AUD 308.70			
BANKING INSTRUCTIONS	The amount o	of AUD 308.70 was de	posited to the bank a	ccount detailed belo	w:	
	COMMONWE	EALTH BANK OF AUS	TRALIA			

J A & K PTY LTD ATF J A & K SUPE BSB: 062-000 ACC: \*\*\*\*\*9921 **BSB**: 062-000

DIRECT CREDIT REFERENCE NO.: 1249311437

FRANKING INFORMATION Franked Rate per Share \$0.98 Franking Percentage 100% Company Tax Rate 30%

#### New Zealand Imputation Credit in NZD

\$31.50

Attached to this dividend is a New Zealand Imputation Credit of NZ\$0.10 per share. The only Commonwealth Bank shareholders who may obtain benefits from the New Zealand Imputation Credits are New Zealand resident taxpayers who meet certain other requirements. If you require further information, we recommend you talk to your tax advisor or the New Zealand Inland Revenue Department.

For the avoidance of doubt, the offer of the Dividend Reinvestment Plan (DRP) to the public in New Zealand is made in compliance with Australian law and any code, rules or other requirements relating to the offer of the DRP in Australia.

The total amount together with the franking credit (if any) should be disclosed as assessable income in your Australian tax return.

# Payment Advice



### **COMMONWEALTH BANK OF AUSTRALIA**

ABN: 48 123 123 124

J A & K PTY LTD <J A & K SUPER FUND A/C> PO BOX 3076 **DURAL NSW** 2158

#### All Registry communications to:

Commonwealth Bank of Australia

Locked Bag A14, Sydney South, NSW, 1235

Telephone: 1800 022 440

ASX Code: CBA

Fmail: cha@linkmarketservices.com.au. Website: www.linkmarketservices.com.au

#### **DIVIDEND STATEMENT**

X\*\*\*\*\*\*1749 Reference No.: Payment Date: 30 March 2021 Record Date: 17 February 2021

Security Description	Dividend Rate per Share	Participating Shares	Unfranked Amount	Franked Amount	Total Payment	Franking Credit
CBA - ORDINARY SHARES	\$1.50	315	\$0.00	\$472.50	\$472.50	\$202.50
	Le	ess Withholding Tax		\$0.00		
	N	et Amount		AUD 472.50		
	R	epresented By:				
		Direct Credit amou		AUD 472.50		
BANKING INSTRUCTIONS	The amount o	f AUD 472.50 was dep	osited to the bank ac	count detailed below	w:	

COMMONWEALTH BANK OF AUSTRALIA

J A & K PTY LTD ATF J A & K SUPE **BSB**: 062-000 **ACC**: \*\*\*\*\*9921

DIRECT CREDIT REFERENCE NO.: 1256136157

FRANKING INFORMATION Franked Rate per Share \$1.50 Franking Percentage 100%

Company Tax Rate 30%

#### New Zealand Imputation Credit in NZD

\$31.50

Attached to this dividend is a New Zealand Imputation Credit of NZ\$0.10 per share. The only Commonwealth Bank shareholders who may obtain benefits from the New Zealand Imputation Credits are New Zealand resident taxpayers who meet certain other requirements. If you require further information, we recommend you talk to your tax advisor or the New Zealand Inland Revenue Department.

For the avoidance of doubt, the offer of the Dividend Reinvestment Plan (DRP) to the public in New Zealand is made in compliance with Australian law and any code, rules or other requirements relating to the offer of the DRP in Australia.

The total amount together with the franking credit (if any) should be disclosed as assessable income in your Australian tax return.



#### 2020 Interim Dividend Statement

⊢ 013971 005 NAB

ւսբիկակարկիիիիիիիիիիիիասերե**ւ** 

JA&KPTYLTD <J A & K SUPER FUND A/C>
PO BOX 3076 DURAL NSW 2158

#### Need assistance?

www.nab.com.au/shareholder

(in Australia) 1300 367 647 (outside Australia) +61 3 9415 4299

#### **Holder Identification Number (HIN)**

HIN WITHHELD

#### Summary of key information

Payment Date 3 July 2020 Record Date 4 May 2020 TFN/ABN status Not Quoted ASX code NAB Direct Credit Reference No. 980631

### Interim Dividend for the year ending 30 September 2020

The dividend is 100% franked at the relevant Australian Corporate Tax Rate of 30%.

Ordinary Shares	Dividend Rate per Share	Unfranked Amount	Franked Amount	Franking Credit	Dividend Summary	
1,047	30 cents	\$0.00	\$314.10	\$134.61	1,047 shares x 30 cents	= \$314.10

#### Payment details

The cash dividend amount of \$314.10 has been credited to:

COMMONWEALTH BANK OF AUSTRALIA BSB: 062-000 ACC: \*\*\*\*9921

#### Tax information

Australian resident shareholders

Franked Amount: This should be included in your assessable income. **Franking Credit:** This may also need to be included in your assessable income. This amount may be available as a tax offset to reduce your income tax liability.

If you are unsure of the tax treatment of your dividend, please contact your accountant or taxation adviser.

\$314.10 **Dividend Amount** 





#### 2020 Final Dividend Statement

→ 010978 005 NAB

ւսբիլիսիսկվիիկիիիիիիիրերույս**վ**ե

JA&KPTYLTD <J A & K SUPER FUND A/C> PO BOX 3076 **DURAL NSW 2158** 

#### **Contact our Share Registry**

www.investorcentre.com/au

(in Australia) 1300 367 647 (outside Australia) +61 3 9415 4299

#### **Holder Identification Number (HIN)**

HIN WITHHELD

#### Summary of key information

Payment Date 10 December 2020 Record Date 13 November 2020 TFN/ABN status Not Quoted ASX code NAB Direct Credit Reference No. 478459

### Final Dividend for the year ended 30 September 2020

The dividend is 100% franked at the relevant Australian Corporate Tax Rate of 30%.

Ordinary Shares	Dividend Rate per Share	Unfranked Amount	Franked Amount	Franking Credit	Dividend Summary	
1,047	30 cents	\$0.00	\$314.10	\$134.61	1,047 shares x 30 cents	= \$314.10

#### Payment details

The cash dividend amount of \$314.10 has been credited to:

COMMONWEALTH BANK OF AUSTRALIA BSB: 062-000 ACC: \*\*\*\*9921

#### Tax information

#### Australian resident shareholders

Franked Amount: This should be included in your assessable income. **Franking Credit:** This may also need to be included in your assessable income. This amount may be available as a tax offset to reduce your income tax liability.

#### New Zealand tax resident shareholders

New Zealand tax law requires us to notify shareholders that New Zealand imputation credits have been attached to this dividend at a rate of NZ\$0.09 per share. These credits are only relevant for shareholders required to file a New Zealand income tax return.

The aggregate of the dividend amount together with the attached New Zealand imputation credits is NZ\$427.30.

If you are unsure of the tax treatment of your dividend, please contact your accountant or taxation adviser.

> **Dividend Amount** \$314.10







JA&KPTYLTD <J A & K SUPER FUND A/C> PO BOX 3076 **DURAL NSW 2158** 

**Westpac Banking Corporation** 

ABN 33 007 457 141 www.westpac.com.au

All registry communications to:

Link Market Services Limited Locked Bag A6015, Sydney South NSW 1235 Telephone (free call within Australia): +61 1800 804 255

ASX Code: WBC

Email: westpac@linkmarketservices.com.au Website: www.linkmarketservices.com.au

**Key details** 

Payment date: 18 December 2020

Record date: 12 November 2020

X\*\*\*\*\*1749 SRN/HIN:

TFN/ABN status: NOT RECEIVED OR **RECORDED** 

### Final dividend statement for the six months ended 30 September 2020

This dividend is 100% franked with Australian franking credits at the company tax rate of 30%.

Description	Participating holding	Dividend rate per share#	Unfranked amount	Franked amount	Total amount	Franking credit
Ordinary shares	899	31 cents	\$0.00	\$278.69	\$278.69	\$119.44
		ridend amount n Credit (NZIC)	\$278.69	NZ\$62.93		

The final dividend of 31 cents per share takes into consideration the cost of the Bank Levy which was equivalent to 8 cents per share over 2020. All amounts are in Australian dollars unless otherwise stated.

#### **PAYMENT INSTRUCTIONS**

**COMMONWEALTH BANK OF AUSTRALIA** 

**BSB**: 062-000 ACC: \*\*\*\*9921

ACCOUNT NAME: JA & K PTY LTD ATF JA & K SUPE PAYMENT REFERENCE NUMBER: 001254018576

A payment has been made to the above account. If this account is not valid please turn over for instructions to update your details.

Only relevant for New Zealand taxpayers.

# Update your details online

#### Information we need from you

We need the following details to administer your holding. If you have not provided these details, or if they have changed, you can update them via Link's Investor Centre:

1	Bank account details  Dividend will only be paid directly into an Australian dollar bank account. A dividend payment statement will be provided for each payment.
2	Email address  Communication by email means you can be promptly notified of key announcements, when dividend payments are made and when statements can be accessed online.
3	TFN, TFN exemption or ABN  Providing your Tax File Number (TFN), TFN exemption code or Australian Business Number (ABN) is optional. However, without these details Westpac may be required to withhold Australian tax, from any dividend that is not 100% franked, at the highest marginal tax rate plus the Medicare levy.

# How to update your information

- Login to Link's Investor Centre at www.linkmarketservices.com.au
- 2. Click on Investor Login
- If you do not have a Portfolio\* login, please use the Single Holding login
- **4.** Enter **WBC** in the **Issuer Name** field and press enter
- 5. Enter your Security Holder Number (SRN) or Holder Identification Number (HIN)
- Enter your postcode or, if your registered address is overseas, click on the Outside Australia link to look up your country of residence
- 7. Complete the **security verification** (this protects against robots)
- **8.** Click on the box indicating you have read the terms and conditions
- 9. Click on Login

<sup>\*</sup> Setting up a Portfolio login allows you to easily manage your holdings across issuers who use Link as their registrar.







14|||14|||11|<sub>|</sub>|14||||<sub>1</sub>4||<sub>1</sub>4||<sub>1</sub>4||<sub>1</sub>4||<sub>1</sub>4||<sub>1</sub>4||<sub>1</sub>4||<sub>1</sub>4||<sub>1</sub>4||<sub>1</sub>4||<sub>1</sub>4||<sub>1</sub>4||<sub>1</sub>4||<sub>1</sub>4||<sub>1</sub>4||<sub>1</sub>4||<sub>1</sub>4||<sub>1</sub>4||<sub>1</sub>4||<sub>1</sub>4||<sub>1</sub>4||<sub>1</sub>4||<sub>1</sub>4||<sub>1</sub>4||<sub>1</sub>4||<sub>1</sub>4||<sub>1</sub>4||<sub>1</sub>4||<sub>1</sub>4||<sub>1</sub>4||<sub>1</sub>4||<sub>1</sub>4||<sub>1</sub>4||<sub>1</sub>4||<sub>1</sub>4||<sub>1</sub>4||<sub>1</sub>4||<sub>1</sub>4||<sub>1</sub>4||<sub>1</sub>4||<sub>1</sub>4||<sub>1</sub>4||<sub>1</sub>4||<sub>1</sub>4||<sub>1</sub>4||<sub>1</sub>4||<sub>1</sub>4||<sub>1</sub>4||<sub>1</sub>4||<sub>1</sub>4||<sub>1</sub>4||<sub>1</sub>4||<sub>1</sub>4||<sub>1</sub>4||<sub>1</sub>4||<sub>1</sub>4||<sub>1</sub>4||<sub>1</sub>4||<sub>1</sub>4||<sub>1</sub>4||<sub>1</sub>4||<sub>1</sub>4||<sub>1</sub>4||<sub>1</sub>4||<sub>1</sub>4||<sub>1</sub>4||<sub>1</sub>4||<sub>1</sub>4||<sub>1</sub>4||<sub>1</sub>4||<sub>1</sub>4||<sub>1</sub>4||<sub>1</sub>4||<sub>1</sub>4||<sub>1</sub>4||<sub>1</sub>4||<sub>1</sub>4||<sub>1</sub>4||<sub>1</sub>4||<sub>1</sub>4||<sub>1</sub>4||<sub>1</sub>4||<sub>1</sub>4||<sub>1</sub>4||<sub>1</sub>4||<sub>1</sub>4||<sub>1</sub>4||<sub>1</sub>4||<sub>1</sub>4||<sub>1</sub>4||<sub>1</sub>4||<sub>1</sub>4||<sub>1</sub>4||<sub>1</sub>4||<sub>1</sub>4||<sub>1</sub>4||<sub>1</sub>4||<sub>1</sub>4||<sub>1</sub>4||<sub>1</sub>4||<sub>1</sub>4||<sub>1</sub>4||<sub>1</sub>4||<sub>1</sub>4||<sub>1</sub>4||<sub>1</sub>4||<sub>1</sub>4||<sub>1</sub>4||<sub>1</sub>4||<sub>1</sub>4||<sub>1</sub>4||<sub>1</sub>4||<sub>1</sub>4||<sub>1</sub>4||<sub>1</sub>4||<sub>1</sub>4||<sub>1</sub>4||<sub>1</sub>4||<sub>1</sub>4||<sub>1</sub>4||<sub>1</sub>4||<sub>1</sub>4||<sub>1</sub>4||<sub>1</sub>4||<sub>1</sub>4||<sub>1</sub>4||<sub>1</sub>4||<sub>1</sub>4||<sub>1</sub>4||<sub>1</sub>4||<sub>1</sub>4||<sub>1</sub>4||<sub>1</sub>4||<sub>1</sub>4||<sub>1</sub>4||<sub>1</sub>4||<sub>1</sub>4||<sub>1</sub>4||<sub>1</sub>4||<sub>1</sub>4||<sub>1</sub>4||<sub>1</sub>4||<sub>1</sub>4||<sub>1</sub>4||<sub>1</sub>4||<sub>1</sub>4||<sub>1</sub>4||<sub>1</sub>4||<sub>1</sub>4||<sub>1</sub>4||<sub>1</sub>4||<sub>1</sub>4||<sub>1</sub>4||<sub>1</sub>4||<sub>1</sub>4||<sub>1</sub>4||<sub>1</sub>4||<sub>1</sub>4||<sub>1</sub>4||<sub>1</sub>4||<sub>1</sub>4||<sub>1</sub>4||<sub>1</sub>4||<sub>1</sub>4||<sub>1</sub>4||<sub>1</sub>4||<sub>1</sub>4||<sub>1</sub>4||<sub>1</sub>4||<sub>1</sub>4||<sub>1</sub>4||<sub>1</sub>4||<sub>1</sub>4||<sub>1</sub>4||<sub>1</sub>4||<sub>1</sub>4||<sub>1</sub>4||<sub>1</sub>4||<sub>1</sub>4||<sub>1</sub>4||<sub>1</sub>4||<sub>1</sub>4||<sub>1</sub>4||<sub>1</sub>4||<sub>1</sub>4||<sub>1</sub>4||<sub>1</sub>4||<sub>1</sub>4||<sub>1</sub>4||<sub>1</sub>4||<sub>1</sub>4||<sub>1</sub>4||<sub>1</sub>4||<sub>1</sub>4||<sub>1</sub>4||<sub>1</sub>4||<sub>1</sub>4||<sub>1</sub>4||<sub>1</sub>4||<sub>1</sub>4||<sub>1</sub>4||<sub>1</sub>4||<sub>1</sub>4||<sub>1</sub>4||<sub>1</sub>4||<sub>1</sub>4||<sub>1</sub>4||<sub>1</sub>4||<sub>1</sub>4||<sub>1</sub>4||<sub>1</sub>4||<sub>1</sub>4||<sub>1</sub>4||<sub>1</sub>4||<sub>1</sub>4||<sub>1</sub>4||<sub>1</sub>4||<sub>1</sub>4||<sub>1</sub>4||<sub>1</sub>4||<sub>1</sub>4||<sub>1</sub>4||<sub>1</sub>4||<sub>1</sub>4||<sub>1</sub>4||<sub>1</sub>4||<sub>1</sub>4||<sub>1</sub>4||<sub>1</sub>4||<sub>1</sub>4||<sub>1</sub>4||<sub>1</sub>4||<sub>1</sub>4||<sub>1</sub>4||<sub>1</sub>4||<sub>1</sub>4||<sub>1</sub>4||<sub>1</sub>4||<sub>1</sub>4||<sub>1</sub>4||<sub>1</sub>4||<sub>1</sub>4||<sub>1</sub>4||<sub>1</sub>4||<sub>1</sub>4||<sub>1</sub>4||<sub>1</sub>4||<sub>1</sub>4||<sub>1</sub>4||<sub>1</sub>4||<sub>1</sub>4||<sub>1</sub>4||<sub>1</sub>4||<sub>1</sub>4||<sub>1</sub>4||<sub>1</sub>4||<sub>1</sub>4||<sub>1</sub>4||<sub>1</sub>4||<sub>1</sub>4||<sub>1</sub>4||<sub>1</sub>4||<sub>1</sub>4||<sub>1</sub>4||<sub>1</sub>4||<sub>1</sub>4||<sub>1</sub>4||<sub>1</sub>4||<sub>1</sub>4||<sub>1</sub>4||<sub>1</sub>4||<sub>1</sub>4||<sub>1</sub>4||<sub>1</sub>4||<sub>1</sub>4||<sub>1</sub>4||<sub>1</sub>4||<sub>1</sub>4||<sub>1</sub>4||<sub>1</sub>4||<sub>1</sub>4||<sub>1</sub>4||<sub>1</sub>4||<sub>1</sub>4||<sub>1</sub>4||<sub>1</sub>4||<sub>1</sub>4||<sub>1</sub>4||<sub>1</sub>4||<sub>1</sub>4||<sub>1</sub>4||<sub>1</sub>4||<sub>1</sub>4||<sub>1</sub>4||<sub>1</sub>4||<sub>1</sub>4||<sub>1</sub>4||<sub>1</sub>4||<sub>1</sub>4||<sub>1</sub>4||<sub>1</sub>4||<sub>1</sub>4||<sub>1</sub>4||<sub>1</sub>4||<sub>1</sub>4||<sub>1</sub>4||<sub>1</sub>4||<sub>1</sub>4||<sub>1</sub>4||<sub>1</sub>4||<sub>1</sub>4||<sub>1</sub>4||<sub>1</sub>4||<sub>1</sub>4||<sub>1</sub>4||<sub>1</sub>4||<sub>1</sub>4||<sub>1</sub>4||<sub>1</sub>4||<sub>1</sub>4||<sub>1</sub>4||<sub>1</sub>4||<sub>1</sub>4||<sub>1</sub>4||<sub>1</sub>4||<sub>1</sub>4||<sub>1</sub>4||<sub>1</sub>4||<sub>1</sub>4||<sub>1</sub>4||<sub>1</sub>4||<sub>1</sub>4||<sub>1</sub>4||<sub>1</sub>4||<sub>1</sub>4||<sub>1</sub>4||<sub>1</sub>4||<sub></sub>

JA&KPTYLTD <J A & K SUPER FUND A/C> PO BOX 3076 **DURAL NSW 2158** 

**Westpac Banking Corporation** 

ABN 33 007 457 141 www.westpac.com.au

All registry communications to:

Link Market Services Limited Locked Bag A6015, Sydney South NSW 1235 Telephone (free call within Australia): +61 1800 804 255

ASX Code: WBC

Email: westpac@linkmarketservices.com.au Website: www.linkmarketservices.com.au

**Key details** 

Payment date: 25 June 2021 Record date: 14 May 2021

X\*\*\*\*\*1749 SRN/HIN:

TFN/ABN status: NOT RECEIVED OR **RECORDED** 

#### Interim dividend statement for the six months ended 31 March 2021

This dividend is 100% franked with Australian franking credits at the company tax rate of 30%.

Description	Participating holding	Dividend rate per share#	Unfranked amount	Franked amount	Total amount	Franking credit
Ordinary shares	2,171	58 cents	\$0.00	\$1,259.18	\$1,259.18	\$539.65
		***New Ze	Net diversal	vidend amount n Credit (NZIC)	\$1,259.18	NZ\$151.97

The interim dividend of 58 cents per share takes into consideration the cost of the Bank Levy which was equivalent to 4 cents per share over 2021. All amounts are in Australian dollars unless otherwise stated.

#### **PAYMENT INSTRUCTIONS**

**COMMONWEALTH BANK OF AUSTRALIA** 

BSB: 062-000 ACC: \*\*\*\*9921

ACCOUNT NAME: JA & K PTY LTD ATF JA & K SUPE PAYMENT REFERENCE NUMBER: 001260589353

A payment has been made to the above account. If this account is not valid please turn over for instructions to update your details.

Only relevant for New Zealand taxpayers.

# Update your details online

#### Information we need from you

We need the following details to administer your holding. If you have not provided these details, or if they have changed, you can update them via Link's Investor Centre:

1	Bank account details  Dividend will only be paid directly into an Australian dollar bank account. A dividend payment statement will be provided for each payment.
2	Email address  Communication by email means you can be promptly notified of key announcements, when dividend payments are made and when statements can be accessed online.
3	TFN, TFN exemption or ABN  Providing your Tax File Number (TFN), TFN exemption code or Australian Business Number (ABN) is optional. However, without these details Westpac may be required to withhold Australian tax, from any dividend that is not 100% franked, at the highest marginal tax rate plus the Medicare levy.

# How to update your information

- Login to Link's Investor Centre at www.linkmarketservices.com.au
- 2. Click on Investor Login
- If you do not have a Portfolio\* login, please use the Single Holding login
- **4.** Enter **WBC** in the **Issuer Name** field and press enter
- 5. Enter your Security Holder Number (SRN) or Holder Identification Number (HIN)
- Enter your postcode or, if your registered address is overseas, click on the Outside Australia link to look up your country of residence
- 7. Complete the **security verification** (this protects against robots)
- **8.** Click on the box indicating you have read the terms and conditions
- 9. Click on Login

<sup>\*</sup> Setting up a Portfolio login allows you to easily manage your holdings across issuers who use Link as their registrar.

#### 24200 - Contributions

#### 2021 Financial Year

Preparer Jelly Cadiang	Reviewer Steven Lee	Status Completed
------------------------	---------------------	------------------

Account Code	Description	CY Balance	LY Balance	Change
COOALE00001A	(Contributions) Cook, Alexander David - Accumulation (Accumulation)	(\$25,000.00)	(\$25,000.00)	0%
NIMKOT00001A	(Contributions) Nimruang, Kotchaphan - Accumulation (Accumulation)	(\$23,956.25)	(\$15,000.00)	59.71%
	TOTAL	CY Balance	LY Balance	
		(\$48,956.25)	(\$40,000.00)	

### **Supporting Documents**

- O Contributions Breakdown Report Report
- O Member Contribution Letter Alex Cook.pdf COOALE00001A
- Member Contribution Letter Kotchaphan Nimruang (2).pdf № мімкотоооо1а
- Member Contribution Letter Kotchaphan Nimruang.pdf NIMKOT00001A

### **Standard Checklist**

- ☐ Attach copies of S290-170 notices (if necessary)
- ☑ Attach copy of Contributions Breakdown Report
- ☐ Attach SuperStream Contribution Data Report
- ☐ Check Fund is registered for SuperStream (if necessary)
- ☑ Ensure all Contributions have been allocated from Bank Accounts
- ☐ Ensure Work Test is satisfied if members are over 65

# **Contributions Breakdown Report**

For The Period 01 July 2020 - 30 June 2021

#### Summary

Member	D.O.B	Age (at 30/06/2020)	Total Super Balance (at 30/06/2020) *1	Concessional	Non-Concessional	Other	Reserves	Total
Cook, Alexander David	Provided	51	653,877.27	25,000.00	0.00	0.00	0.00	25,000.00
Cook, John Geoffrey	Provided	78 *4	87,485.44	0.00	0.00	0.00	0.00	0.00
Nimruang, Kotchaphan	Provided	38	75,774.07	23,956.25	0.00	0.00	0.00	23,956.25
All Members				48,956.25	0.00	0.00	0.00	48,956.25

<sup>\*1</sup> TSB can include information external to current fund's transaction records. The amount is per individual across all funds.

#### **Contribution Caps**

Member	Contribution Type	Contributions	Сар	Current Position	
Cook, Alexander David	Concessional	25,000.00	25,000.00		At Limit
	Non-Concessional	0.00	100,000.00	100,000.00	Below Cap
Cook, John Geoffrey	Concessional	0.00	75,000.00	75,000.00	Below Cap
	(5 year carry forward cap available)				
	Non-Concessional	0.00	0.00		Age 75 Or Above
Nimruang, Kotchaphan	Concessional	23,956.25	60,000.00	36,043.75	Below Cap
	(5 year carry forward cap available)				
	Non-Concessional	0.00	100,000.00	100,000.00	Below Cap
Carry Forward Unused	d Concessional Contribution Cap				
Member	2016	2017	2018 2019	2020 2021	<b>Current Position</b>

<sup>\*4</sup> Members aged 75 or over generally can't accept non-mandated contributions. Only mandated employer contribution can be accepted.

Cook, Alexander David							
Concessional Contribution Cap	30,000.00	30,000.00	25,000.00	25,000.00	25,000.00	25,000.00	
Concessional Contribution	0.00	0.00	0.00	0.00	25,000.00	25,000.00	
Unused Concessional Contribution	0.00	0.00	0.00	25,000.00	0.00	0.00	
Cumulative Carry Forward Unused	N/A	N/A	N/A	0.00	0.00	0.00	
Maximum Cap Available	30,000.00	30,000.00	25,000.00	25,000.00	25,000.00	25,000.00	At Limit
Total Super Balance	0.00	0.00	0.00	0.00	581,687.00	653,877.27	
Cook, John Geoffrey							
Concessional Contribution Cap	35,000.00	35,000.00	25,000.00	25,000.00	25,000.00	25,000.00	
Concessional Contribution	0.00	0.00	0.00	0.00	0.00	0.00	
<b>Unused Concessional Contribution</b>	0.00	0.00	0.00	25,000.00	25,000.00	25,000.00	
Cumulative Carry Forward Unused	N/A	N/A	N/A	0.00	25,000.00	50,000.00	
Maximum Cap Available	35,000.00	35,000.00	25,000.00	25,000.00	50,000.00	75,000.00	75,000.00 Below Cap
Total Super Balance	0.00	0.00	0.00	0.00	80,140.00	87,485.44	
Nimruang, Kotchaphan							
Concessional Contribution Cap	30,000.00	30,000.00	25,000.00	25,000.00	25,000.00	25,000.00	
Concessional Contribution	0.00	0.00	0.00	0.00	15,000.00	23,956.25	
<b>Unused Concessional Contribution</b>	0.00	0.00	0.00	25,000.00	10,000.00	1,043.75	
Cumulative Carry Forward Unused	N/A	N/A	N/A	0.00	25,000.00	35,000.00	
Maximum Cap Available	30,000.00	30,000.00	25,000.00	25,000.00	50,000.00	60,000.00	36,043.75 Below Cap
Total Super Balance	0.00	0.00	0.00	0.00	58,153.00	75,774.07	

# **NCC Bring Forward Caps**

Member	Bring Forward Cap	2018	2019	2020	2021	Total	Current Position
Cook, Alexander David	N/A	0.00	0.00	0.00	0.00	N/A	Bring Forward Not Triggered
Cook, John Geoffrey	N/A	0.00	0.00	0.00	0.00	N/A	Bring Forward Not Triggered
Nimruang, Kotchaphan	N/A	0.00	0.00	0.00	0.00	N/A	Bring Forward Not Triggered

### Cook, Alexander David

			Ledger Data					SuperSt	ream Data		
Date	Transaction	Contribution Type	Concessional	Non-	Other	Reserves	Contribution	Employer	Concessional	Non-	Other
	Description		Co	ncession					Со	ncess	
30/03/2021	DIRECT CREDIT	Employer	25,000.00								

07/03/2022 11:42:21

SOLD ON SERVICE 0041664910 WC103478

Total - Cook, Alexander David

00	0.00	0.00 0.00
----	------	-----------

SuperStream Data

### Nimruang, Kotchaphan

Date	Transaction Description	Contribution Type	Concessional	Non- Concession	Other	Reserves	Contribution	Employer	Concessional	Non- Concess	Other
30/03/2021	DIRECT CREDIT SOLD ON SERVICE 0041664910 WC103478	Employer	3,000.00								
06/05/2021	DIRECT CREDIT PRECISION CH 0050175826 PASCH2104300005 059	Employer	112.16								
18/05/2021	DIRECT CREDIT PRECISION CH 0052618461 PASCH2105130001 453	Employer	387.01								
03/06/2021	DIRECT CREDIT SOLD ON SERVICE 0056312730 WC103527	Employer	5,000.00								
09/06/2021	DIRECT CREDIT PRECISION CH 0057549672 PASCH2106040003 308	Employer	322.36								
21/06/2021	DIRECT CREDIT PRECISION CH 0059963108 PASCH2106160002 324	Employer	134.72								
22/06/2021	DIRECT CREDIT SOLD ON SERVICE 0060172452 WC103535	Employer	17,000.00								
27/06/2021	Osko Payment Sent WC103538 Sold On Service Comm 118888438	Employer	(2,000.00)								
07/03/2022	11:42:21										

Ledger Data

Total - Nimruang, Kotchaphan	23,956.25	0.00	0.00	0.00	
	-				
Total for All Members	48,956.25	0.00	0.00	0.00	

0.00

0.00



Mr. Alex Cook 225 Pitt Town Road Kenthurst

NSW 2156

J. A. & K. Pty Ltd

ABN: 66831812806

P.O Box 3076

Dural, N.S.W., 2158

Phone: 02-8007-3909

E-Mail: sossales@gmail.com

Monday, 1 November 2021

The Fund hereby acknowledges receipt of the following amounts during the period 1/07/2020 to 30/06/2021, which are to be treated in the books of the Fund as Employer Contributions (taxable).

AccountName Amount Received

**Alex Employer Contributions** 

Tuesday, 30 March 2021 \$25,000.00

Summary for 'AccountName' = Alex Employer Contributions (1 detail record)

Sum \$25,000.00



Ms. Kotchaphan Nimruang 225 Pitt Town Road

Kenthurst

NSW

2156

J. A. & K. Ptv Ltd

ABN: 66831812806 P.O Box 3076

Dural, N.S.W., 2158

Phone: 02-8007-3909

E-Mail: sossales@gmail.com

Monday, 1 November 2021

The Fund hereby acknowledges receipt of the following amounts during the period 1/07/2020 to 30/06/2021, which are to be treated in the books of the Fund as Employer Contributions (taxable).

AccountName

Amount Received

**Kody Employer Contributions SOS** 

Tuesday, 30 March 2021

\$3,000.00

Thursday, 3 June 2021

\$5,000.00

Tuesday, 22 June 2021

\$17,000.00

Summary for 'AccountName' = Kody Employer Contributions SOS (3 detail record

Sum

\$25,000.00

\$\$\\$2000 refunded to sos because it was an overpayment that would result in contributions exceeding the allowable cap. see was 30/6/2021

Monday, 1 November 2021



Ms. Kotchaphan Nimruang 225 Pitt Town Road Kenthurst

NSW 2156

J. A. & K. Pty Ltd

ABN: 66831812806 P.O Box 3076

Dural, N.S.W., 2158

Phone: 02-8007-3909 E-Mail: sossales@gmail.com

Monday, 1 November 2021

The Fund hereby acknowledges receipt of the following amounts during the period 1/07/2020 to 30/06/2021, which are to be treated in the books of the Fund as Employer Contributions (taxable).

AccountName	AccountName	
Kody Employer Contributions Solesb	ury Pty Ltd	
TI	hursday, 6 May 2021	\$112.16
Τι	uesday, 18 May 2021	\$387.01
Wed	lnesday, 9 June 2021	\$322.36
M	onday, 21 June 2021	\$134.72
Summary for 'AccountName' = Kody	Employer Contributions	Solesbury Ptv Ltd (4
Sum		\$956.25

# 24700 - Changes in Market Values of Investments

#### 2021 Financial Year

Preparer Jelly Cad	iang Reviewer Steven Lee	Status	Status Completed			
Account Code	Description	CY Balance	LY Balance	Change		
24700	Changes in Market Values of Investments	(\$30,191.84)	\$16,439.12	(283.66)%		
	TOTAL	CY Balance	LY Balance			
		(\$30,191.84)	\$16,439.12			

#### **Supporting Documents**

- O Realised Capital Gain Report Report
- O Net Capital Gains Reconciliation Report
- Market Movement Report

#### **Standard Checklist**

- ☑ Attach copies of Source Documentation (Contract Notes, Broker Statements, Chess Statements, Contracts of Sale, Managed Fund Statements etc)
- ☑ Attach copy of Market Movement report
- ☑ Attach copy of Net Capital Gains Reconciliation
- ☑ Attach copy of Realised Capital Gain Report
- ☑ Ensure all Asset Disposals have been entered
- ☑ Ensure all Market Values have been entered for June 30
- ☑ Ensure all Tax Deferred Distributions have been entered

# **Market Movement Report**

As at 30 June 2021

				Unrealised				Realised			Tota
Investment	Date	Description	Units	Accounting Cost Movement	Market Movement	Depreciation	Balance	Consideration	Accounting Cost Base	Accounting Profit/(loss)	
ABB.AX - Aus	sie Broadband										
	10/06/2021	Purchase	7,000.00	20,047.91	0.00	0.00	20,047.91	0.00	0.00	0.00	
	30/06/2021	Revaluation	0.00	0.00	602.09	0.00	20,650.00	0.00	0.00	0.00	
	30/06/2021		7,000.00	20,047.91	602.09	0.00	20,650.00	0.00	0.00	0.00	
AGL.AXW - A	GL Energy Limi	ited.									
	10/03/2021	Purchase	1,069.00	10,311.69	0.00	0.00	10,311.69	0.00	0.00	0.00	
	10/06/2021	Purchase	1,431.00	12,964.15	0.00	0.00	23,275.84	0.00	0.00	0.00	
	30/06/2021	Revaluation	0.00	0.00	(2,775.84)	0.00	20,500.00	0.00	0.00	0.00	
	30/06/2021		2,500.00	23,275.84	(2,775.84)	0.00	20,500.00	0.00	0.00	0.00	
CBA.AXW - C	ommonwealth I	Bank Of Australia.			-						
	01/07/2020	Opening Balance	315.00	0.00	0.00	0.00	21,867.30	0.00	0.00	0.00	
	30/06/2021	Disposal	(315.00)	(20,077.66)	0.00	0.00	1,789.64	31,288.58	20,077.66	11,210.92	
	30/06/2021	Writeback	0.00	0.00	(1,789.64)	0.00	0.00	0.00	0.00	0.00	
	30/06/2021		0.00	(20,077.66)	(1,789.64)	0.00	0.00	31,288.58	20,077.66	11,210.92	
FMG.AX - For	tescue Metals (	Group Ltd									
	06/04/2021	Purchase	736.00	15,020.23	0.00	0.00	15,020.23	0.00	0.00	0.00	
	28/05/2021	Disposal	(736.00)	(15,020.23)	0.00	0.00	0.00	15,774.01	15,020.23	753.78	
	30/06/2021		0.00	0.00	0.00	0.00	0.00	15,774.01	15,020.23	753.78	
IZR.AX - Haz	er Group Limite	ed									
	17/03/2021	Purchase	3,861.00	5,018.59	0.00	0.00	5,018.59	0.00	0.00	0.00	
	06/04/2021	Purchase	1,951.00	2,018.37	0.00	0.00	7,036.96	0.00	0.00	0.00	
	09/04/2021	Disposal	(5,812.00)	(7,036.96)	0.00	0.00	0.00	6,113.07	7,036.96	(923.89)	
	11/06/2021	Purchase	5,000.00	5,193.59	0.00	0.00	5,193.59	0.00	0.00	0.00	
	16/06/2021	Disposal	(5,000.00)	(5,193.59)	0.00	0.00	0.00	5,381.41	5,193.59	187.82	
	30/06/2021		0.00	0.00	0.00	0.00	0.00	11,494.48	12,230.55	(736.07)	
KGN.AX - Kog	gan.com Ltd										
	18/06/2021	Purchase	2,000.00	21,607.91	0.00	0.00	21,607.91	0.00	0.00	0.00	
	30/06/2021	Disposal	(2,000.00)	(21,607.91)	0.00	0.00	0.00	25,373.85	21,607.91	3,765.94	
	30/06/2021		0.00	0.00	0.00	0.00	0.00	25,373.85	21,607.91	3,765.94	
NAB.AX - Nati	ional Australia I	Bank Limited			- 1	- 32		-,	,	.,	
	01/07/2020	Opening Balance	1,047.00	0.00	0.00	0.00	19,076.34	0.00	0.00	0.00	
	30/06/2021	Revaluation	0.00	0.00	8,376.00	0.00	27,452.34	0.00	0.00	0.00	
	30/06/2021		1,047.00	0.00	8,376.00	0.00	27,452.34	0.00	0.00	0.00	

01/03/2022 03:47:18

# **Market Movement Report**

As at 30 June 2021

				Unrealised				Realised			Total
Investment	Date	Description	Units	Accounting Cost Movement	Market Movement	Depreciation	Balance	Consideration	Accounting Cost Base	Accounting Profit/(loss)	
NDQ.AX1 - B	etashares Nasd	aq 100 Etf									
	18/06/2021	Purchase	1,200.00	36,280.52	0.00	0.00	36,280.52	0.00	0.00	0.00	
	30/06/2021	Revaluation	0.00	0.00	2,251.48	0.00	38,532.00	0.00	0.00	0.00	
	30/06/2021		1,200.00	36,280.52	2,251.48	0.00	38,532.00	0.00	0.00	0.00	
PH2.AX - Pur	e Hydrogen Cor	rporation Limited									
	11/06/2021	Purchase	50,000.00	11,527.91	0.00	0.00	11,527.91	0.00	0.00	0.00	
	30/06/2021	Purchase	40,000.00	8,218.59	0.00	0.00	19,746.50	0.00	0.00	0.00	
	30/06/2021	Revaluation	0.00	0.00	(2,196.50)	0.00	17,550.00	0.00	0.00	0.00	
	30/06/2021		90,000.00	19,746.50	(2,196.50)	0.00	17,550.00	0.00	0.00	0.00	
QAN.AX - Qa	ıntas Airways Lir	mited									
	12/01/2021	Purchase	2,020.00	10,017.59	0.00	0.00	10,017.59	0.00	0.00	0.00	
	12/04/2021	Disposal	(2,020.00)	(10,017.59)	0.00	0.00	0.00	10,920.49	10,017.59	902.90	
	30/06/2021		0.00	0.00	0.00	0.00	0.00	10,920.49	10,017.59	902.90	
SHSADMTBE	DLS - Demounta	ble Building									
	01/07/2020	Opening Balance	1.00	0.00	0.00	0.00	279,274.00	0.00	0.00	0.00	
	21/04/2021	Instalment	0.00	1,000.00	0.00	0.00	280,274.00	0.00	0.00	0.00	
	30/06/2021	Depreciation	0.00	0.00	0.00	(54,226.40)	226,047.60	0.00	0.00	0.00	
	30/06/2021		1.00	1,000.00	0.00	(54,226.40)	226,047.60	0.00	0.00	0.00	
SHSAJAKTC	LE - Tank Clear	ner									
	01/07/2020	Opening Balance	1.00	0.00	0.00	0.00	5,380.80	0.00	0.00	0.00	
	30/06/2021	Depreciation	0.00	0.00	0.00	(1,076.16)	4,304.64	0.00	0.00	0.00	
	30/06/2021		1.00	0.00	0.00	(1,076.16)	4,304.64	0.00	0.00	0.00	
WBC.AX - We	estpac Banking	Corporation									
	01/07/2020	Opening Balance	899.00	0.00	0.00	0.00	16,137.05	0.00	0.00	0.00	
	19/02/2021	Purchase	1,272.00	29,989.10	0.00	0.00	46,126.15	0.00	0.00	0.00	
	30/06/2021	Disposal	(1,171.00)	(31,837.91)	0.00	0.00	14,288.24	30,142.93	31,837.91	(1,694.98)	
	30/06/2021	Writeback	0.00	0.00	5,009.84	0.00	19,298.08	0.00	0.00	0.00	
	30/06/2021	Revaluation	0.00	0.00	6,511.92	0.00	25,810.00	0.00	0.00	0.00	
	30/06/2021		1,000.00	(1,848.81)	11,521.76	0.00	25,810.00	30,142.93	31,837.91	(1,694.98)	
Total Market	Movement				15,989.35					14,202.49	30,191.84

# **Capital Gains Reconciliation Report**

For The Period 01 July 2020 - 30 June 2021

	Total	Discounted	Indexed	Other	Notional
sses available to offset					
Carried forward from prior losses	0.00				
Carried forward from prior losses - Collectables	0.00				
Current year capital losses	3,241.41				
Current year capital losses - Collectables	0.00				
Total Losses Available	3,241.41				
Total Losses Available - Collectables	0.00				
pital Gains					
Capital gains from disposal of assets	17,443.89	11,210.92	0.00	6,232.97	0.00
Capital gains from disposal of assets - Collectables	0.00	0.00	0.00	0.00	0.00
Capital gains from trust distributions	1,368.76	1,368.76	0.00	0.00	0.00
Capital Gains Before Losses applied	18,812.65	12,579.68	0.00	6,232.97	0.00
sses and discount applied					
Losses applied	3,241.41	0.00	0.00	3,241.41	0.00
Losses applied - Collectables	0.00	0.00	0.00	0.00	0.00
Capital gains after losses applied	15,571.24	12,579.68	0.00	2,991.56	0.00
Capital gains after losses applied - Collectables	0.00	0.00	0.00	0.00	0.00
CGT Discount applied	4,193.23				
CGT Discount applied - Collectables					
	0.00				

# **Capital Gains Reconciliation Report**

For The Period 01 July 2020 - 30 June 2021

	Total	Discounted	Indexed	Other	Notional
Net Capital Gain					
Net capital gain	11,378.01				
Net capital gain - Collectables	0.00				
Total Net Capital Gain (11A)	11,378.01				
Net Capital Losses Carried Forward to later income					
Net Capital Losses Carried Forward to later income years	0.00				
Net Capital Losses Carried Forward to later income years - Collectables	0.00				
Total Net Capital Losses Carried Forward to later income years (14V)	0.00				

#### <u>Note</u>

Refer to Realised Gains Report for details of Disposals at a Security level

Refer to Distribution Reconciliation Report for Trust Distribution details at a Security level

# **Realised Capital Gains Report**

For The Period 01 July 2020 - 30 June 2021

Investment		Acc	ounting Treatme	nt					Tax Treatm	ent		
Purchase Contract Date	Disposal Contract Date	Units	Cost	Proceeds	Accounting Profit/(Loss)	Adjusted Cost Base	Reduced Cost Base	Indexed Cost Base	Indexed Gains	Discounted Gains (Gross)	Other Gains	Capita Loss
Shares in List	ted Companies (	Australian)										
CBA.AXW -	- Commonwealth	Bank Of Austr	alia.									
24/03/2020	28/06/2021	315.00	20,077.66	31,288.58	11,210.92	20,077.66	20,077.66	0.00	0.00	11,210.92	0.00	0.00
		315.00	20,077.66	31,288.58	11,210.92	20,077.66	20,077.66	0.00	0.00	11,210.92	0.00	0.00
FMG.AX - F	Fortescue Metals	Group Ltd										
31/03/2021	26/05/2021	736.00	15,020.23	15,774.01	753.78	15,020.23	15,020.23	0.00	0.00	0.00	753.78	0.00
		736.00	15,020.23	15,774.01	753.78	15,020.23	15,020.23	0.00	0.00	0.00	753.78	0.00
HZR.AX - H	Hazer Group Limit	ed										
31/03/2021	07/04/2021	1,951.00	2,018.37	2,052.06	33.69	2,018.37	2,018.37	0.00	0.00	0.00	33.69	0.00
15/03/2021	07/04/2021	3,861.00	5,018.59	4,061.01	(957.58)	5,018.59	5,018.59	0.00	0.00	0.00	0.00	(957.58)
		5,812.00	7,036.96	6,113.07	(923.89)	7,036.96	7,036.96	0.00	0.00	0.00	33.69	(957.58)
09/06/2021	11/06/2021	5,000.00	5,193.59	5,381.41	187.82	5,193.59	5,193.59	0.00	0.00	0.00	187.82	0.00
		5,000.00	5,193.59	5,381.41	187.82	5,193.59	5,193.59	0.00	0.00	0.00	187.82	0.00
KGN.AX - k	Kogan.com Ltd											
16/06/2021	29/06/2021	2,000.00	21,607.91	25,373.85	3,765.94	21,607.91	21,607.91	0.00	0.00	0.00	3,765.94	0.00
		2,000.00	21,607.91	25,373.85	3,765.94	21,607.91	21,607.91	0.00	0.00	0.00	3,765.94	0.00
QAN.AX - 0	Qantas Airways Li	imited										
08/01/2021	08/04/2021	2,020.00	10,017.59	10,920.49	902.90	10,017.59	10,017.59	0.00	0.00	0.00	902.90	0.00
		2,020.00	10,017.59	10,920.49	902.90	10,017.59	10,017.59	0.00	0.00	0.00	902.90	0.00
WBC.AX - \	Westpac Banking	Corporation										
17/02/2021	28/06/2021	272.00	6,412.76	7,001.60	588.84	6,412.76	6,412.76	0.00	0.00	0.00	588.84	0.00

01/03/2022 03:47:18

# **Realised Capital Gains Report**

For The Period 01 July 2020 - 30 June 2021

Investment		Aco	counting Treatme	ent					Tax Treatm	ent		
Purchase Contract Date	Disposal Contract Date	Units	Cost	Proceeds	Accounting Profit/(Loss)	Adjusted Cost Base	Reduced Cost Base	Indexed Cost Base	Indexed Gains	Discounted Gains (Gross)	Other Gains	Capital Loss
Shares in Lis	ted Companies	(Australian)										
08/07/2019	28/06/2021	899.00	25,425.15	23,141.33	(2,283.82)	25,425.15	25,425.15	0.00	0.00	0.00	0.00	(2,283.82)
		1,171.00	31,837.91	30,142.93	(1,694.98)	31,837.91	31,837.91	0.00	0.00	0.00	588.84	(2,283.82)
		17,054.00	110,791.85	124,994.34	14,202.49	110,791.85	110,791.85	0.00	0.00	11,210.92	6,232.97	(3,241.40)
Units in Liste	ed Unit Trusts (A	ustralian)										
Betashares	s Nasdaq 100 Etf											
		0.00	0.00	0.00	0.00	0.00	0.00	0.00	0.00	1,368.76	0.00	0.00
		0.00	0.00	0.00	0.00	0.00	0.00	0.00	0.00	1,368.76	0.00	0.00
		0.00	0.00	0.00	0.00	0.00	0.00	0.00	0.00	1,368.76	0.00	0.00
		17,054.00	110,791.85	124,994.34	14,202.49	110,791.85	110,791.85	0.00	0.00	12,579.68	6,232.97	(3,241.40)

# 24800 - Changes in Market Values of Other Assets

#### 2021 Financial Year

Preparer Jelly Cadi	ang Reviewer Steven Lee	Statu	Status Completed		
Account Code	Description	CY Balance	LY Balance	Change	
24800	Changes in Market Values of Other Assets		(\$5,460.57)	100%	
	TOTAL	CY Balance	LY Balance		
			(\$5,460.57)		

## **Supporting Documents**

O General Ledger Report

- ☐ Attach all supporting Documentation
- $\hfill\square$  Has the Fund received any non-arm's length income? If so, it may be taxed at 47%

# **General Ledger**

As at 30 June 2021

Transaction Date	Description	Uni	ts De	bit Credit	Balance \$
					0.00 DR

Total Debits: 0.00
Total Credits: 0.00

10/12/2021 03:46:55

#### 25000 - Interest Received

#### 2021 Financial Year

**Preparer** Jelly Cadiang

CBA11539921

Account Code	Description	CY Balance	LY Balance	Change
BBL117483545	Bendigo Business Cash Management 117483545		(\$142.38)	100%
BBL141538074	Bendigo Term Deposit 141538074	(\$2,515.62)	(\$2,213.41)	13.65%

Status Completed

(\$6.80)

100%

Reviewer Steven Lee

CBA Direct Investment Account 11539921

TOTAL	CY Balance	LY Balance
	(\$2,515.62)	(\$2,362.59)

#### **Supporting Documents**

O Interest Reconciliation Report Report

- ☑ Attach Interest Reconciliation Report
- ☑ Ensure all interest has been recorded from Bank Statements
- ☑ Review Statements to ensure all TFN withheld has been input

# **Interest Reconciliation Report**

For The Period 01 July 2020 - 30 June 2021

Date	Payment Amount	Gross Interest	TFN Withheld	Foreign Income	Foreign Credits
Term Deposits					
BBL141538074 Bendigo Term Deposit 141538074					
10/08/2020	1,533.67	1,533.67			
10/11/2020	635.84	635.84			
10/02/2021	346.11	346.11			
	2,515.62	2,515.62			
	2,515.62	2,515.62			
TOTAL	2,515.62	2,515.62			

#### Tax Return Reconciliation

	Totals	Tax Return Label
Gross Interest	2,515.62	11C

## 25500 - Lease and Hire Income

#### 2021 Financial Year

Preparer Jelly Cadia	Reviewer Steven Lee	Status	s Completed	
Account Code	Description	CY Balance	LY Balance	Change
SHSADMTBDLS	Demountable Building	(\$153,142.16)	(\$134,748.72)	13.65%
SHSAJAKTCLE	Tank Cleaner	(\$3,763.68)	(\$3,763.68)	0%
	TOTAL	CY Balance	LY Balance	
		(\$156,905.84)	(\$138,512.40)	

## **Supporting Documents**

- O General Ledger Report
- Invoices\_lease\_hire\_income.pdf [SHSADMTBDLS]
- Invoice\_Tank Cleaner.pdf [SHSAJAKTCLE]

- ☐ Attach all supporting Documentation
- $\hfill\square$  Has the Fund received any non-arm's length income? If so, it may be taxed at 47%

# **General Ledger**

As at 30 June 2021

Transaction Date	Description	Units	Debit	Credit	Balance \$
Lease and Hire	Income (25500)				
Demountable	Building (SHSADMTBDLS)				
25/09/2020	DIRECT CREDIT CEDOW WGONG			34,792.55	34,792.55 CR
11/12/2020	0001154244 J A K Pty Ltd DIRECT CREDIT CEDOW WGONG			24 929 44	60 620 00 CD
11/12/2020	0018280604 J A K Pty Ltd			34,828.44	69,620.99 CR
19/02/2021	DIRECT CREDIT ST GABRIELS SCHO			5,900.00	75,520.99 CR
05/03/2021	0032811235 Inv 101832 DIRECT CREDIT CEDOW WGONG			34,071.30	109,592.29 CR
05/05/2021	0036415389 J A K Pty Ltd			34,071.30	109,592.29 CR
13/04/2021	DIRECT CREDIT ST GABRIELS SCHO			9,100.00	118,692.29 CR
	0044614607 Inv.101842				
30/04/2021	DIRECT CREDIT CEDOW WGONG			34,449.87	153,142.16 CR
	0048871494 J A K Pty Ltd			153,142.16	153,142.16 CR
Tank Olassas	(CLICA IAKTOLE)				
Tank Cleaner	(SHSAJAKTCLE)				
10/07/2020	DIRECT CREDIT Team Sales Aust.			313.64	313.64 CR
10/08/2020	0984340666 WC102753 DIRECT CREDIT Team Sales Aust.			313.64	627.28 CR
10/00/2020	0990931904 WC102753			313.04	027.20 010
10/09/2020	DIRECT CREDIT Team Sales Aust.			313.64	940.92 CR
40/40/0000	0997766082 WC102753			242.04	4 054 50 OD
12/10/2020	DIRECT CREDIT Team Sales Aust. 0004501969 WC102753			313.64	1,254.56 CR
10/11/2020	DIRECT CREDIT Team Sales Aust.			313.64	1,568.20 CR
	0010844250 WC102753				
10/12/2020	DIRECT CREDIT Team Sales Aust.			313.64	1,881.84 CR
11/01/2021	0017862997 WC102753 DIRECT CREDIT Team Sales Aust.			313.64	2,195.48 CR
11/01/2021	0024173944 WC102753			010.01	2,100.10 010
10/02/2021	DIRECT CREDIT Team Sales Aust.			313.64	2,509.12 CR
40/00/0004	0030668622 WC102753			242.04	0.000.70.00
10/03/2021	DIRECT CREDIT Team Sales Aust. 0037106750 WC102753			313.64	2,822.76 CR
12/04/2021	DIRECT CREDIT Team Sales Aust.			313.64	3,136.40 CR
	0044317115 WC102753				
10/05/2021	DIRECT CREDIT Team Sales Aust.			313.64	3,450.04 CR
10/06/2021	0050602219 WC102753 DIRECT CREDIT Team Sales Aust.			313.64	3,763.68 CR
. 3/ 33/ 232 1	0057715732 WC102753				
	_			3,763.68	3,763.68 CR

Total Debits: 0.00

**Total Credits: 156,905.84** 

Catholic Education Diocese of Wollongong

Locked Bag 8802 Wollogong SCMC

N.S.W 2500



J. A. & K. Pty Ltd

ABN: 66831812806

P.O Box 3076

Dural, N.S.W., 2158 Phone: 02-8007-3909

E-Mail: sossales@gmail.com

Your Order Number: 123P000897 TAX INVOICE I 101794

**Order Date** 5/10/2019

Our OrderID: 10985 Invoice Date 27-Aug-20

Due Date: 03-Sep-20

Project: St Michaels Nowra Hire Building Total Due \$5,768.40

#### **Description Of Work:**

St Michaels Primary Nowra.

First Day Of Hire, Monday September 2nd,

Minimum Hire 2 Years.

Please ensure the building is insured whilst on your site for a minimum of \$130,000.00

This invoice is for the period July 1 to September 30, 2020, 92 days

**Notes:** 

**Total Goods / Services:** \$5,244.00

Payment Terms: 7 Days Total GST: \$524.40

Thank You For Your Custom. **Total Amount Due:** \$5,768.40

This is a payment claim under the building and construction industry security of payment Act

1999.

Printed Wednesday, 5 January 2022 Page 1 of 1

Catholic Education Diocese of Wollongong

Locked Bag 8802 Wollogong SCMC

N.S.W 2500



J. A. & K. Pty Ltd

ABN: 66831812806 P.O Box 3076

Dural, N.S.W., 2158

Phone: 02-8007-3909 E-Mail: sossales@gmail.com

Your Order Number: 123P001338 TAX INVOICE I 101795

**Order Date** 28/11/2018

Our OrderID: 10946 Invoice Date 27-Aug-20

Due Date: 03-Sep-20

Project: Bellambi Hire Buildings 2018 Total Due \$16,456.13

#### **Description Of Work:**

Holy Spirit Bellambi:

Hire of Office Building and 1 x 3 Module Classroom.

First Day of Hire: Monday February 25, 2019

This invoice is for the period: July 1st 2020 to September 30, 2020, 92 Days

**Notes:** 

**Total Goods / Services:** \$14,960.12

Payment Terms: 7 Days Total GST: \$1,496.01

Thank You For Your Custom. **Total Amount Due:** \$16,456.13

This is a payment claim under the building and construction industry security of payment Act

1999.

Printed Wednesday, 5 January 2022 Page 1 of 1

Catholic Education Diocese of Wollongong

Locked Bag 8802 Wollogong SCMC

N.S.W 2500



J. A. & K. Pty Ltd

ABN: 66831812806 P.O Box 3076

Dural, N.S.W., 2158 Phone: 02-8007-3909 E-Mail: sossales@gmail.com

Your Order Number: 123P000068 TAX INVOICE I 101796

**Order Date** 13/07/2018

Our OrderID: 10918 Invoice Date 27-Aug-20

Due Date: 03-Sep-20

Project: Corpus Christi New Buildings 2018 Total Due \$16,047.28

#### **Description Of Work:**

Hire of 3 x 3 Module GLA for Corpus Christi, Oak Flats. First Day of Hire, Monday 29/10/18 Minimum Hire, 2 Years.

This invoice is for the period July 1st, 2020 to September 30 2020, 92 days.

**Notes:** 

**Total Goods / Services:** \$14,588.44

Payment Terms: 7 Days Total GST: \$1,458.84

Thank You For Your Custom. **Total Amount Due:** \$16,047.28

This is a payment claim under the building and construction industry security of payment Act

1999.

Printed Wednesday, 5 January 2022 Page 1 of 1

Catholic Education Diocese of Wollongong

Locked Bag 8802 Wollogong SCMC

N.S.W 2500



J. A. & K. Pty Ltd

ABN: 66831812806 P.O Box 3076

Dural, N.S.W., 2158

Phone: 02-8007-3909 E-Mail: sossales@gmail.com

Your Order Number: 123P000897 TAX INVOICE I 101809

**Order Date** 5/10/2019

Our OrderID: 10985 Invoice Date 13-Nov-20

Due Date: 20-Nov-20

Project: St Michaels Nowra Hire Building Total Due \$5,768.40

#### **Description Of Work:**

St Michaels Primary Nowra.

First Day Of Hire, Monday September 2nd,

Minimum Hire 2 Years.

Please ensure the building is insured whilst on your site for a minimum of \$130,000.00

This invoice is for the period October 1 to December 31, 2020, 92 days

**Notes:** 

**Total Goods / Services:** \$5,244.00

Payment Terms: 7 Days Total GST: \$524.40

Thank You For Your Custom. **Total Amount Due:** \$5,768.40

This is a payment claim under the building and construction industry security of payment Act

1999.

Printed Wednesday, 5 January 2022 Page 1 of 1

Catholic Education Diocese of Wollongong

Locked Bag 8802 Wollogong SCMC

N.S.W 2500



J. A. & K. Pty Ltd

ABN: 66831812806 P.O Box 3076

Dural, N.S.W., 2158 Phone: 02-8007-3909 E-Mail: sossales@gmail.com

Your Order Number: 123P001338 TAX INVOICE I 101810

**Order Date** 28/11/2018

Our OrderID: 10946 Invoice Date 13-Nov-20

Due Date: 20-Nov-20

Project: Bellambi Hire Buildings 2018 Total Due \$16,495.60

#### **Description Of Work:**

Holy Spirit Bellambi:

Hire of Office Building and 1 x 3 Module Classroom.

First Day of Hire: Monday February 25, 2019

This invoice is for the period October 1 to December 31, 2020, 92 days

**Notes:** 

**Total Goods / Services:** \$14,996.00

Payment Terms: 7 Days Total GST: \$1,499.60

Thank You For Your Custom. **Total Amount Due:** \$16,495.60

This is a payment claim under the building and construction industry security of payment Act

1999.

Printed Wednesday, 5 January 2022 Page 1 of 1

Catholic Education Diocese of Wollongong

Locked Bag 8802 Wollogong SCMC

N.S.W 2500



J. A. & K. Pty Ltd

ABN: 66831812806 P.O Box 3076

Dural, N.S.W., 2158

Phone: 02-8007-3909 E-Mail: sossales@gmail.com

Your Order Number: 123P000068 TAX INVOICE I 101811

**Order Date** 13/07/2018

Our OrderID: 10918 Invoice Date 13-Nov-20

Due Date: 20-Nov-20

Project: Corpus Christi New Buildings 2018 Total Due \$16,047.28

#### **Description Of Work:**

Hire of 3 x 3 Module GLA for Corpus Christi, Oak Flats. First Day of Hire, Monday 29/10/18 Minimum Hire, 2 Years.

This invoice is for the period October 1 to December 31, 2020, 92 days

**Notes:** 

**Total Goods / Services:** \$14,588.44

Payment Terms: 7 Days Total GST: \$1,458.84

Thank You For Your Custom. **Total Amount Due:** \$16,047.28

This is a payment claim under the building and construction industry security of payment Act

1999.

Printed Wednesday, 5 January 2022 Page 1 of 1

Catholic Education Diocese of Wollongong

Locked Bag 8802 Wollogong SCMC

N.S.W 2500



J. A. & K. Pty Ltd

ABN: 66831812806 P.O Box 3076

Dural, N.S.W., 2158 Phone: 02-8007-3909

E-Mail: sossales@gmail.com

Your Order Number: 123P000897 TAX INVOICE I 101827

**Order Date** 5/10/2019

Our OrderID: 10985 Invoice Date 04-Feb-21

Due Date: 11-Feb-21

Project: St Michaels Nowra Hire Building Total Due \$5,643.00

#### **Description Of Work:**

St Michaels Primary Nowra.

First Day Of Hire, Monday September 2nd,

Minimum Hire 2 Years.

Please ensure the building is insured whilst on your site for a minimum of \$130,000.00

This invoice is for the period January 1 to March 31, 2021, 90 days

**Notes:** 

**Total Goods / Services:** \$5,130.00

Payment Terms: 7 Days Total GST: \$513.00

Thank You For Your Custom. **Total Amount Due:** \$5,643.00

This is a payment claim under the building and construction industry security of payment Act

1999.

Printed Wednesday, 5 January 2022 Page 1 of 1

Catholic Education Diocese of Wollongong

Locked Bag 8802 Wollogong SCMC

N.S.W 2500



J. A. & K. Pty Ltd

ABN: 66831812806 P.O Box 3076

Dural, N.S.W., 2158

Phone: 02-8007-3909 E-Mail: sossales@gmail.com

Your Order Number: 123P001338 TAX INVOICE I 101828

**Order Date** 28/11/2018

Our OrderID: 10946 Invoice Date 04-Feb-21

Due Date: 11-Feb-21

Project: Bellambi Hire Buildings 2018 Total Due \$16,137.00

#### **Description Of Work:**

Holy Spirit Bellambi:

Hire of Office Building and 1 x 3 Module Classroom.

First Day of Hire: Monday February 25, 2019

This invoice is for the period January 1 to March 31, 2021, 90 days

**Notes:** 

**Total Goods / Services:** \$14,670.00

Payment Terms: 7 Days Total GST: \$1,467.00

Thank You For Your Custom. **Total Amount Due:** \$16,137.00

This is a payment claim under the building and construction industry security of payment Act

1999.

Printed Wednesday, 5 January 2022 Page 1 of 1

Catholic Education Diocese of Wollongong

Locked Bag 8802 Wollogong SCMC

N.S.W 2500



J. A. & K. Pty Ltd

ABN: 66831812806 P.O Box 3076

Dural, N.S.W., 2158 Phone: 02-8007-3909 E-Mail: sossales@gmail.com

Your Order Number: 123P000068 TAX INVOICE I 101829

**Order Date** 13/07/2018

Our OrderID: 10918 Invoice Date 04-Feb-21

Due Date: 11-Feb-21

Project: Corpus Christi New Buildings 2018 Total Due \$15,698.43

#### **Description Of Work:**

Hire of 3 x 3 Module GLA for Corpus Christi, Oak Flats. First Day of Hire, Monday 29/10/18 Minimum Hire, 2 Years.

This invoice is for the period January 1 to March 31, 2021, 90 days

**Notes:** 

**Total Goods / Services:** \$14,271.30

Payment Terms: 7 Days Total GST: \$1,427.13

Thank You For Your Custom. **Total Amount Due:** \$15,698.43

This is a payment claim under the building and construction industry security of payment Act

1999.

Printed Wednesday, 5 January 2022 Page 1 of 1

St Gabriel's School For Hearing Impaired Children

190 Old Northern Rd CASTLE HILL

N.S.W 2154



J. A. & K. Pty Ltd

ABN: 66831812806 P.O Box 3076

Dural, N.S.W., 2158 Phone: 02-8007-3909 E-Mail: sossales@gmail.com

Your Order Number: BJ TAX INVOICE I 101832

Email22/12/2020

**Order Date** 4/02/2021

Our OrderID: 101031 Invoice Date 04-Feb-21

Due Date: 11-Feb-21

Project: St Gabriels 5 Module Hire Building

Total Due

\$6,490.00

#### **Description Of Work:**

St Gabriels Castle Hill Hire of 5 Module GLA Divided Into Two Rooms By Operable Wall

Minimum Hire 12 Months

First Day Of Hire: Monday February 1, 2021

This invoice is for the Period February 1 to March 31, 2021, 59 Days

**Notes:** 

**Total Goods / Services:** \$5,900.00

Payment Terms: 7 Days Total GST: \$590.00

Thank You For Your Custom. **Total Amount Due:** \$6,490.00

This is a payment claim under the building and construction industry security of payment Act

1999.

Printed Wednesday, 5 January 2022 Page 1 of 1

Catholic Education Diocese of Wollongong

Locked Bag 8802 Wollogong SCMC

N.S.W 2500



J. A. & K. Pty Ltd

ABN: 66831812806 P.O Box 3076

Dural, N.S.W., 2158 Phone: 02-8007-3909 E-Mail: sossales@gmail.com

Your Order Number: 123P000068 TAX INVOICE I 101839

**Order Date** 13/07/2018

Our OrderID: 10918 Invoice Date 01-Apr-21

Due Date: 08-Apr-21

Project: Corpus Christi New Buildings 2018 Total Due \$15,872.86

#### **Description Of Work:**

Hire of 3 x 3 Module GLA for Corpus Christi, Oak Flats. First Day of Hire, Monday 29/10/18 Minimum Hire, 2 Years.

This invoice is for the period April 1 to June 30, 2021, 91 days

**Notes:** 

**Total Goods / Services:** \$14,429.87

Payment Terms: 7 Days Total GST: \$1,442.99

Thank You For Your Custom. **Total Amount Due:** \$15,872.86

This is a payment claim under the building and construction industry security of payment Act

1999.

Printed Wednesday, 5 January 2022 Page 1 of 1

Catholic Education Diocese of Wollongong

Locked Bag 8802 Wollogong SCMC

N.S.W 2500



J. A. & K. Pty Ltd

ABN: 66831812806 P.O Box 3076

Dural, N.S.W., 2158 Phone: 02-8007-3909 E-Mail: sossales@gmail.com

Your Order Number: 123P001338 TAX INVOICE I 101840

**Order Date** 28/11/2018

Our OrderID: 10946 Invoice Date 01-Apr-21

Due Date: 08-Apr-21

Project: Bellambi Hire Buildings 2018 Total Due \$16,316.30

#### **Description Of Work:**

Holy Spirit Bellambi:

Hire of Office Building and 1 x 3 Module Classroom.

First Day of Hire: Monday February 25, 2019

This invoice is for the period April 1 to June 30, 2021, 91 days

**Notes:** 

**Total Goods / Services:** \$14,833.00

Payment Terms: 7 Days Total GST: \$1,483.30

Thank You For Your Custom. **Total Amount Due:** \$16,316.30

This is a payment claim under the building and construction industry security of payment Act

1999.

Printed Wednesday, 5 January 2022 Page 1 of 1

Catholic Education Diocese of Wollongong

Locked Bag 8802 Wollogong SCMC

N.S.W 2500



J. A. & K. Pty Ltd

ABN: 66831812806 P.O Box 3076

Dural, N.S.W., 2158 Phone: 02-8007-3909 E-Mail: sossales@gmail.com

Your Order Number: 123P000897 TAX INVOICE I 101841

**Order Date** 5/10/2019

Our OrderID: 10985 Invoice Date 01-Apr-21

Due Date: 08-Apr-21

Project: St Michaels Nowra Hire Building

Total Due

\$5,705.70

#### **Description Of Work:**

St Michaels Primary Nowra.

First Day Of Hire, Monday September 2nd,

Minimum Hire 2 Years.

Please ensure the building is insured whilst on your site for a minimum of \$130,000.00

This invoice is for the period April 1 to June 30, 2021, 91 days

**Notes:** 

**Total Goods / Services:** \$5,187.00

\$5,705.70

**Total Amount Due:** 

Payment Terms: 7 Days Total GST: \$518.70

Thank You For Your Custom.

This is a payment claim under the building and construction industry security of payment Act

1999.

Printed Wednesday, 5 January 2022 Page 1 of 1

St Gabriel's School For Hearing Impaired Children

190 Old Northern Rd CASTLE HILL

N.S.W 2154



J. A. & K. Pty Ltd

ABN: 66831812806 P.O Box 3076

Dural, N.S.W., 2158 Phone: 02-8007-3909 E-Mail: sossales@gmail.com

Your Order Number: BJ TAX INVOICE I 101842

Email22/12/2020

**Order Date** 4/02/2021

Our OrderID: 101031 Invoice Date 01-Apr-21

Due Date: 08-Apr-21

Project: St Gabriels 5 Module Hire Building Total Due \$10,010.00

#### **Description Of Work:**

St Gabriels Castle Hill Hire of 5 Module GLA Divided Into Two Rooms By Operable Wall

Minimum Hire 12 Months

First Day Of Hire: Monday February 1, 2021

This invoice is for the Period April 1 to June 30, 2021, 91 Days

**Notes:** 

**Total Goods / Services:** \$9,100.00

Payment Terms: 7 Days Total GST: \$910.00

Thank You For Your Custom. **Total Amount Due:** \$10,010.00

This is a payment claim under the building and construction industry security of payment Act

1999.

Printed Wednesday, 5 January 2022 Page 1 of 1

Team Sales Australia Pty Ltd

P.O Box 3076

Dural

N.S.W 2158



J. A. & K. Pty Ltd

ABN: 66831812806

P.O Box 3076

Dural, N.S.W., 2158

Phone: 02-8007-3909 E-Mail: sossales@gmail.com

Your Order Number: 103187 TAX INVOICE I 101522

**Order Date** 9/11/2017

Our OrderID: 10864 Invoice Date 09-Nov-17

Due Date: 16-Nov-17

\$18,630.00

Project: Washdown Tank Hire Total Due \$18,630.00

#### **Description Of Work:**

Hire of Wash Down Tank as per rental agreement. \$345.00 / calendar month including GST

**Notes:** 

**Total Goods / Services:** \$16,936.37

**Total Amount Due:** 

Payment Terms: 7 Days Total GST: \$1,693.64

Thank You For Your Custom.

This is a payment claim under the building and construction industry security of payment Act 1999.

Printed Wednesday, 5 January 2022 Page 1 of 1

# 30100 - Accountancy Fees

#### 2021 Financial Year

Preparer Jelly Cadiang		Reviewer Steven Lee	Status		
Account Code	Description		CY Balance	LY Balance	Change
30100	Accountancy Fees		\$2,489.09	\$3,025.00	(17.72)%
		TOTAL	CY Balance	LY Balance	
			\$2,489.09	\$3,025.00	

## **Supporting Documents**

- O General Ledger Report
- Receipt\_2020.pdf (30100)
- o 2019\_Accounting Fees\_Deborah Gallagh.pdf (30100)

- ✓ Attach all source documentation
- ☑ Ensure all Transactions have been entered

# **General Ledger**

As at 30 June 2021

Transaction Date	Description	Units	Debit	Credit	Balance \$
Accountancy F	<u>ees (30100)</u>				
Accountancy	Fees (30100)				
16/09/2020	Osko Payment Sent WC103386 Deborah Gallagher & 58193431		2,000.00		2,000.00 DR
15/03/2021	Osko Payment Sent WC103475 JAKS0001 SuperHelp Australia 94543046		489.09		2,489.09 DR
	· · ·		2,489.09		2,489.09 DR

Total Debits: 2,489.09

Total Credits: 0.00

01/03/2022 03:45:42

# SuperHelp helping your super

## **SUPERHELP AUSTRALIA PTY LTD**

A.B.N. 60 061 126 663

#### **TAX INVOICE**

**Date:** 20-May-21 PO BOX 1906

MACQUARIE CENTRE, NSW 2113

Phone: 1 300 736 453

J. A. and K. Super Fund PO BOX 3076 DURAL NSW 2158

OUR REF	DATE	PARTICULARS	NO.	AMOUNT
JAKSS001	20/5/21	Annual Administration - Base Fee	1	\$988.00
		Total		\$988.00
		GST Included in the Invoice	10.00%	\$89.82
		Amount Received Thank You		\$988.00
		BALANCE DUE		\$0.00

# Deborah Gallagher & Associates

Deborah Gallagher & Associates ABN: 32 047 282 007 Level 1 14-16 Ward Place Round Corner NSW 2158 Australia

Mr Alex Cook
J.A & K Superannuation Fund
225 Pitt Town Road
KENTHURST NSW 2156

#### **Tax Invoice**

Invoice # 1784

**Issued** 16/09/2020

#### **To Professional Services Rendered**

Preparation of financial statements for the J.A. and K. Superannuation Fund for the year ended 30 June 2019

Preparation and lodgment of income tax return for the J.A. and K. Superannuation Fund for the year ended 30 June 2019

Preparation of minutes and other documentation as required by the legislation

Liaising with the auditor for the commencement, conduct and finalisation of the audit for the year ended 30 June 2019

Sub-Total Ex GST (AUD) \$2,000.00 GST (AUD) \$200.00

Total Amount Payable (AUD) \$2,200.00

#### Payment of this invoice is due within 14 days from the above date

#### **Bank Account Details for EFT**

Bank Bankwest

Account Name Deborah Gallagher & Associates

BSB 302-100 Account Number 1737840

Postal address PO Box 763 Round Corner NSW 2158
Liability Limited by a scheme approved under Professional Standards Legislation



# 30400 - ATO Supervisory Levy

#### 2021 Financial Year

Preparer Jelly Cadi	ang Reviewer Steven Lee	Status	s Completed	
Account Code	Description	CY Balance	LY Balance	Change
30400	ATO Supervisory Levy	\$518.00	\$259.00	100%
	TOTAL	CY Balance	LY Balance	
		\$518.00	\$259.00	

## **Supporting Documents**

O General Ledger Report

- ✓ Attach all source documentation
- ☑ Ensure all Transactions have been entered

# **General Ledger**

As at 30 June 2021

Transaction Date	Description	Units	Debit	Credit	Balance \$
ATO Superviso	ry Levy (30400)				
ATO Supervis	sory Levy (30400)				
01/09/2020	BILL PAYMENT BPAY TO: TAX OFFICE PAYMENTS 0120431105		259.00		259.00 DR
03/06/2021	BILL PAYMENT BPAY TO: TAX OFFICE PAYMENTS 0127555087		259.00		518.00 DR
			518.00		518.00 DR

Total Debits: 518.00
Total Credits: 0.00

## 30700 - Auditor's Remuneration

#### 2021 Financial Year

Preparer Jelly Cad	iang Reviewer Steven Lee	Status	s Completed	
Account Code	Description	CY Balance	LY Balance	Change
30700	Auditor's Remuneration	\$909.09		100%
	TOTAL	CY Balance	LY Balance	
		\$909.09		_

## **Supporting Documents**

- O General Ledger Report
- ° 2019\_Audit Fees\_Kate Fernie & C.pdf (30700)

- ✓ Attach all source documentation
- ☑ Ensure all Transactions have been entered

# **General Ledger**

As at 30 June 2021

Transaction Date	Description	Units	Debit	Credit	Balance \$
Auditor's Remu	uneration (30700)				
Auditor's Ren	nuneration (30700)				
08/09/2020	Osko Payment Sent WC103383 Kate Fernie and Co P 56505379		500.00		500.00 DR
15/03/2021	Osko Payment Sent WC103475 JAKS0001 SuperHelp Australia 94543046		409.09		909.09 DR
			909.09		909.09 DR

Total Debits: 909.09
Total Credits: 0.00

01/03/2022 03:47:22



J.A. & K. SUPERANNUATION FUND 225 Pitt Town Road KENTHURST NSW 2156

#### Tax Invoice 003081

Ref: JAKS0001 1 September, 2020

To professional services rendered as follows:  Audit of the Superannuation Fund for the year ended 30 June 2019, including review of compliance with regulations of the Superannuation Industry (Supervision) Act 1993, including review of contraventions in 2018 now resolved.	
(Supervision) Act 1993, including review of contraventions in 2018 now	
	500.00
GST	50.00
	7.
	-
	7 F
Terms: Seven Days Amount Due: \$	550.00

If you wish you may pay by Internet transfer. Our details are:

Bank:

Account name:

Commonwealth Bank
Kate Fernie & Co Pty Ltd
062 264

BSB:

Account number: 1016 9556

## 30800 - ASIC Fees

#### 2021 Financial Year

Preparer Jelly Cadia	ang	Reviewer Steven Lee	Status	<b>S</b> Completed	
Account Code	Description		CY Balance	LY Balance	Change
30800	ASIC Fees		\$55.00	\$54.00	1.85%
		TOTAL	CY Balance	LY Balance	
			\$55.00	\$54.00	

## **Supporting Documents**

O General Ledger Report

- ☐ Attach all source documentation
- ☐ Ensure all Transactions have been entered

# **General Ledger**

As at 30 June 2021

Transaction Date	Description	Units	Debit	Credit	Balance \$
ASIC Fees (308	00)				
ASIC Fees (3	0800)				
10/08/2020	BILL PAYMENT BPAY TO: ASIC 0119847704		55.00		55.00 DR
	- -		55.00		55.00 DR

Total Debits: 55.00
Total Credits: 0.00

## 30900 - Advisor Fees

#### 2021 Financial Year

Preparer Jelly Cadiang		Reviewer Steven Lee Status Completed			
Account Code	Description		CY Balance	LY Balance	Change
30900	Advisor Fees		\$200.00		100%
		TOTAL	CY Balance	LY Balance	
			\$200.00		_

## **Supporting Documents**

- O General Ledger Report
- O General Consultation Fee\_Wizdom Wealth P.pdf 30900

- ☐ Attach all source documentation
- ☐ Ensure all Transactions have been entered

# **General Ledger**

As at 30 June 2021

Transaction Date	Description	Units	Debit	Credit	Balance \$
Advisor Fees (3	30900)				
Advisor Fees	(30900)				
29/10/2020	Osko Payment Sent WC103412 132652 Wizdom Wealth Pty Lt 66131043		200.00		200.00 DR
	·		200.00		200.00 DR

Total Debits: 200.00

Total Credits: 0.00



#### **TAX INVOICE**

Invoice 132652 ABN 30 610 459 651

ΑI	ex	Co	οŀ

Invoice Date: 26/10/2020 Due Date: 26/10/2020

Terms of Payment: 0 Days

Description	Amount	GST	Amount	
	(Ex GST)		(Inc GST)	
General Consultation - 1/2 Hour	200.00	20.00	220.00	

Total: \$220.00

If you have signed a Direct Debit Authority, this amount will be deducted automatically from either your nominated account or credit card. Please note a credit card surcharge of 2% applies. If a payment plan has been arranged, the monthly debit will occur automatically also. All bank/credit card statements will reflect an annotation by Wizdom Wealth Pty Ltd as the AFSL and debiting entity

.....

Please send this remittance with payment or if Electronic Transfer please indicate invoice number with transfer.

Invoice #: 132652

Client Name: Alex Cook

**EFT Payment:** 

Account Name: Wizdom Wealth Pty Ltd

BSB: 082691 ACC: 638137946

# 31500 - Bank Charges

#### 2021 Financial Year

Preparer Jelly Cadia	ang	Reviewer Steven Lee	Status	<b>S</b> Completed	
Account Code	Description		CY Balance	LY Balance	Change
31500	Bank Charges		\$8.55	\$7.90	8.23%
		TOTAL	CY Balance	LY Balance	
			\$8.55	\$7.90	

#### **Supporting Documents**

O General Ledger Report

#### **Standard Checklist**

- ☑ Attach all source documentation
- ☑ Ensure all Transactions have been entered

# **General Ledger**

As at 30 June 2021

Transaction Date	Description	Units	Debit	Credit	Balance \$
Bank Charges (	<u>31500)</u>				
Bank Charges	<u>s (31500)</u>				
01/08/2020	TRANSACTION FEES CHARGED TRANSACTION FEES CHARGED 07/20		0.40		0.40 DR
01/09/2020	TRANSACTION FEES CHARGED TRANSACTION FEES CHARGED 08/20		2.15		2.55 DR
01/10/2020	TRANSACTION FEES CHARGED TRANSACTION FEES CHARGED 09/20		1.60		4.15 DR
01/11/2020	TRANSACTION FEES CHARGED TRANSACTION FEES CHARGED 10/20		0.80		4.95 DR
01/12/2020	TRANSACTION FEES CHARGED TRANSACTION FEES CHARGED 11/20		1.20		6.15 DR
01/03/2021	TRANSACTION FEES CHARGED TRANSACTION FEES CHARGED 02/21		1.20		7.35 DR
01/04/2021	TRANSACTION FEES CHARGED TRANSACTION FEES CHARGED 03/21		0.40		7.75 DR
01/05/2021	TRANSACTION FEES CHARGED TRANSACTION FEES CHARGED 04/21		0.40		8.15 DR
01/06/2021	TRANSACTION FEES CHARGED TRANSACTION FEES CHARGED 05/21		0.40		8.55 DR
			8.55		8.55 DR

Total Debits: 8.55
Total Credits: 0.00

# 33400 - Depreciation

#### 2021 Financial Year

Preparer Jelly Cadia	ng Reviewer Steven Lee	Status	s Completed	
Account Code	Description	CY Balance	LY Balance	Change
SHSADMTBDLS	Demountable Building	\$54,226.40	\$67,533.00	(19.7)%
SHSAJAKTCLE	Tank Cleaner	\$1,076.16	\$1,345.20	(20)%
	TOTAL	CY Balance	LY Balance	
		\$55,302.56	\$68,878.20	

#### **Supporting Documents**

O Depreciation Schedule Report Report

#### **Standard Checklist**

☑ Attach Depreciation Schedule

# **Depreciation Schedule**

					Adjustments			Deprecia	ntion		
Investment	Purchase Date	Cost	Opening Written Down Value	Disposals/ Decrease	Additions/ Increase	Total Value For Depreciation <sup>1</sup>	Method	Rate	Calculated Depreciation <sup>2</sup>	Posted Depreciation <sup>3</sup>	Closing Written Down Value
Other Assets											
Demountab	ole Building										
	15/03/2012	427,289.00	270,132.00		1,000.00	271,132.00	Diminishing Value	20.00 %	54,226.40	54,226.40	216,905.60
		427,289.00	270,132.00		1,000.00	271,132.00				54,226.40	216,905.60
Plant and Equ	ipment (at written	down value) - l	Jnitised								
Tank Clear	ner										
	09/11/2017	9,645.00	5,380.80			5,380.80	Diminishing Value	20.00 %	1,076.16	1,076.16	4,304.64
		9,645.00	5,380.80			5,380.80				1,076.16	4,304.64
		436,934.00	275,512.80		1,000.00	276,512.80				55,302.56	221,210.24

<sup>1</sup> Amounts have been pro rated based on number of days in the year

<sup>2</sup> Depreciation calculated as per depreciation method

<sup>3</sup> Depreciation amounts posted to the ledger

#### 39000 - Life Insurance Premiums

#### 2021 Financial Year

Preparer Jelly Cadia	ng Reviewer Steven Lee	Status Completed		
Account Code	Description	CY Balance	LY Balance	Change
COOALE00001A	(Life Insurance Premiums) Cook, Alexander David - Accumulation (Accumulation)	\$3,454.35	\$2,990.47	15.51%
NIMKOT00001A	(Life Insurance Premiums) Nimruang, Kotchaphan - Accumulation (Accumulation)	\$605.37	\$560.60	7.99%
	TOTAL	CY Balance	LY Balance	

\$4,059.72

\$3,551.07

#### **Supporting Documents**

- O General Ledger Report
- Life Insurance.pdf COOALE00001A

#### **Standard Checklist**

- ☐ Attach all source documentation
- ☐ Ensure all Transactions have been entered

# **General Ledger**

As at 30 June 2021

Transaction Date	Description	Units	Debit	Credit	Balance \$
Life Insurance F	<u> Premiums (39000)</u>				
(Life Insurance	e Premiums) Cook, Alexander David - Accumulation	(COOALE00001A)			
20/09/2020	BILL PAYMENT BPAY TO: TAL LIFE LTD 0120937721		3,454.35		3,454.35 DR
0.2000.12.			3,454.35		3,454.35 DR
(Life Insurance	Premiums) Nimruang, Kotchaphan - Accumulation	(NIMKOT00001A)			
20/09/2020 BILL PAYMENT BPAY TO: TAL LIFE LTD 0120937721			605.37		605.37 DR
	_		605.37		605.37 DR

Total Debits: 4,059.72

Total Credits: 0.00

10/12/2021 03:45:39







6 August 2020

─ 000009 

111 16

J A & K Superannuation Fund 225 Pitt Town Road **KENTHURST NSW 2156** 

Policy type: NRMA Life Insurance Policy number: 87509459

#### Hello J A & K Superannuation

As an NRMA Life Insurance policy customer, you'll be aware of the valuable financial protection and peace of mind your Insurance provides. This type of policy can go a long way towards helping you secure your family's financial future.

The renewal date for your policy is coming up on 16 September 2020. There are some changes to your policy that you need to know about, which will take place from this date.

#### Your premiums will increase as shown below:

Current Premium payable until renewal	New Premium from renewal
\$3,551.07 per year	\$4,059.72 per year

#### Your premium is increasing due to the following factors:

The age of one or more lives insured on your policy: The cost of providing life insurance does rise as you get older. As a result, the premiums for your policy are calculated each year based on the current age of those insured.

The following people have moved into the next age band contributing \$336.70 a year to your new premium amount.

Insured Name	Age at 16 September 2020
Mr Alex Cook	51
Miss Kotchaphan Nimruang	39

#### An increase in your cover due to indexation

When you took out your policy, you chose to include indexation to make sure your cover keeps up with the rising costs of living. So your premium has increased by \$171.95 a year, in line with your increased benefit amount.













Insured Name	Current Cover	New Cover
Mr Alex Cook	\$670,049.00	\$703,551.00
Miss Kotchaphan Nimruang	\$578,813.00	\$607,754.00

This change in cover has contributed \$171.95 a year to your new premium amount.

#### Making changes to your policy

We're always happy to make changes to your policy. We know that life can change at any moment and we want to be able to change your policy to suit you. If you are considering cancelling or replacing this policy please be aware there are risks in doing so. For example, the same cover may not be offered, or offered on different terms. You should consider the terms and conditions of each insurance contract before deciding to make a change. To make changes you can call us on 1300 996 143 between 8am - 8pm AEST Monday to Friday.

#### Lodging a claim is easy

Anyone can lodge a claim, all they need to do is call us on 1300 996 143 and we can post or e-mail everything out, including a Claim form and Claim FAQs. Once all documentation is returned we'll work as quickly as possible to assess the claim.

#### What do you need to do

We offer a number of easy payment options.

To pay by cheque, choose 'cheque' as your payment option on the attached payment slip, and send it to us with your payment by 9 September 2020 in the enclosed Reply Paid envelope.

Alternatively, you can pay via BPAY®. Just select this payment option on the attached Payment Slip and pay via internet or phone banking from your cheque, savings or credit card using the below details:



Biller Code: 7955 Ref: 28750945957

Telephone & Internet Banking - BPAY® Contact your bank or financial institution to make this payment from your cheque, savings, debit, credit card or transaction account. More info: www.bpay.com.au

If you prefer, you can pay monthly or fortnightly using automated payments. Simply call us on 1300 996 143 and we'll arrange this for you over the phone.

#### Contact us

If you have any questions or need more information, please call us on 1300 996 143.





# Policy Schedule

# Date schedule comes into effect - 16 September 2020

This Policy Schedule is issued by TAL Life Limited ABN 70 050 109 450 AFSL 237848 and replaces all previously issued Policy Schedules.

# This NRMA Life Insurance policy has been issued to:

IIIS IVINIA EIIO IIIOE	Comprehensive systems of the contraction of the con
Policy Owner(s)	J A & K Superannuation Fund
Policy Number	87509459
Policy Commencement Date	16 September 2013
Policy Expiry Date	15 September 2080
Premium Amount	\$4,059.72
Premium Frequency	Annual
Indexation	Included
Discount Included	High Sum Insured Discount, High Sum Insured Over 300K Discount, Joint Life Discount, NRMA Policyholder Discount, Annual Premium Discount

#### Lives Insured

Name			Date of Birth	Gender
Mr Alex Cook			16 May 1969	Male
Cover Option	Cover Commencement Date	Cover Expiry Date	Cover Amount	Premium
Comprehensive	16/09/2013	15/09/2068	\$703,551	\$3,454.35



contact@nrmalife.com.au





Name			Date of Birth	Gender
Miss Kotchaphan I	Nimruang		17 July 1981	Female
Cover Option	Cover Commencement Date	Cover Expiry Date	Cover Amount	Premium
Comprehensive	14/09/2017	15/09/2080	\$607,754	\$605.37

This is a stepped premium structure, which means your premiums will generally go up each year with age and level of cover.

Records for this policy are maintained on TAL's NSW register, and premiums are placed in TAL's Statutory Fund Number 1.

NRMA Life Insurance is promoted by IAL Life Pty Limited ABN 15 137 509 936, Authorised Representative No 427847 of the distributor, TAL Direct Pty Limited ABN 39 084 666 017 AFSL 243260. Policies and claims administered under agreement with the insurer, TAL Life Limited ABN 70 050 109 450 AFSL 237848.

#### 46000 - Benefits Paid/Transfers Out

#### 2021 Financial Year

Preparer Jelly Cadia	nng <b>Reviewer</b> Steven Lee	Status	s Completed	
Account Code	Description	CY Balance	LY Balance	Change
COOJOH00003A	(Benefits Paid/Transfers Out) Cook, John Geoffrey - Accumulation (Accumulation)	\$75,000.00		100%
	TOTAL	CY Balance	LY Balance	-
		\$75,000.00		_

#### **Supporting Documents**

O General Ledger Report

#### **Standard Checklist**

- Attach appropriate documentation in case of death or disability benefits or marriage breakdown
- Attach copies of Minutes, Rollover Benefits Statement, Lump Sum Payment form etc
- ☑ Ensure benefit calculated in accordance with Trust Deed

# **General Ledger**

As at 30 June 2021

Transaction Date	Description	Units	Debit	Credit	Balance \$
Benefits Paid/T	ransfers Out (46000)				
(Benefits Paic	Transfers Out) Cook, John Geoffrey - Accumulation (	COOJOH00003A)			
11/11/2020	Osko Payment Sent WC103415 John G Cook 68772063		25,000.00		25,000.00 DR
13/11/2020	Osko Payment Sent WC103417 John G Cook 69255350		25,000.00		50,000.00 DR
15/11/2020	PAY ANYONE ANZ286566957WC103418 0172160628JOHN G COO		25,000.00		75,000.00 DR
			75,000.00		75,000.00 DR

Total Debits: 75,000.00

Total Credits: 0.00

10/12/2021 03:46:27

# 48500 - Income Tax Expense

#### 2021 Financial Year

Preparer Jelly Cadia	ang Reviewer Steven Lee	Status	Completed	
Account Code	Description	CY Balance	LY Balance	Change
48500	Income Tax Expense	\$23,717.06	(\$1,447.30)	(1738.71)%
	TOTAL	CY Balance	LY Balance	
		\$23,717.06	(\$1,447.30)	

# **Supporting Documents**

No supporting documents

# 49000 - Profit/Loss Allocation Account

#### 2021 Financial Year

Preparer Jelly Cadia	Reviewer Steven Lee	Status	<b>S</b> Completed	
Account Code	Description	CY Balance	LY Balance	Change
49000	Profit/Loss Allocation Account	\$80,005.49	\$97,156.78	(17.65)%
	TOTAL	CY Balance	LY Balance	
		\$80,005.49	\$97,156.78	

# **Supporting Documents**

No supporting documents

#### **50000 - Members**

#### 2021 Financial Year

Preparer Jelly Cadiang Reviewer Steven Lee Status Completed

Account Code	Description	Opening Balance	Contribution Income	Earnings	Member Payments	Tax & Fees	Closing Balance	Change
COOALE00001A	Cook, Alexander David - Accumulation (Accumulation)	(\$653,877.27)	(\$25,000.00)	(\$115,265.27)	\$3,454.35	\$19,308.73	(\$771,379.46)	17.97%
COOJOH00003A	Cook, John Geoffrey - Accumulation (Accumulation)	(\$87,485.44)		(\$7,060.66)	\$75,000.00	\$984.80	(\$18,561.30)	(78.78)%
NIMKOT00001A	Nimruang, Kotchaphan - Accumulation (Accumulation)	(\$75,774.07)	(\$23,956.25)	(\$13,455.98)	\$605.37	\$5,379.42	(\$107,201.51)	41.48%
	TOTAL	Opening Balance	Contribution Income	Earnings	Member Payments	Tax & Fees	Closing Balance	
		(\$817,136.78)	(\$48,956.25)	(\$135,781.91)	\$79,059.72	\$25,672.95	(\$897,142.27)	

#### **Supporting Documents**

- Members Statements Report
- Members Summary Report

#### **Standard Checklist**

☐ Attach copies of Members Statements		

#### **Members Statement**

Alexander David Cook 225 Pitt Town Road Kenthurst, New South Wales, 2156, Australia

Your Details

N/A

Date of Birth:

Provided

771,379.46

Age:

52

Tax File Number:

Provided

Date Joined Fund:

07/08/2002

Service Period Start Date:

Date Left Fund: Member Code:

COOALE00001A

Account Start Date:

07/08/2002

Account Phase:

Accumulation Phase

Account Description:

Accumulation

Your Balance

**Total Benefits** 771,379.46

**Preservation Components** 

Preserved 771,379.46

Unrestricted Non Preserved

Restricted Non Preserved

Tax Components

Tax Free 6,959.00 764,420.46

Taxable

Vested Benefits

Nominated Beneficiaries

**Total Death Benefit** 771,379.46

Your Detailed Account Summary This Year Last Year Opening balance at 01/07/2020 653,877.27 581,687.00 Increases to Member account during the period 25,000.00 25,000.00 **Employer Contributions** Personal Contributions (Concessional) Personal Contributions (Non Concessional) **Government Co-Contributions** Other Contributions Proceeds of Insurance Policies Transfers In **Net Earnings** 115,265.27 48,444.49 Internal Transfer In Decreases to Member account during the period Pensions Paid Contributions Tax 3,750.00 3,750.00 Income Tax 15,558.73 (5,486.25)No TFN Excess Contributions Tax **Excess Contributions Tax** Refund Excess Contributions Division 293 Tax Insurance Policy Premiums Paid 3,454.35 2,990.47 Management Fees Member Expenses Benefits Paid/Transfers Out Superannuation Surcharge Tax Internal Transfer Out Closing balance at 30/06/2021 771,379.46 653,877.27

# **Members Statement**

#### **Trustee's Disclaimer**

This statement has been prepared by the Trustee for the member whose name appears at the top of this statement. Every effort has been made by the Trustee to ensure the accuracy and completeness of this Statement. The Trustee does not accept any liability for any error, omission or misprint. All amounts shown in relation to benefits do not take into account any amounts which may be withheld to satisfy the requirements imposed by the Income Tax Assessment Act 1936.

Signed by all the trustees of the fund
Kotchaphan Nimruang
Director
Tallan Occaliant
John Geoffrey Cook Director
Alexander David Cook
Director

#### **Members Statement**

John Geoffrey Cook 15 Grand View Parade Newport, New South Wales, 2106, Australia

Your Details

Date of Birth:

Age:

Provided

Tax File Number:

Provided

79

Date Joined Fund:

07/08/2002

Service Period Start Date:

Date Left Fund:

Member Code:

COOJOH00003A

Account Start Date:

07/08/2002

Account Phase:

Accumulation Phase

Account Description:

Accumulation

Your Balance

**Total Benefits** 

18,561.30

18,561.30

**Preservation Components** 

Preserved

Unrestricted Non Preserved

Restricted Non Preserved

Tax Components

Tax Free

Taxable

18,561.30

Nominated Beneficiaries

N/A

Vested Benefits Total Death Benefit 18,561.30

18,561.30

Your Detailed Account Summary		
Opening balance at 01/07/2020	This Year 87,485.44	Last Year 80,140.00
oponing balance at 01/01/2020	01,100.11	33,110.00
Increases to Member account during the period		
Employer Contributions		
Personal Contributions (Concessional)		
Personal Contributions (Non Concessional)		
Government Co-Contributions		
Other Contributions		
Proceeds of Insurance Policies		
Transfers In		
Net Earnings	7,060.66	6,653.47
Internal Transfer In		
Decreases to Member account during the period		
Pensions Paid		
Contributions Tax		
Income Tax	984.80	(691.97)
No TFN Excess Contributions Tax		
Excess Contributions Tax		
Refund Excess Contributions		
Division 293 Tax		
Insurance Policy Premiums Paid		
Management Fees		
Member Expenses		
Benefits Paid/Transfers Out	75,000.00	
Superannuation Surcharge Tax		
Internal Transfer Out		
Closing balance at 30/06/2021	18,561.30	87,485.44

# **Members Statement**

#### **Trustee's Disclaimer**

This statement has been prepared by the Trustee for the member whose name appears at the top of this statement. Every effort has been made by the Trustee to ensure the accuracy and completeness of this Statement. The Trustee does not accept any liability for any error, omission or misprint. All amounts shown in relation to benefits do not take into account any amounts which may be withheld to satisfy the requirements imposed by the Income Tax Assessment Act 1936.

Signed by all the trustees of the fund
Kotchaphan Nimruang
Director
Tallan Occaliant
John Geoffrey Cook Director
Alexander David Cook
Director

#### **Members Statement**

Kotchaphan Nimruang 225 Pitt Town Road Kenthurst, New South Wales, 2156, Australia

Your Details

Date of Birth: Age:

Provided

Tax File Number:

39 Provided

Date Joined Fund:

07/08/2002

Service Period Start Date:

Date Left Fund: Member Code:

NIMKOT00001A

Account Start Date:

07/08/2002

Account Phase:

Accumulation Phase

Account Description:

Accumulation

Your Balance

**Total Benefits** 

107,201.51

**Preservation Components** 

Preserved

107,201.51

Unrestricted Non Preserved

Restricted Non Preserved

Tax Components

Tax Free

500.00

Taxable

106,701.51

Nominated Beneficiaries

N/A

Vested Benefits

107,201.51

Total Death Benefit

107,201.51

Your Detailed Account Summary		
	This Year	Last Year
Opening balance at 01/07/2020	75,774.07	58,153.00
Increases to Member account during the period		
Employer Contributions	23,956.25	15,000.00
Personal Contributions (Concessional)		
Personal Contributions (Non Concessional)		
Government Co-Contributions		
Other Contributions		
Proceeds of Insurance Policies		
Transfers In		
Net Earnings	13,455.98	4,843.25
Internal Transfer In		
Decreases to Member account during the period		
Pensions Paid		
Contributions Tax	3,593.43	2,250.00
Income Tax	1,785.99	(588.42)
No TFN Excess Contributions Tax		
Excess Contributions Tax		
Refund Excess Contributions		
Division 293 Tax		
Insurance Policy Premiums Paid	605.37	560.60
Management Fees		
Member Expenses		
Benefits Paid/Transfers Out		
Superannuation Surcharge Tax		
Internal Transfer Out		
Closing balance at 30/06/2021	107,201.51	75,774.07

# **Members Statement**

#### **Trustee's Disclaimer**

This statement has been prepared by the Trustee for the member whose name appears at the top of this statement. Every effort has been made by the Trustee to ensure the accuracy and completeness of this Statement. The Trustee does not accept any liability for any error, omission or misprint. All amounts shown in relation to benefits do not take into account any amounts which may be withheld to satisfy the requirements imposed by the Income Tax Assessment Act 1936.

Signed by all the trustees of the fund
Kotchaphan Nimruang
Director
Tallan Occaliant
John Geoffrey Cook Director
Alexander David Cook
Director

# J. A. & K. Superannuation Fund Members Summary As at 30 June 2021

		Increa	Increases				Decre	eases			
Opening Balances	Contributions	Transfers In	Net Earnings	Insurance Proceeds	Pensions Paid	Contributions Tax	Taxes Paid	Benefits Paid/ Transfers Out	Insurance Premiums	Member Expenses	Closing Balance
Alexander David	Cook (Age: 52)										
COOALE00001A	- Accumulation										
653,877.27	25,000.00		115,265.27			3,750.00	15,558.73		3,454.35		771,379.46
653,877.27	25,000.00		115,265.27			3,750.00	15,558.73		3,454.35		771,379.46
John Geoffrey C	ook (Age: 79)										
COOJOH00003A	- Accumulation										
87,485.44			7,060.66				984.80	75,000.00			18,561.30
87,485.44			7,060.66				984.80	75,000.00			18,561.30
Kotchaphan Nim	ruang (Age: 39)										
NIMKOT00001A -	Accumulation										
75,774.07	23,956.25		13,455.98			3,593.43	1,785.99		605.37		107,201.51
75,774.07	23,956.25		13,455.98			3,593.43	1,785.99		605.37		107,201.51
817,136.78	48,956.25		135,781.91			7,343.43	18,329.52	75,000.00	4,059.72		897,142.27

#### 60400 - Bank Accounts

#### 2021 Financial Year

Preparer Jelly Cadia	ng Reviewer Steven Lee	Status	s Completed	
Account Code	Description	CY Balance	LY Balance	Change
BBL117483545	Bendigo Business Cash Management 117483545	\$323,917.53	\$246,554.57	31.38%
CBA11539921	CBA Direct Investment Account 11539921	\$170,842.46	\$56,527.14	202.23%
	TOTAL	CY Balance	LY Balance	
		\$494,759.99	\$303,081.71	

#### **Supporting Documents**

- O Bank Statement Report Report
- O Bank\_stat\_Bendigo\_545.pdf BBL117483545
- O Bank\_stat\_CBA\_921.pdf CBA11539921

#### **Standard Checklist**

- ☑ Attach Copies of Bank Statements
- ☑ Attach copy of Bank Statement Report
- ☑ Ensure all Balances match Statement Balances at June 30
- ☑ Ensure all Transactions have been entered

# **Bank Statement Report**

For The Period 01 July 2020 to 30 June 2021

**Chart Code:** 60400 / BBL117483545

Account Name: Bendigo Business Cash Management 117483545

**BSB and Account Number:** 633000 117483545

Opening Balance - Total Debits + Total Credits = Closing Balance

\$ 246,554.57 \$ 538,725.41 \$ 616,088.37 \$ 323,917.53

Date	Description	Debit	Credit	Ledger Balance	Statement Balance	Variance
		\$	\$	\$	\$	\$
01/07/2020	Opening Balance			246,554.57		
06/07/2020	BILL PAYMENT BPAY TO: TAX OFFICE PAYMENTS 0118950505	10,838.00		235,716.57		
10/07/2020	DIRECT CREDIT Team Sales Aust. 0984340666 WC102753		345.00	236,061.57		
01/08/2020	TRANSACTION FEES CHARGED TRANSACTION FEES CHARGED 07/20	0.40		236,061.17		
10/08/2020	BILL PAYMENT BPAY TO: ASIC 0119847704	55.00		236,006.17		
10/08/2020	DIRECT CREDIT Team Sales Aust. 0990931904 WC102753		345.00	236,351.17		
11/08/2020	TRANSFER 12390514/1201 [TRANSFER 12390514/2507]	220,000.00		16,351.17		
01/09/2020	BILL PAYMENT BPAY TO: TAX OFFICE PAYMENTS 0120431105	4,013.60		12,337.57		
01/09/2020	TRANSACTION FEES CHARGED TRANSACTION FEES CHARGED 08/20	2.15		12,335.42		
08/09/2020	Osko Payment Sent WC103383 Kate Fernie and Co P 56505379	550.00		11,785.42		
10/09/2020	DIRECT CREDIT Team Sales Aust. 0997766082 WC102753		345.00	12,130.42		
16/09/2020	Osko Payment Sent WC103386 Deborah Gallagher & 58193431	2,200.00		9,930.42		
20/09/2020	BILL PAYMENT BPAY TO: TAL LIFE LTD 0120937721	4,059.72		5,870.70		
25/09/2020	DIRECT CREDIT CEDOW WGONG 0001154244  J A K Pty Ltd		38,271.81	44,142.51		
01/10/2020	TRANSÁCTION FEES CHARGED TRANSACTION FEES CHARGED 09/20	1.60		44,140.91		
08/10/2020	BILL PAYMENT BPAY TO: TAX OFFICE PAYMENTS 0121445212	5,003.00		39,137.91		
12/10/2020	DIRECT CREDIT Team Sales Aust. 0004501969 WC102753		345.00	39,482.91		

**Data Feed Used** 

10/12/2021 03:46:55

# **Bank Statement Report**

Date	Description	Debit \$	Credit \$	Ledger Balance \$	Statement Balance \$	Variance \$
29/10/2020	Osko Payment Sent WC103412 132652 Wizdom Wealth Pty Lt 66131043	220.00		39,262.91		
01/11/2020	TRANSACTION FEES CHARGED TRANSACTION FEES CHARGED 10/20	0.80		39,262.11		
10/11/2020	DIRECT CREDIT Team Sales Aust. 0010844250 WC102753		345.00	39,607.11		
11/11/2020	Osko Payment Sent WC103415 John G Cook 68772063	25,000.00		14,607.11		
13/11/2020	Osko Payment Sent WC103417 John G Cook 69255350	25,000.00		(10,392.89)		
13/11/2020	TRANSFER 12390514/1201 [TRANSFER 12390514/2507]		50,000.00	39,607.11		
15/11/2020	PAY ANYONE ANZ286566957WC103418 0172160628JOHN G COO	25,000.00		14,607.11		
01/12/2020	TRANSACTION FEES CHARGED TRANSACTION FEES CHARGED 11/20	1.20		14,605.91		
10/12/2020	DIRECT CREDIT Team Sales Aust. 0017862997 WC102753		345.00	14,950.91		
11/12/2020	DIRECT CREDIT CEDOW WGONG 0018280604 J A K Pty Ltd		38,311.28	53,262.19		
11/01/2021	DIRECT CREDIT Team Sales Aust. 0024173944 WC102753		345.00	53,607.19		
01/02/2021	BILL PAYMENT BPAY TO: TAX OFFICE PAYMENTS 0124267600	3,948.00		49,659.19		
10/02/2021	DIRECT CREDIT Team Sales Aust. 0030668622 WC102753		345.00	50,004.19		
10/02/2021	TRANSFER ** ACCOUNT CLOSED ** [TRANSFER FROM TERM DEPOSIT]		342,535.74	392,539.93		
19/02/2021	Osko Payment Sent To Share Trading Account J. A. & K. Pty Ltd A 89321999 [Transfer From J A & K PTY LIMITED AS TRU To Share Trading Account]	25,000.00		367,539.93		
19/02/2021	DIRECT CREDIT ST GABRIELS SCHO 0032811235 Inv 101832		6,490.00	374,029.93		
21/02/2021	PAY ANYONE CBA11539921 TO SHARE TRADING A 0173200633J. A. & K. [Direct Credit 165074 BENDIGO BANK TO SHARE TRADING A]	25,000.00		349,029.93		
01/03/2021	TRANSACTION FEES CHARGED TRANSACTION FEES CHARGED 02/21	1.20		349,028.73		
05/03/2021	DIRECT CREDIT CEDOW WGONG 0036415389 J A K Pty Ltd		37,478.43	386,507.16		
10/03/2021	DIRECT CREDIT Team Sales Aust. 0037106750 WC102753		345.00	386,852.16		

# **Bank Statement Report**

Date	Description	Debit \$	Credit \$	Ledger Balance \$	Statement Balance \$	Variance \$
15/03/2021	Osko Payment Sent WC103475 JAKS0001 SuperHelp Australia 94543046	988.00		385,864.16		
30/03/2021	DIRECT CREDIT SOLD ON SERVICE 0041664910 WC103478		28,000.00	413,864.16		
01/04/2021	TRANSACTION FEES CHARGED TRANSACTION FEES CHARGED 03/21	0.40		413,863.76		
12/04/2021	DIRECT CREDIT Team Sales Aust. 0044317115 WC102753		345.00	414,208.76		
13/04/2021	DIRECT CREDIT ST GABRIELS SCHO 0044614607 Inv.101842		10,010.00	424,218.76		
21/04/2021	Osko Payment Sent VP103661 Matthew Teuma Llandi 103087425	1,100.00		423,118.76		
30/04/2021	DIRECT CREDIT CEDOW WGONG 0048871494 J A K Pty Ltd		37,894.86	461,013.62		
01/05/2021	TRANSACTION FEES CHARGED TRANSACTION FEES CHARGED 04/21	0.40		461,013.22		
06/05/2021	DIRECT CREDIT PRECISION CH 0050175826 PASCH2104300005059		112.16	461,125.38		
10/05/2021	DIRECT CREDIT Team Sales Aust. 0050602219 WC102753		345.00	461,470.38		
10/05/2021	BILL PAYMENT BPAY TO: TAX OFFICE PAYMENTS 0126027035	8,503.00		452,967.38		
18/05/2021	DIRECT CREDIT PRECISION CH 0052618461 PASCH2105130001453		387.01	453,354.39		
01/06/2021	TRANSACTION FEES CHARGED TRANSACTION FEES CHARGED 05/21	0.40		453,353.99		
03/06/2021	BILL PAYMENT BPAY TO: TAX OFFICE PAYMENTS 0127555087	238.54		453,115.45		
03/06/2021	DIRECT CREDIT SOLD ON SERVICE 0056312730 WC103527		5,000.00	458,115.45		
07/06/2021	CHEQUE 559425 25 [Chq Dep Branch ROUND CORNER DURAL]	150,000.00		308,115.45		
09/06/2021	DIRECT CREDIT PRECISION CH 0057549672 PASCH2106040003308		322.36	308,437.81		
10/06/2021	DIRECT CREDIT Team Sales Aust. 0057715732 WC102753		345.00	308,782.81		
21/06/2021	DIRECT CREDIT PRECISION CH 0059963108 PASCH2106160002324		134.72	308,917.53		
22/06/2021	DIRECT CREDIT SOLD ON SERVICE 0060172452 WC103535		17,000.00	325,917.53		
27/06/2021	Osko Payment Sent WC103538 Sold On Service Comm 118888438	2,000.00		323,917.53		

# **Bank Statement Report**

Date	Description	Debit \$	Credit \$	Ledger Balance \$	Statement Balance \$	Variance \$
30/06/2021	CLOSING BALANCE			323,917.53		_
		538,725.41	616,088.37			

# **Bank Statement Report**

For The Period 01 July 2020 to 30 June 2021

**Chart Code:** 60400 / CBA11539921

Account Name: CBA Direct Investment Account 11539921

**BSB** and Account Number: 062000 11539921

Opening Balance - Total Debits + Total Credits = Closing Balance

\$ 56,527.14 \$ 180,020.65 \$ 294,335.97 \$ 170,842.46

Variance	Statement Balance	Ledger Balance	Credit	Debit	Description	Date
\$	\$	\$	\$	\$		
		56,527.14			Opening Balance	01/07/2020
		56,841.24	314.10		Direct Credit 002473 NAB INTERIM DIV DV211/00980631 [System Matched Income Data]	03/07/2020
		57,149.94	308.70		Direct Credit 401507 CBA FNL DIV 001249311437 [System Matched Income Data]	30/09/2020
		57,464.04	314.10		Direct Credit 002473 NAB FINAL DIV DV212/00478459 [System Matched Income Data]	10/12/2020
		57,742.73	278.69		Direct Credit 250556 WBC DIVIDEND 001254018576 [System Matched Income Data]	18/12/2020
		47,723.78		10,018.95	Direct Debit 062934 COMMSEC SECURITI COMMSEC	12/01/2021
		17,732.23		29,991.55	Direct Debit 062934 COMMSEC SECURITI COMMSEC	19/02/2021
		42,732.23	25,000.00		Osko Payment Sent To Share Trading Account J. A. & K. Pty Ltd A 89321999 [Transfer From J A & K PTY LIMITED AS TRU To Share Trading Account]	19/02/2021
		67,732.23	25,000.00		PAY ANYONE CBA11539921 TO SHARE TRADING A 0173200633J. A. & K. [Direct Credit 165074 BENDIGO BANK TO SHARE TRADING A]	21/02/2021
		57,418.50		10,313.73	Direct Debit 062934 COMMSEC SECURITI COMMSEC	10/03/2021
		52,398.55		5,019.95	Direct Debit 062934 COMMSEC SECURITI COMMSEC	17/03/2021
		52,871.05	472.50		Direct Credit 401507 CBA ITM DIV 001256136157 [System Matched Income Data]	30/03/2021
		35,829.05		17,042.00	Direct Debit 062934 COMMSEC SECURITI COMMSEC	06/04/2021
		41,940.76	6,111.71		Direct Credit 062895 COMMONWEALTH SEC COMMSEC	09/04/2021
		52,859.21	10,918.45		Direct Credit 062895 COMMONWEALTH SEC COMMSEC	12/04/2021

**Data Feed Used** 

# **Bank Statement Report**

Date	Description	Debit \$	Credit \$	Ledger Balance \$	Statement Balance \$	Variance \$
28/05/2021	Direct Credit 062895 COMMONWEALTH SEC COMMSEC		15,771.97	68,631.18		
07/06/2021	CHEQUE 559425 25 [Chq Dep Branch ROUND CORNER DURAL]		150,000.00	218,631.18		
10/06/2021	Direct Debit 062934 COMMSEC SECURITI COMMSEC	33,016.14		185,615.04		
11/06/2021	Direct Debit 062934 COMMSEC SECURITI COMMSEC	16,724.90		168,890.14		
16/06/2021	Direct Credit 062895 COMMONWEALTH SEC COMMSEC		5,380.05	174,270.19		
18/06/2021	Direct Debit 062934 COMMSEC SECURITI COMMSEC	57,893.43		116,376.76		
25/06/2021	Direct Credit 250556 WBC DIVIDEND 001260589353		1,259.18	117,635.94		
30/06/2021	Direct Credit 062895 COMMONWEALTH SEC COMMSEC		53,206.52	170,842.46		
30/06/2021	CLOSING BALANCE			170,842.46		
	_	180,020.65	294,335.97			



633-000

009237

# ել դելիսի ուկի հերև հեռև հե

J A & K PTY LIMITED PO BOX 3076 DURAL NSW 2158

# We're changing for the better

Introducing our new logo



#### Your details at a glance

Account number 117483545

Customer number 12390514/1201

Account title JA & K PTY LIMITED AS TRUSTEE FOR JA & K SUPERANNUATION FUND

#### Account summary

**BSB** number

Statement period 1 Jul 2020 - 31 Jul 2020
Statement number 214
Opening balance on 1 Jul 2020 \$246,554.57
Deposits & credits \$345.00
Withdrawals & debits \$10,838.00
Closing Balance on 31 Jul 2020 \$236,061.57

#### Any questions?

Contact Gary Mangan at 348 Galston Rd, Galston 2159 on **02 9653 2227**, or call **1300 BENDIGO** (1300 236 344).

Bendigo	Bendigo Business Cash Management								
Date	Transaction	Withdrawals	Deposits	Balance					
Opening ba	alance			\$246,554.57					
1 Jul 20	INTEREST		0.00	246,554.57					
6 Jul 20	BILL PAYMENT 0118950505 BPAY TO: TAX OFFICE PAYMENTS	10,838.00		235,716.57					
10 Jul 20	DIRECT CREDIT WC102753 Team Sales Aust. 0984340666		345.00	236,061.57					
Transaction	n totals / Closing balance	\$10,838.00	\$345.00	\$236,061.57					



Account number

117483545

Statement period

01/07/2020 to 31/07/2020

Statement number 214 (page 2 of 2)

We suggest you carefully check all entries on your statement. Apparent errors or possible unauthorised transactions should be promptly reported to us.

The security of your Personal Identification Number (PIN) is very important. To avoid being liable for unauthorised transactions, you should follow the terms and conditions of your account. We also recommend some simple steps to protect your PIN:

- Memorise your PINs and passwords and destroy any communications advising you of new ones. Don't keep a record of your PINs or passwords, in written or electronic form.
- If you choose your own, ensure that it is not something easy to guess like your (or a family member's) birth date, name, phone number, postcode, driver's licence number or numbers that form a pattern.
- Don't tell anyone your PIN, not even friends, family or a bank representative.
- Ensure nobody watches you enter your PIN or password. A good practice is to cover the keypad when you put in your PIN or password.
- Watch out for email, SMS or call scams asking for details relating to your account. If you receive suspicious emails, please contact us immediately. Please note: These are guidelines only. While following these steps will help you to protect your PIN, your liability for any losses arising from unauthorised transactions is determined in accordance with the ePayments Code. For further details, see

https://asic.gov.au/regulatory-resources/financial-services/epayments-code/ or visit bendigobank.com.au/mycard for all card related information. Business customers visit /mybusinesscard.

All card transactions made in currencies other than Australian dollars will incur a fee of 3% of the transaction value. (Additional charges may apply for cash transactions.)

#### **Card Security**

For information on how to securely use your card and account please visit bendigobank.com.au/mycard for all card related information. Business customers visit /mybusinesscard.

# Find out more about our new look at bendigobank.com.au



633-000

009237

# ել դելիսի ուկի հերև հեռև հե

J A & K PTY LIMITED PO BOX 3076 DURAL NSW 2158

# We're changing for the better

Introducing our new logo



#### Your details at a glance

Account number
Customer number
117483545
Customer number
12390514/1201
Account title
JA&K PTY LIMITED AS TRUSTEE
FOR JA&K SUPERANNUATION FUND

#### Account summary

**BSB** number

 Statement period
 1 Aug 2020 - 31 Aug 2020

 Statement number
 215

 Opening balance on 1 Aug 2020
 \$236,061.57

 Deposits & credits
 \$345.00

 Withdrawals & debits
 \$220,055.40

 Closing Balance on 31 Aug 2020
 \$16,351.17

#### Any questions?

Contact Gary Mangan at 348 Galston Rd, Galston 2159 on **02 9653 2227**, or call **1300 BENDIGO** (1300 236 344).

Bendigo	Bendigo Business Cash Management									
Date	Transaction	Withdrawals	Deposits	Balance						
Opening ba	lance			\$236,061.57						
1 Aug 20	INTEREST		0.00	236,061.57						
1 Aug 20	Monthly Transaction Summary BILL PAYMENT WITHDRAWALS (1 @ 0.40) Total Transaction Fees Net Transaction Fees for July 20	0.40 <b>0.40</b> <b>0.40</b>		236,061.17						
10 Aug 20	DIRECT CREDIT WC102753 Team Sales Aust. 0990931904		345.00	236,406.17						
10 Aug 20	BILL PAYMENT 0119847704 BPAY TO: ASIC	55.00		236,351.17						
11 Aug 20	TRANSFER 12390514/2507	220,000.00		16,351.17						
Transaction	totals / Closing balance	\$220,055.40	\$345.00	\$16,351.17						



Account number 117483545

Statement period 01/08/2020 to 31/08/2020

Statement number 215 (page 2 of 2)

We suggest you carefully check all entries on your statement. Apparent errors or possible unauthorised transactions should be promptly reported to us.

The security of your Personal Identification Number (PIN) is very important. To avoid being liable for unauthorised transactions, you should follow the terms and conditions of your account. We also recommend some simple steps to protect your PIN:

- Memorise your PINs and passwords and destroy any communications advising you of new ones. Don't keep a record of your PINs or passwords, in written or electronic form.
- If you choose your own, ensure that it is not something easy to guess like your (or a family member's) birth date, name, phone number, postcode, driver's licence number or numbers that form a pattern.
- Don't tell anyone your PIN, not even friends, family or a bank representative.
- Ensure nobody watches you enter your PIN or password. A good practice is to cover the keypad when you put in your PIN or password.
- Watch out for email, SMS or call scams asking for details relating to your account. If you receive suspicious emails, please contact us immediately. Please note: These are guidelines only. While following these steps will help you to protect your PIN, your liability for any losses arising from unauthorised transactions is determined in accordance with the ePayments Code. For further details, see

https://asic.gov.au/regulatory-resources/financial-services/epayments-code/ or visit bendigobank.com.au/mycard for all card related information. Business customers visit /mybusinesscard.

All card transactions made in currencies other than Australian dollars will incur a fee of 3% of the transaction value. (Additional charges may apply for cash transactions.)

#### **Card Security**

For information on how to securely use your card and account please visit bendigobank.com.au/mycard for all card related information. Business customers visit /mybusinesscard.

# Find out more about our new look at bendigobank.com.au



633-000

009237

# ել դելիսի ուկի հերև հեռև հե

J A & K PTY LIMITED PO BOX 3076 DURAL NSW 2158

# We're changing for the better

Introducing our new logo



#### Your details at a glance

Account number 117483545

Customer number 12390514/1201

Account title JA&K PTY LIMITED AS TRUSTEE FOR JA&K SUPERANNUATION FUND

#### Account summary

**BSB** number

Statement period 1 Sep 2020 - 30 Sep 2020
Statement number 216
Opening balance on 1 Sep 2020 \$16,351.17
Deposits & credits \$38,616.81
Withdrawals & debits \$10,825.47
Closing Balance on 30 Sep 2020 \$44,142.51

#### Any questions?

Contact Gary Mangan at 348 Galston Rd, Galston 2159 on **02 9653 2227**, or call **1300 BENDIGO** (1300 236 344).

Bendigo Business Cash Management				
Date	Transaction	Withdrawals	Deposits	Balance
Opening balance				\$16,351.17
1 Sep 20	INTEREST		0.00	16,351.17
1 Sep 20	Monthly Transaction Summary IN BRANCH TRANSFERS (1 @ 1.75) BILL PAYMENT WITHDRAWALS (1 @ 0.40) Total Transaction Fees Net Transaction Fees for August 20	1.75 0.40 <b>2.15</b>		16,349.02
1 Sep 20	BILL PAYMENT 0120431105 BPAY TO: TAX OFFICE PAYMENTS	4,013.60		12,335.42
8 Sep 20	OSKO PAYMENT Kate Fernie and Co P WC103383	550.00		11,785.42
10 Sep 20	DIRECT CREDIT WC102753 Team Sales Aust. 0997766082		345.00	12,130.42
16 Sep 20	OSKO PAYMENT Deborah Gallagher & WC103386	2,200.00		9,930.42
20 Sep 20	BILL PAYMENT 0120937721 BPAY TO: TAL LIFE LTD	4,059.72		5,870.70



117483545

Statement period

01/09/2020 to 30/09/2020

Statement number 216 (page 2 of 2)

Bendigo	Bendigo Business Cash Management (continued).			
Date	Transaction	Withdrawals	Deposits	Balance
25 Sep 20	DIRECT CREDIT J A K Pty Ltd CEDOW WGONG 0001154244		38,271.81	44,142.51
Transaction	totals / Closing balance	\$10,825.47	\$38,616.81	\$44,142.51

We suggest you carefully check all entries on your statement. Apparent errors or possible unauthorised transactions should be promptly reported to us.

The security of your Personal Identification Number (PIN) is very important. To avoid being liable for unauthorised transactions, you should follow the terms and conditions of your account. We also recommend some simple steps to protect your PIN:

- Memorise your PINs and passwords and destroy any communications advising you of new ones. Don't keep a record of your PINs or passwords, in written or electronic form.
- If you choose your own, ensure that it is not something easy to guess like your (or a family member's) birth date, name, phone number, postcode, driver's licence number or numbers that form a pattern.
- Don't tell anyone your PIN, not even friends, family or a bank representative.
- Ensure nobody watches you enter your PIN or password. A good practice is to cover the keypad when you put in your PIN or password.
- Watch out for email, SMS or call scams asking for details relating to your account. If you receive suspicious emails, please contact us immediately. Please note: These are guidelines only. While following these steps will help you to protect your PIN, your liability for any losses arising from unauthorised transactions is determined in accordance with the ePayments Code. For further details, see

https://asic.gov.au/regulatory-resources/financial-services/epayments-code/ or visit bendigobank.com.au/mycard for all card related information. Business customers visit /mybusinesscard.

All card transactions made in currencies other than Australian dollars will incur a fee of 3% of the transaction value. (Additional charges may apply for cash transactions.)

#### **Card Security**

For information on how to securely use your card and account please visit bendigobank.com.au/mycard for all card related information. Business customers visit /mybusinesscard.

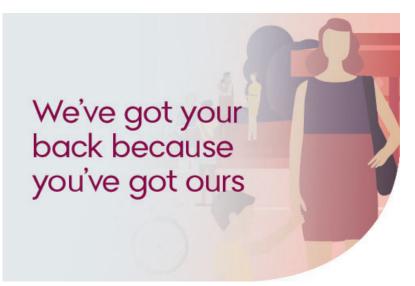
Find out more about our new look at bendigobank.com.au



009237

# ելդելիսիուկիիի հեռուկի

J A & K PTY LIMITED PO BOX 3076 DURAL NSW 2158



# Your details at a glance

Account number 117483545

Customer number 12390514/1201

Account title JA&K PTY LIMITED AS TRUSTEE FOR JA&K SUPERANNUATION FUND

#### Account summary

**BSB** number

Statement period 1 Oct 2020 - 31 Oct 2020
Statement number 217
Opening balance on 1 Oct 2020 \$44,142.51
Deposits & credits \$345.00
Withdrawals & debits \$5,224.60
Closing Balance on 31 Oct 2020 \$39,262.91

# Any questions?

Contact Gary Mangan at 348 Galston Rd, Galston 2159 on **02 9653 2227**, or call **1300 BENDIGO** (1300 236 344).

Bendigo	Bendigo Business Cash Management			
Date	Transaction	Withdrawals	Deposits	Balance
Opening ba	lance			\$44,142.51
1 Oct 20	INTEREST		0.00	44,142.51
1 Oct 20	Monthly Transaction Summary  BILL PAYMENT WITHDRAWALS (2 @ 0.40)  PAY ANYONE TRANSFERS (2 @ 0.40)  Total Transaction Fees  Net Transaction Fees for September 20	0.80 0.80 <b>1.60</b> <b>1.60</b>		44,140.91
8 Oct 20	BILL PAYMENT 0121445212 BPAY TO: TAX OFFICE PAYMENTS	5,003.00		39,137.91
12 Oct 20	DIRECT CREDIT WC102753 Team Sales Aust. 0004501969		345.00	39,482.91
29 Oct 20	OSKO PAYMENT Wizdom Wealth Pty Lt WC103412 132652	220.00		39,262.91
Transaction	totals / Closing balance	\$5,224.60	\$345.00	\$39,262.91



117483545

Statement period

01/10/2020 to 31/10/2020

Statement number 217 (page 2 of 2)

We suggest you carefully check all entries on your statement. Apparent errors or possible unauthorised transactions should be promptly reported to us.

The security of your Personal Identification Number (PIN) is very important. To avoid being liable for unauthorised transactions, you should follow the terms and conditions of your account. We also recommend some simple steps to protect your PIN:

- Memorise your PINs and passwords and destroy any communications advising you of new ones. Don't keep a record of your PINs or passwords, in written or electronic form.
- If you choose your own, ensure that it is not something easy to guess like your (or a family member's) birth date, name, phone number, postcode, driver's licence number or numbers that form a pattern.
- Don't tell anyone your PIN, not even friends, family or a bank representative.
- Ensure nobody watches you enter your PIN or password. A good practice is to cover the keypad when you put in your PIN or password.
- Watch out for email, SMS or call scams asking for details relating to your account. If you receive suspicious emails, please contact us immediately. Please note: These are guidelines only. While following these steps will help you to protect your PIN, your liability for any losses arising from unauthorised transactions is determined in accordance with the ePayments Code. For further details, see

https://asic.gov.au/regulatory-resources/financial-services/epayments-code/ or visit bendigobank.com.au/mycard for all card related information. Business customers visit /mybusinesscard.

All card transactions made in currencies other than Australian dollars will incur a fee of 3% of the transaction value. (Additional charges may apply for cash transactions.)

#### **Card Security**

For information on how to securely use your card and account please visit bendigobank.com.au/mycard for all card related information. Business customers visit /mybusinesscard.

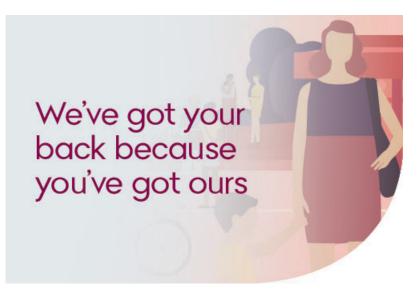




009237

# ելդելիսիուկիիի հեռուկի

J A & K PTY LIMITED PO BOX 3076 DURAL NSW 2158



### Your details at a glance

Account number 117483545

Customer number 12390514/1201

Account title JA & K PTY LIMITED AS TRUSTEE FOR JA & K SUPERANNUATION FUND

#### Account summary

**BSB** number

Statement period 1 Nov 2020 - 30 Nov 2020
Statement number 218
Opening balance on 1 Nov 2020 \$39,262.91
Deposits & credits \$50,345.00
Withdrawals & debits \$75,000.80
Closing Balance on 30 Nov 2020 \$14,607.11

# Any questions?

Contact Debbie Bagshaw at 348 Galston Rd, Galston 2159 on **02 9653 2227**, or call **1300 BENDIGO** (1300 236 344).

Bendigo Business Cash Management				
Date	Transaction	Withdrawals	Deposits	Balance
Opening ba	alance			\$39,262.91
1 Nov 20	INTEREST		0.00	39,262.91
1 Nov 20	Monthly Transaction Summary  BILL PAYMENT WITHDRAWALS (1 @ 0.40)  PAY ANYONE TRANSFERS (1 @ 0.40)  Total Transaction Fees  Net Transaction Fees for October 20	0.40 0.40 <b>0.80</b> <b>0.80</b>		39,262.11
10 Nov 20	DIRECT CREDIT WC102753 Team Sales Aust. 0010844250		345.00	39,607.11
11 Nov 20	OSKO PAYMENT John G Cook WC103415	25,000.00		14,607.11
13 Nov 20	TRANSFER 12390514/2507		50,000.00	64,607.11
13 Nov 20	OSKO PAYMENT John G Cook WC103417	25,000.00		39,607.11
15 Nov 20	PAY ANYONE 0172160628JOHN G COO ANZ286566957W C103418	25,000.00		14,607.11
Transaction	n totals / Closing balance	\$75,000.80	\$50,345.00	\$14,607.11



117483545

Statement period
Statement number

01/11/2020 to 30/11/2020

218 (page 2 of 2)

We suggest you carefully check all entries on your statement. Apparent errors or possible unauthorised transactions should be promptly reported to us.

The security of your Personal Identification Number (PIN) is very important. To avoid being liable for unauthorised transactions, you should follow the terms and conditions of your account. We also recommend some simple steps to protect your PIN:

- Memorise your PINs and passwords and destroy any communications advising you of new ones. Don't keep a record of your PINs or passwords, in written or electronic form.
- If you choose your own, ensure that it is not something easy to guess like your (or a family member's) birth date, name, phone number, postcode, driver's licence number or numbers that form a pattern.
- Don't tell anyone your PIN, not even friends, family or a bank representative.
- Ensure nobody watches you enter your PIN or password. A good practice is to cover the keypad when you put in your PIN or password.
- Watch out for email, SMS or call scams asking for details relating to your account. If you receive suspicious emails, please contact us immediately. Please note: These are guidelines only. While following these steps will help you to protect your PIN, your liability for any losses arising from unauthorised transactions is determined in accordance with the ePayments Code. For further details, see

https://asic.gov.au/regulatory-resources/financial-services/epayments-code/ or visit bendigobank.com.au/mycard for all card related information. Business customers visit /mybusinesscard.

All card transactions made in currencies other than Australian dollars will incur a fee of 3% of the transaction value. (Additional charges may apply for cash transactions.)

#### **Card Security**

For information on how to securely use your card and account please visit bendigobank.com.au/mycard for all card related information. Business customers visit /mybusinesscard.





009237

# ելդելիսիուկիիի հեռուկի

J A & K PTY LIMITED PO BOX 3076 DURAL NSW 2158



# Your details at a glance

Account number 117483545

Customer number 12390514/1201

Account title JA & K PTY LIMITED AS TRUSTEE FOR JA & K SUPERANNUATION FUND

#### Account summary

**BSB** number

Statement period 1 Dec 2020 - 31 Dec 2020
Statement number 219
Opening balance on 1 Dec 2020 \$14,607.11
Deposits & credits \$38,656.28
Withdrawals & debits \$1.20
Closing Balance on 31 Dec 2020 \$53,262.19

# Any questions?

Contact Savio Pereira at 348 Galston Rd, Galston 2159 on **02 9653 2227**, or call **1300 BENDIGO** (1300 236 344).

Bendigo Business Cash Management				
Date	Transaction	Withdrawals	Deposits	Balance
Opening ba	lance			\$14,607.11
1 Dec 20	INTEREST		0.00	14,607.11
1 Dec 20	Monthly Transaction Summary PAY ANYONE TRANSFERS (3 @ 0.40) Total Transaction Fees Net Transaction Fees for November 20	1.20 <b>1.20</b> <b>1.20</b>		14,605.91
10 Dec 20	DIRECT CREDIT WC102753 Team Sales Aust. 0017862997		345.00	14,950.91
11 Dec 20	DIRECT CREDIT J A K Pty Ltd CEDOW WGONG 0018280604		38,311.28	53,262.19
Transaction	totals / Closing balance	\$1.20	\$38,656.28	\$53,262.19



117483545

Statement period

01/12/2020 to 31/12/2020

Statement number 219 (page 2 of 2)

We suggest you carefully check all entries on your statement. Apparent errors or possible unauthorised transactions should be promptly reported to us.

The security of your Personal Identification Number (PIN) is very important. To avoid being liable for unauthorised transactions, you should follow the terms and conditions of your account. We also recommend some simple steps to protect your PIN:

- Memorise your PINs and passwords and destroy any communications advising you of new ones. Don't keep a record of your PINs or passwords, in written or electronic form.
- If you choose your own, ensure that it is not something easy to guess like your (or a family member's) birth date, name, phone number, postcode, driver's licence number or numbers that form a pattern.
- Don't tell anyone your PIN, not even friends, family or a bank representative.
- Ensure nobody watches you enter your PIN or password. A good practice is to cover the keypad when you put in your PIN or password.
- Watch out for email, SMS or call scams asking for details relating to your account. If you receive suspicious emails, please contact us immediately. Please note: These are guidelines only. While following these steps will help you to protect your PIN, your liability for any losses arising from unauthorised transactions is determined in accordance with the ePayments Code. For further details, see

https://asic.gov.au/regulatory-resources/financial-services/epayments-code/ or visit bendigobank.com.au/mycard for all card related information. Business customers visit /mybusinesscard.

All card transactions made in currencies other than Australian dollars will incur a fee of 3% of the transaction value. (Additional charges may apply for cash transactions.)

#### **Card Security**

For information on how to securely use your card and account please visit bendigobank.com.au/mycard for all card related information. Business customers visit /mybusinesscard.





009237

# եվ կել ինկ այնկայացին այն ին

JA&KPTYLIMITED PO BOX 3076 **DURAL NSW 2158** 



### Your details at a glance

Account number 117483545 Customer number 12390514/1201 Account title JA&KPTYLIMITED AS TRUSTEE FOR J A & K SUPERANNUATION FUND

#### Account summary

**BSB** number

1 Jan 2021 - 31 Jan 2021 Statement period Statement number 220 Opening balance on 1 Jan 2021 \$53,262.19 Deposits & credits \$345.00 Withdrawals & debits \$0.00 Closing Balance on 31 Jan 2021 \$53,607.19

### Any questions?

Contact Savio Pereira at 348 Galston Rd, Galston 2159 on **02 9653 2227**, or call **1300 BENDIGO** (1300 236 344).

## Bendigo Business Cash Management

Date	Transaction	Withdrawals	Deposits	Balance
Opening ba	lance			\$53,262.19
1 Jan 21	INTEREST		0.00	53,262.19
11 Jan 21	DIRECT CREDIT WC102753 Team Sales Aust. 0024173944		345.00	53,607.19
Transaction totals / Closing balance		\$0.00	\$345.00	\$53,607.19

We suggest you carefully check all entries on your statement. Apparent errors or possible unauthorised transactions should be promptly reported to

The security of your Personal Identification Number (PIN) is very important. To avoid being liable for unauthorised transactions, you should follow the terms and conditions of your account. We also recommend some simple steps to protect your PIN:

- Memorise your PINs and passwords and destroy any communications advising you of new ones. Don't keep a record of your PINs or passwords, in written or electronic form.
- If you choose your own, ensure that it is not something easy to guess like your (or a family member's) birth date, name, phone number, postcode, driver's licence number or numbers that form a pattern.
- Don't tell anyone your PIN, not even friends, family or a bank representative.
- Ensure nobody watches you enter your PIN or password. A good practice is to cover the keypad when you put in your PIN or password.
- Watch out for email, SMS or call scams asking for details relating to your account. If you receive suspicious emails, please contact us immediately. Please note: These are guidelines only. While following these steps will help you to protect your PIN, your liability for any losses arising from unauthorised transactions is determined in accordance with the ePayments Code. For further details, see

https://asic.gov.au/regulatory-resources/financial-services/epayments-code/ or visit bendigobank.com.au/mycard for all card related information. Business customers visit /mybusinesscard.



117483545

Statement period Statement number 01/01/2021 to 31/01/2021 220 (page 2 of 2)

All card transactions made in currencies other than Australian dollars will incur a fee of 3% of the transaction value. (Additional charges may apply for cash transactions.)

#### **Card Security**

For information on how to securely use your card and account please visit bendigobank.com.au/mycard for all card related information. Business customers visit /mybusinesscard.





009237

# ւկդեկակոկկյիրկարկե

J A & K PTY LIMITED PO BOX 3076 DURAL NSW 2158



# Your details at a glance

Account number 117483545

Customer number 12390514/1201

Account title JA & K PTY LIMITED AS TRUSTEE FOR JA & K SUPERANNUATION FUND

#### Account summary

**BSB** number

Statement period 1 Feb 2021 - 28 Feb 2021
Statement number 221
Opening balance on 1 Feb 2021 \$53,607.19
Deposits & credits \$349,370.74
Withdrawals & debits \$53,948.00
Closing Balance on 28 Feb 2021 \$349,029.93

# Any questions?

Contact Savio Pereira at 348 Galston Rd, Galston 2159 on **02 9653 2227**, or call **1300 BENDIGO** (1300 236 344).

Bendigo	Bendigo Business Cash Management			
Date	Transaction	Withdrawals	Deposits	Balance
Opening ba	lance			\$53,607.19
1 Feb 21	INTEREST		0.00	53,607.19
1 Feb 21	BILL PAYMENT 0124267600 BPAY TO: TAX OFFICE PAYMENTS	3,948.00		49,659.19
10 Feb 21	TRANSFER FROM TERM DEPOSIT		342,535.74	392,194.93
10 Feb 21	DIRECT CREDIT WC102753 Team Sales Aust. 0030668622		345.00	392,539.93
19 Feb 21	DIRECT CREDIT Inv 101832 ST GABRIELS SCHO 0032811235		6,490.00	399,029.93
19 Feb 21	OSKO PAYMENT J. A. & K. Pty Ltd A To Share Trading Account	25,000.00		374,029.93
21 Feb 21	PAY ANYONE 0173200633J. A. & K. CBA11539921 TO SHARE TRADING A	25,000.00		349,029.93
Transaction	totals / Closing balance	\$53,948.00	\$349,370.74	\$349,029.93



Statement period 01/02/2021 to 28/02/2021

Statement number 221 (page 2 of 2)

We suggest you carefully check all entries on your statement. Apparent errors or possible unauthorised transactions should be promptly reported to us.

The security of your Personal Identification Number (PIN) is very important. To avoid being liable for unauthorised transactions, you should follow the terms and conditions of your account. We also recommend some simple steps to protect your PIN:

- Memorise your PINs and passwords and destroy any communications advising you of new ones. Don't keep a record of your PINs or passwords, in written or electronic form.
- If you choose your own, ensure that it is not something easy to guess like your (or a family member's) birth date, name, phone number, postcode, driver's licence number or numbers that form a pattern.
- Don't tell anyone your PIN, not even friends, family or a bank representative.
- Ensure nobody watches you enter your PIN or password. A good practice is to cover the keypad when you put in your PIN or password.
- Watch out for email, SMS or call scams asking for details relating to your account. If you receive suspicious emails, please contact us immediately. Please note: These are guidelines only. While following these steps will help you to protect your PIN, your liability for any losses arising from unauthorised transactions is determined in accordance with the ePayments Code. For further details, see

https://asic.gov.au/regulatory-resources/financial-services/epayments-code/ or visit bendigobank.com.au/mycard for all card related information. Business customers visit /mybusinesscard.

All card transactions made in currencies other than Australian dollars will incur a fee of 3% of the transaction value. (Additional charges may apply for cash transactions.)

#### **Card Security**

For information on how to securely use your card and account please visit bendigobank.com.au/mycard for all card related information. Business customers visit /mybusinesscard.

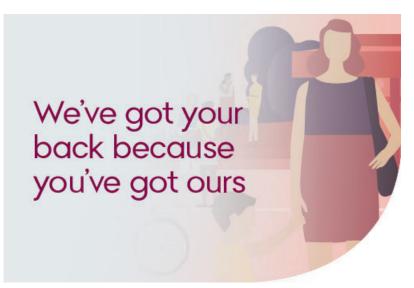




009237

# ելդելիսիուկիիի հեռուկի

J A & K PTY LIMITED PO BOX 3076 DURAL NSW 2158



# Your details at a glance

Account number 117483545

Customer number 12390514/1201

Account title JA & K PTY LIMITED AS TRUSTEE FOR JA & K SUPERANNUATION FUND

#### Account summary

**BSB** number

Statement period 1 Mar 2021 - 31 Mar 2021
Statement number 222
Opening balance on 1 Mar 2021 \$349,029.93
Deposits & credits \$65,823.43
Withdrawals & debits \$989.20
Closing Balance on 31 Mar 2021 \$413,864.16

# Any questions?

Contact Savio Pereira at 348 Galston Rd, Galston 2159 on **02 9653 2227**, or call **1300 BENDIGO** (1300 236 344).

Bendigo	Bendigo Business Cash Management			
Date	Transaction	Withdrawals	Deposits	Balance
Opening ba	lance			\$349,029.93
1 Mar 21	INTEREST		0.00	349,029.93
1 Mar 21	Monthly Transaction Summary  BILL PAYMENT WITHDRAWALS (1 @ 0.40)  PAY ANYONE TRANSFERS (2 @ 0.40)  Total Transaction Fees  Net Transaction Fees for February 21	0.40 0.80 <b>1.20</b>		349,028.73
5 Mar 21	DIRECT CREDIT J A K Pty Ltd CEDOW WGONG 0036415389		37,478.43	386,507.16
10 Mar 21	DIRECT CREDIT WC102753 Team Sales Aust. 0037106750		345.00	386,852.16
15 Mar 21	OSKO PAYMENT SuperHelp Australia WC103475 JAKS0001	988.00		385,864.16
30 Mar 21	DIRECT CREDIT WC103478 SOLD ON SERVICE 0041664910		28,000.00	413,864.16
Transaction	n totals / Closing balance	\$989.20	\$65,823.43	\$413,864.16



Statement period 01/03/2021 to 31/03/2021

Statement number 222 (page 2 of 2)

We suggest you carefully check all entries on your statement. Apparent errors or possible unauthorised transactions should be promptly reported to us.

The security of your Personal Identification Number (PIN) is very important. To avoid being liable for unauthorised transactions, you should follow the terms and conditions of your account. We also recommend some simple steps to protect your PIN:

- Memorise your PINs and passwords and destroy any communications advising you of new ones. Don't keep a record of your PINs or passwords, in written or electronic form.
- If you choose your own, ensure that it is not something easy to guess like your (or a family member's) birth date, name, phone number, postcode, driver's licence number or numbers that form a pattern.
- Don't tell anyone your PIN, not even friends, family or a bank representative.
- Ensure nobody watches you enter your PIN or password. A good practice is to cover the keypad when you put in your PIN or password.
- Watch out for email, SMS or call scams asking for details relating to your account. If you receive suspicious emails, please contact us immediately. Please note: These are guidelines only. While following these steps will help you to protect your PIN, your liability for any losses arising from unauthorised transactions is determined in accordance with the ePayments Code. For further details, see

https://asic.gov.au/regulatory-resources/financial-services/epayments-code/ or visit bendigobank.com.au/mycard for all card related information. Business customers visit /mybusinesscard.

All card transactions made in currencies other than Australian dollars will incur a fee of 3% of the transaction value. (Additional charges may apply for cash transactions.)

#### **Card Security**

For information on how to securely use your card and account please visit bendigobank.com.au/mycard for all card related information. Business customers visit /mybusinesscard.

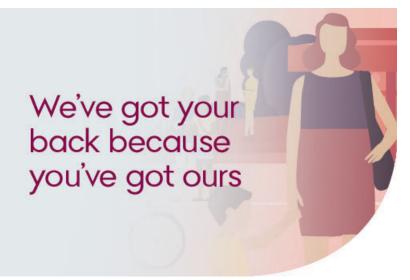




009237

# ելդելիսիուկիիի հեռուկի

J A & K PTY LIMITED PO BOX 3076 DURAL NSW 2158



# Your details at a glance

Account number 117483545

Customer number 12390514/1201

Account title JA&K PTY LIMITED AS TRUSTEE FOR JA&K SUPERANNUATION FUND

### **Account summary**

**BSB** number

Statement period 1 Apr 2021 - 30 Apr 2021
Statement number 223
Opening balance on 1 Apr 2021 \$413,864.16
Deposits & credits \$10,355.00
Withdrawals & debits \$1,100.40
Closing Balance on 30 Apr 2021 \$423,118.76

# Any questions?

Contact Savio Pereira at 348 Galston Rd, Galston 2159 on **02 9653 2227**, or call **1300 BENDIGO** (1300 236 344).

Bendigo Business Cash Management				
Date	Transaction	Withdrawals	Deposits	Balance
Opening ba	lance			\$413,864.16
1 Apr 21	INTEREST		0.00	413,864.16
1 Apr 21	Monthly Transaction Summary PAY ANYONE TRANSFERS (1 @ 0.40) Total Transaction Fees Net Transaction Fees for March 21	0.40 <b>0.40</b> <b>0.40</b>		413,863.76
12 Apr 21	DIRECT CREDIT WC102753 Team Sales Aust. 0044317115		345.00	414,208.76
13 Apr 21	DIRECT CREDIT Inv.101842 ST GABRIELS SCHO 0044614607		10,010.00	424,218.76
21 Apr 21	OSKO PAYMENT Matthew Teuma Llandi VP103661	1,100.00		423,118.76
Transaction	totals / Closing balance	\$1,100.40	\$10,355.00	\$423,118.76



Statement period 01/04/2021 to 30/04/2021

Statement number 223 (page 2 of 2)

We suggest you carefully check all entries on your statement. Apparent errors or possible unauthorised transactions should be promptly reported to us.

The security of your Personal Identification Number (PIN) is very important. To avoid being liable for unauthorised transactions, you should follow the terms and conditions of your account. We also recommend some simple steps to protect your PIN:

- Memorise your PINs and passwords and destroy any communications advising you of new ones. Don't keep a record of your PINs or passwords, in written or electronic form.
- If you choose your own, ensure that it is not something easy to guess like your (or a family member's) birth date, name, phone number, postcode, driver's licence number or numbers that form a pattern.
- Don't tell anyone your PIN, not even friends, family or a bank representative.
- Ensure nobody watches you enter your PIN or password. A good practice is to cover the keypad when you put in your PIN or password.
- Watch out for email, SMS or call scams asking for details relating to your account. If you receive suspicious emails, please contact us immediately. Please note: These are guidelines only. While following these steps will help you to protect your PIN, your liability for any losses arising from unauthorised transactions is determined in accordance with the ePayments Code. For further details, see

https://asic.gov.au/regulatory-resources/financial-services/epayments-code/ or visit bendigobank.com.au/mycard for all card related information. Business customers visit /mybusinesscard.

All card transactions made in currencies other than Australian dollars will incur a fee of 3% of the transaction value. (Additional charges may apply for cash transactions.)

#### **Card Security**

For information on how to securely use your card and account please visit bendigobank.com.au/mycard for all card related information. Business customers visit /mybusinesscard.





009237

# ելդելիսիուկիիի հեռուկի

J A & K PTY LIMITED PO BOX 3076 DURAL NSW 2158



# Your details at a glance

Account number 117483545

Customer number 12390514/1201

Account title JA & K PTY LIMITED AS TRUSTEE FOR JA & K SUPERANNUATION FUND

### **Account summary**

**BSB** number

 Statement period
 1 May 2021 - 31 May 2021

 Statement number
 224

 Opening balance on 1 May 2021
 \$423,118.76

 Deposits & credits
 \$38,739.03

 Withdrawals & debits
 \$8,503.40

 Closing Balance on 31 May 2021
 \$453,354.39

# Any questions?

Contact Savio Pereira at 348 Galston Rd, Galston 2159 on **02 9653 2227**, or call **1300 BENDIGO** (1300 236 344).

Bendigo Business Cash Management				
Date	Transaction	Withdrawals	Deposits	Balance
Opening ba	lance			\$423,118.76
30 Apr 21	DIRECT CREDIT J A K Pty Ltd CEDOW WGONG 0048871494		37,894.86	461,013.62
1 May 21	INTEREST		0.00	461,013.62
1 May 21	Monthly Transaction Summary PAY ANYONE TRANSFERS (1 @ 0.40) Total Transaction Fees Net Transaction Fees for April 21	0.40 <b>0.40</b> <b>0.40</b>		461,013.22
6 May 21	DIRECT CREDIT PASCH2104300005059 PRECISION CH 0050175826		112.16	461,125.38
10 May 21	BILL PAYMENT 0126027035 BPAY TO: TAX OFFICE PAYMENTS	8,503.00		452,622.38
10 May 21	DIRECT CREDIT WC102753 Team Sales Aust. 0050602219		345.00	452,967.38
18 May 21	DIRECT CREDIT PASCH2105130001453 PRECISION CH 0052618461		387.01	453,354.39
Transaction totals / Closing balance \$8,503.40 \$38,739.03 \$453,354.39			\$453,354.39	



117483545

Statement period

01/05/2021 to 31/05/2021

Statement number 224 (page 2 of 2)

We suggest you carefully check all entries on your statement. Apparent errors or possible unauthorised transactions should be promptly reported to us.

The security of your Personal Identification Number (PIN) is very important. To avoid being liable for unauthorised transactions, you should follow the terms and conditions of your account. We also recommend some simple steps to protect your PIN:

- Memorise your PINs and passwords and destroy any communications advising you of new ones. Don't keep a record of your PINs or passwords, in written or electronic form.
- If you choose your own, ensure that it is not something easy to guess like your (or a family member's) birth date, name, phone number, postcode, driver's licence number or numbers that form a pattern.
- Don't tell anyone your PIN, not even friends, family or a bank representative.
- Ensure nobody watches you enter your PIN or password. A good practice is to cover the keypad when you put in your PIN or password.
- Watch out for email, SMS or call scams asking for details relating to your account. If you receive suspicious emails, please contact us immediately. Please note: These are guidelines only. While following these steps will help you to protect your PIN, your liability for any losses arising from unauthorised transactions is determined in accordance with the ePayments Code. For further details, see

https://asic.gov.au/regulatory-resources/financial-services/epayments-code/ or visit bendigobank.com.au/mycard for all card related information. Business customers visit /mybusinesscard.

All card transactions made in currencies other than Australian dollars will incur a fee of 3% of the transaction value. (Additional charges may apply for cash transactions.)

#### **Card Security**

For information on how to securely use your card and account please visit bendigobank.com.au/mycard for all card related information. Business customers visit /mybusinesscard.

#### Update to daily card limits

Effective 31 July 2021, clause 4.9 in the Bendigo Personal Accounts and Facilities Terms and Conditions will be updated.

#### Current clause

4.9 We can at our discretion impose a limit on the amount you can withdraw in cash from your account at a branch, from an ATM or via an EFTPOS terminal. Our current default for maximum daily withdrawal limit for transactions conducted using a PIN in conjunction with a card is \$1000 (for CHQ/SAV purchases). This amount may be varied for customers upon application and approval. We may vary the default amount of this limit or any other limit we impose from time to time. We may also limit the way in which money is dispensed. For example, if you want to withdraw \$400 (and that amount is not in excess of the maximum daily withdrawal limit), the ATM may not pay out on that amount in one transaction. You may receive \$300 and then make another withdrawal of \$100 as a separate transaction.

#### Jpdated clause

4.9 We can at our discretion impose a limit on the amount you can withdraw in cash from your account at a branch, from an ATM or via an EFTPOS terminal.

Cash out limit - Our current maximum daily cash out default limit for transactions conducted at an ATM or EFTPOS terminal and using a PIN is \$1000. This amount may be varied for customers upon application and approval.

Purchase limit- Our current maximum daily purchase limit for transactions conducted at an EFTPOS terminal and using a PIN is the available balance of your account.

We may vary the default amount of these limits or any other limit we impose from time to time. We may also limit the way in which money is dispensed. For example, if you want to withdraw \$400 (and that amount is not in excess of the maximum daily withdrawal limit), the ATM may not pay out on that amount in one transaction. You may receive \$300 and then make another withdrawal of \$100 as a separate transaction.

NB: Business customers please refer to updated Clause 4.10 in the Bendigo Business Accounts and Facilities Terms & Conditions

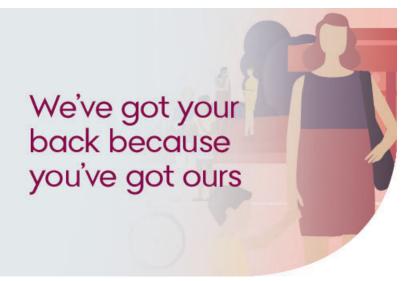




009237

# ելդելիսիուկիիի հեռուկի

J A & K PTY LIMITED PO BOX 3076 DURAL NSW 2158



# Your details at a glance

Account number 117483545

Customer number 12390514/1201

Account title JA & K PTY LIMITED AS TRUSTEE FOR JA & K SUPERANNUATION FUND

#### Account summary

**BSB** number

Statement period 1 Jun 2021 - 30 Jun 2021
Statement number 225
Opening balance on 1 Jun 2021 \$453,354.39
Deposits & credits \$22,802.08
Withdrawals & debits \$152,238.94
Closing Balance on 30 Jun 2021 \$323,917.53

# Any questions?

Contact Savio Pereira at 348 Galston Rd, Galston 2159 on **02 9653 2227**, or call **1300 BENDIGO** (1300 236 344).

Bendigo	Bendigo Business Cash Management			
Date	Transaction	Withdrawals	Deposits	Balance
Opening ba	alance			\$453,354.39
1 Jun 21	INTEREST		0.00	453,354.39
1 Jun 21	Monthly Transaction Summary BILL PAYMENT WITHDRAWALS (1 @ 0.40) Total Transaction Fees Net Transaction Fees for May 21	0.40 <b>0.40</b> <b>0.40</b>		453,353.99
3 Jun 21	DIRECT CREDIT WC103527 SOLD ON SERVICE 0056312730		5,000.00	458,353.99
3 Jun 21	BILL PAYMENT 0127555087 BPAY TO: TAX OFFICE PAYMENTS	238.54		458,115.45
7 Jun 21	CHEQUE 25	150,000.00		308,115.45
9 Jun 21	DIRECT CREDIT PASCH2106040003308 PRECISION CH 0057549672		322.36	308,437.81
10 Jun 21	DIRECT CREDIT WC102753 Team Sales Aust. 0057715732		345.00	308,782.81
21 Jun 21	DIRECT CREDIT PASCH2106160002324 PRECISION CH 0059963108		134.72	308,917.53



117483545

Statement period

01/06/2021 to 30/06/2021

Statement number 225 (page 2 of 2)

Bendigo Business Cash Management (continued).				
Date	Transaction	Withdrawals	Deposits	Balance
22 Jun 21	DIRECT CREDIT WC103535 SOLD ON SERVICE 0060172452		17,000.00	325,917.53
27 Jun 21	OSKO PAYMENT Sold On Service Comm WC103538	2,000.00		323,917.53
Transaction	Transaction totals / Closing balance		\$22,802.08	\$323,917.53

We suggest you carefully check all entries on your statement. Apparent errors or possible unauthorised transactions should be promptly reported to

The security of your Personal Identification Number (PIN) is very important. To avoid being liable for unauthorised transactions, you should follow the terms and conditions of your account. We also recommend some simple steps to protect your PIN:

- Memorise your PINs and passwords and destroy any communications advising you of new ones. Don't keep a record of your PINs or passwords, in written or electronic form.
- If you choose your own, ensure that it is not something easy to guess like your (or a family member's) birth date, name, phone number, postcode, driver's licence number or numbers that form a pattern.
- Don't tell anyone your PIN, not even friends, family or a bank representative.
- Ensure nobody watches you enter your PIN or password. A good practice is to cover the keypad when you put in your PIN or password.
- Watch out for email, SMS or call scams asking for details relating to your account. If you receive suspicious emails, please contact us immediately. Please note: These are guidelines only. While following these steps will help you to protect your PIN, your liability for any losses arising from unauthorised transactions is determined in accordance with the ePayments Code. For further details, see

https://asic.gov.au/regulatory-resources/financial-services/epayments-code/ or visit bendigobank.com.au/mycard for all card related information. Business customers visit /mybusinesscard.

All card transactions made in currencies other than Australian dollars will incur a fee of 3% of the transaction value. (Additional charges may apply for cash transactions.)

#### **Card Security**

For information on how to securely use your card and account please visit bendigobank.com.au/mycard for all card related information. Business customers visit /mybusinesscard.

#### Update to daily card limits

Effective 31 July 2021, clause 4.9 in the Bendigo Personal Accounts and Facilities Terms and Conditions will be updated.

#### **Current clause**

We can at our discretion impose a limit on the amount you can withdraw in cash from your account at a branch, from an ATM or via an EFTPOS terminal. Our current default for maximum daily withdrawal limit for transactions conducted using a PIN in conjunction with a card is \$1000 (for CHQ/SAV purchases). This amount may be varied for customers upon application and approval. We may vary the default amount of this limit or any other limit we impose from time to time. We may also limit the way in which money is dispensed. For example, if you want to withdraw \$400 (and that amount is not in excess of the maximum daily withdrawal limit), the ATM may not pay out on that amount in one transaction. You may receive \$300 and then make another withdrawal of \$100 as a separate transaction.

#### Updated clause

We can at our discretion impose a limit on the amount you can withdraw in cash from your account at a branch, from an ATM or via an EFTPOS terminal.

Cash out limit - Our current maximum daily cash out default limit for transactions conducted at an ATM or EFTPOS terminal and using a PIN is \$1000. This amount may be varied for customers upon application and approval.

Purchase limit- Our current maximum daily purchase limit for transactions conducted at an EFTPOS terminal and using a PIN is the available balance of your account.

We may vary the default amount of these limits or any other limit we impose from time to time. We may also limit the way in which money is dispensed. For example, if you want to withdraw \$400 (and that amount is not in excess of the maximum daily withdrawal limit), the ATM may not pay out on that amount in one transaction. You may receive \$300 and then make another withdrawal of \$100 as a separate transaction.

NB: Business customers please refer to updated Clause 4.10 in the Bendigo Business Accounts and Facilities Terms & Conditions





# երրելիս<sub>ի</sub>ս<sub>ի</sub>սլիլերդուդկեն

005

THE TRUSTEE
J.A. & K. SUPERANNUATION FUND
PO BOX 3076
DURAL NSW 2158



Statement 9	5	(Page 1 of 1)
Account Nur	nber	06 2000 11539921
Statement Period	22 J	un 2020 - 21 Sep 2020
Closing Bala	nce	\$56,841.24 CR
Enquiries		13 1998
(24	l hour	s a day, 7 days a week)



# **Direct Investment Account**

If this account has an attached overdraft limit or facility and we send you a statement every 4 or 6 months, we will update your statement preference to every 3 months as part of changes made to the new Banking Code of Practice from 1 July 2019.

Name: J.A. & K. PTY LTD IN TRUST FOR

J.A. & K. SUPERANNUATION FUND

Note: Have you checked your statement today? It's easy to find out more information about each of your

transactions by logging on to the CommBank App or NetBank. Should you have any questions on fees or see an error please contact us on the details above. Cheque proceeds are available when

cleared.

The date of transactions shown here may be different on your other transaction lists (for example, the transaction list that appears on the CommBank app).

Date	Transaction			Debit C	redit	Balance
22 Jun	2020 OPENING BALANCE					\$56,527.14 CR
01 Jul	CREDIT INTEREST EARNED on this account to June 30, 2020 is \$6.80					
03 Jul	Direct Credit 002473 NAB INTERIM DIV DV211/00980631			(	314.10	\$56,841.24 CR
21 Sep	2020 CLOSING BALANCE					\$56,841.24 CR
	Opening balance -	Total debits	+	Total credi	its =	Closing balance
	\$56.527.14 CR	Nil		\$314.	10	\$56.841.24 CR

Your Credit Interest Rate Summary						
Date	Balance	Standard Credit Interest Rate (p.a.)				
21 Sep	Less than \$5,000.00 \$5,000.00 - \$49,999.99 \$50,000.00 - \$249,999.99 \$250,000.00 and over	0.00% 0.00% 0.00% 0.05%				

Note. Interest rates are effective as at the date shown but are subject to change.



# երրելիսիս<sub>ի</sub>սիլիլերութիե

005

THE TRUSTEE
J.A. & K. SUPERANNUATION FUND
PO BOX 3076
DURAL NSW 2158

# Your Statement

 Statement 96
 (Page 1 of 1)

 Account Number
 06 2000 11539921

 Statement Period
 22 Sep 2020 - 21 Dec 2020

 Closing Balance
 \$57,742.73 CR

 Enquiries
 13 1998

(24 hours a day, 7 days a week)



# **Direct Investment Account**

If this account has an attached overdraft limit or facility and we send you a statement every 4 or 6 months, we will update your statement preference to every 3 months as part of changes made to the new Banking Code of Practice from 1 July 2019.

Name: J.A. & K. PTY LTD IN TRUST FOR

J.A. & K. SUPERANNUATION FUND

Note: Have you checked your statement today? It's easy to find out more information about each of your

transactions by logging on to the CommBank App or NetBank. Should you have any questions on fees or see an error please contact us on the details above. Cheque proceeds are available when

cleared.

The date of transactions shown here may be different on your other transaction lists (for example, the transaction list that appears on the CommBank app).

Date Transaction	Debit	Credit	Balance
22 Sep 2020 OPENING BALANCE			<b>\$56,841.24</b> CR
30 Sep Direct Credit 401507 CBA FNL DIV 001249311437		308.70	\$57,149.94 CR
10 Dec Direct Credit 002473 NAB FINAL DIV DV212/00478459		314.10	\$57,464.04 CR
18 Dec Direct Credit 250556 WBC DIVIDEND 001254018576		278.69	\$57,742.73 CR
21 Dec 2020 CLOSING BALANCE			\$57,742.73 CR

Opening balance	-	<b>Total debits</b>	+	Total credits	=	Closing balance
\$56,841.24 CR		Nil		\$901.49		\$57,742.73 CR

Your Credit Interest Rate Summary						
Date	Balance	Standard Credit Interest Rate (p.a.)				
21 Dec	Less than \$5,000.00 \$5,000.00 - \$49,999.99 \$50,000.00 - \$249,999.99 \$250,000.00 and over	0.00% 0.00% 0.00% 0.00%				

Note. Interest rates are effective as at the date shown but are subject to change.



# երկելիս<u>ի</u>սիկիլիրիդուդկեւ

005

THE TRUSTEE
J.A. & K. SUPERANNUATION FUND
PO BOX 3076
DURAL NSW 2158

# Your Statement

 Statement 97
 (Page 1 of 2)

 Account Number
 06 2000 11539921

 Statement Period
 22 Dec 2020 - 21 Mar 2021

 Closing Balance
 \$52,398.55 CR

**Enquiries** 

(24 hours a day, 7 days a week)

13 1998



# **Direct Investment Account**

If this account has an attached overdraft limit or facility and we send you a statement every 4 or 6 months, we will update your statement preference to every 3 months as part of changes made to the new Banking Code of Practice from 1 July 2019.

Name: J.A. & K. PTY LTD IN TRUST FOR

J.A. & K. SUPERANNUATION FUND

Note: Have you checked your statement today? It's easy to find out more information about each of your


transactions by logging on to the CommBank App or NetBank. Should you have any questions on fees or see an error please contact us on the details above. Cheque proceeds are available when

cleared.

The date of transactions shown here may be different on your other transaction lists (for example, the transaction list that appears on the CommBank app).

Date Transaction	Debit	Credit	Balance
22 Dec 2020 OPENING BALANCE			\$57,742.73 CR
12 Jan Direct Debit 062934 COMMSEC SECURITI COMMSEC	10,018.95		\$47,723.78 CR
19 Feb Transfer From J A & K PTY LIMITED AS TRU To Share Trading Account		25,000.00	\$72,723.78 CR
19 Feb Direct Debit 062934 COMMSEC SECURITI COMMSEC	29,991.55		\$42,732.23 CR
22 Feb Direct Credit 165074 BENDIGO BANK TO SHARE TRADING A		25,000.00	\$67,732.23 CR
10 Mar Direct Debit 062934 COMMSEC SECURITI COMMSEC	10,313.73		\$57,418.50 CR
17 Mar Direct Debit 062934 COMMSEC SECURITI COMMSEC	5,019.95		\$52,398.55 CR
21 Mar 2021 CLOSING BALANCE			\$52,398.55 CR





#### **Your Credit Interest Rate Summary Date Balance Standard** Credit Interest Rate (p.a.) 21 Mar Less than \$5,000.00 0.00% \$5,000.00 - \$49,999.99 0.00% \$50,000.00 - \$249,999.99 0.00% \$250,000.00 and over 0.00%

Note. Interest rates are effective as at the date shown but are subject to change.



# երրելիս<sub>ի</sub>ս<sub>ի</sub>սլիլի<sub>-</sub>րերևորկեն

005

THE TRUSTEE
J.A. & K. SUPERANNUATION FUND
PO BOX 3076
DURAL NSW 2158

# Your Statement

 Statement 98
 (Page 1 of 2)

 Account Number
 06 2000 11539921

 Statement Period
 22 Mar 2021 - 21 Jun 2021

 Closing Balance
 \$116,376.76 CR

**Enquiries** 

(24 hours a day, 7 days a week)

13 1998



# **Direct Investment Account**

If this account has an attached overdraft limit or facility and we send you a statement every 4 or 6 months, we will update your statement preference to every 3 months as part of changes made to the new Banking Code of Practice from 1 July 2019.

Name: J.A. & K. PTY LTD IN TRUST FOR

J.A. & K. SUPERANNUATION FUND

Note: Have you checked your statement today? It's easy to find out more information about each of your


transactions by logging on to the CommBank App or NetBank. Should you have any questions on fees or see an error please contact us on the details above. Cheque proceeds are available when

cleared.

The date of transactions shown here may be different on your other transaction lists (for example, the transaction list that appears on the CommBank app).

Date	Transaction	Debit	Credit	Balance
22 Mar	2021 OPENING BALANCE			<b>\$52,398.55</b> CR
30 Mar	Direct Credit 401507 CBA ITM DIV 001256136157		472.50	\$52,871.05 CR
06 Apr	Direct Debit 062934 COMMSEC SECURITI COMMSEC	17,042.00		\$35,829.05 CR
09 Apr	Direct Credit 062895 COMMONWEALTH SEC COMMSEC		6,111.71	\$41,940.76 CR
12 Apr	Direct Credit 062895 COMMONWEALTH SEC COMMSEC		10,918.45	\$52,859.21 CR
28 May	Direct Credit 062895 COMMONWEALTH SEC COMMSEC		15,771.97	\$68,631.18 CR
07 Jun	Chq Dep Branch ROUND CORNER DURAL		150,000.00	\$218,631.18 CR
10 Jun	Direct Debit 062934 COMMSEC SECURITI COMMSEC	33,016.14		\$185,615.04 CR
11 Jun	Direct Debit 062934 COMMSEC SECURITI COMMSEC	16,724.90		\$168,890.14 CR
16 Jun	Direct Credit 062895 COMMONWEALTH SEC COMMSEC		5,380.05	\$174,270.19 CR
18 Jun	Direct Debit 062934 COMMSEC SECURITI COMMSEC	57,893.43		\$116,376.76 CR
21 Jun	2021 CLOSING BALANCE			\$116,376.76 CR

Opening balance	-	Total debits	+	Total credits	=	Closing balance
\$52,398.55 CR		\$124,676.47		\$188,654.68		\$116,376.76 CR



#### **Your Credit Interest Rate Summary Date Balance Standard** Credit Interest Rate (p.a.) 21 Jun Less than \$5,000.00 0.00% \$5,000.00 - \$49,999.99 0.00% \$50,000.00 - \$249,999.99 0.00% \$250,000.00 and over 0.00%

Note. Interest rates are effective as at the date shown but are subject to change.

# Important Safety Notice: Keeping Your Accounts Safe.

Contact us immediately, anytime, on **13 2221** if you notice any suspicious activity on your account or if you need to report a lost or stolen card.

### What to look out for

Other people may make unauthorised transactions on your account by gaining access to your personal information. They commonly gain your personal information by posing as another person or business, or by stealing your passwords. This is usually done by SMS or email phishing, and via telephone scams. This information is then often used to make unauthorised transactions on your accounts.

### How can I keep my accounts safe?

Keep your devices, PIN and passwords secure so that nobody can gain access or discover this information.

- Memorise your codes and delete or destroy any record of them.
- If you are waiting for your card in the mail, secure your letterbox at all times.
- Don't tell anyone your passwords or PINs including family, friends and anyone who claims they are from the bank.
- Don't choose any passwords or PINs which are easily guessed, such as your birthday, name, phone number, or numbers which form a pattern.

Keep your cards and devices safe, take extra care of your online wallets and mobile banking applications.

- Activate and set a PIN on your card as soon as you receive it.
- Regularly check your card is still in your possession.
- Cancel, cut up and securely dispose of any card you no longer use.
- Don't let anyone else register their own thumbprint or other biometrics on your device.
- Don't leave your card unattended when you are in public, including at work.

1



## Has there been an unauthorised transaction on your account?

- 1. Double check that the transaction was not made by you, or an authorised person on the account.
- 2. Document the incorrect transaction.
- 3. Contact the merchant that charged you (most issues can be resolved faster that way).

For more information, visit:

### commbank.com.au/support/disputing-a-transaction.html

If the issue is still unresolved, contact us within 30 days of your transaction statement date, and we may be able to exercise our chargeback rights to recover your funds.

Please note: We cannot request a chargeback on BPAY payments because different rules apply (these rules are set out in the ePayments Code).

To find out more about chargebacks, visit:

commbank.com.au/support/faqs/1387.html

**Important information:** This document is a guideline only. If you don't take reasonable measures to protect your cards and devices, or protect your personal and security information, or prevent others from accessing such information, you may be liable for any unauthorised transactions. Your liability for any losses arising from unauthorised transactions is determined in accordance with the ePayments Code and is set out in your account Terms and Conditions. For a copy visit <u>commbank.com.au</u>. To notify us of any account security issues, simply call 13 2221, 24 hours a day, 7 days a week. HomePath Pty Limited ABN 35 081 986 530 is a wholly owned but non-quaranteed subsidiary of Commonwealth Bank of Australia.



# երկելիսիսիկիիրիդուդ**կ**եւ

005

THE TRUSTEE
J.A. & K. SUPERANNUATION FUND
PO BOX 3076
DURAL NSW 2158

# Your Statement

 Statement 99
 (Page 1 of 2)

 Account Number
 06 2000 11539921

 Statement Period
 22 Jun 2021 - 21 Sep 2021

 Closing Balance
 \$189,066.92 CR

 Enquiries
 13 1998

(24 hours a day, 7 days a week)



# **Direct Investment Account**

If this account has an attached overdraft limit or facility and we send you a statement every 4 or 6 months, we will update your statement preference to every 3 months as part of changes made to the new Banking Code of Practice from 1 July 2019.

Name: J.A. & K. PTY LTD IN TRUST FOR

J.A. & K. SUPERANNUATION FUND

Note: Have you checked your statement today? It's easy to find out more information about each of your

transactions by logging on to the CommBank App or NetBank. Should you have any questions on fees or see an error please contact us on the details above. Cheque proceeds are available when


cleared.

The date of transactions shown here may be different on your other transaction lists (for example, the transaction list that appears on the CommBank app).

Date	Transaction	Debit	Credit	Balance
22 Jun	2021 OPENING BALANCE			<b>\$116,376.76</b> CR
25 Jun	Direct Credit 250556 WBC DIVIDEND 001260589353		1,259.18	\$117,635.94 CR
30 Jun	Direct Credit 062895 COMMONWEALTH SEC COMMSEC		53,206.52	\$170,842.46 CR
01 Jul	Direct Credit 062895 COMMONWEALTH SEC COMMSEC		25,371.77	\$196,214.23 CR
02 Jul	Direct Credit 531543 NAB INTERIM DIV DV221/00976930		628.20	\$196,842.43 CR
06 Jul	Direct Debit 062934 COMMSEC SECURITI COMMSEC	45,246.90		\$151,595.53 CR
16 Jul	Direct Credit 513275 NDQ DST JUNE 001262205951		747.50	\$152,343.03 CR
03 Aug	Direct Credit 128594 Sold On Service WC103598		20,000.00	\$172,343.03 CR
23 Aug	Direct Debit 062934 COMMSEC SECURITI COMMSEC	9,983.55		\$162,359.48 CR
03 Sep	Direct Debit 062934 COMMSEC SECURITI COMMSEC	5,766.01		\$156,593.47 CR
13 Sep	Direct Credit 062895 COMMONWEALTH SEC COMMSEC		62,473.45	\$219,066.92 CR



06 2000 11539921



Date	Transaction				Debit	Cred	it	Balance
17 Sep AUSSIE BROADBAND SPP NetBank BPAY 357459 4187100000143037 ABB Share Purchase					,000.00			\$189,066.92 CR
21 Sep	2021 CLOSING BALANCE							\$189,066.92 CR
	Opening balance	-	Total debits	+	Total cr	edits	=	Closing balance
	\$116,376.76 CR		\$90,996.46		\$163,68	36.62		\$189,066.92 CR

Your Credit Interest Rate Summary						
Date	Balance	Standard Credit Interest Rate (p.a.)				
21 Sep	Less than \$5,000.00 \$5,000.00 - \$49,999.99 \$50,000.00 - \$249,999.99 \$250,000.00 and over	0.00% 0.00% 0.00% 0.00%				

Note. Interest rates are effective as at the date shown but are subject to change.

# 60800 - Term Deposits

#### 2021 Financial Year

Preparer Jelly Cadia	Reviewer Steven Lee	Status	s Completed	
Account Code	Description	CY Balance	LY Balance	Change
BBL141538074	Bendigo Term Deposit 141538074		\$170,020.12	100%
	TOTAL	CY Balance	LY Balance	
			\$170,020.12	

# **Supporting Documents**

- O Bank Statement Report Report
- Term\_deposits\_stat\_Bendigo\_074.pdf (BBL141538074)

#### **Standard Checklist**

- ☑ Attach Copies of Statements and Interest slips
- ☑ Attach copy of Bank Statement Report
- ☑ Ensure all Transactions have been entered

# **Bank Statement Report**

For The Period 01 July 2020 to 30 June 2021

**Chart Code:** 60400 / BBL117483545

Account Name: Bendigo Business Cash Management 117483545

**BSB and Account Number:** 633000 117483545

Opening Balance - Total Debits + Total Credits = Closing Balance

\$ 246,554.57 \$ 538,725.41 \$ 616,088.37 \$ 323,917.53

Date	Description	Debit	Credit	Ledger Balance	Statement Balance	Variance
		\$	\$	\$	\$	\$
01/07/2020	Opening Balance			246,554.57		
06/07/2020	BILL PAYMENT BPAY TO: TAX OFFICE PAYMENTS 0118950505	10,838.00		235,716.57		
10/07/2020	DIRECT CREDIT Team Sales Aust. 0984340666 WC102753		345.00	236,061.57		
01/08/2020	TRANSACTION FEES CHARGED TRANSACTION FEES CHARGED 07/20	0.40		236,061.17		
10/08/2020	BILL PAYMENT BPAY TO: ASIC 0119847704	55.00		236,006.17		
10/08/2020	DIRECT CREDIT Team Sales Aust. 0990931904 WC102753		345.00	236,351.17		
11/08/2020	TRANSFER 12390514/1201 [TRANSFER 12390514/2507]	220,000.00		16,351.17		
01/09/2020	BILL PAYMENT BPAY TO: TAX OFFICE PAYMENTS 0120431105	4,013.60		12,337.57		
01/09/2020	TRANSACTION FEES CHARGED TRANSACTION FEES CHARGED 08/20	2.15		12,335.42		
08/09/2020	Osko Payment Sent WC103383 Kate Fernie and Co P 56505379	550.00		11,785.42		
10/09/2020	DIRECT CREDIT Team Sales Aust. 0997766082 WC102753		345.00	12,130.42		
16/09/2020	Osko Payment Sent WC103386 Deborah Gallagher & 58193431	2,200.00		9,930.42		
20/09/2020	BILL PAYMENT BPAY TO: TAL LIFE LTD 0120937721	4,059.72		5,870.70		
25/09/2020	DIRECT CREDIT CEDOW WGONG 0001154244  J A K Pty Ltd		38,271.81	44,142.51		
01/10/2020	TRANSÁCTION FEES CHARGED TRANSACTION FEES CHARGED 09/20	1.60		44,140.91		
08/10/2020	BILL PAYMENT BPAY TO: TAX OFFICE PAYMENTS 0121445212	5,003.00		39,137.91		
12/10/2020	DIRECT CREDIT Team Sales Aust. 0004501969 WC102753		345.00	39,482.91		

**Data Feed Used** 

10/12/2021 03:46:55

# **Bank Statement Report**

Date	Description	Debit \$	Credit \$	Ledger Balance \$	Statement Balance \$	Variance \$
29/10/2020	Osko Payment Sent WC103412 132652 Wizdom Wealth Pty Lt 66131043	220.00		39,262.91		
01/11/2020	TRANSACTION FEES CHARGED TRANSACTION FEES CHARGED 10/20	0.80		39,262.11		
10/11/2020	DIRECT CREDIT Team Sales Aust. 0010844250 WC102753		345.00	39,607.11		
11/11/2020	Osko Payment Sent WC103415 John G Cook 68772063	25,000.00		14,607.11		
13/11/2020	Osko Payment Sent WC103417 John G Cook 69255350	25,000.00		(10,392.89)		
13/11/2020	TRANSFER 12390514/1201 [TRANSFER 12390514/2507]		50,000.00	39,607.11		
15/11/2020	PAY ANYONE ANZ286566957WC103418 0172160628JOHN G COO	25,000.00		14,607.11		
01/12/2020	TRANSACTION FEES CHARGED TRANSACTION FEES CHARGED 11/20	1.20		14,605.91		
10/12/2020	DIRECT CREDIT Team Sales Aust. 0017862997 WC102753		345.00	14,950.91		
11/12/2020	DIRECT CREDIT CEDOW WGONG 0018280604 J A K Pty Ltd		38,311.28	53,262.19		
11/01/2021	DIRECT CREDIT Team Sales Aust. 0024173944 WC102753		345.00	53,607.19		
01/02/2021	BILL PAYMENT BPAY TO: TAX OFFICE PAYMENTS 0124267600	3,948.00		49,659.19		
10/02/2021	DIRECT CREDIT Team Sales Aust. 0030668622 WC102753		345.00	50,004.19		
10/02/2021	TRANSFER ** ACCOUNT CLOSED ** [TRANSFER FROM TERM DEPOSIT]		342,535.74	392,539.93		
19/02/2021	Osko Payment Sent To Share Trading Account J. A. & K. Pty Ltd A 89321999 [Transfer From J A & K PTY LIMITED AS TRU To Share Trading Account]	25,000.00		367,539.93		
19/02/2021	DIRECT CREDIT ST GABRIELS SCHO 0032811235 Inv 101832		6,490.00	374,029.93		
21/02/2021	PAY ANYONE CBA11539921 TO SHARE TRADING A 0173200633J. A. & K. [Direct Credit 165074 BENDIGO BANK TO SHARE TRADING A]	25,000.00		349,029.93		
01/03/2021	TRANSACTION FEES CHARGED TRANSACTION FEES CHARGED 02/21	1.20		349,028.73		
05/03/2021	DIRECT CREDIT CEDOW WGONG 0036415389 J A K Pty Ltd		37,478.43	386,507.16		
10/03/2021	DIRECT CREDIT Team Sales Aust. 0037106750 WC102753		345.00	386,852.16		

# **Bank Statement Report**

Date	Description	Debit \$	Credit \$	Ledger Balance \$	Statement Balance \$	Variance \$
15/03/2021	Osko Payment Sent WC103475 JAKS0001 SuperHelp Australia 94543046	988.00		385,864.16		
30/03/2021	DIRECT CREDIT SOLD ON SERVICE 0041664910 WC103478		28,000.00	413,864.16		
01/04/2021	TRANSACTION FEES CHARGED TRANSACTION FEES CHARGED 03/21	0.40		413,863.76		
12/04/2021	DIRECT CREDIT Team Sales Aust. 0044317115 WC102753		345.00	414,208.76		
13/04/2021	DIRECT CREDIT ST GABRIELS SCHO 0044614607 Inv.101842		10,010.00	424,218.76		
21/04/2021	Osko Payment Sent VP103661 Matthew Teuma Llandi 103087425	1,100.00		423,118.76		
30/04/2021	DIRECT CREDIT CEDOW WGONG 0048871494 J A K Pty Ltd		37,894.86	461,013.62		
01/05/2021	TRANSACTION FEES CHARGED TRANSACTION FEES CHARGED 04/21	0.40		461,013.22		
06/05/2021	DIRECT CREDIT PRECISION CH 0050175826 PASCH2104300005059		112.16	461,125.38		
10/05/2021	DIRECT CREDIT Team Sales Aust. 0050602219 WC102753		345.00	461,470.38		
10/05/2021	BILL PAYMENT BPAY TO: TAX OFFICE PAYMENTS 0126027035	8,503.00		452,967.38		
18/05/2021	DIRECT CREDIT PRECISION CH 0052618461 PASCH2105130001453		387.01	453,354.39		
01/06/2021	TRANSACTION FEES CHARGED TRANSACTION FEES CHARGED 05/21	0.40		453,353.99		
03/06/2021	BILL PAYMENT BPAY TO: TAX OFFICE PAYMENTS 0127555087	238.54		453,115.45		
03/06/2021	DIRECT CREDIT SOLD ON SERVICE 0056312730 WC103527		5,000.00	458,115.45		
07/06/2021	CHEQUE 559425 25 [Chq Dep Branch ROUND CORNER DURAL]	150,000.00		308,115.45		
09/06/2021	DIRECT CREDIT PRECISION CH 0057549672 PASCH2106040003308		322.36	308,437.81		
10/06/2021	DIRECT CREDIT Team Sales Aust. 0057715732 WC102753		345.00	308,782.81		
21/06/2021	DIRECT CREDIT PRECISION CH 0059963108 PASCH2106160002324		134.72	308,917.53		
22/06/2021	DIRECT CREDIT SOLD ON SERVICE 0060172452 WC103535		17,000.00	325,917.53		
27/06/2021	Osko Payment Sent WC103538 Sold On Service Comm 118888438	2,000.00		323,917.53		

# **Bank Statement Report**

Date	Description	Debit \$	Credit \$	Ledger Balance \$	Statement Balance \$	Variance \$
30/06/2021	CLOSING BALANCE			323,917.53		_
		538,725.41	616,088.37			

# **Bank Statement Report**

For The Period 01 July 2020 to 30 June 2021

**Chart Code:** 60400 / CBA11539921

Account Name: CBA Direct Investment Account 11539921

**BSB** and Account Number: 062000 11539921

Opening Balance - Total Debits + Total Credits = Closing Balance

\$ 56,527.14 \$ 180,020.65 \$ 294,335.97 \$ 170,842.46

Variance	Statement Balance	Ledger Balance	Credit	Debit	Description	Date
\$	\$	\$	\$	\$		
		56,527.14			Opening Balance	01/07/2020
		56,841.24	314.10		Direct Credit 002473 NAB INTERIM DIV DV211/00980631 [System Matched Income Data]	03/07/2020
		57,149.94	308.70		Direct Credit 401507 CBA FNL DIV 001249311437 [System Matched Income Data]	30/09/2020
		57,464.04	314.10		Direct Credit 002473 NAB FINAL DIV DV212/00478459 [System Matched Income Data]	10/12/2020
		57,742.73	278.69		Direct Credit 250556 WBC DIVIDEND 001254018576 [System Matched Income Data]	18/12/2020
		47,723.78		10,018.95	Direct Debit 062934 COMMSEC SECURITI COMMSEC	12/01/2021
		17,732.23		29,991.55	Direct Debit 062934 COMMSEC SECURITI COMMSEC	19/02/2021
		42,732.23	25,000.00		Osko Payment Sent To Share Trading Account J. A. & K. Pty Ltd A 89321999 [Transfer From J A & K PTY LIMITED AS TRU To Share Trading Account]	19/02/2021
		67,732.23	25,000.00		PAY ANYONE CBA11539921 TO SHARE TRADING A 0173200633J. A. & K. [Direct Credit 165074 BENDIGO BANK TO SHARE TRADING A]	21/02/2021
		57,418.50		10,313.73	Direct Debit 062934 COMMSEC SECURITI COMMSEC	10/03/2021
		52,398.55		5,019.95	Direct Debit 062934 COMMSEC SECURITI COMMSEC	17/03/2021
		52,871.05	472.50		Direct Credit 401507 CBA ITM DIV 001256136157 [System Matched Income Data]	30/03/2021
		35,829.05		17,042.00	Direct Debit 062934 COMMSEC SECURITI COMMSEC	06/04/2021
		41,940.76	6,111.71		Direct Credit 062895 COMMONWEALTH SEC COMMSEC	09/04/2021
		52,859.21	10,918.45		Direct Credit 062895 COMMONWEALTH SEC COMMSEC	12/04/2021

**Data Feed Used** 

# **Bank Statement Report**

Date	Description	Debit \$	Credit \$	Ledger Balance \$	Statement Balance \$	Variance \$
28/05/2021	Direct Credit 062895 COMMONWEALTH SEC COMMSEC		15,771.97	68,631.18		
07/06/2021	CHEQUE 559425 25 [Chq Dep Branch ROUND CORNER DURAL]		150,000.00	218,631.18		
10/06/2021	Direct Debit 062934 COMMSEC SECURITI COMMSEC	33,016.14		185,615.04		
11/06/2021	Direct Debit 062934 COMMSEC SECURITI COMMSEC	16,724.90		168,890.14		
16/06/2021	Direct Credit 062895 COMMONWEALTH SEC COMMSEC		5,380.05	174,270.19		
18/06/2021	Direct Debit 062934 COMMSEC SECURITI COMMSEC	57,893.43		116,376.76		
25/06/2021	Direct Credit 250556 WBC DIVIDEND 001260589353		1,259.18	117,635.94		
30/06/2021	Direct Credit 062895 COMMONWEALTH SEC COMMSEC		53,206.52	170,842.46		
30/06/2021	CLOSING BALANCE			170,842.46		
	_	180,020.65	294,335.97			



009237

### $I_{1}[[[L_{1}]],[L_{1}],[L_{$

J A & K PTY LIMITED PO BOX 3076 DURAL NSW 2158

We've got your back because you've got ours



### Your details at a glance

Account number
Customer number
Account title

JA & K PTY LIMITED AS TRUSTEE

FOR J A & K SUPERANNUATION FUND

#### **Account summary**

Statement period	1 Jul 2020 - 31 Dec 2020
Statement number	7
Opening balance on 1 Jul 2020	\$170,020.12
Deposits & credits	\$222,169.51
Withdrawals & debits	\$50,000.00
Closing Balance on 31 Dec 202	0 \$342,189.63

### **Account details**

Review date	10 Feb 2021
Interest rate	0.400%PA
Payment frequency	At Review
Payment method	Reinvest

### Any questions?

Contact Savio Pereira at 348 Galston Rd, Galston 2159 on 02 9653 2227, or call 1300 BENDIGO (1300 236 344).

### **Bendigo Term Deposit**

Date	Transaction			w	ithdra wals	Deposits	Balance
Opening ba	alance						\$170,020.12
10 Aug 20	INTEREST					1,533.67	171,553.79
11 Aug 20	TRANSFER 12390514/1201					220,000.00	391,553.79
10 Nov 20	INTEREST					635.84	392,189.63
13 Nov 20	TRANSFER 12390514/1201				50,000.00		342,189.63
Transaction	n totals / Closing b	alance		\$	50,000.00	\$222,169.51	\$342,189.63

Date



BSB number 633-000 **Account number** 141538074 Customer number 12390514/2507

Account title JA & K PTY LIMITED AS TRUSTEE FOR J A & K SUPERANNUATION FUND

### Account summary

Statement period	1 Jan 2021 - 10 Feb 2021
Statement number	8
Opening balance on 1 Jan 2021	\$342,189.63
Deposits & credits	\$346.11
Withdrawals & debits	\$342535.74
Closing Balance on 10 Feb 2021	\$0.00

### **Account details**

Review date 10 Feb 2021 Interest rate 0.400%PA Payment frequency At Review Payment method Reinvest

#### Any questions?

Contact Savio Pereira at 348 Galston Rd, Galston 2159 on 02 9653 2227, or call 1300 BENDIGO (1300 236 344).

### Your details at a glance

JA&KPTYLIMITED PO BOX 3076

**DURAL NSW 2158** 

We've got your back because you've got ours



Bendigo Term Deposit				_	
	-1-1-1-	I fa fa 1938 I	-14	D [ - ] a	$\alpha$ ells
		<u> </u>			
				10000000	
The state of the second			Programme and the state of		amount of the sold

Transaction

Date	Transaction	Withdrawals	Deposits	Balance
Opening ba	lance			\$342,189.63
10 Feb 21	INTEREST		346.11	342,535.74
10 Feb 21	INTEREST		0.00	342,535.74
10 Feb 21	TRANSFER	342,535.74		0.00
	** ACCOUNT CLOSED **			
Transaction	totals / Closing balance	\$342,535.74	\$346.11	\$0.00

### 61800 - Distributions Receivable

#### 2021 Financial Year

Preparer Jelly Cadia	ang Reviewer Steven Lee	Status	<b>S</b> Completed	
Account Code	Description	CY Balance	LY Balance	Change
NDQ.AX1	Betashares Nasdaq 100 Etf	\$747.50		100%
	TOTAL	CY Balance	LY Balance	
		\$747.50		

### **Supporting Documents**

- O General Ledger Report
- O NDQ\_Distribution\_Advice\_2021\_07\_16.pdf (NDQ.AX1)

### **Standard Checklist**

Review aging of amounts receivable and comment on any delay in payment

# **General Ledger**

As at 30 June 2021

Transaction Date	Description	Units	Debit	Credit	Balance \$
Distributions R	eceivable (61800)				
Betashares N	lasdaq 100 Etf (NDQ.AX1)				
30/06/2021	NDQ June 2021 distribution		747.50		747.50 DR
			747.50		747.50 DR

Total Debits: 747.50
Total Credits: 0.00

10/12/2021 03:46:31

Responsible Entity: BetaShares Capital Ltd ABN 78 139 566 868 | AFSL 341181 ARSN 169 907 564 All Registry communications to: C/- Link Market Services Limited Locked Bag A14, Sydney South, NSW, 1235 Telephone: +61 1300 420 094 ASX Code: NDQ

Email: registrars@linkmarketservices.com.au Website: www.linkmarketservices.com.au

երրելիսիսկայիլիերկայի

005 027570

J A & K PTY LTD <J A & K SUPER FUND A/C> PO BOX 3076 DURAL NSW 2158

#### **Distribution Advice**

Payment date:16 July 2021Record date:2 July 2021Reference no.:X\*\*\*\*\*\*\*\*1749

TFN/ABN NOT RECEIVED OR RECORDED

Dear Unitholder,

#### **BETASHARES NASDAQ 100 ETF**

#### Distribution statement for the period ended 30 June 2021

A distribution payment has been made in respect of your units as at the record date. The final details of the distribution components (including any non-assessable amounts) is advised in the Attribution Managed Investment Trust Member Annual (AMMA) Statement for the year ended 30 June 2021.

Visit our investor website at <u>www.linkmarketservices.com.au</u> where you can view and change your details, including electing to receive distribution notifications by email going forward.

Class Description	Rate per Unit	Participating Unit	s Gross Amount
Ordinary Units	\$1.17458128	1,200	\$1,409.50

Net Amount: \$747.50

\$662.00

\*Less: Resident Withholding Tax:

#### IMPORTANT:

\*WE DO NOT HAVE YOUR TFN/ABN. Resident Withholding Tax has been deducted as your TFN or ABN has not been recorded as at the record date. Please visit www.linkmarketservices.com.au to provide your TFN or ABN.

#### **PAYMENT REMITTED TO:**

COMMONWEALTH BANK OF AUSTRALIA 48 MARTIN PLACE SYDNEY NSW 2000

Account Name: J A & K PTY LTD ATF J A & K SUPE

BSB: 062-000 ACC: \*\*\*\*9921

Direct Credit Reference No.: 001262205951

This statement contains important information; Please retain this statement for taxation purposes as a charge may be levied for replacement.



# 68000 - Sundry Debtors

#### 2021 Financial Year

Preparer Jelly Cadia	ang	Reviewer Steven Lee	Status	<b>C</b> ompleted	
Account Code	Description		CY Balance	LY Balance	Change
68000	Sundry Debtors		\$25,371.77		100%
		TOTAL	CY Balance	LY Balance	
			\$25,371.77		

### **Supporting Documents**

O General Ledger Report

### **Standard Checklist**

☑ Match to Source Documentation

# **General Ledger**

As at 30 June 2021

Transaction Date	Description	Units	Debit	Credit	Balance \$
Sundry Debtors	s (68000 <u>)</u>				
Sundry Debto	ors (68000 <u>)</u>				
30/06/2021 KGN Sell setteled after 30/06/2021	KGN Sell setteled after 30/06/2021		25,371.77		25,371.77 DR
		25,371.77		25,371.77 DR	

Total Debits: 25,371.77

Total Credits: 0.00

10/12/2021 03:46:17

### 76000 - Other Assets

#### 2021 Financial Year

Preparer Jelly Cadiang		Reviewer Steven Lee		Status Completed		
Account Code	Description	CY Units	CY Balance	LY Units	LY Balance	Change
SHSADMTBDLS	Demountable Building	1.000000	\$226,047.60	1.000000	\$279,274.00	(19.06)%
	TOTAL	CY Units	CY Balance	LY Units	LY Balance	
		1.000000	\$226,047.60	1.000000	\$279,274.00	

### **Supporting Documents**

O Investment Movement Report Report

### **Standard Checklist**

- ☑ Attach copies of Statements and Source Documentation
- ☑ Attach Investment Movement Report
- ☑ Ensure all Investments are valued correctly at June 30
- ☑ Ensure the investment is in accordance with the Fund's investment strategy
- ☑ Ensure the investment is in accordance with the SIS Act

# **Investment Movement Report**

Investment	Opening Ba	lance	Additio	ns		Disposals		C	losing Balance	
	Units	Cost	Units	Cost	Units	Cost	Accounting Profit/(Loss)	Units	Cost	Market Value
Bank Accounts										
Bendigo Busi	ness Cash Mana	gement 117483545								
		246,554.57		616,088.37		(538,725.41)			323,917.53	323,917.53
CBA Direct In	vestment Accour	nt 11539921								
		56,527.14		294,335.97		(180,020.65)			170,842.46	170,842.46
	-	303,081.71		910,424.34		(718,746.06)			494,759.99	494,759.99
Term Deposits										
Bendigo Term	Deposit 141538	074								
		170,020.12		222,515.62		(392,535.74)			0.00	0.00
	-	170,020.12		222,515.62		(392,535.74)			0.00	0.00
Other Assets										
SHSADMTBD	LS - Demountab	le Building								
	1.00	427,289.00		1,000.00				1.00	428,289.00	226,047.60
	-	427,289.00		1,000.00					428,289.00	226,047.60
Plant and Equip	ment (at written	down value) - Uniti	sed							
SHSAJAKTC	_E - Tank Cleane	er								
	1.00	9,645.00						1.00	9,645.00	4,304.64
	-	9,645.00							9,645.00	4,304.64
Shares in Listed	Companies (Au	ıstralian)								
AGL.AXW - A	GL Energy Limite	ed.								
			2,500.00	23,275.84				2,500.00	23,275.84	20,500.00
ABB.AX - Aus	sie Broadband L	imited								

# **Investment Movement Report**

Investment	Opening Ba	lance	Additio	ns		Disposals			Closing Balance	
_	Units	Cost	Units	Cost	Units	Cost	Accounting Profit/(Loss)	Units	Cost	Market Value
			7,000.00	20,047.91				7,000.00	20,047.91	20,650.00
CBA.AXW - C	Commonwealth B	ank Of Australia.								
	315.00	20,077.66			(315.00)	(20,077.66)	11,210.92		0.00	
FMG.AX - Fo	rtescue Metals G	roup Ltd								
			736.00	15,020.23	(736.00)	(15,020.23)	753.78		0.00	
HZR.AX - Ha	zer Group Limited	d								
			10,812.00	12,230.55	(10,812.00)	(12,230.55)	(736.07)		0.00	
KGN.AX - Ko	gan.com Ltd									
			2,000.00	21,607.91	(2,000.00)	(21,607.91)	3,765.94		0.00	
NAB.AX - Na	tional Australia Ba	ank Limited								
	1,047.00	28,017.00						1,047.00	28,017.00	27,452.34
PH2.AX - Pur	e Hydrogen Corp	oration Limited								
			90,000.00	19,746.50				90,000.00	19,746.50	17,550.00
QAN.AX - Qa	ntas Airways Lim	ited								
			2,020.00	10,017.59	(2,020.00)	(10,017.59)	902.90		0.00	
WBC.AX - We	estpac Banking C	orporation								
	899.00	25,425.15	1,272.00	29,989.10	(1,171.00)	(31,837.91)	(1,694.98)	1,000.00	23,576.34	25,810.00
	-	73,519.81		151,935.63		(110,791.85)	14,202.49		114,663.59	111,962.34
Units in Listed U	Jnit Trusts (Aust	ralian)								
NDQ.AX1 - B	etashares Nasda	q 100 Etf								
			1,200.00	36,280.52				1,200.00	36,280.52	38,532.00
	-			36,280.52					36,280.52	38,532.00
	-	983,555.64		1,322,156.11		(1,222,073.65)	14,202.49		1,083,638.10	875,606.57

# 76550 - Plant and Equipment (at written down value) - Unitised

#### 2021 Financial Year

F	Preparer Jelly Cadiang		Reviewer Stev	en Lee	Status Completed			
	Account Code	Description	CY Units	CY Balance	LY Units	LY Balance	Change	
	SHSAJAKTCLE	Tank Cleaner	1.000000	\$4,304.64	1.000000	\$5,380.80	(20)%	
	_	TOTAL	CY Units	CY Balance	LY Units	LY Balance		
			1.000000	\$4,304.64	1.000000	\$5,380.80		

### **Supporting Documents**

• Investment Movement Report Report

#### **Standard Checklist**

- ☑ Attach Investment Movement Report
- ☑ Attach relevant Statements and Source Documentation
- ☑ Ensure all Investments are valued correctly at June 30
- ☑ Ensure the investment is in accordance with the fund's investment strategy
- ☑ Ensure the investment is in accordance with the SIS Act

# **Investment Movement Report**

Investment	Opening Ba	lance	Additio	ns		Disposals		C	losing Balance	
	Units	Cost	Units	Cost	Units	Cost	Accounting Profit/(Loss)	Units	Cost	Market Value
Bank Accounts										
Bendigo Busi	ness Cash Mana	gement 117483545								
		246,554.57		616,088.37		(538,725.41)			323,917.53	323,917.53
CBA Direct In	vestment Accour	nt 11539921								
		56,527.14		294,335.97		(180,020.65)			170,842.46	170,842.46
	-	303,081.71		910,424.34		(718,746.06)			494,759.99	494,759.99
Term Deposits										
Bendigo Term	Deposit 141538	074								
		170,020.12		222,515.62		(392,535.74)			0.00	0.00
	-	170,020.12		222,515.62		(392,535.74)			0.00	0.00
Other Assets										
SHSADMTBD	LS - Demountab	le Building								
	1.00	427,289.00		1,000.00				1.00	428,289.00	226,047.60
	-	427,289.00		1,000.00					428,289.00	226,047.60
Plant and Equip	ment (at written	down value) - Uniti	sed							
SHSAJAKTC	_E - Tank Cleane	er								
	1.00	9,645.00						1.00	9,645.00	4,304.64
	-	9,645.00							9,645.00	4,304.64
Shares in Listed	Companies (Au	ıstralian)								
AGL.AXW - A	GL Energy Limite	ed.								
			2,500.00	23,275.84				2,500.00	23,275.84	20,500.00
ABB.AX - Aus	sie Broadband L	imited								

# **Investment Movement Report**

Investment	Opening Ba	lance	Additio	ns		Disposals		(	Closing Balance	
_	Units	Cost	Units	Cost	Units	Cost	Accounting Profit/(Loss)	Units	Cost	Market Value
			7,000.00	20,047.91				7,000.00	20,047.91	20,650.00
CBA.AXW -	Commonwealth Ba	ank Of Australia.								
	315.00	20,077.66			(315.00)	(20,077.66)	11,210.92		0.00	
FMG.AX - Fo	ortescue Metals Gi	roup Ltd								
			736.00	15,020.23	(736.00)	(15,020.23)	753.78		0.00	
HZR.AX - Ha	azer Group Limited	I								
			10,812.00	12,230.55	(10,812.00)	(12,230.55)	(736.07)		0.00	
KGN.AX - Ko	ogan.com Ltd									
			2,000.00	21,607.91	(2,000.00)	(21,607.91)	3,765.94		0.00	
NAB.AX - Na	ational Australia Ba	ank Limited								
	1,047.00	28,017.00						1,047.00	28,017.00	27,452.34
PH2.AX - Pu	re Hydrogen Corp	oration Limited								
			90,000.00	19,746.50				90,000.00	19,746.50	17,550.00
QAN.AX - Qa	antas Airways Lim	ited								
			2,020.00	10,017.59	(2,020.00)	(10,017.59)	902.90		0.00	
WBC.AX - W	estpac Banking C	orporation								
	899.00	25,425.15	1,272.00	29,989.10	(1,171.00)	(31,837.91)	(1,694.98)	1,000.00	23,576.34	25,810.00
		73,519.81		151,935.63		(110,791.85)	14,202.49		114,663.59	111,962.34
Units in Listed	Unit Trusts (Aust	ralian)								
NDQ.AX1 - E	Betashares Nasda	q 100 Etf								
			1,200.00	36,280.52				1,200.00	36,280.52	38,532.00
	_			36,280.52					36,280.52	38,532.00
	-	983,555.64		1,322,156.11		(1,222,073.65)	14,202.49		1,083,638.10	875,606.57

# 77600 - Shares in Listed Companies (Australian)

### 2021 Financial Year

Preparer Jelly C	adiang	Reviewer Stev	en Lee	Status	<b>Completed</b>	
Account Code	Description	CY Units	CY Balance	LY Units	LY Balance	Change
ABB.AX	Aussie Broadband Limited	7000.000000	\$20,650.00			100%
AGL.AXW	AGL Energy Limited.	2500.000000	\$20,500.00			100%
CBA.AXW	Commonwealth Bank Of Australia.	0.000000		315.000000	\$21,867.30	100%
FMG.AX	Fortescue Metals Group Ltd	0.000000				0%
HZR.AX	Hazer Group Limited	0.000000				0%
KGN.AX	Kogan.com Ltd	0.000000				0%
NAB.AX	National Australia Bank Limited	1047.000000	\$27,452.34	1047.000000	\$19,076.34	43.91%
PH2.AX	Pure Hydrogen Corporation Limited	90000.000000	\$17,550.00			100%
QAN.AX	Qantas Airways Limited	0.000000				0%
WBC.AX	Westpac Banking Corporation	1000.000000	\$25,810.00	899.000000	\$16,137.05	59.94%
	TOTAL	CY Units	CY Balance	LY Units	LY Balance	
		101547.000000	\$111,962.34	2261.000000	\$57,080.69	

### **Supporting Documents**

- O Balance Review Report Report
- Investment Movement Report (Report)
- Commsec\_stat.pdf ABB.AX

#### **Standard Checklist**

- ✓ Attach Balance Review Report
- Attach copies of HIN/SRN or Chess Statements, Broker Statements, Contract Notes Corporate Action documentation and any other relevant Source Documentation
- ☑ Attach Investment Movement Report
- ☑ Ensure all Investments are valued correctly at June 30
- ☑ Ensure the investment is in accordance with the Fund's investment strategy

# **Balance Review Report**

Investment Code	Investment Name	Holding Reference		Third Party Data		BGL Ledger	Variance
			Data Feed Provider	Balance Date	Balance Amount	Balance	
60400	Bank Accounts						
BBL117483545	Bendigo Business Cash Management 117483545	5				323,917.53	
CBA11539921	CBA Direct Investment Account 11539921					170,842.46	
76000	Other Assets						
SHSADMTBDLS	Demountable Building					1.0000	
76550	Plant and Equipment (at written down value) -	Unitised					
SHSAJAKTCLE	Tank Cleaner					1.0000	
77600	Shares in Listed Companies (Australian)						
AGL.AX	AGL Energy Limited.				Setup	2,500.0000	2,500.0000
ABB.AX	Aussie Broadband Limited				Setup	7,000.0000	7,000.0000
NAB.AX	National Australia Bank Limited				Setup	1,047.0000	1,047.0000
PH2.AX	Pure Hydrogen Corporation Limited				Setup	90,000.0000	90,000.0000
WBC.AX	Westpac Banking Corporation				Setup	1,000.0000	1,000.0000
78200	Units in Listed Unit Trusts (Australian)						
NDQ.AX	Betashares Nasdaq 100 Etf				Setup	1,200.0000	1,200.0000

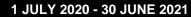
# **Investment Movement Report**

Investment	Opening Ba	lance	Additio	ns		Disposals		C	losing Balance	
	Units	Cost	Units	Cost	Units	Cost	Accounting Profit/(Loss)	Units	Cost	Market Value
Bank Accounts										
Bendigo Busi	ness Cash Mana	gement 117483545								
		246,554.57		616,088.37		(538,725.41)			323,917.53	323,917.53
CBA Direct In	vestment Accour	nt 11539921								
		56,527.14		294,335.97		(180,020.65)			170,842.46	170,842.46
	-	303,081.71		910,424.34		(718,746.06)			494,759.99	494,759.99
Term Deposits										
Bendigo Term	Deposit 141538	074								
		170,020.12		222,515.62		(392,535.74)			0.00	0.00
	-	170,020.12		222,515.62		(392,535.74)			0.00	0.00
Other Assets										
SHSADMTBD	LS - Demountab	le Building								
	1.00	427,289.00		1,000.00				1.00	428,289.00	226,047.60
	-	427,289.00		1,000.00					428,289.00	226,047.60
Plant and Equip	ment (at written	down value) - Uniti	sed							
SHSAJAKTC	_E - Tank Cleane	er								
	1.00	9,645.00						1.00	9,645.00	4,304.64
	-	9,645.00							9,645.00	4,304.64
Shares in Listed	Companies (Au	ıstralian)								
AGL.AXW - A	GL Energy Limite	ed.								
			2,500.00	23,275.84				2,500.00	23,275.84	20,500.00
ABB.AX - Aus	sie Broadband L	imited								

# **Investment Movement Report**

Investment	Opening Ba	lance	Additio	ns		Disposals		(	Closing Balance	
_	Units	Cost	Units	Cost	Units	Cost	Accounting Profit/(Loss)	Units	Cost	Market Value
			7,000.00	20,047.91				7,000.00	20,047.91	20,650.00
CBA.AXW -	Commonwealth Ba	ank Of Australia.								
	315.00	20,077.66			(315.00)	(20,077.66)	11,210.92		0.00	
FMG.AX - Fo	ortescue Metals Gi	roup Ltd								
			736.00	15,020.23	(736.00)	(15,020.23)	753.78		0.00	
HZR.AX - Ha	azer Group Limited	I								
			10,812.00	12,230.55	(10,812.00)	(12,230.55)	(736.07)		0.00	
KGN.AX - Ko	ogan.com Ltd									
			2,000.00	21,607.91	(2,000.00)	(21,607.91)	3,765.94		0.00	
NAB.AX - Na	ational Australia Ba	ank Limited								
	1,047.00	28,017.00						1,047.00	28,017.00	27,452.34
PH2.AX - Pu	re Hydrogen Corp	oration Limited								
			90,000.00	19,746.50				90,000.00	19,746.50	17,550.00
QAN.AX - Qa	antas Airways Lim	ited								
			2,020.00	10,017.59	(2,020.00)	(10,017.59)	902.90		0.00	
WBC.AX - W	estpac Banking C	orporation								
	899.00	25,425.15	1,272.00	29,989.10	(1,171.00)	(31,837.91)	(1,694.98)	1,000.00	23,576.34	25,810.00
		73,519.81		151,935.63		(110,791.85)	14,202.49		114,663.59	111,962.34
Units in Listed	Unit Trusts (Aust	ralian)								
NDQ.AX1 - E	Betashares Nasda	q 100 Etf								
			1,200.00	36,280.52				1,200.00	36,280.52	38,532.00
	_			36,280.52					36,280.52	38,532.00
	-	983,555.64		1,322,156.11		(1,222,073.65)	14,202.49		1,083,638.10	875,606.57

# **Financial Year Summary**

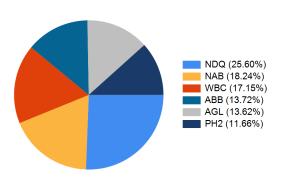




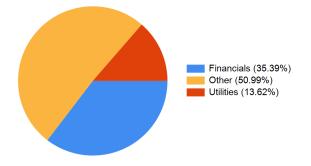
Portfolio Valuation	Account Number	Account Name	Value as at 30 June 2021
Shares	2193786	J A & K PTY LTD < $J$ A & K SUPER FUND A/C>	\$150,494.34
CDIA	11539921	J A & K PTY LTD ATF J A & K SUPERANNUATION	\$170,842.46
TOTAL PORTFOLIO VAL	UE		\$321 336 80

#### Allocation as at 30 June 2021

### Shares in your portfolio



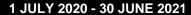
### Sectors in your portfolio



Estimated Interest & Dividends	2020-2021 Financial Year
Est. Franked Dividends	\$2,947.27
Est. Unfranked Dividends	\$0.00
Est. Franking Credits	\$1,263.11
Est. Interest Received from Interest Rate Securities	\$0.00
TOTAL INCOME	\$2,947.27

Fees & Charges	2020-2021 Financial Year
Total Brokerage (inc. GST)	\$562.96
Total Subscriptions (inc. GST)	\$0.00
Other Fees (inc. GST)	\$0.00
TOTAL FEES & CHARGES	\$562.96

# **Financial Year Summary**





This statement only provides information for CDIA accounts that have been designated as the settlement account for your CommSec Share trading account as at 30 June. Please refer to NetBank for interest

The Interest shown is net of any non-resident or TFN withholding tax (if applicable). Please refer to Netbank for bank fees paid on your designated CDIA settlement account in the financial year.

This statement is issued by Commonwealth Securities Limited ABN 60 067 254 399 AFSL 238814 ("CommSec"), a market participant of ASX and Chi-X Australia, a clearing participant of ASX Clear Pty Limited and a settlement participant of ASX Settlement Pty Limited. CommSec is a wholly owned but non-guaranteed subsidiary of the Commonwealth Bank of Australia ABN 48 123 124 AFSL 234945 ("CBA"). Information contained in this statement is believed to be accurate at the time the statement is generated. CBA and its subsidiaries do not accept any liability for any errors or omissions contained in this statement, or any responsibility for any action taken in reliance on this statement. This statement is a summary document only and it is not intended to replace any document which contains information that may be required for taxation purposes. You should therefore retain your CHESS statements, dividend statements, confirmation contract notes and bank account statements for your records in this regard. If there are any errors in this statement, please contact us on 13 15 19. The total brokerage outlined does not include any rebates you may have received over the financial year. Please refer to your transaction statement records for any rebates you may have received for the report period. This report only includes dividends paid for holdings held with CommSec. Any dividends paid (based on the ex-dividend date) prior to holdings being transferred to CommSec are not included in this report. This report may not include information on some accounts if you have switched products, transferred Holder Identification Numbers (HIN) or switched Participant Identification Number (PID) during the financial year. CommSec is not a registered tax practitioner and the information provided in this report does not constitute tax advice. The above information whilst based upon your holdings only takes into account those of your circumstances of which we are aware. It is recommended that you provide the report to your tax adviser or accountant in order that your particular circumstances can be properly addressed.

Address Commonwealth Securities Locked Bag 22, Australia Square NSW 1215 | Enquiries 13 15 19 | www.commsec.com.au

# **Portfolio Valuation**

**30 JUNE 2021** 



### SHARES - 2193786 - HIN 36701749 J A & K PTY LTD <J A & K SUPER FUND A/C>

Portfolio	Units	Unit Price	Portfolio Value	% of Portfolio
ABB - AUSSIE BROADBAND FPO (ORDINARY FULLY PAID)	7,000	\$2.9500	\$20,650.00	6.43%
AGL - AGL ENERGY LIMITED. FPO (ORDINARY FULLY PAID)	2,500	\$8.2000	\$20,500.00	6.38%
NAB - NATIONAL AUST. BANK FPO (ORDINARY FULLY PAID)	1,047	\$26.2200	\$27,452.34	8.54%
NDQ - BETASHARESNASDAQ100 ETF UNITS (BETASHARES NASDAQ 100 ETF)	1,200	\$32.1100	\$38,532.00	11.99%
PH2 - PURE HYDROGEN CORP CDI 1:1 (CHESS DEPOSITARY INTERESTS 1:1)	90,000	\$0.1950	\$17,550.00	5.46%
WBC - WESTPAC BANKING CORP FPO (ORDINARY FULLY PAID)	1,000	\$25.8100	\$25,810.00	8.03%
		Sub Total	\$150,494.34	46.83%
Cash Accounts			Portfolio Value	% of Portfolio
CDIA - 06200011539921			\$170,842.46	53.17%
		TOTAL	\$321,336.80	100.00%

# **Portfolio Valuation**

#### **30 JUNE 2021**



This statement only provides information for CDIA accounts that have been designated as the settlement account for your CommSec Share trading account as at 30 June. Please refer to NetBank for interest income from all other CBA accounts.

The Interest shown is net of any non-resident or TFN withholding tax (if applicable). Please refer to Netbank for bank fees paid on your designated CDIA settlement account in the financial year.

This statement is issued by Commonwealth Securities Limited ABN 60 067 254 399 AFSL 238814 ("CommSec"), a market participant of ASX and Chi-X Australia, a clearing participant of ASX Clear Pty Limited and a settlement participant of ASX Settlement Pty Limited. CommSec is a wholly owned but non-guaranteed subsidiary of the Commonwealth Bank of Australia ABN 48 123 123 124 AFSL 234945 ("CBA"). Information contained in this statement is believed to be accurate at the time the statement is generated. CBA and its subsidiaries do not accept any liability for any errors or omissions contained in this statement, or any responsibility for any action taken in reliance on this statement. This statement is a summary document only and it is not intended to replace any document which contains information that may be required for taxation purposes. You should therefore retain your CHESS statements, confirmation contract notes and bank account statements for your records in this regard. If there are any errors in this statement, please contact us on 13 15 19. The total brokerage outlined does not include any rebates you may have received over the financial year. Please refer to your transaction statement records for any rebates you may have received for the report period. This report only includes dividends paid for holdings held with CommSec. Any dividends paid (based on the ex-dividend date) prior to holdings being transferred to CommSec are not included in this report. This report may not include information on some accounts if you have switched products, transferred Holder Identification Numbers (HIN) or switched Participant Identification Number (PID) during the financial year. CommSec is not a registered tax practitioner and the information provided in this report to your tax adviser or accountant in order that your particular circumstances can be properly addressed.

Address Commonwealth Securities Locked Bag 22, Australia Square NSW 1215 | Enquiries 13 15 19 | www.commsec.com.au

# **Transaction Summary**

1 JULY 2020 - 30 JUNE 2021



SHARES - 2193786 - HIN 36701749

J A & K PTY LTD < J A & K SUPER FUND A/C>

Total Buys and Sells	2020 - 2021 Financial Year
Total Buys (inc. Brokerage + GST)	\$188,240.60
Total Sells (inc. Brokerage + GST)	\$124,980.42

ABB - AUSSIE BROADBAND FPO (ORDINARY FULLY PAID)									
Date	Туре	Quantity	Unit Price	Trade Value	Brokerage+GST	GST	CNote	Total Value	
08-Jun-2021	Buy	7,000	\$2.8600	\$20,020.00	\$29.95	\$2.72	119227926	\$20,049.95	
				Sub Total	\$29.95	\$2.72		\$20,049.95	

AGL - AGL ENERGY LIMITED. FPO (ORDINARY FULLY PAID)									
Date	Туре	Quantity	Unit Price	Trade Value	Brokerage+GST	GST	CNote	Total Value	
08-Jun-2021	Buy	1,431	\$9.0400	\$12,936.24	\$29.95	\$2.72	119227555	\$12,966.19	
08-Mar-2021	Buy	1,069	\$9.6200	\$10,283.78	\$29.95	\$2.72	115287934	\$10,313.73	
				Sub Total	\$59.90	\$5.44		\$23,279.92	

CBA - COMMONWEALTH BANK. FPO (ORDINARY FULLY PAID)									
Date	Туре	Quantity	Unit Price	Trade Value	Brokerage+GST	GST	CNote	Total Value	
28-Jun-2021	Sell	-315	\$99.4400	-\$31,323.60	\$37.59	\$3.42	119946396	-\$31,286.01	
				Sub Total	\$37.59	\$3.42		-\$31,286.01	

FMG - FORT	TESCUE N	IETALS GRP FP	O (ORDINAR	Y FULLY PAID)				
Date	Туре	Quantity	Unit Price	Trade Value	Brokerage+GST	GST	CNote	Total Value
26-May-2021	Sell	-736	\$21.4700	-\$15,801.92	\$29.95	\$2.72	118759254	-\$15,771.97
31-Mar-2021	Buy	736	\$20.3700	\$14,992.32	\$29.95	\$2.72	116401295	\$15,022.27
				Sub Total	\$59.90	\$5.44		-\$749.70

HZR - HAZE	HZR - HAZER GROUP LIMITED FPO (ORDINARY FULLY PAID)										
Date	Туре	Quantity	Unit Price	Trade Value	Brokerage+GST	GST	CNote	Total Value			
11-Jun-2021	Sell	-5,000	\$1.0800	-\$5,400.00	\$19.95	\$1.81	119388670	-\$5,380.05			
09-Jun-2021	Buy	5,000	\$1.0350	\$5,175.00	\$19.95	\$1.81	119270487	\$5,194.95			
07-Apr-2021	Sell	-5,812	\$1.0550	-\$6,131.66	\$19.95	\$1.81	116625745	-\$6,111.71			
31-Mar-2021	Buy	1,951	\$1.0250	\$1,999.78	\$19.95	\$1.81	116397865	\$2,019.73			
15-Mar-2021	Buy	3,861	\$1.2950	\$5,000.00	\$19.95	\$1.81	115632575	\$5,019.95			
				Sub Total	\$99.75	\$9.05		\$742.87			

# **Transaction Summary**

1 JULY 2020 - 30 JUNE 2021



		LTD FPO (ORDIN			D. I	-007	011.4	T. (.17/.1
Date	Туре	Quantity	Unit Price		Brokerage+GST	GST	CNote	Total Value
29-Jun-2021		-2,000	\$12.7011	-\$25,402.25	\$30.48	\$2.77	119992594	-\$25,371.7
16-Jun-2021	Buy	2,000	\$10.7900	\$21,580.00	\$29.95	\$2.72	119493923	\$21,609.9
				Sub Total	\$60.43	\$5.49		-\$3,761.82
NDQ - BETA	SHARES	SNASDAQ100 ETF	UNITS (BET	TASHARES NAS	DAQ 100 ETF)			
Date	Туре	Quantity	Unit Price		Brokerage+GST	GST	CNote	Total Value
16-Jun-2021	Buy	1,200	\$30.2000	\$36,240.00	\$43.48	\$3.95	119490156	\$36,283.4
				Sub Total	\$43.48	\$3.95		\$36,283.48
PH2 - PURE	HYDRO	GEN CORP CDI 1:	1 (CHESS D	EPOSITARY INT	ERESTS 1:1)			
Date	Type	Quantity	Unit Price	Trade Value	Brokerage+GST	GST	CNote	Total Value
29-Jun-2021	Buy	40,000	\$.2050	\$8,200.00	\$19.95	\$1.81	120016850	\$8,219.9
09-Jun-2021	Buy	50,000	\$.2300	\$11,500.00	\$29.95	\$2.72	119255327	\$11,529.9
				Sub Total	\$49.90	\$4.53		\$19,749.90
CAN CAN	TAC AIDI	WAYS FPO (ORDII	NADV EIII I V	( DAID)				
Date	Type	Quantity		Trade Value	Brokerage+GST	GST	CNote	Total Value
08-Apr-2021		-2,020	\$5.4200	-\$10,948.40	\$29.95		116721264	-\$10,918.4
08-Jan-2021		2,020	\$4.9500	\$9,999.00	\$19.95	\$1.81	111572583	\$10,018.9
	-,	,,,,,,,,,,,,,,,,,,,,,,,,,,,,,,,,,,,,,,,	,	Sub Total	\$49.90	\$4.53		-\$899.50
WBC - WES	TPAC BA	ANKING CORP FP	O (ORDINAR	RY FULLY PAID)				
Date	Type	Quantity	Unit Price	Trade Value	Brokerage+GST	GST	CNote	Total Value
28-Jun-2021	Sell	-1,171	\$25.7700	-\$30,176.67	\$36.21	\$3.29	119944533	-\$30,140.46
17-Feb-2021	Buy	1,272	\$23.5500	\$29,955.60	\$35.95	\$3.27	114057998	\$29,991.55

**Sub Total** 

\$72.16

\$6.56

-\$148.91

# **Transaction Summary**

### 1 JULY 2020 - 30 JUNE 2021



The transaction summary is only able to display information available to us, certain transactions may not be displayed, including but not limited to transactions made off market such as Initial Public Offerings (IPOs) and Delivery vs Payment Settlements (DvP). Transactions regarding corporate actions or stock transfers are not included and can be found on your statements as issued by the company or the share registry. Transactions for Issuer Sponsored holdings placed outside of this account are not included in this summary. Links to some of the key share registries can be found below:

Computershare (http://www.computershare.com/au/Pages/default.aspx)
Link Market Services (https://investorcentre.linkmarketservices.com.au/Login.aspx/Login)
Boardroom Limited (https://boardroomlimited.com.au/)
Security Transfer Registrars (https://www.securitytransfer.com.au/)
Advanced Share Registry Services (http://www.advancedshare.com.au/Home.aspx)

This statement is issued by Commonwealth Securities Limited ABN 60 067 254 399 AFSL 238814 ("CommSec"), a market participant of ASX and Chi-X Australia, a clearing participant of ASX Clear Pty Limited and a settlement participant of ASX Settlement Pty Limited. CommSec is a wholly owned but non-guaranteed subsidiary of the Commonwealth Bank of Australia ABN 48 123 123 124 AFSL 234945 ("CBA"). Information contained in this statement is believed to be accurate at the time the statement is generated. CBA and its subsidiaries do not accept any liability for any errors or omissions contained in this statement, or any responsibility for any action taken in reliance on this statement. This statement is a summary document only and it is not intended to replace any document which contains information that may be required for taxation purposes. You should therefore retain your CHESS statements, dividend statements, confirmation contract notes and bank account statements for your records in this regard. If there are any errors in this statement, please contact us on 13 15 19. The total brokerage outlined does not include any rebates you may have received over the financial year. Please refer to your transaction statement records for any rebates you may have received for the report period. This report only includes dividends paid for holdings held with CommSec. Any dividends paid (based on the ex-dividend date) prior to holdings being transferred to CommSec are not included in this report. This report may not include information on some accounts if you have switched products, transferred Holder Identification Numbers (HIN) or switched Participant Identification Number (PID) during the financial year. CommSec is not a registered tax practitioner and the information provided in this report to your tax adviser or accountant in order that your particular circumstances can be properly addressed.

Address Commonwealth Securities Locked Bag 22, Australia Square NSW 1215 | Enquiries 13 15 19 | www.commsec.com.au

# **Interest & Estimated Dividend Summary**

1 JULY 2020 - 30 JUNE 2021



SHARES - 2193786 - HIN 36701749

J A & K PTY LTD <J A & K SUPER FUND A/C>

#### **ESTIMATED DIVIDEND SUMMARY CBA - COMMONWEALTH BANK. FPO (ORDINARY FULLY PAID) Payment** Ex-div date Type Dividend Units Est. Unfranked Est. Franked Est. Total Est. Franking Date per share **Amount Amount** Dividend Credit 16-Feb-2021 30-Mar-2021 \$1.5000 315 \$472.50 \$472.50 \$202.50 Interim \$0.00 19-Aug-2020 30-Sep-2020 Final 315 \$0.00 \$308.70 \$132.30 \$0.9800 \$308.70 **Sub Total** \$0.00 \$334.80 \$781.20 \$781.20

NAB - NATIONAL AUST. BANK FPO (ORDINARY FULLY PAID)									
Ex-div date	Payment Date	Туре	Dividend per share	Units	Est. Unfranked Amount	Est. Franked Amount	Est. Total Dividend	Est. Franking Credit	
12-Nov-2020	10-Dec-2020	Final	\$0.3000	1,047	\$0.00	\$314.10	\$314.10	\$134.61	
01-May-2020	03-Jul-2020	Interim	\$0.3000	1,047	\$0.00	\$314.10	\$314.10	\$134.61	
				Sub Total	\$0.00	\$628.20	\$628.20	\$269.22	

WBC - WESTF	WBC - WESTPAC BANKING CORP FPO (ORDINARY FULLY PAID)										
Ex-div date	Payment Date	Туре	Dividend per share	Units	Est. Unfranked Amount	Est. Franked Amount	Est. Total Dividend	Est. Franking Credit			
13-May-2021	25-Jun-2021	Interim	\$0.5800	2,171	\$0.00	\$1,259.18	\$1,259.18	\$539.65			
11-Nov-2020	18-Dec-2020	Final	\$0.3100	899	\$0.00	\$278.69	\$278.69	\$119.44			
				Sub Total	\$0.00	\$1,537.87	\$1,537.87	\$659.09			
				TOTAL	\$0.00	\$2,947.27	\$2,947.27	\$1,263.11			

### ESTIMATED INTEREST RECEIVED

There are no transactions on this account.

TOTAL \$0.00

INTEREST INCOME SUMMARY		
Account		Interest
CDIA - 11539921		\$0.00
	TOTAL	\$0.00

# Interest & Estimated Dividend Summary

1 JULY 2020 - 30 JUNE 2021



This statement only provides information for CDIA accounts that have been designated as the settlement account for your CommSec Share trading account as at 30 June. Please refer to NetBank for interest income from all other CBA accounts.

The Interest shown is net of any non-resident or TFN withholding tax (if applicable). Please refer to Netbank for bank fees paid on your designated CDIA settlement account in the financial year.

(1) This is an estimate prepared by CommSec based upon units that you hold in accordance with our records. Your actual entitlement will be determined by whether or not a company's share registry shows you as owning shares at the relevant record dates. Amounts that may have been withheld for failing to provide your tax file number to your share registries are not disclosed on this report.

Dividends are estimated by CommSec based on the total registered Units held on the Record Date of the dividend. The following fields are estimated in accordance with the calculations outlined below:

- (a) Units = Total registered units of security held on the Record Date of the dividend
- (b) Est. Unfranked Amount = Units X Dividend per security X Unfranked % (c) Est. Franked Amount = Units X Dividend per security X Franked %
- (d) Est. Franking Credit = (Est. Franked Amount X company tax rate)/(100 company tax rate)
- (e) Est. Total Dividend = Units x Dividend per security

(2) If you have total franking credit amounts greater than \$5,000, in order to be eligible to claim the benefit of the franking credit, you must have held the security for at least 45 consecutive days, not including date of purchase and date of sale. Where the 45 day holding requirement has not been satisfied, the holding period rule (also known as the 45 day rule) may apply to deny the franking credits attached to the dividend received in respect of the particular security. If you have bought shares in the special 2 day trading period that is available after a company's shares go 'ex-dividend' then you may not be entitled to franking credits on these shares. If that situation applies to you please speak to your tax adviser.

Please refer to your dividend statement provided by the Share Registry for any foreign tax credits you may be entitled to and breakdown of any trust distribution you may have received.

For details of the components of your ASX listed trust distributions you will need to refer to the Annual Tax Statement issued by the trust manager.

This statement is issued by Commonwealth Securities Limited ABN 60 067 254 399 AFSL 238814 ("CommSec"), a market participant of ASX and Chi-X Australia, a clearing participant of ASX Clear Pty Limited and a settlement participant of ASX Settlement Pty Limited. CommSec is a wholly owned but non-guaranteed subsidiary of the Commonwealth Bank of Australia ABN 48 123 123 124 AFSL 234945 ("CBA"). Information contained in this statement is believed to be accurate at the time the statement is generated. CBA and its subsidiaries do not accept any liability for any errors or omissions contained in this statement, or any responsibility for any action taken in reliance on this statement. This statement is a summary document only and it is not intended to replace any document which contains information that may be required for taxation purposes. You should therefore retain your CHESS statements, dividend statements, confirmation contract notes and bank account statements for your records in this regard. If there are any errors in this statement, please contact us on 13 15 19. The total brokerage outlined does not include any rebates you may have received over the financial year. Please refer to your transaction statement records for any rebates you may have received for the report period. This report only includes dividends paid for holdings held with CommSec. Any dividends paid (based on the ex-dividend date) prior to holdings being transferred to CommSec are not included in this report. This report may not include information on some accounts if you have switched products, transferred Holder Identification Numbers (HINI) or switched Participant Identification Number (PID) during the financial year. CommSec is not a registered tax practitioner and the information provided in this report to your tax adviser or accountant in order that your particular circumstances can be properly addressed.

Address Commonwealth Securities Locked Bag 22, Australia Square NSW 1215 | Enquiries 13 15 19 | www.commsec.com.au

# **Interest & Estimated Dividend Summary**

1 JULY 2020 - 30 JUNE 2021



GLOSSARY

Ex-dividend date

Units The number of registered securities that you own.

Unit Price The Portfolio Valuation 'Unit Price' is calculated using a 'Reference' Price provided by the ASX which takes into account an adjustment to determine value at Close of

Market if the Security does not trade in the Closing Single Price Auction on the Valuation Date.

Brokerage The fee or charge that is paid by you when transacting a buy or sell.

When you are CHESS sponsored with a Broker you will be issued a unique number, called a HIN. Multiple holdings can be registered under the single HIN. A HIN starts Holder Identification Number (HIN)

with the letter X and usually followed by 10 numbers, e.g. X0001234567.

A dividend is a payment made to shareholders from the company. This payment is a portion of the company's profits. ASX listed companies typically pay dividends twice a year, usually as an 'interim' dividend and a 'final dividend'. From time to time, a company may also pay a 'special' dividend.

The ex-dividend date occurs two business days before the company's Record Date. To be entitled to a dividend a shareholder must have purchased the shares before

Interim dividend

A dividend paid during a year representing a return based on the previous six months' financial performance and the outlook for the future. Final dividend A dividend paid during a year representing a return based on the previous twelve months' financial performance.

Special dividend A dividend paid by the company outside typical recurring (interim and final) dividend cycle.

Record date The record date is the date the share registries use in determining who is entitled to a dividend or entitlement associated with a security. Those who held the security in

the company and were on the register on the record date are eligible for the entitlement.

Payment date The date on which a declared dividend is scheduled to be paid.

Unfranked dividend Dividends which do not carry a franking credit.

Franked dividend Franked dividends are paid to security holders out of profits on which the company has already paid tax

Franking /Imputation Credit A franking credit is your share of tax paid by a company on the profits from which your dividend are paid. They are also known as Imputation Credits.

Total subscription Total subscription can include, but are not limited to: CommSecIRESS fees, Morningstar research subscription fees and CommSec share trade alerts.

Other fees Other fees can include, but are not limited to: Off market transfer fees, conditional trading fees, rejection fees, early and late settlement fees, fail fees, SRN query,

rebooking fees, cheque payment fee or cheque dishonour fees and the printing and posting of contract notes.

Corporate action (CA) Any action initiated by the company or corporation, for the purpose of giving an entitlement to shareholders

# 78200 - Units in Listed Unit Trusts (Australian)

#### 2021 Financial Year

Preparer Jelly C	Preparer Jelly Cadiang		en Lee	Status Completed			
Account Code	Description	CY Units	CY Balance	LY Units	LY Balance	Change	
NDQ.AX1	Betashares Nasdaq 100 Etf	1200.000000	\$38,532.00			100%	
	TOTAL	CY Units	CY Balance	LY Units	LY Balance	-	
		1200.000000	\$38,532.00				

### **Supporting Documents**

O Investment Movement Report Report

### **Standard Checklist**

- ☑ Attach copies of Statements and Source Documentation
- ☑ Attach Investment Movement Report
- ☑ Ensure all Investments are valued correctly at June 30
- Ensure the investment is in accordance with the Fund's investment strategy
- ☑ Ensure the investment is in accordance with the SIS Act

# **Investment Movement Report**

Investment	Opening Ba	Opening Balance		ns	Disposals			Closing Balance		
	Units	Cost	Units	Cost	Units	Cost	Accounting Profit/(Loss)	Units	Cost	Market Value
Bank Accounts										
Bendigo Busi	ness Cash Mana	gement 117483545								
		246,554.57		616,088.37		(538,725.41)			323,917.53	323,917.53
CBA Direct In	vestment Accour	nt 11539921								
		56,527.14		294,335.97		(180,020.65)			170,842.46	170,842.46
	-	303,081.71		910,424.34		(718,746.06)			494,759.99	494,759.99
Term Deposits										
Bendigo Term	Deposit 141538	074								
		170,020.12		222,515.62		(392,535.74)			0.00	0.00
	-	170,020.12		222,515.62		(392,535.74)			0.00	0.00
Other Assets										
SHSADMTBD	LS - Demountab	le Building								
	1.00	427,289.00		1,000.00				1.00	428,289.00	226,047.60
	-	427,289.00		1,000.00					428,289.00	226,047.60
Plant and Equip	ment (at written	down value) - Uniti	sed							
SHSAJAKTC	LE - Tank Cleane	er								
	1.00	9,645.00						1.00	9,645.00	4,304.64
	-	9,645.00							9,645.00	4,304.64
Shares in Listed	Companies (Au	ıstralian)								
AGL.AXW - A	GL Energy Limite	ed.								
			2,500.00	23,275.84				2,500.00	23,275.84	20,500.00
ABB.AX - Aus	sie Broadband L	imited								

# **Investment Movement Report**

Investment	Opening Ba	lance	Additio	ns		Disposals			Closing Balance	
_	Units	Cost	Units	Cost	Units	Cost	Accounting Profit/(Loss)	Units	Cost	Market Value
			7,000.00	20,047.91				7,000.00	20,047.91	20,650.00
CBA.AXW -	Commonwealth Ba	ank Of Australia.								
	315.00	20,077.66			(315.00)	(20,077.66)	11,210.92		0.00	
FMG.AX - Fo	ortescue Metals Gi	roup Ltd								
			736.00	15,020.23	(736.00)	(15,020.23)	753.78		0.00	
HZR.AX - Ha	azer Group Limited	I								
			10,812.00	12,230.55	(10,812.00)	(12,230.55)	(736.07)		0.00	
KGN.AX - Ko	ogan.com Ltd									
			2,000.00	21,607.91	(2,000.00)	(21,607.91)	3,765.94		0.00	
NAB.AX - Na	ational Australia Ba	ank Limited								
	1,047.00	28,017.00						1,047.00	28,017.00	27,452.34
PH2.AX - Pu	ıre Hydrogen Corp	oration Limited								
			90,000.00	19,746.50				90,000.00	19,746.50	17,550.00
QAN.AX - Q	antas Airways Lim	ited								
			2,020.00	10,017.59	(2,020.00)	(10,017.59)	902.90		0.00	
WBC.AX - W	estpac Banking C	orporation								
	899.00	25,425.15	1,272.00	29,989.10	(1,171.00)	(31,837.91)	(1,694.98)	1,000.00	23,576.34	25,810.00
	_	73,519.81		151,935.63		(110,791.85)	14,202.49		114,663.59	111,962.34
Units in Listed	Unit Trusts (Aust	ralian)								
NDQ.AX1 - E	Betashares Nasda	q 100 Etf								
			1,200.00	36,280.52				1,200.00	36,280.52	38,532.00
	_			36,280.52					36,280.52	38,532.00
	_	983,555.64		1,322,156.11		(1,222,073.65)	14,202.49		1,083,638.10	875,606.57

# 84000 - GST Payable/Refundable

#### 2021 Financial Year

Preparer Jelly Cadia	nng Reviewer Steven Lee	Status	<b>S</b> Completed	
Account Code	Description	CY Balance	LY Balance	Change
84000	GST Payable/Refundable	(\$1,796.35)	(\$6,977.00)	(74.25)%
	TOTAL	CY Balance	LY Balance	
		(\$1,796.35)	(\$6,977.00)	

### **Supporting Documents**

- O Activity Preparation Report Report
- O Activity Preparation Report Detailed Report
- o BAS.pdf 84000
- O BAS Recon per client.xlsx 84000

### **Standard Checklist**

- ☑ Attach copy of Activity Preparation Report
- ☑ Attach copy of Activity Preparation Report Detailed
- ▼ Confirm Transactions in ATO Portal

# **Activity Statement Preparation Report**

For The Period 01 July 2020 - 30 June 2021

Description	Reference	Gross(Inc GST)	GST
Income			
Sales			
Demountable Building		38,271.81	3,479.26
		38,311.28	3,482.84
		6,490.00	590.00
		37,478.43	3,407.13
		10,010.00	910.00
		37,894.86	3,444.99
Tank Cleaner		345.00	31.36
		345.00	31.36
		345.00	31.36
		345.00	31.36
		345.00	31.36
		345.00	31.36
		345.00	31.36
		345.00	31.36
		345.00	31.36
		345.00	31.36
		345.00	31.36
		345.00	31.36
Total Sales	G1	172,596.38	
Total GST collected on Sales	1A		15,690.54
Expenses			
Capital Purchases			
Demountable Building		1,100.00	100.00
Total Capital Purchases	G10	1,100.00	
Non Capital Purchases	_		
Accountancy Fees		2,200.00	200.00
		538.00	48.91
Advisor Fees		220.00	20.00
Auditor's Remuneration		550.00	50.00
01/03/2022 03:47:18			

01/03/2022 03:47:18

Description	Reference	Gross(Inc GST)	GST
		450.00	40.91
AGL Energy Limited.		29.95	2.04
		29.95	2.04
Aussie Broadband Limited		29.95	2.04
Commonwealth Bank Of Australia.		37.59	2.57
Fortescue Metals Group Ltd		29.95	2.04
		29.95	2.04
Hazer Group Limited		19.95	1.36
		19.95	1.36
		19.95	1.36
		19.95	1.36
		19.95	1.36
Kogan.com Ltd		29.95	2.04
		30.48	2.08
Pure Hydrogen Corporation Limited		29.95	2.04
		19.95	1.36
Qantas Airways Limited		19.95	1.36
		29.95	2.04
Westpac Banking Corporation		35.95	2.45
		36.21	2.47
Betashares Nasdaq 100 Etf		43.48	2.96
Total Non Capital Purchases	G11	4,520.96	
Total GST Paid on Purchases	1B		498.19

# **Detailed Activity Statement Preparation**

For The Period 01 July 2020 - 30 June 2021

Danasi:-11-		D /	0	007.5	
Description		Reference	Gross(Inc GST)	GST Rate	GST
Income					
Sales					
Lease and Hire I	ncome				
Demountable Buil	ding				
25/09/2020	Demountable Building		38,271.81	100%	3,479.26
11/12/2020	Demountable Building		38,311.28	100%	3,482.84
19/02/2021	Demountable Building		6,490.00	100%	590.00
05/03/2021	Demountable Building		37,478.43	100%	3,407.13
13/04/2021	Demountable Building		10,010.00	100%	910.00
30/04/2021	Demountable Building		37,894.86	100%	3,444.99
			168,456.38		15,314.22
Tank Cleaner					
10/07/2020	Tank Cleaner		345.00	100%	31.36
10/08/2020	Tank Cleaner		345.00	100%	31.36
10/09/2020	Tank Cleaner		345.00	100%	31.36
12/10/2020	Tank Cleaner		345.00	100%	31.36
10/11/2020	Tank Cleaner		345.00	100%	31.36
10/12/2020	Tank Cleaner		345.00	100%	31.36
11/01/2021	Tank Cleaner		345.00	100%	31.36
10/02/2021	Tank Cleaner		345.00	100%	31.36
10/03/2021	Tank Cleaner		345.00	100%	31.36
12/04/2021	Tank Cleaner		345.00	100%	31.36
10/05/2021	Tank Cleaner		345.00	100%	31.36
10/06/2021	Tank Cleaner		345.00	100%	31.36
			4,140.00	_	376.32
			172,596.38	_	15,690.54
Total Sales		G1	172,596.38		
Total GST collec	ted on Sales	1A			15,690.54
Expenses				_	
Capital Purchase	es				
Other Assets					
Demountable Buil	ding				
01/03/2022 03:47	:22				

# **Detailed Activity Statement Preparation**

For The Period 01 July 2020 - 30 June 2021

Description		Reference	Gross(Inc GST)	GST Rate	GST
21/04/2021	Demountable Building		1,100.00	100%	100.00
			1,100.00		100.00
			1,100.00		100.00
Total Capital Pur	chases	G10	1,100.00		
Non Capital Purc	hases	•			
Accountancy Fee	es				
Accountancy Fees	3				
16/09/2020	Accountancy Fees		2,200.00	100%	200.00
15/03/2021	Accountancy Fees		538.00	100%	48.91
			2,738.00		248.91
		-	2,738.00		248.91
Advisor Fees					
Advisor Fees					
29/10/2020	Advisor Fees		220.00	100%	20.00
			220.00		20.00
			220.00		20.00
Auditor's Remun	eration				
Auditor's Remune	ration				
08/09/2020	Auditor's Remuneration		550.00	100%	50.00
15/03/2021	Auditor's Remuneration		450.00	100%	40.91
			1,000.00		90.91
			1,000.00		90.91
Shares in Listed	Companies (Australian)				
AGL Energy Limite	ed.				
10/03/2021	AGL Energy Limited.		29.95	75%	2.04
10/06/2021	AGL Energy Limited.		29.95	75%	2.04
			59.90		4.08
Aussie Broadband	Limited				
10/06/2021	Aussie Broadband Limited		29.95	75%	2.04
		-	29.95		2.04
Commonwealth B	ank Of Australia.				
30/06/2021	Commonwealth Bank Of Australia.		37.59	75%	2.57

01/03/2022 03:47:22

# **Detailed Activity Statement Preparation**

For The Period 01 July 2020 - 30 June 2021

Description		Reference	Gross(Inc GST)	GST Rate	GST
			37.59		2.57
Fortescue Metals	Group Ltd				
06/04/2021	Fortescue Metals Group Ltd		29.95	75%	2.04
28/05/2021	Fortescue Metals Group Ltd		29.95	75%	2.04
			59.90		4.08
Hazer Group Limi	ited				
17/03/2021	Hazer Group Limited		19.95	75%	1.36
06/04/2021	Hazer Group Limited		19.95	75%	1.36
09/04/2021	Hazer Group Limited		19.95	75%	1.36
11/06/2021	Hazer Group Limited		19.95	75%	1.36
16/06/2021	Hazer Group Limited		19.95	75%	1.36
			99.75		6.80
Kogan.com Ltd					
18/06/2021	Kogan.com Ltd		29.95	75%	2.04
30/06/2021	Kogan.com Ltd		30.48	75%	2.08
			60.43		4.12
Pure Hydrogen C	orporation Limited				
11/06/2021	Pure Hydrogen Corporation Limited		29.95	75%	2.04
30/06/2021	Pure Hydrogen Corporation Limited		19.95	75%	1.36
			49.90		3.40
Qantas Airways L	imited				
12/01/2021	Qantas Airways Limited		19.95	75%	1.36
12/04/2021	Qantas Airways Limited		29.95	75%	2.04
			49.90		3.40
Westpac Banking	Corporation				
19/02/2021	Westpac Banking Corporation		35.95	75%	2.45
30/06/2021	Westpac Banking Corporation		36.21	75%	2.47
			72.16		4.92
			519.48		35.41
Units in Listed U	nit Trusts (Australian)				
Betashares Nasd	aq 100 Etf				
18/06/2021	Betashares Nasdaq 100 Etf		43.48	75%	2.96

01/03/2022 03:47:22

# **Detailed Activity Statement Preparation**

Description		Ref	erence	Gross(Inc GST)	GST Rate	GST
				43.48		2.96
				43.48		2.96
Total Non Capital Purchases			G11	4,520.96		
Total GST Paid on Purchases			1B			498.19
BAS Summary						
Total Sales	G1	172,596.38 <b>To</b>	tal GST (	Collected on Sales	1A	15,690.54
Total Capital Purchases	G10	1,100.00 <b>To</b>	tal GST I	Paid on Purchases	1B	498.19
Total Non Capital Purchases	G11	4,520.96 <b>GS</b>	T Payab	le / (Refundable)		15,192.35



Client JA&KSUPERANNUATION

FUND

**ABN** 66 831 812 806 **TFN** 786 675 443

# Print activity statement

Account	Period	Document ID	GST accounting method
Activity statement – 001 – J A & K SUPERANNUATION FUND	Jul 2020 – Sep 2020	40674550146	Cash

#### Payment due date

25 November 2020

### Statement summary

Description	Reported Value	Owed to ATO	Owed by ATO
Goods and services tax (GST)			
1A Owed to ATO		\$3,542.00	
1B Owed by ATO			\$250.00
G1 Total sales	\$40,495.00		
Does this include GST?	Yes		
PAYG income tax instalment			
5A Owed to ATO		\$1,711.00	
5B Owed by ATO			\$0.00
T1 PAYG instalment income	\$17,500.00		
T2 Multiplied by rate – Based on the notional tax \$ 15,174.60 from the 2019 assessment.	9.78%		
T3 Or new varied rate	0.00%		
T7 Instalment amount – Based on the notional tax \$ 15,174.60 from the 2019 assessment.	\$3,793.00		
T8 Estimated tax for year	\$0.00		
T9 Varied amount payable for quarter	\$0.00		
T4 Reason for variation			

## **Amount owing to ATO**

\$5,003.00

#### Declaration

- > I declare that the information provided for the preparation of this activity statement is true and correct.
- > I am authorised to make this declaration.

Signed:	Date:	



Client JA&KSUPERANNUATION

FUND

**ABN** 66 831 812 806 **TFN** 786 675 443

# Print activity statement

Account	Period	Document ID	GST accounting method
Activity statement – 001 – J A & K SUPERANNUATION FUND	Oct 2020 – Dec 2020	40707283857	Cash
Receipt ID	7950291		
		ary 2021 n 2021	

### Statement summary

Des	scription	Reported Value	Owed to ATO	Owed by ATO
Go	ods and services tax (GST)			
1A	Owed to ATO		\$3,577.00	
1B	Owed by ATO			\$20.00
G1	Total sales	\$39,346.00		
	Does this include GST?	Yes		
PA	YG income tax instalment			
5A	Owed to ATO		\$391.00	
5B	Owed by ATO			\$0.00
T1	PAYG instalment income	\$4,000.00		
T2	Multiplied by rate — Based on the notional tax \$ 15,174.60 from the 2019 assessment.	9.78%		
ТЗ	Or new varied rate	0.00%		

## **Total amount to pay**

\$3,948.00 DR

You need to pay \$3,948.00 by 02/03/2021 for this activity statement to minimise possible interest charges.

#### Breakdown of this activity statement lodgment

 GST
 \$3,557.00 DR

 PAYGI
 \$391.00 DR

 Activity statement result
 \$3,948.00 DR

#### Your new activity statement account balance

Account balance before lodgment \$0.00

Activity statement result\$3,948.00 DRAccount balance after lodgment\$3,948.00 DR

as at 12:51 PM AEDT 1 February 2021

Account balances may:

#### Include amounts that are either

- > not yet due and payable
- > under an existing payment plan
- > under dispute.

#### Not include amounts that are either

- > related to **outstanding** activity statements
- > interest and penalties including any general interest charges accrued due to outstanding amounts not yet applied
- > from payments submitted but not yet processed
- > relating to credits held in other accounts, such as GST property credits.

### **BPAY**®



Biller code 75556

Ref 668318128065560

#### Telephone and Internet Banking - BPAY®

Contact your bank or financial institution to make this payment from your cheque, savings, debit or credit card account.

For more information see www.bpay.com.au



Client JA&KSUPERANNUATION

FUND

**ABN** 66 831 812 806 **TFN** 786 675 443

# Print activity statement

Account	Period	Document ID	GST accounting method
Activity statement – 001 – J A & K SUPERANNUATION FUND	Jan 2021 – Mar 2021	40738238153	Cash

Payment due date

26 May 2021

### Statement summary

Description	Reported Value	Owed to ATO	Owed by ATO
Goods and services tax (GST)			
1A Owed to ATO		\$6,637.00	
1B Owed by ATO			\$90.00
G1 Total sales	\$73,003.00		
Does this include GST?	Yes		
PAYG income tax instalment			
5A Owed to ATO		\$1,956.00	
5B Owed by ATO			\$0.00
T1 PAYG instalment income	\$20,000.00		
T2 Multiplied by rate – Based on the notional tax \$ 15,174.60 from the 2019 assessment.	9.78%		
T3 Or new varied rate	0.00%		
T4 Reason for variation			

# **Amount owing to ATO**

\$8,503.00

>	I declare that the information provided for the preparation of this activity statement is true and correct.
>	I am authorised to make this declaration.

Date:\_\_\_\_

Declaration

Signed:\_\_\_\_\_



Name JA&KSUPERANNUATION

**FUND** 

ABN 66 831 812 806

## Print activity statement

Account	Period	Document ID GST accounting method
Activity statement – 001 – J A & K SUPERANNUATION FUND	Apr 2021 – Jun 202	1 40769455280 Cash
Receipt ID	73690135	504
Date lodged	28 July 20	021
Payment due date	25 Augus	t 2021

### Statement summary

Description	Reported Value	Owed to ATO	Owed by ATO
Goods and services tax (GST)			
1A Owed to ATO		\$6,536.00	
1B Owed by ATO			\$100.00
G1 Total sales	\$71,896.00		
Does this include GST?	Yes		
PAYG income tax instalment			
5A Owed to ATO		\$2,526.00	
5B Owed by ATO			\$0.00
T1 PAYG instalment income	\$30,000.00		
T2 Multiplied by rate — Based on the notional tax \$ 15,424.54 from the 2020 assessment.	8.42%		

## **Amount owing to ATO**

\$8,962.00





Biller code 75556

Ref 668318128065560

#### Telephone and Internet Banking - BPAY®

Contact your bank or financial institution to make this payment from your cheque, savings, debit or credit card account.

For more information see www.bpay.com.au

 JAK Cheque Account
 6/30/2021
 \$ 323,917.53

 JAK Term Deposit
 6/30/2021
 \$ 170,020.12

 JAK CBA CDIA Account
 6/30/2021
 \$ 56,527.14

\$ 550,464.79

JAK is on the Policy, Life insurance 87509459, Paid 20 September 2020 Alex \$3454.35 Kody \$605.37 See WC 103387

	ſ	Su	pplies Ma	de			A	cquisition	าร				1							
	Ī			Taxable							GST	GST		Total Installmen	PAYG Withol		Calculated Payment		Disbursm	
From	To	Total Sales G1	GST Free	Supplies	GST	Capitol	Other	GST Free	Private	Total Creditable	Credit	Payable	GST Paid	t Income	ding	t	Amount	Amount Paid	entID	Variance
	30/09/2020	\$41,463.00	\$2,156.00	\$39,307.00	\$3,573.36	\$0.00	\$6,867.00	\$4,117.00	\$0.00	\$2,750.00	\$250.00	\$3,323.36	\$3,292.00			\$1,711.00	\$5,034.00	\$5,003.00	103395	-\$31.36
10/1/2020	12/31/2020	\$39,346.00	\$0.00	\$39,346.00	\$3,576.91	\$0.00	\$223.60	\$3.60	\$0.00	\$220.00	\$20.00	\$3,556.91	\$3,557.00			\$391.00	\$3,948.00	\$3,948.00	103463	\$0.09
1/1/2021	3/31/2021	\$45,003.00	\$0.00	\$45,003.00	\$4,091.18	\$0.00	\$1,095.00	\$1.20	\$0.00	\$1,093.80	\$99.44	\$3,991.75	\$6,547.00			\$1,956.00	\$5,948.00	\$8,503.00	103503	\$2,555.25
4/1/2021	6/30/2021	\$48,940.00	\$0.21	\$48,939.79	\$4,449.07	\$1,100.00	\$428.00	\$1.60	\$0.00	\$1,526.40	\$138.76	\$4,310.31	\$6,436.00			\$2,526.00	\$6,836.00	\$8,962.00	103596	\$2,125.69
				\$0.00																
		\$174 752 00	\$2 156 21	\$172 505 70		\$1.100.00	\$8,613,60	\$4 123 40	\$0.00				\$10,832.00	\$0.00	\$0.00	\$6.584.00	\$21.766.00	\$26,416,00		

\$4,649.67

usinessI	BankAccount	AccountName	CompanyID	ccountNumbe	NetIncome	GSTCollected	talincomeincGS	Start Date	Finish Date	GSTCode	Company Name
3	062000-11539921	Dividend Received Franked	10535	41501	\$314.10	\$0.00	\$314.10	1/07/2020	30/06/2021	BASEx	National Australia Bank
3	062000-11539921	Dividend Received Franked	10535	41501	\$314.10	\$0.00	\$314.10	1/07/2020	30/06/2021	EX	National Australia Bank
3	062000-11539921	Dividend Received Franked	10648	41501	\$472.50	\$0.00	\$472.50	1/07/2020	30/06/2021	BASEx	Commonwealth Bank
3	062000-11539921	Dividend Received Franked	10648	41501	\$308.70	\$0.00	\$308.70	1/07/2020	30/06/2021	EX	Commonwealth Bank
3	062000-11539921	Dividend Received Franked	106786	41501	\$1,537.87	\$0.00	\$1,537.87	1/07/2020	30/06/2021	BASEx	WestPac Business Banking
3	062000-11539921	Interest	10648	43100	\$0.21	\$0.00	\$0.21	1/07/2020	30/06/2021	EX	Commonwealth Bank
3	633108-117483545	Alex Employer Contributions	15	41401	\$25,000.00	\$0.00	\$25,000.00	1/07/2020	30/06/2021	BASEx	Sold On Service Pty Ltd
3	633108-117483545	Hire Income	9989	41000	\$3,763.64	\$376.36	\$4,140.00	1/07/2020	30/06/2021	GST	Team Sales Australia Pty Ltd
3	633108-117483545	Hire Income	10015	41000	\$15,000.00	\$1,500.00	\$16,500.00	1/07/2020	30/06/2021	GST	Impaired Children
3	633108-117483545	Hire Income	30139	41000	\$138,142.17	\$13,814.21	\$151,956.38	1/07/2020	30/06/2021	GST	Wollongong
3	633108-117483545	Kody Employer Contributions Solesbury Pty Ltd	107149	41408	\$844.09	\$0.00	\$956.25	1/07/2020	30/06/2021	BASEx	Solesbury Pty Ltd
3	633108-117483545	Kody Employer Contributions SOS	15	41407	\$25,000.00	\$0.00	\$25,000.00	1/07/2020	30/06/2021	BASEx	Sold On Service Pty Ltd
3	663108-121805949	Interest	10670	43100	\$1,533.67	\$0.00	\$1,533.67	1/07/2020	30/06/2021	EX	Bendigo Bank
					\$212,231.05	\$15,690.57	\$228,033.78				

PaymentFrom	ountNum					GSTCode BusinessI	
Catholic Education Catholic Education	41000 41000	\$0.00 \$0.00	\$5,244.00 \$14,996.00	\$5,768.40 \$16,495.60	\$524.40 \$1,499.60		
Catholic Education	41000		\$14,588.44	\$16,047.28	\$1,458.84		
Team Sales Australia Pty	41000	\$0.00	\$313.64	\$345.00	\$31.36		
Team Sales Australia Pty	41000		\$313.64	\$345.00	\$31.36		
Team Sales Australia Pty	41000		\$313.64	\$345.00	\$31.36		
St Gabriel's School For	41000	\$0.00	\$5,900.00	\$6,490.00	\$590.00		
Catholic Education	41000	\$0.00	\$5,130.00	\$5,643.00	\$513.00		
Catholic Education	41000		\$14,271.30	\$15,698.43	\$1,427.13		
Catholic Education Team Sales Australia Pty	41000 41000	\$0.00 \$0.00	\$14,670.00 \$313.64	\$16,137.00 \$345.00	\$1,467.00 \$31.36		
Bendigo Bank	43100	\$0.00	\$1,533.67	\$1,533.67	\$0.00		
Team Sales Australia Pty	41000		\$313.64	\$345.00	\$31.36		
Team Sales Australia Pty	41000		\$313.64	\$345.00	\$31.36		
Catholic Education	41000	\$0.00	\$5,244.00	\$5,768.40	\$524.40	GST 3	
Catholic Education	41000	\$0.00	\$14,960.12	\$16,456.13	\$1,496.01		
Catholic Education	41000	\$0.00	\$14,588.44	\$16,047.28	\$1,458.84		
National Australia Bank Commonwealth Bank	41501 41501	\$0.00 \$0.00	\$314.10 \$308.70	\$314.10 \$308.70	\$0.00 \$0.00		
Sold On Service Pty Ltd	41401	\$0.00	\$25,000.00	\$25,000.00		BASEX	
Sold On Service Pty Ltd	41407	\$0.00	\$3,000.00	\$3,000.00		BASEX	
Team Sales Australia Pty	41000		\$313.64	\$345.00	\$31.36		
Team Sales Australia Pty	41000		\$313.64	\$345.00	\$31.36		
Team Sales Australia Pty	41000	\$0.00	\$313.64	\$345.00	\$31.36		
St Gabriel's School For	41000		\$9,100.00	\$10,010.00	\$910.00		
Team Sales Australia Pty	41000		\$313.64	\$345.00	\$31.36		
Catholic Education Catholic Education	41000 41000		\$5,187.00 \$14,429.87	\$5,705.70	\$518.70 \$1,442.99		
Catholic Education	41000		\$14,429.87	\$15,872.86 \$16,316.30	\$1,442.99		
Solesbury Pty Ltd	41408	\$0.00	\$0.00	\$112.16		BASEx	
Sold On Service Pty Ltd	41407	\$0.00	\$5,000.00	\$5,000.00	\$0.00	BASEx 3	
Sold On Service Pty Ltd	41407	\$0.00	\$17,000.00	\$17,000.00	\$0.00	BASEx 3	22-Jun-21
Team Sales Australia Pty	41000		\$313.64	\$345.00	\$31.36		
Team Sales Australia Pty	41000		\$313.64	\$345.00	\$31.36		
Solesbury Pty Ltd Solesbury Pty Ltd	41408 41408		\$387.01 \$322.36	\$387.01 \$322.36		BASEX 3	
Solesbury Pty Ltd	41408		\$134.72	\$134.72		BASEX 3	
National Australia Bank	41501	\$0.00	\$314.10	\$314.10		BASEX	
WestPac Business	41501	\$0.00	\$278.69	\$278.69		BASEx 3	
Commonwealth Bank	41501	\$0.00	\$472.50	\$472.50		BASEx 3	
WestPac Business	41501	\$0.00	\$1,259.18	\$1,259.18		BASEx 3	
Commonwealth Bank	43100	\$0.00	\$0.21	\$0.21	\$0.00	EX 3	01-Apr-21
			\$212,231.05	\$228,033.78	\$15,690.57		
	-						
	-						

	BusinessID	ccountNumb	AccountName	NetAmount	DiscountTotal	GSTIncAmount	GSTPaid	StartDate	FinishDate
	3	12210	Buildings At Cost	\$1,000.00	\$0.00	\$1,100.00	\$100.00	1/07/2020	30/06/2021
				\$1,000.00		\$1,100.00	\$100.00		

AccountName	AmountExGST	AmountIncGST	BusinessID	ccountNumbe	GSTCode		
Accountancy							
Fees	\$3,598.18	\$3,958.00	3	60010	GST		
ASIC Fees,							
Filing Fees	\$55.00	\$55.00	3	66552	EX		
Bank Charges	\$8.95	\$8.95	3	62000	EX		
Brokerage	\$484.07	\$532.48	3	67020	GST		
Insurance Life							
- Alex	\$3,454.35	\$3,454.35	3	67011	EX		
Insurance Life							
- Kody	\$605.37	\$605.37	3	67012	EX		
	\$8,205.92	\$8,614.15					

7/6/2020 1 8/10/2020 1 8/10/2020 1 9/1/2020 1 9/1/2020 1 9/8/2020 1 9/20/2020 1 10/1/2020 1 10/8/2020 1 10/8/2020 1 11/11/2020 1 11/11/2020 1 11/15/2020 1 11/15/2020 1 11/12/2021 1 1/12/2021 1	103337 103337 103392 103375 103381 103393 103383 103386 103387 103394 103395 103412 103458 103415 103417	Company Name Australian Tax Office Bendigo Bank Australian Securities & Investments Commission Australian Tax Office Bendigo Bank Australian Tax Office Bendigo Bank Kate Fernie & Co Pty Ltd Deborah Gallagher & Associates NRMA Insurance NRMA Insurance Bendigo Bank Australian Tax Office Australian Tax Office Muzdom Wealth Pty Ltd Bendigo Bank John Cook John Cook	NetTotal   \$6,977.00   \$3,861.00   \$0.40   \$0.40   \$55.00   \$4,013.60   \$2.15   \$500.00   \$3,454.35   \$605.37   \$1.60   \$3,292.00   \$1,711.00   \$200.00   \$0.80   \$25,000.00   \$25,000.00   \$0.80   \$25,000.00   \$25,000.00   \$0.80   \$25,000.00   \$0.80   \$25,000.00   \$0.8	\$6,977.00 \$3,861.00 \$0.40 \$55.00 \$4,013.60 \$2.15 \$550.00 \$2,200.00 \$3,454.35 \$605.37 \$1.60 \$3,292.00 \$1,711.00 \$20.00	\$0.00 \$0.00 \$0.00 \$0.00 \$0.00 \$50.00 \$0.00 \$0.00 \$0.00 \$0.00	BASEX BASEX EX EX BASEX EX GST EX EX EX BASEX EX BASEX EX EX EX EX EX EX BASEX	hequeN	GST Paid PAYG Income Tax (Instalment) Paid Bank Charges  ASIC Fees, Filing Fees PAYG Income Tax (Instalment) Paid Bank Charges  Accountancy Fees  Accountancy Fees Insurance Life - Alex Insurance Life - Kody Bank Charges	
8/1/2020 1 8/10/2020 1 9/1/2020 1 9/1/2020 1 9/16/2020 1 9/20/2020 1 9/20/2020 1 10/1/2020 1 10/8/2020 1 11/12/2020 1 1/11/2020 1 1/11/2020 1 1/11/2020 1 1/11/2020 1 1/11/2020 1 1/11/2020 1 1/12/2021 1 1/12/2021 1	103392 103375 103381 103383 103386 103387 103387 103395 103395 103412 103458 103415 103415 103418 103459	Bendigo Bank Australian Securities & Investments Commission Australian Tax Office Bendigo Bank Kate Fernie & Co Pty Ltd Deborah Gallagher & Associates NRMA Insurance NRMA Insurance Bendigo Bank Australian Tax Office Australian Tax Office Wizdom Wealth Pty Ltd Bendigo Bank John Cook John Cook	\$0.40 \$55.00 \$4,013.60 \$2.15 \$500.00 \$2,000.00 \$3,454.35 \$605.37 \$1.60 \$3,292.00 \$1,711.00 \$200.00 \$0.80	\$0.40 \$55.00 \$4,013.60 \$2.15 \$550.00 \$2,200.00 \$3,454.35 \$605.37 \$1.60 \$3,292.00 \$1,711.00 \$220.00	\$0.00 \$0.00 \$0.00 \$50.00 \$50.00 \$0.00 \$0.00 \$0.00 \$0.00 \$0.00	EX EX BASEX EX GST  EX EX EX EX EX BASEX		Bank Charges  ASIC Fees, Filing Fees PAYG Income Tax (Instalment) Paid Bank Charges Accountancy Fees  Accountancy Fees Insurance Life - Alex Insurance Life - Kody Bank Charges	
8/10/2020 1 9/1/2020 1 9/1/2020 1 9/1/2020 1 9/8/2020 1 9/20/2020 1 10/1/2020 1 10/8/2020 1 10/8/2020 1 11/1/2020 1 11/11/2020 1 11/11/2020 1 11/15/2020 1 12/1/2020 1 1/12/2021 1	103375 103381 103393 103383 103386 103387 103387 103395 103395 103412 103458 103415 103415 103418	Australian Securities & Investments Commission Australian Tax Office Bendigo Bank Kate Fernie & Co Pty Ltd Deborah Gallagher & Associates NRMA Insurance NRMA Insurance Bendigo Bank Australian Tax Office Australian Tax Office Wizdom Wealth Pty Ltd Bendigo Bank John Cook John Cook	\$55.00 \$4,013.60 \$2.15 \$500.00 \$2,000.00 \$3,454.35 \$605.37 \$1.60 \$3,292.00 \$1,711.00 \$200.00 \$0.80	\$55.00 \$4,013.60 \$2.15 \$550.00 \$2,200.00 \$3,454.35 \$605.37 \$1.60 \$3,292.00 \$3,711.00 \$220.00	\$0.00 \$0.00 \$0.00 \$50.00 \$200.00 \$0.00 \$0.00 \$0.00 \$0.00	EX BASEX EX GST  GST EX EX EX EX BASEX		ASIC Fees, Filing Fees PAYG Income Tax (Instalment) Paid Bank Charges Accountancy Fees Accountancy Fees Insurance Life - Alex Insurance Life - Kody Bank Charges	
9/1/2020 1 9/1/2020 1 9/8/2020 1 9/8/2020 1 9/20/2020 1 10/1/2020 1 10/8/2020 1 10/8/2020 1 11/1/2020 1 11/11/2020 1 11/13/2020 1 11/15/2020 1 12/11/2020 1 1/11/2020 1 1/11/2020 1	103375 103381 103393 103383 103386 103387 103387 103394 103395 103495 103415 103415 103415 103415	Investments Commission Australian Tax Office Bendigo Bank Kate Fernie & Co Pty Ltd Deborah Gallagher & Associates NRMA Insurance NRMA Insurance Bendigo Bank Australian Tax Office Australian Tax Office Wizdom Wealth Pty Ltd Bendigo Bank John Cook John Cook	\$4,013.60 \$2.15 \$500.00 \$2,000.00 \$3,454.35 \$605.37 \$1.60 \$3,292.00 \$1,711.00 \$200.00 \$0.80	\$4,013.60 \$2.15 \$550.00 \$2,200.00 \$3,454.35 \$605.37 \$1.60 \$3,292.00 \$1,711.00 \$220.00	\$0.00 \$0.00 \$50.00 \$200.00 \$0.00 \$0.00 \$0.00 \$0.00	BASEX EX GST  GST EX EX EX EX BASEX		PAYG Income Tax (Instalment) Paid Bank Charges Accountancy Fees Accountancy Fees Insurance Life - Alex Insurance Life - Kody Bank Charges	
9/1/2020 1 9/1/2020 1 9/8/2020 1 9/8/2020 1 9/20/2020 1 10/1/2020 1 10/8/2020 1 10/8/2020 1 11/1/2020 1 11/11/2020 1 11/13/2020 1 11/15/2020 1 1/11/2020 1 1/11/2020 1 1/11/2020 1 1/11/2020 1 1/11/2020 1 1/11/2020 1	103381 103393 103383 103386 103387 103387 103394 103395 103412 103458 103415 103415 103415 103415	Australian Tax Office Bendigo Bank Kate Fernie & Co Pty Ltd Deborah Gallagher & Associates NRMA Insurance NRMA Insurance Bendigo Bank Australian Tax Office Australian Tax Office Wizdom Wealth Pty Ltd Bendigo Bank John Cook	\$4,013.60 \$2.15 \$500.00 \$2,000.00 \$3,454.35 \$605.37 \$1.60 \$3,292.00 \$1,711.00 \$200.00 \$0.80	\$4,013.60 \$2.15 \$550.00 \$2,200.00 \$3,454.35 \$605.37 \$1.60 \$3,292.00 \$1,711.00 \$220.00	\$0.00 \$0.00 \$50.00 \$200.00 \$0.00 \$0.00 \$0.00 \$0.00	BASEX EX GST  GST EX EX EX EX BASEX		PAYG Income Tax (Instalment) Paid Bank Charges Accountancy Fees Accountancy Fees Insurance Life - Alex Insurance Life - Kody Bank Charges	
9/1/2020 1 9/8/2020 1 9/16/2020 1 9/20/2020 1 10/1/2020 1 10/8/2020 1 10/8/2020 1 11/12/2020 1 11/13/2020 1 11/15/2020 1 1/11/2020 1 1/12/2021 1 1/12/2021 1	103393 103386 103387 103387 103387 103394 103395 103395 103412 103415 103415 103415 103415	Bendigo Bank Kate Fernie & Co Pty Ltd Deborah Gallagher & Associates NRMA Insurance NRMA Insurance Bendigo Bank Australian Tax Office Australian Tax Office Wizdom Wealth Pty Ltd Bendigo Bank John Cook John Cook	\$2.15 \$500.00 \$2,000.00 \$3,454.35 \$605.37 \$1.60 \$3,292.00 \$1,711.00 \$200.00 \$0.80	\$2.15 \$550.00 \$2,200.00 \$3,454.35 \$605.37 \$1.60 \$3,292.00 \$1,711.00 \$220.00	\$0.00 \$50.00 \$200.00 \$0.00 \$0.00 \$0.00 \$0.00 \$0.00	GST GST EX EX EX EX BASEX		Bank Charges Accountancy Fees Accountancy Fees Insurance Life - Alex Insurance Life - Kody Bank Charges	
9/8/2020 1 9/16/2020 1 9/20/2020 1 9/20/2020 1 10/1/2020 1 10/8/2020 1 10/8/2020 1 11/1/2020 1 11/11/2020 1 11/11/2020 1 11/11/2020 1 12/1/2021 1 1/12/2021 1 1/12/2021 1	103383 103386 103387 103387 103394 103395 103412 103458 103415 103417 103418 103459	Kate Fernie & Co Pty Ltd Deborah Gallagher & Associates NRMA Insurance NRMA Insurance Bendigo Bank Australian Tax Office Australian Tax Office Wizdom Wealth Pty Ltd Bendigo Bank John Cook John Cook	\$500.00 \$2,000.00 \$3,454.35 \$605.37 \$1.60 \$3,292.00 \$1,711.00 \$200.00 \$0.80	\$550.00 \$2,200.00 \$3,454.35 \$605.37 \$1.60 \$3,292.00 \$1,711.00 \$220.00	\$50.00 \$200.00 \$0.00 \$0.00 \$0.00 \$0.00 \$0.00	GST  EX  EX  EX  EX  BASEX		Accountancy Fees  Accountancy Fees Insurance Life - Alex Insurance Life - Kody Bank Charges	
9/16/2020 1 9/20/2020 1 9/20/2020 1 10/1/2020 1 10/8/2020 1 10/8/2020 1 10/9/2020 1 11/11/2020 1 11/13/2020 1 11/15/2020 1 12/1/2021 1 1/12/2021 1	103386 103387 103387 103394 103395 103395 103412 103458 103415 103417 103418 103459	Deborah Gallagher & Associates NRMA Insurance NRMA Insurance Bendigo Bank Australian Tax Office Australian Tax Office Wizdom Wealth Pty Ltd Bendigo Bank John Cook John Cook	\$2,000.00 \$3,454.35 \$605.37 \$1.60 \$3,292.00 \$1,711.00 \$200.00 \$0.80	\$2,200.00 \$3,454.35 \$605.37 \$1.60 \$3,292.00 \$1,711.00 \$220.00	\$200.00 \$0.00 \$0.00 \$0.00 \$0.00 \$0.00	GST EX EX EX EX BASEX		Accountancy Fees Insurance Life - Alex Insurance Life - Kody Bank Charges	
9/20/2020 1 9/20/2020 1 10/1/2020 1 10/8/2020 1 10/8/2020 1 10/29/2020 1 11/11/2020 1 11/13/2020 1 11/15/2020 1 1/12/2021 1 1/12/2021 1 1/12/2021 1	103386 103387 103387 103394 103395 103395 103412 103458 103415 103417 103418 103459	Associates NRMA Insurance NRMA Insurance Bendigo Bank Australian Tax Office Australian Tax Office Wizdom Wealth Pty Ltd Bendigo Bank John Cook John Cook	\$3,454.35 \$605.37 \$1.60 \$3,292.00 \$1,711.00 \$200.00 \$0.80	\$3,454.35 \$605.37 \$1.60 \$3,292.00 \$1,711.00 \$220.00	\$0.00 \$0.00 \$0.00 \$0.00 \$0.00	EX EX EX BASEx		Insurance Life - Alex Insurance Life - Kody Bank Charges	
9/20/2020 1 9/20/2020 1 10/1/2020 1 10/8/2020 1 10/8/2020 1 10/29/2020 1 11/11/2020 1 11/13/2020 1 11/15/2020 1 1/12/2021 1 1/12/2021 1 1/12/2021 1	103387 103387 103394 103395 103395 103412 103458 103415 103417 103418 103459	NRMA Insurance NRMA Insurance Bendigo Bank Australian Tax Office Australian Tax Office Wizdom Wealth Pty Ltd Bendigo Bank John Cook	\$3,454.35 \$605.37 \$1.60 \$3,292.00 \$1,711.00 \$200.00 \$0.80	\$3,454.35 \$605.37 \$1.60 \$3,292.00 \$1,711.00 \$220.00	\$0.00 \$0.00 \$0.00 \$0.00 \$0.00	EX EX EX BASEx		Insurance Life - Alex Insurance Life - Kody Bank Charges	
9/20/2020 1 10/1/2020 1 10/8/2020 1 10/8/2020 1 10/29/2020 1 11/1/2020 1 11/13/2020 1 11/15/2020 1 12/1/2020 1 1/12/2021 1 1/12/2021 1	103387 103394 103395 103395 103412 103458 103415 103417 103418 103459	NRMA Insurance Bendigo Bank Australian Tax Office Australian Tax Office Wizdom Wealth Pty Ltd Bendigo Bank John Cook John Cook	\$605.37 \$1.60 \$3,292.00 \$1,711.00 \$200.00 \$0.80	\$605.37 \$1.60 \$3,292.00 \$1,711.00 \$220.00	\$0.00 \$0.00 \$0.00 \$0.00	EX EX BASEx		Insurance Life - Kody Bank Charges	
10/1/2020 1 10/8/2020 1 10/8/2020 1 10/8/2020 1 11/1/2020 1 11/11/2020 1 11/13/2020 1 11/15/2020 1 1/12/2021 1 1/12/2021 1	103394 103395 103395 103412 103458 103415 103417 103418 103459	Bendigo Bank Australian Tax Office Australian Tax Office Wizdom Wealth Pty Ltd Bendigo Bank John Cook John Cook	\$1.60 \$3,292.00 \$1,711.00 \$200.00 \$0.80	\$1.60 \$3,292.00 \$1,711.00 \$220.00	\$0.00 \$0.00 \$0.00	EX BASEx		Bank Charges	
10/8/2020 1 10/8/2020 1 10/29/2020 1 11/1/2020 1 11/11/2020 1 11/13/2020 1 11/15/2020 1 12/1/2020 1 1/12/2021 1	103395 103395 103412 103458 103415 103417 103418 103459	Australian Tax Office Australian Tax Office Wizdom Wealth Pty Ltd Bendigo Bank John Cook John Cook	\$3,292.00 \$1,711.00 \$200.00 \$0.80	\$3,292.00 \$1,711.00 \$220.00	\$0.00 \$0.00	BASEx			
10/8/2020 1 10/29/2020 1 11/1/2020 1 11/11/2020 1 11/13/2020 1 11/15/2020 1 12/1/2020 1 1/12/2021 1	103395 103412 103458 103415 103417 103418 103459	Australian Tax Office Wizdom Wealth Pty Ltd Bendigo Bank John Cook John Cook	\$1,711.00 \$200.00 \$0.80	\$1,711.00 \$220.00	\$0.00				
10/29/2020 1 11/1/2020 1 11/11/2020 1 11/13/2020 1 11/15/2020 1 12/1/2020 1 1/12/2021 1 1/12/2021 1	103412 103458 103415 103417 103418 103459	Wizdom Wealth Pty Ltd Bendigo Bank John Cook John Cook	\$200.00 \$0.80	\$220.00				GST Paid	
11/1/2020 1 11/11/2020 1 11/13/2020 1 11/15/2020 1 12/1/2020 1 1/12/2021 1 1/12/2021 1	103458 103415 103417 103418 103459	Bendigo Bank John Cook John Cook	\$0.80					PAYG Income Tax (Instalment) Paid	
11/11/2020 1 11/13/2020 1 11/15/2020 1 12/1/2020 1 1/12/2021 1 1/12/2021 1	103415 103417 103418 103459	John Cook John Cook			\$20.00			Accountancy Fees	
11/13/2020 1 11/15/2020 1 12/1/2020 1 1/12/2021 1 1/12/2021 1	103417 103418 103459	John Cook	\$25,000.00		\$0.00			Bank Charges	
11/15/2020 1 12/1/2020 1 1/12/2021 1 1/12/2021 1	103418 103459			\$25,000.00		BASEX		John Withdrawals	
12/1/2020 1 1/12/2021 1 1/12/2021 1	103459		\$25,000.00	\$25,000.00		BASEX		John Withdrawals	
1/12/2021 1 1/12/2021 1		John Cook Bendigo Bank	\$25,000.00 \$1.20	\$25,000.00 \$1.20	\$0.00	BASEx		John Withdrawals Bank Charges	
1/12/2021			\$1.20	\$1.20	\$1.81			Brokerage Brokerage	
		CommSec	\$9,999.00	\$9,999.00		BASEx		QAN shares	
2/1/2021		Australian Tax Office	\$9,999.00	\$3,557.00	30.00	BASEX		GST Paid	
		Australian Tax Office	\$0.00	\$3,337.00		BASEX		PAYG Income Tax (Instalment) Paid	
		CommSec	\$32.68	\$35.95	\$3.27			Brokerage	
		CommSec	\$29,955.60	\$29,955.60		BASEx		Westpac Shares Held With CHESS	
		Bendigo Bank	\$1.20	\$1.20	\$0.00			Bank Charges	
		CommSec	\$10,283.78	\$10,283.78		BASEx		AGL shares	
		CommSec	\$27.23	\$29.95	\$2.72			Brokerage	
		Superhelp Australia Pty Itd	\$898.18	\$988.00	\$89.82			Accountancy Fees	
		CommSec	\$18.14	\$19.95	\$1.81			Brokerage	
	103610	CommSec	\$4,999.99	\$4,999.99		BASEx		HZR Shares	
	103502	Bendigo Bank	\$0.40	\$0.40	\$0.00	EX		Bank Charges	
		Bendigo Bank	\$0.40	\$0.40	\$0.00	EX		Bank Charges	
4/6/2021	103611	CommSec	\$18.14	\$19.95	\$1.81	GST		Brokerage	
4/6/2021	103611	CommSec	\$27.23	\$29.95	\$2.72	GST		Brokerage	
4/6/2021	103611	CommSec	\$14,992.32	\$14,992.32	\$0.00	BASEx		FMG Shares	
4/6/2021	103611	CommSec	\$1,999.78	\$1,999.78	\$0.00	BASEx		HZR Shares	
4/9/2021	103612	CommSec	\$18.14	\$19.95	\$1.81	GST		Brokerage	
		CommSec	-\$6,131.66	-\$6,131.66		BASEx		HZR Shares	
		CommSec	\$27.23	\$29.95	\$2.72			Brokerage	
		CommSec	-\$10,948.40	-\$10,948.40		BASEx		QAN shares	
		Bendigo Bank	\$0.40	\$0.40	\$0.00			Bank Charges	
		Australian Tax Office	\$6,547.00	\$6,547.00		BASEx		GST Paid	
		Australian Tax Office	\$1,956.00	\$1,956.00		BASEx		PAYG Income Tax (Instalment) Paid	
		CommSec	\$27.23	\$29.95	\$2.72			Brokerage	
		CommSec	-\$15,801.92	-\$15,801.92		BASEx		FMG Shares	
		Bendigo Bank	\$0.40	\$0.40	\$0.00			Bank Charges	
		Australian Tax Office	\$238.54	\$238.54		BASEx		PAYG Income Tax (Instalment) Paid	
		CommSec	\$20,020.00	\$20,020.00		BASEx		ABB shares	
		CommSec	\$12,936.24	\$12,936.24		BASEx		AGL shares	
-, -, -		CommSec	\$54.45	\$59.90	\$5.45			Brokerage	
		CommSec	\$45.36 \$5,175.00	\$49.90 \$5,175.00	\$4.54			Brokerage HZR Shares	
		CommSec		\$5,175.00		BASEX		PH2 shares	
		CommSec				BASEx			
		CommSec CommSec	\$18.14 -\$5,400.00	\$19.95 -\$5,400.00	\$1.81	BASEx		Brokerage HZR Shares	
		CommSec	\$66.75	\$73.43	\$6.68			Brokerage	
		CommSec	\$21,580.00	\$21,580.00		BASEx		KGN shares	
		CommSec	\$36,240.00	\$36,240.00		BASEX		NDQ shares	
		Sold On Service Pty Ltd	\$2,000.00	\$2,000.00		BASEX		Kody Employer Contributions SOS	
		CommSec	\$85.23	\$93.75	\$8.52			Brokerage	
		CommSec	-\$31,323.60			BASEx		CBA shares	
		CommSec	\$8,200.00	\$8,200.00		BASEx		PH2 shares	
		CommSec		-\$30,176.67		BASEx		Westpac Shares Held With CHESS	
.,,				\$206,257.75	\$408.23				

3				Classification	AccountNumber		NetAmount (			e CreditAmount s
	WC	103412	29-Oct-20	Expense		Accountancy Fees	\$200.00	\$220.00		
3	PR	102672	11-Dec-20			Hire Income			GST	\$38,311.28
3	WC	103458	01-Nov-20	Expense		Bank Charges	\$0.80	\$0.80	EX	
3	WC	103387	20-Sep-20	Expense	67012	Insurance Life - Kody	\$605.37	\$605.37	EX	
3	PR	107109	18-Dec-20		41501	Dividend Received			BASEx	\$278.69
3	PR	107105	21-Jun-21		41408	Kody Employer			BASEx	\$134.72
3	WC	103611	06-Apr-21	Asset	11320	HZR Shares	\$1,999.78	\$1,999.78	BASEx	
3	PR	102674	10-Dec-20		41000	Hire Income			GST	\$345.00
3	PR	102687	05-Mar-21		41000	Hire Income			GST	\$37,478.43
3	WC	103610	17-Mar-21	Expense	67020	Brokerage	\$18.14	\$19.95	GST	
	WC	103463	01-Feb-21			PAYG Income Tax	\$0.00	\$391.00		
	WC	103619	30-Jun-21			CBA shares	-\$31,323.60	-\$31,323.60		
	WC	103503	10-May-21			GST Paid	\$6,547.00	\$6,547.00		
	WC	103611	06-Apr-21			Brokerage	\$18.14	\$19.95		
	WC	103606	12-Jan-21	Expense		Brokerage	\$18.14	\$19.95		
	PR	102687	05-Mar-21			Hire Income			GST	\$37,478.43
	PR	102673	10-Nov-20			Hire Income			GST	\$345.00
	WC	103516	01-Jun-21			Bank Charges	\$0.40	\$0.40		
3	WC	103607	19-Feb-21	Expense	67020	Brokerage	\$32.68	\$35.95	GST	
3	WC	103608	10-Mar-21	Expense	67020	Brokerage	\$27.23	\$29.95		
3	WC	103611	06-Apr-21	Expense	67020	Brokerage	\$27.23	\$29.95	GST	
3	PR	102704	11-Jan-21		41000	Hire Income			GST	\$345.00
3	WC	103530	03-Jun-21	Liability	21415	PAYG Income Tax	\$238.54	\$238.54	BASEx	
	WC	103474	01-Mar-21			Bank Charges	\$1.20	\$1.20		
	PR	107108	10-Dec-20	Expense		Dividend Received	ψ1.E0	Ψ1.20	BASEx	\$314.10
	WC	103614		Evnence		Brokerage	\$27.23	\$29.95		Ç314.1U
			28-May-21					\$29.95		
	WC	103395	08-Oct-20			PAYG Income Tax	\$1,711.00	. ,	_	
	WC	103613	12-Apr-21			Brokerage	\$27.23	\$29.95		
	WC	103618	18-Jun-21	Asset		NDQ shares	\$36,240.00	\$36,240.00		
	PR	102676	10-Aug-20			Hire Income			GST	\$345.00
3	WC	103375	10-Aug-20	Equity	66552	ASIC Fees, Filing Fees	\$55.00	\$55.00	EX	
3	PR	102706	10-Feb-21		41000	Hire Income			GST	\$345.00
	PR	107103	18-May-21		41408	Kody Employer			BASEx	\$387.01
	WC	103463	01-Feb-21	Liability		GST Paid	\$0.00	\$3,557.00		
	PR	107100	10-May-21			Hire Income	7	4-,	GST	\$345.00
	PR	107014	30-Apr-21			Hire Income			GST	\$37,894.86
	PR	102596	10-Jul-20			Hire Income			GST	\$345.00
	PR	102620	25-Sep-20			Hire Income			GST	\$38,271.81
	PR	107111	25-Jun-21			Dividend Received			BASEx	\$1,259.18
	PR	102614	10-Aug-20			Interest			EX	\$1,533.67
3	WC	103612	09-Apr-21	Asset	11320	HZR Shares	-\$6,131.66	-\$6,131.66		
3	WC	103475	15-Mar-21	Expense	60010	Accountancy Fees	\$898.18	\$988.00	GST	
3	PR	107013	12-Apr-21		41000	Hire Income			GST	\$345.00
3	WC	103615	10-Jun-21	Asset	11314	AGL shares	\$12,936.24	\$12,936.24		
	WC	103417	13-Nov-20			John Withdrawals	\$25,000.00	\$25,000.00		
	WC	103615	10-Jun-21			ABB shares	\$20,020.00	\$20,020.00		
	WC	103608	10-Mar-21			AGL shares	\$10,283.78	\$10,283.78		
	WC	103386	16-Sep-20			Accountancy Fees	\$2,000.00	\$2,200.00		
	WC	103381	01-Sep-20	Liability		PAYG Income Tax	\$4,013.60	\$4,013.60		
	PR	107104	09-Jun-21			Kody Employer			BASEx	\$322.36
3	PR	102619	12-Oct-20		41000	Hire Income			GST	\$345.00
3	PR	107016	06-May-21		41408	Kody Employer			BASEx	\$112.16
3	WC	103618	18-Jun-21	Asset	11315	KGN shares	\$21,580.00	\$21,580.00	BASEx	
3	PR	102687	05-Mar-21		41000	Hire Income			GST	\$37,478.43
	PR	102686	19-Feb-21			Hire Income			GST	\$6,490.00
	WC	103615	10-Jun-21	Evnence		Brokerage	\$54.45	\$59.90		φο, ισοίου
	PR	107026	22-Jun-21	Expense		Kody Employer	Ş54.45	Ç33.30	BASEx	\$17,000.00
				F			¢1.60	ć1.C0		\$17,000.00
	WC	103394	01-Oct-20			Bank Charges	\$1.60	\$1.60		
	WC	103611	06-Apr-21			FMG Shares	\$14,992.32	\$14,992.32		400 000 00
	PR	102694	30-Mar-21			Kody Employer			BASEx	\$28,000.00
	WC	103618	18-Jun-21			Brokerage	\$66.75	\$73.43		
	PR	107014	30-Apr-21			Hire Income			GST	\$37,894.86
	PR	102694	30-Mar-21		41401	Alex Employer			BASEx	\$28,000.00
	PR	102672	11-Dec-20		41000	Hire Income			GST	\$38,311.28
3	WC	103418	15-Nov-20			John Withdrawals	\$25,000.00	\$25,000.00		
3	WC	103337	06-Jul-20			PAYG Income Tax	\$3,861.00	\$3,861.00		
3 3										
3 3 3		103661	21-Anr-21		12210	Buildings At Cost		\$1,100 00		
3 3 3 3	VP	103661 103502	21-Apr-21 01-Apr-21			Buildings At Cost Bank Charges	\$1,000.00	\$1,100.00 \$0.40		
3 3 3 3 3	VP WC	103502	01-Apr-21	Expense	62000	Bank Charges		\$1,100.00 \$0.40	EX	\$27 901 96
3 3 3 3 3 3	VP WC PR	103502 107014	01-Apr-21 30-Apr-21	Expense	62000 41000	Bank Charges Hire Income	\$1,000.00 \$0.40	\$0.40	EX GST	\$37,894.86
3 3 3 3 3 3	VP WC PR WC	103502 107014 103612	01-Apr-21 30-Apr-21 09-Apr-21	Expense Expense	62000 41000 67020	Bank Charges Hire Income Brokerage	\$1,000.00 \$0.40 \$18.14	\$0.40 \$19.95	GST GST	\$37,894.86
3 3 3 3 3 3 3	VP WC PR WC WC	103502 107014 103612 103617	01-Apr-21 30-Apr-21 09-Apr-21 16-Jun-21	Expense Expense	62000 41000 67020 67020	Bank Charges Hire Income Brokerage Brokerage	\$1,000.00 \$0.40 \$18.14 \$18.14	\$0.40 \$19.95 \$19.95	GST GST GST	\$37,894.86
3 3 3 3 3 3 3 3	VP WC PR WC WC	103502 107014 103612 103617 103606	01-Apr-21 30-Apr-21 09-Apr-21 16-Jun-21 12-Jan-21	Expense Expense Expense Asset	62000 41000 67020 67020 11319	Bank Charges Hire Income Brokerage Brokerage QAN shares	\$1,000.00 \$0.40 \$18.14 \$18.14 \$9,999.00	\$0.40 \$19.95 \$19.95 \$9,999.00	GST GST GST BASEx	\$37,894.86
3 3 3 3 3 3 3 3 3	VP WC PR WC WC WC	103502 107014 103612 103617 103606 103619	01-Apr-21 30-Apr-21 09-Apr-21 16-Jun-21 12-Jan-21 30-Jun-21	Expense Expense Expense Asset Expense	62000 41000 67020 67020 11319 67020	Bank Charges Hire Income Brokerage Brokerage QAN shares Brokerage	\$1,000.00 \$0.40 \$18.14 \$18.14 \$9,999.00 \$85.23	\$0.40 \$19.95 \$19.95 \$9,999.00 \$93.75	GST GST GST BASEX GST	\$37,894.86
3 3 3 3 3 3 3 3 3 3	VP WC PR WC WC WC WC WC	103502 107014 103612 103617 103606 103619 103614	01-Apr-21 30-Apr-21 09-Apr-21 16-Jun-21 12-Jan-21 30-Jun-21 28-May-21	Expense Expense Expense Asset Expense Asset	62000 41000 67020 67020 11319 67020 11321	Bank Charges Hire Income Brokerage Brokerage QAN shares Brokerage FMG Shares	\$1,000.00 \$0.40 \$18.14 \$18.14 \$9,999.00 \$85.23 -\$15,801.92	\$0.40 \$19.95 \$19.95 \$9,999.00 \$93.75 -\$15,801.92	GST GST GST BASEX GST BASEX	\$37,894.86
3 3 3 3 3 3 3 3 3 3	VP WC PR WC WC WC	103502 107014 103612 103617 103606 103619	01-Apr-21 30-Apr-21 09-Apr-21 16-Jun-21 12-Jan-21 30-Jun-21	Expense Expense Expense Asset Expense Asset	62000 41000 67020 67020 11319 67020 11321	Bank Charges Hire Income Brokerage Brokerage QAN shares Brokerage	\$1,000.00 \$0.40 \$18.14 \$18.14 \$9,999.00 \$85.23	\$0.40 \$19.95 \$19.95 \$9,999.00 \$93.75	GST GST GST BASEX GST BASEX	\$37,894.86
3 3 3 3 3 3 3 3 3 3 3	VP WC PR WC WC WC WC WC	103502 107014 103612 103617 103606 103619 103614	01-Apr-21 30-Apr-21 09-Apr-21 16-Jun-21 12-Jan-21 30-Jun-21 28-May-21	Expense Expense Asset Expense Asset Liability	62000 41000 67020 67020 11319 67020 11321 21415	Bank Charges Hire Income Brokerage Brokerage QAN shares Brokerage FMG Shares	\$1,000.00 \$0.40 \$18.14 \$18.14 \$9,999.00 \$85.23 -\$15,801.92	\$0.40 \$19.95 \$19.95 \$9,999.00 \$93.75 -\$15,801.92	GST GST GST BASEX GST BASEX BASEX	\$37,894.86
3 3 3 3 3 3 3 3 3 3 3 3	VP WC PR WC WC WC WC WC WC WC	103502 107014 103612 103617 103606 103619 103614 103503	01-Apr-21 30-Apr-21 09-Apr-21 16-Jun-21 12-Jan-21 30-Jun-21 28-May-21 10-May-21	Expense Expense Expense Asset Expense Asset Liability Expense	62000 41000 67020 67020 11319 67020 11321 21415 60010	Bank Charges Hire Income Brokerage Brokerage QAN shares Brokerage FMG Shares PAYG Income Tax	\$1,000.00 \$0.40 \$18.14 \$18.14 \$9,999.00 \$85.23 \$-15,801.92 \$1,956.00	\$0.40 \$19.95 \$19.95 \$9,999.00 \$93.75 -\$15,801.92 \$1,956.00	GST GST GST BASEX GST BASEX BASEX	\$37,894.86
3 3 3 3 3 3 3 3 3 3 3 3 3 3 3 3 3 3 3	VP WC PR WC WC WC WC WC WC WC PR	103502 107014 103612 103617 103606 103619 103614 103503 103383 102621	01-Apr-21 30-Apr-21 09-Apr-21 16-Jun-21 12-Jan-21 30-Jun-21 28-May-21 10-May-21 08-Sep-20 03-Jul-20	Expense  Expense Expense Asset Expense Asset Liability Expense	62000 41000 67020 67020 11319 67020 11321 21415 60010 41501	Bank Charges Hire Income Brokerage Brokerage QAN shares Brokerage FMG Shares PAYG Income Tax Accountancy Fees Dividend Received	\$1,000.00 \$0.40 \$18.14 \$18.14 \$9,999.00 \$85.23 -\$15,801.92 \$1,956.00 \$500.00	\$0.40 \$19.95 \$19.95 \$9,999.00 \$93.75 -\$15,801.92 \$1,956.00 \$550.00	EX GST GST GST BASEX GST BASEX GST BASEX GST BASEX BASEX BASEX	
3 3 3 3 3 3 3 3 3 3 3 3 3 3 3 3 3 3 3	VP WC PR WC	103502 107014 103612 103617 103606 103619 103503 103383 102621 103610	01-Apr-21 30-Apr-21 09-Apr-21 16-Jun-21 12-Jan-21 30-Jun-21 10-May-21 08-Sep-20 03-Jul-20 17-Mar-21	Expense Expense Expense Asset Expense Asset Liability Expense Asset	62000 41000 67020 67020 11319 67020 11321 21415 60010 41501	Bank Charges Hire Income Brokerage Brokerage QAN shares Brokerage FMG Shares PAYG Income Tax Accountancy Fees Dividend Received HZR Shares	\$1,000.00 \$0.40 \$18.14 \$18.14 \$9,999.00 \$85.23 -\$15,801.92 \$1,956.00 \$500.00	\$0.40 \$19.95 \$19.95 \$9,999.00 \$93.75 -\$15,801.92 \$1,956.00 \$550.00	EX GST GST GST BASEX GST BASEX GST BASEX GST BASEX BASEX BASEX BASEX	
3 3 3 3 3 3 3 3 3 3 3 3 3 3 3 3 3 3 3	VP WC PR WC	103502 107014 103612 103617 103606 103619 103614 103503 103383 102621 103610 103613	01-Apr-21 30-Apr-21 09-Apr-21 16-Jun-21 12-Jan-21 30-Jun-21 28-May-21 10-May-21 08-Sep-20 03-Jul-20 17-Mar-21 12-Apr-21	Expense  Expense Expense Asset Expense Asset Liability Expense  Asset Asset Asset	62000 41000 67020 67020 11319 67020 11321 21415 60010 41501 11320 11319	Bank Charges Hire Income Brokerage Brokerage QAN shares Brokerage FMG Shares PAYG Income Tax Accountancy Fees Dividend Received HZR Shares QAN shares	\$1,000.00 \$0.40 \$18.14 \$18.14 \$9,999.00 \$85.23 -\$15,801.92 \$1,956.00 \$500.00	\$0.40 \$19.95 \$19.95 \$9,999.00 \$93.75 -\$15,801.92 \$1,956.00 \$550.00	EX GST GST GST BASEX GST BASEX BASEX BASEX BASEX BASEX BASEX BASEX BASEX	\$314.10
3 3 3 3 3 3 3 3 3 3 3 3 3 3 3 3 3 3 3	VP WC PR WC PR	103502 107014 103612 103617 103606 103619 103614 103503 103383 102621 103610 103613 107137	01-Apr-21 30-Apr-21 09-Apr-21 16-Jun-21 12-Jan-21 30-Jun-21 28-May-21 10-May-21 08-Sep-20 03-Jul-20 17-Mar-21 12-Apr-21 01-Apr-21	Expense  Expense Expense Asset Expense Asset Liability Expense  Asset Asset Asset	62000 41000 67020 67020 11319 67020 11321 21415 60010 41501 11320 11319 43100	Bank Charges Hire Income Brokerage Brokerage QAN shares Brokerage FMG Shares PAYG Income Tax Accountancy Fees Dividend Received HZR Shares QAN shares Interest	\$1,000.00 \$0.40 \$18.14 \$18.14 \$9,999.00 \$85.23 \$15,801.92 \$1,956.00 \$500.00	\$0.40 \$19.95 \$19.95 \$9,999.00 \$93.75 -\$15,801.92 \$1,956.00 \$550.00 \$4,999.99 -\$10,948.40	EX GST GST GST BASEX GST BASEX BASEX BASEX BASEX BASEX EX BASEX BASEX BASEX BASEX BASEX BASEX	
3 3 3 3 3 3 3 3 3 3 3 3 3 3 3 3 3 3 3	VP WC PR WC	103502 107014 103612 103617 103606 103619 103614 103503 103383 102621 103610 103613 107137	01-Apr-21 30-Apr-21 09-Apr-21 16-Jun-21 12-Jan-21 30-Jun-21 10-May-21 10-May-21 03-Jul-20 17-Mar-21 12-Apr-21 11-Jun-21	Expense  Expense Expense Asset Expense Asset Liability Expense Asset Asset Asset	62000 41000 67020 67020 11319 67020 11321 21415 60010 41501 11320 11319 43100	Bank Charges Hire Income Brokerage Brokerage QAN shares Brokerage FMG Shares PAYG Income Tax Accountancy Fees Dividend Received HZR Shares QAN shares Interest PH2 shares	\$1,000.00 \$0.40 \$18.14 \$18.14 \$9,999.00 \$85.23 -\$15,801.92 \$1,956.00 \$500.00 \$4,999.99 -\$10,948.40	\$0.40 \$19.95 \$19.95 \$9,999.00 \$93.75 -\$15,801.92 \$1,956.00 \$550.00 \$4,999.99 -\$10,948.40	EX GST GST GST BASEX GST BASEX BASEX BASEX BASEX EX BASEX EX	\$314.10
3 3 3 3 3 3 3 3 3 3 3 3 3 3 3 3 3 3 3	VP WC PR WC	103502 107014 103612 103617 103606 103619 103614 103503 103383 102621 103610 103613 107137 103616 103459	01-Apr-21 30-Apr-21 109-Apr-21 16-Jun-21 12-Jan-21 30-Jun-21 10-May-21 08-Sep-20 03-Jul-20 17-Mar-21 12-Apr-21 01-Apr-21 01-Dec-20	Expense  Expense Expense Asset Expense Asset Liability Expense Asset Asset Asset Asset	62000 41000 67020 67020 11319 67020 11321 21415 60010 41501 11320 11319 43100 11317 62000	Bank Charges Hire Income Brokerage Brokerage QAN shares Brokerage FMG Shares PAYG Income Tax Accountancy Fees Dividend Received HZR Shares QAN shares Interest PH2 shares Bank Charges	\$1,000.00 \$0.40 \$18.14 \$18.14 \$9,999.00 \$85.23 \$15,801.92 \$1,956.00 \$500.00	\$0.40 \$19.95 \$19.95 \$9,999.00 \$93.75 -\$15,801.92 \$1,956.00 \$550.00 \$4,999.99 -\$10,948.40	EX GST GST GST BASEX GST BASEX BASEX BASEX BASEX BASEX EX BASEX BASEX BASEX EX BASEX EX	\$314.10
3 3 3 3 3 3 3 3 3 3 3 3 3 3 3 3 3 3 3	VP WC PR WC	103502 107014 103612 103617 103606 103619 103614 103503 103383 102621 103610 103613 107137 103616 103459	01-Apr-21 30-Apr-21 109-Apr-21 16-Jun-21 12-Jan-21 28-May-21 10-May-21 08-Sep-20 03-Jul-20 17-Mar-21 12-Apr-21 01-Apr-21 11-Jun-21 01-Dec-20	Expense  Expense Expense Asset Expense Asset Liability Expense  Asset Asset Asset Expense	62000 41000 67020 67020 11319 67020 11321 21415 60010 41501 11320 11319 43100 11317 62000	Bank Charges Hire Income Brokerage Brokerage QAN shares Brokerage FMG Shares PAYG Income Tax Accountancy Fees Dividend Received HZR Shares QAN shares Interest PH2 shares Bank Charges Hire Income	\$1,000.00 \$0.40 \$18.14 \$18.14 \$9,999.00 \$85.23 \$1,956.00 \$500.00 \$4,999.99 \$11,500.00 \$11,500.00	\$0.40 \$19.95 \$19.95 \$9,999.00 \$93.75 \$15,801.92 \$1,956.00 \$550.00 \$4,999.99 -\$10,948.40 \$11,500.00 \$1.20	EX GST GST GST BASEX GST BASEX BASEX EX BASEX EX BASEX EX BASEX EX BASEX EX GST	\$314.10
3 3 3 3 3 3 3 3 3 3 3 3 3 3 3 3 3 3 3	VP WC PR WC	103502 107014 103612 103617 103606 103619 103614 103503 103383 102621 103610 103613 107137 103616 103459 107101	01-Apr-21 30-Apr-21 09-Apr-21 16-Jun-21 12-Jan-21 30-Jun-21 28-May-21 08-Sep-20 03-Jul-20 17-Mar-21 12-Apr-21 01-Apr-21 11-Jun-21 01-Dec-20 10-Jun-21	Expense  Expense Expense Asset Expense Asset Liability Expense  Asset Asset Asset Asset Asset Expense	62000 41000 67020 67020 11319 67020 11321 21415 60010 41501 11320 11319 43100 41000 41000	Bank Charges Hire Income Brokerage Brokerage QAN shares Brokerage PAYG Income Tax Accountancy Fees Dividend Received HZR Shares QAN shares Interest PH2 shares Bank Charges Hire Income HZR Shares	\$1,000.00 \$0.40 \$18.14 \$18.14 \$9,999.00 \$85.23 \$1,956.00 \$500.00 \$4,999.99 -\$10,948.40 \$11,500.00 \$1.20	\$0.40 \$19.95 \$19.95 \$9,999.00 \$93.75 -\$15,801.92 \$1,956.00 \$550.00 \$4,999.99 -\$10,948.40 \$11,500.00 \$1.20	EX GST GST GST BASEX GST BASEX BASEX EX BASEX EX BASEX EX BASEX EX BASEX EX BASEX	\$314.10
3 3 3 3 3 3 3 3 3 3 3 3 3 3 3 3 3 3 3	VP WC PR WC	103502 107014 103612 103617 103606 103619 103614 103503 103383 102621 103610 103613 107137 103616 103459	01-Apr-21 30-Apr-21 109-Apr-21 16-Jun-21 12-Jan-21 28-May-21 10-May-21 08-Sep-20 03-Jul-20 17-Mar-21 12-Apr-21 01-Apr-21 11-Jun-21 01-Dec-20	Expense  Expense Expense Asset Expense Asset Liability Expense  Asset Asset Asset Asset Asset Expense	62000 41000 67020 67020 11319 67020 11321 21415 60010 41501 11320 11319 43100 41000 41000	Bank Charges Hire Income Brokerage Brokerage QAN shares Brokerage FMG Shares PAYG Income Tax Accountancy Fees Dividend Received HZR Shares QAN shares Interest PH2 shares Bank Charges Hire Income	\$1,000.00 \$0.40 \$18.14 \$18.14 \$9,999.00 \$85.23 \$1,956.00 \$500.00 \$4,999.99 \$11,500.00 \$11,500.00	\$0.40 \$19.95 \$19.95 \$9,999.00 \$93.75 \$15,801.92 \$1,956.00 \$550.00 \$4,999.99 -\$10,948.40 \$11,500.00 \$1.20	EX GST GST GST BASEX GST BASEX BASEX EX BASEX EX BASEX EX BASEX EX BASEX EX BASEX	\$314.10
3 3 3 3 3 3 3 3 3 3 3 3 3 3 3 3 3 3 3	VP WC PR WC	103502 107014 103612 103617 103606 103619 103614 103503 103383 102621 103610 103613 107137 103616 103459 107101	01-Apr-21 30-Apr-21 09-Apr-21 16-Jun-21 12-Jan-21 30-Jun-21 28-May-21 08-Sep-20 03-Jul-20 17-Mar-21 12-Apr-21 01-Apr-21 11-Jun-21 01-Dec-20 10-Jun-21	Expense  Expense Expense Asset Expense Asset Liability Expense Asset Asset Asset Asset Expense Asset	62000 41000 67020 67020 11319 67020 11321 21415 60010 41501 11320 11319 43100 41000 41000 11320 62000	Bank Charges Hire Income Brokerage Brokerage QAN shares Brokerage PAYG Income Tax Accountancy Fees Dividend Received HZR Shares QAN shares Interest PH2 shares Bank Charges Hire Income HZR Shares	\$1,000.00 \$0.40 \$18.14 \$18.14 \$9,999.00 \$85.23 \$1,956.00 \$500.00 \$4,999.99 -\$10,948.40 \$11,500.00 \$1.20	\$0.40 \$19.95 \$19.95 \$9,999.00 \$93.75 -\$15,801.92 \$1,956.00 \$550.00 \$4,999.99 -\$10,948.40 \$11,500.00 \$1.20	EX GST GST GST BASEX GST BASEX BASEX EX BASEX EX BASEX EX BASEX EX BASEX EX BASEX	\$314.10
3 3 3 3 3 3 3 3 3 3 3 3 3 3 3 3 3 3 3	VP WC PR WC	103502 107014 103612 103617 103606 103619 103614 103503 103383 102621 103610 103613 107137 103616 103459 107101 103616 103451 102622	01-Apr-21 30-Apr-21 109-Apr-21 16-Jun-21 12-Jan-21 30-Jun-21 10-May-21 08-Sep-20 03-Jul-20 17-Mar-21 12-Apr-21 01-Apr-21 01-Dec-20 10-Jun-21 11-Jun-21 11-Jun-21 101-Dec-20	Expense  Expense Expense Asset Expense Asset Liability Expense  Asset Asset Asset Asset Asset Expense	62000 41000 67020 67020 11319 67020 11319 21415 60010 41501 11320 11319 43100 11317 62000 41000 11320 62000	Bank Charges Hire Income Brokerage Brokerage QAN shares Brokerage FMG Shares PAYG Income Tax Accountancy Fees Dividend Received HZR Shares QAN shares Interest PH2 shares Bank Charges Hire Income HZR Shares Bank Charges Dividend Received	\$1,000.00 \$0.40 \$18.14 \$18.14 \$9,999.00 \$85.23 -\$15,801.92 \$1,956.00 \$500.00 \$4,999.99 -\$10,948.40 \$11,500.00 \$1.20	\$0.40 \$19.95 \$19.95 \$9,999.00 \$93.75 -\$15,801.92 \$1,956.00 \$4,999.99 -\$10,948.40 \$11,500.00 \$1.20 \$5,175.00	EX GST GST GST BASEX GST BASEX BASEX BASEX BASEX BASEX EX BASEX BASEX EX BASEX	\$314.10 \$0.21 \$345.00
3 3 3 3 3 3 3 3 3 3 3 3 3 3 3 3 3 3 3	VP WC PR WC PR WC WC WC WC WC WC PR	103502 107014 103612 103617 103606 103619 103614 103503 10383 102621 103610 103613 107137 103616 103459 107101 103616 103511 103616 103459	01-Apr-21 30-Apr-21 109-Apr-21 16-Jun-21 12-Jan-21 28-May-21 08-Sep-20 03-Jul-20 17-Mar-21 12-Apr-21 11-Jun-21 01-Dec-20 10-Jun-21 11-Jun-21 01-Apr-21 30-Sep-20 20-Sep-20	Expense  Expense Expense Asset Expense Asset Liability Expense  Asset Asset Asset Expense  Asset Expense  Expense	62000 41000 67020 67020 11319 67020 11321 21415 60010 41501 11320 11319 43100 41000 41000 41501 62000 41501 67011	Bank Charges Hire Income Brokerage Brokerage QAN shares Brokerage FMG Shares PAYG Income Tax Accountancy Fees Dividend Received HZR Shares QAN shares Interest PH2 shares Bank Charges Hire Income HZR Shares Bank Charges Bank Charges Dividend Received Insurance Life - Alex	\$1,000.00 \$0.40 \$18.14 \$18.14 \$9,999.00 \$85.23 \$1,956.00 \$500.00 \$4,999.99 \$11,500.00 \$1.20 \$5,175.00 \$0.40	\$0.40 \$19.95 \$19.95 \$9,999.00 \$93.75 \$15,801.92 \$1,956.00 \$550.00 \$4,999.99 \$10,948.40 \$11,500.00 \$1.20 \$5,175.00 \$0.40	EX GST GST GST BASEX GST BASEX BASEX BASEX BASEX EX BASEX BASEX BASEX EX	\$314.10 \$0.21 \$345.00
3 3 3 3 3 3 3 3 3 3 3 3 3 3 3 3 3 3 3	VP WC PR WC	103502 107014 103612 103617 103606 103619 103614 103503 103383 102621 103610 103613 107137 103616 103459 107101 103616 103451 102622	01-Apr-21 30-Apr-21 109-Apr-21 16-Jun-21 12-Jan-21 30-Jun-21 10-May-21 08-Sep-20 03-Jul-20 17-Mar-21 12-Apr-21 01-Apr-21 01-Dec-20 10-Jun-21 11-Jun-21 11-Jun-21 101-Dec-20	Expense  Expense Expense Asset Expense Asset Liability Expense  Asset Asset Expense  Asset Expense  Expense  Expense	62000 41000 67020 67020 11319 67020 11321 21415 60010 41501 11320 11317 62000 41000 11320 62000 41501 12317	Bank Charges Hire Income Brokerage Brokerage QAN shares Brokerage FMG Shares PAYG Income Tax Accountancy Fees Dividend Received HZR Shares QAN shares Interest PH2 shares Bank Charges Hire Income HZR Shares Bank Charges Dividend Received	\$1,000.00 \$0.40 \$18.14 \$18.14 \$9,999.00 \$85.23 -\$15,801.92 \$1,956.00 \$500.00 \$4,999.99 -\$10,948.40 \$11,500.00 \$1.20	\$0.40 \$19.95 \$19.95 \$9,999.00 \$93.75 -\$15,801.92 \$1,956.00 \$4,999.99 -\$10,948.40 \$11,500.00 \$1.20 \$5,175.00	EX GST GST GST BASEX GST BASEX GST BASEX BASEX EX BASEX BASEX EX BASEX	\$314.10 \$0.21 \$345.00

3	PR	102620	25-Sep-20		41000	Hire Income			GST	\$38,271.81	?
3	PR	107110	30-Mar-21		41501	Dividend Received			BASEx	\$472.50	?
3	WC	103619	30-Jun-21	Asset	11312	Westpac Shares Held	-\$30,176.67	-\$30,176.67	BASEx		?
3	WC	103616	11-Jun-21	Expense	67020	Brokerage	\$45.36	\$49.90	GST		?
3	WC	103607	19-Feb-21	Asset	11312	Westpac Shares Held	\$29,955.60	\$29,955.60	BASEx		?
3	WC	103617	16-Jun-21	Asset	11320	HZR Shares	-\$5,400.00	-\$5,400.00	BASEx		?
3	WC	103395	08-Oct-20	Liability	21300	GST Paid	\$3,292.00	\$3,292.00	BASEx		?
3	PR	102705	10-Mar-21		41000	Hire Income			GST	\$345.00	?
3	WC	103538	27-Jun-21	Expense	41407	Kody Employer	\$2,000.00	\$2,000.00	BASEx		?
3	WC	103393	01-Sep-20	Expense	62000	Bank Charges	\$2.15	\$2.15	EX		?
3	WC	103392	01-Aug-20	Expense	62000	Bank Charges	\$0.40	\$0.40	EX		?
3	WC	103619	30-Jun-21	Asset	11317	PH2 shares	\$8,200.00	\$8,200.00	BASEx		?
3	PR	107012	13-Apr-21		41000	Hire Income			GST	\$10,010.00	?
3	PR	102620	25-Sep-20		41000	Hire Income			GST	\$38,271.81	?
3	PR	102618	10-Sep-20		41000	Hire Income			GST	\$345.00	?
3	WC	103415	11-Nov-20	Asset	14211	John Withdrawals	\$25,000.00	\$25,000.00	BASEx		?
3	PR	107019	03-Jun-21		41407	Kody Employer			BASEx	\$5,000.00	?

BusinessID	AssetID	Description	Value	Account Number	Rate	PerQuarter	PurchaseDate	WriteOffDate	BusinessUsePercent	DisposalDate	Text28	NetPresentValue	Notes	
J. A. & K. Pty Ltd	1041	GLA1	\$51,001.00	Buildings At Cost	25.00%	\$0.00	1/22/2004	1/1/2008	100.00%	1/27/2010	\$52,900.00	\$0.00	Narellen - Militon- frenches Forest, TSPO101729 Covenant Christian School	
J. A. & K.														
Pty Ltd	1043	GLA2-TS Fab	\$57,556.18	Buildings At Cost	25.00%	\$0.00	2/13/2006	1/23/2010	100.00%	5/8/2010	\$52,941.00	\$0.00	Narellen- Milton- Rosebank, TSPO101792	
J. A. & K. Pty Ltd	1044	GLA3	\$56,302.00	Buildings At Cost	25.00%	\$0.00	12/19/2006	11/28/2010	100.00%	11/15/2011	\$45,000.00	\$0.00	Helensbourgh In Storage Sold to St Josephs Mungindi, TSPO 101960	
J. A. & K. Pty Ltd	1045	GLA4	\$56,302.00	Buildings At Cost	25.00%	\$0.00	12/19/2006	11/28/2010	100.00%	5/10/2012	\$45,000.00	\$0.00	Helensbourgh - In Storage, Sold to CEO Woll. Moved to Oran Park, TSPO102055	
J. A. & K. Pty Ltd	1046	GLA5	\$49,845.00	Buildings At Cost	25.00%	\$0.00	11/20/2007	10/30/2011	100.00%	1/16/2011	\$52,900.00	\$0.00	Narellen - Mittagong-Rosebank	
J. A. & K. Pty Ltd	1049	GLA6	\$60,000.00	Buildings At Cost	15.00%	\$0.00	6/25/2008	1/20/2015	100.00%	6/28/2013	\$5,818.18	\$0.00	Kenthurst - In Storage - Sold to TS in need of full renovation before it can be used.	
J. A. & K. Pty Ltd	1052	GLA7	\$12,000.00	Buildings At Cost	15.00%	\$0.00	9/17/2009	4/13/2016	100.00%	4/7/2011	\$13,636.00	\$0.00	Camden - then sold to Client, Moved to Oran Park	
J. A. & K. Pty Ltd	1053	GLA8	\$7,000.00	Buildings At Cost	15.00%	\$0.00	9/17/2009	4/13/2016	100.00%	4/7/2011	\$7,955.00	\$0.00	Camden then sold to Client Then moved to Mt Carmel	
J. A. & K. Pty Ltd	1054	GLA9		Buildings At Cost	15.00%	\$0.00	9/17/2009	4/13/2016	100.00%	4/7/2011	\$7,955.00	\$0.00	Camden - then sold to Client Then moved to Oran Park	
J. A. & K. Pty Ltd		GLA10		Buildings At Cost	15.00%	\$0.00	7/8/2010	2/1/2017	100.00%	12/12/2011	\$50,000.00		Ingelbum - In Storage - Sold to Rouse Hill Anglican TSPO102005	
J. A. & K. Pty Ltd	1056	GLA11		Buildings At Cost	15.00%	\$0.00	7/8/2010	2/1/2017	100.00%	12/12/2011	\$50,000.00	\$0.00	Ingelburn- In Storage - Sold to Rouse Hill Anglican TSPO102005	
J. A. & K. Pty Ltd		GLA2009		Buildings At Cost	15.00%	\$0.00	9/30/2009	4/26/2016	100.00%	5/27/2010	\$67,453.00		Built as stock classroom 2009 then sold to Rosebank College	
J. A. & K. Pty Ltd		GLA12		Buildings At Cost	9.00%	\$1,507.50	3/15/2012	2/26/2023	100.00%		\$0.00		4 Module for Eagle Vale, Moved to OLOR Wyoming, Now Moved to St Michaels Primary Nowra	
J. A. & K. Pty Ltd		GLA13		Buildings At Cost	15.00%	\$0.00	11/4/2013	5/31/2020	100.00%	3/30/2016	\$74.189.00	\$0.00	Purchased on PO102174, Now On Hire At Redfield, Sold to Redfield 30/03/2016	
J. A. & K. Pty Ltd		GIA14		Buildings At Cost	15.00%	\$0.00	11/4/2013	5/31/2020	100.00%	3/30/2016	\$74,189.00	\$0.00	Purchased on PO102174, Now On Hire At Redfield Sold to Redfield 30/03/2016	
J. A. & K. Pty Ltd	1095	Cabin1		Buildings At Cost	15.00%	\$0.00	8/24/2017	3/20/2024	100.00%	6/17/2019	¥.,,,,,,,,,	\$0.00	80% Share of cabin located at 272 Argyle Street Picton, Residential Rent, No GST, Transaction deemed unlawful and was reversed. See PR102423 1706/19	
J. A. & K. Pty Ltd	1096	WashDownTa	\$10,610.00	Plant and Equipment at Cost	15.00%	\$397.88	11/9/2017	6/5/2024	100.00%	3172010		\$4,383.53	ADDITION OF THE PROPERTY OF TH	
J. A. & K. Pty Ltd		GLA15		Buildings At Cost	15.00%	\$2,735.35	8/13/2018	3/9/2025	100.00%				1 x 3 Module GLA for Corpus Christi, Oak Flats. First Day of Hire, Monday 29/10/18	
J. A. & K. Pty Ltd		GLA16		Buildings At Cost	15.00%	\$2,735.35 \$2,735.35	8/13/2018	3/9/2025	100.00%				1 x 3 Module GLA for Corpus Christi, Oak Flats. First Day of Hire, Monday 29/10/18	
J. A. & K. Pty Ltd					15.00%	\$2,735.35							1 x 3 Module GLA for Corpus Christi, Oak Flats.	
J. A. & K. Pty Ltd	10103			Buildings At Cost			8/13/2018	3/9/2025	100.00%				First Day of Hire, Monday 29/10/18	
J. A. & K.		GLA18		Buildings At Cost	15.00%	\$2,352.38	2/26/2019	9/22/2025	100.00%				Standard GLA On Hire at Holy Spirit Bellambi  Standard 3 module GLA fitted out as an office On Hire at Holy	
J. A. & K. Pty Ltd	10105	GLA19	\$75,300.00	Buildings At Cost	15.00%	\$2,823.75	2/26/2019	9/22/2025	100.00%			\$45,778.27 \$930.55	Spirit Bellambi  5 Module Second Hand Building ex Rosebank, to be re configured for 2 x GLA for St Gabriels.	

```
6/27/2021
                -$2,000,00 Osko Payment Sent WC103538 Sold On Service Comm 118888438
6/22/2021
                $17,000.00 DIRECT CREDIT SOLD ON SERVICE 0060172452 WC103535
                  $134.72 DIRECT CREDIT PRECISION CH
                                                          0059963108 PASCH2106160002324
6/21/2021
                  $345.00 DIRECT CREDIT Team Sales Aust. 0057715732 WC102753
6/10/2021
                  $322.36 DIRECT CREDIT PRECISION CH
                                                          0057549672 PASCH2106040003308
 6/9/2021
 6/7/2021
              -$150,000.00 CHEQUE
                                              559425 25
 6/3/2021
                  -$238.54 BILL PAYMENT BPAY TO: TAX OFFICE PAYMENTS 0127555087
                 $5,000.00 DIRECT CREDIT SOLD ON SERVICE 0056312730 WC103527
 6/3/2021
 6/1/2021
                    -$0.40 TRANSACTION FEES CHARGED TRANSACTION FEES CHARGED 05/21
 6/1/2021
                    $0.00 INTEREST
 5/18/2021
                  $387.01 DIRECT CREDIT PRECISION CH
                                                          0052618461 PASCH2105130001453
                  $345.00 DIRECT CREDIT Team Sales Aust. 0050602219 WC102753
 5/10/2021
                -$8,503.00 BILL PAYMENT BPAY TO: TAX OFFICE PAYMENTS 0126027035
5/10/2021
                  $112.16 DIRECT CREDIT PRECISION CH
                                                         0050175826 PASCH2104300005059
 5/6/2021
 5/1/2021
                    -$0.40 TRANSACTION FEES CHARGED TRANSACTION FEES CHARGED 04/21
                    $0.00 INTEREST
 5/1/2021
4/30/2021
                $37,894.86 DIRECT CREDIT CEDOW WGONG
                                                            0048871494 J A K Pty Ltd
                -$1,100.00 Osko Payment Sent VP103661 Matthew Teuma Llandi 103087425
4/21/2021
                $10,010.00 DIRECT CREDIT ST GABRIELS SCHO 0044614607 Inv.101842
4/13/2021
                  $345.00 DIRECT CREDIT Team Sales Aust. 0044317115 WC102753
4/12/2021
 4/1/2021
                    -$0.40 TRANSACTION FEES CHARGED TRANSACTION FEES CHARGED 03/21
 4/1/2021
                    $0.00 INTEREST
3/30/2021
                $28,000.00 DIRECT CREDIT SOLD ON SERVICE 0041664910 WC103478
                  -$988.00 Osko Payment Sent WC103475 JAKS0001 SuperHelp Australia 94543046
3/15/2021
3/10/2021
                  $345.00 DIRECT CREDIT Team Sales Aust. 0037106750 WC102753
 3/5/2021
                $37,478.43 DIRECT CREDIT CEDOW WGONG
                                                            0036415389 J A K Pty Ltd
                    -$1.20 TRANSACTION FEES CHARGED TRANSACTION FEES CHARGED 02/21
 3/1/2021
 3/1/2021
                    $0.00 INTEREST
2/21/2021
               -$25,000.00 PAY ANYONE CBA11539921 TO SHARE TRADING A 0173200633J. A. & K.
               -$25,000.00 Osko Payment Sent To Share Trading Account J. A. & K. Ptv Ltd A 89321999
2/19/2021
2/19/2021
                 $6,490.00 DIRECT CREDIT ST GABRIELS SCHO 0032811235 Inv 101832
                  $345.00 DIRECT CREDIT Team Sales Aust. 0030668622 WC102753
2/10/2021
              $342,535.74 TRANSFER FROM TERM DEPOSIT
2/10/2021
 2/1/2021
                -$3,948.00 BILL PAYMENT BPAY TO: TAX OFFICE PAYMENTS 0124267600
 2/1/2021
                    $0.00 INTEREST
1/11/2021
                  $345.00 DIRECT CREDIT Team Sales Aust. 0024173944 WC102753
  1/1/2021
                    $0.00 INTEREST
                $38,311.28 DIRECT CREDIT CEDOW WGONG
12/11/2020
                                                            0018280604 J A K Pty Ltd
12/10/2020
                  $345.00 DIRECT CREDIT Team Sales Aust. 0017862997 WC102753
12/1/2020
                    -$1.20 TRANSACTION FEES CHARGED TRANSACTION FEES CHARGED 11/20
12/1/2020
                    $0.00 INTEREST
               -$25,000.00 PAY ANYONE ANZ286566957WC103418 0172160628JOHN G COO
11/15/2020
11/13/2020
               -$25,000.00 Osko Payment Sent WC103417 John G Cook 69255350
11/13/2020
               $50,000.00 TRANSFER 12390514/2507
               -$25,000.00 Osko Payment Sent WC103415 John G Cook 68772063
11/11/2020
11/10/2020
                  $345.00 DIRECT CREDIT Team Sales Aust. 0010844250 WC102753
                    -$0.80 TRANSACTION FEES CHARGED TRANSACTION FEES CHARGED 10/20
11/1/2020
11/1/2020
                    $0.00 INTEREST
10/29/2020
                  -$220.00 Osko Payment Sent WC103412 132652 Wizdom Wealth Ptv Lt 66131043
10/12/2020
                  $345.00 DIRECT CREDIT Team Sales Aust. 0004501969 WC102753
10/8/2020
                -$5,003.00 BILL PAYMENT BPAY TO: TAX OFFICE PAYMENTS 0121445212
                    -$1.60 TRANSACTION FEES CHARGED TRANSACTION FEES CHARGED 09/20
10/1/2020
                    $0.00 INTEREST
10/1/2020
                $38,271.81 DIRECT CREDIT CEDOW WGONG
9/25/2020
                                                            0001154244 J A K Ptv Ltd
9/20/2020
                -$4,059.72 BILL PAYMENT BPAY TO: TAL LIFE LTD 0120937721
9/16/2020
                -$2,200.00 Osko Payment Sent WC103386 Deborah Gallagher & 58193431
                  $345.00 DIRECT CREDIT Team Sales Aust. 0997766082 WC102753
9/10/2020
 9/8/2020
                  -$550.00 Osko Payment Sent WC103383 Kate Fernie and Co P 56505379
                -$4,013.60 BILL PAYMENT BPAY TO: TAX OFFICE PAYMENTS 0120431105
 9/1/2020
 9/1/2020
                    -$2.15 TRANSACTION FEES CHARGED TRANSACTION FEES CHARGED 08/20
 9/1/2020
                    $0.00 INTEREST
              -$220,000.00 TRANSFER 12390514/2507
8/11/2020
                   -$55.00 BILL PAYMENT BPAY TO: ASIC 0119847704
8/10/2020
8/10/2020
                  $345.00 DIRECT CREDIT Team Sales Aust. 0990931904 WC102753
 8/1/2020
                    -$0.40 TRANSACTION FEES CHARGED TRANSACTION FEES CHARGED 07/20
 8/1/2020
                    $0.00 INTEREST
7/10/2020
                  $345.00 DIRECT CREDIT Team Sales Aust. 0984340666 WC102753
 7/6/2020
               -$10,838.00 BILL PAYMENT BPAY TO: TAX OFFICE PAYMENTS 0118950505
```

633-000 141538074 account closed data deleted by bank! Trying to get it back 633-000 141538074 633-000 141538074 633-000 141538074 633-000 141538074

0/00/0004	E0000 E0 Direct Occalit 000001	470040 40
6/30/2021	53206.52 Direct Credit 06289!	170842.46
6/25/2021	1259.18 Direct Credit 250556	117635.94
6/18/2021	-\$57,893.43 Direct Debit 062934	\$116,376.76
6/16/2021	\$5,380.05 Direct Credit 06289!	\$174,270.19
6/11/2021	-\$16,724.90 Direct Debit 062934	\$168,890.14
6/10/2021	-\$33,016.14 Direct Debit 062934	\$185,615.04
6/7/2021	\$150,000.00 Chq Dep Branch R(	\$218,631.18
5/28/2021	\$15,771.97 Direct Credit 06289!	\$68,631.18
4/12/2021	\$10,918.45 Direct Credit 06289!	\$52,859.21
4/9/2021	\$6,111.71 Direct Credit 06289!	\$41,940.76
4/6/2021	-\$17,042.00 Direct Debit 062934	\$35,829.05
3/30/2021	\$472.50 Direct Credit 40150	\$52,871.05
3/17/2021	-\$5,019.95 Direct Debit 062934	\$52,398.55
3/10/2021	-\$10,313.73 Direct Debit 062934	\$57,418.50
2/22/2021	\$25,000.00 Direct Credit 165074	\$67,732.23
2/19/2021	-\$29,991.55 Direct Debit 062934	\$42,732.23
2/19/2021	\$25,000.00 Transfer From J A 8	\$72,723.78
1/12/2021	-\$10,018.95 Direct Debit 062934	\$47,723.78
12/18/2020	\$278.69 Direct Credit 25055(	\$57,742.73
12/10/2020	\$314.10 Direct Credit 00247;	\$57,464.04
9/30/2020	\$308.70 Direct Credit 40150	\$57,149.94
7/3/2020	\$314.10 Direct Credit 00247;	\$56,841.24

### 85000 - Income Tax Payable/Refundable

#### 2021 Financial Year

Preparer Jelly Cadia	nng Reviewer Steven Lee	Status	Completed	
Account Code	Description	CY Balance	LY Balance	Change
85000	Income Tax Payable/Refundable	(\$15,534.12)	(\$3,734.38)	315.98%
	TOTAL	CY Balance	LY Balance	
		(\$15,534.12)	(\$3,734.38)	

#### **Supporting Documents**

- O Tax Reconciliation Report Report
- O Statement of Taxable Income Report
- Non Deductible Expense Reconciliation Report
- Exempt Pension Reconciliation Report
- O ATO\_Income Tax.pdf 85000
- O ATO\_PAYG.pdf 85000

#### **Standard Checklist**

- ☐ Attach Actuarial Certificate (if applicable)
- ☐ Attach any other Tax reconciliations
- ☐ Attach copy of Exempt Pension Reconciliation (if applicable)
- ☐ Attach copy of Non Deductible Expense Reconciliation (if applicable)
- ☑ Attach copy of Statement of Taxable Income
- ☐ Attach copy of Tax Reconciliation Report
- ☑ Confirm Transactions in ATO Portal

# **Exempt Current Pension Income Reconciliation**

	Date	Account Code	Account Description		Taxable Amount	Actuary/Pool %	Exempt Amoun
Label A							
Final calculations 01 July 2020 - 30 J	une 2021		Net Capital Gains		11,378.01	0.00 %	0.0
Segment - 01 July 2020 to 30 June 20	21						
Label C							
	10/08/2020	25000/BBL141538074	Bendigo Term Deposit 141538074		1,533.67		
	10/11/2020	25000/BBL141538074	Bendigo Term Deposit 141538074		635.84		
	10/02/2021	25000/BBL141538074	Bendigo Term Deposit 141538074		346.11		
				Total	2,515.62	0.000 %	0.00
Label D1							
	30/06/2021	23800/NDQ.AX1	Betashares Nasdaq 100 Etf		71.76		
				Total	71.76	0.000 %	0.00
Label K							
	03/07/2020	23900/NAB.AX	National Australia Bank Limited		314.10		
	30/09/2020	23900/CBA.AXW	Commonwealth Bank Of Australia.		308.70		
	10/12/2020	23900/NAB.AX	National Australia Bank Limited		314.10		
	18/12/2020	23900/WBC.AX	Westpac Banking Corporation		278.69		
	30/03/2021	23900/CBA.AXW	Commonwealth Bank Of Australia.		472.50		
	25/06/2021	23900/WBC.AX	Westpac Banking Corporation		1,259.18		
				Total	2,947.27	0.000 %	0.00
Label L							
	03/07/2020	23900/NAB.AX	National Australia Bank Limited		134.61		
	30/09/2020	23900/CBA.AXW	Commonwealth Bank Of Australia.		132.30		
	10/12/2020	23900/NAB.AX	National Australia Bank Limited		134.61		

# **Exempt Current Pension Income Reconciliation**

	Date	Account Code	Account Description	Taxable Amount	Actuary/Pool %	<b>Exempt Amount</b>
Label L						
	18/12/2020	23900/WBC.AX	Westpac Banking Corporation	119.44		
	30/03/2021	23900/CBA.AXW	Commonwealth Bank Of Australia.	202.50		
	25/06/2021	23900/WBC.AX	Westpac Banking Corporation	539.65		
			Total	1,263.11	0.000 %	0.00
					Total Segment ECPI*	0.00
				SMSF Ar	nnual Return Rounding	0.00
					Total ECPI	0.00

<sup>\*</sup> Total Segment ECPI does not include ECPI amounts from Label A. The total ECPI from Label A is shown separately at the start of the report.

# **Pension Non Deductible Expense Report**

	Date	Account Code	Account Description	Amount	Expense %	Deductible	Non Deductible
Segment - 01 July 2020 to 30 June 202	1						
Label E							
	30/06/2021	33400/SHSAJAKTCLE	Tank Cleaner	1,076.16			
	30/06/2021	33400/SHSADMTBDLS	Demountable Building	54,226.40			
	30/06/2021	33400/3H3ADINI1BDL3					
			Total	55,302.56	0.000 %	55,302.56	0.00
Label F							
	20/09/2020	39000/COOALE00001A	(Life Insurance Premiums) Cook, Alexander David - Accumulation (A	3,454.35			
	20/09/2020	39000/NIMKOT00001A	(Life Insurance Premiums) Nimruang, Kotchaphan - Accumulation (Ac	605.37			
			Total	4,059.72	0.000 %	4,059.72	0.00
Label H							
	08/09/2020	30700	Auditor's Remuneration	500.00			
		30700	Auditor's Remuneration				
	15/03/2021	30700		409.09			
			Total	909.09	0.000 %	909.09	0.00
Label J							
	29/10/2020	30900	Advisor Fees	200.00			
	01/06/2021	31500	Bank Charges	0.40			
	01/03/2021	31500	Bank Charges	1.20			
	01/05/2021	31500	Bank Charges	0.40			

# **Pension Non Deductible Expense Report**

Date	Account Code	Account Description	Amount	Expense %	Deductible	Non Deductible
Label J						
01/09/2020	31500	Bank Charges	2.15			
01/12/2020	31500	Bank Charges	1.20			
16/09/2020	30100	Accountancy Fees	2,000.00			
01/10/2020	31500	Bank Charges	1.60			
15/03/2021	30100	Accountancy Fees	489.09			
01/08/2020	31500	Bank Charges	0.40			
10/08/2020	30800	ASIC Fees	55.00			
01/04/2021	31500	Bank Charges	0.40			
01/11/2020	31500	Bank Charges	0.80			
		Total	2,752.64	0.000 %	2,752.64	0.00
01/09/2020	30400	ATO Supervisory Levy	259.00			
03/06/2021	30400	ATO Supervisory Levy	259.00			
		Total	518.00	0.000 %	518.00	0.00
				Label Total	3,270.64	0.00
			Total Seg	ment Expenses	63,542.01	0.00
				Total Expenses *	63,542.01	0.00

<sup>\*</sup> General expense percentage - 0.000 %

<sup>\*</sup> Investment expense percentage - 0.000 %

## **Statement of Taxable Income**

	2021
Benefits accrued as a result of operations	\$ 103,722.31
Less	
Increase in MV of investments	15,989.35
Realised Accounting Capital Gains	14,202.48
Accounting Trust Distributions	747.50
	30,939.33
Add	
Franking Credits	1,263.11
Foreign Credits	31.02
Net Capital Gains	11,378.00
Distributed Foreign income	40.74
Benefits Paid/Transfers Out	75,000.00
	87,712.87
SMSF Annual Return Rounding	(0.85)
Taxable Income or Loss	160,495.00
Income Tax on Taxable Income or Loss	24,074.25
Less	
Franking Credits	1,263.11
Foreign Credits	31.02
TAX PAYABLE	22,780.12
Less	
TFN Credits	662.00
CURRENT TAX OR REFUND	22,118.12
Supervisory Levy	259.00
Income Tax Instalments Paid	(6,584.00)
AMOUNT DUE OR REFUNDABLE	15,793.12

# **Tax Reconciliation Report**

Tax Return Label	Date	Account Code	Account Name	Amoun :
A - Net capital gain				
				11,378.0
Sub-Total				11,378.0
Ignore Cents				0.0
Total				11,378.0
B - Income - Gross rent and other leas	ing and hiring inc	ome		
	10/07/2020	25500/SHSAJAKTCLE	Tank Cleaner	313.6
	10/08/2020	25500/SHSAJAKTCLE	Tank Cleaner	313.6
	10/09/2020	25500/SHSAJAKTCLE	Tank Cleaner	313.6
	25/09/2020	25500/SHSADMTBDLS	Demountable Building	34,792.5
	12/10/2020	25500/SHSAJAKTCLE	Tank Cleaner	313.6
	10/11/2020	25500/SHSAJAKTCLE	Tank Cleaner	313.6
	10/12/2020	25500/SHSAJAKTCLE	Tank Cleaner	313.6
	11/12/2020	25500/SHSADMTBDLS	Demountable Building	34,828.4
	11/01/2021	25500/SHSAJAKTCLE	Tank Cleaner	313.6
	10/02/2021	25500/SHSAJAKTCLE	Tank Cleaner	313.6
	19/02/2021	25500/SHSADMTBDLS	Demountable Building	5,900.0
	05/03/2021	25500/SHSADMTBDLS	Demountable Building	34,071.3
	10/03/2021	25500/SHSAJAKTCLE	Tank Cleaner	313.6
	12/04/2021	25500/SHSAJAKTCLE	Tank Cleaner	313.6
	13/04/2021	25500/SHSADMTBDLS	Demountable Building	9,100.0
	30/04/2021	25500/SHSADMTBDLS	Demountable Building	34,449.8
	10/05/2021	25500/SHSAJAKTCLE	Tank Cleaner	313.6
	10/06/2021	25500/SHSAJAKTCLE	Tank Cleaner	313.6
Sub-Total				156,905.8
Ignore Cents				0.8
Total				156,905.0
C - Income - Gross interest				
	10/08/2020	25000/BBL141538074	Bendigo Term Deposit 141538074	1,533.6
	10/11/2020	25000/BBL141538074	Bendigo Term Deposit 141538074	635.8
	10/02/2021	25000/BBL141538074	Bendigo Term Deposit 141538074	346.1
Sub-Total				2,515.6
Ignore Cents				0.6
Total				2,515.0
				_,0.0.0
D1 - Income - Gross foreign income	20/06/2021	22800/NDO AV4	Potasharas Nasdag 100 Eff	71 7
	30/06/2021	23800/NDQ.AX1	Betashares Nasdaq 100 Etf	71.7
Sub-Total				71.7
Ignore Cents				0.7
Total				71.0
D - Income - Net foreign income			<b>2</b>	_
	30/06/2021	23800/NDQ.AX1	Betashares Nasdaq 100 Etf	71.7

## **Tax Reconciliation Report**

Tax Return Label	Date	Account Code	Account Name	Amount \$
D - Income - Net foreign income				
Sub-Total				71.76
Ignore Cents				0.76
Total				71.00
K - Franked dividend amount				
	03/07/2020	23900/NAB.AX	National Australia Bank Limited	314.10
	30/09/2020	23900/CBA.AXW	Commonwealth Bank Of Australia.	308.70
	10/12/2020	23900/NAB.AX	National Australia Bank Limited	314.10
	18/12/2020	23900/WBC.AX	Westpac Banking Corporation	278.69
	30/03/2021	23900/CBA.AXW	Commonwealth Bank Of Australia.	472.50
	25/06/2021	23900/WBC.AX	Westpac Banking Corporation	1,259.18
Sub-Total				2,947.27
Ignore Cents				0.27
Total				2,947.00
L - Income - Dividend franking credit				
	03/07/2020	23900/NAB.AX	National Australia Bank Limited	134.61
	30/09/2020	23900/CBA.AXW	Commonwealth Bank Of Australia.	132.30
	10/12/2020	23900/NAB.AX	National Australia Bank Limited	134.61
	18/12/2020	23900/WBC.AX	Westpac Banking Corporation	119.44
	30/03/2021	23900/CBA.AXW	Commonwealth Bank Of Australia.	202.50
	25/06/2021	23900/WBC.AX	Westpac Banking Corporation	539.65
Sub-Total				1,263.11
Ignore Cents				0.11
Total				1,263.00
R1 - Assessable employer contributions	<b>i</b>			
	30/03/2021	24200/COOALE00001A	(Contributions) Cook, Alexander David - Accumulation (Accumulatio	25,000.00
	30/03/2021	24200/NIMKOT00001A	(Contributions) Nimruang, Kotchaphan - Accumulation (Accumulation	3,000.00
	06/05/2021	24200/NIMKOT00001A	(Contributions) Nimruang, Kotchaphan - Accumulation (Accumulation	112.16
	18/05/2021	24200/NIMKOT00001A	(Contributions) Nimruang, Kotchaphan - Accumulation (Accumulation	387.01
	03/06/2021	24200/NIMKOT00001A	(Contributions) Nimruang, Kotchaphan - Accumulation (Accumulation	5,000.00
	09/06/2021	24200/NIMKOT00001A	(Contributions) Nimruang, Kotchaphan - Accumulation (Accumulation	322.36
	21/06/2021	24200/NIMKOT00001A	(Contributions) Nimruang, Kotchaphan - Accumulation (Accumulation	134.72
	22/06/2021	24200/NIMKOT00001A	(Contributions) Nimruang, Kotchaphan - Accumulation (Accumulation	17,000.00
	27/06/2021	24200/NIMKOT00001A	(Contributions) Nimruang, Kotchaphan - Accumulation (Accumulation	(2,000.00)

# **Tax Reconciliation Report**

Tax Return Label	Date	Account Code	Account Name	Amount \$
R1 - Assessable employer contribut	ions			
Sub-Total				48,956.25
Ignore Cents				0.25
Total				48,956.00
R - Assessable contributions (R1 pl	us R2 plus R3 less F	R6)		
Assessable employer contributions				48,956.25
Sub-Total				48,956.25
Ignore Cents				0.25
Total				48,956.00
W - GROSS INCOME (Sum of labels	A to U)			224.025.00
Cub Tatal				224,035.00
Sub-Total				224,035.00
Ignore Cents				0.00
Total				224,035.00
V - TOTAL ASSESSABLE INCOME (	W less Y)			224 025 00
Sub-Total				224,035.00
Ignore Cents				224,035.00 0.00
Total				224,035.00
	1			224,033.00
E1 - Expenses - Decline in value of o	30/06/2021	33400/SHSAJAKTCLE	Tank Cleaner	1,076.16
	30/06/2021	33400/SHSADMTBDLS	Demountable Building	54,226.40
Sub-Total	33,33,232	00 100, 01 10, 12 111 22 20	Zomeanazio Zanamg	55,302.56
Ignore Cents				0.56
Total				55,302.00
F1 - Expenses - Insurance Premium	e			
F1 - Expenses - insurance Fremium	20/09/2020	39000/COOALE00001A	(Life Insurance Premiums) Cook,	3,454.35
			Alexander David - Accumulation (A	
	20/09/2020	39000/NIMKOT00001A	(Life Insurance Premiums) Nimruang, Kotchaphan - Accumulation (Ac	605.37
Sub-Total				4,059.72
Ignore Cents				0.72
Total				4,059.00
H1 - Expenses - SMSF auditor fee				
	08/09/2020	30700	Auditor's Remuneration	500.00
	15/03/2021	30700	Auditor's Remuneration	409.09
Sub-Total				909.09
Ignore Cents				0.09
Total				909.00
J1 - Expenses - Management and ac	Iministration expens	ses		
	01/08/2020	31500	Bank Charges	0.40
	10/08/2020	30800	ASIC Fees	55.00

## **Tax Reconciliation Report**

Tax Return Label	Date	Account Code	Account Name	Amount \$
J1 - Expenses - Management a	nd administration expens	ses		
	01/09/2020	31500	Bank Charges	2.15
	16/09/2020	30100	Accountancy Fees	2,000.00
	01/10/2020	31500	Bank Charges	1.60
	29/10/2020	30900	Advisor Fees	200.00
	01/11/2020	31500	Bank Charges	0.80
	01/12/2020	31500	Bank Charges	1.20
	01/03/2021	31500	Bank Charges	1.20
	15/03/2021	30100	Accountancy Fees	489.09
	01/04/2021	31500	Bank Charges	0.40
	01/05/2021	31500	Bank Charges	0.40
	01/06/2021	31500	Bank Charges	0.40
	01/09/2020	30400	ATO Supervisory Levy	259.00
	03/06/2021	30400	ATO Supervisory Levy	259.00
Sub-Total				3,270.64
Ignore Cents				0.64
Total				3,270.00
Total O - TAXABLE INCOME OR LOS	ss			63,540.00
				160,495.00
Sub-Total				160,495.00
Ignore Cents				0.00
Total				160,495.00
Z - TOTAL SMSF EXPENSES				00.540.00
Sub-Total				63,540.00 <b>63,540.0</b> 0
Ignore Cents				0.00
Total				63,540.00
A - Taxable income				
Sub Tatal				160,495.00
Sub-Total				160,495.00
Ignore Cents				0.00
Total				160,495.00
T1 - Tax on taxable income				
				24,074.25

## **Tax Reconciliation Report**

Tax Return Label	Date	Account Code	Account Name	Amoun
T1 - Tax on taxable income				
Sub-Total				24,074.2
Ignore Cents				0.0
Total				24,074.2
B - Gross Tax				
				24,074.2
Sub-Total				24,074.2
Ignore Cents				0.0
Total				24,074.2
C1 - Foreign income tax offset				
	30/06/2021	23800/NDQ.AX1	Betashares Nasdaq 100 Etf	31.0
Sub-Total				31.0
Ignore Cents				0.0
Total				31.0
C - Non-refundable non-carry forw	vard tax offsets			
				31.0
Sub-Total				31.0
Ignore Cents				0.0
Total				31.0
T2 - SUBTOTAL				
				24,043.2
Sub-Total				24,043.2
Ignore Cents				0.0
Total				24,043.2
T3 - SUBTOTAL 2				24,043.2
Sub-Total				24,043.2
Ignore Cents Total				0.0 24,043.2
				24,043.2
E1 - Complying fund's franking cr	03/07/2020	23900/NAB.AX	National Australia Bank Limited	134.6
	30/09/2020	23900/NAB.AX 23900/CBA.AXW	Commonwealth Bank Of Australia.	134.0
	10/12/2020	23900/CBA.AXVV 23900/NAB.AX	National Australia Bank Limited	134.6
	18/12/2020	23900/WBC.AX	Westpac Banking Corporation	119.4
	30/03/2021	23900/WBC.AX	Commonwealth Bank Of Australia.	202.5
	25/06/2021	23900/WBC.AX	Westpac Banking Corporation	539.6
Sub-Total	_5. 5 3, _5			1,263.1
Ignore Cents				0.0
Total				1,263.1
				1,200.1
E - Refundable tax offsets				

## **Tax Reconciliation Report**

Tax Return Label	Date	Account Code	Account Name	Amount \$
E - Refundable tax offsets				
Sub-Total				1,263.11
Ignore Cents				0.00
Total				1,263.11
T5 - TAX PAYABLE				
				22,780.12
Sub-Total				22,780.12
Ignore Cents				0.00
Total				22,780.12
H3 - Credit for tax withheld – where AB	BN or TFN not que	oted (non-individual)		
	30/06/2021	23800/NDQ.AX1	Betashares Nasdaq 100 Etf	662.00
Sub-Total				662.00
Ignore Cents				0.00
Total				662.00
H - Eligible credits				
				662.00
Sub-Total				662.00
Ignore Cents				0.00
Total				662.00
K - PAYG instalments raised				
	08/10/2020	85000	Income Tax Payable/Refundable	1,711.00
	01/02/2021	85000	Income Tax Payable/Refundable	391.00
	10/05/2021	85000	Income Tax Payable/Refundable	1,956.00
	30/06/2021	85000	Income Tax Payable/Refundable	2,526.00
Sub-Total				6,584.00
Ignore Cents				0.00
Total				6,584.00
L - Supervisory levy				
				259.00
Sub-Total				259.00
Ignore Cents				0.00
Total				259.00
S - AMOUNT DUE OR REFUNDABLE				
0.1.7.4				15,793.12
Sub-Total				15,793.12
Ignore Cents				0.00
Total				15,793.12



Agent SUPERHELP AUSTRALIA PTY LTD Client J A & K SUPERANNUATION FUND

**ABN** 66 831 812 806 **TFN** 786 675 443

# Income tax 551

Date generated	29/11/2021
Overdue	\$0.00
Not yet due	\$0.00
Balance	\$0.00

### **Transactions**

5 results found - from 29 November 2019 to 29 November 2021 sorted by processed date ordered newest to oldest

Processed date	Effective date	Description	Debit (DR)	Credit (CR)	Balance
4 Jun 2021	3 Jun 2021	Payment received		\$238.54	\$0.00
3 Jun 2021	15 Jun 2021	Tax return Self Man Superfund - Income Tax for the period from 01 Jul 19 to 30 Jun 20	\$238.54		\$238.54 DR
2 Sep 2020	2 Sep 2020	General interest charge			\$0.00
2 Sep 2020	1 Sep 2020	Payment received		\$4,013.60	\$0.00
31 Aug 2020	28 Jul 2020	Tax return Self Man Superfund - Income Tax for the period from 01 Jul 18 to 30 Jun 19	\$4,013.60		\$4,013.60 DR



# PAYG Instalments report 2021

Tax Agent 72357001 **Last Updated** 20/11/2021

TFN	Client Name	Quarter 1 (\$)	Quarter 2 (\$)	Quarter 3 (\$)	Quarter 4 (\$)	Total Instalment (\$)
786675443	J A & K SUPERANNUATION	1,711.00	391.00	1,956.00	2,526.00	6,584.00

**FUND** 

**Total No of Clients: 1** 

# 86000 - PAYG Payable

#### 2021 Financial Year

Preparer Jelly Cadia	ang	Reviewer Steven Lee	Status Completed		
Account Code	Description		CY Balance	LY Balance	Change
86000	PAYG Payable		(\$2,526.00)	(\$3,861.00)	(34.58)%
		TOTAL	CY Balance	LY Balance	
			(\$2,526.00)	(\$3,861.00)	

# **Supporting Documents**

- O PAYG Payment Summary Report
- O ATO\_Integrated.pdf 86000

### **Standard Checklist**

- ☑ Attach copy of PAYG Payment Summary
- ☑ Confirm Transactions in ATO Portal

### PAYG Payment Summary - Superannuation Lump Sum

### Payment summary for year ending 30 June 2021

Warning: This form has been designed to assist you to prepare the Australian Tax Office's PAYG Payment Summary Statement. It cannot be lodged with the Australian Tax Office and should not be given to fund members.

Section A: <b>Payee</b>	e details
Tax file number	PROVIDED
Surname or family nam	ne
СООК	
Given name(s)	
JOHN GEOFFR	REY
Residential address	<u>, </u>
15 GRAND VIE	W PARADE
Suburb/town/locality	State/territory Postcode
NEWPORT	NSW 2106
INEWI OIKI	
Date of birth (if known)	PROVIDED Year
Section B: <b>Paym</b>	ent details
Date of payment	11 NOVEMBER 2020
TOTAL TAX WITH	HELD \$
Taxable compone	ent
Taxed element	\$ 25000.00
Untaxed elemer	nt <b>\$</b>
Critated digities	· •
Tax-free compone	ent \$
Is this payment a	death benefit? No X Yes
Type of death ben	Trustee of deceased estate or Non-dependant
Section C: <b>Payer</b>	r details  Australian business number (ABN) or withholding payer number (WPN)
<b>①</b> Yo	ou <b>must</b> also complete this section 66831812806 Branch number
Name (use the same na	name that appears on your activity statement)
	ERANNUATION FUND
Privacy – For informati	tion about your privacy visit our website at ato.gov.au/privacy
	clare that the information given on this form is complete and correct.
Signature of authorised person	Date

### PAYG Payment Summary - Superannuation Lump Sum

### Payment summary for year ending 30 June 2021

Warning: This form has been designed to assist you to prepare the Australian Tax Office's PAYG Payment Summary Statement. It cannot be lodged with the Australian Tax Office and should not be given to fund members.

Section A: <b>Payee</b>	details
Tax file number	PROVIDED
Surname or family name	
COOK	
Given name(s)	
JOHN GEOFFR	EY
Residential address	
15 GRAND VIE\	N PARADE
Suburb/town/locality	State/territory Postcode
NEWPORT	NSW 2106
Date of birth (if known)	Day Month Year PROVIDED
Section B: <b>Payme</b>	ent details
Date of payment	15 NOVEMBER 2020
TOTAL TAX WITH	HELD \$
Taxable componer	nt .
Taxed element	\$ 25000.00
Untaxed elemen	t <b>\$</b>
Tax-free compone	nt \$
Is this payment a c	leath benefit? No X Yes
Type of death bend	Trustee of deceased estate or Non-dependant
Section C: <b>Payer</b>	details Australian business number (ABN) or withholding payer number (WPN)
<b>1</b> Yo	u <b>must</b> also complete this section 66831812806 Branch number
	une that appears on your activity statement)
	RANNUATION FUND
Privacy – For information	on about your privacy visit our website at ato.gov.au/privacy
DECLARATION - / dec	lare that the information given on this form is complete and correct.
Signature of authorised person	Date

### PAYG Payment Summary - Superannuation Lump Sum

### Payment summary for year ending 30 June 2021

Warning: This form has been designed to assist you to prepare the Australian Tax Office's PAYG Payment Summary Statement. It cannot be lodged with the Australian Tax Office and should not be given to fund members.

Section A: <b>Payee (</b>	details
Tax file number	PROVIDED
Surname or family name	
COOK	
Given name(s)	
JOHN GEOFFRE	Υ
Residential address	
15 GRAND VIEW	/ PARADE
Suburb/town/locality	State/territory Postcode
NEWPORT	NSW 2106
Date of birth (if known)	Day Month Year  PROVIDED
Section B: <b>Payme</b>	nt details
Date of payment	13 NOVEMBER 2020
TOTAL TAX WITH	HELD \$
Taxable component	t .
Taxed element	\$ 25000.00
Untaxed element	\$
Tax-free componen	t \$
Is this payment a de	eath benefit? No X Yes
Type of death benef	fit Trustee of deceased estate or Non-dependant
Section C: <b>Payer c</b>	details  Australian business number (ABN) or withholding payer number (WPN)
① You	u <b>must</b> also complete this section 66831812806 Branch number
	ne that appears on your activity statement)
	RANNUATION FUND
Privacy - For information	n about your privacy visit our website at <b>ato.gov.au/privacy</b>
DECLARATION - I decla	are that the information given on this form is complete and correct.
Signature of authorised person	Date



Agent SUPERHELP AUSTRALIA PTY LTD Client J A & K SUPERANNUATION FUND

**ABN** 66 831 812 806 **TFN** 786 675 443

# Activity statement 001

Date generated	29/11/2021
Overdue	\$0.00
Not yet due	\$0.00
Balance	\$0.00

### **Transactions**

16 results found - from 29 November 2019 to 29 November 2021 sorted by processed date ordered newest to oldest

Processed date	Effective date	Description	Debit (DR)	Credit (CR)	Balance
26 Oct 2021	25 Oct 2021	Payment received		\$8,662.00	\$0.00
25 Oct 2021	25 Nov 2021	Original Activity Statement for the period ending 30 Sep 21	\$8,662.00		\$8,662.00 DR
25 Oct 2021	25 Nov 2021	- GST	\$4,497.00		
25 Oct 2021	25 Nov 2021	- PAYG Instalments	\$4,165.00		
29 Jul 2021	28 Jul 2021	Payment received		\$8,962.00	\$0.00
28 Jul 2021	25 Aug 2021	Original Activity Statement for the period ending 30 Jun 21	\$8,962.00		\$8,962.00 DR
28 Jul 2021	25 Aug 2021	- GST	\$6,436.00		
28 Jul 2021	25 Aug 2021	- PAYG Instalments	\$2,526.00		
11 May 2021	10 May 2021	Payment received		\$8,503.00	\$0.00
8 Apr 2021	26 May 2021	Original Activity Statement for the period ending 31 Mar 21	\$8,503.00		\$8,503.00 DR
8 Apr 2021	26 May 2021	- GST	\$6,547.00		
8 Apr 2021	26 May 2021	- PAYG Instalments	\$1,956.00		

Processed date	Effective date	Description	Debit (DR)	Credit (CR)	Balance
2 Feb 2021	1 Feb 2021	Payment received		\$3,948.00	\$0.00
1 Feb 2021	2 Mar 2021	Original Activity Statement for the period ending 31 Dec 20	\$3,948.00		\$3,948.00 DR
1 Feb 2021	2 Mar 2021	- GST	\$3,557.00		
1 Feb 2021	2 Mar 2021	- PAYG Instalments	\$391.00		
9 Oct 2020	8 Oct 2020	Payment received		\$5,003.00	\$0.00
8 Oct 2020	25 Nov 2020	Original Activity Statement for the period ending 30 Sep 20	\$5,003.00		\$5,003.00 DR
8 Oct 2020	25 Nov 2020	- GST	\$3,292.00		
8 Oct 2020	25 Nov 2020	- PAYG Instalments	\$1,711.00		
7 Jul 2020	6 Jul 2020	Payment received		\$10,838.00	\$0.00
6 Jul 2020	25 Aug 2020	Original Activity Statement for the period ending 30 Jun 20	\$10,838.00		\$10,838.00 DR
6 Jul 2020	25 Aug 2020	- GST	\$6,977.00		
6 Jul 2020	25 Aug 2020	- PAYG Instalments	\$3,861.00		
15 Apr 2020	14 Apr 2020	Payment received		\$3,955.00	\$0.00
11 Apr 2020	26 May 2020	Original Activity Statement for the period ending 31 Mar 20	\$3,955.00		\$3,955.00 DR
11 Apr 2020	26 May 2020	- GST	\$94.00		
11 Apr 2020	26 May 2020	- PAYG Instalments	\$3,861.00		
26 Feb 2020	25 Feb 2020	Payment received		\$11,421.00	\$0.00
25 Feb 2020	28 Feb 2020	Original Activity Statement for the period ending 31 Dec 19	\$11,421.00		\$11,421.00 DR
25 Feb 2020	28 Feb 2020	- GST	\$6,411.00		
25 Feb 2020	28 Feb 2020	- PAYG Instalments	\$5,010.00		

# 89000 - Deferred Tax Liability/Asset

#### 2021 Financial Year

Preparer Jelly Cadi	ang Reviewer Steven Lee	Status	Status Completed		
Account Code	Description	CY Balance	LY Balance	Change	
89000	Deferred Tax Liability/Asset	\$15,272.90	\$16,871.84	(9.48)%	
	TOTAL	CY Balance	LY Balance		
		\$15,272.90	\$16,871.84		

### **Supporting Documents**

O Deferred Tax Reconciliation Report Report

### **Standard Checklist**

- ☐ Attach all source documentation and confirmations of Liability
- $\square$  Attach copy of Deferred Tax Reconciliation Report

### J. A. & K. Superannuation Fund

# **Deferred Tax Reconciliation**

For The Period 01 July 2020 - 30 June 2021

Investment Code	Investment Name	Revaluation/Tax Deferred	Permanent Difference (Non- Assessable)	Temporary Difference (Assessable)	Temporary Difference (Accumulation Portion)
Revaluations					
NAB.AX	National Australia Bank Limited	8,376.00	2,792.00	5,584.00	5,584.00
PH2.AX	Pure Hydrogen Corporation Limited	(2,196.50)	(732.17)	(1,464.33)	(1,464.33)
AGL.AXW	AGL Energy Limited.	(2,775.84)	(925.28)	(1,850.56)	(1,850.56)
WBC.AX	Westpac Banking Corporation	11,521.76	3,840.59	7,681.17	7,681.17
NDQ.AX1	Betashares Nasdaq 100 Etf	2,251.48	750.49	1,500.99	1,500.99
ABB.AX	Aussie Broadband Limited	602.09	200.70	401.39	401.39
CBA.AXW	Commonwealth Bank Of Australia.	(1,789.64)	(596.55)	(1,193.09)	(1,193.09)
		15,989.35	5,329.78	10,659.57	10,659.57
Total		15,989.35	5,329.78	10,659.57	10,659.57
Deferred Tax Liability	(Asset) Summary				
Opening Balance		(16,871.84)			
Current Year Transactions		1,598.94			
Total Capital Losses		0.00			
Total Tax Losses		0.00			
Deferred Tax WriteBacks/	Adjustment	0.00			
Capital Loss carried forwa	rd recouped	0.00			
Tax Loss carried forward r	ecouped	0.00			
Closing Balance		(15,272.90)	_		

### A - Financial Statements

#### 2021 Financial Year

Preparer Jelly Cadiang

Reviewer Steven Lee

Status Completed

### **Supporting Documents**

O DetailedTrialBalance-01072020-30062021.xls

### **Standard Checklist**

- ✓ Attach copy of Financial Statements
- ☑ Attach copy of SMSF Annual Return

#### J. A. & K. Superannuation Fund

### **Detailed Trial Balance**

As at 30 June 2021

(869.01)	Code 23800 23800/NDQ.AX1 23900	Account Name Distributions Received Betashares Nasdaq 100 Etf Dividends Received	Units	Debits \$	<b>Credits \$</b> 747.50
(869.01)	23800/NDQ.AX1	Betashares Nasdaq 100 Etf			747.50
(869.01)	·	•			
(869.01)					
(869.01)	23900/CBA.AXW	Commonwealth Bank Of Australia.			781.20
	23900/NAB.AX	National Australia Bank Limited			628.20
(719.20)	23900/WBC.AX	Westpac Banking Corporation			1,537.87
	24200	Contributions			
	24200/EMP	Employer Contributions - Concessional			
(25,000.00)	24200/EMP/COOALE0	O(Contributions) Cook, Alexander David - Accun			25,000.00
(15,000.00)		C(Contributions) Nimruang, Kotchaphan - Accur			23,956.25
	24700	Changes in market value			
	24700/Other	Other Investment Gains/Losses			0.00
	24700/Realised	Changes in market value(Realised)			44 240 02
	24700/Realised/CBA.A				11,210.92
	24700/Realised/FMG./ 24700/Realised/HZR.A			736.07	753.78
	24700/Realised/KGN.A			730.07	3,765.94
	24700/Realised/QAN.				902.90
	24700/Realised/WBC.			1,694.98	302.30
	24700/Unrealised	Changes in market value(Unrealised)		,	
	24700/Unrealised/ABE	3. ABB.AX			602.09
	24700/Unrealised/AGI	. AGL.AXW		2,775.84	
(1,789.64)	24700/Unrealised/CBA	A. CBA.AXW		1,789.64	
8,940.66	24700/Unrealised/NAI	B NAB.AX			8,376.00
	24700/Unrealised/ND	C NDQ.AX1			2,251.48
	24700/Unrealised/PH2	2. PH2.AX		2,196.50	
9,288.10	24700/Unrealised/WB				11,521.76
(5,460.57)	24800	Changes in Market Values of Other Assets			
	25000	Interest Received			
(142.38)		Bendigo Business Cash Management 1174835			2.545.62
(2,213.41)	•	Bendigo Term Deposit 141538074			2,515.62
(6.80)	25000/CBA11539921 25500	CBA Direct Investment Account 11539921 Lease and Hire Income			
(134,748.72)		Demountable Building			153,142.16
(3,763.68)	25500/SHSAJAKTCLE	Tank Cleaner			3,763.68
3,025.00	30100	Accountancy Fees		2,489.09	3,703.00
259.00	30400	ATO Supervisory Levy		518.00	
	30700	Auditor's Remuneration		909.09	
54.00	30800	ASIC Fees		55.00	
	30900	Advisor Fees		200.00	
7.90	31500	Bank Charges		8.55	
	33400	Depreciation			
67,533.00	·	Demountable Building		54,226.40	
1,345.20	33400/SHSAJAKTCLE	Tank Cleaner		1,076.16	
	39000	Life Insurance Premiums			
2,990.47	·	A (Life Insurance Premiums) Cook, Alexander Da		3,454.35	
560.60	•	A (Life Insurance Premiums) Nimruang, Kotchap		605.37	
	46000	Benefits Paid/Transfers Out A(Benefits Paid/Transfers Out) Cook, John Geol		75 000 00	
(1,447.30)	48500	Income Tax Expense		75,000.00 23,717.06	
(1,447.30)	48600	Prior Years Under/Over Provision for Income T		23,717.00	0.24
97,156.78	49000	Profit/Loss Allocation Account		80,005.49	0.24
37,230.70	50010	Opening Balance		00,0001.15	
(581,687.00)		A (Opening Balance) Cook, Alexander David - Ac			653,877.27
(80,140.00)		A(Opening Balance) Cook, John Geoffrey - Accu			87,485.44
(58,153.00)	50010/NIMKOT00001/	A (Opening Balance) Nimruang, Kotchaphan - Ac			75,774.07
	52420	Contributions			
(25,000.00)	52420/COOALE00001	A (Contributions) Cook, Alexander David - Accun			25,000.00
(15,000.00)	52420/NIMKOT00001/	A(Contributions) Nimruang, Kotchaphan - Accur			23,956.25
	53100	Share of Profit/(Loss)			
(48,444.49)	•	A (Share of Profit/ Loss) Cook, Alexander David			115,265.27
(6,653.47)	•	A(Share of Profit/ Loss) Cook, John Geoffrey - /			7,060.66
(4,843.25)		A (Share of Profit/ Loss) Nimruang, Kotchaphan			13,455.98
/F 40C 2F)	53330	Income Tax		45 550 72	
(5,486.25)		A (Income Tax) Cook, Alexander David - Accumu		15,558.73 984.80	
(691.97)		A (Income Tax) Cook, John Geoffrey - Accumula			
(588.42)	53330/NIMKO100001/	A (Income Tax) Nimruang, Kotchaphan - Accumu Contributions Tax		1,785.99	
		(Contributions Tax) (Contributions Tax) Cook, Alexander David - Ac		3,750.00	
3 750 00				3,593.43	
3,750.00 2.250.00	53800/NIMKOT0001				
3,750.00 2,250.00		A (Contributions Tax) Nimruang, Kotchaphan - A Life Insurance Premiums		3,393.43	
	53920	Life Insurance Premiums  4(Life Insurance Premiums) Cook, Alexander Da		3,454.35	

	54500	Benefits Paid/Transfers Out			
	54500/COOJOH00003/	A(Benefits Paid/Transfers Out) Cook, John Geof		75,000.00	
	60400	Bank Accounts			
246,554.57	60400/BBL117483545	Bendigo Business Cash Management 1174835		323,917.53	
56,527.14	60400/CBA11539921	CBA Direct Investment Account 11539921		170,842.46	
	60800	Term Deposits			
170,020.12	60800/BBL141538074	Bendigo Term Deposit 141538074			
	61800	Distributions Receivable			
	61800/NDQ.AX1	Betashares Nasdaq 100 Etf		747.50	
	68000	Sundry Debtors		25,371.77	
	76000	Other Assets			
279,274.00	76000/SHSADMTBDLS	Demountable Building	1.00	226,047.60	
	76550	Plant and Equipment (at written down value) -			
5,380.80	76550/SHSAJAKTCLE	Tank Cleaner	1.00	4,304.64	
	77600	Shares in Listed Companies (Australian)			
	77600/ABB.AX	Aussie Broadband Limited	7,000.00	20,650.00	
	77600/AGL.AXW	AGL Energy Limited.	2,500.00	20,500.00	
21,867.30	77600/CBA.AXW	Commonwealth Bank Of Australia.			
19,076.34	77600/NAB.AX	National Australia Bank Limited	1,047.00	27,452.34	
	77600/PH2.AX	Pure Hydrogen Corporation Limited	90,000.00	17,550.00	
16,137.05	77600/WBC.AX	Westpac Banking Corporation	1,000.00	25,810.00	
	78200	Units in Listed Unit Trusts (Australian)			
	78200/NDQ.AX1	Betashares Nasdaq 100 Etf	1,200.00	38,532.00	
(6,977.00)	84000	GST Payable/Refundable			1,796.35
(3,734.38)	85000	Income Tax Payable/Refundable Franking			15,534.12
(3,861.00)	86000	PAYG Payable			2,526.00
16,871.84	89000	Deferred Tax Liability/Asset		15,272.90	
			·		

Current Year Profit/(Loss): 103,722.31

### **B - Permanent Documents**

#### 2021 Financial Year

Preparer Jelly Cadiang Reviewer Steven Lee Status Completed

### **Supporting Documents**

- Fund Summary Report Report
- O ABN Lookup.pdf
- Super Fund Lookup.pdf
- o ASIC Company Statement.pdf

### **Standard Checklist**

Attach latest copy of ASIC annual company statement (if corporate trustee)
☐ Ensure latest copies of ATO Trustee Declarations and ATO confirmation that the fund is a regulated fund is attached
☐ Ensure latest copies of trustee consents, member consents and registers are attached
☐ Ensure latest copy of trust deed (including amendments) are attached
✓ Use <u>Australian Business Register</u> to ensure details are correct
✓ Use <u>Super Fund Lookup</u> to check the eligibility to receive rollovers and contributions

# J. A. & K. Superannuation Fund Fund Summary Report

As at 30 June 2021

**Fund Details** 

Date Formed: 07/08/2002 Period: 01/07/2020 - 30/06/2021

Tax File Number: Provided Fund Type: SMSF
ABN: 66831812806 GST Registered: Yes

Postal Address:Physical Address:225 Pitt Town Road225 Pitt Town Road

Kenthurst, New South Wales 2156 Kenthurst, New South Wales 2156

#### Members

Number of Members: 3

Name	Age	Member Accounts	Pension Accounts	Tax File Number	Beneficiary Details
Cook, Alexander David	52	1	0	Provided	Not Provided
Cook, John Geoffrey	79	1	0	Provided	Not Provided
Nimruang, Kotchaphan	39	1	0	Provided	Not Provided

### **Fund Relationships**

Contact
Superhelp Australia Pty Limited
Pinnacle Super Pty Ltd
Cook, Alexander David
Superhelp Australia Pty Limited
J. A. & K. PTY LTD
Nimruang, Kotchaphan
Cook, John Geoffrey
Cook, Alexander David
Nimruang, Kotchaphan Cook, John Geoffrey



# **Current details for ABN 66 831 812 806**

ABN details	
Entity name:	J A & K SUPERANNUATION FUND
ABN status:	Active from 07 Aug 2002
Entity type:	Superannuation Fund
Goods & Services Tax (GST):	Registered from 07 Aug 2002
Main business location:	NSW 2156

### **Super Fund Lookup**

Use Super Fund Lookup to check the eligibility of J A & K SUPERANNUATION FUND to receive rollovers and contributions

### Deductible gift recipient status

Not entitled to receive tax deductible gifts

ABN last updated: 18 Oct 2021 Page 1 of 1 Record extracted: 10 Dec 2021

Inquires

1300 300 630

Issue date 05 Aug 21

# **Company Statement**

Extract of particulars - s346A(1) Corporations Act 2001

CORPORATE KEY:

### Check this statement carefully

You are legally obligated to ensure that all your company details listed on this company statement are complete and correct. This is required under s346C (1) and/or s346B and s346C (2) of the Corporations Act 2001.

You must check this statement carefully and inform ASIC of any changes or corrections immediately. Do not return this statement. You must notify ASIC within 28 days after the date of change, and within 28 days after the date of issue of your annual company statement. Late lodgement of changes will result in late fees. These requirements do not apply to the Additional company information. ACN 101 595 635

FOR

J. A. & K. PTY LIMITED

REVIEW DATE: 05 August 21

### You must notify ASIC of any changes to company details — Do not return this statement



To make changes to company details or amend incorrect information

- go to www.asic.gov.au/changes
- log in to our online services and make the required updates
- first time users will need to use the corporate key provided on this company statement

Phone if you've already notified ASIC of changes but they are not shown correctly in this statement.

Use your agent.

Ph: 1300 300 630

### **Company Statement**

These are the current company details held by ASIC. You must check this statement carefully and inform ASIC of any changes or corrections immediately. Late fees apply. Do not return this statement.

#### Registered office

225 PITT TOWN ROAD KENTHURST NSW 2156

#### 2 Principal place of business

225 PITT TOWN ROAD KENTHURST NSW 2156

#### 3 Officeholders

Name:

JOHN GEOFFREY COOK

Born:

LEICESTER UNITED KINGDOM

Date of birth:

27/06/1942

Address:

15 GRANDVIEW DRIVE NEWPORT NSW 2106

Office(s) held:

DIRECTOR, APPOINTED 05/08/2002

Name:

ALEXANDER DAVID COOK

Born:

TONBRIDGE WELLS UNITED KINGDOM

Date of birth:

16/05/1969

Address:

225 PITT TOWN ROAD KENTHURST NSW 2156

Office(s) held:

DIRECTOR, APPOINTED 05/08/2002; SECRETARY, APPOINTED 05/08/2002

Name: Born:

KOTCHAPHAN NIMRUANG RAYONG THAILAND

Date of birth:

17/07/1981

Address:

225 PITT TOWN ROAD KENTHURST NSW 2156

Office(s) held:

DIRECTOR, APPOINTED 19/08/2016

#### Company share structure

### Company statement continued

Share class	Shares description	Number issued	Total amount paid on these shares	Total amount unpaid on these shares
ORD	ORDINARY SHARES	3	\$3.00	\$0.00

#### 5 Members

Name:

JOHN GEOFFREY COOK

Address:

86 QUARRY ROAD DURAL NSW 2158

Share Class Total number held ORD 1

Fully paid Beneficially held
Yes Yes

Name:

ALEXANDER DAVID COOK

Address:

225 PITT TOWN ROAD KENTHURST NSW 2156

/ (dd: 000)	O , [1 ]   O , , , , , , , , , , , , , , , , , ,			
Share Class	Total number held	Fully paid	Beneficially held	
ORD	2	No	Yes	

You must notify ASIC within 28 days of the date of change, and within 28 days of the issue date of the annual company statement. Late lodgement of changes will result in late fees.

### End of company statement

This concludes the information to which the company must respond (if incorrect) under s346C of the Corporations Act 2001.

### Additional company information

This information is optional under the *Corporations Act 2001*. Late lodgement fees or late review fees do not apply to this information. To add, remove or change a contact address, see www.asic.gov.au/addresses.

#### 6 Contact address for ASIC use only

Registered agent name:

DEBORAH GALLAGHER & ASSOCIATES

Registered agent number:

25750

Address:

PO BOX 763 ROUND CORNER NSW 2158



# Super Fund Lookup

### J A & K SUPERANNUATION FUND

ABN details	
ABN:	66 831 812 806 View record on ABN Lookup
ABN Status:	Active from 07 Aug 2002
Fund type:	ATO Regulated Self-Managed Superannuation Fund
Contact details:	225 PITT TOWN RD KENTHURST NSW 2156 AUSTRALIA
Status:	Complying

<b>Previous</b>	name	S	١
1 10 110 43	Hallio	u	,

Previous fund name	From	То
J. A. & K. Superannuation Fund	07 Aug 2002	01 Jun 2009

### What does 'Complying' mean?

A 'Complying' SMSF:

- is a regulated fund
- is a resident of Australia, and
- has been issued with a Notice of compliance

#### **APRA Funds**

See the <u>guidance</u> issued by APRA for further assistance in managing transfers and rollovers to SMSFs. Use the <u>ATO Business Portal</u> to verify a person is a member of the SMSF before completing a transfer or rollover.

#### Superannuation guarantee payments

Contributions made to complying funds can qualify as Superannuation Guarantee (SG) payments. This record extract can be used to confirm this fund has been issued with a Notice of Compliance and is currently entitled to receive employer SG payments.

### Tax rates

Complying funds that meet <u>Superannuation Industry (Supervision) Act 1993</u> (SISA) standards qualify for <u>concessional tax</u> rates

Also refer to frequently asked questions

ABN last updated: 18 Oct 2021 Page 1 of 1 Record extracted: 10 Dec 2021

### **C - Other Documents**

#### 2021 Financial Year

Preparer Jelly Cadiang Reviewer Steven Lee Status Completed

### **Supporting Documents**

- Signed\_admin\_ltrs.pdf
- o Signed Investment Strategy.pdf

### **Standard Checklist**

- ☐ Attach copy of any SOAs issued during the Financial Year
- ☑ Attach copy of Investment Strategy
- ☑ Attach signed Engagement Letter
- $\hfill \square$  Attach signed Trustee Representation Letter
- ☐ Attach Trustee Minutes prepared during the year

### **Investment Strategy**

### J. A. & K. Superannuation Fund

### **Objectives:**

The objective of the fund is to:

- Provide superannuation benefits to members and to meet their retirement needs.
- Ensure that appropriate mixes of investments are held by the fund to support these needs
- Ensure the fund has sufficient liquidity at all times to meet all commitments
- Maximise the tax effectiveness of fund investments thereby delivering the best long term after tax return for members.

The Investment objective of the trustees is to aim to achieve real medium to longer-term growth.

### **Investment Choice:**

The Trustees have determined the fund's investments may include but not be limited to all or one of the following:

- Direct equities, stocks and derivatives including participation in dividend reinvestment programs and right issues, including the use of geared instalment warrants:
- Property trusts and associated investments:
- Managed investments and associated products:
- Direct residential, industrial and commercial property investment [including geared property investments purchased using allowable limited recourse borrowing arrangements]:
- Deposits and investments with banks and other financial institution securities including Term Deposits, Debentures, Secured and Unsecured Notes and Bonds:
- Any other investment that the trustees may feel prudent to achieve the objective of the fund.

In formulating this strategy, the trustees have taken into consideration relevant features of the various investments in accordance with both the fund's objectives and appropriate legislation.

In drafting this investment strategy, the trustees have taken into account all of the circumstances of the fund, including:

- the risks and likely return associated with each investment;
- the range and diversity of investments held by the fund;
- any risks coming from limited diversification;
- the liquidity of the fund's investments;
- the ages and preferences of its members;
- expected cash flow requirements; and
- the ability of the fund to meet its existing and prospective liabilities such as paying benefits to its members.

### **Policies:**

The policies adopted by the Trustees in order to achieve these objectives are:

- Regular monitoring of the performance of the fund's investments, the overall investment mix and the expected cash flow requirements of the fund.
- Re-balancing the fund's investment portfolio due to changes in market conditions through asset sales and new investments as appropriate.

The Trustees will aim to follow the investment strategy, however, they will at all times reserve the right to change the investment mix depending on the market situation and opportunities available to better meet the objectives of the fund.

A copy of the Investment Strategy of the fund will be available to members of the fund on request.

### Risk profile and risk tolerance:

The Fund has a medium time horizon.

Members understand

- the trade-off between investment risk and long term capital and income growth. Over time decisions will be made to reflect their view of the trade-off
- Investment risk is borne by the members, as fluctuations in investment returns will affect the level of benefits available to members.

### **Identified Risks:**

- The highest risk to the assets of the fund remains changes in government legislation that result in ever increasing compliance costs, fines for non conformance and or changes in allowable investments.
- Changes in markets due to Covid19 and other factors beyond the control of the Trustees remains a distant second.

### **Insurance:**

The Trustees have considered whether the Fund should hold a contract of insurance for its members and concluded that life insurance is appropriate for Kody and Alex given the age of Alex's kids and the debt exposure with their property investing activities. The Trustees anticipate that this will not be the case in 2 years time and they will more than likely not continue the life insurance policy.

### Liquidity:

The Trustees have reviewed the risk of investments and has concluded that the fund is sufficiently liquid to discharge its current and future liabilities. Sufficient cash is available to meet short term liabilities.

### **Asset Allocation:**

It is the intention of the trustee to diversify the portfolio in the following assets:

Assets			
Australian lis	sted equities	•	20%
<ul> <li>International</li> </ul>	listed equities	•	0%
Australian lis	sted property	•	0%
<ul> <li>Direct Prope</li> </ul>	rty	•	70%
<ul> <li>Collectables</li> </ul>		•	0
Cash and term	m deposits	•	10%
• Gold			

### **Updates During the 2021 Financial Year:**

The Covid19 pandemic continues to create uncertainty in markets throughout the world. It is also creating investment opportunities as markets have declined in many areas. We have taken this opportunity to invest more funds into listed equities on the Australian market.

It is our intention to purchase some commercial property via a unit trust so that it can be purchased as a JV between Kody and Alex privately and the Super Fund. We have obtained both legal and accounting advice in this regard from professional people and are currently in the process of setting up the required structure for this to occur. We are now searching for an appropriate investment.

### Resignation of John G Cook as a Director and Trustee

It was decided that as John is now approaching 80 years of age and that he has no interest in share trading or other long term investments, that he should resign as a director of the fund and remove any remaining benefits payable to him. The ATO is introducing addition burdens on directors of super funds with TrusteeID's and other nonsense. Having John as a director makes it very difficult to move quickly on investment opportunities as they are arise. It has been very difficult getting signatures from him during Covid19 lockdown.

For these reasons, he has agreed to resign and cease any association with the fund.

All Trustees/Directors of the Trustee Company to sign Executed by Trustee Names, in their capacity as trustee.

Signed & dated

Alex Cook

Alex Cook Trustee

Jag.

Kotchaphan Nimruang Trustee

John Cook Trustee



# SuperHelp Australia Pty Ltd

### **SMSF Annual Admin Order Form**

Address: PO Box 1906

Macquarie Centre NSW 2113

Email: <u>info@superhelp.com.au</u>

Phone: 1 300 736 453

1 SMSF Name:	L SMSF Name:		J. A. & K Superannuation Fund		
2 Current Postal	Address:	P.O Box 307	6		
		Dural		NSW	2158
3 Current Stree write 'As Abov	t Address (If same as Postal Address, ve'):	225 Pitt Town	n Road, Ker	nthurst, N	NSW 2156
4 Please tick ye address with	s if you would like us to update your new the tax office.	Yes	✓ No	<u> </u>	N/A
5 Contact Name:		Alex Cook			
<b>6</b> Contact Phone	:	(Work) 02-800 (Home) 02-96 (Mobile) 0417	07-3909 54-8289 -255-756		
7 Contact Email	Address:	sossales@gi	mail.com		



### SuperHelp Australia Pty Ltd

Address: PO Box 1906

MACQUARIE CENTRE,

NSW 2113

1300 736 453

Fmail:

Phone:

info@superhelp.com.au

Accounting and Reporting Engagement Letter

Following our discussions, we are pleased to undertake the engagement as set out below (any changes shall be by agreement of both parties and evidenced in writing):

- Prepare financial and other statements for the SMSF as requested, and
- Prepare and lodge SMSF Income Tax Return

#### **Terms of Engagement**

This letter is to confirm our understanding of the terms of our engagement and the nature and limitation of the services that we provide.

#### Purpose, Scope and Output of the Engagement

The firm will provide taxation and accounting services listed above to the trustees. Such services will be conducted in accordance with the relevant professional and ethical standards issued by the Accounting Professional & Ethical Standards Board Limited (APESB).

These services will be provided to assist trustees and members to meet their reporting obligations to the Australian Taxation Office (ATO) and your other service needs.

The extent of our procedures and services will be limited exclusively for this purpose only unless otherwise agreed to. As a result:

- no audit or review will be performed and accordingly, no assurance will be expressed;
- our engagement cannot be relied upon to disclose irregularities including fraud, other illegal acts and errors that may exist. However, we will inform you of any such matters they may come to our attention; and
- the financial statements and income tax return for your entities will be prepared or distribution to the trustees and members for the purpose noted above. We disclaim any assumption of responsibility for any reliance on our report to any person or entity other than those parties indicated, and for any purpose other than for which it was prepared. Our report will contain a disclaimer to this effect.

#### Responsibilities

In conducting this engagement, information acquired by us in the course of the engagement is subject to strict confidentiality requirements. That information will not be disclosed by us to other parties except as required or allowed for by law or professional standards, or with your express consent.

We wish to draw your attention to our firm's system of quality control which has been established and maintained in accordance with the relevant APESB standard. As a result, our files may be subject to review as part of the quality control review program of ICAA, CPA or NPA which monitors compliance with professional standards by its members. We advised you that by accepting our engagement you acknowledge that, if requested, our files relating to this engagement will be made available under this program.

We may collect Personal Information about you when we provide services to you. If we do, you agree to work with us to ensure that we both meet the obligations that we may have under the Privacy Act 1988(Cth) (as amended)(Privacy Act). The obligations may include notifying the relevant person to whom the personal information relates who we are and how we propose to use their personal information. Where you have collected personal information, you confirm that you have collected the personal information in accordance with the Privacy Act, that you are entitled to provide this personal information to us and that we may use and disclose the personal information for the purpose/s we provide our services to you. We will handle personal information in accordance with the Privacy Act.

You are responsible for the reliability, accuracy and completeness of the accounting records, particulars and information provided and disclosure of all material and relevant information. You are required to arrange for reasonable access by us to relevant individuals and documents, and shall be responsible for both the completeness and accuracy of the information supplied to us. Any advice given to you is only an opinion based on our knowledge of your particular circumstances. You or your staff are responsible for maintaining and regularly balancing all books of

accounts, and the maintenance of an adequate accounting and internal control system. You have obligations under self assessment to keep full and proper records in order to facilitate the preparation of accurate returns.

A taxpayer is responsible under self assessment to keep full and proper records in order to facilitate the preparation of a correct return. Whilst the Commissioner of Taxation will accept claims made by a taxpayer in an income tax return and issue a notice of assessment, usually without adjustment, the return may be subject to later review. Under the taxation law such a review may take place within a period of up to four (4) years after tax becomes due and payable under the assessment. Furthermore, where there is fraud or evasion there is no time limit on amending the assessment. Accordingly, you should check the return before it is signed to ensure that the information in the return is accurate.

#### **Professional fees and payments**

Fees for our services are as per the attached quotation / as per our schedule of fees published on our website / as agreed. All our fees must be paid prior to lodgement of tax return or other such documents.

#### Information relating to your affairs

Our firm may from time to time use the services of third party contractors to perform some of the services we are engage to perform for you. You hereby authorises us to disclose information relating to that client's affairs to all such third party contractors as we may choose to engage to perform such work.

From time to time our firm and our third party contractors may engage external IT service providers (including in relation to 'cloud computing'services) in the performance of services under this engagement. You hereby authorise us and our third party contractors to disclose information relating to those client's affairs to all such external IT service providers as we or our third party contractors may choose to engage.

#### **Documents**

Before we lodge any documentation on your behalf, we will contact or forward draft documentation for your approval. We shall endeavour to ensure that documentation is lodged with the relevant departments by the due dates, provided all information and documentation is received in our office at least 20 (twenty) working days earlier to allow us adequate time for preparation and lodgement of the documentation.

### Responsibility for Accounting and internal control systems

We advise that the responsibility for the maintenance of an accounting and internal control systems rests with you (the client), including the protection of and prevention against fraud. You will be responsible for the maintenance and keeping of books of account.

You are responsible for the information contained in any statutory return and you must retain all necessary supporting documentation to substantiate your transaction. We shall not take responsibility for any failure on your behalf to maintain adequate records.

#### Ownership of documents

All original documents obtained from you arising from the engagement shall remain your property. However, we reserve the right to make a reasonable number of copies of the original documents for our records.

Final financial statements, tax returns and any other documents which we are engaged to prepare, together with any other original documents given to us, shall remain your property. Any other document prepared by us or on our behalf including general journals, working papers, the general ledger, draft financial statements and/or tax returns, will remain our property subject to any statutory obligations.

The firm has a policy of exploring a legal right of lien over any client documents in our possession in the event of a dispute. The firm has also established dispute resolution processes.

### **Limitation of Liability**

Our liability is limited by a scheme approved under Professional Standards Legislation.

You (the client) agree that our liability will be limited to the fee rendered for the professional services we have provided to you which has given rise to the event in respect of which you have made a claim.

### **Privacy**

We undertake to take every reasonable precaution to keep your records confidential and safe. We may disclose information provided by you to other accounting and audit professionals to complete your work, in which case we will endeavour to ensure that we obtain similar undertakings from them.

Australia Pty Ltd		
Alex Cook		
Alex Cook	_ Date :02	2 Nov 2021
Kotchaphan Nimruang		
Kotchaphan Nimowang	02 	2 Nov 2021
	Alex Cook  Alex Cook  Kotchaphan Nimruang	Alex Cook  Alex Cook  Date: 02  Kotchaphan Nimruang





### **Document Details**

Title SMSF Annual Admin Order Forms 2021.pdf

File Name SMSF Annual Admin Order Forms.pdf

Document ID b2f9b2b3f4954cf6b603ceada67fae6a

**Fingerprint** 418719699772e30ab6d95e6e658e35d8

Status Completed

### **Document History**

Document Created	Document Created by Superhelp Australia Pty Ltd (support@superhelp.com.au) Fingerprint: 418719699772e30ab6d95e6e658e35d8	11 Jul 2021 04:20PM Australia/Sydney
Document Sent	Document Sent to Alex Cook (sossales@gmail.com)	11 Jul 2021 04:20PM Australia/Sydney
Document Viewed	Document Viewed by Alex Cook (sossales@gmail.com) IP: 49.195.38.51	02 Nov 2021 04:57PM Australia/Sydney
Document Signed	Document Signed by Alex Cook (sossales@gmail.com) IP: 49.195.38.51	02 Nov 2021 05:11PM Australia/Sydney
Document Completed	This document has been completed. Fingerprint: d5935a4f3d1d3fb3e3bda33b7e14634d	02 Nov 2021 05:12PM Australia/Sydney

# **D - Pension Documentation**

2021	Finan	cial `	Vaar

2021 Manda Teal					
Preparer Jelly Cadiang	Reviewer Steven Lee	Status Completed			
Supporting Documents  • Transfer Balance Account Summary Re	eport				
Standard Checklist					
☐ Attach Actuarial Certificate					
☐ Attach documentation supporting any p	ensions commenced during the f	inancial year			
☐ Attach documentation supporting any p☐ Ensure correct Transfer Balance Account	9	,			

### J. A. & K. Superannuation Fund

# **Transfer Balance Account Summary**

For The Period 01 July 2020 - 30 June 2021

			Lodgment		Event					
Member	Pension Type	Date	Date	Transaction Type	Туре	Debit	Credit	Balance	Cap Limit	Remaining Cap

Alexander David Cook

John Geoffrey Cook

Kotchaphan Nimruang

# **E - Estate Planning**

### 2021 Financial Year

Preparer Jelly Cadiang	Reviewer Steven Lee	Status Completed
Supporting Documents		
No supporting documents		
Standard Checklist		
☐ Attach Death Benefit Nomination	ns (if applicable)	
☐ Attach Life Insurance Policies (	if applicable)	
☐ Attach Reversionary Pension d	ocumentation (if applicable)	
☐ Attach SMSF Will (if applicable		
☐ Review current Estate planning	to ensure it matches wishes of members	