Financial Year Summary



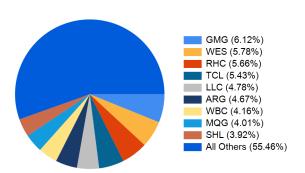


\$393.87

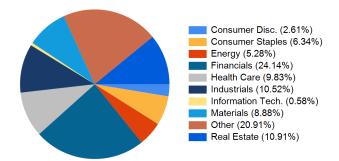
Portfolio Valuation	Account Number	Account Name	Value as at 30 June 2020
CDIA	20433203	ANUSTART SUPER FUND PTY LTD <anustart a="" c="" super=""></anustart>	\$41,946.53
TOTAL PORTFOLIO VAL	.UE		\$41.946.53

Allocation as at 30 June 2020

Shares in your portfolio



Sectors in your portfolio



Estimated Interest & Dividends	2019-2020 Financial Year
Est. Franked Dividends	\$38,983.05
Est. Unfranked Dividends	\$22,345.29
Est. Franking Credits	\$16,707.05
Est. Interest Received from Interest Rate Securities	\$0.00
Interest Received from Cash Account(s)	\$1,013.17
TOTAL INCOME	\$62,341.51
Fees & Charges	2019-2020 Financial Year
Total Brokerage (inc. GST)	\$393.87
Total Subscriptions (inc. GST)	\$0.00
Other Fees (inc. GST)	\$0.00

TOTAL FEES & CHARGES

Financial Year Summary



1 JULY 2019 - 30 JUNE 2020

This statement only provides information for CDIA accounts that have been designated as the settlement account for your trading account as at 30 June. Please refer to NetBank for interest income from all other CBA accounts.

The Interest shown is net of any non-resident or TFN withholding tax (if applicable). Please refer to Netbank for bank fees paid on your designated CDIA settlement account in the financial year.

Portfolio Valuation

30 JUNE 2020



MARGIN LOAN - 2893030 - HIN

Portfolio	Units	Unit Price	Portfolio Value	% of Portfolio
ABC - ADBRI LIMITED FPO (ORDINARY FULLY PAID)	8,000	\$3.1800	\$25,440.00	1.60%
AMC - AMCOR PLC CDI 1:1 (CDI 1:1 FOREIGN EXEMPT NYSE)	4,000	\$14.4800	\$57,920.00	3.63%
ANZ - ANZ BANKING GRP LTD FPO (ORDINARY FULLY PAID)	3,000	\$18.6400	\$55,920.00	3.51%
ARG - ARGO INVESTMENTS FPO (ORDINARY FULLY PAID)	10,081	\$7.1900	\$72,482.39	4.55%
BFC - BESTON GLOBAL LTD FPO (ORDINARY FULLY PAID)	282,000	\$0.0850	\$23,970.00	1.50%
BHP - BHP GROUP LIMITED FPO (ORDINARY FULLY PAID)	1,000	\$35.8200	\$35,820.00	2.25%
BUB - BUBS AUST LTD FPO (ORDINARY FULLY PAID)	9,000	\$0.9250	\$8,325.00	0.52%
BXB - BRAMBLES LIMITED FPO (ORDINARY FULLY PAID)	1,000	\$10.8700	\$10,870.00	0.68%
CGC - COSTA GROUP HOLDINGS FPO (ORDINARY FULLY PAID)	3,000	\$2.9000	\$8,700.00	0.55%
CGL - THE CITADEL GRP FPO (ORDINARY FULLY PAID)	2,850	\$3.1700	\$9,034.50	0.57%
CIE - CONTANGO INC GEN LTD FPO (ORDINARY FULLY PAID)	16,900	\$0.6500	\$10,985.00	0.69%
COL - COLES GROUP FPO (ORDINARY FULLY PAID)	2,000	\$17.1700	\$34,340.00	2.15%
DJRE - SPDR DJ GLOBAL REIT ETF UNITS (EXCHANGE TRADED FUND UNITS FULLY PAID)	557	\$18.2600	\$10,170.82	0.64%
GMG - GOODMAN GROUP STAPLED (FULLY PAID ORDINARY/UNITS STAPLED SECURITIES)	6,400	\$14.8500	\$95,040.00	5.96%
GXY - GALAXY RESOURCES FPO (ORDINARY FULLY PAID)	23,000	\$0.7750	\$17,825.00	1.12%
IAF - ISHARES COMP BND. ETF UNITS (EXCHANGE TRADED FUND UNITS FULLY PAID)	208	\$116.5100	\$24,234.08	1.52%
IEU - ISHS EUROPE ETF ETF UNITS (EXCHANGE TRADED FUND UNITS FULLY PAID)	230	\$59.5500	\$13,696.50	0.86%
IJP - ISHS MSCI JAPAN ETF ETF UNITS (EXCHANGE TRADED FUND UNITS FULLY PAID)	188	\$80.9100	\$15,211.08	0.95%
IVV - ISHARES S&P 500 ETF ETF UNITS (EXCHANGE TRADED FUND UNITS FULLY PAID)	35	\$446.3700	\$15,622.95	0.98%
LLC - LENDLEASE GROUP STAPLED (FULLY PAID ORDINARY/UNITS STAPLED SECURITIES)	6,000	\$12.3700	\$74,220.00	4.66%
MMS - MCMILLAN SHAKESPEARE FPO (ORDINARY FULLY PAID)	3,000	\$9.0800	\$27,240.00	1.71%
MQG - MACQUARIE GROUP LTD FPO (ORDINARY FULLY PAID)	525	\$118.6000	\$62,265.00	3.91%
MSV - MITCHELL SERVICES FPO (ORDINARY FULLY PAID)	15,500	\$0.5350	\$8,292.50	0.52%
MYX - MAYNE PHARMA LTD FPO (ORDINARY FULLY PAID)	10,000	\$0.3850	\$3,850.00	0.24%
NAB - NATIONAL AUST. BANK FPO (ORDINARY FULLY PAID)	3,198	\$18.2200	\$58,267.56	3.66%
NDQ - BETASHARESNASDAQ100 ETF UNITS (EXCHANGE TRADED FUND UNITS FULLY PAID)	1,000	\$24.7300	\$24,730.00	1.55%
PE1 - PENGANA PRIVATE UNITS (ORDINARY UNITS FULLY PAID)	26,640	\$1.3350	\$35,564.40	2.23%
PIA - PENGANA INT EQU LTD FPO (ORDINARY FULLY PAID)	20,000	\$1.0700	\$21,400.00	1.34%
QUB - QUBE HOLDINGS LTD FPO (ORDINARY FULLY PAID)	6,350	\$2.9100	\$18,478.50	1.16%
RHC - RAMSAY HEALTH CARE FPO (ORDINARY FULLY PAID)	1,320	\$66.5200	\$87,806.40	5.51%
SHL - SONIC HEALTHCARE FPO (ORDINARY FULLY PAID)	2,000	\$30.4300	\$60,860.00	3.82%
STO - SANTOS LTD FPO (ORDINARY FULLY PAID)	4,000	\$5.3000	\$21,200.00	1.33%

Portfolio Valuation

30 JUNE 2020



Portfolio	Units	Unit Price	Portfolio Value	% of Portfolio
STW - SPDR 200 FUND ETF UNITS (EXCHANGE TRADED FUND UNITS FULLY PAID)	400	\$54.6800	\$21,872.00	1.37%
SYD - SYD AIRPORT STAPLED (FULLY PAID ORDINARY/UNITS STAPLED SECURITIES)	2,500	\$5.6700	\$14,175.00	0.89%
SYR - SYRAH RESOURCES FPO (ORDINARY FULLY PAID)	3,000	\$0.2750	\$825.00	0.05%
TAH - TABCORP HOLDINGS LTD FPO (ORDINARY FULLY PAID)	12,000	\$3.3800	\$40,560.00	2.54%
TCL - TRANSURBAN GROUP STAPLED (FULLY PAID ORDINARY/UNITS STAPLED SECURITIES)	5,962	\$14.1300	\$84,243.06	5.29%
VAF - VNGD AUS FI ETF UNITS (EXCHANGE TRADED FUND UNITS FULLY PAID)	442	\$52.8200	\$23,346.44	1.46%
VAP - VNGD AUS PROP SEC ETF UNITS (EXCHANGE TRADED FUND UNITS FULLY PAID)	258	\$69.3700	\$17,897.46	1.12%
VEU - VNGD ALL-WORLD EX-US CDI 1:1 (CHESS DEPOSITARY INTERESTS 1:1)	394	\$69.3000	\$27,304.20	1.71%
WAM - WAM CAPITAL LIMITED FPO (ORDINARY FULLY PAID)	2,000	\$1.8200	\$3,640.00	0.23%
WAX - WAM RESEARCH LTD FPO (ORDINARY FULLY PAID)	9,000	\$1.3200	\$11,880.00	0.75%
WBC - WESTPAC BANKING CORP FPO (ORDINARY FULLY PAID)	3,600	\$17.9500	\$64,620.00	4.05%
WES - WESFARMERS LIMITED FPO (ORDINARY FULLY PAID)	2,000	\$44.8300	\$89,660.00	5.63%
WGB - WAM GLOBAL LIMITED FPO (ORDINARY FULLY PAID)	10,120	\$1.8650	\$18,873.80	1.18%
WLE - WAM LEADERS LIMITED FPO (ORDINARY FULLY PAID)	10,000	\$1.0550	\$10,550.00	0.66%
WMI - WAM MICROCAP LIMITED FPO (ORDINARY FULLY PAID)	9,800	\$1.2200	\$11,956.00	0.75%
WOR - WORLEY LIMITED FPO (ORDINARY FULLY PAID)	2,000	\$8.7200	\$17,440.00	1.09%
WPL - WOODSIDE PETROLEUM FPO (ORDINARY FULLY PAID)	2,000	\$21.6500	\$43,300.00	2.72%
		Sub Total	\$1,551,924.64	97.37%
Cash Accounts			Portfolio Value	% of Portfolio
CDIA - 06716720433203			\$41,946.53	2.63%
		TOTAL	\$1,593,871.17	100.00%

Portfolio Valuation

30 JUNE 2020



This statement only provides information for CDIA accounts that have been designated as the settlement account for your trading account as at 30 June. Please refer to NetBank for interest income from all other CBA accounts.

The Interest shown is net of any non-resident or TFN withholding tax (if applicable). Please refer to Netbank for bank fees paid on your designated CDIA settlement account in the financial year.

This statement contains information relating to trading activity undertaken on this trading account only. For information relating to the linked Margin Loan, please refer to the statement provided for the trading account of the primary loan borrower.

Transaction Summary

1 JULY 2019 - 30 JUNE 2020



\$40,048.00

2893030	2893030 - HIN				Total Buys and Sells			2019 - 2020 Financial Year	
				Total Buys	(inc. Brokerage + G	ST)		\$216,182.21	
				Total Sells	(inc. Brokerage + G	ST)		\$41,784.84	
ARG - AR	GO INVEST	MENTS FPO (OR	DINARY FUL	LY PAID)					
Date	Туре	Quantity	Unit Price	Trade Value	Brokerage+GST	GST	CNote	Total Value	
26-Aug-20	19 Buy	5,000	\$8.0000	\$40,000.00	\$48.00	\$4.36	92107969	\$40,048.00	

BHP - BHP GROUP LIMITED FPO (ORDINARY FULLY PAID)												
Date	Туре	Quantity	Unit Price	Trade Value	Brokerage+GST	GST	CNote	Total Value				
10-Jun-2020	Sell	-1,100	\$38.0000	-\$41,800.00	\$50.16	\$4.56	101133081	-\$41,749.84				
23-Aug-2019	Buy	1,100	\$35.0000	\$38,500.00	\$46.20	\$4.20	92077108	\$38,546.20				
				Sub Total	\$96.36	\$8.76		-\$3,203.64				

Sub Total

\$48.00

\$4.36

CGL - THE CITADEL GRP FPO (ORDINARY FULLY PAID)											
Date	Туре	Quantity	Unit Price	Trade Value	Brokerage+GST	GST	CNote	Total Value			
11-Jun-2020	Buy	2,850	\$3.4500	\$9,832.50	\$19.95	\$1.81	101296090	\$9,852.45			
				Sub Total	\$19.95	\$1.81		\$9,852.45			

CIE - CO	CIE - CONTANGO INC GEN LTD FPO (ORDINARY FULLY PAID)											
Date	Туре	Quantity	Unit Price	Trade Value	Brokerage+GST	GST	CNote	Total Value				
21-May-2020 Buy		16,900	\$.5900	\$9,971.00	\$19.95	\$1.81	100024053	\$9,990.95				
				Sub Total	\$19.95	\$1.81		\$9,990.95				

OMN - ONEMARKET FPO (ORDINARY FULLY PAID)											
Date	Туре	Quantity	Unit Price	Trade Value	Brokerage+GST	GST	CNote	Total Value			
23-Sep-20	19 Sell	-50	\$.9000	-\$45.00	\$10.00	\$0.91	92696569	-\$35.00			
				Sub Total	\$10.00	\$0.91		-\$35.00			

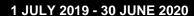
PE1 - PENGANA PRIVATE UNITS (ORDINARY UNITS FULLY PAID)											
Date	Туре	Quantity	Unit Price	Trade Value	Brokerage+GST	GST	CNote	Total Value			
11-Jun-2020 Buy		6,640	\$1.5000	\$9,960.00	\$19.95	\$1.81	101289061	\$9,979.95			
				Sub Total	\$19.95	\$1.81		\$9,979.95			

Transaction Summary



Date	Туре	Quantity	Unit Price	Trade Value	Brokerage+GST	GST	CNote	Total Value
04-May-202		6,350	\$2.5000	\$15,875.00	\$29.95	\$2.72	99205201	\$15,904.95
	·			Sub Total	\$29.95	\$2.72		\$15,904.95
								·
STO - SAN	TOS LTD FP	O (ORDINARY	FULLY PAID))				
Date	Туре	Quantity	Unit Price	Trade Value	Brokerage+GST	GST	CNote	Total Value
28-May-202	0 Buy	4,000	\$5.5500	\$22,200.00	\$29.95	\$2.72	100424832	\$22,229.95
				Sub Total	\$29.95	\$2.72		\$22,229.95
WAX - WA	M RESEARC	H LTD FPO (OF	RDINARY FUL	LLY PAID)				
Date	Туре	Quantity	Unit Price	Trade Value	Brokerage+GST	GST	CNote	Total Value
01-Aug-201	9 Buy	6,678	\$1.4000	\$9,349.20	\$9.96	\$0.91	91559696	\$9,359.16
29-Jul-2019	Buy	322	\$1.4000	\$450.80	\$10.00	\$0.91	91481227	\$460.80
				Sub Total	\$19.96	\$1.82		\$9,819.96
WGB - WA	M GLOBAL I	LIMITED FPO (ORDINARY F	ULLY PAID)				
Date	Туре	Quantity	Unit Price	Trade Value	Brokerage+GST	GST	CNote	Total Value
15-Jun-202	0 Buy	5,120	\$1.9500	\$9,984.00	\$19.95	\$1.81	101511770	\$10,003.95
				Sub Total	\$19.95	\$1.81		\$10,003.95
WMI - WAN	MICROCAF	P LIMITED FPO	•	•				
Date	Туре	Quantity	Unit Price	Trade Value	Brokerage+GST	GST	CNote	Total Value
02-Aug-201	9 Buy	7,800	\$1.2700	\$9,906.00	\$19.95	\$1.81	91597238	\$9,925.95
				Sub Total	\$19.95	\$1.81		\$9,925.95
		ED FPO (ORDIN		•				
Date	Туре	Quantity		Trade Value	Brokerage+GST	GST	CNote	Total Value
22-Jun-202	0 Buy	2,000	\$9.1100	\$18,220.00	\$29.95		101840038	\$18,249.95
				Sub Total	\$29.95	\$2.72		\$18,249.95
MANDE MAND			(ODDIN					
		ROLEUM FPO	•	•	D 1		011	T . (136)
Date	Туре	Quantity	Unit Price	Trade Value	Brokerage+GST	GST 0	CNote	Total Value
03-Jul-2019	L L I I I I	600	\$36.0000	\$21,600.00	\$29.95	\$2.72	90975024	\$21,629.95

Transaction Summary





This statement contains information relating to trading activity undertaken on this trading account only. For information relating to the linked Margin Loan, please refer to the statement provided for the trading account of the primary loan borrower.

The transaction summary is only able to display information available to us. Transactions regarding corporate actions or stock transfers are not included and can be found on your statements as issued by the company or the share registry. Transactions for Issuer Sponsored holdings placed outside of this account are not included in this summary. Links to some of the key share registries can be found below:

Computershare (http://www.computershare.com/au/Pages/default.aspx)
Link Market Services (https://investorcentre.linkmarketservices.com.au/Login.aspx/Login)
Security Transfer Registrars (https://www.securitytransfer.com.au/)
Advanced Share Registry Services (http://www.advancedshare.com.au/Home.aspx)

1 JULY 2019 - 30 JUNE 2020



MARGIN LENDING - 2893030 - HIN

	LIMITED FPO (ORDINAR	Y FULLY PAID)				
Ex-div date	Payment Date	Туре	Dividend per share	Units	Est. Unfranked Amount	Est. Franked Amount	Est. Total Dividend	Est. Franking Credi
09-Apr-2020	28-Apr-2020	Final	\$0.0500	8,000	\$0.00	\$400.00	\$400.00	\$171.43
				Sub Total	\$0.00	\$400.00	\$400.00	\$171.43
AMC - AMCO	R PLC CDI 1:1 ((CDI 1:1 F	OREIGN EXEM	PT NYSE)				
Ex-div date	Payment Date	Туре	Dividend per share	Units	Est. Unfranked Amount	Est. Franked Amount	Est. Total Dividend	Est. Franking Credi
27-May-2020	17-Jun-2020	Interim	\$0.1770	4,000	\$708.00	\$0.00	\$708.00	\$0.00
03-Mar-2020	24-Mar-2020	Interim	\$0.1710	4,000	\$684.00	\$0.00	\$684.00	\$0.00
27-Nov-2019	17-Dec-2019	Interim	\$0.1670	4,000	\$668.00	\$0.00	\$668.00	\$0.00
10-Sep-2019	08-Oct-2019	Final	\$0.1773	4,000	\$709.00	\$0.00	\$709.00	\$0.00
				Sub Total	\$2,769.00	\$0.00	\$2,769.00	\$0.0
Ex-div date	Payment	Туре	Dividend	Units	Est. Unfranked	Est. Franked	Est. Total	Est. Frankin
	Date		per share		Amount	Amount	Dividend	Credi
11-Nov-2019	18-Dec-2019	Final	\$0.8000	3,000	\$720.00	\$1,680.00	\$2,400.00	\$720.00
13-May-2019	01-Jul-2019	Interim	\$0.8000	3,000 Sub Total	\$0.00 \$720.00	\$2,400.00 \$4,080.00	\$4,800.00	\$1,028.5° \$1,748.5 °
ARG - ARGO	INVESTMENTS	FPO (OR		Y PAID)				
Ex-div date	Payment Date	Туре	Dividend per share	Units	Est. Unfranked Amount	Est. Franked Amount	Est. Total Dividend	Est. Franking Credi
14-Feb-2020	06-Mar-2020	Interim	\$0.1600	10,081	\$0.00	\$1,612.96	\$1,612.96	\$691.2
23-Aug-2019	13-Sep-2019	Final	\$0.1700	5,081	\$0.00	\$863.77	\$863.77	\$370.19
				Sub Total	\$0.00	\$2,476.73	\$2,476.73	\$1,061.4
3HP - BHP GI	ROUP LIMITED	FPO (ORI	DINARY FULLY	PAID)				
Ex-div date	Payment Date	Туре	Dividend per share	Units	Est. Unfranked Amount	Est. Franked Amount	Est. Total Dividend	Est. Franking Credi
ZX div date								
	24-Mar-2020	Interim	\$0.9940	2,100	\$0.00	\$2,087.48	\$2,087.48	\$894.63
05-Mar-2020 05-Sep-2019	24-Mar-2020 25-Sep-2019	Interim Final	\$0.9940 \$1.1370	2,100	\$0.00 \$0.00	\$2,087.48 \$2,387.75	\$2,087.48 \$2,387.75	\$894.6



DVD - DIVAINIT	BLES LIMITED	FPO (ORD	INARY FULLY	PAID)				
Ex-div date	Payment Date	Туре	Dividend per share	Units	Est. Unfranked Amount	Est. Franked Amount	Est. Total Dividend	Est. Franking Credit
11-Mar-2020	09-Apr-2020	Interim	\$0.1338	1,000	\$93.70	\$40.10	\$133.80	\$17.19
14-Oct-2019	22-Oct-2019	Interim	\$0.1700	1,000	\$170.00	\$0.00	\$170.00	\$0.00
11-Sep-2019	10-Oct-2019	Final	\$0.1450	1,000	\$101.50	\$43.50	\$145.00	\$18.64
				Sub Total	\$365.20	\$83.60	\$448.80	\$35.83
CGC - COSTA	GROUP HOLE	DINGS FPO	O (ORDINARY	FULLY PAID)			
Ex-div date	Payment Date	Туре	Dividend per share	Units	Est. Unfranked Amount	Est. Franked Amount	Est. Total Dividend	Est. Franking Credit
12-Mar-2020	08-Apr-2020	Final	\$0.0200	3,000	\$0.00	\$60.00	\$60.00	\$25.71
11-Sep-2019	03-Oct-2019	Interim	\$0.0350	3,000	\$0.00	\$105.00	\$105.00	\$45.00
				Sub Total	\$0.00	\$165.00	\$165.00	\$70.71
CIE - CONTAI	NGO INC GEN I	LTD FPO (ORDINARY F	JLLY PAID)				
Ex-div date	Payment Date	Туре	Dividend per share	Units	Est. Unfranked Amount	Est. Franked Amount	Est. Total Dividend	Est. Franking Credit
26-May-2020	09-Jun-2020	Interim	\$0.0096	16,900	\$0.00	\$162.24	\$162.24	\$69.53
				Sub Total	\$0.00	\$162.24	\$162.24	\$69.53
	GROUP FPO (•				
Ex-div date	Payment Date	Туре	Dividend per share	Units	Est. Unfranked Amount	Est. Franked Amount	Est. Total Dividend	Est. Franking Credit
27-Feb-2020	27-Mar-2020	Interim	\$0.3000	2,000	\$0.00	\$600.00	\$600.00	\$257.14
28-Aug-2019	26-Sep-2019	Final	\$0.3550	2,000	\$0.00	\$710.00	\$710.00	\$304.29
				Sub Total	\$0.00	\$1,310.00	\$1,310.00	\$561.43
DJRE - SPDR	DJ GLOBAL R	EIT ETF U	NITS (EXCHA	NGE TRADE	D FUND UNITS FU	LLY PAID)		
Ex-div date	Payment Date	Туре	Dividend per share	Units	Est. Unfranked Amount	Est. Franked Amount	Est. Total Dividend	Est. Franking Credit
30-Dec-2019	13-Jan-2020	Interim	\$0.2532	551	\$139.21	\$0.28	\$139.49	\$0.12
27-Jun-2019	11-Jul-2019	Final	\$0.3837	542	\$207.02	\$0.98	\$207.99	\$0.42
				Sub Total	\$346.23	\$1.26	\$347.48	\$0.54
	MAN GROUP S	TAPLED (FULLY PAID		NITS STAPLED SI			
GMG - GOOD				11!(-	Est. Unfranked	Est. Franked	Est. Total	Est. Franking
<mark>GMG - GOOD</mark> Ex-div date	Payment Date	Туре	Dividend per share	Units	Amount	Amount	Dividend	Credit
	Payment	Type Interim		6,400		Amount \$0.00	Dividend \$960.00	
Ex-div date	Payment Date		per share		Amount			\$0.00 \$0.00



IAF - ISHARE	S COMP BND.	ETF UNITS	S (EXCHANGE	TRADED FU	IND UNITS FULLY	PAID)		
Ex-div date	Payment Date	Туре	Dividend per share	Units	Est. Unfranked Amount	Est. Franked Amount	Est. Total Dividend	Est. Franking Credi
07-Apr-2020	21-Apr-2020	Interim	\$0.5310	208	\$110.46	\$0.00	\$110.46	\$0.0
06-Jan-2020	16-Jan-2020	Interim	\$0.4931	208	\$102.57	\$0.00	\$102.57	\$0.0
10-Oct-2019	22-Oct-2019	Interim	\$0.5943	208	\$123.61	\$0.00	\$123.61	\$0.0
01-Jul-2019	11-Jul-2019	Final	\$0.6578	208	\$136.82	\$0.00	\$136.82	\$0.0
				Sub Total	\$473.46	\$0.00	\$473.46	\$0.00
IEU - ISHS EU	ROPE ETF ET	F UNITS (E	EXCHANGE T	RADED FUND	UNITS FULLY PA	AID)		
Ex-div date	Payment Date	Туре	Dividend per share	Units	Est. Unfranked Amount	Est. Franked Amount	Est. Total Dividend	Est. Franking Credi
24-Dec-2019	08-Jan-2020	Interim	\$0.3462	230	\$79.63	\$0.00	\$79.63	\$0.00
01-Jul-2019	11-Jul-2019	Interim	\$1.4051	230	\$323.17	\$0.00	\$323.17	\$0.00
				Sub Total	\$402.80	\$0.00	\$402.80	\$0.00
LIP - ISHS MS	CL JAPAN ETE	FTF UNIT	S (EXCHANG	F TRADED F	UND UNITS FULLY	(PAID)		
Ex-div date	Payment	Type	Dividend	Units	Est. Unfranked	Est. Franked	Est. Total	Est. Franking
=x arr date	Date	. , , ,	per share	0 11110	Amount	Amount	Dividend	Credi
24-Dec-2019	08-Jan-2020	Interim	\$0.8606	188	\$161.80	\$0.00	\$161.80	\$0.00
01-Jul-2019	11-Jul-2019	Interim	\$0.6244	188	\$117.39	\$0.00	\$117.39	\$0.00
				Sub Total	\$279.19	\$0.00	\$279.19	\$0.00
IVV - ISHARE	S S&P 500 ETF	ETF UNIT	S (EXCHANG	E TRADED F	UND UNITS FULL	Y PAID)		
Ex-div date	Payment Date	Туре	Dividend per share	Units	Est. Unfranked Amount	Est. Franked Amount	Est. Total Dividend	Est. Franking Credi
01-Apr-2020	15-Apr-2020	Interim	\$2.1978	35	\$76.92	\$0.00	\$76.92	\$0.00
24-Dec-2019	08-Jan-2020	Interim	\$2.5038	35	\$87.63	\$0.00	\$87.63	\$0.00
02-Oct-2019	14-Oct-2019	Interim	\$1.8167	35	\$63.58	\$0.00	\$63.58	\$0.00
01-Jul-2019	11-Jul-2019	Interim	\$2.2722	35	\$79.53	\$0.00	\$79.53	\$0.00
				Sub Total	\$307.66	\$0.00	\$307.66	\$0.00
LLC - LENDLE	FASE GROUP	STAPI FD	/FULLY PAID	ORDINARY/I	JNITS STAPLED S	FCURITIES)		
Ex-div date	Payment Date	Туре	Dividend per share	Units	Est. Unfranked Amount	Est. Franked Amount	Est. Total Dividend	Est. Franking Credi
	17-Mar-2020	Interim	\$0.3000	6,000	\$1,800.00	\$0.00	\$1,800.00	\$0.00
27-Feb-2020		Final	\$0.3000	6,000	\$1,800.00	\$0.00	\$1,800.00	\$0.00
27-Feb-2020 23-Aug-2019	16-Sep-2019	i ii iai						
	16-Sep-2019	i ii icai		Sub Total	\$3,600.00	\$0.00	\$3,600.00	\$0.0
23-Aug-2019					·	\$0.00	\$3,600.00	\$0.0
23-Aug-2019	LAN SHAKESI Payment		Dividend		D) Est. Unfranked	Est. Franked	Est. Total	Est. Franking
23-Aug-2019 MMS - MCMIL Ex-div date	LAN SHAKESF Payment Date	PEARE FP Type	Dividend per share	<mark>′ FULLY PAII</mark> Units	Est. Unfranked Amount	Est. Franked Amount	Est. Total Dividend	Est. Franking Credi
23-Aug-2019 MMS - MCMIL Ex-div date 05-Mar-2020	LAN SHAKESP Payment Date 20-Mar-2020	PEARE FP Type Interim	Dividend per share \$0.3400	' FULLY PAII Units 3,000	Est. Unfranked Amount \$0.00	Est. Franked Amount \$1,020.00	Est. Total Dividend \$1,020.00	Est. Franking Credi \$437.14
23-Aug-2019 MMS - MCMIL Ex-div date	LAN SHAKESF Payment Date	PEARE FP Type	Dividend per share	<mark>′ FULLY PAII</mark> Units	Est. Unfranked Amount	Est. Franked Amount	Est. Total Dividend	Est. Franking Credi



1 JULY 20	019 - 30 JUNE	2020						
MQG - MACQ	UARIE GROUP	LTD FPO	(ORDINARY I	FULLY PAID)				
Ex-div date	Payment Date	Туре	Dividend per share	Units	Est. Unfranked Amount	Est. Franked Amount	Est. Total Dividend	Est. Franking Credit
11-Nov-2019	18-Dec-2019	Interim	\$2.5000	525	\$787.50	\$525.00	\$1,312.50	\$225.00
13-May-2019	03-Jul-2019	Final	\$3.6000	400	\$792.00	\$648.00	\$1,440.00	\$277.71
				Sub Total	\$1,579.50	\$1,173.00	\$2,752.50	\$502.71
MSV - MITCHI	ELL SERVICES	FPO (OR	DINARY FULL	Y PAID)				
Ex-div date	Payment Date	Туре	Dividend per share	Units	Est. Unfranked Amount	Est. Franked Amount	Est. Total Dividend	Est. Franking Credit
27-Jun-2019	30-Jul-2019	Interim	\$0.0010	155,000	\$0.00	\$155.00	\$155.00	\$66.43
				Sub Total	\$0.00	\$155.00	\$155.00	\$66.43
NAB - NATIO	NAL AUST. BA	NK FPO (ORDINARY FU	ILLY PAID)				
Ex-div date	Payment Date	Туре	Dividend per share	Units	Est. Unfranked Amount	Est. Franked Amount	Est. Total Dividend	Est. Franking Credit
14-Nov-2019	12-Dec-2019	Final	\$0.8300	2,500	\$0.00	\$2,075.00	\$2,075.00	\$889.29
14-May-2019	03-Jul-2019	Interim	\$0.8300	2,500	\$0.00	\$2,075.00	\$2,075.00	\$889.29
				Sub Total	\$0.00	\$4,150.00	\$4,150.00	\$1,778.58
NDQ - BETAS	HARESNASDA	Q100 ETF	UNITS (EXC	HANGE TRAI	DED FUND UNITS I	FULLY PAID)		
Ex-div date	Payment Date	Туре	Dividend per share	Units	Est. Unfranked Amount	Est. Franked Amount	Est. Total Dividend	Est. Franking Credit
02-Jan-2020	17-Jan-2020	Interim	\$0.0348	1,000	\$34.85	\$0.00	\$34.85	\$0.00
01-Jul-2019	16-Jul-2019	Final	\$0.4383	1,000	\$438.31	\$0.00	\$438.31	\$0.00
				Sub Total	\$473.16	\$0.00	\$473.16	\$0.00
	NA PRIVATE U	•						
Ex-div date	Payment Date	Туре	Dividend per share	Units	Est. Unfranked Amount	Est. Franked Amount	Est. Total Dividend	Est. Franking Credit
18-Jun-2020	30-Jun-2020	Final	\$0.0125	26,640	\$333.00	\$0.00	\$333.00	\$0.00
23-Mar-2020	31-Mar-2020	Interim	\$0.0125	20,000	\$250.00	\$0.00	\$250.00	\$0.00
02-Jan-2020	15-Jan-2020	Interim	\$0.0250	20,000	\$500.00	\$0.00	\$500.00	\$0.00
				Sub Total	\$1,083.00	\$0.00	\$1,083.00	\$0.00
PIA - PENGAN	NA INT EQU LT	D FPO (O	RDINARY FUL	LY PAID)				
Ex-div date	Payment Date	Туре	Dividend per share	Units	Est. Unfranked Amount	Est. Franked Amount	Est. Total Dividend	Est. Franking Credit
08-Apr-2020	30-Apr-2020	Interim	\$0.0250	20,000	\$0.00	\$500.00	\$500.00	\$214.29
04-Nov-2019	19-Nov-2019	Final	\$0.0350	20,000	\$230.00	\$470.00	\$700.00	\$201.43
				Sub Total	\$230.00	\$970.00	\$1,200.00	\$415.72



				JLLY PAID)				
Ex-div date	Payment Date	Туре	Dividend per share	Units	Est. Unfranked Amount	Est. Franked Amount	Est. Total Dividend	Est. Franking Credit
05-Mar-2020	27-Mar-2020	Interim	\$0.6250	1,000	\$0.00	\$625.00	\$625.00	\$267.86
05-Sep-2019	30-Sep-2019	Final	\$0.9150	1,000	\$0.00	\$915.00	\$915.00	\$392.14
				Sub Total	\$0.00	\$1,540.00	\$1,540.00	\$660.00
SHI - SONIC I	HEALTHCARE	FPO (ORI	NINARY FIII I	V PAIN)				
Ex-div date	Payment	Type	Dividend	Units	Est. Unfranked	Est. Franked	Est. Total	Est. Franking
	Date		per share		Amount	Amount	Dividend	Credit
10-Mar-2020	25-Mar-2020	Interim	\$0.3400	2,000	\$476.00	\$204.00	\$680.00	\$87.43
10-Sep-2019	25-Sep-2019	Final	\$0.5100	2,000	\$714.00	\$306.00	\$1,020.00	\$131.14
				Sub Total	\$1,190.00	\$510.00	\$1,700.00	\$218.57
STW - SPDR 2	00 FUND ETF	UNITS (E)	CHANGE TRA	ADED FUND	UNITS FULLY PAI	D)		
Ex-div date	Payment Date	Туре	Dividend per share	Units	Est. Unfranked Amount	Est. Franked Amount	Est. Total Dividend	Est. Franking Credit
30-Mar-2020	14-Apr-2020	Interim	\$0.4724	400	\$32.16	\$156.80	\$188.96	\$67.20
30-Dec-2019	13-Jan-2020	Interim	\$0.6007	400	\$90.28	\$150.00	\$240.28	\$64.29
27-Sep-2019	11-Oct-2019	Interim	\$0.8217	400	\$46.51	\$282.16	\$328.67	\$120.93
27-Jun-2019	11-Jul-2019	Final	\$0.7682	400	\$140.72	\$166.56	\$307.28	\$71.38
				Sub Total	\$309.67	\$755.52	\$1,065.19	\$323.80
OVD OVD AIR	DODT CTADI	ED /EULL	V DAID ODDIA	IADV/IIIITO	OTABLED OFOUR	TIEO\		
		•			STAPLED SECURI	•	Fat Tatal	Fat Frankins
Ex-div date	Payment Date	Туре	Dividend per share	Units	Est. Unfranked Amount	Est. Franked Amount	Est. Total Dividend	Est. Franking Credit
30-Dec-2019	14-Feb-2020	Final	\$0.1950	2,500	\$487.50	\$0.00	\$487.50	\$0.00
27-Jun-2019	15-Aug-2019	Interim	\$0.1950	2,500	\$487.50	\$0.00	\$487.50	\$0.00
				Sub Total	\$975.00	\$0.00	\$975.00	\$0.00
TAH - TABCO	RP HOLDINGS	I TD FPO	(ORDINARY I	FULLY PAID)				
Ex-div date	Payment Date	Туре	Dividend per share	Units	Est. Unfranked Amount	Est. Franked Amount	Est. Total Dividend	Est. Franking Credit
24-Feb-2020	18-Mar-2020	Interim	\$0.1100	12,000	\$0.00	\$1,320.00	\$1,320.00	\$565.71
21-Aug-2019	20-Sep-2019	Final	\$0.1100	12,000	\$0.00	\$1,320.00	\$1,320.00	\$565.71
				Sub Total	\$0.00	\$2,640.00	\$2,640.00	\$1,131.42
			_ /					
			•		Y/UNITS STAPLED	•		
Ex-div date	Payment Date	Туре	Dividend per share	Units	Est. Unfranked Amount	Est. Franked Amount	Est. Total Dividend	Est. Franking Credit
30-Dec-2019	14-Feb-2020	Interim	\$0.3100	5,962	\$1,728.98	\$119.24	\$1,848.22	\$51.10
27-Jun-2019	09-Aug-2019	Final	\$0.3000	4,937	\$1,382.36	\$98.74	\$1,481.10	\$42.32
21-0011-2019								



AF - VNGD A	NOS FIEIF UN	II S (EXCH	ANGE IKADI	בט דטאט טא	ITS FULLY PAID)			
Ex-div date	Payment Date	Туре	Dividend per share	Units	Est. Unfranked Amount	Est. Franked Amount	Est. Total Dividend	Est. Frankinç Credi
01-Apr-2020	20-Apr-2020	Interim	\$0.3741	442	\$165.33	\$0.00	\$165.33	\$0.00
02-Jan-2020	17-Jan-2020	Interim	\$0.3370	442	\$148.95	\$0.00	\$148.95	\$0.00
01-Oct-2019	16-Oct-2019	Interim	\$0.2361	442	\$104.35	\$0.00	\$104.35	\$0.00
01-Jul-2019	16-Jul-2019	Final	\$0.3098	442	\$136.94	\$0.00	\$136.94	\$0.00
				Sub Total	\$555.57	\$0.00	\$555.57	\$0.00
VAP - VNGD A	AUS PROP SEC	ETF UNI	rs (exchang	SE TRADED I	FUND UNITS FULL	Y PAID)		
Ex-div date	Payment Date	Туре	Dividend per share	Units	Est. Unfranked Amount	Est. Franked Amount	Est. Total Dividend	Est. Franking Credit
01-Apr-2020	20-Apr-2020	Interim	\$0.6624	258	\$151.45	\$19.45	\$170.90	\$8.34
02-Jan-2020	17-Jan-2020	Interim	\$0.8749	258	\$225.48	\$0.23	\$225.72	\$0.10
01-Oct-2019	16-Oct-2019	Interim	\$0.5134	258	\$126.47	\$5.99	\$132.46	\$2.57
01-Jul-2019	16-Jul-2019	Final	\$2.5281	258	\$645.34	\$6.91	\$652.26	\$2.96
				Sub Total	\$1,148.74	\$32.58	\$1,181.34	\$13.97
VEIL- VNGD A	MU-WORLD E	Y-IIS CDI ²	I-1 (CHESS D	FPOSITARY	INTERESTS 1:1)			
Ex-div date	Payment	Туре	Dividend	Units	Est. Unfranked	Est. Franked	Est. Total	Est. Franking
	Date	71.	per share		Amount	Amount	Dividend	Credi
23-Mar-2020	22-Apr-2020	Interim	\$0.1578	394	\$62.19	\$0.00	\$62.19	\$0.00
24-Dec-2019	24-Jan-2020	Interim	\$0.7157	394	\$281.99	\$0.00	\$281.99	\$0.00
25-Sep-2019	23-Oct-2019	Interim	\$0.4101	394	\$161.59	\$0.00	\$161.59	\$0.00
				Sub Total	\$505.77	\$0.00	\$505.77	\$0.00
WAM - WAM (CAPITAL LIMIT	ED FPO (ORDINARY FU	JLLY PAID)				
Ex-div date	Payment Date	Туре	Dividend per share	Units	Est. Unfranked Amount	Est. Franked Amount	Est. Total Dividend	Est. Franking Credit
20-Apr-2020	28-Apr-2020	Interim	\$0.0775	2,000	\$0.00	\$155.00	\$155.00	\$66.43
17-Oct-2019	25-Oct-2019	Final	\$0.0775	2,000	\$0.00	\$155.00	\$155.00	\$66.43
				Sub Total	\$0.00	\$310.00	\$310.00	\$132.86
WAX - WAM R	RESEARCH LTI	D FPO (OF	DINARY FUL	LY PAID)				
Ex-div date	Payment Date	Туре	Dividend per share	Units	Est. Unfranked Amount	Est. Franked Amount	Est. Total Dividend	Est. Franking Credit
06-Apr-2020	21-Apr-2020	Interim	\$0.0490	9,000	\$0.00	\$441.00	\$441.00	\$189.00
04-Oct-2019	18-Oct-2019	Final	\$0.0485	9,000	\$0.00	\$436.50	\$436.50	\$187.07
				Sub Total	\$0.00	\$877.50	\$877.50	\$376.07
WBC - WESTF	PAC BANKING	CORP FP	O (ORDINARY	' FULLY PAII	D)			
Ex-div date	Payment Date	Туре	Dividend per share	Units	Est. Unfranked Amount	Est. Franked Amount	Est. Total Dividend	Est. Franking Credi
12-Nov-2019	20-Dec-2019	Final	\$0.8000	3,600	\$0.00	\$2,880.00	\$2,880.00	\$1,234.29
				Sub Total	\$0.00	\$2,880.00	\$2,880.00	\$1,234.29



Ex-div date	Payment	Type	DRDINARY FU Dividend	Units	Est. Unfranked	Est. Franked	Est. Total	Est. Franking
LX div date	Date	Турс	per share	O.III.O	Amount	Amount	Dividend	Cred
24-Feb-2020	31-Mar-2020	Interim	\$0.7500	2,000	\$0.00	\$1,500.00	\$1,500.00	\$642.8
30-Aug-2019	09-Oct-2019	Final	\$0.7800	2,000	\$0.00	\$1,560.00	\$1,560.00	\$668.5
				Sub Total	\$0.00	\$3,060.00	\$3,060.00	\$1,311.4
WGB - WAM	GLOBAL LIMIT	ED FPO (C	ORDINARY FU	LLY PAID)				
Ex-div date	Payment Date	Туре	Dividend per share	Units	Est. Unfranked Amount	Est. Franked Amount	Est. Total Dividend	Est. Frankin Cred
15-Apr-2020	28-Apr-2020	Interim	\$0.0300	5,000	\$0.00	\$150.00	\$150.00	\$64.2
11-Oct-2019	25-Oct-2019	Final	\$0.0200	5,000	\$0.00	\$100.00	\$100.00	\$42.8
				Sub Total	\$0.00	\$250.00	\$250.00	\$107.1
WIF-WAMI	EADERS LIMIT	TED EPO (ORDINARY FI	II I Y PAID)				
Ex-div date	Payment Date	Туре	Dividend per share	Units	Est. Unfranked Amount	Est. Franked Amount	Est. Total Dividend	Est. Franking Credi
15-Apr-2020	28-Apr-2020	Interim	\$0.0325	10,000	\$0.00	\$325.00	\$325.00	\$139.2
11-Oct-2019	25-Oct-2019	Final	\$0.0300	10,000	\$0.00	\$300.00	\$300.00	\$128.5
				Sub Total	\$0.00	\$625.00	\$625.00	\$267.8
						Est. Franked		
EX-div date								
Ex-div date	Payment Date	Type	Dividend per share	Units	Est. Unfranked Amount	Amount	Est. Total Dividend	Cred
06-Apr-2020	Date 21-Apr-2020	Interim	per share \$0.0300	9,800	Amount \$0.00	Amount \$294.00	Dividend \$294.00	Cred \$126.0
	Ďate		per share		Amount	Amount	Dividend	\$126.0 \$189.0
06-Apr-2020	Date 21-Apr-2020	Interim	per share \$0.0300	9,800 9,800	\$0.00 \$0.00	Amount \$294.00 \$441.00	Dividend \$294.00 \$441.00	\$126.0 \$189.0
06-Apr-2020 04-Oct-2019	Date 21-Apr-2020	Interim Final	per share \$0.0300 \$0.0450	9,800 9,800 Sub Total	\$0.00 \$0.00	Amount \$294.00 \$441.00	Dividend \$294.00 \$441.00	\$126.0 \$189.0
06-Apr-2020 04-Oct-2019	Ďate 21-Apr-2020 18-Oct-2019	Interim Final	per share \$0.0300 \$0.0450	9,800 9,800 Sub Total	\$0.00 \$0.00	Amount \$294.00 \$441.00	Dividend \$294.00 \$441.00	\$126.0 \$189.0 \$315.0
06-Apr-2020 04-Oct-2019 WPL - WOOD	Date 21-Apr-2020 18-Oct-2019 SIDE PETROLE Payment	Interim Final	\$0.0300 \$0.0450 CORDINARY F	9,800 9,800 Sub Total	\$0.00 \$0.00 \$0.00	\$294.00 \$441.00 \$735.00	Dividend \$294.00 \$441.00 \$735.00 Est. Total	\$126.0 \$189.0 \$315.0 Est. Franking Cred
06-Apr-2020 04-Oct-2019 WPL - WOOD Ex-div date	Date 21-Apr-2020 18-Oct-2019 SIDE PETROLE Payment Date	Interim Final EUM FPO (\$0.0300 \$0.0450 (ORDINARY For Dividend per share)	9,800 9,800 Sub Total ULLY PAID) Units	\$0.00 \$0.00 \$0.00	\$294.00 \$441.00 \$735.00 Est. Franked Amount	\$294.00 \$441.00 \$735.00 Est. Total Dividend	\$126.0 \$189.0 \$315.0 Est. Frankin Cred \$712.5
06-Apr-2020 04-Oct-2019 WPL - WOOD Ex-div date 24-Feb-2020	Date 21-Apr-2020 18-Oct-2019 SIDE PETROLE Payment Date 20-Mar-2020	Interim Final EUM FPO (Type Final	\$0.0300 \$0.0450 \$0.0450 CORDINARY FOR Dividend per share \$0.8313	9,800 9,800 Sub Total ULLY PAID) Units 2,000	\$0.00 \$0.00 \$0.00 \$0.00 Est. Unfranked Amount \$0.00	\$294.00 \$441.00 \$735.00 \$Fanked Amount \$1,662.64	Dividend \$294.00 \$441.00 \$735.00 Est. Total Dividend \$1,662.64	\$126.0 \$189.0 \$315.0 Est. Frankin Cred \$712.5 \$456.3
06-Apr-2020 04-Oct-2019 WPL - WOOD Ex-div date 24-Feb-2020	Date 21-Apr-2020 18-Oct-2019 SIDE PETROLE Payment Date 20-Mar-2020	Interim Final EUM FPO (Type Final	\$0.0300 \$0.0450 \$0.0450 CORDINARY FOR Dividend per share \$0.8313	9,800 9,800 Sub Total ULLY PAID) Units 2,000 2,000	\$0.00 \$0.00 \$0.00 \$0.00 Est. Unfranked Amount \$0.00	\$294.00 \$441.00 \$735.00 Est. Franked Amount \$1,662.64 \$1,064.77	Dividend \$294.00 \$441.00 \$735.00 Est. Total Dividend \$1,662.64 \$1,064.77	\$126.0 \$189.0 \$315.0 Est. Frankin Cred \$712.5 \$456.3 \$1,168.8
06-Apr-2020 04-Oct-2019 WPL - WOOD Ex-div date 24-Feb-2020 26-Aug-2019	Date 21-Apr-2020 18-Oct-2019 SIDE PETROLE Payment Date 20-Mar-2020 20-Sep-2019	Interim Final EUM FPO (Type Final Interim	per share \$0.0300 \$0.0450 (ORDINARY FO Dividend per share \$0.8313 \$0.5324	9,800 9,800 Sub Total ULLY PAID) Units 2,000 2,000 Sub Total	## Amount	### Amount \$294.00 \$441.00 \$735.00 ##################################	Dividend \$294.00 \$441.00 \$735.00 Est. Total Dividend \$1,662.64 \$1,064.77 \$2,727.41	\$126.0 \$189.0 \$315.0 Est. Frankin Cred \$712.5 \$456.3 \$1,168.8
06-Apr-2020 04-Oct-2019 WPL - WOOD Ex-div date 24-Feb-2020 26-Aug-2019	Date 21-Apr-2020 18-Oct-2019 SIDE PETROLE Payment Date 20-Mar-2020 20-Sep-2019 DINTERES	Interim Final EUM FPO (Type Final Interim	per share \$0.0300 \$0.0450 (ORDINARY FO Dividend per share \$0.8313 \$0.5324	9,800 9,800 Sub Total ULLY PAID) Units 2,000 2,000 Sub Total	## Amount	### Amount \$294.00 \$441.00 \$735.00 ##################################	Dividend \$294.00 \$441.00 \$735.00 Est. Total Dividend \$1,662.64 \$1,064.77 \$2,727.41	\$126.0 \$189.0 \$315.0 \$315.0 Est. Franking Cred \$712.5 \$456.3 \$1,168.8
06-Apr-2020 04-Oct-2019 WPL - WOOD Ex-div date 24-Feb-2020 26-Aug-2019	Date 21-Apr-2020 18-Oct-2019 SIDE PETROLE Payment Date 20-Mar-2020 20-Sep-2019 DINTERES	Interim Final EUM FPO (Type Final Interim	per share \$0.0300 \$0.0450 (ORDINARY FO Dividend per share \$0.8313 \$0.5324	9,800 9,800 Sub Total ULLY PAID) Units 2,000 2,000 Sub Total	## Amount	### Amount \$294.00 \$441.00 \$735.00 ##################################	Dividend \$294.00 \$441.00 \$735.00 Est. Total Dividend \$1,662.64 \$1,064.77 \$2,727.41	\$126.0 \$189.0 \$315.0 \$315.0 Est. Frankin Cred \$712.5 \$456.3 \$1,168.8 \$16,707.05
06-Apr-2020 04-Oct-2019 WPL - WOOD Ex-div date 24-Feb-2020 26-Aug-2019 ESTIMATE No data availab	Date 21-Apr-2020 18-Oct-2019 SIDE PETROLE Payment Date 20-Mar-2020 20-Sep-2019 DINTERES	Interim Final Type Final Interim	per share \$0.0300 \$0.0450 CORDINARY F Dividend per share \$0.8313 \$0.5324	9,800 9,800 Sub Total ULLY PAID) Units 2,000 2,000 Sub Total TOTAL	## Amount	### Amount \$294.00 \$441.00 \$735.00 ##################################	Dividend \$294.00 \$441.00 \$735.00 Est. Total Dividend \$1,662.64 \$1,064.77 \$2,727.41	\$126.0 \$189.0 \$315.0 \$315.0 Est. Frankin Cred \$712.5 \$456.3 \$1,168.8 \$16,707.05
06-Apr-2020 04-Oct-2019 WPL - WOOD Ex-div date 24-Feb-2020 26-Aug-2019 ESTIMATE No data availab	Date 21-Apr-2020 18-Oct-2019 SIDE PETROLE Payment Date 20-Mar-2020 20-Sep-2019 D INTERES Dile	Interim Final Type Final Interim	per share \$0.0300 \$0.0450 CORDINARY F Dividend per share \$0.8313 \$0.5324	9,800 9,800 Sub Total ULLY PAID) Units 2,000 2,000 Sub Total TOTAL	## Amount	### Amount \$294.00 \$441.00 \$735.00 ##################################	Dividend \$294.00 \$441.00 \$735.00 Est. Total Dividend \$1,662.64 \$1,064.77 \$2,727.41	Est. Franking

1 JULY 2019 - 30 JUNE 2020



This statement only provides information for CDIA accounts that have been designated as the settlement account for your trading account as at 30 June. Please refer to NetBank for interest income from all other CBA accounts.

The Interest shown is net of any non-resident or TFN withholding tax (if applicable). Please refer to Netbank for bank fees paid on your designated CDIA settlement account in the financial year.

(1) This is an estimate prepared by CommSec based upon units that you hold in accordance with our records. Your actual entitlement will be determined by whether or not a company's share registry shows you as owning shares at the relevant record dates. Amounts that may have been withheld for failing to provide your tax file number to your share registries are not disclosed on this report.

Dividends are estimated by CommSec based on the total registered Units held on the Record Date of the dividend. The following fields are estimated in accordance with the calculations outlined below:

- (a) Units = Total registered units of security held on the Record Date of the dividend
- (b) Est. Unfranked Amount = Units X Dividend per security X Unfranked % (c) Est. Franked Amount = Units X Dividend per security X Franked %
- (d) Est. Franking Credit = (Est. Franked Amount X company tax rate)/(100 company tax rate)
- (e) Est. Total Dividend = Units x Dividend per security

(2) If you have total franking credit amounts greater than \$5,000, in order to be eligible to claim the benefit of the franking credit, you must have held the security for at least 45 consecutive days, not including date of purchase and date of sale. Where the 45 day holding requirement has not been satisfied, the holding period rule (also known as the 45 day rule) may apply to deny the franking credits attached to the dividend received in respect of the particular security. If you have bought shares in the special 2 day trading period that is available after a company's shares go 'ex-dividend' then you may not be entitled to franking credits on these shares. If that situation applies to you please speak to your tax adviser.

Please refer to your dividend statement provided by the Share Registry for any foreign tax credits you may be entitled to and breakdown of any trust distribution you may have received.

For details of the components of your ASX listed trust distributions you will need to refer to the Annual Tax Statement issued by the trust manager.

This statement is issued by Commonwealth Securities Limited ABN 60 067 254 399 AFSL 238814 ("CommSec"), a participant of the ASX Group and Chi-X Australia. CommSec is a wholly owned but non-guaranteed subsidiary of Commonwealth Bank of Australia Group ("CBA"). Information contained in this statement is believed to be accurate at the time the statement is generated. CBA and its subsidiaries do not accept any liability for any errors or omissions contained in this statement, or any responsibility for any action taken in reliance on this statement. This statement is a summary document only and it is not intended to replace any document which contains information that may be required for taxation purposes. You should therefore retain your CHESS statements, dividend statements, confirmation contract notes and bank account statements for your records in this regard. If there are any errors in this statement, please contact us on 13 15 19. The total brokerage outlined does not include any rebates you may have received over the financial year. Please refer to your transaction statement records for any rebates you may have received for the report period. This report only includes dividends paid for holdings held with CommSec. Any dividends paid (based on the ex-dividend date) prior to holdings being transferred to CommSec are not included in this report. This report may not include information on some accounts if you have switched products during the financial year. CommSec is not a registered tax practitioner and the information provided in this report does not constitute tax advice. The above information whilst based upon your holdings only takes into account those of your circumstances of which we are aware. It is recommended that you provide the report to your tax adviser or accountant in order that your particular circumstances can be properly addressed.

Address Commonwealth Securities Locked Bag 22, Australia Square NSW 1215 | Enquiries 13 15 19 | www.commsec.com.au

1 JULY 2019 - 30 JUNE 2020



GLOSSARY

Ex-dividend date

Units The number of registered securities that you own.

Unit Price The Portfolio Valuation 'Unit Price' is calculated using a 'Reference' Price provided by the ASX which takes into account an adjustment to determine value at Close of

Market if the Security does not trade in the Closing Single Price Auction on the Valuation Date.

Brokerage The fee or charge that is paid by you when transacting a buy or sell.

Holder Identification Number (HIN) When you are CHESS sponsored with a Broker you will be issued a unique number, called a HIN. Multiple holdings can be registered under the single HIN. A HIN starts

with the letter X and usually followed by 10 numbers, e.g. X0001234567.

Dividend A dividend is a payment made to shareholders from the company. This payment is a portion of the company's profits. ASX listed companies typically pay dividends twice a year, usually as an 'interim' dividend and a 'final dividend'. From time to time, a company may also pay a 'special' dividend.

The ex-dividend date occurs two business days before the company's Record Date. To be entitled to a dividend a shareholder must have purchased the shares before

Interim dividend A dividend paid during a year representing a return based on the previous six months' financial performance and the outlook for the future.

Final dividend A dividend paid during a year representing a return based on the previous twelve months' financial performance.

Special dividend A dividend paid by the company outside typical recurring (interim and final) dividend cycle.

Record date The record date is the date the share registries use in determining who is entitled to a dividend or entitlement associated with a security. Those who held the security in

the company and were on the register on the record date are eligible for the entitlement.

Payment date The date on which a declared dividend is scheduled to be paid.

Unfranked dividend Dividends which do not carry a franking credit.

Franked dividend Franked dividends are paid to security holders out of profits on which the company has already paid tax.

Franking /Imputation Credit A franking credit is your share of tax paid by a company on the profits from which your dividend are paid. They are also known as Imputation Credits.

Total subscription Total subscription can include, but are not limited to: CommSecIRESS fees, Morningstar research subscription fees and CommSec share trade alerts.

Other fees Other fees can include, but are not limited to: Off market transfer fees, conditional trading fees, rejection fees, early and late settlement fees, fail fees, SRN query,

rebooking fees, cheque payment fee or cheque dishonour fees and the printing and posting of contract notes.

Corporate action (CA)

Any action initiated by the company or corporation, for the purpose of giving an entitlement to shareholders.