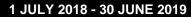
Financial Year Summary

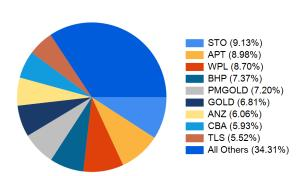




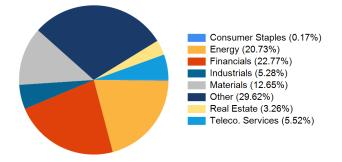
Portfolio Valuation	Account Number	Account Name	Value as at 30 June 2019
Shares	2212352	MR RAVINDER SINGH PRATAP + MS TEESHALDIP KAUR BAL <ravtish SUPER FUND A/C></ravtish 	\$139,590.46
CDIA	12550813	RAVTISH SUPER FUND	\$170,193.71
TOTAL PORTFOLIO VAL	UE		\$309,784.17

Allocation as at 30 June 2019

Shares in your portfolio



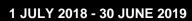
Sectors in your portfolio



Estimated Interest & Dividends	2018-2019 Financial Year
Est. Franked Dividends	\$3,564.88
Est. Unfranked Dividends	\$692.76
Est. Franking Credits	\$1,527.82
Est. Interest Received from Interest Rate Securities	\$0.00
Interest Received from Cash Account(s)	\$1,895.65
TOTAL INCOME	\$6,153.29

Fees & Charges	2018-2019 Financial Year
Total Brokerage (inc. GST)	\$359.10
Total Subscriptions (inc. GST)	\$0.00
Other Fees (inc. GST)	\$0.00
TOTAL FEES & CHARGES	\$359.10

Financial Year Summary





This statement only provides information for CDIA accounts that have been designated as the settlement account for your trading account as at 30 June. Please refer to NetBank for interest income from all other CBA accounts.

The Interest shown is net of any non-resident or TFN withholding tax (if applicable). Please refer to Netbank for bank fees paid on your designated CDIA settlement account in the financial year.

Portfolio Valuation

30 JUNE 2019



SHARES - 2212352 - HIN 58558303

MR RAVINDER SINGH PRATAP + MS TEESHALDIP KAUR BAL <RAVTISH SUPER FUND A/C>

Portfolio	Units	Unit Price	Portfolio Value	% of Portfolio
AC8 - AUSCANN GRP HLGS LTD FPO (ORDINARY FULLY PAID)	5,000	\$0.3350	\$1,675.00	0.54%
AMP - AMP LIMITED FPO (ORDINARY FULLY PAID)	1,000	\$2.1200	\$2,120.00	0.68%
ANZ - ANZ BANKING GRP LTD FPO (ORDINARY FULLY PAID)	300	\$28.2100	\$8,463.00	2.73%
APT - AFTERPAY TOUCH FPO (ORDINARY FULLY PAID)	500	\$25.0700	\$12,535.00	4.05%
BHP - BHP GROUP LIMITED FPO (ORDINARY FULLY PAID)	250	\$41.1600	\$10,290.00	3.32%
BLD - BORAL LIMITED. FPO (ORDINARY FULLY PAID)	500	\$5.1200	\$2,560.00	0.83%
CBA - COMMONWEALTH BANK. FPO (ORDINARY FULLY PAID)	100	\$82.7800	\$8,278.00	2.67%
CETF - VANECK CHINA ASHARE CDI 1:1 (EXCHANGE TRADED FUND CDIS 1:1)	100	\$56.9900	\$5,699.00	1.84%
CYB - CYBG PLC CDI 1:1 (CDI 1:1 FOREIGN EXEMPT LSE)	1,000	\$3.4200	\$3,420.00	1.10%
ERA - ENERGY RESOURCES FPO 'A' (ORDINARY FULLY PAID 'A')	2,000	\$0.1950	\$390.00	0.13%
GOLD - ETFS METALS. ETFS GOLD (ETFS PHYSICAL GOLD)	50	\$190.0000	\$9,500.00	3.07%
IFRA - VANECK INFRASTRUCT ETF UNITS (EXCHANGE TRADED FUND UNITS FULLY PAID)	300	\$21.4300	\$6,429.00	2.08%
LLC - LENDLEASE GROUP STAPLED (FULLY PAID ORDINARY/UNITS STAPLED SECURITIES)	350	\$13.0000	\$4,550.00	1.47%
ORG - ORIGIN ENERGY FPO (ORDINARY FULLY PAID)	500	\$7.3100	\$3,655.00	1.18%
PLS - PILBARA MIN LTD FPO (ORDINARY FULLY PAID)	5,000	\$0.5450	\$2,725.00	0.88%
PMGOLD - GOLD CORPORATION GCBCS (GOLD CORP 0.00 ZAU CALL STR.PROD)	498	\$20.1800	\$10,049.64	3.24%
STO - SANTOS LTD FPO (ORDINARY FULLY PAID)	1,800	\$7.0800	\$12,744.00	4.11%
TCL - TRANSURBAN GROUP STAPLED (FULLY PAID ORDINARY/UNITS STAPLED SECURITIES)	500	\$14.7400	\$7,370.00	2.38%
TLS - TELSTRA CORPORATION. FPO (ORDINARY FULLY PAID)	2,000	\$3.8500	\$7,700.00	2.49%
TRY - TROY RESOURCES LTD FPO (ORDINARY FULLY PAID)	21,756	\$0.0960	\$2,088.58	0.67%
WLD - WELLARD LIMITED FPO (ORDINARY FULLY PAID)	10,000	\$0.0240	\$240.00	0.08%
WPL - WOODSIDE PETROLEUM FPO (ORDINARY FULLY PAID)	334	\$36.3600	\$12,144.24	3.92%
Z1P - ZIP CO LTD. FPO (ORDINARY FULLY PAID)	1,500	\$3.3100	\$4,965.00	1.60%
		Sub Total	\$139,590.46	45.06%
Cash Accounts			Portfolio Value	% of Portfolio
CDIA - 06716712550813			\$170,193.71	54.94%
		TOTAL	\$309,784.17	100.00%

Portfolio Valuation

30 JUNE 2019



This statement only provides information for CDIA accounts that have been designated as the settlement account for your trading account as at 30 June. Please refer to NetBank for interest income from all other CBA accounts.

The Interest shown is net of any non-resident or TFN withholding tax (if applicable). Please refer to Netbank for bank fees paid on your designated CDIA settlement account in the financial year.

1 JULY 2018 - 30 JUNE 2019



MR RAVINDER SINGH PRATAP + MS TEESHALDIP KAUR BAL <RAVTISH SUPER FUND A/C>

Total Buys and Sells	2018 - 2019 Financial Year
Total Buys (inc. Brokerage + GST)	\$67,272.25
Total Sells (inc. Brokerage + GST)	\$25,278.15

AC8 - AU	AC8 - AUSCANN GRP HLGS LTD FPO (ORDINARY FULLY PAID)									
Date	Туре	Quantity	Unit Price	Trade Value	Brokerage+GST	GST	CNote	Total Value		
27-Mar-20	019 Buy	5,000	\$.3900	\$1,950.00	\$19.95	\$1.81	89176279	\$1,969.95		
				Sub Total	\$19.95	\$1.81		\$1,969.95		

AMP - AN	AMP - AMP LIMITED FPO (ORDINARY FULLY PAID)										
Date	Туре	Quantity	Unit Price	Trade Value	Brokerage+GST	GST	CNote	Total Value			
27-Dec-20)18 Buy	1,000	\$2.4000	\$2,400.00	\$19.95	\$1.81	87774245	\$2,419.95			
				Sub Total	\$19.95	\$1.81		\$2,419.95			

APT - AFTERPAY TOUCH FPO (ORDINARY FULLY PAID)										
Date	Туре	Quantity	Unit Price	Trade Value	Brokerage+GST	GST	CNote	Total Value		
16-Apr-2019	Buy	200	\$24.7800	\$4,956.00	\$19.95	\$1.81	89504634	\$4,975.95		
09-Jul-2018	Buy	300	\$9.9300	\$2,979.00	\$19.95	\$1.81	84958041	\$2,998.95		
				Sub Total	\$39.90	\$3.62		\$7,974.90		

BHP - BHP BILLITON LIMITED FPO (ORDINARY FULLY PAID)								
Date	Туре	Quantity	Unit Price	Trade Value	Brokerage+GST	GST	CNote	Total Value
31-Oct-2018	Buy	100	\$31.9500	\$3,195.00	\$19.95	\$1.81	86943543	\$3,214.95
				Sub Total	\$19.95	\$1.81		\$3,214.95

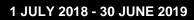
CBA - COMMONWEALTH BANK. FPO (ORDINARY FULLY PAID)									
Date	Туре	Quantity	Unit Price	Trade Value	Brokerage+GST	GST	CNote	Total Value	
27-Mar-2	019 Buy	100	\$70.5000	\$7,050.00	\$19.95	\$1.81	89179634	\$7,069.95	
				Sub Total	\$19.95	\$1.81		\$7,069.95	

CYB - CYBG PLC CDI 1:1 (CDI 1:1 FOREIGN EXEMPT LSE)									
Date	Туре	Quantity	Unit Price	Trade Value	Brokerage+GST	GST	CNote	Total Value	
08-Feb-20 ⁻	19 Buy	1,000	\$3.6000	\$3,600.00	\$19.95	\$1.81	88347868	\$3,619.95	
				Sub Total	\$19.95	\$1.81		\$3,619.95	

1 JULY 2018 - 30 JUNE 2019



FMO FOR	TEOOU	- METAL C ORD FD	O (ODDINAD	V EUL I V DAID)				
Date	Type	METALS GRP FP	Unit Price	•	Brokerage+GST	GST	CNote	Total Value
12-Mar-201		-1,000	\$6.5000	-\$6,500.00	\$19.95	\$1.81	88918228	-\$6,480.05
12 10101 201	J 0011	1,000	ψο.σσσσ	Sub Total	\$19.95	\$1.81	00010220	-\$6,480.05
					¥ 10100	V		¥ 0, .00.00
GOLD - ET	FS MET	ALS. ETFS GOLD (I	ETFS PHYSIC	CAL GOLD)				
Date	Туре	Quantity	Unit Price	Trade Value	Brokerage+GST	GST	CNote	Total Value
27-Jun-2019	9 Buy	50	\$189.9500	\$9,497.50	\$19.95	\$1.81	90856043	\$9,517.45
				Sub Total	\$19.95	\$1.81		\$9,517.45
LLC - LENI	DLEASE	GROUP STAPLED	(UNIT/ORDII	NARY FULLY PA	ID STAPLED SEC	URITIES)		
Date	Туре	Quantity	Unit Price	Trade Value	Brokerage+GST	GST	CNote	Total Value
16-Apr-2019	9 Buy	200	\$12.7900	\$2,558.00	\$19.95	\$1.81	89505527	\$2,577.95
09-Jul-2018	Buy	150	\$20.2500	\$3,037.50	\$19.95	\$1.81	84966962	\$3,057.45
				Sub Total	\$39.90	\$3.62		\$5,635.40
ORG - ORI	GIN ENE	RGY FPO (ORDINA	RY FULLY F	PAID)				
Date	Type	Quantity	Unit Price	Trade Value	Brokerage+GST	GST	CNote	Total Value
16-Apr-2019	9 Buy	500	\$7.2500	\$3,625.00	\$19.95	\$1.81	89505930	\$3,644.95
				Sub Total	\$19.95	\$1.81		\$3,644.95
PLS - PILB	ARA MII	N LTD FPO (ORDIN						
Date	Туре		Unit Price		Brokerage+GST	GST	CNote	Total Value
27-Dec-201	8 Buy	5,000	\$.6450	\$3,225.00	\$19.95	\$1.81	87773688	\$3,244.95
				Sub Total	\$19.95	\$1.81		\$3,244.95
	INITO LI	MITED EDG (000)	LA DV ELIL L V	(DAID)				
		MITED FPO (ORDIN			Duckeyen CCT	GST	CNote	Tatal Value
Date 11-Mar-201	Type	Quantity -100	Unit Price \$90.5800	-\$9,058.00	Brokerage+GST \$19.95	\$1.81	88895570	-\$9,038.05
31-Oct-2018		100	\$76.2000	\$7,620.00	\$19.95	\$1.81	86945154	\$7,639.95
31-061-2016	э Биу	100	Ψ10.2000	Sub Total	\$39.90	\$3.62	00943134	-\$1,398.10
				Gub Total	φυσ.συ	Ψ3.02		-ψ1,330.10
TCL - TRAI	NSURB4	N GROUP STAPLE	D (FULLY P	AID ORDINARY/I	UNITS STAPLED S	SECURITIES)		
Date	Туре	Quantity			Brokerage+GST	GST	CNote	Total Value
27-Mar-201		500	\$13.0800	\$6,540.00	\$19.95	\$1.81	89178521	\$6,559.95
	-,			Sub Total	\$19.95	\$1.81		\$6,559.95
					,,,,,,,,			, ,,,,,,,,,,,,,,,,,,,,,,,,,,,,,,,,,,,,,





WAM - WAM CAPITAL LIMITED FPO (ORDINARY FULLY PAID)								
Date	Туре	Quantity	Unit Price	Trade Value	Brokerage+GST	GST	CNote	Total Value
25-Oct-201	18 Sell	-4,000	\$2.4450	-\$9,780.00	\$19.95	\$1.81	86841853	-\$9,760.05
				Sub Total	\$19.95	\$1.81		-\$9,760.05

Z1P - ZIP CO LTD. FPO (ORDINARY FULLY PAID)								
Date	Туре	Quantity	Unit Price	Trade Value	Brokerage+GST	GST	CNote	Total Value
27-Jun-20	19 Buy	1,500	\$3.1600	\$4,740.00	\$19.95	\$1.81	90850512	\$4,759.95
				Sub Total	\$19.95	\$1.81		\$4,759.95

1 JULY 2018 - 30 JUNE 2019



The transaction summary is only able to display information available to us. Transactions regarding corporate actions or stock transfers are not included and can be found on your statements as issued by the company or the share registry. Transactions for Issuer Sponsored holdings placed outside of this account are not included in this summary. Links to some of the key share registries can be found below:

Computershare (http://www.computershare.com/au/Pages/default.aspx)
Link Market Services (https://investorcentre.linkmarketservices.com.au/Login.aspx/Login)
Security Transfer Registrars (https://www.securitytransfer.com.au/)
Advanced Share Registry Services (http://www.advancedshare.com.au/Home.aspx)

Interest & Estimated Dividend Summary

1 JULY 2018 - 30 JUNE 2019



SHARES - 2212352 - HIN 58558303

MR RAVINDER SINGH PRATAP + MS TEESHALDIP KAUR BAL <RAVTISH SUPER FUND A/C>

	D DIVIDEND							
AMP - AMP LI	MITED FPO (O	RDINARY	FULLY PAID)					
Ex-div date	Payment Date	Туре	Dividend per share	Units	Est. Unfranked Amount	Est. Franked Amount	Est. Total Dividend	Est. Franking Credi
27-Feb-2019	28-Mar-2019	Final	\$0.0400	1,000	\$4.00	\$36.00	\$40.00	\$15.43
				Sub Total	\$4.00	\$36.00	\$40.00	\$15.43
ΔN7 - ΔN7 RΔ	NKING GRP L	TD FPO (C	ORDINARY FU	I I Y PAID)				
Ex-div date	Payment Date	Туре	Dividend per share	Units	Est. Unfranked Amount	Est. Franked Amount	Est. Total Dividend	Est. Franking Credi
12-Nov-2018	18-Dec-2018	Final	\$0.8000	300	\$0.00	\$240.00	\$240.00	\$102.86
14-May-2018	02-Jul-2018	Interim	\$0.8000	300	\$0.00	\$240.00	\$240.00	\$102.86
14-Way-2010	02-301-2010	IIILEIIIII	ψ0.0000	Sub Total	\$0.00	\$480.00	\$480.00	\$205.72
					*****	*******	*	V
BHP - BHP GF	ROUP LIMITED	FPO (ORI	DINARY FULL	Y PAID)				
Ex-div date	Payment Date	Type	Dividend per share	Units	Est. Unfranked Amount	Est. Franked Amount	Est. Total Dividend	Est. Franking Credit
07-Mar-2019	26-Mar-2019	Interim	\$0.7808	250	\$0.00	\$195.20	\$195.20	\$83.66
10-Jan-2019	30-Jan-2019	Interim	\$1.4127	250	\$0.00	\$353.19	\$353.19	\$151.37
06-Sep-2018	25-Sep-2018	Final	\$0.8855	150	\$0.00	\$132.82	\$132.82	\$56.92
				Sub Total	\$0.00	\$681.21	\$681.21	\$291.95
DID DODA		(0.D.D.))						
	LIMITED. FPO	`						
Ex-div date	Payment Date	Туре	Dividend per share	Units	Est. Unfranked Amount	Est. Franked Amount	Est. Total Dividend	Est. Franking Credit
01-Mar-2019	15-Mar-2019	Interim	\$0.1300	500	\$32.50	\$32.50	\$65.00	\$13.93
04-Sep-2018	02-Oct-2018	Final	\$0.1400	500	\$35.00	\$35.00	\$70.00	\$15.00
				Sub Total	\$67.50	\$67.50	\$135.00	\$28.93
CETE - VANE	CK CHINA VEH	IADE CDI	1·1 (EYCHAN)	SE TRADED	FUND CDIS 1:1)			
Ex-div date	Payment Payment	Type	Dividend	Units	Est. Unfranked	Est. Franked	Est. Total	Est. Franking
Ex-uiv date	Date	Type	per share	Oilits	Amount	Amount	Dividend	Credit
21-Dec-2018	21-Jan-2019	Final	\$3.3686	100	\$336.86	\$0.00	\$336.86	\$0.00
				Sub Total	\$336.86	\$0.00	\$336.86	\$0.00
FMG - FORTE	SCUE METALS	CRP FP	ORDINARY	FIII I V PAID	1			
Ex-div date	Payment Payment	Type	Dividend	Units	Est. Unfranked	Est. Franked	Est. Total	Est. Franking
	Date	- 71-	per share		Amount	Amount	Dividend	Credit
28-Feb-2019	22-Mar-2019	Interim	\$0.3000	1,000	\$0.00	\$300.00	\$300.00	\$128.57
31-Aug-2018	02-Oct-2018	Final	\$0.1200	1,000	\$0.00	\$120.00	\$120.00	\$51.43
				Sub Total	\$0.00	\$420.00	\$420.00	\$180.00

Interest & Estimated Dividend Summary 1 JULY 2018 - 30 JUNE 2019



			,		D FUND UNITS FU	•	For Total	Fot Franklina
Ex-div date	Payment Date	Type	Dividend per share	Units	Est. Unfranked Amount	Est. Franked Amount	Est. Total Dividend	Est. Franking Credit
01-Apr-2019	16-Apr-2019	Interim	\$0.1800	300	\$54.00	\$0.00	\$54.00	\$0.00
02-Jan-2019	17-Jan-2019	Final	\$0.1700	300	\$49.98	\$1.02	\$51.00	\$0.44
01-Oct-2018	16-Oct-2018	Interim	\$0.1800	300	\$52.92	\$1.08	\$54.00	\$0.46
02-Jul-2018	24-Jul-2018	Interim	\$0.1900	300	\$57.00	\$0.00	\$57.00	\$0.00
				Sub Total	\$213.90	\$2.10	\$216.00	\$0.90
LLC - LENDLI	EASE GROUP	STAPLED	(FULLY PAID	ORDINARY/U	JNITS STAPLED S	ECURITIES)		
Ex-div date	Payment Date	Туре	Dividend per share	Units	Est. Unfranked Amount	Est. Franked Amount	Est. Total Dividend	Est. Franking Credit
01-Mar-2019	20-Mar-2019	Interim	\$0.1200	150	\$18.00	\$0.00	\$18.00	\$0.00
28-Aug-2018	21-Sep-2018	Final	\$0.3500	150	\$52.50	\$0.00	\$52.50	\$0.00
				Sub Total	\$70.50	\$0.00	\$70.50	\$0.00
RIO - RIO TIN	TO LIMITED FF	ORDIN	IARY FULLY F	PAID)				
Ex-div date	Payment Date	Туре	Dividend per share	Units	Est. Unfranked Amount	Est. Franked Amount	Est. Total Dividend	Est. Franking Credit
07-Mar-2019	18-Apr-2019	Final	\$5.8959	100	\$0.00	\$589.59	\$589.59	\$252.68
				Sub Total	\$0.00	\$589.59	\$589.59	\$252.68
	S LTD FPO (OI	RDINARY	FULLY PAID)					
Ex-div date	Payment Date	Туре	Dividend per share	Units	Est. Unfranked Amount	Est. Franked Amount	Est. Total Dividend	Est. Franking Credit
26-Feb-2019	28-Mar-2019	Final	\$0.0862	1,800	\$0.00	\$155.16	\$155.16	\$66.50
28-Aug-2018	27-Sep-2018	Interim	\$0.0477	1,800	\$0.00	\$85.78	\$85.78	\$36.76
				Sub Total	\$0.00	\$240.94	\$240.94	\$103.26
	RA CORPORAT		•					
Ex-div date	Payment Date	Type	Dividend per share	Units	Est. Unfranked Amount	Est. Franked Amount	Est. Total Dividend	Est. Franking Credit
27-Feb-2019	29-Mar-2019	Interim	\$0.0800	2,000	\$0.00	\$160.00	\$160.00	\$68.57
29-Aug-2018	27-Sep-2018	Final	\$0.1100	2,000	\$0.00	\$220.00	\$220.00	\$94.29
				Sub Total	\$0.00	\$380.00	\$380.00	\$162.86
WPL - WOOD	SIDE PETROLI	EUM FPO	(ORDINARY F	ULLY PAID)				
Ex-div date	Payment Date	Туре	Dividend per share	Units	Est. Unfranked Amount	Est. Franked Amount	Est. Total Dividend	Est. Franking Credit
22-Feb-2019	20-Mar-2019	Final	\$1.2706	334	\$0.00	\$424.38	\$424.38	\$181.88
23-Aug-2018	20-Sep-2018	Interim	\$0.7280	334	\$0.00	\$243.16	\$243.16	\$104.21
				Sub Total	\$0.00	\$667.54	\$667.54	\$286.09
				TOTAL	\$692.76	\$3,564.88	\$4,257.64	\$1,527.82

Interest & Estimated Dividend Summary

1 JULY 2018 - 30 JUNE 2019



ESTIMATED INTEREST RECEIVED

No data available

TOTAL \$0.00

INTEREST INCOME SUMMARY	
Account	Interest
CDIA - 12550813	\$1,895.65
	TOTAL \$1,895.65

Interest & Estimated Dividend Summary

1 JULY 2018 - 30 JUNE 2019



This statement only provides information for CDIA accounts that have been designated as the settlement account for your trading account as at 30 June. Please refer to NetBank for interest income from all other CBA accounts.

The Interest shown is net of any non-resident or TFN withholding tax (if applicable). Please refer to Netbank for bank fees paid on your designated CDIA settlement account in the financial year.

(1) This is an estimate prepared by CommSec based upon units that you hold in accordance with our records. Your actual entitlement will be determined by whether or not a company's share registry shows you as owning shares at the relevant record dates. Amounts that may have been withheld for failing to provide your tax file number to your share registries are not disclosed on this report.

Dividends are estimated by CommSec based on the total registered Units held on the Record Date of the dividend. The following fields are estimated in accordance with the calculations outlined below:

- (a) Units = Total registered units of security held on the Record Date of the dividend
- (b) Est. Unfranked Amount = Units X Dividend per security X Unfranked % (c) Est. Franked Amount = Units X Dividend per security X Franked %
- (d) Est. Franking Credit = (Est. Franked Amount X company tax rate)/(100 company tax rate)
- (e) Est. Total Dividend = Units x Dividend per security

(2) If you have total franking credit amounts greater than \$5,000, in order to be eligible to claim the benefit of the franking credit, you must have held the security for at least 45 consecutive days, not including date of purchase and date of sale. Where the 45 day holding requirement has not been satisfied, the holding period rule (also known as the 45 day rule) may apply to deny the franking credits attached to the dividend received in respect of the particular security. If you have bought shares in the special 2 day trading period that is available after a company's shares go 'ex-dividend' then you may not be entitled to franking credits on these shares. If that situation applies to you please speak to your tax adviser.

Please refer to your dividend statement provided by the Share Registry for any foreign tax credits you may be entitled to and breakdown of any trust distribution you may have received.

For details of the components of your ASX listed trust distributions you will need to refer to the Annual Tax Statement issued by the trust manager.

This statement is issued by Commonwealth Securities Limited ABN 60 067 254 399 AFSL 238814 ("CommSec"), a participant of the ASX Group and Chi-X Australia. CommSec is a wholly owned but non-guaranteed subsidiary of Commonwealth Bank of Australia Group ("CBA"). Information contained in this statement is believed to be accurate at the time the statement is generated. CBA and its subsidiaries do not accept any liability for any errors or omissions contained in this statement, or any responsibility for any action taken in reliance on this statement. This statement is a summary document only and it is not intended to replace any document which contains information that may be required for taxation purposes. You should therefore retain your CHESS statements, confirmation contract notes and bank account statements for your records in this regard. If there are any errors in this statement, please contact us on 13 15 19. The total brokerage outlined does not include any rebates you may have received over the financial year. Please refer to your transaction statement records for any rebates you may have received for the report period. This report only includes dividends paid for holdings held with CommSec. Any dividends paid (based on the ex-dividend date) prior to holdings being transferred to CommSec are not included in this report. This report may not include information on some accounts if you have switched products during the financial year. CommSec is not a registered tax practitioner and the information provided in this report does not constitute tax advice. The above information whilst based upon your holdings only takes into account those of your circumstances of which we are aware. It is recommended that you provide the report to your tax adviser or accountant in order that your particular circumstances can be properly addressed.

Address Commonwealth Securities Locked Bag 22, Australia Square NSW 1215 | Enquiries 13 15 19 | www.commsec.com.au

Interest & Estimated Dividend Summary

1 JULY 2018 - 30 JUNE 2019



GLOSSARY

Ex-dividend date

Final dividend

Units The number of registered securities that you own.

Unit Price The Portfolio Valuation 'Unit Price' is calculated using a 'Reference' Price provided by the ASX which takes into account an adjustment to determine value at Close of

Market if the Security does not trade in the Closing Single Price Auction on the Valuation Date.

Brokerage The fee or charge that is paid by you when transacting a buy or sell.

When you are CHESS sponsored with a Broker you will be issued a unique number, called a HIN. Multiple holdings can be registered under the single HIN. A HIN starts Holder Identification Number (HIN)

with the letter X and usually followed by 10 numbers, e.g. X0001234567.

A dividend is a payment made to shareholders from the company. This payment is a portion of the company's profits. ASX listed companies typically pay dividends twice a year, usually as an 'interim' dividend and a 'final dividend'. From time to time, a company may also pay a 'special' dividend.

The ex-dividend date occurs two business days before the company's Record Date. To be entitled to a dividend a shareholder must have purchased the shares before

A dividend paid during a year representing a return based on the previous twelve months' financial performance.

Interim dividend A dividend paid during a year representing a return based on the previous six months' financial performance and the outlook for the future.

Special dividend A dividend paid by the company outside typical recurring (interim and final) dividend cycle.

Record date The record date is the date the share registries use in determining who is entitled to a dividend or entitlement associated with a security. Those who held the security in

the company and were on the register on the record date are eligible for the entitlement.

Payment date The date on which a declared dividend is scheduled to be paid.

Unfranked dividend Dividends which do not carry a franking credit.

Franked dividend Franked dividends are paid to security holders out of profits on which the company has already paid tax

Franking /Imputation Credit A franking credit is your share of tax paid by a company on the profits from which your dividend are paid. They are also known as Imputation Credits.

Total subscription Total subscription can include, but are not limited to: CommSecIRESS fees, Morningstar research subscription fees and CommSec share trade alerts.

Other fees Other fees can include, but are not limited to: Off market transfer fees, conditional trading fees, rejection fees, early and late settlement fees, fail fees, SRN query,

rebooking fees, cheque payment fee or cheque dishonour fees and the printing and posting of contract notes.

Corporate action (CA) Any action initiated by the company or corporation, for the purpose of giving an entitlement to shareholders