Workpapers - 2021 Financial Year Tramayes Superannuation Fund Preparer: Louise Barlow Reviewer: Sam Greco Printed: 04 March 2022

Lead Schedule

2021 Financial Year

Code	Workpaper	CY Balance	LY Balance	Change	Status
23800	Distributions Received	(\$1,160.69)		100%	Ready for Review
23900	Dividends Received	(\$5,803.70)		100%	Ready for Review
24200	Contributions	(\$6,685.41)	(\$19,607.94)	(65.9)%	Ready for Review
24700	Changes in Market Values of Investments	(\$61,046.99)	(\$16,110.58)	278.92%	Ready for Review
25000	Interest Received	(\$26.77)	(\$2,573.05)	(98.96)%	Ready for Review
28000	Property Income		(\$5,373.76)	100%	N/A - Not Applicable
30100	Accountancy Fees	\$1,925.00	\$1,925.00	0%	Ready for Review
30400	ATO Supervisory Levy	\$259.00	\$259.00	0%	Ready for Review
30700	Auditor's Remuneration	\$330.00	\$418.00	(21.05)%	Ready for Review
31500	Bank Charges	\$33.00		100%	Ready for Review
33400	Depreciation		\$1,907.15	100%	N/A - Not Applicable
41600	Pensions Paid	\$126,460.12		100%	Ready for Review
41960	Property Expenses - Council Rates		\$1,009.85	100%	N/A - Not Applicable
41980	Property Expenses - Insurance Premium		\$636.72	100%	N/A - Not Applicable
42150	Property Expenses - Water Rates		\$701.11	100%	N/A - Not Applicable
48500	Income Tax Expense	(\$339.30)	\$13,434.00	(102.53)%	Ready for Review
49000	Profit/Loss Allocation Account	(\$53,944.26)	\$23,374.50	(330.78)%	Ready for Review

Code	Workpaper	CY Balance	LY Balance	Change	Status
50000	Members	(\$624,772.67)	(\$678,716.93)	(7.95)%	Ready for Review
60400	Bank Accounts	\$2,319.98	\$132,876.87	(98.25)%	Ready for Review
61800	Distributions Receivable	\$1,160.69		100%	Ready for Review
68000	Sundry Debtors	\$4.88		100%	Ready for Review
76000	Other Assets	\$413,557.67	\$397,559.70	4.02%	Ready for Review
76550	Plant and Equipment (at written down value) - Unitised			0%	N/A - Not Applicable
77600	Shares in Listed Companies (Australian)	\$136,866.93	\$158,963.36	(13.9)%	Ready for Review
78000	Stapled Securities	\$36,539.42		100%	Ready for Review
78200	Units in Listed Unit Trusts (Australian)	\$31,247.80		100%	Ready for Review
85000	Income Tax Payable /Refundable	\$3,075.30	(\$9,606.00)	(132.01)%	Ready for Review
86000	PAYG Instalment Payable		(\$1,077.00)	100%	N/A - Not Applicable
88000	Sundry Creditors			0%	N/A - Not Applicable
А	Financial Statements				Ready for Review
В	Permanent Documents				Not Started
С	Other Documents				Ready for Review
D	Pension Documentation				Ready for Review
E	Estate Planning				Not Started

23800 - Distributions Received

2021 Financial Year

F	Preparer Louise Bar	low Reviewer Sam Greco	Status	Ready for Revie	èW
	Account Code	Description	CY Balance	LY Balance	Change
	FUEL.AX	Betashares Global Energy Companies Etf - Currency Hedged	(\$901.79)		100%
	GMG.AX2	Goodman Group	(\$258.90)		100%
		TOTAL	CY Balance	LY Balance	
			(\$1,160.69)		

Supporting Documents

- O Distribution Reconciliation Report (Report)
- O Distributions Annual Tax Stmts.pdf
- o Distirbutions Received.pdf

Standard Checklist

1	☐ Attach	a conv	of all	Tay Sta	tements
П	LIAHACH	a con	orali	TAX OIA	iemenis

- \square Attach a copy of Distribution Reconciliation Report
- ☐ Ensure all Distributions have been reviewed on <u>Distribution Tax Automation</u>

Distribution Reconciliation Report

For The Period 01 July 2020 - 30 June 2021

		Nor	Primary Produ	ction Income ((A) * ₁		Distribute	ed Capital Gains	(B) * ₂		Foreign In	come* ₃		Non-Assessable	.	
Date	Payment Received	Franked	Unfranked	Interest/ Other	Franking Credits	Discounted (After Discount)	Rate * 5	CGT Concession	Indexed	Other	Foreign Income	Foreign Credits	Tax Exempt	Ta Tax Free	ax Deferred / AMIT*6	Taxable Income
Stapled Sec	urities															
GMG.AX G	oodman Group															
30/06/2021	258.90						S								0.00	
30/06/2021	0.00	0.00	0.00	0.00	0.00	18.55	I	58.21	0.00	0.00	103.56	0.00	0.00	0.00	78.59	122.11
	258.90	0.00	0.00	0.00	0.00	18.55		58.21	0.00	0.00	103.56	0.00	0.00	0.00	78.59	122.11
Net	Cash Distribution:	258.91	Variance^:	(0.01)												
	258.90	0.00	0.00	0.00	0.00	18.55		58.21	0.00	0.00	103.56	0.00	0.00	0.00	78.59	122.11
Units in List	ed Unit Trusts (Aus	tralian)														
FUEL.AX B	etashares Global Ene	ergy Companie	es Etf - Currency	Hedged												
30/06/2021	901.79						S								0.00	
30/06/2021	0.00	0.00	0.00	0.00	0.00	0.00	1	0.00	0.00	0.00	1,543.44	90.49	0.00	0.00	(641.65)	1,633.93
	901.79	0.00	0.00	0.00	0.00	0.00		0.00	0.00	0.00	1,543.44	90.49	0.00	0.00	(641.65)	1,633.93
Net	Cash Distribution:	901.79														
	901.79	0.00	0.00	0.00	0.00	0.00		0.00	0.00	0.00	1,543.44	90.49	0.00	0.00	(641.65)	1,633.93

Distribution Reconciliation Report

For The Period 01 July 2020 - 30 June 2021

		Non	Primary Produ	ction Income (A) * ₁	Distributed Capital Gains (B) * 2			Foreign Income * 3		Non-Assessable					
Date	Payment Received	Franked	Unfranked	Interest/ Other	Franking Credits	Discounted (After Discount)	Rate * 5	CGT Concession	Indexed	Other	Foreign Income	Foreign Credits	Tax Exempt	Tax Free	Tax Deferred / AMIT*6	Taxable Income
TOTAL	1,160.69	0.00	0.00	0.00	0.00	18.55		58.21	0.00	0.00	1,647.00	90.49	0.00	0.00	(563.06)	1,756.04

Total Distributed Gains

Discount Rate	Discounted	Gross
Superfund 1/3	0.00	0.00
Individual 50%(I)	18.55	37.09
Total	18.55	37.09

^{* 1} Summary of Non Primary Production Income (A)

Tax Label	Franked	Unfranked	Interest/Other	Less Other Deduction	Income Before Credits * 7	Franking Credits	Total Including Credits
11M Gross trust distributions	0.00	0.00	0.00	0.00	0.00	0.00	0.00

^{* 2} Forms part of the Net Capital Gains calculation for Tax Label 11A.

Taxable Income in the SMSF Annual Return will be different due to application of Capital Losses in Net Capital Gain calculation and application of different discount method.

^{* 3} Forms part of the Foreign Credits calculation for Tax Label 11D, D1, 13C1.

^{* 4} Taxable Income is designed to match Tax Statement provided by Fund Manager.

^{* 5} This is the discount rate selected for the transaction. "S" being Super Funds at 1/3 and "I" being Individual at 50%.

^{*6} AMIT cost base net increase is reflected as negative amount i.e. negative tax deferred and AMIT cost base net decrease is reflected as positive amount i.e. positive tax deferred.

^{*&}lt;sub>7</sub> Sum of Income Before Credits reconciles with Taxable Trust Distributions in Statement of Taxable Income.

Variance between Payment Received and Net Cash Distribution.



Exchange Traded Funds

Responsible Entity: BetaShares Capital Ltd ABN 78 139 566 868 | AFSL 341181 ARSN 609 154 896

All Registry communications to: C/- Link Market Services Limited Locked Bag A14, Sydney South, NSW, 1235 Telephone: +61 1300 420 094 ASX Code: FUEL

Email: registrars@linkmarketservices.com.au Website: www.linkmarketservices.com.au

երրել Որկլի Որկի Որկի հ

002 293008

MR ROBERT FREDERICK MCNAMARA & MRS ANDREA MAREE MCNAMARA <TRAMAYES SUPER FUND A/C> 93 THOMSON VALLEY ROAD VALDORA QLD 4561

Distribution Advice

Payment date:

16 July 2021

Record date:

2 July 2021

Reference no.:

X******8121

TFN/ABN RECEIVED AND RECORDED

Dear Unitholder,

BETASHARES GLOBAL ENERGY COMPANIES ETF - CURRENCY HEDGED

Distribution statement for the period ended 30 June 2021

A distribution payment has been made in respect of your units as at the record date. The final details of the distribution components (including any non-assessable amounts) is advised in the Attribution Managed Investment Trust Member Annual (AMMA) Statement for the year ended 30 June 2021.

Visit our investor website at www.linkmarketservices.com.au where you can view and change your details, including electing to receive distribution notifications by email going forward.

Participating Units Gross Amount Class Description Rate per Unit **Ordinary Units** 13,275316 cents 6,793 \$901.79 **Net Amount:** \$901.79

PAYMENT REMITTED TO:

NATIONAL AUSTRALIA BANK 1806-1814 DAVID LOW WAY **COOLUM BEACH QLD 4573**

Account Name: TRAMAYES SUPERANNUATION FUND

BSB: 084-620

ACC: ****5244

Direct Credit Reference No.: 001262009465

This statement contains important information; Please retain this statement for taxation purposes as a charge may be levied for replacement.



+ Goodman Group

Goodman Limited ABN 69 000 123 071 Goodman Funds Management Limited ABN 48 067 796 641; AFSL Number 223621 As Responsible Entity for Goodman Industrial Trust ARSN 091 213 839 Goodman Logistics (HK) Limited Company No. 1700359; ARBN 155 911 149 A Hong Kong company with limited liability

011760

002 GMG

MR ROBERT FREDERICK MCNAMARA & MRS ANDREA MAREE MCNAMARA <TRAMAYES SUPER FUND A/C> 93 THOMSON VALLEY ROAD VALDORA QLD 4561

Update your information:

Online:

www.computershare.com.au/easyupdate/gmg

 \searrow

By Mail:

Computershare Investor Services Pty Limited GPO Box 2975 Melbourne Victoria 3001 Australia

Enquiries:

(within Australia) 1300 723 040 (international) 61 3 9415 4043

Holder no.:

HIN WITHHELD

ASX code:

GMG

TFN/ABN status:

Quoted

Record date: Payment date: 30 June 2021

Ref number:

26 August 2021 835631

Goodman Group Payment Advice

For the half year ended 30 June 2021

Goodman Limited Dividend

Class	Dividend rate	Number of	Unfranked	Franked	Franking
description	cents per share	securities	amount	amount	credit
GL	N/A	1,726	N/A	N/A	N/A

Goodman Industrial Trust Distribution

Class description	Distribution rate cents per unit	Number of securities	Australian income	Foreign income other	Foreign income interest
GIT	9 cents	1,726	\$0.00	\$0.00	\$0.00

Interest income	Gross capital gain	Concessional capital gain	Discounted capital gain	Capital gain other	Tax deferred
\$0.00	\$0.00	\$58.21	\$18.55	\$0.00	\$78.58

Goodman Logistics (HK) Limited Dividend

Class description	Dividend rate cents per CDI	Number of securities	Amount
CDI	6 cents	1.726	\$103.56

Taxable components are indicative only with actual figures provided in the enclosed 2021 Annual Tax Statement.

For the purposes of subdivision 12-H of Schedule 1 of the Taxation Administration Act 1953 (Cth), this distribution includes a 'fund payment' of \$37.09 in respect of the income year ended 30 June 2021. Further details on the 'fund payment' are available on www.goodman.com

Total gross payment (AUD):	\$258.90
Total tax withheld (AUD):	\$0.00
Total net payment (AUD):	\$258.90

Periodic Statement

The Goodman Group Periodic Statement is available at www.goodman.com/investor-centre

Note 1: You should retain this statement to assist you in preparing your tax return.

Note 2: If you require your payment to be re-issued, you may be charged an administration fee which will be deducted from your payment.

Your payment instruction

NATIONAL AUSTRALIA BANK LTD BSB: 084-620 Account number: XXXXXXX44 Amount deposited

(AUD)\$258.90

If payment cannot be made to the above instruction, a cheque will be forwarded to your registered address.

Responsible Entity: BetaShares Capital Ltd ABN 78 139 566 868 | AFSL 341181 ARSN 609 154 896

Part A: Your details

All Registry communications to: C/- Link Market Services Limited Locked Bag A14, Sydney South, NSW, 1235 Telephone: +61 1300 420 094 ASX Code: FUEL

Email: registrars@linkmarketservices.com.au Website: www.linkmarketservices.com.au

002 319034

Date: 31 July 2021 **Reference No.:** X*******8121

MR ROBERT FREDERICK MCNAMARA & MRS ANDREA MAREE MCNAMARA <TRAMAYES SUPER FUND A/C> 93 THOMSON VALLEY ROAD VALDORA QLD 4561

BETASHARES GLOBAL ENERGY COMPANIES ETF - CURRENCY HEDGED
Attribution Managed Investment Trust Member Annual Statement

for the year ended 30 June 2021

Part B: Summary of 2021 tax return (supplementary section) items for a resident individual Non Australian residents should seek independent Australian tax advice.

Tax return (supplementary section)	Amount	Tax return label
Share of net income from trusts, less net capital gains, foreign income and franked distributions	\$0.00	13U
Franked distribution from trusts	\$0.00	13C
Other deductions relating to non-primary production income	\$0.00	13Y
Share of franking credits from franked dividends	\$0.00	13Q
Share of credit for foreign resident withholding amounts (excluding capital gains)	\$0.00	13A
Share of credit for tax amounts withheld	\$0.00	13R
Net capital gain	\$0.00	18A
Total current year capital gains	\$0.00	18H
Credit for foreign resident capital gains withholding amounts	\$0.00	18X
Assessable foreign source income	\$1,633.93	20E
Other net foreign source income	\$1,633.93	20M
Australian franking credits from a New Zealand franking company	\$0.00	20F
Foreign income tax offset *	\$90.49	200
Early stage venture capital limited partnership: current year tax offset	\$0.00	T7K
Early stage investor: current year tax offset	\$0.00	T8L
Other refundable tax offsets: Exploration credits	\$0.00	T9P

^{*}To work out your foreign income tax offset (FITO) entitlement, see 20 Foreign source income and foreign assets or property or the Guide to foreign tax offset rules 2021.

Part B: Capital gains tax information – Additional information for item 18

	Amount	~
Capital gains - discounted method	\$0.00	(gross amount)
Capital gains - indexation method	\$0.00	
Capital gains - other method	\$0.00	
Total current year capital gains	\$0.00	

Page 1 of 3

	Cash	Tax paid or	Attributable
	distributions	Franking credit	amoun
		(grossed up)	
Australian Income			
Dividends - unfranked amount declared to be CFI			\$0.00
Dividends - unfranked amount not declared to be CFI			\$0.0
Dividends - less LIC capital gain deduction			\$0.0
Interest (subject to non - resident withholding tax)			\$0.0
Interest (not subject to non - resident withholding tax)			\$0.0
Other assessable Australian income			\$0.0
Clean Building MIT Income			\$0.0
Less other allowable trust deductions			\$0.0
NCMI – Non-primary production			\$0.0
Excluded from NCMI - Non-primary production			\$0.0
Non-primary production income			\$0.0
Dividends - Franked amount		\$0.00	\$0.00
Capital Gains			
Capital gains - discounted method - TAP			\$0.00
Capital gains - discounted method - TAP - NCMI			\$0.0
Capital gains - discounted method - TAP - Excluded from NCMI			\$0.0
Capital gains - discounted method - NTAP		\$0.00	\$0.0
Capital gains - discounted method - NTAP - NCMI			\$0.0
Capital gains - discounted method - NTAP - Excluded from NCMI			\$0.0
Capital gains - discounted method - TAP - Clean building MIT			\$0.0
Capital gains - indexation method - TAP			\$0.0
Capital gains - indexation method - NTAP			\$0.0
Capital gains - other method - TAP			\$0.0
Capital gains - other method - TAP - NCMI			\$0.0
Capital gains - other method - TAP - Excluded from NCMI			\$0.0
Capital gains - other method - NTAP		\$0.00	\$0.0
Capital gains - other method - NTAP - NCMI		ψ0.00	\$0.0
Capital gains - other method - NTAP - Excluded from NCMI			\$0.0
Capital gains - other method - TAP - Clean building MIT			\$0.0
Net capital gains			\$0.0
AMIT CGT gross up amount			\$0.0
Other capital gains distribution			Ψ0.0
Total current year capital gains		\$0.00	\$0.0
Foreign Income		ψ0.00	ψ0.0
Other net foreign source income		\$90.49	\$1,633.9
1 U.S. SEP 6 B SH B D		\$0.00	\$0.0
Australian franking credit from a New Zealand franking company CFC income		ψ0.00	\$0.0
***************************************			\$0.0
Transferor trust income Total foreign income		\$90.49	\$1,633.9
Other Non-assessable Amounts		goone	ų .,ooo.o
Net exempt income	\$0.00		
Non-assessable non-exempt amount	\$0.00		
Other non-attributable amounts	\$0.00		
Total Non-assessable amounts	\$0.00		
Gross Cash Distribution	\$901.79		
Other deductions from Distribution	ψ301.13		
Less: Other Withholding Tax	\$0.00		
_	\$0.00 \$0.00		
Less: TFN/ABN Withholding Tax	\$0.00		

Under the AMIT tax rules, a fund may distribute a cash amount that is different to the taxable income attributed by the fund to investors. This can give rise to a cost base adjustment disclosed in Part E of this statement.

\$901.79

Net Cash Distribution

Part D: Tax offsets

Tax offsets	Amount
Franking credit tax offset	\$0.00
Foreign income tax offsets - excluding capital gains	\$90.49
Foreign income tax offsets - foreign capital gains (discounted method)	\$0.00
Foreign income tax offsets - foreign capital gains (other method)	\$0.00
Australian franking credits from a New Zealand franking company	\$0.00
Total tax offsets	\$90.49

Part E: Attribution Managed Investment Trust ('AMIT') cost base adjustments

AMIT cost base net increase amount	\$641.65
AMIT cost base net decrease amount	\$0.00

Part F: Payment summary information for the year ended 30 June 2021

8	Attribution/Amount	Tax paid
Total fund payment	\$0.00	\$0.00
Interest Income	\$0.00	\$0.00
Unfranked dividend not declared to be CFI	\$0.00	\$0.00
Deemed payment - Dividend	\$0.00	\$0.00
Deemed payment - Interest	\$0.00	\$0.00
Deemed payment - Royalties	\$0.00	\$0.00
Deemed payment - Fund payment	\$0.00	\$0.00

BetaShares funds and AMIT

BetaShares funds are governed by the Attribution Managed Investment Trust tax rules (AMIT). The AMIT rules were introduced to simplify and make fairer the taxation of investors holding managed investment funds. Under these rules, the taxable income attributed to you for a fund's income year may be different to the cash distribution(s) you receive during the year. This can give rise to a cost base adjustment disclosed in Part E of this statement. This cost base adjustment should be taken into account upon disposal of the units when calculating your capital gain/loss.

You will be assessed for tax on the amount attributed to you by BetaShares, and this is the amount you must include in your tax return. Please refer to https://www.betashares.com.au/tax for further information about the AMIT tax regime.

Tax Guide

The Annual Tax Guide contains general information about how to use this statement when you complete your 2021 Tax Return. To view the 2021 Tax Guide, please visit: http://www.betashares.com.au/TaxGuide

This statement contains important information. Please retain it for taxation purposes as a charge may be levied for replacement.

To view or change your Unitholder details, please visit our investor website at www.linkmarketservices.com.au

Stay informed with the latest investment news, economic insights, and portfolio construction information. Subscribe to BetaShares' weekly newsletter www.betashares.com.au/subscribe



Goodman Group

Goodman Limited ABN 69 000 123 071 Goodman Funds Management Limited ABN 48 067 796 641; AFSL Number 223621 AS Responsible Entity for Goodman Industrial Trust ARSN 091 213 839 Goodman Logistics (HK) Limited Company No. 1700359; ARBN 155 911 149 A Hong Kong company with limited liability

011760 002 GMG MR ROBERT FREDERICK MCNAMARA & MRS ANDREA MAREE MCNAMARA <TRAMAYES SUPER FUND A/C> 93 THOMSON VALLEY ROAD

VALDORA QLD 4561

Update your information:

Online:

www.computershare.com.au/easyupdate/gmg

By Mail:

Computershare Investor Services Pty Limited GPO Box 2975 Melbourne Victoria 3001 Australia

Enquiries:

(within Australia) 1300 723 040 (international) 61 3 9415 4043

Holder No:

HIN WITHHELD

Statement Date:

26 August 2021

Goodman Group Annual Tax Statement 2021

Fully paid ordinary securities for the year ended 30 June 2021

This statement reflects distributions that should be included in your Tax Return for the 2020-21 financial year.

Please use this Annual Tax Statement for completing your Tax Return and not interim distribution statements provided at the time of the payments since annual taxable amounts can be determined only after the close of the financial year. This statement should be read in conjunction with the enclosed Goodman Group Tax Return Guide 2021.

Please retain this statement for income tax purposes.

Part A - Summary of 2020-21 Income Tax Return and Tax Return (supplementary section) items

Goodman Logistics (HK) Limited dividends

Dividend components	Tax return label	Amount \$
Assessable foreign source income	20E	Nil
Net foreign source income	20M	Nil
Foreign income tax offsets	200	Nil

Goodman Limited (GL) dividends

Dividend components	Tax return label	Amount \$
Unfranked amount	11S	Nil
Franked amount	11T	Nil
Franking credit	11U	Nil
TFN amounts withheld	11V	Nil

Goodman Industrial Trust (GIT) distributions

Tax Return (supplementary section)	Tax return label	Amount \$
Australian income – non-primary production	13U	Nil
TFN amounts withheld	13R	Nil
Tax paid by trustee	13S	Nil
Non resident withholding tax	13A	Nil
Net capital gain	18A	\$18.55
Total current year capital gains	18H	\$37.10
Assessable foreign source income	20E	Nil
Net foreign source income	20M	Nil
Foreign income tax offsets	200	Nil

Capital gains		Tax return label	Amount \$
Discount method ('grossed-up' amount)			\$37.10
Indexation method			N
Other method			Ni
Total current year capital gains		18H	\$37.10
Part C: Components of distributions			
Net dividends/distributions for the year ended 30 June 2021	Cash dividend/ distribution \$	Tax offsets \$	Assessable amount \$
Foreign income Goodman Logistics (HK) Limited - o	dividends		
Foreign dividend - unfranked (paid 26 August 2021 and assessable in the year ending 30 July 10 Percentage 10 Perce	\$103.56 une 2022)	Nil	Ni
Sub-total (A)	\$103.56	Nil	Ni
Australian income Goodman Limited (GL) - dividend	ls		
Dividends - unfranked	Nil	Nil	Ni
Dividends - franked	Nil	Nil	Ni
Sub-total (B)	Nil	Nil	Ni
Australian income Goodman Industrial Trust (GIT) -	distributions		
Interest	Nil		Ni
Other income	Nil		Ni
Other income NCMI	Nil		Ni
Total non-primary production income*	Nil		Ni
Capital gains			
Discounted method - 50% - TARP	\$18.55		\$18.55
Discounted method - 50% - non-TARP	Nil		Ni
CGT concession amount - TARP	\$58.21		
CGT concession amount - non-TARP	Nil		
Other method - TARP	Nil		Ni
Other method - non-TARP	Nil		Ni
Distributed capital gains*	\$76.76		
Total net capital gains			\$18.55
Foreign income			
Assessable foreign income*	Nil	Nil	Ni
Non-assessable amounts			
Tax-deferred amounts*	\$78.58		
Other amounts withheld from distributions			
TFN amounts withheld	Nil		
Credit for tax paid by trustee	Nil		
Non resident withholding tax	Nil		
Sub-total (C) (Sum of *Components less Other amounts withheld from Distr	\$155.34 ributions)		
Total net cash distributions	\$258.90		
Comprising of:			
(A) Total cash from Goodman Logistics (HK) Limited	\$103.56		
(B) Total cash from Goodman Limited (GL)	Nil		
(C) Total cash from Goodman Industrial Trust (GIT)	\$155.34		

23900 - Dividends Received

2021 Financial Year

Preparer Louise Ba	rlow Reviewer Sam Greco	Status	Ready for Revie	≽W
Account Code	Description	CY Balance	LY Balance	Change
BHP.AX	BHP Group Limited	(\$3,551.15)		100%
MQG.AX	Macquarie Group Limited	(\$989.10)		100%
RIO.AX	RIO Tinto Limited	(\$1,110.49)		100%
WPL.AX	Woodside Petroleum Ltd	(\$152.96)		100%
	TOTAL	CY Balance	LY Balance	
		(\$5,803.70)		

Supporting Documents

- Investment Income Comparison Report Report
- O Dividend Reconciliation Report Report
- O Dividends Received.pdf

Standard Checklist

- ☐ Attach copies of all dividend statements
- ☐ Attach copy of Dividend Reconciliation Report
- ☐ Attach copy of Investment Income Comparison Report

Dividend Reconciliation Report

For The Period 01 July 2020 - 30 June 2021

	_	A	ustralian Income			Foreign Income		Withh	eld	
Date	Net Payment Received	Unfranked	Franked	Franking Credits	Foreign Income	Foreign Credits	NZ Credits	TFN Withheld	Non-Resident	LIC Deduction
Shares in Listed Compa	nies (Australian)									
BHP.AX BHP Group Lim	ited									
22/09/2020	950.75	0.00	950.75	407.46						
23/03/2021	2,600.40	0.00	2,600.40	1,114.46						
	3,551.15	0.00	3,551.15	1,521.92						
MQG.AX Macquarie Gro	up Limited									
03/07/2020	565.20	339.12	226.08	96.89						
15/01/2021	423.90	254.34	169.56	72.67						
	989.10	593.46	395.64	169.56						
RIO.AX RIO Tinto Limite	d									
17/09/2020	1,110.49	0.00	1,110.49	475.92						
	1,110.49	0.00	1,110.49	475.92						
WPL.AX Woodside Petro	oleum Ltd									
24/03/2021	152.96	0.00	152.96	65.55						
	152.96	0.00	152.96	65.55						
_	5,803.70	593.46	5,210.24	2,232.95						

Dividend Reconciliation Report

For The Period 01 July 2020 - 30 June 2021

	_	Αι	ustralian Income		Foreign Income			Withheld		
Date	Net Payment Received	Unfranked	Franked	Franking Credits	Foreign Income	Foreign Credits	NZ Credits	TFN Withheld	Non-Resident	LIC Deduction
TOTAL	5,803.70	593.46	5,210.24	2,232.95						

Tax Return Reconciliation

	Totals	Tax Return Label
Unfranked	593.46	J
Franked Dividends	5,210.24	K
Franking Credits	2,232.95	L

Investment Income Comparison Report

As at 30 June 2021

			Ledger Data					ASX & UL	JT Data		
Investment		Transaction Date	Income Amount	Franking Credit	Date Payable	e Ex Div/Dist Date	Units On Hand	45 Day Qualified	Amount per share/unit	Estimated Income	Estimated Franking*
Reconciled											
Shares in Liste	d Companies (Australian)										
BHP.AX	BHP Group Limited	22/09/2020	950.75	407.46	22/09/2020	03/09/2020	1,260.00	1,260.00	0.7546	950.75	407.46
BHP.AX	BHP Group Limited	23/03/2021	2,600.40	1,114.46	23/03/2021	04/03/2021	1,983.00	1,983.00	1.3113	2,600.40	1,114.46
MQG.AX	Macquarie Group Limited	03/07/2020	565.20	96.89	03/07/2020	18/05/2020	314.00	314.00	1.8000	565.20	96.89
MQG.AX	Macquarie Group Limited			:	22/12/2020	16/11/2020	314.00	314.00	1.3500	423.90	72.67
MQG.AX	Macquarie Group Limited	15/01/2021	423.90	72.67							
RIO.AX	RIO Tinto Limited	17/09/2020	1,110.49	475.92	17/09/2020	06/08/2020	513.00	513.00	2.1647	1,110.49	475.92
WPL.AX	Woodside Petroleum Ltd	24/03/2021	152.96	65.55	24/03/2021	25/02/2021	1,000.00	1,000.00	0.1530	152.96	65.56
		_	5,803.70	2,232.95					7.5336	5,803.71	2,232.96
Stapled Securit	ties										
GMG.AX	Goodman Group	30/06/2021	258.90	0.00							
GMG.AX	Goodman Group			;	26/08/2021	29/06/2021	1,726.00	1,726.00	0.1500	258.90	0.00
			258.90	0.00					0.1500	258.90	0.00
Units in Listed	Unit Trusts (Australian)										
FUEL.AX	Betashares Global Energy Companies Etf - Currency Hedged	30/06/2021	901.79	0.00							
FUEL.AX	Betashares Global Energy Companies Etf - Currency Hedged				16/07/2021	01/07/2021	6,793.00	6,793.00	0.1328	901.79	0.00
		-	901.79	0.00					0.1328	901.79	0.00

<u>6,964.39</u> 2,232.95 7.8163 6,964.40 2,232.96

^{*}Franking credit is estimated using 45 day qualified units. The estimation might not be accurate for preference shares and hedging arrangements.



⊢ 133571

002 BHP

ւսթիլիլիկիկիկիլիրիկիկինիերերկի

MR ROBERT FREDERICK MCNAMARA & MRS ANDREA MAREE MCNAMARA <TRAMAYES SUPER FUND A/C> 93 THOMSON VALLEY ROAD VALDORA QLD 4561

Update Your Details:



www.computershare.com.au/investor



(within Australia) 1300 656 780 (outside Australia) +61 3 9415 4020



Computershare Investor Services Pty Limited GPO Box 2975 Melbourne Victoria 3001 Australia

Your Shareholding

SHARE CLASS

HOLDER NUMBER

Ordinary Shares

HIN WITHHELD

TFN/ABN STATUS

DIRECT CREDIT REF NO

Quoted

1257620

RECORD DATE

PAYMENT DATE

4 September 2020

22 September 2020

You must keep this document for your tax records.

BHP Group Limited Shares

382nd Dividend Payment - Dividend Statement & Direct Credit Advice

The statement below represents your final dividend for the year ended 30 June 2020. This dividend is paid at the rate of 55 US cents (equivalent to 75.456167 Australian cents) per share on your holding of fully paid ordinary shares, registered in your name and entitled to participate as at the record date. This dividend has been franked in Australia at a rate of 100% and the company tax rate used to determine the franking credit is 30%. All amounts are in Australian dollars, except where indicated.

Caroline Cox

Group General Counsel and Company Secretary

		Net Payment		A\$950.75
A75.456167 cents	1,260	A\$950.75	A\$0.00	A\$950.75
Security	Securities	Amount	Amount	Payment
Amount per	Number of	Franked	Unfranked	Gross

Your Payment Instruction

NATIONAL AUSTRALIA BANK LTD

BSB: 084-620

Account Number: XXXXXXX85

Amount Deposited

A\$950.75

If payment cannot be made to the above instruction, you will be issued with a cheque in the same currency as the Amount Deposited.



To start receiving your statements online simply visit www.computershare.com.au/easyupdate/bhp



⊢ 129109

002 BHP

եմբիկիիկիկիկիկիկիկիկիկերիկիկե

MR ROBERT FREDERICK MCNAMARA & MRS ANDREA MAREE MCNAMARA <TRAMAYES SUPER FUND A/C> 93 THOMSON VALLEY ROAD VALDORA QLD 4561

Update Your Details:



www.computershare.com.au/investor



(within Australia) 1300 656 780 (outside Australia) +61 3 9415 4020



Computershare Investor Services Pty Limited GPO Box 2975 Melbourne Victoria 3001 Australia

Your Shareholding

SHARE CLASS

HOLDER NUMBER

Ordinary Shares

HIN WITHHELD

TFN/ABN STATUS

DIRECT CREDIT REF NO

Quoted

1242008

RECORD DATE

PAYMENT DATE

5 March 2021

23 March 2021

You must keep this document for your tax records.

BHP Group Limited Shares

383rd Dividend Payment - Dividend Statement & Direct Credit Advice

The statement below represents your interim dividend for the year ending 30 June 2021. This dividend is paid at the rate of US\$1.01 (equivalent to A\$1.31134770) per share on your holding of fully paid ordinary shares, registered in your name and entitled to participate as at the record date. This dividend has been franked in Australia at a rate of 100% and the company tax rate used to determine the franking credit is 30%. All amounts are in Australian dollars, except where indicated.

Stefanie Wilkinson Group Company Secretary

		Australian Franking Credit		A\$1,114.46
		Net Payment		A\$2,600.4
A\$1.31134770	1,983	A\$2,600.40	A\$0.00	A\$2,600.40
Amount per Security	Number of Securities	Franked Amount	Unfranked Amount	Gross Payment

Your Payment Instruction

NATIONAL AUSTRALIA BANK LTD

BSB: 084-620

Account Number: XXXXXXX44

Amount Deposited

A\$2,600.40

If payment cannot be made to the above instruction, you will be issued a cheque in the same currency as the Amount Deposited.



To start receiving your statements online simply visit www.computershare.com.au/easyupdate/bhp

Payment Advice



All Registry communications to:

Link Market Services Limited

Locked Bag A14, Sydney South NSW 1235

Telephone: +61 1300 554 096

ASX Code: MQG

Email: macquarie@linkmarketservices.com.au Website: www.linkmarketservices.com.au

MACQUARIE GROUP LIMITED

ABN: 94 122 169 279

MR ROBERT FREDERICK MCNAMARA & MRS ANDREA MAREE MCNAMARA <TRAMAYES SUPER FUND A/C>
93 THOMSON VALLEY ROAD
VALDORA QLD

4561

DIVIDEND STATEMENT

Reference No.:

X******8121

Payment Date: Record Date:

03 July 2020 19 May 2020

Security Description	Dividend Rate per Share	Participating Shares	Unfranked Amount	Franked Amount	Total Payment	Franking Credit
MQG - ORDINARY FULLY PAID SHARES	\$1.80	314	\$339.12	\$226.08	\$565.20	\$96.89
	Le	ess Withholding Ta	ax		\$0.00	
	N	et Amount			AUD 565.20	
	R	epresented By:				
		Direct Credit amo	ount		AUD 565.20	
BANKING INSTRUCTIONS	The amount o	f AUD 565.20 was de	eposited to the bank a	count detailed belo	w:	
	NATIONAL A	USTRALIA BANK				
	ANDREA MC BSB: 084-620	NAMARA + ROBERT ACC: ******648				
	DIRECT CRE	DIT REFERENCE N	O.: 1248256677			
FRANKING INFORMATION	Franked Rate Franking Pero Company Tax	entage			\$0.72 40% 30%	
AUSTRALIAN TAX INFORMATION (A\$)	Income Desc	ription			Amount	
	Conduit Forei	gn Income (CFI)			\$339.12 \$0.00	
	Total unfranke	ed Income			\$339.12	

Withholding tax is not payable by non-residents on the Conduit Foreign Income portion of the unfranked dividend amount. The total amount together with the franking credit (if any) should be disclosed as assessable income in your Australian tax return.



Macquarie Group Limited ABN 94 122 169 279

All Registry communications to:
Link Market Services Limited
Locked Bag A14
Sydney South NSW 1235 Australia
Telephone: +61 1300 554 096

Email: macquarie@linkmarketservices.com.au Website: www.linkmarketservices.com.au

ե**իկեկ || լեկիր || լեկի**

002 052152

MR ROBERT FREDERICK MCNAMARA & MRS ANDREA MAREE MCNAMARA <TRAMAYES SUPER FUND A/C> 93 THOMSON VALLEY ROAD VALDORA QLD 4561

Dividend Statement

ASX Code:

MQG

Payment date: Record date:

22 December 2020 17 November 2020

SRN/HIN:

X******8121

TFN/ABN Status:

Quoted

Dear Shareholder.

This dividend statement is for your Macquarie Group interim ordinary dividend for the six months ended 30 September 2020.

This dividend is franked at 40% at the Australian corporate tax rate of 30%. Macquarie Group Limited declares the whole of the unfranked amount to be conduit foreign income.

Description	Dividend Rate per share \$	Shares Held	Unfranked Amount \$	Franked Amount \$	Gross Amount \$	Franking Credits \$
Ordinary Shares	1.35	314	254.34	169.56	423.90	72.67

DIVIDEND REMITTED TO:

NATIONAL AUSTRALIA BANK 1806-1814 DAVID LOW WAY COOLUM BEACH QLD 4573

BSB: ***-620 ACC: ****6485

Account Name: ANDREA MCNAMARA + ROBERT MCNAMAR

Direct Credit Reference No.: 001254444128

Amount Deposited

\$423.90

IMPORTANT INFORMATION

See overleaf for instructions on how to update your details online.

This statement contains important information to assist you in preparing any tax returns you may be required to lodge.

Please retain this statement for taxation purposes as a charge may be levied for replacement.



Rio Tinto Limited ABN 96 004 458 404

→ 000135

ODD RIO

ւսել-ի Որելի իկի ՈՈՈՈՈՈրի և արև

MR ROBERT FREDERICK MCNAMARA & MRS ANDREA MAREE MCNAMARA <TRAMAYES SUPER FUND A/C> 93 THOMSON VALLEY ROAD VALDORA QLD 4561

Dividend Statement

Holder Identification Number	HIN WITHHELD
Record Date	7 August 2020
Payable Date	17 September 2020
Half Year Ended	30 June 2020
Tax File Number	Quoted
Shareholding	513
AUD Dividend Rate Per Share	216.47 cents
AUD Franked Dividend Payable	\$1,110.49
AUD Unfranked Dividend Payable	\$0.00
AUD Franking Credits	\$475.92
AUD Tax Withheld	\$0.00
AUD Dividend Amount	\$1,110.49

Shareholder helpline number:

1800 813 292

Computershare Investor Services Pty Limited, GPO Box 2975, Melbourne, VIC 3001, Australia

New Zealand holders:

0800 450 740 +61 (3) 9415 4030

International shareholders: www.investorcentre.com/rio

27. 6

Dividend reinvestment plan advice - Interim dividend for the half year ended 30 June 2020

Dear shareholder,

We have pleasure in advising that the 2020 interim dividend was declared on 29 July 2020 at the rate of 216.47 Australian cents per share (equivalent to 155.00 US cents). Shares have been purchased for you in accordance with your participation in the Rio Tinto Limited Dividend Reinvestment Plan.

The dividend is payable on ordinary shares registered in your name and entitled to participate as at the record date of 7 August 2020. For income tax purposes this dividend is fully franked (100 per cent) at the tax rate of 30 per cent.

Yours sincerely

Lie

Tim Paine Joint Company Secretary If you require your payment to be re-issued, you may be charged an administrative fee which will be deducted from your payment.

Transaction Type		Allocation	<u>Date</u>		Price per Share
DRP		23/09/20	20		\$100.510316
Cash balance brought forward	Net amount of dividend	Reinvestment amount	Amount deducted for purchase	Number of shares purchased	Cash balance carried forward
\$0.00	\$1,110.49	\$1,110.49	\$1,105.61	11	\$4.88

NOTE: The closing balance shown below may not be the current holding balance if you have purchased or sold shares after the Ex Dividend Date, being 6 August 2020. Computershare Investor Services Pty Limited will not be liable for any losses incurred by any person who relies on the holding balances shown below without making their own adjustments for any further transactions.

Date	Transaction type	Transaction reference	Opening balance	Quantity on	Closing balance
23/09/2020	DRP	Allocation	513	11	524

The issue of these DRP shares will be shown on your next CHESS statement.

Please retain this dividend statement for your records.

From April 2021 we are changing the way we pay cash dividends – See enclosed letter for more information.

Elect direct credit payment and electronic communications at Investor Centre, our free self-service website is available 24/7. Manage your shareholdings online, the easy way!



View any outstanding







Change your address Update you TFN





→ 055717 002 WPL

<u> Ե</u>Կ-Ի-ՈվՈԿՈՈՍՈՍՈՍՈՒՈՐԱԿՈՒՈՐՈՒ

MR ROBERT FREDERICK MCNAMARA & MRS ANDREA MAREE MCNAMARA <TRAMAYES SUPER FUND A/C> 93 THOMSON VALLEY ROAD VALDORA QLD 4561

Update Your Information:

www.investorcentre.com/wpl



Computershare Investor Services Pty Limited GPO Box 2975 Melbourne Victoria 3001 Australia



1300 558 507 (within Australia) +61 3 9415 4632 (outside Australia)



Holder Identification Number (HIN) HIN WITHHELD

ASX Code WPL
TFN/ABN Status Quoted
Record Date 26 February 2021
Payment Date 24 March 2021
Direct Credit Reference No. 702716

DIVIDEND STATEMENT

The statement below represents your final dividend for the full year ended 31 December 2020. This dividend is paid at the rate of 12 US cents (equivalent to 15.296367 Australian cents) per share on your holding of fully paid ordinary shares, registered in your name and eligible as at the record date 26 February 2021.

This dividend is fully franked (100%) at the tax rate of 30%.

Class Description	Amount per Security	Number of Securities	Franked Amount	Unfranked Amount	Total Payment
Ordinary Shares	A\$0.15296367	1,000	A\$152.96	A\$0.00	A\$152.96
*			Net Payment		A\$152.96
			Australian Franking C	Credit	A\$65.55

PLEASE CONSIDER RECEIVING ONLINE SHAREHOLDER COMMUNICATIONS

Shareholders who receive online communications enjoy the benefits of quick and convenient communications including notifications of company results. Online communications help reduce the significant costs of paper and postage.

To apply for online statements, or to view or update your security holding details please visit: www.investorcentre.com/wpl. When in Investor Centre, if you wish to view your security holding log in using your SRN/HIN and postcode (if within Australia) or country (if outside Australia). For security purposes, if you wish to update your information you will be required to login as an existing user with your User ID and password or register as a new user and create a User ID and password.

Temporary changes made by the Government in response to the COVID-19 pandemic allow Woodside to provide notices of meeting and other information regarding a meeting online. Contact Computershare to opt in to obtain a hard copy notice of meeting for future meetings.

Important Notes:

- 1. You should retain this statement to assist you in preparing your tax return.
- 2. If you require a replacement payment for any of your dividend payments, you may be charged a fee to cover the costs to reissue such payments.

YOUR PAYMENT INSTRUCTION

NATIONAL AUSTRALIA BANK LTD BSB: 084-620 Account number: XXXXXXX44 Amount Deposited A\$152.96

If payment cannot be made to the above account, the dividend amount will be withheld pending receipt of your valid direct credit instructions.

24200 - Contributions

2021 Financial Year

Preparer Louise Bar	low Reviewer Sam Greco	Status	Ready for Revie	èW
Account Code	Description	CY Balance	LY Balance	Change
MCNROB00001A	(Contributions) Mcnamara, Robert Frederick - Accumulation (Accumulation)	(\$6,685.41)	(\$19,607.94)	(65.9)%
	TOTAL	CY Balance	LY Balance	
		(\$6,685.41)	(\$19,607.94)	

Supporting Documents

O Contributions Breakdown Report (Report)

Standard Checklist

١	∆ttach	conies	of \$200-1	70 notices	(if necessary	١
ı	LIAHALII	CODIES	01 3230-1	LO HORICES	III HECESSAIV	1

- \square Attach copy of Contributions Breakdown Report
- ☐ Attach SuperStream Contribution Data Report
- ☐ Check Fund is registered for SuperStream (if necessary)
- ☐ Ensure all Contributions have been allocated from Bank Accounts
- ☐ Ensure Work Test is satisfied if members are over 65

Contributions Breakdown Report

For The Period 01 July 2020 - 30 June 2021

Summary

Member	D.O.B	Age (at 30/06/2020)	Total Super Balance (at 30/06/2020) *1	Concessional	Non-Concessional	Other	Reserves	Total
McNamara, Andrea Maree	Provided	60	0.00	0.00	0.00	0.00	0.00	0.00
McNamara, Robert Frederick	Provided	61	678,716.93	5,238.13	1,447.28	0.00	0.00	6,685.41
All Members				5,238.13	1,447.28	0.00	0.00	6,685.41

^{*1} TSB can include information external to current fund's transaction records. The amount is per individual across all funds.

Contribution Caps

Member	Contribution Type	Contributions	Сар	Current Position	
McNamara, Andrea Maree	Concessional	0.00	75,000.00	75,000.00	Below Cap
	(5 year carry forward cap available)				
	Non-Concessional	0.00	100,000.00	100,000.00	Below Cap
McNamara, Robert Frederick	Concessional	5,238.13	25,000.00	19,761.87	Below Cap
	Non-Concessional	1,447.28	100,000.00	98,552.72	Below Cap

Carry Forward Unused Concessional Contribution Cap

Member	2016	2017	2018	2019	2020	2021	Current Position
McNamara, Andrea Maree							
Concessional Contribution Cap	35,000.00	35,000.00	25,000.00	25,000.00	25,000.00	25,000.00	
Concessional Contribution	0.00	0.00	0.00	0.00	0.00	0.00	
Unused Concessional Contribution	0.00	0.00	0.00	25,000.00	25,000.00	25,000.00	
Cumulative Carry Forward Unused	N/A	N/A	N/A	0.00	25,000.00	50,000.00	
Maximum Cap Available	35,000.00	35,000.00	25,000.00	25,000.00	50,000.00	75,000.00	75,000.00 Below Cap
Total Super Balance	0.00	0.00	0.00	0.00	0.00	0.00	

McNamara.	Robert	Frederick

Concessional Contribution Cap	35,000.00	35,000.00	25,000.00	25,000.00	25,000.00	25,000.00	
Concessional Contribution	34,673.77	29,565.24	18,468.59	18,708.45	19,607.94	5,238.13	
Unused Concessional Contribution	0.00	0.00	0.00	6,291.55	5,392.06	19,761.87	
Cumulative Carry Forward Unused	N/A	N/A	N/A	0.00	0.00	0.00	
Maximum Cap Available	35,000.00	35,000.00	25,000.00	25,000.00	25,000.00	25,000.00	19,761.87 Below Cap
Total Super Balance	0.00	0.00	558,486.89	603,943.38	655,342.43	678,716.93	

NCC Bring Forward Caps

Member	Bring Forward Cap	2018	2019	2020	2021	Total	Current Position
McNamara, Andrea Maree	N/A	0.00	0.00	0.00	0.00	N/A	Bring Forward Not Triggered
McNamara, Robert Frederick	N/A	503.42	977.30	0.00	1,447.28	N/A	Bring Forward Not Triggered

McNamara, Robert Frederick

			SuperStream Data								
Date	Transaction Description	Contribution Type	Concessional	Non- Concession	Other	Reserves	Contribution	Employer	Concessional	Non- Concess	Other
22/07/2020	ADP2020072218189 41 Automatic Data P 501203	Employer	1,258.78								
24/07/2020	ADP2020072418208 79 Automatic Data P 501203	Employer	178.02								
21/08/2020	ADP2020082118370 59 Automatic Data P 501203	Employer	1,258.78								
27/08/2020	ADP2020082718393 71 Automatic Data P 501203	Employer	204.34								
21/09/2020	ADP2020092118532 52 Automatic Data P 501203	Employer	1,788.79								
25/09/2020	ADP2020092518561 66 Automatic Data P 501203	Employer	113.78								
13/10/2020	ADP2020101318672 91 Automatic Data P 501203	Employer	146.90								
27/10/2020	ADP2020102718735 35 Automatic Data P 501203	Employer	288.74								

Transaction - paid Concessional from personal account							
Total - McNamara, Robert Frederick	5,238.13	1,447.28	0.00	0.00		0.00	0.00

1,447.28

13/12/2020 Bell Potter

Personal - Non-

24700 - Changes in Market Values of Investments

2021 Financial Year

Preparer Louise B	arlow Reviewer Sam Greco	Status	Ready for Revie	ew
Account Code	Description	CY Balance	LY Balance	Change
24700	Changes in Market Values of Investments	(\$61,046.99)	(\$16,110.58)	278.92%
	TOTAL	CY Balance	LY Balance	
		(\$61,046.99)	(\$16,110.58)	

Supporting Documents

- O Realised Capital Gain Report Report
- O Net Capital Gains Reconciliation (Report)
- O Market Movement Report

Standard Checklist

☐ Attach copies of Source Documentation (Contract Notes, Broker Statements, Chess Statements, Contracts of Sale,
Managed Fund Statements etc)
☐ Attach copy of Market Movement report
☐ Attach copy of Net Capital Gains Reconciliation
☐ Attach copy of Realised Capital Gain Report
☐ Ensure all Asset Disposals have been entered
☐ Ensure all Market Values have been entered for June 30
☐ Ensure all Tay Deferred Distributions have been entered

Market Movement Report

As at 30 June 2021

					Unrealised				Realised	
vestment	Date	Description	Units	Accounting Cost Movement	Market Movement	Depreciation	Balance	Consideration	Accounting Cost Base	Accounting Profit/(loss)
HP.AX - BH	P Group Limited									
	01/07/2020	Opening Balance	1,260.00	0.00	0.00	0.00	45,133.20	0.00	0.00	0.00
	01/10/2020	Revaluation	0.00	0.00	592.20	0.00	45,725.40	0.00	0.00	0.00
	02/10/2020	Revaluation	0.00	0.00	(1,474.20)	0.00	44,251.20	0.00	0.00	0.00
	13/12/2020	Purchase	723.00	30,038.39	0.00	0.00	74,289.59	0.00	0.00	0.00
	19/03/2021	Disposal	(1,310.00)	(48,657.52)	0.00	0.00	25,632.07	60,068.00	48,657.52	11,410.48
	19/03/2021	Writeback	0.00	0.00	(3,413.46)	0.00	22,218.61	0.00	0.00	0.00
	30/06/2021	Revaluation	0.00	0.00	10,469.00	0.00	32,687.61	0.00	0.00	0.00
	30/06/2021		673.00	(18,619.13)	6,173.54	0.00	32,687.61	60,068.00	48,657.52	11,410.48
JEL.AX - B	etashares Globa	I Energy Companies Etf - Currer	ncy Hedged							
	19/03/2021	Purchase	6,793.00	29,998.81	0.00	0.00	29,998.81	0.00	0.00	0.00
	30/06/2021	Revaluation	0.00	0.00	1,248.99	0.00	31,247.80	0.00	0.00	0.00
	30/06/2021		6,793.00	29,998.81	1,248.99	0.00	31,247.80	0.00	0.00	0.00
LD01 - GOL	D BULLION		·	•			·			
	01/07/2020	Opening Balance	5.00	0.00	0.00	0.00	397,559.70	0.00	0.00	0.00
	30/06/2021	Revaluation	0.00	0.00	15,997.97	0.00	413,557.67	0.00	0.00	0.00
	30/06/2021		5.00	0.00	15,997.97	0.00	413,557.67	0.00	0.00	0.00
/G.AX2 - 0	Soodman Group				.,		-,			
	19/03/2021	Purchase	1,726.00	30,014.47	0.00	0.00	30,014.47	0.00	0.00	0.00
	30/06/2021	Revaluation	0.00	0.00	6,524.95	0.00	36,539.42	0.00	0.00	0.00
	30/06/2021		1,726.00	30,014.47	6,524.95	0.00	36,539.42	0.00	0.00	0.00
U.AX - Iluka	a Resources Lim	uited	-,		-,		,	-		
	01/07/2020	Opening Balance	2.159.00	0.00	0.00	0.00	18,437.86	0.00	0.00	0.00
	10/09/2020	Disposal	(2,159.00)	(19,901.39)	0.00	0.00	(1,463.53)	21,028.80	19,901.39	1,127.41
	10/09/2020	Writeback	0.00	0.00	1,463.53	0.00	0.00	0.00	0.00	0.00
	30/06/2021		0.00	(19,901.39)	1,463.53	0.00	0.00	21,028.80	19,901.39	1,127.41
QG.AX - Ma	acquarie Group	Limited		,	•			•	,	•
	01/07/2020	Opening Balance	314.00	0.00	0.00	0.00	37,240.40	0.00	0.00	0.00
	01/10/2020	Revaluation	0.00	0.00	568.34	0.00	37,808.74	0.00	0.00	0.00
	02/10/2020	Revaluation	0.00	0.00	(411.34)	0.00	37,397.40	0.00	0.00	0.00
	13/12/2020	Purchase	210.00	29,887.02	0.00	0.00	67,284.42	0.00	0.00	0.00
	30/06/2021	Revaluation	0.00	0.00	14,684.90	0.00	81,969.32	0.00	0.00	0.00
	30/06/2021		524.00	29,887.02	14,841.90	0.00	81,969.32	0.00	0.00	0.00

Market Movement Report

As at 30 June 2021

					Unrealised				Realised		Total
Investment	Date	Date Description		Accounting Cost Movement	Market Movement	Depreciation	Balance	Consideration	Accounting Cost Base	Accounting Profit/(loss)	
RIO.AX - RIO	Tinto Limited										
	07/08/2020	Purchase	513.00	53,668.35	0.00	0.00	53,668.35	0.00	0.00	0.00	
	17/09/2020	Purchase	11.00	1,105.61	0.00	0.00	54,773.96	0.00	0.00	0.00	
	01/10/2020	Revaluation	0.00	0.00	(4,784.36)	0.00	49,989.60	0.00	0.00	0.00	
	02/10/2020	Revaluation	0.00	0.00	(943.20)	0.00	49,046.40	0.00	0.00	0.00	
	13/12/2020	Disposal	(524.00)	(54,773.96)	0.00	0.00	(5,727.56)	58,511.13	54,773.96	3,737.17	
	30/06/2021	Revaluation	0.00	0.00	5,727.56	0.00	0.00	0.00	0.00	0.00	
	30/06/2021		0.00	0.00	0.00	0.00	0.00	58,511.13	54,773.96	3,737.17	
TRAM0001_E	XHAUSTFANS	- Exhaust Fans/Heater/Light - 114 Coo	lum Yandina Road	d							
	01/07/2020	Opening Balance	1.00	0.00	0.00	0.00	0.00	0.00	0.00	0.00	
	30/06/2021		1.00	0.00	0.00	0.00	0.00	0.00	0.00	0.00	
WPL.AX - Wo	odside Petroleu	ım Ltd									
	01/07/2020	Opening Balance	2,686.00	0.00	0.00	0.00	58,151.90	0.00	0.00	0.00	
	07/08/2020	Disposal	(2,686.00)	(49,990.96)	0.00	0.00	8,160.94	53,737.94	49,990.96	3,746.98	
	07/08/2020	Writeback	0.00	0.00	(8,160.94)	0.00	0.00	0.00	0.00	0.00	
	10/09/2020	Purchase	1,000.00	19,274.99	0.00	0.00	19,274.99	0.00	0.00	0.00	
	01/10/2020	Revaluation	0.00	0.00	(1,724.99)	0.00	17,550.00	0.00	0.00	0.00	
	02/10/2020	Revaluation	0.00	0.00	(750.00)	0.00	16,800.00	0.00	0.00	0.00	
	30/06/2021	Revaluation	0.00	0.00	5,410.00	0.00	22,210.00	0.00	0.00	0.00	
	30/06/2021		1,000.00	(30,715.97)	(5,225.93)	0.00	22,210.00	53,737.94	49,990.96	3,746.98	
Total Market	Movement				41,024.95			-		20,022.04	61,046.99

Capital Gains Reconciliation Report

For The Period 01 July 2020 - 30 June 2021

	Total	Discounted	Indexed	Other	Notional
Losses available to offset					
Losses available to offset					
Carried forward from prior losses	0.00				
Carried forward from prior losses - Collectables	0.00				
Current year capital losses	0.00				
Current year capital losses - Collectables	0.00				
Total Losses Available	0.00				
Total Losses Available - Collectables	0.00				
Capital Gains					
Capital gains from disposal of assets	20,022.04	0.00	0.00	20,022.04	0.00
Capital gains from disposal of assets - Collectables	0.00	0.00	0.00	0.00	0.00
Capital gains from trust distributions	37.09	37.09	0.00	0.00	0.00
Capital Gains Before Losses applied	20,059.13	37.09	0.00	20,022.04	0.00
Losses and discount applied					
Losses applied	0.00	0.00	0.00	0.00	0.00
Losses applied - Collectables	0.00	0.00	0.00	0.00	0.00
Capital gains after losses applied	20,059.14	37.09	0.00	20,022.04	0.00
Capital gains after losses applied - Collectables	0.00	0.00	0.00	0.00	0.00
CGT Discount applied	12.36				
CGT Discount applied - Collectables					
• • • • • • • • • • • • • • • • • • • •	0.00				

Capital Gains Reconciliation Report

For The Period 01 July 2020 - 30 June 2021

	Total	Discounted	Indexed	Other	Notional
Net Capital Gain					
Net capital gain Net capital gain - Collectables	20,046.78 0.00				
Total Net Capital Gain (11A)	20,046.78				
Net Capital Losses Carried Forward to later income					
Net Capital Losses Carried Forward to later income years Net Capital Losses Carried Forward to later income years - Collectables	0.00 0.00				
Total Net Capital Losses Carried Forward to later income years (14V)	0.00				

<u>Note</u>

Refer to Realised Gains Report for details of Disposals at a Security level

Refer to Distribution Reconciliation Report for Trust Distribution details at a Security level

Realised Capital Gains Report

For The Period 01 July 2020 - 30 June 2021

Investment		Acc	counting Treatme	ent		Tax Treatment							
Purchase Contract Date	Disposal Contract Date	Units	Cost	Proceeds	Accounting Profit/(Loss)	Adjusted Cost Base	Reduced Cost Base	Indexed Cost Base	Indexed Gains	Discounted Gains (Gross)	Other Gains	Capital Loss	
Shares in List	ted Companies (Australian)											
BHP.AX - E	3HP Group Limite	d											
04/12/2020	17/03/2021	723.00	30,038.39	33,152.03	3,113.64	30,038.39	30,038.39	0.00	0.00	0.00	3,113.64	0.00	
08/04/2020	17/03/2021	587.00	18,619.13	26,915.97	8,296.84	18,619.13	18,619.13	0.00	0.00	0.00	8,296.84	0.00	
		1,310.00	48,657.52	60,068.00	11,410.48	48,657.52	48,657.52	0.00	0.00	0.00	11,410.48	0.00	
ILU.AX - Ilu	ıka Resources Lin	nited											
11/06/2020	08/09/2020	2,159.00	19,901.39	21,028.80	1,127.41	19,901.39	19,901.39	0.00	0.00	0.00	1,127.41	0.00	
		2,159.00	19,901.39	21,028.80	1,127.41	19,901.39	19,901.39	0.00	0.00	0.00	1,127.41	0.00	
RIO.AX - R	IO Tinto Limited												
17/09/2020	04/12/2020	11.00	1,105.61	1,228.29	122.68	1,105.61	1,105.61	0.00	0.00	0.00	122.68	0.00	
05/08/2020	04/12/2020	513.00	53,668.35	57,282.84	3,614.49	53,668.35	53,668.35	0.00	0.00	0.00	3,614.49	0.00	
		524.00	54,773.96	58,511.13	3,737.17	54,773.96	54,773.96	0.00	0.00	0.00	3,737.17	0.00	
WPL.AX - V	Woodside Petrole	um Ltd											
27/03/2020	05/08/2020	2,686.00	49,990.96	53,737.94	3,746.98	49,990.96	49,990.96	0.00	0.00	0.00	3,746.98	0.00	
		2,686.00	49,990.96	53,737.94	3,746.98	49,990.96	49,990.96	0.00	0.00	0.00	3,746.98	0.00	
		6,679.00	173,323.83	193,345.87	20,022.04	173,323.83	173,323.83	0.00	0.00	0.00	20,022.04	0.00	
		6,679.00	173,323.83	193,345.87	20,022.04	173,323.83	173,323.83	0.00	0.00	0.00	20,022.04	0.00	

25000 - Interest Received

2021 Financial Year

Preparer Louise Bar	low Reviewer Sam Greco	Status	Ready for Revie	eW.
Account Code	Description	CY Balance	LY Balance	Change
NAB383216485	NAB Cash Manager Acc:39-321-6485	(\$26.77)	(\$586.73)	(95.44)%
NAB706675827	Term Deposit NAB 70-667-5827		(\$1,986.32)	100%
	TOTAL	CY Balance	LY Balance	
		(\$26.77)	(\$2,573.05)	

Supporting Documents

- Interest Reconciliation Report Report
- o BS NAB Cash Manager.pdf

Standard Checklist

- ☐ Attach Interest Reconciliation Report
- ☐ Ensure all interest has been recorded from Bank Statements
- ☐ Review Statements to ensure all TFN withheld has been input

Tramayes Superannuation Fund Interest Reconciliation Report

For The Period 01 July 2020 - 30 June 2021

Date	Payment Amount	Gross Interest	TFN Withheld	Foreign Income	Foreign Credits	
Bank Accounts						
NAB383216485 NAB Cash Manager Acc:39-321-6485						
31/07/2020	5.67	5.67				
31/08/2020	5.70	5.70				
30/09/2020	5.64	5.64				
30/10/2020	5.75	5.75				
20/11/2020	4.01	4.01				
	26.77	26.77				
	26.77	26.77				
						_
TOTAL	26.77	26.77				

Tax Return Reconciliation

	Totals	Tax Return Label
Gross Interest	26.77	11C





NAB Cash Manager

For further information call 13 22 65 for Personal Accounts or 13 10 12 for Business Accounts.

Account Balance Summary

Opening balance Total credits Total debits

\$124,289.86 Cr \$11,698.36 \$2,546.15

Closing balance \$133,442.07 Cr

Statement starts 18 April 2020 Statement ends 17 July 2020

A 4-620 TRAMAYES SUPERANNUATION FUND 93 THOMPSON VALLEY ROAD VALDORA QLD 4561

Outlet Details

Coolum Beach 1806-1814 David Low Way, Coolum Beach Qld 4573

Account Details

ROBERT MCNAMARA AND ANDREA MCNAMARA ATF TRAMAYES S

BSB number

084-620

Account number

39-321-6485

Transaction Details

Date	Particulars	Debits	Credits	Balar	nce
18 Apr 2020	Brought forward		Cicano	124,289.86	
23 Apr 2020	ADP202004231767117 Automatic Data P			124,209.00	C
	501203		1,435,45		
	Internet Bpay Tax Office Payments		-,		
	551008856046009321	203.15			
2020	Internet Transfer Inv204889	1,925.00		123,597.16	Cı
29 Apr 2020	Internet Transfer INV-0774	418.00		123,179.16	
30 Apr 2020	Interest		6.68	123,185.84	
1 May 2020	M. dl. m. d. o			•	
	T	Jnit Cost	Fee		
	Internet Transfer Non-NAB 2	\$0.00	\$0.00		
	Internet Bpay 2	\$0.00	\$0.00		
e e	Total Transaction Fees		\$0.00		
	Less Transaction Rebate		\$0.00		
	Transaction Fees Less Rebate		\$0.00		
	Account Service Fee		\$0.00		
	Fee Charged		\$0.00		
22 May 2020	ADP202005221784161 Automatic Data P			123,185.84	Cr
22 May 2020	501203				
26 May 2020	ADP202005261785065 Automatic Data P		1,435.45	124,621.29	Cr
	501203				
29 May 2020	Interest		244.59	124,865.88	
15 Jun 2020	3657388 Bell Potter Secu		4.91	124,870.79	Cr
20 ,	218621		(1000==		
19 Jun 2020	ADP202006191800455 Automatic Data P		6,360.57	131,231.36	Cr
	501203		1.405.45		
29 Jun 2020	ADP202006291804969 Automatic Data P	••••••••••••••••••••••••••••••••	1,435.45	132,666.81	Cr
	501203		20.4.44		
30 Jun 2020	Interest	••••••	204.44	132,871.25	
1 Jul 2020	***************	*******	······ 5.62	132,876.87	Cr
	The Following Information Concerning This Account				
	Provided To Assist In Preparing Your 2019/20 Tax Re	15 eturn		2 8	
	Credit Interest Paid - 2019/20 Financial Year		: 72		
	Resident Withholding Tax - 2019/20 Financial Year	586			
	Carried forward	·	0.00	***	
	eccine at		*	132,876.87	Cr

199/34/03/M027540/S045004/I090007

0	
\circ	
Ō	
≂	
ώ,	
0	
_	
7.	
0	
ğ	
0	
~	
Š	
\approx	
4	
in	
2	
75	
2754	
0275	
ő	
Š	
/M0275	
Š	
Š	
Š	
Š	
4/03/M02	
4/03/M02	
4/03/M02	
4/03/M02	
Š	
4/03/M02	

Transaction	Details (contin	ued)			
Date	Particulars Brought forward		Debits	Credits	Balance
	If You Have Any	Queries, Please Call The Account Enquiries			132,876.87 Cr
		Top Of This Statement.	*****	***	132,876.87 Cr
3 Jul 2020	S00118773781	Mqg Dividend			132,070.07
	077669			(565.20	133,442.07 Cr

Summary of Government Charges

Please retain this statement for taxation purposes

Government	From 1 July to date	Last year to 30 June
Withholding tax	\$0.00	\$0.00
Bank Account Debit (BAD) tax	\$0.00	\$0.00
Bank Accounts Debits (BAD) Tax or abolished for all states & territories e on this statement applies to debits pr	ffective 1/7/2005 Ar	y amount shown
For further information on any applicharges, please refer to the NABs "A		

Explanatory Notes

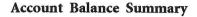
Please check all entries and report any apparent error or possible unauthorised transaction immediately
We may subsequently adjust debits and credits, which may result in a change to your account balance to accurately reflect the obligations between us

For information on resolving problems or disputes, contact us on 1800 152 015, or ask at any NAB branch



NAB Cash Manager

For further information call 13 22 65 for Personal Accounts or 13 10 12 for Business Accounts.



Opening balance Total credits Total debits

Closing balance

\$133,442.07 Cr \$7,740.55 \$1,077.00 \$140,105.62 Cr

Statement starts 18 July 2020 Statement ends 16 October 2020

TRAMAYES SUPERANNUATION FUND 93 THOMPSON VALLEY ROAD VALDORA QLD 4561

Outlet Details

Coolum Beach 1806-1814 David Low Way, Coolum Beach Qld 4573

Account Details

ROBERT MCNAMARA AND ANDREA MCNAMARA ATF TRAMAYES S

BSB number

A 4-620

084-620

Account number

39-321-6485

Transaction Details

Date	Particulars	Debits	Credits	Baland	ce
18 Jul 2020	Brought forward			133,442.07	Cı
22 Jul 2020	ADP202007221818941 Automatic Data P				
	501203		1,258.78	134,700.85	Cı
24 Jul 2020	ADP202007241820879 Automatic Data P			,	
	501203	•••••	178.02	134,878.87	Cı
28 Jul 2020	Internet Bpay Tax Office Payments			Stoom by the stoom of	
	378008320823060	1,077.00		133,801.87	Cı
31 Jul 2020	Interest		5.67	133,807.54	
3 Aug 2020				STARTON THE PRODUCTION STATES OF THE	
-	Monthly Transaction Summary Number	Unit Cost	Fee		
	Internet Bpay 1	\$0.00	\$0.00		
	Total Transaction Fees		\$0.00		
	Less Transaction Rebate	\$	\$0.00		
	Transaction Fees Less Rebate		\$0.00		
	Account Service Fee		\$0.00		
	Fee Charged		\$0.00		
				133,807.54	Cı
7 Aug 2020	3697433 Bell Potter Secu		-		
	218621		(69.59)	133,877.13	Cı
21 Aug 2020	ADP202008211837059 Automatic Data P				
	501203		1,258.78	135,135.91	Cı
27 Aug 2020	ADP202008271839371 Automatic Data P				
	501203			135,340.25	Cı
31 Aug 2020	Interest		5.70	135,345.95	Cı
10 Sep 2020	3726828 Bell Potter Secu		1		
	218621		(1,753.81	137,099.76	Cı
21 Sep 2020	ADP202009211853252 Automatic Data P				
	501203		1,788.79	138,888.55	Cı
22 Sep 2020	AF382/01257620 BHP Group Div		The state of the s		
	458106		(950.75	139,839.30	Cı
25 Sep 2020	ADP202009251856166 Automatic Data P				
	501203		113.78	139,953.08	Cı
30 Sep 2020	Interest		5.64	139,958.72	Cı
13 Oct 2020	ADP202010131867291 Automatic Data P				
	501203		146.90	140,105.62	C



TRAMAYES (OLD)

NAB Cash Manager

For further information call 13 22 65 for Personal Accounts or 13 10 12 for Business Accounts.

Account Balance Summary

Opening balance
Total credits
Total debits
Closing balance

\$140,105.62 Cr \$298.50 \$140,404.12

\$0.00

Statement starts 17 October 2020 Statement ends 23 November 2020

002/000211

Կվիգիվիկիկիվիթութիութիկականիանիլաիկե

TRAMAYES SUPERANNUATION FUND 93 THOMPSON VALLEY ROAD VALDORA QLD 4561

Outlet Details

Coolum Beach 1806-1814 David Low Way, Coolum Beach Qld 4573

Account Details

ROBERT MCNAMARA AND ANDREA MCNAMARA ATF TRAMAYES S

BSB number

084-620

Account number

39-321-6485

Transaction Details

Date	Particulars	Debits	Credits	Balance
17 Oct 2020	Brought forward			140,105.62 Cr
27 Oct 2020	ADP202010271873535 Automatic Data P			
	501203		288.74	140,394.36 Cr
28 Oct 2020	Internet Bpay Tax Office Payments			
	378008320823060	912.00		139,482.36 Cr
30 Oct 2020	Interest		5.75	139,488.11 Cr
2 Nov 2020				
	Monthly Transaction Summary Number Unit Co	st	Fee	
	Internet Bpay 1 \$0.0	00	\$0.00	
	Total Transaction Fees		\$0.00	
	Less Transaction Rebate		\$0.00	
	Transaction Fees Less Rebate		\$0.00	
	Account Service Fee		\$0.00	
9	Fee Charged		\$0.00	
				139,488.11 Cr
20 Nov 2020	Interest		4.01	
	Closing Withdrawal	139,492.12		0.00

ACCOUNT CLOSED

Thank you for banking with us & we look forward to being able to assist in the future. The Corporations Act requires us to advise that NAB is dealing on its own behalf in relation to this transaction.

Summary of Government Charges

	From 1 July to date	Last year to 30 June
Government		April 15 CO - A COSMODO
Withholding tax	\$0.00	\$0.00
Bank Account Debit (BAD) tax	\$0.00	\$0.00

Bank Accounts Debits (BAD) Tax or State Debits Duty has been abolished for all states & territories effective 1/7/2005. Any amount shown on this statement applies to debits processed on or before 30/06/2005.

For further information on any applicable rebates, fees or government charges, please refer to the NAB's "A Guide to Fees & Charges" booklet. Please retain this statement for taxation purposes

Explanatory Notes

Please check all entries and report any apparent error or possible unauthorised transaction immediately.

We may subsequently adjust debits and credits, which may result in a change to your account balance to accurately reflect the obligations between us.

For information on resolving problems or disputes, contact us on 1800 152 015, or ask at any NAB branch.

28000 - Property Income

2021 Financial Year

Preparer Louise Bar	rlow Reviewer Sam Greco	Status	s N/A - Not Applic	cable
Account Code	Description	CY Balance	LY Balance	Change
TRAM0001	114 Yandina Coolum Rd, Coolum Beach		(\$5,373.76)	100%
	TOTAL	CY Balance	LY Balance	
			(\$5,373.76)	

Supporting Documents

O General Ledger Report

- $\hfill \square$ Attach all source documentation e.g. Rental Statements, Lease Statements
- ☐ Attach Rental Property Statement Report

General Ledger

As at 30 June 2021

Transaction Date	Description	Units	Debit	Credit	Balance \$
					0.00 DR

Total Debits: 0.00
Total Credits: 0.00

30100 - Accountancy Fees

2021 Financial Year

Preparer Louise Barlow		Reviewer Sam Greco Status Ready for			9W
Account Code	Description		CY Balance	LY Balance	Change
30100	Accountancy Fees		\$1,925.00	\$1,925.00	0%
		TOTAL	CY Balance	LY Balance	
			\$1,925.00	\$1,925.00	

Supporting Documents

- O General Ledger Report
- Accountant Fee.pdf

- ☐ Attach all source documentation
- ☐ Ensure all Transactions have been entered

General Ledger

As at 30 June 2021

Transaction Date	Description	Units	Debit	Credit	Balance \$
Accountancy F	ees (30100)				
<u>Accountancy</u>	Fees (30100)				
05/03/2021	Accountant Fee - Paid Privately		1,925.00		1,925.00 DR
			1,925.00		1,925.00 DR

Total Debits: 1,925.00

Total Credits: 0.00

Mitcham Property

Developments Pty Ltd

A.B.N. 30 515 453 617 PO Box 354, ASPLEY QLD 4034 Phone (07) 3263 5200 Fax (07) 3263 4830

Mr R McNamara Tramayes Superannuation Fund 93 Thomson Valley Road VALDORA QLD 4561

Tax Invoice 207140

Ref: TRAM0001 9 February, 2021

Description	Amount
Professional Services Rendered	
Preparation of Financial Statements for the period ended 30 June 2020 which included:	
•	
Dissection and coding of Bank Statements in preparation of Journals for preparation of Trial Balance for the year ended 30 June 2020	
Calculate members benefits and allocate income to each member	
Preparation of Member Statements for the period ended 30 June 2020	
Preparation and Lodgement of Superannuation Fund Tax Return and associated schedules for the year ended 30 June 2020	
Preparation of Resolution of Minutes for the period ended 30 June 2020	
Sundry advice and Other Matters (This invoice does not include Auditor Fees. These will be invoiced separately by the Auditor.)*	
	1,925.00
Terms: Strictly Seven Days AMT Due \$	1,925.00
The Amount Due Includes GST of \$175.00 * Indicates Taxable Supply	
Refer to our Terms of Trade on our website www.taxonline.com.au reminder - tax returns and bas's will not be lodged until payment of invo	DICE

Remittance Advice. Tramayes Superannuation Fund *Cheque *Cash *M/card & VISA Only							
*Direct Deposit - please use Invoice Senrico Pty Ltd BSB 484 799	•	Amt Due: \$	1,925.00				
Card No.		Validation No.					
Cardholder	Signature	Expiry Date/					

30400 - ATO Supervisory Levy

2021 Financial Year

Preparer Louise Bar	low Reviewer Sam Greco	Reviewer Sam Greco Status Ready for Review		
Account Code	Description	CY Balance	LY Balance	Change
30400	ATO Supervisory Levy	\$259.00	\$259.00	0%
	TOTAL	CY Balance	LY Balance	:
		\$259.00	\$259.00	

Supporting Documents

O General Ledger Report

- ☐ Attach all source documentation
- ☐ Ensure all Transactions have been entered

General Ledger

As at 30 June 2021

Transaction Date	Description	Units	Debit	Credit	Balance \$
ATO Superviso	ory Levy (30400)				
ATO Supervi	sory Levy (30400)				
09/06/2021	2020 Income Tax - Paid Privately		259.00		259.00 DR
			259.00		259.00 DR

Total Debits: 259.00
Total Credits: 0.00

30700 - Auditor's Remuneration

2021 Financial Year

Preparer Louise Ba	arlow Reviewer Sam Greco	Status	Status Ready for Review			
Account Code	Description	CY Balance	LY Balance	Change		
30700	Auditor's Remuneration	\$330.00	\$418.00	(21.05)%		
	TOTAL	CY Balance	LY Balance			
		\$330.00	\$418.00			

Supporting Documents

- O General Ledger Report
- o Audit Fees.pdf

- ☐ Attach all source documentation
- ☐ Ensure all Transactions have been entered

General Ledger

As at 30 June 2021

Transaction Description Date	Units	Debit	Credit	Balance \$
Auditor's Remuneration (30700)				
Auditor's Remuneration (30700)				
09/06/2021 Audit Fee - Paid Privately		330.00		330.00 DR
		330.00		330.00 DR

Total Debits: 330.00
Total Credits: 0.00

JPER AUDITS

TAX INVOICE

Supplier:

Super Audits

Auditor:

A.W. Boys

SMSF Auditor Number (SAN) 100014140 Registered Company Auditor (67793)

Address:

Box 3376

Rundle Mall 5000

ABN:

20 461 503 652

Services:

Auditing

Date:

6 April 2021

Recipient:

Tramayes Superannuation Fund

Address:

C/- PO Box 354, ASPLEY Qld. 4034

Description of Services

Statutory audit of the Tramayes Superannuation Fund for the financial year ending 30 June 2020.

Fee:

\$300.00

GST:

\$30.00

Total:

\$330.00

Payment can be made with a cheque payable to Super Audits postal address being Box 3376 Rundle Mall 5000 or alternatively an EFT can be made BSB 015-056 Account No. 387392386.

> AUDITING DUE DILIGENCE FORENSIC ACCOUNTING

(PAID 9/6/21 \$ 330.00)

7

31500 - Bank Charges

2021 Financial Year

Preparer Louise Barlow		Reviewer Sam Greco	Status Ready for Review		
Account Code	Description		CY Balance	LY Balance	Change
31500	Bank Charges		\$33.00		100%
		TOTAL	CY Balance	LY Balance	
			\$33.00		_

Supporting Documents

- O General Ledger Report
- o Bank Charge.pdf

- ☐ Attach all source documentation
- ☐ Ensure all Transactions have been entered

General Ledger

As at 30 June 2021

Transaction Date	Description	Units	Debit	Credit	Balance \$
Bank Charges (<u>31500)</u>				
Bank Charges	<u>s (31500)</u>				
13/12/2020	Bell Potter Transaction - paid from personal account		33.00		33.00 DR
			33.00		33.00 DR

Total Debits: 33.00
Total Credits: 0.00

MR R F MCNAMARA & MRS A M MCNAMARA <TRAMAYES SUPER FUND A/C>
93 THOMSON VALLEY ROAD
VALDORA QLD 4561
AUSTRALIA

TRANSACTIONS STATEMENT.

ACCOUNT 587189

ADVISER

Tim Weber

STATEMENT PERIOD 01/07/2020 - 30/06/2021

					Balance \$
01/07/2020		OPENING BALANCE		0,00	0.00
05/08/2020	8517090	Sold 2686 WPL @ 20.1732		53,737.94Сг	53,737.94Сг
05/08/2020	8517214	Bght 513 RIO @ 103.4784	53,668.35		69.59Сг
07/08/2020	3050436	DE: 084-620 393216485 8517090 8517214	69.59		0.00
08/09/2020	8562877	Sold 2159 ILU @ 9.8485	Note: Note 4	21,028.80Cr	21,028.80Cr
08/09/2020	8562919	Bght 1000 WPL @ 19.0650	19,274.99		1,753.81Cr
10/09/2020	3069934	DE: 084-620 393216485 8562877 8562919	1,753.81		0.00
04/12/2020	8679574	Sold 524 RIO @ 112.2800		58,511.13Cr	58,511.13Cr
04/12/2020	8679593	Bght 210 MQG @ 141.5403	29,887.02	=	28,624.11Cr
04/12/2020	8679638	Bght 723 BHP @ 41.3200	30,038.39		1,414.28
08/12/2020	3723149	DE: 084-620 393216485 8679574 8679593 8679638		1,414.28Cr	0.00
10/12/2020	511413	JNL511413 DISH DE 08/12/20 - NO ACCOUNT OR INCORRECT ACCOUNT NUMBER	1,414.28		1,414.28
10/12/2020	511414	JNL511414 DISH DE FEE 08/12/20 A/C 587189	33.00	1	1,447.28
15/12/2020	3727107	BPAY: AS AT 13/12/2020	The second secon	1,447.28Cr	0.00
15/12/2020	696067	Contra settlement			0.00
17/03/2021	8796967	Sold 1310 BHP @ 46.2346		60,068.00Cr	60,068.00Cr
17/03/2021	8796976	Bght 6793 FUEL @ 4.3800	29,998.81		30,069.19Cr
17/03/2021	8796984	Bght 1726 GMG @ 17.2474	30,014.47	S. J.	54.72Cr
19/03/2021	3164378	DE: 084-620 447825244 8796967 8796976 8796984	54.72		0.00
30/06/2021		CLOSING BALANCE		0.00	0.00

\$54.72 CRODIT BALANCE AFTER SELLING BHP NAS BUTING FUEL + GMG.



33400 - Depreciation

2021 Financial Year

Preparer Louise Barlow	Reviewer Sam Greco	Status N/A - Not Applicable			
Account Code	Description	CY Balance	LY Balance	Change	
TRAM0001_AIRCONDITIO	Air Conditioning - 114 Coolum Yandina Road		\$57.30	100%	
TRAM0001_BLINDS-114C	Blinds - 114 Coolum Yandina Road		\$81.23	100%	
TRAM0001_CARPET-114C	Carpet - 114 Coolum Yandina Road		\$129.38	100%	
TRAM0001_CEILINGFANS	Ceiling Fans - 114 Coolum Yandina Road		\$65.92	100%	
TRAM0001_CHLORINATOR	Chlorinator - 114 Coolum Yandina Road		\$190.24	100%	
TRAM0001_COOKTOP-114	Cooktop - 114 Coolum Yandina Road		\$67.69	100%	
TRAM0001_CURTAINS-11	Curtains - 114 Coolum Yandina Road		\$94.77	100%	
TRAM0001_DISHWASHER-	Dishwasher - 114 Coolum Yandina Road		\$77.36	100%	
TRAM0001_EXTRACTORFA	Extractor Fan - 114 Coolum Yandina Road		\$121.97	100%	
TRAM0001_Fans	Fans		\$108.96	100%	
TRAM0001_GARDENSHED-	Garden Shed - 114 Coolum Yandina Road		\$29.57	100%	
TRAM0001_HOTWATERSER	Hot Water Service - 114 Coolum Yandina Road		\$121.97	100%	
TRAM0001_OVEN-114COO	Oven - 114 Coolum Yandina Road		\$121.97	100%	
TRAM0001_POOLPUMP/FI	Pool Pump/Filtration/Cleaning - 114 Coolum Yandina Road		\$49.21	100%	
TRAM0001_SECURITYGAT	Security Gate Control - 114 Coolum Yandina Road		\$32.23	100%	
TRAM0002	Building Cost - 114 Coolum Yandina Road		\$557.38	100%	

TOTAL	CY LY Balance Bala	
		\$1,907.15

Supporting Documents

No supporting documents

Standard Checklist

☐ Attach Depreciation Schedule

41600 - Pensions Paid

2021 Financial Year

Preparer Louise Bar	low Reviewer Sam Greco	Reviewer Sam Greco Status Ready for Revi			
Account Code	Description	CY Balance			
MCNROB00006P	(Pensions Paid) McNamara, Robert Frederick - Pension (Account Based Pension 2)	\$126,460.12		100%	
	TOTAL	CY Balance	LY Balance	-	
		\$126,460.12			

Supporting Documents

• Pension Summary Report Report

- ☐ Attach copy of Pension Summary Report
- ☐ Ensure Member(s) have been advised of pension for coming year
- ☐ Ensure Minimum Pension has been paid for each account

Pension Summary

As at 30 June 2021

Member Name : McNamara, Robert Frederick **Member Age :** 62* (Date of Birth : Provided)

Member Code	Pension Type	Pension Start Date	Tax Free	Min / PF	Minimum	Maximum	Gross Pension Payments	PAYG	Net Pension Payment	Amount to reach Minimum
MCNROB 00002P	Account Based Pension	02/10/2020	38.30%	2.00%	\$0.00	N/A	\$0.00	\$0.00	\$0.00	NIL
MCNROB 00006P	Account Based Pension	02/10/2020	38.57%	2.00%	\$10,100.00*	N/A	\$126,460.12	\$0.00	\$126,460.12	NIL
*COVID-19 50%	*COVID-19 50% reduction has been applied to the minimum pension amount.									
					\$10,100.00	\$0.00	\$126,460.12	\$0.00	\$126,460.12	\$0.00
Total :	Fotal :									
					\$10,100.00	\$0.00	\$126,460.12	\$0.00	\$126,460.12	\$0.00

^{*}Age as at 01/07/2020 or pension start date for new pensions.

41960 - Property Expenses - Council Rates

2021 Financial Year

Preparer Louise Ba	arlow Reviewer Sam Greco	Statu	s N/A - Not Applic	cable
Account Code	Description	CY Balance	LY Balance	Change
TRAM0001	114 Yandina Coolum Rd, Coolum Beach		\$1,009.85	100%
	TOTAL	CY Balance	LY Balance	
			\$1,009.85	

Supporting Documents

O General Ledger Report

- ☐ Attach Agent statements (either monthly or annual)
- $\hfill \square$ Attach any other statements, notices or invoices

General Ledger

As at 30 June 2021

Transaction Date	Description	Units	Debit	Credit	Balance \$
					0.00 DR

Total Debits: 0.00
Total Credits: 0.00

41980 - Property Expenses - Insurance Premium

2021 Financial Year

Preparer Louise Bar	rlow Reviewer Sam Greco	Statu	s N/A - Not Applic	cable
Account Code	Description	CY Balance	LY Balance	Change
TRAM0001	114 Yandina Coolum Rd, Coolum Beach		\$636.72	100%
	TOTAL	CY Balance	LY Balance	
			\$636.72	

Supporting Documents

O General Ledger Report

- ☐ Attach Agent statements (either monthly or annual)
- $\hfill \square$ Attach any other statements, notices or invoices

General Ledger

As at 30 June 2021

Transaction Date	Description	Units	Debit	Credit	Balance \$
					0.00 DR

Total Debits: 0.00
Total Credits: 0.00

42150 - Property Expenses - Water Rates

2021 Financial Year

Preparer Louise Ba	rlow Reviewer Sam Greco	Statu	s N/A - Not Applic	cable
Account Code	Description	CY Balance	LY Balance	Change
TRAM0001	114 Yandina Coolum Rd, Coolum Beach		\$701.11	100%
	TOTAL	CY Balance	LY Balance	
			\$701.11	

Supporting Documents

O General Ledger Report

- ☐ Attach Agent statements (either monthly or annual)
- $\hfill \square$ Attach any other statements, notices or invoices

General Ledger

As at 30 June 2021

Transaction Date	Description	Units	Debit	Credit	Balance \$
					0.00 DR

Total Debits: 0.00
Total Credits: 0.00

48500 - Income Tax Expense

2021 Financial Year

Preparer Louise Ba	rlow Reviewer Sam Greco	Status	Ready for Revie	ew.
Account Code	Description	CY Balance	LY Balance	Change
48500	Income Tax Expense	(\$339.30)	\$13,434.00	(102.53)%
	TOTAL	CY Balance	LY Balance	
		(\$339.30)	\$13,434.00	

Supporting Documents

No supporting documents

49000 - Profit/Loss Allocation Account

2021 Financial Year

Preparer Louise Bar	rlow Reviewer Sam Greco	Status	Ready for Revie	ew.
Account Code	Description	CY Balance	LY Balance	Change
49000	Profit/Loss Allocation Account	(\$53,944.26)	\$23,374.50	(330.78)%
	TOTAL	CY Balance	LY Balance	
		(\$53,944.26)	\$23,374.50	

Supporting Documents

No supporting documents

50000 - Members

2021 Financial Year

Preparer Louise Barlow	,	Reviewer	Sam Greco	Status Ready for Review				
Account Code	Description	Opening Balance	Contribution Income	Earnings	Member Payments	Tax & Fees	Closing Balance	Change
MCNROB0001A	Mcnamara, Robert Frederick - Accumulation (Accumulation)	(\$678,716.93)	(\$6,685.41)	\$3,226.71	\$677,976.22	\$1,920.30	(\$2,279.11)	(99.66)%
MCNROB00002P	McNamara, Robert Frederick - Pension (Account Based Pension)							
MCNROB00006P	McNamara, Robert Frederick - Pension (Account Based Pension 2)		(\$677,976.22)	(\$70,977.46)	\$126,460.12		(\$622,493.56)	
	TOTAL	Opening Balance	Contribution Income	Earnings	Member Payments	Tax & Fees	Closing Balance	
		(\$678,716.93)	(\$684,661.63)	(\$67,750.75)	\$804,436.34	\$1,920.30	(\$624,772.67)	

Supporting Documents

- O Members Statements Report
- O Members Summary Report

Standard Checklist Attach copies of Members Statements		

Members Statement

Robert Frederick McNamara
93 Thompson Valley Road
Valdora, Queensland, 4561, Australia

I Uui Delalis	Your	Details
---------------	------	----------------

Date of Birth: Provided
Age: 62
Tax File Number: Provided
Date Joined Fund: 07/08/2008
Service Period Start Date: 13/06/1988

Date Left Fund:

Member Code: MCNROB00001A

Account Start Date 07/08/2008

Account Phase: Accumulation Phase

Account Description: Accumulation

Nominated Beneficiaries	N/A
Vested Benefits	2,279.11
Total Death Benefit	2,279.11
Current Salary	0.00
Previous Salary	0.00
Disability Benefit	0.00

Your Balance

Total Benefits 2,279.11

Preservation Components

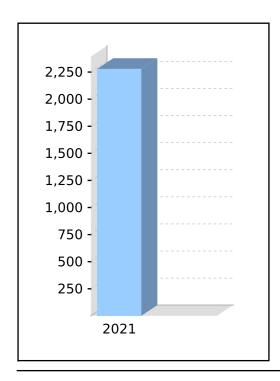
Preserved 2,279.11

Unrestricted Non Preserved Restricted Non Preserved

Tax Components

 Tax Free
 1,447.28

 Taxable
 831.83



Vour	Detailed	Account	Summary
Y Our	Detalled	Account	Summarv

Opening balance at 01/07/2020 This Year 678,716.93

Increases to Member account during the period Employer Contributions 5,238.13

Personal Contributions (Concessional)

Personal Contributions (Non Concessional)

1,447.28

Government Co-Contributions

Other Contributions

Proceeds of Insurance Policies

Transfers In

Net Earnings (3,226.71)

Internal Transfer In

Decreases to Member account during the period

Pensions Paid

Contributions Tax 785.73 Income Tax 1,134.57

No TFN Excess Contributions Tax

Excess Contributions Tax
Refund Excess Contributions

Division 293 Tax

Insurance Policy Premiums Paid

Management Fees Member Expenses

Benefits Paid/Transfers Out

Superannuation Surcharge Tax

Internal Transfer Out 677,976.22

Closing balance at 30/06/2021 2,279.11

Members Statement

Robert Frederick McNamara
93 Thompson Valley Road
Valdora, Queensland, 4561, Australia

Your	Details	

Date of Birth: Provided 62 Age: Provided Tax File Number: Date Joined Fund: 07/08/2008 Service Period Start Date: 13/06/1988 Date Left Fund: 02/10/2020 Member Code: MCNROB00002P Account Start Date 02/10/2020 Account Phase: Retirement Phase **Account Based Pension** Account Description:

Nominated Beneficiaries N/A

Vested Benefits

Total Death Benefit 0.00

Current Salary 0.00

Previous Salary 0.00

Disability Benefit 0.00

Your Balance

Total Benefits

Preservation Components

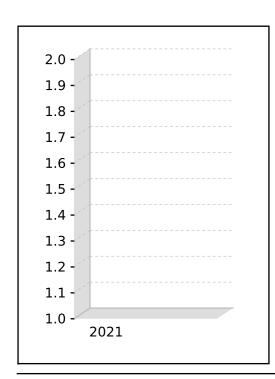
Preserved

Unrestricted Non Preserved Restricted Non Preserved

Tax Components

Tax Free (38.30%)

Taxable



Your Detailed Account Summary

This Year

Opening balance at 01/07/2020

Increases to Member account during the period

Employer Contributions

Personal Contributions (Concessional)

Personal Contributions (Non Concessional)

Government Co-Contributions

Other Contributions

Proceeds of Insurance Policies

Transfers In

Net Earnings

Internal Transfer In

Decreases to Member account during the period

Pensions Paid

Contributions Tax

Income Tax

No TFN Excess Contributions Tax

Excess Contributions Tax

Refund Excess Contributions

Division 293 Tax

Insurance Policy Premiums Paid

Management Fees

Member Expenses

Benefits Paid/Transfers Out

Superannuation Surcharge Tax

Internal Transfer Out

Closing balance at 30/06/2021

0.00

Members Statement

Robert Frederick McNamara
93 Thompson Valley Road
Valdora, Queensland, 4561, Australia

Your Details

Date of Birth:

Age:
62
Tax File Number:
Provided

Date Joined Fund:
07/08/2008

Service Period Start Date:
13/06/1988

Date Left Fund:

Member Code: MCNROB00006P

Account Start Date 02/10/2020

Account Phase: Retirement Phase

Account Description: Account Based Pension 2

Nominated Beneficiaries

Andrea Maree McNamara

Vested Benefits 622,493.56

Total Death Benefit 622,493.56

Current Salary 0.00

Previous Salary 0.00

Disability Benefit 0.00

Your Balance

Total Benefits 622,493.56

Preservation Components

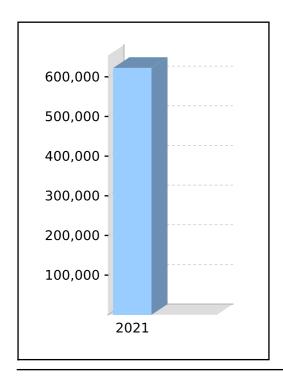
Preserved

Unrestricted Non Preserved 622,493.56

Restricted Non Preserved

Tax Components

Tax Free (38.57%) 240,117.73 Taxable 382,375.83



Your Detailed Account Summary

This Year

Opening balance at 01/07/2020

Increases to Member account during the period

Employer Contributions

Personal Contributions (Concessional)
Personal Contributions (Non Concessional)

Government Co-Contributions

Other Contributions

Proceeds of Insurance Policies

Transfers In

Net Earnings 70,977.46
Internal Transfer In 677,976.22

Decreases to Member account during the period

Pensions Paid 126,460.12

Contributions Tax Income Tax

No TFN Excess Contributions Tax

Excess Contributions Tax
Refund Excess Contributions

Division 293 Tax

Insurance Policy Premiums Paid

Management Fees Member Expenses

Benefits Paid/Transfers Out

Superannuation Surcharge Tax

Internal Transfer Out

Closing balance at 30/06/2021 622,493.56

Members Statement

Andrea Maree McNamara 93 Thompson Valley Road Valdora, Queensland, 4561, Australia

Your	

Date of Birth: Provided
Age: 61
Tax File Number: Provided
Date Joined Fund: 07/08/2008
Service Period Start Date: 07/08/2008

Date Left Fund:

Member Code: MCNAND00001A

Account Start Date 07/08/2008

Account Phase: Accumulation Phase

Account Description: Accumulation

Nominated Beneficiaries N/A

Vested Benefits

Total Death Benefit 0.00

Current Salary 0.00

Previous Salary 0.00

Disability Benefit 0.00

Your Balance

Total Benefits

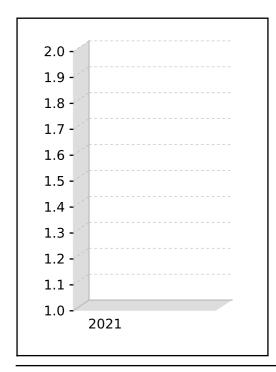
Preservation Components

Preserved

Unrestricted Non Preserved Restricted Non Preserved

Tax Components

Tax Free Taxable



Your Detailed Account Summary

This Year

Opening balance at 01/07/2020

Increases to Member account during the period

Employer Contributions

Personal Contributions (Concessional)

Personal Contributions (Non Concessional)

Government Co-Contributions

Other Contributions

Proceeds of Insurance Policies

Transfers In

Net Earnings

Internal Transfer In

Decreases to Member account during the period

Pensions Paid

Contributions Tax

Income Tax

No TFN Excess Contributions Tax

Excess Contributions Tax

Refund Excess Contributions

Division 293 Tax

Insurance Policy Premiums Paid

Management Fees

Member Expenses

Benefits Paid/Transfers Out

Superannuation Surcharge Tax

Internal Transfer Out

Closing balance at 30/06/2021

0.00

Tramayes Superannuation Fund Members Summary As at 30 June 2021

	Increases			Decreases							
Opening Balances	Contributions	Transfers In	Net Earnings	Insurance Proceeds	Pensions Paid	Contributions Tax	Taxes Paid	Benefits Paid/ Transfers Out	Insurance Premiums	Member Expenses	Closing Balance
Robert Frederick	k McNamara (Age:	62)									
MCNROB00001A	- Accumulation										
678,716.93	6,685.41		(3,226.71)			785.73	1,134.57	677,976.22			2,279.11
MCNROB00002F	P - Account Based P	'ension - Tax Free:	38.30%								
MCNROB00006F	· - Account Based P										
		677,976.22	70,977.46		126,460.12						622,493.56
678,716.93	6,685.41	677,976.22	67,750.75		126,460.12	785.73	1,134.57	677,976.22			624,772.67
Andrea Maree M	cNamara (Age: 61)										
MCNAND00001A	- Accumulation										
678,716.93	6,685.41	677,976.22	67,750.75		126,460.12	785.73	1,134.57	677,976.22			624,772.67

60400 - Bank Accounts

2021 Financial Year

Preparer Louise Bar	rlow Reviewer Sam Greco	Status	Ready for Revie	ew.
Account Code	Description	CY Balance	LY Balance	Change
NAB383216485	NAB Cash Manager Acc:39-321-6485		\$132,876.87	100%
NAB447825244	NAB Business Account **5244	\$2,319.98		100%
	TOTAL	CY Balance	LY Balance	

\$2,319.98

\$132,876.87

Supporting Documents

- O Bank Statement Report Report
- O BS NAB Cash Manager.pdf NAB383216485
- O BS NAB Business Everyday Account.pdf (NAB447825244)

Standard Checklist

- ☐ Attach Copies of Bank Statements
- ☐ Attach copy of Bank Statement Report
- ☐ Ensure all Balances match Statement Balances at June 30
- ☐ Ensure all Transactions have been entered

Bank Statement Report

For The Period 01 July 2020 to 30 June 2021

Chart Code: 60400 / NAB383216485

Account Name: NAB Cash Manager Acc:39-321-6485

BSB and Account Number: 084620 383216485

Opening Balance - Total Debits + Total Credits = Closing Balance

\$ 132,876.87 \$ 141,481.12 \$ 8,604.25 \$ 0.00

Data Feed Used

BGL Bank Data Service

Date	Description	Debit	Credit	Ledger Balance	Statement Balance	Variance
		\$	\$	\$	\$	\$
01/07/2020	Opening Balance			132,876.87		
03/07/2020	S00118773781 Mqg Dividend 077669 [System Matched Income Data]		565.20	133,442.07		
22/07/2020	ADP202007221818941 Automatic Data P 501203		1,258.78	134,700.85		
24/07/2020	ADP202007241820879 Automatic Data P 501203		178.02	134,878.87		
28/07/2020	Internet Bpay Tax Office Payments 378008320823060	1,077.00		133,801.87		
31/07/2020	Interest		5.67	133,807.54		
07/08/2020	3697433 Bell Potter Secu 218621		69.59	133,877.13		
21/08/2020	ADP202008211837059 Automatic Data P 501203		1,258.78	135,135.91		
27/08/2020	ADP202008271839371 Automatic Data P 501203		204.34	135,340.25		
31/08/2020	Interest		5.70	135,345.95		
10/09/2020	3726828 Bell Potter Secu 218621		1,753.81	137,099.76		
21/09/2020	ADP202009211853252 Automatic Data P 501203		1,788.79	138,888.55		
22/09/2020	AF382/01257620 BHP Group Div 458106 [System		950.75	139,839.30		
25/09/2020	Matched Income Data] ADP202009251856166 Automatic Data P 501203		113.78	139,953.08		
30/09/2020	Interest		5.64	139,958.72		
13/10/2020	ADP202010131867291 Automatic Data P 501203		146.90	140,105.62		
27/10/2020	ADP202010271873535 Automatic Data P 501203		288.74	140,394.36		

Bank Statement Report

For The Period 01 July 2020 to 30 June 2021

Date	Description	Debit \$	Credit \$	Ledger Balance \$	Statement Balance	Variance \$
28/10/2020	Internet Bpay Tax Office Payments 378008320823060	912.00		139,482.36		
30/10/2020	Interest		5.75	139,488.11		
20/11/2020	Interest		4.01	139,492.12		
20/11/2020	Withdrawal from fund	139,492.12		0.00		
30/06/2021	CLOSING BALANCE			0.00		
		141,481.12	8,604.25			

Bank Statement Report

For The Period 01 July 2020 to 30 June 2021

Chart Code: 60400 / NAB447825244

Account Name: NAB Business Account **5244

BSB and Account Number: 084620 447825244

Opening Balance - Total Debits + Total Credits = Closing Balance

\$ 912.00 \$ 3,231.98 \$ 2,319.98

Date	Description	Debit	Credit	Ledger Balance	Statement Balance	Variance
		\$	\$	\$	\$	\$
15/01/2021	001254952248 MQC PAYMENT DIVIDEND		423.90	423.90		
19/03/2021	3876076 BELL POTTER SECU		54.72	478.62		
23/03/2021	A1383/01242008 BHP GROUP DIV		2,600.40	3,079.02		
24/03/2021	FIN/20 00702716 WOODSIDE TRAMAYES DIVIDEND		152.96	3,231.98		
23/04/2021	INTERNET BPAY TAX OFFICE PAYMENTS	912.00		2,319.98		
30/06/2021	CLOSING BALANCE			2,319.98		
		912.00	3,231.98			

Data Feed Used





NAB Cash Manager

For further information call 13 22 65 for Personal Accounts or 13 10 12 for Business Accounts.

Account Balance Summary

Opening balance Total credits Total debits

\$124,289.86 Cr \$11,698.36 \$2,546.15

Closing balance \$133,442.07 Cr

Statement starts 18 April 2020 Statement ends 17 July 2020

A 4-620 TRAMAYES SUPERANNUATION FUND 93 THOMPSON VALLEY ROAD VALDORA QLD 4561

Outlet Details

Coolum Beach 1806-1814 David Low Way, Coolum Beach Qld 4573

Account Details

ROBERT MCNAMARA AND ANDREA MCNAMARA ATF TRAMAYES S

BSB number

084-620

Account number

39-321-6485

Transaction Details

Date	Particulars	Debits	Credits	Balar	nce
18 Apr 2020	Brought forward		Cicano	124,289.86	
23 Apr 2020	ADP202004231767117 Automatic Data P			124,209.00	C
	501203		1,435,45		
	Internet Bpay Tax Office Payments		-,		
	551008856046009321	203.15			
2020	Internet Transfer Inv204889	1,925.00		123,597.16	Cı
29 Apr 2020	Internet Transfer INV-0774	418.00		123,179.16	
30 Apr 2020	Interest		6.68	123,185.84	
1 May 2020	M. dl. m. d. o			•	
	T	Jnit Cost	Fee		
	Internet Transfer Non-NAB 2	\$0.00	\$0.00		
	Internet Bpay 2	\$0.00	\$0.00		
e e	Total Transaction Fees		\$0.00		
	Less Transaction Rebate		\$0.00		
	Transaction Fees Less Rebate		\$0.00		
	Account Service Fee		\$0.00		
	Fee Charged		\$0.00		
22 May 2020	ADP202005221784161 Automatic Data P			123,185.84	Cr
22 May 2020	501203				
26 May 2020	ADP202005261785065 Automatic Data P		1,435.45	124,621.29	Cr
	501203				
29 May 2020	Interest		244.59	124,865.88	
15 Jun 2020	3657388 Bell Potter Secu		4.91	124,870.79	Cr
20 ,	218621		(1000==		
19 Jun 2020	ADP202006191800455 Automatic Data P		6,360.57	131,231.36	Cr
	501203		1.405.45		
29 Jun 2020	ADP202006291804969 Automatic Data P	••••••••••••••••••••••••••••••••	1,435.45	132,666.81	Cr
	501203		20.4.44		
30 Jun 2020	Interest	••••••	204.44	132,871.25	
1 Jul 2020	****************	********	······ 5.62	132,876.87	Cr
	The Following Information Concerning This Account				
	Provided To Assist In Preparing Your 2019/20 Tax Re	15 eturn		2 8	
	Credit Interest Paid - 2019/20 Financial Year		: 72		
	Resident Withholding Tax - 2019/20 Financial Year	586			
	Carried forward	·	0.00	***	
	eccine at		*	132,876.87	Cr

199/34/03/M027540/S045004/I090007

0	
\circ	
Ō	
≂	
ώ,	
0	
_	
7.	
0	
ğ	
0	
~	
Š	
\approx	
4	
in	
2	
75	
2754	
0275	
ő	
Š	
/M0275	
Š	
Š	
Š	
Š	
4/03/M02	
4/03/M02	
4/03/M02	
4/03/M02	
8	
4/03/M02	

Transaction	Details (contin	ued)			
Date	Particulars Brought forward		Debits	Credits	Balance
	If You Have Any	Queries, Please Call The Account Enquiries			132,876.87 Cr
		Top Of This Statement.	*****	***	132,876.87 Cr
3 Jul 2020	S00118773781	Mqg Dividend			132,070.07
	077669			(565.20	133,442.07 Cr

Summary of Government Charges

Please retain this statement for taxation purposes

Government	From 1 July to date	Last year to 30 June
Withholding tax	\$0.00	\$0.00
Bank Account Debit (BAD) tax	\$0.00	\$0.00
Bank Accounts Debits (BAD) Tax or abolished for all states & territories e on this statement applies to debits pr	ffective 1/7/2005 Ar	y amount shown
For further information on any applicharges, please refer to the NABs "A		

Explanatory Notes


Please check all entries and report any apparent error or possible unauthorised transaction immediately
We may subsequently adjust debits and credits, which may result in a change to your account balance to accurately reflect the obligations between us

For information on resolving problems or disputes, contact us on 1800 152 015, or ask at any NAB branch



NAB Cash Manager

For further information call 13 22 65 for Personal Accounts or 13 10 12 for Business Accounts.



Opening balance Total credits Total debits

Closing balance

\$133,442.07 Cr \$7,740.55 \$1,077.00 \$140,105.62 Cr

Statement starts 18 July 2020 Statement ends 16 October 2020

TRAMAYES SUPERANNUATION FUND 93 THOMPSON VALLEY ROAD VALDORA QLD 4561

Outlet Details

Coolum Beach 1806-1814 David Low Way, Coolum Beach Qld 4573

Account Details

ROBERT MCNAMARA AND ANDREA MCNAMARA ATF TRAMAYES S

BSB number

A 4-620

084-620

Account number

39-321-6485

Transaction Details

Date	Particulars	Debits	Credits	Baland	ce
18 Jul 2020	Brought forward			133,442.07	Cı
22 Jul 2020	ADP202007221818941 Automatic Data P				
	501203		1,258.78	134,700.85	Cı
24 Jul 2020	ADP202007241820879 Automatic Data P			,	
	501203	•••••	178.02	134,878.87	Cı
28 Jul 2020	Internet Bpay Tax Office Payments			Stoom by the stoom of provincial	
	378008320823060	1,077.00		133,801.87	Cı
31 Jul 2020	Interest		5.67	133,807.54	
3 Aug 2020				STARTON THE PRODUCTION STATES OF THE	
-	Monthly Transaction Summary Number	Unit Cost	Fee		
	Internet Bpay 1	\$0.00	\$0.00		
	Total Transaction Fees		\$0.00		
	Less Transaction Rebate	ś	\$0.00		
	Transaction Fees Less Rebate		\$0.00		
	Account Service Fee		\$0.00		
	Fee Charged		\$0.00		
				133,807.54	Cı
7 Aug 2020	3697433 Bell Potter Secu		-		
	218621		(69.59)	133,877.13	Cı
21 Aug 2020	ADP202008211837059 Automatic Data P				
	501203		1,258.78	135,135.91	Cı
27 Aug 2020	ADP202008271839371 Automatic Data P				
	501203			135,340.25	Cı
31 Aug 2020	Interest		5.70	135,345.95	Cı
10 Sep 2020	3726828 Bell Potter Secu		1		
	218621		(1,753.81	137,099.76	Cı
21 Sep 2020	ADP202009211853252 Automatic Data P				
	501203		1,788.79	138,888.55	Cı
22 Sep 2020	AF382/01257620 BHP Group Div		The state of the s		
	458106		(950.75	139,839.30	Cı
25 Sep 2020	ADP202009251856166 Automatic Data P				
	501203		113.78	139,953.08	Cı
30 Sep 2020	Interest		5.64	139,958.72	Cı
13 Oct 2020	ADP202010131867291 Automatic Data P				
	501203		146.90	140,105.62	C



TRAMAYES (OLD)

NAB Cash Manager

For further information call 13 22 65 for Personal Accounts or 13 10 12 for Business Accounts.

Account Balance Summary

Opening balance
Total credits
Total debits
Closing balance

\$140,105.62 Cr \$298.50 \$140,404.12

\$0.00

Statement starts 17 October 2020 Statement ends 23 November 2020

002/000211

Կվիգիվիկիկիվիթըբիրթիիկերիութիիցիի

TRAMAYES SUPERANNUATION FUND 93 THOMPSON VALLEY ROAD VALDORA QLD 4561

Outlet Details

Coolum Beach 1806-1814 David Low Way, Coolum Beach Qld 4573

Account Details

ROBERT MCNAMARA AND ANDREA MCNAMARA ATF TRAMAYES S

BSB number

084-620

Account number

39-321-6485

Transaction Details

Date	Particulars	Debits	Credits	Balance
17 Oct 2020	Brought forward			140,105.62 Cr
27 Oct 2020	ADP202010271873535 Automatic Data P			
	501203		288.74	140,394.36 Cr
28 Oct 2020	Internet Bpay Tax Office Payments			
	378008320823060	912.00		139,482.36 Cr
30 Oct 2020	Interest		5.75	139,488.11 Cr
2 Nov 2020				
	Monthly Transaction Summary Number Unit Co	st	Fee	
	Internet Bpay 1 \$0.0	00	\$0.00	
	Total Transaction Fees		\$0.00	
	Less Transaction Rebate		\$0.00	
	Transaction Fees Less Rebate		\$0.00	
	Account Service Fee		\$0.00	
9	Fee Charged		\$0.00	
				139,488.11 Cr
20 Nov 2020	Interest		4.01	
	Closing Withdrawal	139,492.12		0.00

ACCOUNT CLOSED

Thank you for banking with us & we look forward to being able to assist in the future. The Corporations Act requires us to advise that NAB is dealing on its own behalf in relation to this transaction.

Summary of Government Charges

	From 1 July to date	Last year to 30 June
Government		Section 15 Co. 18 Constitution
Withholding tax	\$0.00	\$0.00
Bank Account Debit (BAD) tax	\$0.00	\$0.00

Bank Accounts Debits (BAD) Tax or State Debits Duty has been abolished for all states & territories effective 1/7/2005. Any amount shown on this statement applies to debits processed on or before 30/06/2005.

For further information on any applicable rebates, fees or government charges, please refer to the NAB's "A Guide to Fees & Charges" booklet. Please retain this statement for taxation purposes

Explanatory Notes

Please check all entries and report any apparent error or possible unauthorised transaction immediately.

We may subsequently adjust debits and credits, which may result in a change to your account balance to accurately reflect the obligations between us.

For information on resolving problems or disputes, contact us on 1800 152 015, or ask at any NAB branch.



SANCTON PROPERTY OF THE PROPER

NAB Business Everyday Account

For further information call 13 22 65 for Personal Accounts or 13 10 12 for Business Accounts.

Account Balance Summary

Opening balance \$0.00
Total credits \$3,231.98
Total debits \$0.00
Closing balance \$3,231.98 Cr

Statement starts 18 December 2020 Statement ends 31 March 2021

A 4-620 TRAMAYES SUPERANNUATION FUND TRAMAYES SUPERANNUATION FUND 93 THOMPSON VALLEY ROAD VALDORA QLD 4561

Outlet Details

Coolum Beach Shop BB11 & BB12, Noosa Civic Shopping Centre 28 Eenie Creek Rd, Noosaville Qld 4566

Account Details

ROBERT MCNAMARA AND ANDREA MCNAMARA ATF TRAMAYES SUPERANNUATION FUND BUSINESS EVERYDAY AC

BSB number

084-620

Account number

44-782-5244

Transaction Details

Date	Particulars	19	Debits	Credits	Balance
18 Dec 2020	Account Opened				0.00
15 Jan 2021	001254952248	Mqg Payment			
	077669			423.90	423.90 Cr
19 Mar 2021	3876076	Bell Potter Secu			
	218621			54.72	478.62 Cr
23 Mar 2021	AI383/01242008	BHP Group Div			
	458106	_		2,600.40	3,079.02 Cr
24 Mar 2021	FIN20/00702716	Woodside			
	458106		*************************************	152.96	3,231.98 Cr

Summary of Government Charges

	From 1 July to date	Last year to 30 June
Government		
Withholding tax	\$0.00	\$0.00
Bank Account Debit (BAD) tax	\$0.00	\$0.00
Bank Accounts Debits (BAD) Tax or	State Debits Duty	has been

Bank Accounts Debits (BAD) Tax or State Debits Duty has been abolished for all states & territories effective 1/7/2005. Any amount shown on this statement applies to debits processed on or before 30/06/2005.

For further information on any applicable rebates, fees or government charges, please refer to the NAB's "A Guide to Fees & Charges" booklet. Please retain this statement for taxation purposes

Explanatory Notes

Please check all entries and report any apparent error or possible unauthorised transaction immediately.

We may subsequently adjust debits and credits, which may result in a change to your account balance to accurately reflect the obligations between us.

For information on resolving problems or disputes, contact us on 1800 152 015, or ask at any NAB branch.



NAB Business Everyday Account

For further information call 13 22 65 for Personal Accounts or 13 10 12 for Business Accounts.

Account Balance Summary

Opening balance Total credits

\$3,231.98 Cr

\$0.00 \$912.00

Total debits Closing balance

\$2,319.98 Cr

Statement starts 1 April 2021 Statement ends 30 June 2021

TRAMAYES SUPERANNUATION FUND 93 THOMPSON VALLEY ROAD VALDORA QLD 4561

TRAMAYES SUPERANNUATION FUND

A 4-620

Outlet Details

Coolum Beach Shop BB11 & BB12, Noosa Civic Shopping Centre 28 Eenie Creek Rd, Noosaville Qld 4566

Account Details

ROBERT MCNAMARA AND ANDREA MCNAMARA ATF TRAMAYES SUPERANNUATION FUND BUSINESS EVERYDAY AC

BSB number

084-620

Account number

44-782-5244

Transaction Details

Date	Particulars		Debits	Credits	Balance
1 Apr 2021	Brought forward				3,231.98 Cr
23 Apr 2021	Internet Bpay 378008320823060	Tax Office Payments	912.00		2,319.98 Cr

Summary of Government Charges

Please retain this statement for taxation purposes

	From 1 July to date	Last year to 30 June
Government		
Withholding tax	\$0.00	\$0.00
Bank Account Debit (BAD) tax	\$0.00	\$0.00
Bank Accounts Debits (BAD) Tax or abolished for all states & territories on this statement applies to debits p	effective 1/7/2005. A	any amount shown
For further information on any applicharges, please refer to the NAB's ".	licable rebates, fees A Guide to Fees &	or government Charges" booklet.

Explanatory Notes

Please check all entries and report any apparent error or possible unauthorised transaction immediately. We may subsequently adjust debits and credits, which may result in a change to your account balance to accurately reflect the obligations between us.

For information on resolving problems or disputes, contact us on 1800 152 015, or ask at any NAB branch.

61800 - Distributions Receivable

2021 Financial Year

Preparer Louise Ba	rlow Reviewer Sam Greco	Status	Ready for Revie	ew .
Account Code	Description	CY Balance	LY Balance	Change
FUEL.AX	Betashares Global Energy Companies Etf - Currency Hedged	\$901.79		100%
GMG.AX2	Goodman Group	\$258.90		100%
	TOTAL	CY Balance	LY Balance	
		\$1,160.69		

Supporting Documents

O General Ledger Report

Standard Checklist

 $\hfill\square$ Review aging of amounts receivable and comment on any delay in payment

General Ledger

As at 30 June 2021

Transaction Date	Description	Units	Debit	Credit	Balance \$
Distributions R	eceivable (61800)				
Betashares G	lobal Energy Companies Etf - Currency Hedged (FUE	L.AX)			
30/06/2021	Beta Shares - Distribution Receivable		901.79		901.79 DR
			901.79		901.79 DR
Goodman Gro	oup (GMG.AX2)				
30/06/2021	Goodman Group - Distribution Receivable		258.90		258.90 DR
			258.90		258.90 DR

Total Debits: 1,160.69

Total Credits: 0.00

68000 - Sundry Debtors

2021 Financial Year

Preparer Louise Bar	rlow	Reviewer Sam Greco	Status	Ready for Revie	€W
Account Code	Description		CY Balance	LY Balance	Change
68000	Sundry Debtors		\$4.88		100%
		TOTAL	CY Balance	LY Balance	
			\$4.88		

Supporting Documents

- O General Ledger Report
- O DRP PaidOUT Rio Tinto.pdf

Standard Checklist

☐ Match to Source Documentation

General Ledger

As at 30 June 2021

Transaction Date	Description	Units	Debit	Credit	Balance \$
Sundry Debtors	s (68000)				
Sundry Debto	ors (68000)				
17/09/2020	Rio Tinto - Dividend Reinvested		4.88		4.88 DR
			4.88		4.88 DR

Total Debits: 4.88
Total Credits: 0.00

Activity

Dividends & Payments

Transactions

Filter by account

⊥ Export to PDF

RIO TINTO LIMITED, Mr Robert Frederick Mcnamara + Mrs Andrea Maree Mcnamara X**

Filter by dates

FINANCIAL PERIOD

DATE RANGE

Financial year

All

~

▼ RIO TINTO LIMITED

Mr Robert Frederick Mcnamara + Mrs Andrea Maree Mcnamara < TRAMAYES SUPER FUND> X******8121

Total Income for 2020/2021 \$1,115.37

Payment Date 14/05/2021

Net \$4.88

Type Capital Payment

Method Direct Credit

Status Failed

Action Skip to main content View Details



Rio Tinto Limited ABN 96 004 458 404

→ 000014 o

000 RIO

երդեկլլիկլիկլիվիկլիկ

MR ROBERT FREDERICK MCNAMARA & MRS ANDREA MAREE MCNAMARA <TRAMAYES SUPER FUND A/C> 93 THOMSON VALLEY ROAD VALDORA QLD 4561

opuate your information.

Online:

www.investorcentre.com/rio

 \searrow

By Mail:

Computershare Investor Services Pty Limited GPO Box 2975 Melbourne Victoria 3001 Australia

Enquiries:

(within Australia) 1800 813 292 (international) +61 3 9415 4030

Holder Identification Number (HIN)

HIN WITHHELD

ASX Code

RIO

Payment Date

14 May 2021

Dividend reinvestment plan - Residual balance payment advice

Dear shareholder,

We have pleasure in making a payment of the cash balance retained in your Rio Tinto Limited Dividend Reinvestment Plan participant's account.

This balance represents an amount from previous dividend payments that was insufficient for the purchase of one share. It is being paid to you due to your withdrawal from the Plan, disposal of your shareholding in Rio Tinto Limited or changing your shareholding from an Issuer sponsored holding to a CHESS/Broker sponsored holding.

As the payment is the balance of your previous dividend payments it is not taxable.

Computershare Investor Services

Your Payment Instruction

NATIONAL AUSTRALIA BANK LTD

BSB: 084-620 Account number: XXXXXXX85

Amount Deposited

AUD\$4.88



Rio Tinto Limited ABN 96 004 458 404

→ 000135

<u>ւսել գրիկիկիկիկիկիկիկիկիկին բարևակի</u>

MR ROBERT FREDERICK MCNAMARA & MRS ANDREA MAREE MCNAMARA <TRAMAYES SUPER FUND A/C> 93 THOMSON VALLEY ROAD VALDORA QLD 4561

Dividend Statement

Holder Identification Number	HIN WITHHELD
Record Date	7 August 2020
Payable Date	17 September 2020
Half Year Ended	30 June 2020
Tax File Number	Quoted
Shareholding	513
AUD Dividend Rate Per Share	216.47 cents
AUD Franked Dividend Payable	\$1,110.49
AUD Unfranked Dividend Payable	\$0.00
AUD Franking Credits	\$475.92
AUD Tax Withheld	\$0.00
AUD Dividend Amount	\$1,110.49

Shareholder helpline number:

1800 813 292

New Zealand holders:

0800 450 740

International shareholders: www.investorcentre.com/rio +61 (3) 9415 4030

Computershare Investor Services Pty Limited, GPO Box 2975, Melbourne, VIC 3001, Australia

Dividend reinvestment plan advice - Interim dividend for the half year ended 30 June 2020

Dear shareholder,

We have pleasure in advising that the 2020 interim dividend was declared on 29 July 2020 at the rate of 216.47 Australian cents per share (equivalent to 155.00 US cents). Shares have been purchased for you in accordance with your participation in the Rio Tinto Limited Dividend Reinvestment Plan.

The dividend is payable on ordinary shares registered in your name and entitled to participate as at the record date of 7 August 2020. For income tax purposes this dividend is fully franked (100 per cent) at the tax rate of 30 per cent.

Yours sincerely

Tim Paine Joint Company Secretary If you require your payment to be re-issued, you may be charged an administrative fee which will be deducted from your payment.

Transaction Type		Allocation Date			
DRP		23/09/2020			\$100.510316
Cash balance brought forward	Net amount of dividend	Reinvestment amount	Amount deducted for purchase	Number of shares purchased	Cash balance carried forward
\$0.00	\$1,110.49	\$1,110.49	\$1,105.61	11	\$4.88

NOTE: The closing balance shown below may not be the current holding balance if you have purchased or sold shares after the Ex Dividend Date, being 6 August 2020. Computershare Investor Services Pty Limited will not be liable for any losses incurred by any person who relies on the holding balances shown below without making their own adjustments for any further transactions.

Date	Transaction type	Transaction reference	Opening balance	Quantity on	Closing balance
23/09/2020	DRP	Allocation	513	11	524

The issue of these DRP shares will be shown on your next CHESS statement.

Please retain this dividend statement for your records.

From April 2021 we are changing the way we pay cash dividends – See enclosed letter for more information.

Elect direct credit payment and electronic communications at Investor Centre, our free self-service website is available 24/7. Manage your shareholdings online, the easy way!



View any outstanding

payments







Change your address

Update your









261456 01 V4

76000 - Other Assets

2021 Financial Year

Preparer Louise	Barlow	Reviewer Sam	Greco	Status	Ready for Revie	ew
Account Code	Description	CY Units	CY Balance	LY Units	LY Balance	Change
GLD01	GOLD BULLION	5.000000	\$413,557.67	5.000000	\$397,559.70	4.02%
	TOTAL	CY Units	CY Balance	LY Units	LY Balance	
		5.000000	\$413,557.67	5.000000	\$397,559.70	

Supporting Documents

- O Investment Movement Report Report
- O Holding Blance and Market Valuation Gold Bullion.pdf

☐ Ensure the investment is in accordance with the SIS Act

Standard Checklist

☐ Attach copies of Statements and Source Documentation
☐ Attach Investment Movement Report
☐ Ensure all Investments are valued correctly at June 30
$\hfill\square$ Ensure the investment is in accordance with the Fund's investment strategy

Investment Movement Report

Investment	Opening Ba	alance	Addition	าร		Disposals		C	Closing Balance	
	Units	Cost	Units	Cost	Units	Cost	Accounting Profit/(Loss)	Units	Cost	Market Value
Bank Accounts	3									
NAB Busines	ss Account **5244									
				3,231.98		(912.00)			2,319.98	2,319.98
NAB Cash M	Manager Acc:39-32	21-6485								
		132,876.87		10,039.70		(141,481.12)			1,435.45	1,435.45
	-	132,876.87		13,271.68		(142,393.12)			3,755.43	3,755.43
Other Assets										
GLD01 - GO	OLD BULLION									
	5.00	408,900.00						5.00	408,900.00	413,557.67
		408,900.00							408,900.00	413,557.67
Plant and Equip	pment (at written	408,900.00 down value) - Unitis	sed						408,900.00	413,557.67
	-			lum Yandina Road					408,900.00	413,557.67
	-	down value) - Unitis		lum Yandina Road				1.00	408,900.00 250.00	413,557.67
	_EXHAUSTFANS -	down value) - Unition		lum Yandina Road				1.00		
TRAM0001_	_EXHAUSTFANS -	down value) - Unitie Exhaust Fans/Heate 250.00 250.00		lum Yandina Road				1.00	250.00	0.00
TRAM0001_	_EXHAUSTFANS - 1.00	down value) - Unitie Exhaust Fans/Heate 250.00 250.00		lum Yandina Road				1.00	250.00	0.00
TRAM0001_	EXHAUSTFANS - 1.00	down value) - Unitie Exhaust Fans/Heate 250.00 250.00		lum Yandina Road 30,038.39	(1,310.00)	(48,657.52)	11,410.48	1.00 673.00	250.00	0.00
TRAM0001_ Shares in Listed BHP.AX - BH	EXHAUSTFANS - 1.00 ed Companies (Au HP Group Limited	down value) - Unitie Exhaust Fans/Heate 250.00 250.00 astralian) 39,966.10	er/Light - 114 Cool		(1,310.00)	(48,657.52)	11,410.48		250.00 250.00	0.00
TRAM0001_ Shares in Listed BHP.AX - BH	EXHAUSTFANS - 1.00 ed Companies (Au HP Group Limited 1,260.00	down value) - Unitie Exhaust Fans/Heate 250.00 250.00 astralian) 39,966.10	er/Light - 114 Cool		(1,310.00)	(48,657.52) (19,901.39)	11,410.48		250.00 250.00	0.00
TRAM0001_ Shares in Listed BHP.AX - BH	EXHAUSTFANS - 1.00 ed Companies (Au HP Group Limited 1,260.00 ka Resources Limit	down value) - Unitie Exhaust Fans/Heate 250.00 250.00 stralian) 39,966.10 ted 19,901.39	er/Light - 114 Cool						250.00 250.00 21,346.97	0.00
TRAM0001_ Shares in Listed BHP.AX - BH	EXHAUSTFANS - 1.00 ed Companies (Au HP Group Limited 1,260.00 ka Resources Limit 2,159.00	down value) - Unitie Exhaust Fans/Heate 250.00 250.00 stralian) 39,966.10 ted 19,901.39	er/Light - 114 Cool						250.00 250.00 21,346.97	0.00 0.00 32,687.61
TRAM0001_ Shares in Lister BHP.AX - BH ILU.AX - Iluk MQG.AX - M	EXHAUSTFANS - 1.00 ed Companies (Au HP Group Limited 1,260.00 ka Resources Limit 2,159.00 Macquarie Group Limited	down value) - Unitie Exhaust Fans/Heate 250.00 250.00 Istralian) 39,966.10 ted 19,901.39 imited	er/Light - 114 Cool	30,038.39				673.00	250.00 250.00 21,346.97 0.00	0.00

Investment Movement Report

Investment	Opening Ba	lance	Additio	ns		Disposals		C	Closing Balance	
_	Units	Cost	Units	Cost	Units	Cost	Accounting Profit/(Loss)	Units	Cost	Market Value
WPL.AX - W	oodside Petroleur	n Ltd								
	2,686.00	49,990.96	1,000.00	19,274.99	(2,686.00)	(49,990.96)	3,746.98	1,000.00	19,274.99	22,210.00
	-	139,751.14		133,974.36		(173,323.83)	20,022.04		100,401.67	136,866.93
Stapled Securit	ties									
GMG.AX2 -	Goodman Group									
			1,726.00	30,014.47				1,726.00	30,014.47	36,539.42
	-			30,014.47					30,014.47	36,539.42
Units in Listed	Unit Trusts (Aust	ralian)								
FUEL.AX - E	Betashares Global	Energy Companies	Etf - Currency Hed	dged						
			6,793.00	29,998.81				6,793.00	29,998.81	31,247.80
	-			29,998.81					29,998.81	31,247.80
	-	681,778.01		207,259.32		(315,716.95)	20,022.04		573,320.38	621,967.25

Feedback

Q All Ø Shopping

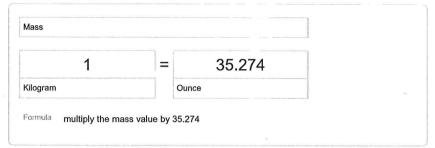
ing 🔝 Images

News

▶ Videos : More

Tools

About 2,040,000 results (0.52 seconds)



\$ 2344,83 /OUNCE

Pracuasão

5 kg.

More info

https://www.rapidtables.com > convert > kg-to-ounce :

Kilograms to Ounces converter (kg to oz) - Weight - RapidTables

1 gram (kg) is equal to 35.27396195 ounces (oz). 1 kg = 35.27396195 oz. The mass m in ounces (oz) is equal to the mass m in kilograms (kg) divided by 0.02834952 ...

413557,67

People also ask :

How much in ounces is 1kg?

How much is 8 oz in KG?

Feedback

https://www.unitconverters.net > weight-and-mass > kg-...

Convert kg to oz

Kilogram to Ounce Conversion Table \cdot 1 kg, 35.2739619496 oz \cdot 2 kg, 70.5479238992 oz \cdot 3 kg ...

https://coolconversion.com > weight > 1-kg-to-oz

1 Kg to Oz - CoolConversion

Formula: multiply the value in kilograms by the conversion factor '35.2739619496'. So, 1 kilogram = $1 \times 35.2739619496 = 35.2739619496$ ounces. Conversion of 1 ...

https://www.calculateme.com > weight > kilograms > to...

Convert 1 Kilogram to Ounces - CalculateMe.com

How heavy is 1 kilogram? How much does 1 kilogram weigh in ounces? This simple calculator will allow you to easily convert 1 kg to oz.

https://www.howmany.wiki > How-many-ounce--in--1...

How many ounces in 1 kg? - HowMany.wiki

Here you can find how many ounces is in 1 kg, as well as, in any quantity of kg. Our unit converters includes conversions for: volume, weight, length, ...

https://www.asknumbers.com > oz-to-kg

Ounces to Kilograms Converter (oz to kg) - Asknumbers

1 kg = 35.27396195 oz; 2 kg = 70.5479239 oz; 5 kg = 176.36981 oz; 10 kg = 352.7396195 oz. How to convert kilograms to ounces? 1 ...

https://www.metric-conversions.org > weight > kilogra...

Kilograms to Ounces - Metric Conversion

1 kg, 35.27 oz \cdot 2 kg, 70.55 oz \cdot 3 kg, 105.82 oz \cdot 4 kg, 141.10 oz \cdot 5 kg, 176.37 oz \cdot 6 kg, 211.64 oz \cdot 7 kg, 246.92 oz \cdot 8 kg, 282.19 oz.

https://www.worldwideconverter.com > weight > ounces :

How many Ounces are there in a Kilogram? - What is Unit ...

What is 1kg in oz? Convert 1 Kilogram (1kg) to Ounces (oz) and show formula, brief history on

Please be advised that due to the impact of COVID-19 some services may be affected. Learn more

The Perth Mint will be undertaking scheduled system upgrades from 2pm AWST (GMT+8) Friday 26 November until 8am AWST 30 November which will necessitate the complete shutdown of our websites and associated business systems. More info



Historical Metal Prices

Hourly Updated Spot Prices

You will find a good indication of current precious metal prices here.

End of Financial Year Metal Prices (AUD per ounce)

Below is a table of the Australian dollar metal prices used by The Perth Mint to value its precious metal assets and liabilities in its Annual Report. Australian investors may find these suitable for valuing their precious metal holdings for tax or other reporting purposes. Investors in countries with other financial year ends can download the historical data below to find the appropriate prices.

			Silver	Platinum	Palladium
30/06/2021 2	23.40	2344.83	34.37	1405.99	3565.67
30/06/2020 2	25.77	2566.42	25.88	1174.68	2775.72
30/06/2019 2	20.23	2012.39	21.67	1161.98	2185.83
30/06/2018 1	16.95	1690.50	21.67	1143.63	1281.51
30/06/2017 1	16.12	1615.72	21.42	1199.19	1093.84
30/06/2016 1	17.74	1773.53	24.65	1341.48	790.92
30/06/2015 1	15.34	1534.09	20.49	1409.89	873.45
30/06/2014 1	13.98	1397.62	22.13	1576.44	897.76
30/06/2013 1	13.54	1353.87	21.55	1568.37	724.54
30/06/2012 1	15.74	1573.54	27.11	1424.34	573.23
30/06/2011 1	14.08	1408.20	32.43	1610.86	709.12
30/06/2010 1	14.58	1457.79	21.82	1798.97	533.90
30/06/2009 1	11.62	1161.59	17.36	1474.25	311.11
30/06/2008	9.68	967.87	18.45	2152.02	486.91
30/06/2007 7	7.65	764.53	14.63	1497.41	429.51
30/06/2006	3.09	809.31	14.42	1632.60	426.98
30/06/2005 5	5.73	572.74	9.28	1160.14	239.69
30/06/2004 5	5.68	568.03	8.49	1126.30	317.56
30/06/2003	5.19	519.18	6.80	1002.40	268.06

76550 - Plant and Equipment (at written down value) - Unitised

2021 Financial Year

Pr	eparer Louise Barlow	Revie	wer Sam Greco)	Status 1	N/A - Not Applica	ble
	Account Code	Description	CY Units	CY Balance	LY Units	LY Balance	Change
	TRAM0001_EXHAUSTFANS	Exhaust Fans /Heater/Light - 114 Coolum Yandina Road	1.000000		1.000000		0%
	тот	AL CY U	CY Jnits Ba	lance	_Y Units	LY Balance	
		1.	000000		1.000000		

Supporting Documents

• Investment Movement Report (Report)

Standard Checklist

L	Attach	Investme	ent Moveme	nt Report		
\Box	Attach	relevant	Statements	and Source	Documentati	ion

☐ Ensure all Investments are valued correctly at June 30

☐ Ensure the investment is in accordance with the fund's investment strategy

☐ Ensure the investment is in accordance with the SIS Act

Investment Movement Report

Investment	Opening Ba	alance	Addition	าร		Disposals		C	Closing Balance	
	Units	Cost	Units	Cost	Units	Cost	Accounting Profit/(Loss)	Units	Cost	Market Value
Bank Accounts	3									
NAB Busines	ss Account **5244									
				3,231.98		(912.00)			2,319.98	2,319.98
NAB Cash M	Manager Acc:39-32	21-6485								
		132,876.87		10,039.70		(141,481.12)			1,435.45	1,435.45
	-	132,876.87		13,271.68		(142,393.12)			3,755.43	3,755.43
Other Assets										
GLD01 - GO	OLD BULLION									
	5.00	408,900.00						5.00	408,900.00	413,557.67
		408,900.00							408,900.00	413,557.67
Plant and Equip	pment (at written	408,900.00 down value) - Unitis	sed						408,900.00	413,557.67
	-			lum Yandina Road					408,900.00	413,557.67
	-	down value) - Unitis		lum Yandina Road				1.00	408,900.00 250.00	413,557.67
	_EXHAUSTFANS -	down value) - Unition		lum Yandina Road				1.00		
TRAM0001_	_EXHAUSTFANS -	down value) - Unitie Exhaust Fans/Heate 250.00 250.00		lum Yandina Road				1.00	250.00	0.00
TRAM0001_	_EXHAUSTFANS - 1.00	down value) - Unitie Exhaust Fans/Heate 250.00 250.00		lum Yandina Road				1.00	250.00	0.00
TRAM0001_	EXHAUSTFANS - 1.00	down value) - Unitie Exhaust Fans/Heate 250.00 250.00		lum Yandina Road 30,038.39	(1,310.00)	(48,657.52)	11,410.48	1.00 673.00	250.00	0.00
TRAM0001_ Shares in Listed BHP.AX - BH	EXHAUSTFANS - 1.00 ed Companies (Au HP Group Limited	down value) - Unitie Exhaust Fans/Heate 250.00 250.00 astralian) 39,966.10	er/Light - 114 Cool		(1,310.00)	(48,657.52)	11,410.48		250.00 250.00	0.00
TRAM0001_ Shares in Listed BHP.AX - BH	EXHAUSTFANS - 1.00 ed Companies (Au HP Group Limited 1,260.00	down value) - Unitie Exhaust Fans/Heate 250.00 250.00 astralian) 39,966.10	er/Light - 114 Cool		(1,310.00)	(48,657.52) (19,901.39)	11,410.48		250.00 250.00	0.00
TRAM0001_ Shares in Listed BHP.AX - BH	EXHAUSTFANS - 1.00 ed Companies (Au HP Group Limited 1,260.00 ka Resources Limit	down value) - Unitie Exhaust Fans/Heate 250.00 250.00 stralian) 39,966.10 ted 19,901.39	er/Light - 114 Cool						250.00 250.00 21,346.97	0.00
TRAM0001_ Shares in Listed BHP.AX - BH	EXHAUSTFANS - 1.00 ed Companies (Au HP Group Limited 1,260.00 ka Resources Limit 2,159.00	down value) - Unitie Exhaust Fans/Heate 250.00 250.00 stralian) 39,966.10 ted 19,901.39	er/Light - 114 Cool						250.00 250.00 21,346.97	0.00 0.00 32,687.61
TRAM0001_ Shares in Lister BHP.AX - BH ILU.AX - Iluk MQG.AX - M	EXHAUSTFANS - 1.00 ed Companies (Au HP Group Limited 1,260.00 ka Resources Limit 2,159.00 Macquarie Group Limited	down value) - Unitie Exhaust Fans/Heate 250.00 250.00 Istralian) 39,966.10 ted 19,901.39 imited	er/Light - 114 Cool	30,038.39				673.00	250.00 250.00 21,346.97 0.00	0.00

Investment Movement Report

Investment	Opening Ba	lance	Additio	ns		Disposals		C	Closing Balance	
_	Units	Cost	Units	Cost	Units	Cost	Accounting Profit/(Loss)	Units	Cost	Market Value
WPL.AX - W	oodside Petroleur	n Ltd								
	2,686.00	49,990.96	1,000.00	19,274.99	(2,686.00)	(49,990.96)	3,746.98	1,000.00	19,274.99	22,210.00
	-	139,751.14		133,974.36		(173,323.83)	20,022.04		100,401.67	136,866.93
Stapled Securit	ties									
GMG.AX2 -	Goodman Group									
			1,726.00	30,014.47				1,726.00	30,014.47	36,539.42
	-			30,014.47					30,014.47	36,539.42
Units in Listed	Unit Trusts (Aust	ralian)								
FUEL.AX - E	Betashares Global	Energy Companies	Etf - Currency Hed	dged						
			6,793.00	29,998.81				6,793.00	29,998.81	31,247.80
	-			29,998.81					29,998.81	31,247.80
	-	681,778.01		207,259.32		(315,716.95)	20,022.04		573,320.38	621,967.25

77600 - Shares in Listed Companies (Australian)

2021 Financial Year

Preparer Louise I	Barlow	Reviewer Sam	n Greco	Status	s Ready for Revie	ew.
Account Code	Description	CY Units	CY Balance	LY Units	LY Balance	Change
BHP.AX	BHP Group Limited	673.000000	\$32,687.61	1260.000000	\$45,133.20	(27.58)%
ILU.AX	Iluka Resources Limited	0.000000		2159.000000	\$18,437.86	100%
MQG.AX	Macquarie Group Limited	524.000000	\$81,969.32	314.000000	\$37,240.40	120.11%
RIO.AX	RIO Tinto Limited	0.000000				0%
WPL.AX	Woodside Petroleum Ltd	1000.000000	\$22,210.00	2686.000000	\$58,151.90	(61.81)%
	TOTAL	CY Units	CY Balance	LY Units	LY Balance	
		2197.000000	\$136,866.93	6419.000000	\$158,963.36	

Supporting Documents

- O Balance Review Report Report
- O Investment Movement Report (Report)
- O Sales and Purchases.pdf
- O Holding Balances.pdf

Standard Checklist

☐ Attach Balance Review Report
☐ Attach copies of HIN/SRN or Chess Statements, Broker Statements, Contract Notes Corporate Action documentation and
any other relevant Source Documentation
☐ Attach Investment Movement Report
☐ Ensure all Investments are valued correctly at June 30
☐ Ensure the investment is in accordance with the Fund's investment strategy

Balance Review Report

Investment Code	Investment Name	Holding Reference		Third Party Data		BGL Ledger	Variance
			Data Feed Provider	Balance Date	Balance Amount	Balance	
60400	Bank Accounts						
NAB447825244	NAB Business Account **5244					2,319.98	
NAB383216485	NAB Cash Manager Acc:39-321-6485					1,435.45	
76000	Other Assets						
GLD01	GOLD BULLION					5.0000	
76550	Plant and Equipment (at written down value) - Uniti	sed					
TRAM0001_EXHA USTFANS	Exhaust Fans/Heater/Light - 114 Coolum Yandina Roa	d				1.0000	
77600	Shares in Listed Companies (Australian)						
BHP.AX	BHP Group Limited				Setup	673.0000	673.0000
MQG.AX	Macquarie Group Limited				Setup	524.0000	524.0000
WPL.AX	Woodside Petroleum Ltd				Setup	1,000.0000	1,000.0000
78000	Stapled Securities						
GMG.AX	Goodman Group				Setup	1,726.0000	1,726.0000
78200	Units in Listed Unit Trusts (Australian)						
FUEL.AX	Betashares Global Energy Companies Etf - Currency Hedged				Setup	6,793.0000	6,793.0000

Investment Movement Report

Investment	Opening Ba	alance	Addition	าร		Disposals		C	Closing Balance	
	Units	Cost	Units	Cost	Units	Cost	Accounting Profit/(Loss)	Units	Cost	Market Value
Bank Accounts	3									
NAB Busines	ss Account **5244									
				3,231.98		(912.00)			2,319.98	2,319.98
NAB Cash M	Manager Acc:39-32	21-6485								
		132,876.87		10,039.70		(141,481.12)			1,435.45	1,435.45
	-	132,876.87		13,271.68		(142,393.12)			3,755.43	3,755.43
Other Assets										
GLD01 - GO	OLD BULLION									
	5.00	408,900.00						5.00	408,900.00	413,557.67
		408,900.00							408,900.00	413,557.67
Plant and Equip	pment (at written	408,900.00 down value) - Unitis	sed						408,900.00	413,557.67
	-			lum Yandina Road					408,900.00	413,557.67
	-	down value) - Unitis		lum Yandina Road				1.00	408,900.00 250.00	413,557.67
	_EXHAUSTFANS -	down value) - Unition		lum Yandina Road				1.00		
TRAM0001_	_EXHAUSTFANS -	down value) - Unitie Exhaust Fans/Heate 250.00 250.00		lum Yandina Road				1.00	250.00	0.00
TRAM0001_	_EXHAUSTFANS - 1.00	down value) - Unitie Exhaust Fans/Heate 250.00 250.00		lum Yandina Road				1.00	250.00	0.00
TRAM0001_	EXHAUSTFANS - 1.00	down value) - Unitie Exhaust Fans/Heate 250.00 250.00		lum Yandina Road 30,038.39	(1,310.00)	(48,657.52)	11,410.48	1.00 673.00	250.00	0.00
TRAM0001_ Shares in Listed BHP.AX - BH	EXHAUSTFANS - 1.00 ed Companies (Au HP Group Limited	down value) - Unitie Exhaust Fans/Heate 250.00 250.00 astralian) 39,966.10	er/Light - 114 Cool		(1,310.00)	(48,657.52)	11,410.48		250.00 250.00	0.00
TRAM0001_ Shares in Listed BHP.AX - BH	EXHAUSTFANS - 1.00 ed Companies (Au HP Group Limited 1,260.00	down value) - Unitie Exhaust Fans/Heate 250.00 250.00 astralian) 39,966.10	er/Light - 114 Cool		(1,310.00)	(48,657.52) (19,901.39)	11,410.48		250.00 250.00	0.00
TRAM0001_ Shares in Listed BHP.AX - BH	EXHAUSTFANS - 1.00 ed Companies (Au HP Group Limited 1,260.00 ka Resources Limit	down value) - Unitie Exhaust Fans/Heate 250.00 250.00 stralian) 39,966.10 ted 19,901.39	er/Light - 114 Cool						250.00 250.00 21,346.97	0.00
TRAM0001_ Shares in Listed BHP.AX - BH	EXHAUSTFANS - 1.00 ed Companies (Au HP Group Limited 1,260.00 ka Resources Limit 2,159.00	down value) - Unitie Exhaust Fans/Heate 250.00 250.00 stralian) 39,966.10 ted 19,901.39	er/Light - 114 Cool						250.00 250.00 21,346.97	0.00 0.00 32,687.61
TRAM0001_ Shares in Lister BHP.AX - BH ILU.AX - Iluk MQG.AX - M	EXHAUSTFANS - 1.00 ed Companies (Au HP Group Limited 1,260.00 ka Resources Limit 2,159.00 Macquarie Group Limited	down value) - Unitie Exhaust Fans/Heate 250.00 250.00 Istralian) 39,966.10 ted 19,901.39 imited	er/Light - 114 Cool	30,038.39				673.00	250.00 250.00 21,346.97 0.00	0.00

Investment Movement Report

Investment	Opening Ba	lance	Additio	ns		Disposals		C	Closing Balance	
_	Units	Cost	Units	Cost	Units	Cost	Accounting Profit/(Loss)	Units	Cost	Market Value
WPL.AX - W	oodside Petroleur	n Ltd								
	2,686.00	49,990.96	1,000.00	19,274.99	(2,686.00)	(49,990.96)	3,746.98	1,000.00	19,274.99	22,210.00
	-	139,751.14		133,974.36		(173,323.83)	20,022.04		100,401.67	136,866.93
Stapled Securit	ties									
GMG.AX2 -	Goodman Group									
			1,726.00	30,014.47				1,726.00	30,014.47	36,539.42
	-			30,014.47					30,014.47	36,539.42
Units in Listed	Unit Trusts (Aust	ralian)								
FUEL.AX - E	Betashares Global	Energy Companies	Etf - Currency Hed	dged						
			6,793.00	29,998.81				6,793.00	29,998.81	31,247.80
	-			29,998.81					29,998.81	31,247.80
	-	681,778.01		207,259.32		(315,716.95)	20,022.04		573,320.38	621,967.25

Date: 12/11/2021

Dear Sir/Madam,

Thank you for your enquiry and below is the account balance(s) of your portfolio as of close of business on: 30/06/2021

BHP GROUP LIMITED BHP ORDINARY FULLY PAID SH	IARES			
Name	Share Type	Register	Quantity	
MR ROBERT FREDERICK MCNAMARA + MRS ANDREA MAREE MCNAMARA <tramayes fund="" super=""> X******8121</tramayes>	CHESS Sponsored	VIC	673	
		Total	673	

Sincerely,

Computershare

Only Computershare managed holdings are listed.

Date: 12/11/2021

Dear Sir/Madam,

Thank you for your enquiry and below is the account balance(s) of your portfolio as of close of business on: 30/06/2021

ILU ORDINARY FULLY PAID SHA	RES Zero Balance			
Name	Share Type	Register	Quantity	
MR ROBERT FREDERICK MCNAMARA + MRS ANDREA MAREE MCNAMARA <tramayes fund="" super=""> X******8121</tramayes>	CHESS Sponsored	WA		Zero Balance

Sincerely,

Computershare

Only Computershare managed holdings are listed.



Investor Centre

Balance History

Currency Australian Dollar

View:

MQG, X^{******} 8121 (MR ROBERT FREDERICK MCNAMARA + MRS ANDREA MAREE MCNAMARA < TRAMAYES SUPER FUND A/C>)

Balance as at date (dd/mm/yyyy)

30/06/2021



Displaying Balance History as at 30 Jun 2021

HIN/SRN	Security	Closing Price	Total	Tradeable	Total Value
EMP ID	Code	(AUD)	Balance	Balance	(AUD)
X******8121	MQG	156.43	524	524	81,969.32

Viewing 1 - 1 of 1

Total Value: \$81,969.32

Document created: 12/11/2021 10:43 AM

Filter selected: X*****8121, tax year 2021

Transactions

RIO TINTO LIMITED

Recent Transactions

Mr Robert Frederick Mcnamara + Mrs Andrea Maree Mcnamara X*****8121

ORDINARY FULLY PAID SHARES

Date	Transaction	Movement	Running balance
7/12/2020	CHESS DAILY MOVEMENT DOWN	-524	0
23/09/2020	DIVIDEND PLAN ALLOTMENT	+11	524
7/08/2020	CHESS DAILY MOVEMENT UP	+513	513

Date: 12/11/2021

Dear Sir/Madam,

Thank you for your enquiry and below is the account balance(s) of your portfolio as of close of business on: 30/06/2021

Name	Share Type	Register	Quantity	
MR ROBERT FREDERICK MCNAMARA + MRS ANDREA MAREE MCNAMARA <tramayes fund="" super=""> X******8121</tramayes>	CHESS Sponsored	WA	1000	

Sincerely,

Computershare

Only Computershare managed holdings are listed.

Date: 12/11/2021

Dear Sir/Madam,

Thank you for your enquiry and below is the account balance(s) of your portfolio as of close of business on: 30/06/2021

Name	Share Type	Register	Quantity	
MR ROBERT FREDERICK MCNAMARA + MRS ANDREA MAREE MCNAMARA <tramayes fund="" super=""> X******8121</tramayes>	CHESS Sponsored	NSW	1726	

Sincerely,

Computershare

Only Computershare managed holdings are listed.



Goodman Group
Goodman Limited ABN 69 000 123 071
Goodman Funds Management Limited
ABN 48 067 796 641; AFSL Number 223621
As Responsible Entity for
Goodman Industrial Trust ARSN 091 213 839
Goodman Logistics (HK) Limited 嘉民物流香港有限公司
Company No. 1700359; ARBN 155 911 149
A Hong Kong company with limited liability



Computershare Investor Services Pty Limited ABN 48 078 279 277

ABN 48 078 279 277
Yarra Falls, 452 Johnston Street Abbotsford
Victoria 3067 Australia
GPO Box 2975 Melbourne
Victoria 3001 Australia
DX Box 30941
Telephone 61 3 9415 5000
Facsimile 61 3 9473 2500
www.computershare.com

Date: 26th August 2021

Holder Number: SRN WITHHELD

ASX Code: GMG

Annual Statement

Goodman Group

Statement for period: 1 July 2020 to 30 June 2021

This statement represents an Annual Statement for the period 1 July 2020 to 30 June 2021 for your holding in Goodman Group (GMG). Please refer to the last page for the glossary of terms and calculation methodologies.

Date	Transaction	Security Transactions ⁴	Security Price ¹ Se	ecurities Held ²	Security Value ³
30/06/2020	Opening Balance		-	0	-
19/03/2021	Purchase	1726	-	1726	* -
30/06/2021	Closing Balance		\$21.17	1726	\$36,539.00
	ution Received	Palanas			
Distribution F	Reinvestment Cash i	Balance			
Date					Balance
30/06/2020					-
30/06/2021					-
Fees					Amount
Directly char	ged managed costs	paid ⁵			_
Other manag	gement costs ⁶				\$75.89
Total fees p	aid				\$75.89



Investor Centre

Transaction History

View:

BETA, X*******8121 (MR ROBERT FREDERICK MCNAMARA + MRS ANDREA MAREE MCNAMARA <TRAMAYES SUPER FUND A/C>)

Date range from (dd/mm/yyyy)

12/11/2019

to (dd/mm/yyyy)

12/11/2021

Displaying Transaction History from 12 Nov 2019 to 12 Nov 2021

Displaying Transaction History from 12 Nov 2019 to 12 Nov 2021 Security:					All Securities ∨
HIN/SRN EMP ID	Security Code	Date	Transaction	Change	Running Balance
X******8121	FUEL	19/03/2021	Holding Net Movement (CHESS 510)	6,793	6,793
X******8121	GEAR	12/06/2020	Holding Net Movement (CHESS 510)	-1,440	0
X*****8121	GEAR	08/04/2020	Holding Net Movement (CHESS 510)	1,440	1,440

Viewing 1 - 3 of 3



GPO Box 4718, Melbourne VIC 3001 Tel 03 9256 8700 Fax 03 9256 8787 Toll Free 1300 0 BELLS www.bellpotter.com,au

BUY TRADE CONFIRMATION (Tax invoice)

COPY

This trade confirmation is issued subject to the terms and conditions set out on the reverse

MR R F MCNAMARA & MRS A M MCNAMARA <TRAMAYES SUPER FUND A/C> 93 THOMSON VALLEY ROAD VALDORA QLD 4561 **AUSTRALIA**

Recorded Registration Details

MR ROBERT FREDERICK MCNAMARA MRS ANDREA MAREE MCNAMARA <TRAMAYES SUPER FUND A/C> 93 THOMSON VALLEY ROAD VALDORA QLD 4561

Security Details

We bought for you BHP GROUP LIMITED (BHP) Market Code: ASX

04-Dec-2020

Settlement Date

Trade Date

08-Dec-2020

Trade Confirmation No.

8679638

Client Account No.

587189

Adviser

Tim Weber

Broker Sponsored PID: 01543

Complete Order

Price Quantity \$29,874.36 723 \$41.3200

ISIN Code: AU000000BHP4

Brokerage (0.500%)

Amount now due and payable

\$149.12 \$14.91 \$30,038.39

Amount

It is important that you keep this portion for your records and in partic	cular for taxation purposes	_
Recorded Payment Instructions	Recorded Holding Instructions	Units
Unless we hear from you before the settlement day we will be debiting your NAB account number ****25244 branch number 08*-**0 with the amount due on the settlement day.	SPONSORED BY US IN CHESS HIN:	
	Please see over for an explanatio	n

	· ·

A/C no. 587189

Trade Confirmation no. 8679638

S/Date. 08-Dec-2020



SELL TRADE CONFIRMATION (Tax invoice)

ORIGINAL

MR R F MCNAMARA & MRS A M MCNAMARA <TRAMAYES SUPER FUND A/C>

93 THOMSON VALLEY ROAD

VALDORA QLD 4561

Recorded Registration Details

MR ROBERT FREDERICK MCNAMARA + MRS ANDREA MAREE MCNAMARA <TRAMAYES SUPER FUND A/C>, 93 THOMSON VALLEY ROAD VALDORA QLD 4561

Security Details

We sold for you BHP GROUP LIMITED ORDINARY FULLY PAID (BHP)

Market Code: BHP

Complete Order

ISIN Code: AU000000BHP4

Trade Date	17-Mar-2021	
Document Due Date	19-Mar-2021	
Settlement Date	19-Mar-2021	
Trade Confirmation No.	8796967	
Client Account No.	587189	
Adviser	Tim Weber	
Broker Sponsored		
PID: 01543		

Quantity	Price	Amount
310	46.2000	\$14,322.00
442	46.2600	\$20,446.92
248	46.2400	\$11,467.52
2	46.2500	\$92.50
58	46.2650	\$2,683.37
250	46.2200	\$11,555.00
1310	46.2346	\$60,567.31
Brokerage(0.749%)	40.2340	\$453.92
GST		\$45.39
Net Proceeds		\$60,068.00

It is important that you keep this portion for your records and in particular for taxation purposes

Recorded Payment Instructions	Recorded Holding Instructions Units
Unless we hear from you before the settlement day we will be crediting your NAB account number ****5244 branch number 08*-**0 with the amount due on the settlement day.	SPONSORED BY US IN CHESS HIN: ******121 1,310
	Please see over for an explanation

Present		 	
11			
11			
11			
11			
11			
11			
11			
11			
11			
11			
11			
11			
11			
11			
11			
11			
11			
11			
11			
11			
11			
11			
11			
11			
11			
11			
11			
11			
11			
11			
11			
11			
11			
11			
11			
11			
11			
Long		 *************************	

A/C no. 587189

Trade Confirmation no. 8796967

S/date. 19-Mar-2021



GPO Box 4718, Melbourne VIC 3001 Tel 03 9256 8700 Fax 03 9256 8787 Toll Free 1300 0 BELLS www.bellpotter.com.au

SELL TRADE CONFIRMATION (Tax invoice)

Quantity

1159

1000

2,159

COPY

This trade confirmation is issued subject to the terms and conditions set out on the reverse

MR R F MCNAMARA & MRS A M MCNAMARA <TRAMAYES SUPER FUND A/C> 93 THOMSON VALLEY ROAD VALDORA QLD 4561 AUSTRALIA Recorded Registration Details

MR ROBERT FREDERICK MCNAMARA MRS ANDREA MAREE MCNAMARA <TRAMAYES SUPER FUND A/C> 93 THOMSON VALLEY ROAD VALDORA QLD 4561

Security Details

Complete Order

We sold for you ILUKA RESOURCES LIMITED (ILU) Market Code: ASX

ISIN Code: AU000000ILU1

Amount

\$11,392.97

\$9,870.00

\$21,262.97

Trade Date 08-Sep-2020
Document Due Date 10-Sep-2020
Settlement Date 10-Sep-2020
Trade Confirmation No. 8562877
Client Account No. 587189
Adviser Tim Weber
Broker Sponsored
PID: 01543

n Weber

Brokerage (1.000%) \$212.88
GST \$21.29
Net Proceeds \$21,028.80

Price

\$9.8300

\$9.8700

\$9.8485

It is important that you keep this portion for your records and in particular for texation purposes

· · · · · · · · · · · · · · · · · · ·	Recorded Payment Instructions	Recorded Holding Instructi	lons Uni
	before the settlement day we will be o 4 branch number 08*-**0 with the amo	SPONSORED BY US IN CHESS HIN:	2159
	× ·	Please see over for an expla	anation



GPO Box 4718, Melbourne VIC 3001 Tel 03 9256 8700 Fax 03 9256 8787 Toll Free 1300 0 BELLS www.bellpotter.com.au

BUY TRADE CONFIRMATION (Tax invoice)

COPY

This trade confirmation is issued subject to the terms and conditions set out on the reverse

MR R F MCNAMARA & MRS A M MCNAMARA <TRAMAYES SUPER FUND A/C> 93 THOMSON VALLEY ROAD VALDORA QLD 4561 AUSTRALIA Recorded Registration Details

MR ROBERT FREDERICK MCNAMARA MRS ANDREA MAREE MCNAMARA <TRAMAYES SUPER FUND A/C> 93 THOMSON VALLEY ROAD VALDORA QLD 4561

Security Details

We bought for you MACQUARIE GROUP LIMITED (MQG) Market Code: ASX

ISIN Code: AU000000MQG1

Trade Date Settlement Date 04-Dec-2020 08-Dec-2020

Trade Confirmation No.

.....

Client Account No.

8679593 587189

Adviser

Tim Weber

Broker Sponsored PID: 01543

Complete Order

Quantity	Price	Amount
203	\$141.5400	\$28,732.62
7	\$141.5500	\$990.85
210	\$141.5403	\$29,723.47

Brokerage (0.500%)

GST

Amount now due and payable

\$148.68 \$14.87 **\$29,887.02**

It is important that you keep this portion for your records and in particular for taxation purposes

	Recorded Payment Instructions		Recorded Holding Instruction	s Units
Unless we hear from you account number ****2524 settlement day.	before the settlement day we will be de 14 branch number 08*-**0 with the amou	biting your NAB sunt due on the	PONSORED BY US IN CHESS HIN: ***88121	210
			Please see over for an explana	ation
<u> </u>	the state of the s			

Control of the Contro	
	9

A/C no. 587189

Trade Confirmation no. 8679593

S/Date. 08-Dec-2020



GPO Box 4718, Melbourne VIC 3001 Tel 03 9256 8700 Fax 03 9256 8787 Toll Free 1300 0 BELLS www.bellpotter.com.au

BUY TRADE CONFIRMATION (Tax invoice)

COPY

This trade confirmation is issued subject to the terms and conditions set out on the reverse

MR R F MCNAMARA & MRS A M MCNAMARA < TRAMAYES SUPER FUND A/C> 93 THOMSON VALLEY ROAD VALDORA QLD 4561 AUSTRALIA

Recorded Registration Details

MR ROBERT FREDERICK MCNAMARA MRS ANDREA MAREE MCNAMARA <TRAMAYES SUPER FUND A/C> 93 THOMSON VALLEY ROAD VALDORA QLD 4561

Security Details

We bought for you RIO TINTO LIMITED (RIO) Market Code: ASX

Tim Weber

ISIN Code: AU000000RIO1

Trade Date 05-Aug-2020 07-Aug-2020 Settlement Date Trade Confirmation No. 8517214 587189 Client Account No.

Adviser

Broker Sponsored PID: 01543

Complete Order

	Quantity	Price	Amount
	87	\$103.4700	\$9,001.89
	420	\$103.4800	\$43,461.60
ė.	6	\$103.4900	\$620.94
	513	\$103.4784	\$53,084.43
_			

Brokerage (1.000%)

Amount now due and payable

\$530.84 \$53.08 \$53,668.35

It is important that you keep this portion for your records and in particular for taxation purposes

Recorded Payment Instructions	Recorded Holding Instructions Units
Unless we hear from you before the settlement day we will be debiting your NAB account number ****25244 branch number 08*-**0 with the amount due on the settlement day.	SPONSORED BY US IN CHESS HIN: 513
	Please see over for an explanation

A/C no. 587189

Trade Confirmation no. 8517214

S/Date. 07-Aug-2020



GPO Box 4718, Melbourne VIC 3001 Tel 03 9256 8700 Fax 03 9256 8787 Toll Free 1300 0 BELLS www.bellpotter.com.au

SELL TRADE CONFIRMATION (Tax invoice)

Quantity

524

COPY

This trade confirmation is issued subject to the terms and conditions set out on the reverse

MR R F MCNAMARA & MRS A M MCNAMARA <TRAMAYES SUPER FUND A/C> 93 THOMSON VALLEY ROAD VALDORA QLD 4561 AUSTRALIA Recorded Registration Details

MR ROBERT FREDERICK MCNAMARA MRS ANDREA MAREE MCNAMARA <TRAMAYES SUPER FUND A/C> 93 THOMSON VALLEY ROAD VALDORA QLD 4561

Security Details

We sold for you RIO TINTO LIMITED (RIO) Market Code: ASX

ISIN Code: AU000000RIO1

Amount

\$58,834.72

Trade Date
Document Due Date

04-Dec-2020

Settlement Date

08-Dec-2020 08-Dec-2020

Trade Confirmation No.

8679574

Client Account No.

587189

Adviser

Tim Weber

Broker Sponsored PID: 01543

Complete Order

Brokerage (0.500%) \$294.17 GST \$29.42 Net Proceeds \$58,511.13

Price

\$112.2800

It is important that you keep this portion for your records and in parti	cular for taxation purposes	
Recorded Payment Instructions	Recorded Holding Instructions	Units
Unless we hear from you before the settlement day we will be crediting your NAB account number ****25244 branch number 08*-**0 with the amount due on the settlement day.	SPONSORED BY US IN CHESS HIN:	524
	Please see over for an explanatio	n
		- 1



GPO Box 4718, Melbourne VIC 3001 Tel 03 9256 8700 Fax 03 9256 8787 Toll Free 1300 0 BELLS www.bellpotter.com.au

SELL TRADE CONFIRMATION (Tax invoice)

COPY

This trade confirmation is issued subject to the terms and conditions set out on the reverse

MR R F MCNAMARA & MRS A M MCNAMARA <TRAMAYES SUPER FUND A/C> 93 THOMSON VALLEY ROAD VALDORA QLD 4561 **AUSTRALIA**

Recorded Registration Details

MR ROBERT FREDERICK MCNAMARA MRS ANDREA MAREE MCNAMARA <TRAMAYES SUPER FUND A/C> 93 THOMSON VALLEY ROAD VALDORA QLD 4561

Security Details

We sold for you WOODSIDE PETROLEUM LTD (WPL) Market Code: ASX

ISIN Code: AU000000WPL2

Trade Date	05-Aug-2020
Document Due Date	07-Aug-2020
Settlement Date	07-Aug-2020
Trade Confirmation No.	8517090
Client Account No.	587189
Adviser	Tim Weber
Broker Sponsored PID: 01543	

	Quantity	Price	Amount
	500	\$20.1300	\$10,065.00
	500	\$20.1500	\$10,075.00
	1186	\$20.1900	\$23,945.34
	500	\$20.2000	\$10,100.00
720	2,686	\$20.1732	\$54,185.34

Complete Order

Brokerage (0.750%) \$406.73 \$40.67 **Net Proceeds** \$53,737.94

	ortant that you keep this portion for yo Recorded Payment Instructions	Recorded Holding Instruction	s Units
	before the settlement day we will be ci 4 branch number 08*-**0 with the amo	ORED BY US IN CHESS HIN: 21	2686
L		Please see over for an explana	ition

A/C no. 587189

Trade Confirmation no. 8517090

S/Date. 07-Aug-2020



GPO Box 4718, Melbourne VIC 3001 Tel 03 9256 8700 Fax 03 9256 8787 Toll Free 1300 0 BELLS www.bellpotter.com.au

BUY TRADE CONFIRMATION (Tax invoice)

COPY

This trade confirmation is issued subject to the terms and conditions set out on the reverse

MR R F MCNAMARA & MRS A M MCNAMARA < TRAMAYES SUPER FUND A/C>
93 THOMSON VALLEY ROAD VALDORA QLD 4561 AUSTRALIA

Recorded Registration Details

MR ROBERT FREDERICK MCNAMARA MRS ANDREA MAREE MCNAMARA <TRAMAYES SUPER FUND A/C> 93 THOMSON VALLEY ROAD VALDORA QLD 4561

Security Details

We bought for you WOODSIDE PETROLEUM LTD (WPL) Market Code: ASX

08-Sep-2020

Settlement Date

Trade Date

10-Sep-2020

Trade Confirmation No.

8562919

Client Account No.

587189 Tim Weber

Adviser

Broker Sponsored PID: 01543

Complete Order

ISIN Code: AU000000WPL2

	Quantity	Price	Amount
	500	\$19.0600	\$9,530.00
	500	\$19.0700	\$9,535.00
	1,000	\$19.0650	\$19,065.00
-			

Brokerage (1.000%)

\$190.90

Amount now due and payable

\$19.09 \$19,274.99

It is importa	nt that you keep this portion for your reco	ords and in particular for	taxation purposes	
	Recorded Payment Instructions	2000 E	Recorded Holding Instructions	Units
	ore the settlement day we will be debiting anch number 08*-**0 with the amount due		ORED BY US IN CHESS HIN: 21	1000
			Please see over for an explanat	ion
		(Syrotophe at the state of the		
-				

Quantity

1000 726

1726

Brokerage(0.750%)

Amount

\$17,260.00 \$12,508.98

\$29,768.98 \$223.17

\$30,014.47

This trade confirmation is issued subject to the terms and conditions set out on http://www.bellpotter.com.au/media/105967/trade%20confirmation%20t&c's.pdf and overleaf on this trade confirmation

MR R F MCNAMARA & MRS A M MCNAMARA <TRAMAYES SUPER FUND A/C> 93 THOMSON VALLEY ROAD VALDORA QLD 4561

Recorded Registration Details

Price

17.2600 17.2300

17.2474

MR ROBERT FREDERICK MCNAMARA + MRS ANDREA MAREE MCNAMARA < TRAMAYES SUPER FUND A/C>, 93 THOMSON VALLEY ROAD VALDORA QLD 4561

Security Details

We bought for you GOODMAN GROUP FULLY PAID ORDINARY/UNITS STAPLED SECURITIES (GMG)

Market Code: GMG ISIN Code: AU000000GMG2

Trade Date 17-Mar-2021
Settlement Date 19-Mar-2021
Trade Confirmation No. 8796984
Client Account No. 587189

Client Account No. 587189 Adviser Tim Weber

Broker Sponsored PID: 01543

Complete Order

Amount now due and payable

It is important that you keep this portion for your records and in particular for taxation purposes

Recorded Payment instructions	Ur	nits
Unless we hear from you before the settlement day we will be debiting your NAB account number ****5244 branch number 08*-**0 with the amount due on the settlement day.		,726
	Please see over for an explanation	

_	
L	

This trade confirmation is issued subject to the terms and conditions set out on http://www.bellpotter.com.au/media/105967/trade%20confirmation%20t&c's.pdf and overleaf on this trade confirmation.

MR R F MCNAMARA & MRS A M MCNAMARA <TRAMAYES SUPER FUND A/C> 93 THOMSON VALLEY ROAD VALDORA QLD 4561

Recorded Registration Details

MR ROBERT FREDERICK MCNAMARA + MRS ANDREA MAREE MCNAMARA <TRAMAYES SUPER FUND A/C>, 93 THOMSON VALLEY ROAD VALDORA QLD 4561

Security Details

We bought for you BETASHARES GLOBAL ENERGY COMPANIES ETF - CURRENCY HEDGED BETASHARES GLOBAL ENERGY CO ETF
Market Code: FUEL ISIN Code: AU00000FUEL4

Trade Date 17-Mar-2021
Settlement Date 19-Mar-2021
Trade Confirmation No. 8796976

Client Account No. 587189

Adviser Tim Weber

Broker Sponsored PID: 01543

1 15. 070 10

Complete Order

Quantity	Price	Amount
6793	4.3800	\$29,753.34
Brokerage(0.750%) GST		\$223.15 \$22.32
Amount now due and pay	able	\$29,998.81

It is important that you keep this portion for your records and in particular for taxation purposes

	Recorded Holding Instructions Units
Unless we hear from you before the settlement day we will be debiting your NAB account number ****5244 branch number 08*-**0 with the amount due on the settlement day.	SPONSORED BY US IN CHESS HIN: ******121 6,793
	Please see over for an explanation

1		
1		

78000 - Stapled Securities

2021 Financial Year

Prepar	er Louise	Barlow	Reviewer Sam Greco		Status Ready for Review		
Acc	count de	Description	CY Units	CY Balance	LY Units	LY Balance	Change
GMC	G.AX2	Goodman Group	1726.000000	\$36,539.42			100%
		TOTAL	CY Units	CY Balance	LY Units	LY Balance	-
			1726.000000	\$36,539.42			

Supporting Documents

O Investment Movement Report Report

Standard Checklist

- ☐ Attach Investment Movement Report
- ☐ Attach relevant Statements and Source Documentation
- ☐ Ensure all Investments are valued correctly at June 30
- ☐ Ensure the investment is in accordance with the fund's investment strategy
- ☐ Ensure the investment is in accordance with the SIS Act

Investment Movement Report

As at 30 June 2021

Investment	Opening Ba	alance	Addition	าร		Disposals		C	Closing Balance	
	Units	Cost	Units	Cost	Units	Cost	Accounting Profit/(Loss)	Units	Cost	Market Value
Bank Accounts	3									
NAB Busines	ss Account **5244									
				3,231.98		(912.00)			2,319.98	2,319.98
NAB Cash M	Manager Acc:39-32	21-6485								
		132,876.87		10,039.70		(141,481.12)			1,435.45	1,435.45
	-	132,876.87		13,271.68		(142,393.12)			3,755.43	3,755.43
Other Assets										
GLD01 - GO	OLD BULLION									
	5.00	408,900.00						5.00	408,900.00	413,557.67
		408,900.00							408,900.00	413,557.67
Plant and Equip	pment (at written	408,900.00 down value) - Unitis	sed						408,900.00	413,557.67
	-			lum Yandina Road					408,900.00	413,557.67
	-	down value) - Unitis		lum Yandina Road				1.00	408,900.00 250.00	413,557.67
	_EXHAUSTFANS -	down value) - Unitis		lum Yandina Road				1.00		
TRAM0001_	_EXHAUSTFANS -	down value) - Unitie Exhaust Fans/Heate 250.00 250.00		lum Yandina Road				1.00	250.00	0.00
TRAM0001_	_EXHAUSTFANS - 1.00	down value) - Unitie Exhaust Fans/Heate 250.00 250.00		lum Yandina Road				1.00	250.00	0.00
TRAM0001_	EXHAUSTFANS - 1.00	down value) - Unitie Exhaust Fans/Heate 250.00 250.00		lum Yandina Road 30,038.39	(1,310.00)	(48,657.52)	11,410.48	1.00 673.00	250.00	0.00
TRAM0001_ Shares in Listed BHP.AX - BH	EXHAUSTFANS - 1.00 ed Companies (Au HP Group Limited	down value) - Unitie Exhaust Fans/Heate 250.00 250.00 astralian) 39,966.10	er/Light - 114 Cool		(1,310.00)	(48,657.52)	11,410.48		250.00 250.00	0.00
TRAM0001_ Shares in Listed BHP.AX - BH	EXHAUSTFANS - 1.00 ed Companies (Au HP Group Limited 1,260.00	down value) - Unitie Exhaust Fans/Heate 250.00 250.00 astralian) 39,966.10	er/Light - 114 Cool		(1,310.00)	(48,657.52) (19,901.39)	11,410.48		250.00 250.00	0.00
TRAM0001_ Shares in Listed BHP.AX - BH	EXHAUSTFANS - 1.00 ed Companies (Au HP Group Limited 1,260.00 ka Resources Limit	down value) - Unitie Exhaust Fans/Heate 250.00 250.00 stralian) 39,966.10 ted 19,901.39	er/Light - 114 Cool						250.00 250.00 21,346.97	0.00
TRAM0001_ Shares in Listed BHP.AX - BH	EXHAUSTFANS - 1.00 ed Companies (Au HP Group Limited 1,260.00 ka Resources Limit 2,159.00	down value) - Unitie Exhaust Fans/Heate 250.00 250.00 stralian) 39,966.10 ted 19,901.39	er/Light - 114 Cool						250.00 250.00 21,346.97	0.00 0.00 32,687.61
TRAM0001_ Shares in Lister BHP.AX - BH ILU.AX - Iluk MQG.AX - M	EXHAUSTFANS - 1.00 ed Companies (Au HP Group Limited 1,260.00 ka Resources Limit 2,159.00 Macquarie Group Limited	down value) - Unitie Exhaust Fans/Heate 250.00 250.00 Istralian) 39,966.10 ted 19,901.39 imited	er/Light - 114 Cool	30,038.39				673.00	250.00 250.00 21,346.97 0.00	0.00

Investment Movement Report

As at 30 June 2021

Investment Opening		lance	Additio	ns		Disposals		C	Closing Balance	
_	Units	Cost	Units	Cost	Units	Cost	Accounting Profit/(Loss)	Units	Cost	Market Value
WPL.AX - W	oodside Petroleur	n Ltd								
	2,686.00	49,990.96	1,000.00	19,274.99	(2,686.00)	(49,990.96)	3,746.98	1,000.00	19,274.99	22,210.00
	-	139,751.14		133,974.36		(173,323.83)	20,022.04		100,401.67	136,866.93
Stapled Securit	ties									
GMG.AX2 -	Goodman Group									
			1,726.00	30,014.47				1,726.00	30,014.47	36,539.42
	-			30,014.47					30,014.47	36,539.42
Units in Listed	Unit Trusts (Aust	ralian)								
FUEL.AX - E	Betashares Global	Energy Companies	Etf - Currency Hed	dged						
			6,793.00	29,998.81				6,793.00	29,998.81	31,247.80
	-			29,998.81					29,998.81	31,247.80
	-	681,778.01		207,259.32		(315,716.95)	20,022.04		573,320.38	621,967.25

78200 - Units in Listed Unit Trusts (Australian)

2021 Financial Year

Preparer Louise	Preparer Louise Barlow		r Sam Greco Status Ready for Review			ew
Account Code	Description	CY Units	CY Balance	LY Units	LY Balance	Change
FUEL.AX	Betashares Global Energy Companies Etf - Currency Hedged	6793.000000	\$31,247.80			100%
	TOTAL	CY Units	CY Balance	LY Units	LY Balance	-
		6793.000000	\$31,247.80			-

Supporting Documents

- Investment Movement Report (Report)
- o Holding Blance and Market Valuation Gold Bullion.pdf
- Sales and Purchases.pdf

Standard Checklist

☐ Attach copies of Statements and Source Documentation
☐ Attach Investment Movement Report
☐ Ensure all Investments are valued correctly at June 30
☐ Ensure the investment is in accordance with the Fund's investment strategy
☐ Ensure the investment is in accordance with the SIS Act

Investment Movement Report

As at 30 June 2021

Investment	Opening Ba	alance	Addition	าร		Disposals		C	Closing Balance	
	Units	Cost	Units	Cost	Units	Cost	Accounting Profit/(Loss)	Units	Cost	Market Value
Bank Accounts	3									
NAB Busines	ss Account **5244									
				3,231.98		(912.00)			2,319.98	2,319.98
NAB Cash M	Manager Acc:39-32	21-6485								
		132,876.87		10,039.70		(141,481.12)			1,435.45	1,435.45
	-	132,876.87		13,271.68		(142,393.12)			3,755.43	3,755.43
Other Assets										
GLD01 - GO	OLD BULLION									
	5.00	408,900.00						5.00	408,900.00	413,557.67
		408,900.00							408,900.00	413,557.67
Plant and Equip	pment (at written	408,900.00 down value) - Unitis	sed						408,900.00	413,557.67
	-			lum Yandina Road					408,900.00	413,557.67
	-	down value) - Unitis		lum Yandina Road				1.00	408,900.00 250.00	413,557.67
	_EXHAUSTFANS -	down value) - Unitis		lum Yandina Road				1.00		
TRAM0001_	_EXHAUSTFANS -	down value) - Unitie Exhaust Fans/Heate 250.00 250.00		lum Yandina Road				1.00	250.00	0.00
TRAM0001_	_EXHAUSTFANS - 1.00	down value) - Unitie Exhaust Fans/Heate 250.00 250.00		lum Yandina Road				1.00	250.00	0.00
TRAM0001_	EXHAUSTFANS - 1.00	down value) - Unitie Exhaust Fans/Heate 250.00 250.00		lum Yandina Road 30,038.39	(1,310.00)	(48,657.52)	11,410.48	1.00 673.00	250.00	0.00
TRAM0001_ Shares in Listed BHP.AX - BH	EXHAUSTFANS - 1.00 ed Companies (Au HP Group Limited	down value) - Unitie Exhaust Fans/Heate 250.00 250.00 astralian) 39,966.10	er/Light - 114 Cool		(1,310.00)	(48,657.52)	11,410.48		250.00 250.00	0.00
TRAM0001_ Shares in Listed BHP.AX - BH	EXHAUSTFANS - 1.00 ed Companies (Au HP Group Limited 1,260.00	down value) - Unitie Exhaust Fans/Heate 250.00 250.00 astralian) 39,966.10	er/Light - 114 Cool		(1,310.00)	(48,657.52) (19,901.39)	11,410.48		250.00 250.00	0.00
TRAM0001_ Shares in Listed BHP.AX - BH	EXHAUSTFANS - 1.00 ed Companies (Au HP Group Limited 1,260.00 ka Resources Limit	down value) - Unitie Exhaust Fans/Heate 250.00 250.00 stralian) 39,966.10 ted 19,901.39	er/Light - 114 Cool						250.00 250.00 21,346.97	0.00
TRAM0001_ Shares in Listed BHP.AX - BH	EXHAUSTFANS - 1.00 ed Companies (Au HP Group Limited 1,260.00 ka Resources Limit 2,159.00	down value) - Unitie Exhaust Fans/Heate 250.00 250.00 stralian) 39,966.10 ted 19,901.39	er/Light - 114 Cool						250.00 250.00 21,346.97	0.00 0.00 32,687.61
TRAM0001_ Shares in Lister BHP.AX - BH ILU.AX - Iluk MQG.AX - M	EXHAUSTFANS - 1.00 ed Companies (Au HP Group Limited 1,260.00 ka Resources Limit 2,159.00 Macquarie Group Limited	down value) - Unitie Exhaust Fans/Heate 250.00 250.00 Istralian) 39,966.10 ted 19,901.39 imited	er/Light - 114 Cool	30,038.39				673.00	250.00 250.00 21,346.97 0.00	0.00

Investment Movement Report

As at 30 June 2021

Investment Opening		lance	Additio	ns		Disposals		C	Closing Balance	
_	Units	Cost	Units	Cost	Units	Cost	Accounting Profit/(Loss)	Units	Cost	Market Value
WPL.AX - W	oodside Petroleur	n Ltd								
	2,686.00	49,990.96	1,000.00	19,274.99	(2,686.00)	(49,990.96)	3,746.98	1,000.00	19,274.99	22,210.00
	-	139,751.14		133,974.36		(173,323.83)	20,022.04		100,401.67	136,866.93
Stapled Securit	ties									
GMG.AX2 -	Goodman Group									
			1,726.00	30,014.47				1,726.00	30,014.47	36,539.42
	-			30,014.47					30,014.47	36,539.42
Units in Listed	Unit Trusts (Aust	ralian)								
FUEL.AX - E	Betashares Global	Energy Companies	Etf - Currency Hed	dged						
			6,793.00	29,998.81				6,793.00	29,998.81	31,247.80
	-			29,998.81					29,998.81	31,247.80
	-	681,778.01		207,259.32		(315,716.95)	20,022.04		573,320.38	621,967.25

Feedback

Q All Ø Shopping


ing 🔝 Images

News

▶ Videos : More

Tools

About 2,040,000 results (0.52 seconds)



\$ 2344,83 /OUNCE

Pracuasão

5 kg.

More info

https://www.rapidtables.com > convert > kg-to-ounce :

Kilograms to Ounces converter (kg to oz) - Weight - RapidTables

1 gram (kg) is equal to 35.27396195 ounces (oz). 1 kg = 35.27396195 oz. The mass m in ounces (oz) is equal to the mass m in kilograms (kg) divided by 0.02834952 ...

413557,67

People also ask :

How much in ounces is 1kg?

How much is 8 oz in KG?

Feedback

https://www.unitconverters.net > weight-and-mass > kg-...

Convert kg to oz

Kilogram to Ounce Conversion Table \cdot 1 kg, 35.2739619496 oz \cdot 2 kg, 70.5479238992 oz \cdot 3 kg ...

https://coolconversion.com > weight > 1-kg-to-oz

1 Kg to Oz - CoolConversion

Formula: multiply the value in kilograms by the conversion factor '35.2739619496'. So, 1 kilogram = $1 \times 35.2739619496 = 35.2739619496$ ounces. Conversion of 1 ...

https://www.calculateme.com > weight > kilograms > to...

Convert 1 Kilogram to Ounces - CalculateMe.com

How heavy is 1 kilogram? How much does 1 kilogram weigh in ounces? This simple calculator will allow you to easily convert 1 kg to oz.

https://www.howmany.wiki > How-many-ounce--in--1...

How many ounces in 1 kg? - HowMany.wiki

Here you can find how many ounces is in 1 kg, as well as, in any quantity of kg. Our unit converters includes conversions for: volume, weight, length, ...

https://www.asknumbers.com > oz-to-kg

Ounces to Kilograms Converter (oz to kg) - Asknumbers

1 kg = 35.27396195 oz; 2 kg = 70.5479239 oz; 5 kg = 176.36981 oz; 10 kg = 352.7396195 oz. How to convert kilograms to ounces? 1 ...

https://www.metric-conversions.org > weight > kilogra...

Kilograms to Ounces - Metric Conversion

1 kg, 35.27 oz \cdot 2 kg, 70.55 oz \cdot 3 kg, 105.82 oz \cdot 4 kg, 141.10 oz \cdot 5 kg, 176.37 oz \cdot 6 kg, 211.64 oz \cdot 7 kg, 246.92 oz \cdot 8 kg, 282.19 oz.

https://www.worldwideconverter.com > weight > ounces :

How many Ounces are there in a Kilogram? - What is Unit ...

What is 1kg in oz? Convert 1 Kilogram (1kg) to Ounces (oz) and show formula, brief history on

Please be advised that due to the impact of COVID-19 some services may be affected. Learn more

The Perth Mint will be undertaking scheduled system upgrades from 2pm AWST (GMT+8) Friday 26 November until 8am AWST 30 November which will necessitate the complete shutdown of our websites and associated business systems. More info



Historical Metal Prices

Hourly Updated Spot Prices

You will find a good indication of current precious metal prices here.

End of Financial Year Metal Prices (AUD per ounce)

Below is a table of the Australian dollar metal prices used by The Perth Mint to value its precious metal assets and liabilities in its Annual Report. Australian investors may find these suitable for valuing their precious metal holdings for tax or other reporting purposes. Investors in countries with other financial year ends can download the historical data below to find the appropriate prices.

			Silver	Platinum	Palladium
30/06/2021 2	23.40	2344.83	34.37	1405.99	3565.67
30/06/2020 2	25.77	2566.42	25.88	1174.68	2775.72
30/06/2019 2	20.23	2012.39	21.67	1161.98	2185.83
30/06/2018 1	16.95	1690.50	21.67	1143.63	1281.51
30/06/2017 1	16.12	1615.72	21.42	1199.19	1093.84
30/06/2016 1	17.74	1773.53	24.65	1341.48	790.92
30/06/2015 1	15.34	1534.09	20.49	1409.89	873.45
30/06/2014 1	13.98	1397.62	22.13	1576.44	897.76
30/06/2013 1	13.54	1353.87	21.55	1568.37	724.54
30/06/2012 1	15.74	1573.54	27.11	1424.34	573.23
30/06/2011 1	14.08	1408.20	32.43	1610.86	709.12
30/06/2010 1	14.58	1457.79	21.82	1798.97	533.90
30/06/2009 1	11.62	1161.59	17.36	1474.25	311.11
30/06/2008	9.68	967.87	18.45	2152.02	486.91
30/06/2007 7	7.65	764.53	14.63	1497.41	429.51
30/06/2006	3.09	809.31	14.42	1632.60	426.98
30/06/2005 5	5.73	572.74	9.28	1160.14	239.69
30/06/2004 5	5.68	568.03	8.49	1126.30	317.56
30/06/2003	5.19	519.18	6.80	1002.40	268.06



GPO Box 4718, Melbourne VIC 3001 Tel 03 9256 8700 Fax 03 9256 8787 Toll Free 1300 0 BELLS www.bellpotter.com,au

BUY TRADE CONFIRMATION (Tax invoice)

COPY

This trade confirmation is issued subject to the terms and conditions set out on the reverse

MR R F MCNAMARA & MRS A M MCNAMARA <TRAMAYES SUPER FUND A/C> 93 THOMSON VALLEY ROAD VALDORA QLD 4561 **AUSTRALIA**

Recorded Registration Details

MR ROBERT FREDERICK MCNAMARA MRS ANDREA MAREE MCNAMARA <TRAMAYES SUPER FUND A/C> 93 THOMSON VALLEY ROAD VALDORA QLD 4561

Security Details

We bought for you BHP GROUP LIMITED (BHP) Market Code: ASX

04-Dec-2020

Settlement Date

Trade Date

08-Dec-2020

Trade Confirmation No.

8679638

Client Account No.

587189

Adviser

Tim Weber

Broker Sponsored PID: 01543

Complete Order

Price Quantity \$29,874.36 723 \$41.3200

ISIN Code: AU000000BHP4

Brokerage (0.500%)

Amount now due and payable

\$149.12 \$14.91 \$30,038.39

Amount

It is important that you keep this portion for your records and in partic	cular for taxation purposes	_
Recorded Payment Instructions	Recorded Holding Instructions	Units
Unless we hear from you before the settlement day we will be debiting your NAB account number ****25244 branch number 08*-**0 with the amount due on the settlement day.	SPONSORED BY US IN CHESS HIN:	723
	Please see over for an explanatio	n

	· ·

A/C no. 587189

Trade Confirmation no. 8679638

S/Date. 08-Dec-2020



SELL TRADE CONFIRMATION (Tax invoice)

ORIGINAL

MR R F MCNAMARA & MRS A M MCNAMARA <TRAMAYES SUPER FUND A/C>

93 THOMSON VALLEY ROAD

VALDORA QLD 4561

Recorded Registration Details

MR ROBERT FREDERICK MCNAMARA + MRS ANDREA MAREE MCNAMARA <TRAMAYES SUPER FUND A/C>, 93 THOMSON VALLEY ROAD VALDORA QLD 4561

Security Details

We sold for you BHP GROUP LIMITED ORDINARY FULLY PAID (BHP)

Market Code: BHP

Complete Order

ISIN Code: AU000000BHP4

Trade Date	17-Mar-2021	
Document Due Date	19-Mar-2021	
Settlement Date	19-Mar-2021	
Trade Confirmation No.	8796967	
Client Account No.	587189	
Adviser	Tim Weber	
Broker Sponsored		
PID: 01543		

Quantity	Price	Amount
310	46.2000	\$14,322.00
442	46.2600	\$20,446.92
248	46.2400	\$11,467.52
2	46.2500	\$92.50
58	46.2650	\$2,683.37
250	46.2200	\$11,555.00
1310	46.2346	\$60,567.31
Brokerage(0.749%)	40.2340	\$453.92
GST		\$45.39
Net Proceeds		\$60,068.00

It is important that you keep this portion for your records and in particular for taxation purposes

Recorded Payment Instructions	Recorded Holding Instructions Units
Unless we hear from you before the settlement day we will be crediting your NAB account number ****5244 branch number 08*-**0 with the amount due on the settlement day.	SPONSORED BY US IN CHESS HIN: ******121 1,310
	Please see over for an explanation

Present		 	
11			
11			
11			
11			
11			
11			
11			
11			
11			
11			
11			
11			
11			
11			
11			
11			
11			
11			
11			
11			
11			
11			
11			
11			
11			
11			
11			
11			
11			
11			
11			
11			
11			
11			
11			
11			
11			
L		 *************************	

A/C no. 587189

Trade Confirmation no. 8796967

S/date. 19-Mar-2021



GPO Box 4718, Melbourne VIC 3001 Tel 03 9256 8700 Fax 03 9256 8787 Toll Free 1300 0 BELLS www.bellpotter.com.au

SELL TRADE CONFIRMATION (Tax invoice)

Quantity

1159

1000

2,159

COPY

This trade confirmation is issued subject to the terms and conditions set out on the reverse

MR R F MCNAMARA & MRS A M MCNAMARA <TRAMAYES SUPER FUND A/C> 93 THOMSON VALLEY ROAD VALDORA QLD 4561 AUSTRALIA Recorded Registration Details

MR ROBERT FREDERICK MCNAMARA MRS ANDREA MAREE MCNAMARA <TRAMAYES SUPER FUND A/C> 93 THOMSON VALLEY ROAD VALDORA QLD 4561

Security Details

Complete Order

We sold for you ILUKA RESOURCES LIMITED (ILU) Market Code: ASX

ISIN Code: AU000000ILU1

Amount

\$11,392.97

\$9,870.00

\$21,262.97

Trade Date 08-Sep-2020
Document Due Date 10-Sep-2020
Settlement Date 10-Sep-2020
Trade Confirmation No. 8562877
Client Account No. 587189
Adviser Tim Weber
Broker Sponsored
PID: 01543

n Weber

Brokerage (1.000%) \$212.88
GST \$21.29
Net Proceeds \$21,028.80

Price

\$9.8300

\$9.8700

\$9.8485

It is important that you keep this portion for your records and in particular for texation purposes

· · · · · · · · · · · · · · · · · · ·	Recorded Payment Instructions	Recorded Holding Instructi	lons Uni
	before the settlement day we will be o 4 branch number 08*-**0 with the amo	SPONSORED BY US IN CHESS HIN:	2159
	× ·	Please see over for an expla	anation



GPO Box 4718, Melbourne VIC 3001 Tel 03 9256 8700 Fax 03 9256 8787 Toll Free 1300 0 BELLS www.bellpotter.com.au

BUY TRADE CONFIRMATION (Tax invoice)

COPY

This trade confirmation is issued subject to the terms and conditions set out on the reverse

MR R F MCNAMARA & MRS A M MCNAMARA <TRAMAYES SUPER FUND A/C> 93 THOMSON VALLEY ROAD VALDORA QLD 4561 AUSTRALIA Recorded Registration Details

MR ROBERT FREDERICK MCNAMARA MRS ANDREA MAREE MCNAMARA <TRAMAYES SUPER FUND A/C> 93 THOMSON VALLEY ROAD VALDORA QLD 4561

Security Details

We bought for you MACQUARIE GROUP LIMITED (MQG) Market Code: ASX

ISIN Code: AU000000MQG1

Trade Date Settlement Date 04-Dec-2020 08-Dec-2020

Trade Confirmation No.

.....

Client Account No.

8679593 587189

Adviser

Tim Weber

Broker Sponsored PID: 01543

Complete Order

Quantity	Price	Amount
203	\$141.5400	\$28,732.62
7	\$141.5500	\$990.85
210	\$141.5403	\$29,723.47

Brokerage (0.500%)

GST

Amount now due and payable

\$148.68 \$14.87 **\$29,887.02**

It is important that you keep this portion for your records and in particular for taxation purposes

	Recorded Payment Instructions		Recorded Holding Instruction	s Units
Unless we hear from you account number ****2524 settlement day.	before the settlement day we will be de 14 branch number 08*-**0 with the amou	biting your NAB sunt due on the	PONSORED BY US IN CHESS HIN: ***88121	210
			Please see over for an explana	ation
<u> </u>	the state of the s			

Control of the Contro	
	9

A/C no. 587189

Trade Confirmation no. 8679593

S/Date. 08-Dec-2020



GPO Box 4718, Melbourne VIC 3001 Tel 03 9256 8700 Fax 03 9256 8787 Toll Free 1300 0 BELLS www.bellpotter.com.au

BUY TRADE CONFIRMATION (Tax invoice)

COPY

This trade confirmation is issued subject to the terms and conditions set out on the reverse

MR R F MCNAMARA & MRS A M MCNAMARA < TRAMAYES SUPER FUND A/C> 93 THOMSON VALLEY ROAD VALDORA QLD 4561 AUSTRALIA

Recorded Registration Details

MR ROBERT FREDERICK MCNAMARA MRS ANDREA MAREE MCNAMARA <TRAMAYES SUPER FUND A/C> 93 THOMSON VALLEY ROAD VALDORA QLD 4561

Security Details

We bought for you RIO TINTO LIMITED (RIO) Market Code: ASX

Tim Weber

ISIN Code: AU000000RIO1

Trade Date 05-Aug-2020 07-Aug-2020 Settlement Date Trade Confirmation No. 8517214 587189 Client Account No.

Adviser

Broker Sponsored PID: 01543

Complete Order

	Quantity	Price	Amount
	87	\$103.4700	\$9,001.89
	420	\$103.4800	\$43,461.60
ė.	6	\$103.4900	\$620.94
	513	\$103.4784	\$53,084.43
_			

Brokerage (1.000%)

Amount now due and payable

\$530.84 \$53.08 \$53,668.35

It is important that you keep this portion for your records and in particular for taxation purposes

Recorded Payment Instructions	Recorded Holding Instructions Units
Unless we hear from you before the settlement day we will be debiting your NAB account number ****25244 branch number 08*-**0 with the amount due on the settlement day.	SPONSORED BY US IN CHESS HIN: 513
	Please see over for an explanation

A/C no. 587189

Trade Confirmation no. 8517214

S/Date. 07-Aug-2020



GPO Box 4718, Melbourne VIC 3001 Tel 03 9256 8700 Fax 03 9256 8787 Toll Free 1300 0 BELLS www.bellpotter.com.au

SELL TRADE CONFIRMATION (Tax invoice)

Quantity

524

COPY

This trade confirmation is issued subject to the terms and conditions set out on the reverse

MR R F MCNAMARA & MRS A M MCNAMARA <TRAMAYES SUPER FUND A/C> 93 THOMSON VALLEY ROAD VALDORA QLD 4561 AUSTRALIA Recorded Registration Details

MR ROBERT FREDERICK MCNAMARA MRS ANDREA MAREE MCNAMARA <TRAMAYES SUPER FUND A/C> 93 THOMSON VALLEY ROAD VALDORA QLD 4561

Security Details

We sold for you RIO TINTO LIMITED (RIO) Market Code: ASX

ISIN Code: AU000000RIO1

Amount

\$58,834.72

Trade Date
Document Due Date

04-Dec-2020

Settlement Date

08-Dec-2020 08-Dec-2020

Trade Confirmation No.

8679574

Client Account No.

587189

Adviser

Tim Weber

Broker Sponsored PID: 01543

Complete Order

Brokerage (0.500%) \$294.17 GST \$29.42 Net Proceeds \$58,511.13

Price

\$112.2800

It is important that you keep this portion for your records and in parti	cular for taxation purposes	
Recorded Payment Instructions	Recorded Holding Instructions	Units
Unless we hear from you before the settlement day we will be crediting your NAB account number ****25244 branch number 08*-**0 with the amount due on the settlement day.	SPONSORED BY US IN CHESS HIN:	524
	Please see over for an explanatio	n
		- 1



GPO Box 4718, Melbourne VIC 3001 Tel 03 9256 8700 Fax 03 9256 8787 Toll Free 1300 0 BELLS www.bellpotter.com.au

SELL TRADE CONFIRMATION (Tax invoice)

COPY

This trade confirmation is issued subject to the terms and conditions set out on the reverse

MR R F MCNAMARA & MRS A M MCNAMARA <TRAMAYES SUPER FUND A/C> 93 THOMSON VALLEY ROAD VALDORA QLD 4561 **AUSTRALIA**

Recorded Registration Details

MR ROBERT FREDERICK MCNAMARA MRS ANDREA MAREE MCNAMARA <TRAMAYES SUPER FUND A/C> 93 THOMSON VALLEY ROAD VALDORA QLD 4561

Security Details

We sold for you WOODSIDE PETROLEUM LTD (WPL) Market Code: ASX

ISIN Code: AU000000WPL2

Trade Date	05-Aug-2020
Document Due Date	07-Aug-2020
Settlement Date	07-Aug-2020
Trade Confirmation No.	8517090
Client Account No.	587189
Adviser	Tim Weber
Broker Sponsored PID: 01543	

	Quantity	Price	Amount
	500	\$20.1300	\$10,065.00
	500	\$20.1500	\$10,075.00
	1186	\$20.1900	\$23,945.34
	500	\$20.2000	\$10,100.00
720	2,686	\$20.1732	\$54,185.34

Complete Order

Brokerage (0.750%) \$406.73 \$40.67 **Net Proceeds** \$53,737.94

	ortant that you keep this portion for yo Recorded Payment Instructions	Recorded Holding Instruction	s Units
	before the settlement day we will be ci 4 branch number 08*-**0 with the amo	ORED BY US IN CHESS HIN: 21	2686
L		Please see over for an explana	ition

A/C no. 587189

Trade Confirmation no. 8517090

S/Date. 07-Aug-2020



GPO Box 4718, Melbourne VIC 3001 Tel 03 9256 8700 Fax 03 9256 8787 Toll Free 1300 0 BELLS www.bellpotter.com.au

BUY TRADE CONFIRMATION (Tax invoice)

COPY

This trade confirmation is issued subject to the terms and conditions set out on the reverse

MR R F MCNAMARA & MRS A M MCNAMARA < TRAMAYES SUPER FUND A/C>
93 THOMSON VALLEY ROAD VALDORA QLD 4561 AUSTRALIA

Recorded Registration Details

MR ROBERT FREDERICK MCNAMARA MRS ANDREA MAREE MCNAMARA <TRAMAYES SUPER FUND A/C> 93 THOMSON VALLEY ROAD VALDORA QLD 4561

Security Details

We bought for you WOODSIDE PETROLEUM LTD (WPL) Market Code: ASX

08-Sep-2020

Settlement Date

Trade Date

10-Sep-2020

Trade Confirmation No.

8562919

Client Account No.

587189 Tim Weber

Adviser

Broker Sponsored PID: 01543

Complete Order

ISIN Code: AU000000WPL2

	Quantity	Price	Amount
	500	\$19.0600	\$9,530.00
	500	\$19.0700	\$9,535.00
	1,000	\$19.0650	\$19,065.00
-			

Brokerage (1.000%)

\$190.90

Amount now due and payable

\$19.09 \$19,274.99

It is importa	nt that you keep this portion for your reco	ords and in particular for	taxation purposes	
	Recorded Payment Instructions	2000 E	Recorded Holding Instructions	Units
	ore the settlement day we will be debiting anch number 08*-**0 with the amount due		ORED BY US IN CHESS HIN: 21	1000
			Please see over for an explanat	ion
		(Syrotophe at the state of the		
-				

Quantity

1000 726

1726

Brokerage(0.750%)

Amount

\$17,260.00 \$12,508.98

\$29,768.98 \$223.17

\$30,014.47

This trade confirmation is issued subject to the terms and conditions set out on http://www.bellpotter.com.au/media/105967/trade%20confirmation%20t&c's.pdf and overleaf on this trade confirmation

MR R F MCNAMARA & MRS A M MCNAMARA <TRAMAYES SUPER FUND A/C> 93 THOMSON VALLEY ROAD VALDORA QLD 4561

Recorded Registration Details

Price

17.2600 17.2300

17.2474

MR ROBERT FREDERICK MCNAMARA + MRS ANDREA MAREE MCNAMARA < TRAMAYES SUPER FUND A/C>, 93 THOMSON VALLEY ROAD VALDORA QLD 4561

Security Details

We bought for you GOODMAN GROUP FULLY PAID ORDINARY/UNITS STAPLED SECURITIES (GMG)

Market Code: GMG ISIN Code: AU000000GMG2

Trade Date 17-Mar-2021
Settlement Date 19-Mar-2021
Trade Confirmation No. 8796984
Client Account No. 587189

Client Account No. 587189 Adviser Tim Weber

Broker Sponsored PID: 01543

Complete Order

Amount now due and payable

It is important that you keep this portion for your records and in particular for taxation purposes

Recorded Payment instructions	Ur	nits
Unless we hear from you before the settlement day we will be debiting your NAB account number ****5244 branch number 08*-**0 with the amount due on the settlement day.		,726
	Please see over for an explanation	

_	
L	

This trade confirmation is issued subject to the terms and conditions set out on http://www.bellpotter.com.au/media/105967/trade%20confirmation%20t&c's.pdf and overleaf on this trade confirmation.

MR R F MCNAMARA & MRS A M MCNAMARA <TRAMAYES SUPER FUND A/C> 93 THOMSON VALLEY ROAD VALDORA QLD 4561

Recorded Registration Details

MR ROBERT FREDERICK MCNAMARA + MRS ANDREA MAREE MCNAMARA <TRAMAYES SUPER FUND A/C>, 93 THOMSON VALLEY ROAD VALDORA QLD 4561

Security Details

We bought for you BETASHARES GLOBAL ENERGY COMPANIES ETF - CURRENCY HEDGED BETASHARES GLOBAL ENERGY CO ETF
Market Code: FUEL ISIN Code: AU00000FUEL4

Trade Date 17-Mar-2021
Settlement Date 19-Mar-2021
Trade Confirmation No. 8796976

Client Account No. 587189

Adviser Tim Weber

Broker Sponsored PID: 01543

1 15. 070 10

Complete Order

Quantity	Price	Amount
6793	4.3800	\$29,753.34
Brokerage(0.750%) GST		\$223.15 \$22.32
Amount now due and pay	able	\$29,998.81

It is important that you keep this portion for your records and in particular for taxation purposes

	Recorded Holding Instructions Units
Unless we hear from you before the settlement day we will be debiting your NAB account number ****5244 branch number 08*-**0 with the amount due on the settlement day.	SPONSORED BY US IN CHESS HIN: ******121 6,793
	Please see over for an explanation

1		
1		

85000 - Income Tax Payable/Refundable

2021 Financial Year

Preparer Louise Bar	low Reviewer Sam Greco	Status	Ready for Revie	ew .
Account Code	Description	CY Balance	LY Balance	Change
85000	Income Tax Payable/Refundable	\$3,075.30	(\$9,606.00)	(132.01)%
	TOTAL	CY Balance	LY Balance	
		\$3,075.30	(\$9,606.00)	

Supporting Documents

- O Statement of Taxable Income (Report)
- O Non Deductible Expense Reconciliation Report
- Exempt Pension Reconciliation Report
- Tax Reconciliation Report Report
- o ATO Income Tax Account.pdf
- o ATO Integrated Client Account.pdf
- o ATO PAYG Instalments report 2021.pdf

Standard Checklist

Attach Actuarial Certificate (if applicable)
Attach any other Tax reconciliations
☐ Attach copy of Exempt Pension Reconciliation (if applicable)
☐ Attach copy of Non Deductible Expense Reconciliation (if applicable
☐ Attach copy of Statement of Taxable Income
Attach copy of Tax Reconciliation Report
Confirm Transactions in ATO Portal

Exempt Current Pension Income Reconciliation

	Date	Account Code	Account Description		Taxable Amount	Actuary/Pool %	Exempt Amount
_abel A							
Final calculations 01 July 2020 - 3	30 June 2021		Net Capital Gains		20,046.77	70.55 %	14,142.46
Segment - 01 July 2020 to 01 Octo	ober 2020						
_abel C							
	31/07/2020	25000/NAB383216485	NAB Cash Manager Acc:39-32	1-6485	5.67		
	31/08/2020	25000/NAB383216485	NAB Cash Manager Acc:39-32	1-6485	5.70		
	30/09/2020	25000/NAB383216485	NAB Cash Manager Acc:39-32	1-6485	5.64		
				Total	17.01	70.550 %	12.01
_abel J							
	03/07/2020	23900/MQG.AX	Macquarie Group Limited		339.12		
				Total	339.12	70.550 %	239.25
_abel K							
	03/07/2020	23900/MQG.AX	Macquarie Group Limited		226.08		
	17/09/2020	23900/RIO.AX	RIO Tinto Limited		1,110.49		
	22/09/2020	23900/BHP.AX	BHP Group Limited		950.75		
				Total	2,287.32	70.550 %	1,613.71
_abel L							
	03/07/2020	23900/MQG.AX	Macquarie Group Limited		96.89		
	17/09/2020	23900/RIO.AX	RIO Tinto Limited		475.92		
	22/09/2020	23900/BHP.AX	BHP Group Limited		407.46		
				Total	980.27	70.550 %	691.59
						Total Segment ECPI*	2,556.56

Exempt Current Pension Income Reconciliation

	Date	Account Code	Account Description	Taxable Amount	Actuary/Pool %	Exempt Amount
Segment - 03 October 2020 to	o 30 June 2021					
Label C						
	30/10/2020	25000/NAB383216485	NAB Cash Manager Acc:39-321-6485	5.75		
	20/11/2020	25000/NAB383216485	NAB Cash Manager Acc:39-321-6485	4.01		
			Total	9.76	70.550 %	6.89
Label D1						
	30/06/2021	23800/GMG.AX2	Goodman Group	103.56		
	30/06/2021	23800/FUEL.AX	Betashares Global Energy Companies Etf -	1,633.93		
			Total	1,737.49	70.550 %	1,225.80
Label J						
	15/01/2021	23900/MQG.AX	Macquarie Group Limited	254.34		
			Total	254.34	70.550 %	179.44
Label K						
	15/01/2021	23900/MQG.AX	Macquarie Group Limited	169.56		
	23/03/2021	23900/BHP.AX	BHP Group Limited	2,600.40		
	24/03/2021	23900/WPL.AX	Woodside Petroleum Ltd	152.96		
			Total	2,922.92	70.550 %	2,062.13
Label L						
	15/01/2021	23900/MQG.AX	Macquarie Group Limited	72.67		
	23/03/2021	23900/BHP.AX	BHP Group Limited	1,114.46		
	24/03/2021	23900/WPL.AX	Woodside Petroleum Ltd	65.55		
			Total	1,252.68	70.550 %	883.77
					Total Segment ECPI*	4,358.03

Exempt Current Pension Income Reconciliation

Exempt Amount	Actuary/Pool %	Taxable Amount	Account Description	Account Code	Date
4.05	nnual Return Rounding	SMSF			
21.053.00	Total ECPI				

^{*} Total Segment ECPI does not include ECPI amounts from Label A. The total ECPI from Label A is shown separately at the start of the report.

Pension Non Deductible Expense Report

	Date	Account Code	Account Description	Amount	Expense %	Deductible	Non Deductible
Segment - 03 October 2020 to 30 J	June 2021						
Label H							
	09/06/2021	30700	Auditor's Remuneration	330.00			
			Total	330.00	57.633 %	139.81	190.19
Label J							
	13/12/2020	31500	Bank Charges	33.00			
	05/03/2021	30100	Accountancy Fees	1,925.00			
			Total	1,958.00	57.633 %	829.54	1,128.46
	09/06/2021	30400	ATO Supervisory Levy	259.00			
			Total	259.00	0.000 %	259.00	0.00
					Label Total	1,088.54	1,128.46
Label L							
	09/06/2021	85000	Income Tax Payable/Refundable	9,606.00			
			Total	9,606.00	0.000 %	0.00	9,606.00
				Total Se	gment Expenses	1,228.35	10,924.65

Pension Non Deductible Expense Report

Date	Account Code	Account Description	Amount	Expense %	Deductible	Non Deductible
				Total Expenses *	1,228.35	10,924.65

^{*} General expense percentage - 57.633 %

^{*} Investment expense percentage - 70.543 %

Statement of Taxable Income

For the year ended 30 June 2021

	2021
Benefits accrued as a result of operations	(54,283.56)
Less	
Increase in MV of investments	41,024.95
Exempt current pension income	21,053.00
Realised Accounting Capital Gains	20,022.04
Accounting Trust Distributions	1,160.69
Non Taxable Contributions	1,447.28
	84,707.96
Add	
SMSF non deductible expenses	1,318.00
Pension Payments	126,460.12
Franking Credits	2,232.95
Foreign Credits	90.49
Net Capital Gains	20,047.00
Distributed Foreign income	1,647.00
	151,795.56
SMSF Annual Return Rounding	(2.04)
Taxable Income or Loss	12,802.00
Income Tax on Taxable Income or Loss	1,920.30
Less	
Franking Credits	2,232.95
Foreign Credits	26.65
CURRENT TAX OR REFUND	(339.30)
Supervisory Levy	259.00
Income Tax Instalments Paid	(2,736.00)
AMOUNT DUE OR REFUNDABLE	(2,816.30)

^{*} Distribution tax components review process has not been completed for the financial year.

Tax Reconciliation Report

Tax Return Label	Date	Account Code	Account Name	Amoun
A - Net capital gain				
				20,046.7
Sub-Total				20,046.7
gnore Cents				0.7
Total				20,046.0
C - Income - Gross interest				
	31/07/2020	25000/NAB383216485	NAB Cash Manager Acc:39-321-6485	5.6
	31/08/2020	25000/NAB383216485	NAB Cash Manager Acc:39-321-6485	5.7
	30/09/2020	25000/NAB383216485	NAB Cash Manager Acc:39-321-6485	5.6
	30/10/2020	25000/NAB383216485	NAB Cash Manager Acc:39-321-6485	5.7
	20/11/2020	25000/NAB383216485	NAB Cash Manager Acc:39-321-6485	4.0
Sub-Total				26.7
gnore Cents				0.7
Fotal				26.0
O1 - Income - Gross foreign income				
	30/06/2021	23800/FUEL.AX	Betashares Global Energy Companies Etf - Currency Hedged	1,633.9
	30/06/2021	23800/GMG.AX2	Goodman Group	103.5
Sub-Total				1,737.4
gnore Cents				0.4
Total				1,737.0
) - Income - Net foreign income				
	30/06/2021	23800/FUEL.AX	Betashares Global Energy Companies Etf - Currency Hedged	1,633.9
	30/06/2021	23800/GMG.AX2	Goodman Group	103.5
Sub-Total				1,737.4
gnore Cents				0.4
Total				1,737.0
- Unfranked dividend amount				
	03/07/2020	23900/MQG.AX	Macquarie Group Limited	339.1
	15/01/2021	23900/MQG.AX	Macquarie Group Limited	254.3
Sub-Total				593.4
gnore Cents				0.4
Fotal				593.0
C - Franked dividend amount				
	03/07/2020	23900/MQG.AX	Macquarie Group Limited	226.0
	17/09/2020	23900/RIO.AX	RIO Tinto Limited	1,110.4
	22/09/2020	23900/BHP.AX	BHP Group Limited	950.7
	15/01/2021	23900/MQG.AX	Macquarie Group Limited	169.5
	23/03/2021	23900/BHP.AX	BHP Group Limited	2,600.4
	24/03/2021	23900/WPL.AX	Woodside Petroleum Ltd	152.9

Tax Reconciliation Report

Tax Return Label	Date	Account Code	Account Name	Amount \$
K - Franked dividend amount				
Sub-Total				5,210.24
Ignore Cents				0.24
Total				5,210.00
L - Income - Dividend franking cred	lit			
	03/07/2020	23900/MQG.AX	Macquarie Group Limited	96.89
	17/09/2020	23900/RIO.AX	RIO Tinto Limited	475.92
	22/09/2020	23900/BHP.AX	BHP Group Limited	407.46
	15/01/2021	23900/MQG.AX	Macquarie Group Limited	72.67
	23/03/2021	23900/BHP.AX	BHP Group Limited	1,114.46
	24/03/2021	23900/WPL.AX	Woodside Petroleum Ltd	65.55
Sub-Total				2,232.95
Ignore Cents				0.95
Total				2,232.00
R1 - Assessable employer contribu	tions			
	22/07/2020	24200/MCNROB00001A	(Contributions) Mcnamara, Robert Frederick - Accumulation (Accumu	1,258.78
	24/07/2020	24200/MCNROB00001A	(Contributions) Mcnamara, Robert Frederick - Accumulation (Accumu	178.02
	21/08/2020	24200/MCNROB00001A	(Contributions) Mcnamara, Robert Frederick - Accumulation (Accumu	1,258.78
	27/08/2020	24200/MCNROB00001A	(Contributions) Mcnamara, Robert Frederick - Accumulation (Accumu	204.34
	21/09/2020	24200/MCNROB00001A	(Contributions) Mcnamara, Robert Frederick - Accumulation (Accumu	1,788.79
	25/09/2020	24200/MCNROB00001A	(Contributions) Mcnamara, Robert Frederick - Accumulation (Accumu	113.78
	13/10/2020 27/10/2020	24200/MCNROB00001A 24200/MCNROB00001A	(Contributions) Mcnamara, Robert Frederick - Accumulation (Accumu (Contributions) Mcnamara, Robert	146.90 288.74
	27/10/2020	24200/MCNROB00001A	Frederick - Accumulation (Accumu	200.72
Sub-Total				5,238.13
Ignore Cents				0.13
Total				5,238.00
R - Assessable contributions (R1 p	lus R2 plus R3 less R	16)		
Assessable employer contributions	3			5,238.13
Sub-Total				5,238.13
Ignore Cents				0.13
Total				5,238.00
W - GROSS INCOME (Sum of labels	s A to U)			
Sub-Total				35,082.00 35,082.0 0
Ignore Cents				0.00
Total				35,082.00
Y - Income - Exempt current pension	on income			a. a=c
				21,053.00

Tax Reconciliation Report

Tax Return Label	Date	Account Code	Account Name	Amount \$
Y - Income - Exempt current pension incom	e			•
Sub-Total				21,053.00
Ignore Cents				0.00
Total				21,053.00
V - TOTAL ASSESSABLE INCOME (W less)	Y)			
				14,029.00
Sub-Total				14,029.00
Ignore Cents				0.00
Total				14,029.00
H1 - Expenses - SMSF auditor fee				
	9/06/2021	30700	Auditor's Remuneration	95.90
Sub-Total				95.90
Ignore Cents				0.90
Total				95.00
H2 - Expenses - SMSF auditor fee non dedu				
	9/06/2021	30700	Auditor's Remuneration	234.10
Sub-Total				234.10
Ignore Cents				0.10
Total				234.00
J1 - Expenses - Management and administra	ation expens	es		
1	3/12/2020	31500	Bank Charges	9.59
	05/03/2021	30100	Accountancy Fees	559.40
0	9/06/2021	30400	ATO Supervisory Levy	259.00
Sub-Total				827.99
Ignore Cents				0.99
Total				827.00
J2 - Expenses - Management and administra	ation expens	es non deductible		
1	3/12/2020	31500	Bank Charges	23.41
0	05/03/2021	30100	Accountancy Fees	1,365.60
Sub-Total				1,389.01
Ignore Cents				0.01
Total				1,389.00
L2 - Expenses - Other amounts (Non-deduc	tible)			
0	9/06/2021	85000	Income Tax Payable/Refundable	9,606.00
Sub-Total				9,606.00
Ignore Cents				0.00
Total				9,606.00
N - TOTAL DEDUCTIONS				
				922.00

Tax Reconciliation Report

Tax Return Label	Date	Account Code	Account Name	Amount
				\$
N - TOTAL DEDUCTIONS				
Sub-Total				922.00
Ignore Cents				0.00
Total				922.00
Y - TOTAL NON DEDUCTIBLE EXPEN	SES			44 000 00
0.1.7.1				11,229.00
Sub-Total				11,229.00
Ignore Cents Total				0.00
				11,229.00
O - TAXABLE INCOME OR LOSS				12 107 00
Sub-Total				13,107.00 13,107.00
Ignore Cents				0.00
Total				13,107.00
				13,107.00
Z - TOTAL SMSF EXPENSES				12,151.00
Sub-Total				12,151.00
Ignore Cents				0.00
Total				12,151.00
A - Taxable income				,
A - Taxable income				13,107.00
Sub-Total				13,107.00
Ignore Cents				0.00
Total				13,107.00
T1 - Tax on taxable income				
				1,920.30
Sub-Total				1,920.30
Ignore Cents				0.00
Total				1,920.30
B - Gross Tax				
				1,920.30
Sub-Total				1,920.30
Ignore Cents				0.00
Total				1,920.30
C1 - Foreign income tax offset				
	30/06/2021	23800/FUEL.AX	Betashares Global Energy Companies Etf - Currency Hedged	90.49
			Adjustment	(63.84)
Sub-Total				26.65
Ignore Cents				0.00
Total				26.65

Tax Reconciliation Report

Tax Return Label	Date	Account Code	Account Name	Amoun
C - Non-refundable non-carry forv	ward tax offsets			
				26.6
Sub-Total				26.6
Ignore Cents				0.0
Total				26.6
Γ2 - SUBTOTAL				1,893.6
Sub-Total				1,893.6
Ignore Cents				0.0
Total				1,893.6
T3 - SUBTOTAL 2				1,893.6
Sub-Total				1,893.6
Ignore Cents				0.0
Total				1,893.6
E1 - Complying fund's franking cr	redits tax offset			·
	03/07/2020	23900/MQG.AX	Macquarie Group Limited	96.8
	17/09/2020	23900/RIO.AX	RIO Tinto Limited	475.9
	22/09/2020	23900/BHP.AX	BHP Group Limited	407.4
	15/01/2021	23900/MQG.AX	Macquarie Group Limited	72.6
	23/03/2021	23900/BHP.AX	BHP Group Limited	1,114.4
	24/03/2021	23900/WPL.AX	Woodside Petroleum Ltd	65.5
Sub-Total				2,232.9
Ignore Cents				0.0
Total				2,232.9
E - Refundable tax offsets				
				2,232.9
Sub-Total				2,232.9
Ignore Cents				0.0
Total				2,232.9
- Remainder of refundable tax of	fsets			
				339.3
Sub-Total				339.3
Ignore Cents				0.0
Total				339.3
K - PAYG instalments raised				
	28/10/2020	85000	Income Tax Payable/Refundable	912.0
	02/03/2021	85000	Income Tax Payable/Refundable	912.0
	23/04/2021	85000	Income Tax Payable/Refundable	912.0

Tax Reconciliation Report

Tax Return Label	Date	Account Code	Account Name	Amount
K - PAYG instalments raised				\$
Sub-Total				2,736.00
Ignore Cents				0.00
Total				2,736.00
L - Supervisory levy				
				259.00
Sub-Total				259.00
Ignore Cents				0.00
Total				259.00
S - AMOUNT DUE OR REFUNDABLE				
				(2,816.30)
Sub-Total				(2,816.30)
Ignore Cents				0.00
Total				(2,816.30)



Agent SAM GRECO & CO.

Client THE TRUSTEE FOR TRAMAYES

SUPERANNUATION FUND

ABN 37 800 832 082 **TFN** 885 604 600

Income tax 551

 Date generated
 04/11/2021

 Overdue
 \$0.00

 Not yet due
 \$0.00

 Balance
 \$0.00

Transactions

4 results found - from 01 July 2020 to 30 June 2021 sorted by processed date ordered oldest to newest

Processed date	Effective date	Description	Debit (DR)	Credit (CR)	Balance
8 Apr 2021	17 May 2021	Tax return Self Man Superfund - Income Tax for the period from 01 Jul 19 to 30 Jun 20	\$9,865.00		\$9,865.00 DR
1 Jun 2021	1 Jun 2021	General interest charge			\$9,865.00 DR
10 Jun 2021	9 Jun 2021	Payment received		\$9,865.00	\$0.00
10 Jun 2021	10 Jun 2021	General interest charge			\$0.00



Agent SAM GRECO & CO.

Client THE TRUSTEE FOR TRAMAYES

SUPERANNUATION FUND

ABN 37 800 832 082 **TFN** 885 604 600

Activity statement 001

 Date generated
 04/11/2021

 Overdue
 \$0.00

 Not yet due
 \$0.00

 Balance
 \$0.00

Transactions

8 results found - from 01 July 2020 to 30 June 2021 sorted by processed date ordered oldest to newest

Processed date	Effective date	Description	Debit (DR)	Credit (CR)	Balance
29 Jul 2020	28 Jul 2020	Payment received		\$1,077.00	\$1,077.00 CR
2 Aug 2020	28 Jul 2020	Original Activity Statement for the period ending 30 Jun 20 - PAYG Instalments	\$1,077.00		\$0.00
29 Oct 2020	28 Oct 2020	Payment received		\$912.00	\$912.00 CR
1 Nov 2020	28 Oct 2020	Original Activity Statement for the period ending 30 Sep 20 - PAYG Instalments	\$912.00		\$0.00
3 Mar 2021	2 Mar 2021	Payment received		\$912.00	\$912.00 CR
7 Mar 2021	2 Mar 2021	Original Activity Statement for the period ending 31 Dec 20 - PAYG Instalments	\$912.00		\$0.00
27 Apr 2021	23 Apr 2021	Payment received		\$912.00	\$912.00 CR
2 May 2021	28 Apr 2021	Original Activity Statement for the period ending 31 Mar 21 - PAYG Instalments	\$912.00		\$0.00



PAYG Instalments report 2021

 Tax Agent
 74856004

 Last Updated
 15/01/2022

TFN	Client Name	Quarter 1 (\$)	Quarter 2 (\$)	Quarter 3 (\$)	Quarter 4 (\$)	Total Instalment (\$)
885604600	THE TRUSTEE FOR TRAMAYES SUPERANNUATION FUND	912.00	912.00	912.00	Not Applicable	2,736.00

Total No of Clients: 1

86000 - PAYG Instalment Payable

2021 Financial Year

Preparer Louise B	arlow Reviewer Sam Greco	Statu	s N/A - Not Applio	cable
Account Code	Description	CY Balance	LY Balance	Change
86000	PAYG Instalment Payable		(\$1,077.00)	100%
	TOTAL	CY Balance	LY Balance	
			(\$1,077.00)	

Supporting Documents

No supporting documents

Standard Checklist

☐ Attach copy of PAYG Payment Summary

☐ Confirm Transactions in ATO Portal

88000 - Sundry Creditors

2021 Financial Year

ı	Preparer Louise Bar	·low	Reviewer Sam Greco	Status	s N/A - Not Applio	cable
	Account Code	Description		CY Balance	LY Balance	Change
	88000	Sundry Creditors				0%
			TOTAL	CY Balance	LY Balance	-
				Bulanoc		

Supporting Documents

O General Ledger Report

Standard Checklist

☐ Attach all source documentation and confirmations of Liability

General Ledger

As at 30 June 2021

Transaction Date	Description	Units	Debit	Credit	Balance \$
Sundry Creditor	rs (88000)				
Sundry Credit	ors (88000)				
20/11/2020	Withdrawal from fund		13,032.00		13,032.00 DR
02/03/2021	PAYG Instalment			912.00	12,120.00 DR
05/03/2021	Accountant Fee			1,925.00	10,195.00 DR
09/06/2021	Audit Fee			330.00	9,865.00 DR
09/06/2021	2020 Income Tax - Paid Privately			9,865.00	0.00 DR
			13,032.00	13,032.00	0.00 DR

Total Debits: 13,032.00

Total Credits: 13,032.00

A - Financial Statements

2021 Financial Year

Preparer Louise Barlow Reviewer Sam Greco Status Ready for Review

Supporting Documents

○ Signed 2021 financials - Tramayes Super Fund.pdf

Standard Checklist

- ☐ Attach copy of Financial Statements
- ☐ Attach copy of SMSF Annual Return



SAM GRECO & CO Level 1, Mitcham House 1355 Gympie Road, ASPLEY QLD 4032 PO Box 354, ASPLEY QLD 4034 Telephone (07) 3263 5200 Fax (07) 3263 4830 www.taxonline.com info@taxonline.com.au

18 January, 2022

The Trustees
Tramayes Superannuation Fund
93 Thomson Valley Road
VALDORA OLD 4561

Dear Robert

Re: Tramayes Superannuation Fund

Enclosed please find the 2021 Superannuation Forms listed below:

- 1. Financial Statements;
- 1. Trustee Declaration;
- 2. Minutes of Meetings;
- 3. Members Statements;
- 4. Income Tax Return;
- 5. Investment Strategy
- 6. Audit Representation Letter;
- 7. Audit Engagement Letter

Income Tax Returns

Please peruse the financial statements and income tax return and if the details are correct, sign where indicated and return to us for lodgement. A bound copy of the Financial Statements and Income Tax Return for the Super Fund will be available once the audit has been completed.

Superannuation funds are required to self-assess their liability to taxation. A notice of assessment will NOT issue from the Taxation Office, and it is the responsibility of the fund to ensure lodgement and any payment is made by the due date, which in your case is 16 May 2022. However, for the 2021 year, we have calculated that the Super Fund has an amount Refundable of \$2,816.30 after deducting the ATO supervisory levy.

Self-Managed Superannuation Fund Audit

Anyone who runs a Self-Managed Superannuation Fund (SMSF) must ensure that a registered SMSF auditor audits the fund annually. An SMSF auditor examines the validity and accuracy of an SMSF's financial records and makes sure the fund is compliant with superannuation rules. Upon receipt of your signed Financial Statements and Income Tax Return, we will forward your Self-Managed Superfund to a registered independent auditor. You will then be provided with a copy of the auditor's management letter, audit report and auditors invoice approximately 2 weeks after submission.



18 January,

Minutes

The Minutes of Meetings are contained within the Financial Statements. These minutes are prepared as standard drafts; however you should peruse them to ensure they correctly state the position in relation to the matters raised. They may be amended or added to if your circumstances require. If no alterations are required and you wish to accept the drafts as actual records, please sign the minutes where indicated and return them to our office.

Audit Engagement Letter and Trustee Representation Letter

We also enclose the Audit Engagement Letter and Trustee Representation Letter. The auditors contact details and registrations numbers are contained in these documents. Please peruse these documents and if satisfactory, sign where indicated and return to our office.

Investment Strategy

We have included a copy of your fund's investment strategy in the financial statements.

You should review your strategy regularly (at least annually) to ensure it continues to meet the current and future needs of your members depending on their personal circumstances. It needs to be tailored to your Fund's circumstances and set out why and how you have chosen to invest the Fund's assets to meet these goals.

Certain significant events should also prompt you to review your strategy, such as:

- a market correction (e.g. resulting from Covid-19)
- · when a member joins the fund or departs a fund
- when a member commences receiving a pension. This is to ensure the fund has sufficient liquid assets and cash flow to meet minimum pension payments prior to 30 June each year.

You should also document that you have undertaken this review and any decisions made arising from the review. For example, you could do this as part of the annual trustee meeting minutes. You should then provide these minutes or other evidence of a review to the super fund auditor. This will show that you've met the requirement to review regularly and, where necessary, revised your investment strategy.

Other Matters

We wish to advise that the **minimum pension** amount for 2021/2022. for each member will be as listed below with the required frequency of at least one annual payment.

Robert McNamara

\$12,450.00

2022 Concessional Contributions Cap - from 1 July 2021, the general concessional contribution cap is \$27,500.00 for all individuals, regardless of age.

2 Mil

2. lei De

Tramayes Superannuation Fund 2022

Disclaimer

Taxation is only one of the matters that must be considered when making a decision on a financial product and you should consider taking advice from the holder of an Australian Financial Services licence before making a decision on a financial product.

Please do not hesitate to contact us if you have any queries or if we can be of further assistance in other matters and thank you for continuing to choose this firm to be of service to you.

Regards

SAM GRECO

Encls

Tramayes Superannuation Fund Yearly Projected Pension Calculation Report

As at 01 July 2021

								***************************************	Control of the Contro	Processing the second s
			Pension Start/	Age (as at	Opening	Minimum	Maximum		Min Tax Free	Min Taxable
Member Name	Member Code	Pension Type	Conversion Date	01/07/2021)	Balance	Amount *	Amount	Amount Tax Free %	Payments	Payments
McNamara, Robert Frederick	MCNROB00006P	MCNROB00006P Account Based Pension	02/10/2020	62	622,493.56	12,450.00	N/A	38.57	4,801.97	7,648.03
				, constants	622,493.56	12,450.00		Produced medical management and experience of the produced medical management and the produced medical management and the produced medical med	4,801.97	7,648.03
				1 1	622,493.56	12,450.00			4,801.97	7,648.03

^{*} COVID-19 50% reduction has been applied to the minimum pension amount



Financial Statements & Reports for the year ended 30 June 2021



Sam Greco & Co

Level 1, 1355 Gympie Road, ASPLEY QLD 4032 PO Box 354, ASPLEY QLD 4034 ABN: 16230504491 Phone 07 3263 5200 Fax 07 3263 4830 Email: info@taxonline.com.au

Operating Statement

	Note	2021	2020
		\$	\$
Income			
Investment Income			
Trust Distributions	11	1,160.69	0.00
Dividends Received	10	5,803.70	0.00
Interest Received		26.77	2,573.05
Property Income	12	0.00	5,373.76
Investment Gains			
Changes in Market Values	13	61,046.99	16,110.58
Contribution Income			
Employer Contributions		5,238.13	19,607.94
Personal Non Concessional		1,447.28	0.00
Total Income		74,723.56	43,665.33
Expenses			
Accountancy Fees		1,925.00	1,925.00
ATO Supervisory Levy		259.00	259.00
Auditor's Remuneration		330.00	418.00
Bank Charges		33.00	0.00
Depreciation		0.00	1,907.15
Property Expenses - Council Rates		0.00	1,009.85
Property Expenses - Insurance Premium		0.00	636.72
Property Expenses - Water Rates		0.00	701.11
		2,547.00	6,856.83
Member Payments			
Pensions Paid		126,460.12	0.00
Total Expenses		129,007.12	6,856.83
Benefits accrued as a result of operations before income tax		(54,283.56)	36,808.50
Income Tax Expense	14	(339.30)	13,434.00
Benefits accrued as a result of operations		(53,944.26)	23,374.50



Statement of Financial Position

As at 30 June 2021

	Note	2021	2020
		\$	\$
Assets			
Investments			
Other Assets	2	413,557.67	397,559.70
Shares in Listed Companies (Australian)	3	136,866.93	158,963.36
Stapled Securities	4	36,539.42	0.00
Units in Listed Unit Trusts (Australian)	5	31,247.80	0.00
Total Investments		618,211.82	556,523.06
Other Assets			
NAB Cash Manager Acc:39-321-6485		0.00	132,876.87
Sundry Debtors		4.88	0.00
Distributions Receivable		1,160.69	0.00
NAB Business Account **5244		2,319.98	0.00
Income Tax Refundable	8	3,075.30	0.00
Total Other Assets		6,560.85	132,876.87
Total Assets		624,772.67	689,399.93
Less:			
Liabilities			
Income Tax Payable		0.00	9,606.00
PAYG Instalment Payable		0.00	1,077.00
Total Liabilities		0.00	10,683.00
Net assets available to pay benefits		624,772.67	678,716.93
Represented by:			
Liability for accrued benefits allocated to members' accounts	7, 8		٠
	vv.	0.070.44	070 740 00
McNamara, Robert Frederick - Accumulation		2,279.11	678,716.93
McNamara, Robert Frederick - Pension (Account Based Pension 2)		622,493.56	0.00
Total Liability for accrued benefits allocated to members' accounts		624,772.67	678,716.93

2. V.

Notes to the Financial Statements

For the year ended 30 June 2021

Note 1: Summary of Significant Accounting Policies

The trustees have prepared the financial statements on the basis that the superannuation fund is a non-reporting entity because there are no users dependent on general purpose financial statements. The financial statements are therefore special purpose financial statements that have been prepared in order to meet the requirements of the Superannuation Industry (Supervision) Act 1993 and accompanying Regulations, the trust deed of the fund and the needs of members.

The financial statements have also been prepared on a cash basis and are based on historical costs, except for investments, which have been measured at market values.

The following significant accounting policies, which are consistent with the policies applied in the previous period unless otherwise stated, have been adopted in the preparation of the financial statements.

The financial statements were authorised for issue by the Trustee(s).

a. Measurement of Investments

The fund initially recognises:

- (i) an investment when it controls the future economic benefits expected to flow from the asset. For financial assets, the trade date is considered to be the date on which control of the future economic benefits attributable to the asset passes to the fund; and
- (ii) a financial liability on the date it becomes a party to the contractual provisions of the instrument.

Investments of the fund have been measured at their market values, which refers to the amount that a willing buyer could reasonably be expected to pay to acquire the asset from a willing seller if the following assumptions were made:

- that the buyer and the seller deal with each other at arm's length in relation to the sale;
- that the sale occurred after proper marketing of the asset; and
- that the buyer and the seller acted knowledgeably and prudentially in relation to the sale.

Market values have been determined as follows:

- (i) shares and other securities listed on the Australian Securities Exchange by reference to the relevant market quotations at the end of the reporting period;
- (ii) units in managed funds by reference to the unit redemption price at the end of the reporting period;
- (iii) fixed-interest securities by reference to the redemption price at the end of the reporting period;
- (iv) unlisted investments are stated at trustees' assessment based on estimated market value at balance date or where necessary, an external valuer's opinion; and
- (v) investment properties at the trustees' assessment of the market value or where necessary a qualified independent valuer's opinion at the end of reporting period.

Financial liabilities, such as trade creditors and other payables, are measured at the gross value of the outstanding balance at the end of the reporting period. The trustees have determined that the gross values of the fund's financial liabilities are equivalent to their market values. Any remeasurement changes in the gross values of non-current financial liabilities (including liabilities for members' accrued benefits) are recognised in the operating statement in the periods in which they occur.

b. Cash and Cash Equivalents

Cash and cash equivalents include cash on hand and at call, deposits with banks and short-term, highly liquid investments that are readily convertible to cash and subject to an insignificant risk of change in value.

c. Revenue

Revenue is recognised at the fair value of the consideration received or receivable.

Interest revenue

Interest revenue is recognised in respect of fixed-interest securities, and cash and cash equivalent balances. Interest revenue is recognised upon receipt.

Refer to compilation report

Notes to the Financial Statements

For the year ended 30 June 2021

Dividend revenue

Dividend revenue is recognised when the dividend has been paid or, in the case of dividend reinvestment schemes, when the dividend is credited to the benefit of the fund.

Rental revenue

Rental revenue arising from operating leases on investment properties is recognised upon receipt.

Distribution revenue

Distributions from unit trusts and managed funds are recognised as at the date the unit value is quoted ex-distribution and if not received at the end of the reporting period, are reflected in the statement of financial position as a receivable at market value.

Remeasurement changes in market values

Remeasurement changes in the market values of assets are recognised as income and are determined as the difference between the market value at year-end or consideration received (if sold during the year) and the market value as at the prior year-end or cost (if the investment was acquired during the period).

d. Liability for Accrued Benefits

The liability for accrued benefits represents the fund's present obligation to pay benefits to members and beneficiaries and has been calculated as the difference between the carrying amount of the assets and the carrying amount of the other payables and income tax liabilities as at the end of the reporting period.

e. Critical Accounting Estimates and Judgements

The preparation of financial statements requires the trustees to make judgements, estimates and assumptions that affect the application of accounting policies and the reported amounts of assets and liabilities, income and expenses. Actual results may differ from these estimates.

Estimates and underlying assumptions are reviewed on an ongoing basis. Revisions to accounting estimates are recognised in the period in which the estimate is revised and in any future period affected.

Note 2: Other Assets		
	2021 \$	2020 \$
GOLD BULLION	413,557.67	397,559.70
	413,557.67	397,559.70
Note 3: Shares in Listed Companies (Australian)		
Note 3. Shares in Listed Companies (Australian)	2021 \$	2020 \$
BHP Group Limited	32,687.61	45,133.20
Iluka Resources Limited	0.00	18,437.86
Macquarie Group Limited	81,969.32	37,240.40
Woodside Petroleum Ltd	22,210.00	58,151.90
	136,866.93	158,963.36
		٠.

Notes to the Financial Statements

For the year ended 30 June 2021

2021	2020 \$
30,539.42	0.00
36,539.42	0.00
2021 \$	2020 \$
31,247.80	0.00
31,247.80	0.00
2021	2020
\$	\$
678,716.93	655,342.43
(53,944.26)	23,374.50
0.00	0.00
624,772.67	678,716.93
	\$ 36,539.42 2021 \$ 31,247.80 2021 \$ 678,716.93 (53,944.26) 0.00

Note 8: Vested Benefits

Vested benefits are benefits which are not conditional upon continued membership of the fund (or any factor other than resignation from the plan) and include benefits which members were entitled to receive had they terminated their fund membership as at the end of the reporting period.

	2021 \$_	2020 \$
Vested Benefits	624,772.67	678,716.93

Note 9: Guaranteed Benefits

No guarantees have been made in respect of any part of the liability for accrued benefits.

Note 10: Dividends

9 Vi

Notes to the Financial Statements

For the year ended 30 June 2021

	\$	\$
BHP Group Limited	3,551.15	0.00
Macquarie Group Limited	989.10	0.00
RIO Tinto Limited	1,110.49	0.00
Woodside Petroleum Ltd	152.96	0.00
	5,803.70	0.00
ote 11: Trust Distributions	2021	2020
	\$	\$
Betashares Global Energy Companies Etf - Currency Hedged	901.79	0.00
Goodman Group	258.90	0.00
	1,160.69	0.00
lote 12: Rental Income	2021	2020
	\$	\$
114 Yandina Coolum Rd, Coolum Beach	0.00	<u>5,373.76</u> 5,373.76
ote 13: Changes in Market ValuesUnrealised Movements in Mark	2021	2020
Other Assets	\$	\$
GOLD BULLION	15,997.97	(11,340.30)
	15,997.97	(11,340.30)
Other Revaluations Other Revaluations	0.00	(12,942.84)
	0.00	(12,942.84)
Plant and Equipment (at written down value) - Unitised Air Conditioning - 114 Coolum Yandina Road	0.00	1,946.58
Blinds - 114 Coolum Yandina Road	0.00	704.62
Carpet - 114 Coolum Yandina Road	0.00	1,164.38
Ceiling Fans - 114 Coolum Yandina Road	0.00	1,140.14
Chlorinator - 114 Coolum Yandina Road	0.00	681.93
Cooktop - 114 Coolum Yandina Road	0.00	587.18
Refer to compila	tion report	q. Vija

Notes to the Financial Statements

For the year ended 30 June 2021

•		
Curtains - 114 Coolum Yandina Road	0.00	822.06
Dishwasher - 114 Coolum Yandina Road	0.00	671.07
Extractor Fan - 114 Coolum Yandina Road	0.00	996.71
Fans	0.00	176.01
Garden Shed - 114 Coolum Yandina Road	0.00	812.50
Hot Water Service - 114 Coolum Yandina Road	0.00	996.71
Oven - 114 Coolum Yandina Road	0.00	996.71
Pool Pump/Filtration/Cleaning - 114 Coolum Yandina Road	0.00	1,501.06
Security Gate Control - 114 Coolum Yandina Road	0.00	1,094.95
	0.00	14,292.61
Pool Estate Proportios / Australian - Posidential		
Real Estate Properties (Australian - Residential) 114 Yandina Coolum Rd, Coolum Beach	0.00	(96,787.39)
Building Cost - 114 Coolum Yandina Road	0.00	10,757.38
	0.00	(86,030.01)
Shares in Listed Companies (Australian) BHP Group Limited	6,173.54	5,167.10
Iluka Resources Limited	1,463.53	(1,463.53)
Macquarie Group Limited	14,841.90	7,347.71
Woodside Petroleum Ltd	(5,225.93)	8,160.94
	17,253.04	19,212.22
Stapled Securities Goodman Group	6,524.95	0.00
	6,524.95	0.00
Units in Listed Unit Trusts (Australian) Betashares Global Energy Companies Etf - Currency Hedged	1,248.99	0.00
	1,248.99	0.00
Fotal Unrealised Movement	41,024.95	(76,808.32)

Realised Movements in Market Value

2021 \$ 2020 \$

q. Mic

Notes to the Financial Statements

For the year ended 30 June 2021

Plant and Equipment (at written down value) - Unitised		
Air Conditioning - 114 Coolum Yandina Road	0.00	(1,889.28)
Blinds - 114 Coolum Yandina Road	0.00	(623.39)
Carpet - 114 Coolum Yandina Road	0.00	(1,035.00)
Ceiling Fans - 114 Coolum Yandina Road	0.00	(1,074.22
Chlorinator - 114 Coolum Yandina Road	0.00	(491.69
Cooktop - 114 Coolum Yandina Road	0.00	(519.49
Curtains - 114 Coolum Yandina Road	0.00	(727.29
Dishwasher - 114 Coolum Yandina Road	0.00	(593.71
Extractor Fan - 114 Coolum Yandina Road	0.00	(874.74
Fans	0.00	(67.05
Garden Shed - 114 Coolum Yandina Road	0.00	(782.93
Hot Water Service - 114 Coolum Yandina Road	0.00	(874.74
Oven - 114 Coolum Yandina Road	0.00	(874.74
Pool Pump/Filtration/Cleaning - 114 Coolum Yandina Road	0.00	(1,451.85
Security Gate Control - 114 Coolum Yandina Road	0.00	(1,062.72
	0.00	(12,942.84
Real Estate Properties (Australian - Residential) 114 Yandina Coolum Rd, Coolum Beach	0.00	96,787.3
Building Cost - 114 Coolum Yandina Road	0.00	(10,200.00
	0.00	86,587.3
Shares in Listed Companies (Australian) BHP Group Limited	11,410.48	0.0
Betashares Geared Australian Equity Fund (hedge Fund)	0.00	6,331.5
Iluka Resources Limited	1,127.41	0.0
RIO Tinto Limited	3,737.17	0.0
Woodside Petroleum Ltd	3,746.98	0.0
	20,022.04	6,331.5
otal Realised Movement	20,022.04	79,976.0
otal Market Movement	61,046.99	3,167.7
		·

92. 1.2.

Notes to the Financial Statements

For the year ended 30 June 2021

e 14: Income Tax Expense	2021	2020
The components of tax expense comprise	\$	
Current Tax	(339.30)	13,434.0
Income Tax Expense	(339.30)	13,434.0
The prima facie tax on benefits accrued before income tax is reconciled to	the income tax as follow	vs:
Prima facie tax payable on benefits accrued before income tax at 15%	(8,142.53)	5,521.2
Less: Tax effect of:		
Non Taxable Contributions	217.09	0.0
Increase in MV of Investments	6,153.74	0.00
Exempt Pension Income	3,157.95	0.00
Realised Accounting Capital Gains	3,003.31	11,996.4
Accounting Trust Distributions	174.10	0.0
Tax Adjustment – Investment Expenses (I1)	0.00	0.0
Other Non Taxable Income	0.00	1,941.4
Add: Tax effect of:		
Decrease in MV of Investments	0.00	11,521.2
Pension non deductible expenses	197.70	0.0
Pension Payments	18,969.02	0.00
Franking Credits	334.94	0.00
Foreign Credits	13.57	0.0
Net Capital Gains	3,007.05	10,329.6
Distributed Foreign Income	247.05	0.0
Rounding	(0.31)	(0.29
Income Tax on Taxable Income or Loss	1,920.30	13,434.0
Less credits:		
Franking Credits	2,232.95	0.0

2.11/2

Notes to the Financial Statements

For the year ended 30 June 2021

Foreign Credits	26.65	0.00
Current Tax or Refund	(339.30)	13,434.00

a.v.a.

Framayes Superannuation Fund

Investment Performance

4s at 30 June 2021

Investment	ent	Opening Value	Purchases / Additions	Sales / Reductions	Closing Value	Realised Market Gain	Unrealised Market Gain	Net Income	Income and Market Gain	Return %
	ounts									
	NAB Business Account **5244	0.00	0.00	00.00	2,319.98	0.00	0.00	0.00	0.00	% 00.0
	NAB Cash Manager Acc:39- 321-6485	132,876.87	0.00	0.00	0.00	0.00	0.00	26.77	26.77	0.02 %
		132,876.87	0.00	0.00	2,319.98	0.00	0.00	26.77	26.77	0.02 %
Other Assets	sets									
3LD01	GOLD BULLION	397,559.70	00.00	0.00	413,557.67	00.00	15,997.97	0.00	15,997.97	4.02 %
	repairment of the contract of	397,559.70	000	00'0	413,557.67	00'0	15,997.97	0.00	15,997.97	4.02 %
Shares in	Shares in Listed Companies (Australian)	an)								
3HP AX	BHP Group Limited	45,133.20	30,038.39	48,657.52	32,687.61	11,410.48	6,173.54	5,073.07	22,657.09	85.45 %
I U AX	Iluka Resources Limited	18,437.86	0.00	19,901.39	0.00	1,127.41	1,463.53	0.00	2,590.94	(177.03) %
MOG.AX	Macquarie Group Limited	37,240.40	29,887.02	00.0	81,969.32	0.00	14,841.90	1,158.66	16,000.56	23.84 %
RIO.AX	RIO Tinto Limited	0.00	54,773.96	54,773.96	0.00	3,737.17	00.00	1,586.41	5,323.58	0.00%
WPL.AX	Woodside Petroleum Ltd	58,151.90	19,274.99	49,990.96	22,210.00	3,746.98	(5,225.93)	218.51	(1,260.44)	(4.59) %
	THE PARTY OF THE P	158,963.36	133,974.36	173,323.83	136,866.93	20,022.04	17,253.04	8,036.65	45,311.73	37.88 %
Stapled S	Stapled Securities									
GMG.AX	Goodman Group	0.00	30,014.47	0.00	36,539.42	0.00	6,524.95	258.90	6,783.85	22.60 %
	And the second s	0.00	30,014.47	0.00	36,539.42	00.00	6,524.95	258.90	6,783.85	22.60 %
Units in L	Units in Listed Unit Trusts (Australian)	(
FUEL.AX	Betashares Global Energy Companies Eff - Currency Hedged	0.00	29,998.81	0.00	31,247.80	0.00	1,248.99	901.79	2,150.78	7.17 %
	AND THE PROPERTY OF THE PROPER	0.00	29,998.81	00.0	31,247.80	00°00	1,248.99	901.79	2,150.78	7.17 %
		689,399.93	193,987.64	173,323.83	620,531.80	20,022.04	41,024.95	9,224.11	70,271.10	% 06.6

in by a

Tramayes Superannuation Fund

Investment Summary Report

As at 30 June 2021

Investment	ıt	Units	Market Price ¹	Market Value	Average Cost	Accounting Cost	Unrealised Gain/(Loss)	Gain/ (Loss)%	Portfolio Weight%
Cash/Ban	Cash/Bank Accounts NAB Business Account **5244.		2,319.980000	2,319.98	2,319.98	2,319.98			0.37 %
			MATERIAL GALLERY CONTRACTOR	2,319.98	Measurement (IIII) International Internati	2,319.98	contribution of the second part of control of the second o	0.00 %	0.37 %
Other Assets GLD01 G	ets GOLD BULLION	5.00	82,711.533420	413,557.67	81,780.00	408,900.00	4,657.67	1.14 %	% 59.99
			angunan sa	413,557.67	A THE STREET OF THE STREET, ST	408,900.00	4,657.67	1.14 %	% 59.99
Plant and TRAM0001_ EXHAUSTF NS	Plant and Equipment (at written down value) - Unitised TRAM0001_ Exhaust Fans/Heater/Light - EXHAUSTFA 114 Coolum Yandina Road NS	ue) - Unitised 1.00	*0000000	0.00	250.00	250.00	(250.00)	(100.00) %	% 00:0
				0.00	The second continues of the se	250.00	(250.00)	(100.00) %	% 00.0
Shares in	Shares in Listed Companies (Australian)								ē
BHP.AX	BHP Group Limited	673.00	48.570000	32,687.61	31.72	21,346.97	11,340.64	53.13 %	5.27 %
MQG.AX	Macquarie Group Limited	524.00	156.430000	81,969.32	114.08	59,779.71	22,189.61	37.12 %	13.21 %
WPL.AX	Woodside Petroleum Ltd	1,000.00	22.210000	22,210.00	19.27	19,274.99	2,935.01	15.23 %	3.58 %
			maniferer and databasis	136,866.93	And the second state of th	100,401.67	36,465.26	36.32 %	22.06 %
Stapled Securities GMG.AX Goodmar	e curities Goodman Group	1,726.00	21.170000	36,539.42	17.39	30,014.47	6,524.95	21.74 %	2.89 %
			NAME OF THE PARTY	36,539.42	A CONTRACTOR OF THE CONTRACTOR	30,014.47	6,524.95	21.74 %	2.89 %
Units in Li FUEL.AX	Units in Listed Unit Trusts (Australian) FUEL.AX Betashares Global Energy Companies Eff - Currency Hedged	6,793.00	4.600000	31,247.80	4.42	29,998.81	1,248.99	4.16 %	5.04 %
			The construction of	31,247.80		29,998.81	1,248.99	4.16 %	5.04 %
				620,531.80		571,884.93	48,646.87	8.51 %	100.00 %

¹Market Prices as at Reporting Date. Note: Where prices unavailable, system will use last known price

Investment

Market Price

Market Price Date

^{*} Investments using last known price

Tramayes Superannuation Fund

Realised Capital Gains Report

	Ear The Berind Of July 2020 - 30 June 2021	00 - 00 Inn	a 2021									
	10d 01 ddiy 20g	100 00 - 01	Accounting Treatment	+					Tax Treatment	nt nt		
Purchase Contract Date	Disposal Contract Date	Units	Cost	Proceeds	Accounting Profit/(Loss)	Adjusted Cost Base	Reduced Cost Base	Indexed Cost Base	Indexed	Discounted Gains (Gross)	Other Gains	Capital Loss
Shares in List	Shares in Listed Companies (Australian)	Australian)										
BHP.AX - E	BHP.AX - BHP Group Limited											
04/12/2020	17/03/2021	723.00	30,038.39	33,152.03	3,113.64	30,038.39	30,038.39	00.00	0.00	0.00	3,113.64	0.00
08/04/2020	17/03/2021	587.00	18,619.13	26,915.97	8,296.84	18,619.13	18,619.13	0.00	0.00	0.00	8,296.84	0.00
	And the second s	1,310.00	48,657.52	60,068.00	11,410.48	48,657.52	48,657.52	O.00	00.00	0.00	11,410.48	00.0
ILU.AX - Ilu	ILU.AX - Iluka Resources Limited	ited										
11/06/2020	08/09/2020	2,159.00	19,901.39	21,028.80	1,127.41	19,901.39	19,901.39	0.00	0.00	0.00	1,127.41	0.00
	The state of the s	2,159.00	19,901.39	21,028.80	1,127.41	19,901.39	19,901.39	0.00	0.00	0.00	1,127.41	00.0
RIO.AX - R	RIO.AX - RIO Tinto Limited											
17/09/2020	04/12/2020	11.00	1,105.61	1,228.29	122.68	1,105.61	1,105.61	00.00	0.00	0.00	122.68	00.00
05/08/2020	04/12/2020	513.00	53,668.35	57,282.84	3,614.49	53,668.35	53,668.35	0.00	0.00	0.00	3,614.49	0.00
	AND THE REAL PROPERTY AND ADDRESS OF THE PROPERTY ADDRESS	524.00	54,773.96	58,511.13	3,737.17	54,773.96	54,773.96	0.00	00.00	0.00	3,737.17	0.00
WPL.AX - \	WPL.AX - Woodside Petroleum Ltd	m Ltd										
27/03/2020	05/08/2020	2,686.00	49,990.96	53,737.94	3,746.98	49,990.96	49,990.96	0.00	0.00	0.00	3,746.98	0.00
	And the second s	2,686.00	49,990.96	53,737.94	3,746.98	49,990.96	49,990.96	0.00	00'0	00.0	3,746.98	0.00
	And provided the provided provided the provided the provided to the provided the pr	6,679.00	173,323.83	193,345.87	20,022.04	173,323.83	173,323.83	00.00	0.00	0.00	20,022.04	00.00
Stapled Securities	rities											
Goodman Group	Group											
		0.00	0.00	0.00	0.00	0.00	0.00	00:00	0.00	37.09	0.00	0.00
		0.00	0.00	0.00	0.00	0.00	0.00	0.00	0.00	37.09	0.00	0.00
		0.00	0.00	0.00	0.00	0.00	0.00	0.00	0.00	37.09	0.00	0.00
Commence of the second	Annalasi III III III III III III III III III I	Printed to the state of the sta	And the control of th	- A CLEAN OF THE LEGISLATION AND ADMINISTRATION OF THE PARTY OF THE PA	HELT IN THE STATE OF THE STATE	CITED (STAND) AND THE CONTRACT OF THE CONTRACT	and the second s	and the state of t	Annual Control of the		The state of the s	Service of the service of

d'is

Framayes Superannuation Fund Investment Income Report

As at 30 June 2021

Sank Accounts Sank Accounts Sank Accounts Sank Accounts Sank Accounts Sank Accounts Sank Cash Manager Acc. 38-321- Sank Cash Macquaric Group Limited Sank Cash Canagaric Group Limited Sank Cash Cash Canagaric Group Limited Sank Cash Cash Cash Cash Cash Cash Cash Cash	Investment	±	Total Income	Franked	Unfranked	Interest/ Other	Franking Credits	Foreign Income	Ass Foreign Credits *1	Assessable Income (Excl. Capital Gains) * 2	TFN Dedu Credits		Distributed Capital / Gains	Non- Assessable Payments
26.77 26.77 0.00 0.00 26.77 0.00 26.77 26.77 0.00 0.00 26.77 0.00 3,551.15 3,551.15 26.77 0.00 0.00 0.00 26.77 0.00 989.10 395.64 593.46 1,521.92 2,531.92 2,531.07 0.00 0.00 1,110.49 0.00 475.92 2,232.93 2,232.93 0.00 0.00 0.00 5,803.70 5,210.24 593.46 2,232.95 2,232.95 0.00 103.56 0.00 0.00 0.00 0.00 0.00 76.76 2.223.93 0.00 0.00 0.00 0.00 76.76 2.233.93 0.00 0.	Bank Acc	ounts											12	
3,551.15 3,551.15 0.00 1,521.92 0.00		NAB Cash Manager Acc:39-321- 6485	26.77			26.77	0.00	0.00	0.00	26.77			0.00	0.00
3,551.15 0,00 1,521.92 0,00 1,158.66 0,00		well-included and the second control of the	26.77	A CONTRACTOR AND A CONT	Antonio de la companya del companya de la companya del companya de la companya del la companya de la companya d	26.77	00.0	0.00	0.00	26.77			0.00	0.00
BHP Group Limited 3,551.15 3,561.15 0.00 1,521.92 1,586.64 0.00 0.00 1,586.41 0.00 0.	Shares in	Listed Companies (Australian)			ä									
Macquarie Group Limited 989.10 395.64 593.46 109.56 169.56 1,110.49 0.00 475.92 1,158.64 0.00 1,158.64 0.00 1,158.64 0.00 1,158.64 0.00 1,158.64 0.00 1,158.64 0.00 1,158.64 0.00 1,158.64 0.00 1,158.64 0.00 1,158.64 0.00 1,158.64 0.00 1,158.64 0.00 1,158.64 0.00 0.00 1,158.64 0.00 0.00 0.00 0.00 0.00 1,158.64 0.00 0.00 0.00 0.00 0.00 0.00 0.00 1,158.64 0.00	BHP.AX	BHP Group Limited	3,551.15	3,551.15	0.00		1,521.92			5,073.07		0.00		
Fig Time Limited 1,110.49 1,110.49 1,10.49 0.00 475.92 1,586.41 0.00	MQG.AX	Macquarie Group Limited	989.10	395.64	593.46		169.56			1,158.66		0.00		
Securities 5,803.70 5,210.24 593.46 152.96 16	RIO.AX	RIO Tinto Limited	1,110.49	1,110.49	0.00		475.92			1,586.41		0.00		
Group 5,803.70 5,210.24 593.46 2,232.95 8,036.65 8,036.65 0.00 76.76 Group 258.90 0.00 0.00 0.00 103.56 0.00 103.56 0.00 76.76 t Trusts (Australian) 258.90 0.00 0.00 0.00 1,543.44 90.49 1,633.93 0.00 0.00 76.76 ss Eff - Currency 901.79 0.00 0.00 0.00 1,543.44 90.49 1,633.93 0.00 <td>WPL.AX</td> <td>Woodside Petroleum Ltd</td> <td>152.96</td> <td>152.96</td> <td>0.00</td> <td></td> <td>65.55</td> <td></td> <td></td> <td>218.51</td> <td></td> <td>0.00</td> <td></td> <td>man and the second second second second</td>	WPL.AX	Woodside Petroleum Ltd	152.96	152.96	0.00		65.55			218.51		0.00		man and the second second second second
CGroup 258.90 0.00 0.00 103.56 0.00 103.56 0.00 76.76 t Trusts (Australian) t Trusts (Australian) 901.79 0.00 0.00 0.00 1,543.44 90.49 1,633.93 0.00		Targette (International Accountage Section 1997)	5,803.70	5,210.24	593,46	Nontratini jestakli ja kontakli ja kontakna ka pa	2,232.95			8,036.65		0.00		
Goodman Group 258.90 0.00 0.00 103.56 0.00 103.56 0.00 103.56 0.00 76.76 Listed Unit Trusts (Australian) Betashares Global Energy 901.79 0.00 0.00 0.00 1,543.44 90.49 1,633.93 0.00	Stapled St	ecurities												
Listed Unit Trusts (Australian) Betashares Global Energy Companies Eff - Currency Hedged 901.79 0.00 0.00 0.00 0.00 0.00 0.00 0.00 1,543.44 90.49 1,633.93 0.00	GMG.AX	Goodman Group	258.90	0.00	0.00	0.00	00.00	103.56	0.00	103.56	0.00	0.00	76.76	78.59
Listed Unit Trusts (Australian) 901.79 0.00 0.00 0.00 1,543.44 90.49 1,633.93 0.00 0.00 0.00 Betashares Global Energy Companies Eff - Currency Hedged 901.79 0.00 0.00 0.00 1,543.44 90.49 1,633.93 0.00 0.00 0.00 4 edged 6,991.16 5,210.24 593.46 26.77 2,232.95 1,647.00 90.49 9,800.91 0.00 0.00 76.76		MANIAL DESIGNATION OF THE PROPERTY OF THE PROP	258.90	000	00.0	00.0	0.00	103.56	0.00	103.56	0.00	0.00	92'92	78.59
Betashares Global Energy 901.79 0.00 0.00 0.049 1,633.93 0.00 0.00 0.00 Companies Eff - Currency Hedged 901.79 0.00 0.00 0.00 1,543.44 90.49 1,633.93 0.00 0.00 0.00 Hedged 901.79 0.00 0.00 0.00 1,543.44 90.49 1,633.93 0.00 0.00 0.00 6,991.16 5,210.24 593.46 26.77 2,232.95 1,647.00 90.49 9,800.91 0.00 0.00 76.76	Units in Li	isted Unit Trusts (Australian)												
901.79 0.00 0.00 0.00 1,543.44 90.49 1,633.93 0.00 0.00 0.00 6,991.16 5,210.24 593.46 26.77 2,232.95 1,647.00 90.49 9,800.91 0.00 0.00 76.76	FUEL.AX	Betashares Global Energy Companies Eff - Currency Hedged	901.79	0.00	0.00	0.00	0.00	1,543.44	90.49	1,633.93	0.00	0.00	0.00	(641.65)
5,210.24 593.46 26.77 2,232.95 1,647.00 90.49 9,800.91 0.00 0.00 76.76			901.79	0.00	0.00	00.0	0.00	1,543.44	90.49	1,633.93	0.00	0.00	0.00	(641.65)
			6,991.16	5,210.24	593.46	26.77	2,232.95	1,647.00	90.49	9,800.91	0.00	0.00	76.76	(563.06)

Gains) 9,800.91	24.73	9,825.64
Assessable Income (Excl. Capital Gains)	Net Capital Gain	Total Assessable Income

^{*} Includes foreign credits from foreign capital gains.

0 k

200

^{* 2} Assessable Income in the SMSF Annual Return will be different as capital gains and losses from disposals of assets have not been included. For a breakdown of Distributed Capital Gains and Non-Assessable Payments refer to Distributions Reconciliation Report.

Compilation Report

We have compiled the accompanying special purpose financial statements of the Tramayes Superannuation Fund which comprise the statement of financial position as at 30/06/2021 the operating statement for the year then ended, a summary of significant accounting

policies and other explanatory notes. The specific purpose for which the special purpose financial statements have been prepared is set

out in Note 1 to the financial statements.

The Responsibility of the Trustee

The Trustee of Tramayes Superannuation Fund are solely responsible for the information contained in the special purpose financial

statements, the reliability, accuracy and completeness of the information and for the determination that the financial reporting

framework used is appropriate to meet their needs and for the purpose that the financial statements were prepared.

Our Responsibility

On the basis of information provided by the Trustee, we have compiled the accompanying special purpose financial statements in

accordance with the financial reporting framework as described in Note 1 to the financial statements and APES 315: Compilation of

Financial Information.

We have applied our expertise in accounting and financial reporting to compile these financial statements in accordance with the

financial reporting framework described in Note 1 to the financial statements. We have complied with the relevant ethical requirements

of APES 110: Code of Ethics for Professional Accountants.

Assurance Disclaimer

Since a compilation engagement is not an assurance engagement, we are not required to verify the reliability, accuracy or

completeness of the information provided to us by management to compile these financial statements. Accordingly, we do not express

an audit opinion or a review conclusion on these financial statements.

The special purpose financial statements were compiled exclusively for the benefit of the directors of the trustee company who are

responsible for the reliability, accuracy and completeness of the information used to compile them. We do not accept responsibility for

the contents of the special purpose financial statements.

Sam Greco & Co Chartered Accountants

of

Level 1 Mitcham House 1355 Gympie Road, Aspley, Queensland 4034

Signed: Afrewo

Dated: 24-1-2022

quit.

Trustees Declaration

The trustees have determined that the fund is not a reporting entity and that the special purpose financial statements should be prepared in accordance with the accounting policies described in Note 1 to the financial statements.

In the opinion of the trustees:

- (i) the financial statements and notes to the financial statements for the year ended 30 June 2021 present fairly, in all material respects, the financial position of the superannuation fund at 30 June 2021 and the results of its operations for the year then ended in accordance with the accounting policies described in Note 1 to the financial statements;
- (ii) the financial statements and notes to the financial statements have been prepared in accordance with the requirements of the trust deed; and
- (iii) the operation of the superannuation fund has been carried out in accordance with its trust deed and in compliance with the requirements of the Superannuation Industry (Supervision) Act 1993 and associated Regulations during the year ended 30 June 2021.

Signed in accordance with a resolution of the trustees by:

Robert Frederick McNamara
Trustee
Andrea Maree McNamara Trustee
Dated this

TRUSTEE STATUS:

Minutes of a meeting of the Trustee(s)

held on at 93 T	hompson Valley Road, Valdora, Queensland 4561
PRESENT:	Robert Frederick McNamara and Andrea Maree McNamara
MINUTES:	The Chair reported that the minutes of the previous meeting had been signed as a true record.
FINANCIAL STATEMENTS OF SUPERANNUATION FUND:	It was resolved that the financial statements would be prepared as special purpose financial statements as, in the opinion of the trustee(s), the superannuation fund is a non-reporting entity and therefore is not required to comply with all Australian Accounting Standards.
	The Chair tabled the financial statements and notes to the financial statements of the superannuation fund in respect of the year ended 30 June 2021 and it was resolved that such statements be and are hereby adopted as tabled.
TRUSTEE'S DECLARATION:	It was resolved that the trustee's declaration of the superannuation fund be signed.
ANNUAL RETURN:	Being satisfied that the fund had complied with the requirements of the Superannuation Industry (Supervision) Act 1993 (SISA) and Regulations during the year ended 30 June 2021, it was resolved that the annual return be approved, signed and lodged with the Australian Taxation Office.
TRUST DEED:	The Chair tabled advice received from the fund's legal adviser confirming that the fund's trust deed is consistent with all relevant superannuation and trust law.
INVESTMENT STRATEGY:	The allocation of the fund's assets and the fund's investment performance over this financial year were reviewed and found to be within the acceptable ranges outlined in the investment strategy. After considering the risk, rate of return and liquidity of the investments and the ability of the fund to discharge its existing liabilities, it was resolved that the investment strategy continues to reflect the purposes and circumstances of the fund and its members. Accordingly, no changes in the investment strategy were required.
INSURANCE COVER:	The trustee(s) reviewed the current life and total and permanent disability insurance coverage on offer to the members and resolved that the current insurance arrangements were appropriate for the fund.
ALLOCATION OF INCOME:	It was resolved that the income of the fund would be allocated to the members based on their average daily balance (an alternative allocation basis may be percentage of opening balance).
INVESTMENT ACQUISITIONS:	It was resolved to ratify the investment acquisitions throughout the financial year ended 30 June 2021.
INVESTMENT DISPOSALS:	It was resolved to ratify the investment disposals throughout the financial year ended 30 June 2021.
AUDITORS:	It was resolved that Super Audits Pty Ltd of
	5A Broadway, Glenelg South, South Australia 5045 act as auditors of the Fund for the next financial year.
TAX AGENTS:	It was resolved that Sam Greco & Co Chartered Accountants act as tax agents of the Fund for the next financial year.

fund and that they are not disqualified persons as defined by s 120 of the SISA.

Each of the trustee(s) confirmed that they are qualified to act as trustee(s) of the

held on at 93 T	OT THE Trustee(S) hompson Valley Road, Valdora, Queensland 4561
CONTRIBUTIONS RECEIVED:	It was resolved that the contributions during the year be allocated to members on the basis of the schedule provided by the principal Fund employer.
PAYMENT OF BENEFITS:	The trustee has ensured that any payment of benefits made from the Fund, meets the requirements of the Fund's deed and does not breach the superannuation laws in relation to:
	 making payments to members; and, breaching the Fund or the member investment strategy.
	The trustee has reviewed the payment of the benefit and received advice that
	the transfer is in accordance with the Deed and the superannuation laws. As
	such the trustee has resolved to allow the payment of the benefits on behalf of the member.
CLOSURE:	All resolutions for this meeting were made in accordance with the SISA and Regulations. There being no further business the meeting then closed. Signed as a true record –
	On 16

Andrea Maree McNamara

Chairperson

Members Statement

Robert Frederick McNamara 93 Thompson Valley Road Valdora, Queensland, 4561, Australia

Y	Οl	ır	U	e	ta	IIS

Date of Birth:

08/08/1958

Aae:

62

Tax File Number:

483027340

Date Joined Fund:

07/08/2008

Service Period Start Date:

13/06/1988

Date Left Fund:

Member Code:

MCNROB00001A

Account Start Date

07/08/2008

Account Phase:

Accumulation Phase

Account Description:

Accumulation

Your	Bal	lan	ce
------	-----	-----	----

Total Benefits

2,279.11

Preservation Components

Preserved

2,279.11

Unrestricted Non Preserved

Restricted Non Preserved

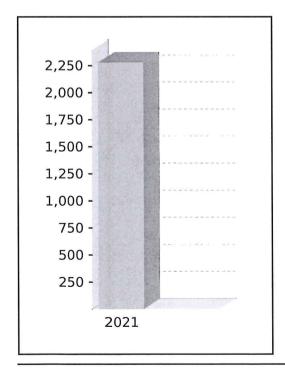
Tax Components

Tax Free

1,447.28

Taxable

831.83



Your Detailed Account Summary

N/A

0.00

0.00

0.00

2,279.11

2,279.11

This Year

Opening balance at

Nominated Beneficiaries

Vested Benefits

Current Salary

Previous Salary

Disability Benefit

Total Death Benefit

01/07/2020

678,716.93

Increases to Member account during the period

Employer Contributions

5,238.13 Personal Contributions (Concessional)

Personal Contributions (Non Concessional) 1,447,28

Government Co-Contributions

Other Contributions

Proceeds of Insurance Policies

Transfers In

Net Earnings

Internal Transfer In

Decreases to Member account during the period

Pensions Paid

Contributions Tax

785.73

(3,226.71)

Income Tax

1,134.57

No TFN Excess Contributions Tax

Excess Contributions Tax

Refund Excess Contributions

Division 293 Tax

Insurance Policy Premiums Paid

Management Fees

Member Expenses

Benefits Paid/Transfers Out

Superannuation Surcharge Tax

Internal Transfer Out

677,976.22

Closing balance at

30/06/2021

2,279.11

g.in gar

Members Statement

Robert Frederick McNamara 93 Thompson Valley Road Valdora, Queensland, 4561, Australia

Your Details

08/08/1958

Andrea Maree McNamara

Date of Birth:

62

622,493.56

Age:

Tax File Number:

622,493,56

Date Joined Fund:

483027340 07/08/2008 0.00

Service Period Start Date:

13/06/1988

0.00 0.00

Date Left Fund:

Member Code:

MCNROB00006P

Account Start Date

02/10/2020

Account Phase:

Retirement Phase

Account Description:

Account Based Pension 2

Your Balance

Total Benefits

622,493.56

Preservation Components

Preserved

Unrestricted Non Preserved

622,493.56

Restricted Non Preserved

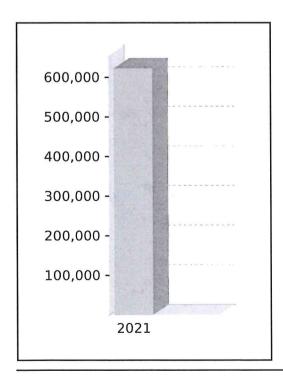
Tax Components

Tax Free (38.57%)

240,117.73

Taxable

382,375.83



Your Detailed Account Summary

This Year

Opening balance at

Nominated Beneficiaries

Vested Benefits

Current Salary

Previous Salary

Disability Benefit

Total Death Benefit

01/07/2020

Increases to Member account during the period

Employer Contributions

Personal Contributions (Concessional)

Personal Contributions (Non Concessional)

Government Co-Contributions

Other Contributions

Proceeds of Insurance Policies

Transfers In

Net Earnings

70,977.46

Internal Transfer In

677,976.22

Decreases to Member account during the period

Pensions Paid 126,460.12

Contributions Tax

Income Tax

No TFN Excess Contributions Tax

Excess Contributions Tax

Refund Excess Contributions

Division 293 Tax

Insurance Policy Premiums Paid

Management Fees

Member Expenses

Benefits Paid/Transfers Out

Superannuation Surcharge Tax

Internal Transfer Out

Closing balance at

30/06/2021

622,493.56

2 hit ge

Tramayes Superannuation Fund Robert Frederick McNamara 93 Thompson Valley Road, Valdora, Queensland 4561

Dear Sir/Madam

Tramayes Superannuation Fund Commencement of Account Based Pension

I hereby request the trustee to commence a Account Based Pension with a commencement date of 02/10/2020 with \$677,976.22 of the superannuation benefits standing to my member's account in the fund. It is confirmed that the pension balance will automatically revert to Andrea Maree McNamara upon the death of the member.

This balance contains:

a Taxable Balance of: \$416,458.82; and a Tax Free Balance of: \$261,517.40.

Tax Free proportion: 38.57%.

I have reached my preservation age and have currently satisfied a condition of release under the SIS Act.

I agree to withdraw my minimum pension of \$10,100.00 but will not exceed my maximum allowable threshold for the current period.

If you have any queries with regard to the above, please do not hesitate to contact me.

Yours sincerely

Robert Frederick McNamara

93 Thompson Valley Road, Valdora, Queensland 4561

Tile

CLOSURE:

the Trustee(s) npson Valley Road, Valdora, Queensland 4561
Robert Frederick McNamara and Andrea Maree McNamara
Robert Frederick McNamara wishes to commence a new Account Based Pension with a commencement date of 02/10/2020.
The Pension Account Balance used to support this pension will be \$677,976.22, consisting of:
- Taxable amount of \$416,458.82; and - Tax Free amount of \$261,517.40 Tax Free proportion: 38.57%.
It was resolved that the member has satisfied a Condition of Release and was entitled to access their benefits on their Account Based Pension.
It was resolved that Trustee(s) have agreed to this and has taken action to ensure the following: - The member's minimum pension payments are to be made at least annually - An amount or percentage of the pension will not be prescribed as being left-over when the pension ceases - The pension can be transferred only on the death of the pensioner to one of their dependants or cashed as a lump sum to the pensioner's estate. - The Trustee(s) will comply with ATO obligations such as PAYG withholding and payment summary obligations - The fund's trust deed provides for payment of this pension to the member - The Trustee(s) will notify the member, in writing, of their pension amount and assessable amount each year.
It is confirmed that the pension balance will automatically revert to Andrea Maree McNamara upon the death of the member.
It was resolved that the trustees have agreed to pay the pension payment for the current year of \$10,100.00 in the frequency of at least an annual payment.

Robert Frederick McNamara

Signed by the trustee(s) pursuant to the Fund Deed.

Chairperson

file

Tramayes Superannuation Fund Robert Frederick McNamara 93 Thompson Valley Road, Valdora, Queensland 4561

Dear Sir/Madam

Tramayes Superannuation Fund
Commencement of Account Based Pension

Robert Frederick McNamara and Andrea Maree McNamara as trustee for Tramayes Superannuation Fund acknowledges that Robert Frederick McNamara has advised their intention to commence a new Account Based Pension on 02/10/2020. It is confirmed that the pension balance will automatically revert to Andrea Maree McNamara upon the death of the member.

The Trustee(s) has agreed to this and has taken action to ensure the following:

- The member's minimum pension payments are to be made at least annually
- An amount or percentage of the pension will not be prescribed as being left-over when the pension ceases
- The pension can be transferred only on the death of the pensioner to one of their dependants or cashed as a lump sum to the pensioner's estate.
- The Trustee(s) will comply with ATO obligations such as PAYG withholding and payment summary obligations
- You have reached your preservation age and satisfied a condition of release under the SIS Act.
- Establish that the fund's trust deed provides for payment of this pension to the member.

The trustee(s) have agreed to pay your pension payment for the current year of \$10,100.00 in the frequency of at least an annual payment.

If you have any queries with regard to the above, please do not hesitate to contact me.

Yours sincerely

Robert Frederick McNamara

Andrea Maree McNamara

Pension Summary

As at 30 June 2021

Member Name: McNamara, Robert Frederick

Member Age: 62* (Date of Birth: 08/08/1958)

Member Code	Pension Type	Pension Start Date	Tax Free	Min / PF	Minimum	Maximum	Gross Pension Payments	PAYG	Net Pension Payment	Amount to reach Minimum
MCNROB Account 00002P Based Pension	Account Based Pension	02/10/2020 38.30% 2.00%	38.30%	2.00%	\$0.00	N/A	\$0.00	\$0.00	\$0.00	NIL

						A STATE OF THE PARTY OF THE PAR					,
MCNROB Account	Account	02/10/2020 38.57%	38.57%	2.00%	\$10,100.00*	N/A	\$126,460.12	\$0.00	\$126,460.12	NI	
00006P	Based						25				
	Donoion										

*COVID-19 50% reduction has been applied to the minimum pension amount.

	\$10,100.00	00.00 \$0.00	\$126,460.12 \$0.00	\$0.00	\$126,460.12	\$0.00	
Total:	\$10.100.00	\$0.00	\$126.460.12 \$0.00	\$0.00	\$126,460.12	\$0.00	

*Age as at 01/07/2020 or pension start date for new pensions.

9. vih

Electronic lodgment declaration (Form P, T, F, SMSF or EX) PART A

This declaration is to be completed where the tax return is to be lodged via an approved ATO electronic channel. It is the responsibility of the taxpayer to retain this declaration for a period of five years after the declaration is made, penalties may apply for failure to do so.

Privacy
The ATO is authorised by the Taxation Administration Act 1953 to request the provision of tax file numbers (TFNs). The ATO will use the TFNs to identify each partner or beneficiary or entity in our records. It is not an offence not to provide the TFNs. However, you cannot lodge your tax return electronically if you do not quote your TFN.

Taxation law authorises the ATO to collect information and disclose it to other government agencies, including personal information about the person authorised to sign the declaration. For information about privacy go to ato.gov.au/privacy

The Australian Business Register

The Commissioner of Taxation, as Registrar of the Australian Business Register, may use the ABN and business details which you provide on this tax return to maintain the integrity of the register.

Please refer to the privacy statement on the Australian Business Register (ABR) website (www.abr.gov.au) for further information – it outlines our commitment to safeguarding your details.

Electronic funds transfer - direct debit

Where you have requested an EFT direct debit some of your details will be provided to your financial institution and the Tax Office's sponsor bank to facilitate the payment of your taxation liability from your nominated account.

Tax file number				Year	2021		
Name of partnership, trust, fund or entity	Tramayes	Superannuation	Fund				

I authorise my tax agent to electronically transmit this tax return via an approved ATO electronic channel.

Important

Before making this declaration please check to ensure that all income has been disclosed and the tax return is true and correct in every detail. If you are in doubt about any aspect of the tax return, place all the facts before the Tax Office. The tax law provides heavy penalties for false or misleading statements on tax returns.

Declaration: I declare that:

· the information provided to the agent for the preparation of this tax return, including any applicable schedules is true and correct, and

· the agent is authorised to lodge this tax return.

Signature of partner, trustee or director

Electronic funds transfer consent

PART B This declaration is to be completed when an electronic funds transfer (EFT) of a refund is requested and the tax return is being lodged through an approved ATO electronic lodgment channel.

This declaration must be signed by the partner, trustee, director or public officer prior to the EFT details being transmitted to the Tax Office. If you elect for an EFT, all details below must be completed.

Important: Care should be taken when completing EFT details as the payment of any refund will be made to the account specified.

Agent's reference number	74856004							
Account Name	Tramayes	Superannua	tion	Fund				
المراجع المستقدم والمراجع المراجع	lana aika di dina aklu k	the execision con	unt					

Lauthorise the refund

Signature

. pill

Date

Date

17-2.22

17-2-22

Page 1 of 13

Self-managed superannuation fund annual return

2021

2021

Who should complete this annual return?

Return year

Only self-managed superannuation funds (SMSFs) can complete this annual return. All other funds must complete the Fund income tax return 2021 (NAT 71287)

The Self-managed superannuation fund annual return instructions 2021 (NAT 71606) (the instructions) can assist you to complete this annual return.

The SMSF annual return cannot be used to notify us of a change in fund membership. You must update fund details via ABR.gov.au or complete the Change of details for superannuation entities form (NAT3036).

	poramidation onlines form (militage).			
Se	ction A: Fund information			
1	Tax file number (TFN)			
	The Tax Office is authorised by law to requi	est your TFN. You are not obliged to quote your TFN	but not quoting it cou	ıld increase the
		annual return. See the Privacy note in the Declaration	1.	
2	Name of self-managed superannuat			
		Tramayes Superannuation Fund		
			X	
3	Australian business number (ABN)	37 800 832 082	r	и
4	Current postal address	PO Box 354		
		ASPLEY	QLD	4034
	Is this an amendment to the SMSF's 2021 Is this the first required return for a newly re		,	×
6	SMSF auditor			
0	Auditor's name Title	Mr		
	Family name	Boys		
	First given name	Anthony		
	Other given names			
	SMSF Auditor Number	100 014 140		
	Auditor's phone number	0410 712708		
	Use Agent N Postal address	PO Box 3376		
	address details?			
		RUNDLE MALL	SA	5000
		Date audit was completed A		
		Was Part A of the audit report qualified ?	BN	
		Was Part B of the audit report qualified ?	CN	
		If Part B of the audit report was qualified, have the reported issues been rectified?	D	

quil

7	Ele We	ectronic funds tran e need your self-manag	sfer (EFT) jed super fund's finai	ncial instit	tution	details to pay	any super payr	ments and tax re	efunds owing to	you.
	Α	Fund's financial in This account is used f			overs	Do not provid	e a tax agent a	account here.		
		Fund BSB number (must be six digits)	084620	1		count number	39321648]	
		Fund account name (f			J&Q	Family SF)				
		Tramayes Supe	rannuation F	und ———						
		I would like my tax ref	unds made to this ac	ccount.	Y	Print Y for yes or N for no.	If Yes, Go to	C.		
	В	Financial institution	on account details	s for tax	refu	ınds		Us	se Agent Trust A	Account?
	_	This account is used f					nt here.			
		BSB number]		count number				
		Fund account name (or example, J&Q Cit	izen ATF	J&Q	Family SF)				
	С	Electronic service	address alias							
		Provide the electronic (For example, SMSFd						er		
		AUSPOSTSMSF							5-	
			н		581		4		,	
8	St	atus of SMSF	Australian supera	nnuation	fund	A Y		Fund benefi	t structure B	A Code
			trust deed allow acce nment's Super Co-co Low Income Super	ntribution	and	CY				
9	W	as the fund wound	up during the inc	ome yea	ar?					
	N	Print Y for yes or N for no.	If yes, provide the which fund was w	ne date or	D	Day Month Year			x lodgment d payment been met?	
10	Die	cempt current pens d the fund pay retireme the income year?		ation inco	me st	tream benefits	to one or more	members	Y Print Y for or N for r	
		o claim a tax exemptione law. Record exempt				nust pay at leas	st the minimum	benefit paymer	nt under	
	If	No, Go to Section B: I	ncome							
	lf	Yes Exempt current	pension income amo	ount A		21,	053			
		Which method of	lid you use to calcula	ate your e	xemp	t current pensi	on income?			
		Seg	regated assets meth	od B						
		Unseg	regated assets meth	od C	X	Was an actu	arial certificate	e obtained?	Y Print Y fo	or yes
		Did the fund have any	other income that wa	as assess	able?	P E Y P	rint Y for yes If	Yes, go to Sect	ion B: Income	
			Choosing 'No' m Go to Section C:							
		you are entitled to clainese at Section D: Inco								

Page 3 of 13

Section B: Income

Do not complete this section if all superannuation interests in the SMSF were supporting superannuation income streams in the retirement phase for the entire year, there was no other income that was assessable, and you have not realised a deferred notional gain. If you are entitled to claim any tax offsets, you can record these at Section D: Income tax calculation statement.

Income	Did you have a capital gains tax (CGT) event during the year? Have you applied an	G Y Print Yfor yes or N for no. \$10,000 or you el the deferred notice and attach a Cap Print Yfor yes S S 10,000 or you el the deferred notice and attach a Cap	loss or total capital gain is greater than ected to use the CGT relief in 2017 and onal gain has been realised, complete ital Gains Tax (CGT) schedule 2021.	
	exemption or rollover?	or N for no. Net capital gain	A 20,046	
		Gross rent and other leasing and hiring income		
		Gross interest		
		Forestry managed investment scheme income		
Gross f	foreign income 1,737	Net foreign income	D 1,737	Loss
	Austr	alian franking credits from a New Zealand company	Е	
		Transfers from foreign funds	F	Number
a a		Gross payments where ABN not quoted	H	
	on of assessable contributions sable employer contributions	Gross distribution from partnerships		Loss
R1	5,238	* Unfranked dividend amount	593	
plus Asses	ssable personal contributions 0	* Franked dividend amount	K 5,210	
	FN-quoted contributions	* Dividend franking credit	2,232	
less Trans	nust be included even if it is zero)	* Gross trust distributions	M	Code
R6	ince company or PST	Assessable contributions (R1 plus R2 plus R3 less R6)		
Calculation	on of non-arm's length income	×		•
* Net no	on-arm's length private			Code
U1	mpany dividends	* Other income		
plus * Net n	non-arm's length trust distributions	*Assessable income due to changed tax status of fund		
plus * Net of	ther non-arm's length income	Net non-arm's length income		1
U3		(subject to 45% tax rate) (U1 plus U2 plus U3)		
* If an amou instructions	andatory label nt is entered at this label, check the to ensure the correct tax as been applied.	GROSS INCOME (Sum of labels A to U)		Loss
ucaunent fla	до вооп арупоч.	Exempt current pension income	Y 21,053	
		TOTAL ASSESSABLE INCOME (W less Y)		Loss

Fund's tax file number (TFN)

Section C: Deductions and non-deductible expenses

12 Deductions and non-deductible expenses

Under 'Deductions' list all expenses and allowances you are entitled to claim a deduction for. Under 'Non-deductible expenses', list all other expenses or normally allowable deductions that you cannot claim as a deduction (for example, all expenses related to exempt current pension income should be recorded in the 'Non-deductible expenses' column).

DEDUCTIONS		NON-DEDUCTIBLE EXPENSES
ses A1		A2
ses B1		B2
rks ure D1		D2
		E2
s – F1		F2
fee H1 139		H2 190
ses [1]		12
and ses 1,088		J2 1,128
		U2
	de	L2 9,606 O
ted M1	_	
TOTAL DEDUCTIONS 1,227 (Total A1 to M1)		TOTAL NON-DEDUCTIBLE EXPENSES Y 10,924 (Total A2 to L2)
0 12,802		TOTAL SMSF EXPENSES 2 12,151 (N plus Y)
	Sees B1 See	Sees B1 See

Section D: Income tax calculation statement

#Important:

Section B label R3, Section C label O and Section D labels A,T1, J, T5 and I are mandatory. If you leave these labels blank you will have specified a zero amount

13 Calculation statement

Please refer to the Self-managed superannuation fund annual return instructions 2021 on how to complete the calculation statement.

#Taxable income A	12,802
(an amount mu	st be included even if it is zero)
#Tax on taxable income T1	1,920.30
(an amount mu	st be included even if it is zero)
#Tax on no-TFN- quoted contributions	0.00
(an amount mu	st be included even if it is zero)
Gross tax B	1,920.30
	(T1 plus J)

2 pil

TFN: Page 5 of 13

Foreign income tax offset C1 26.65 Rebates and tax offsets C2	Non-refundable non-carry forward tax offsets C 26.65 (C1 plus C2)
	SUBTOTAL 1 T2 1,893.65 (B less C –cannot be less than zero)
Early stage venture capital limited partnership tax offset D1	
Early stage venture capital limited partnership tax offset carried forward from previous year D2 Early stage investor tax offset	Non-refundable carry forward tax offsets 0.00 (D1 plus D2 plus D3 plus D4)
Early stage investor tax offset carried forward from previous year	SUBTOTAL 2 1,893.65 (T2 less D –cannot be less than zero)
Complying fund's franking credits tax offset 2,232.95	
No-TFN tax offset E2 National rental affordability scheme tax offset	
Exploration credit tax offset E4	Refundable tax offsets E 2,232.95 (E1 plus E2 plus E3 plus E4)

#TAX PAYABLE	T5	0.00
(ТЗ	less E -	cannot be less than zero)

Section 102AAM interest charge

Page 6 of 13

Fund's tax file number (TFN)

Credit for interest on early payments – amount of interest H1 Credit for tax withheld – foreign resident withholding (excluding capital gains) H2 Credit for tax withheld – where ABN or TFN not quoted (non-individual)	
Credit for TFN amounts withheld from payments from closely held trusts H5 Credit for interest on no-TFN tax offset	
Credit for foreign resident capital gains withholding amounts H8	Eligible credits H 0.00 (H1 plus H2 plus H3 plus H5 plus H6 plus H8)
	#Tax offset refunds (Remainder of refundable tax offsets). (unused amount from label Ean amount must be included even if it is zero)
	PAYG instalments raised K 2,736.00 Supervisory levy L 259.00 Supervisory levy adjustment
	for wound up funds M Supervisory levy adjustment for new funds N
#This is a mandatory label.	Total amount of tax refundable 2,816.30 (T5 plus G less H less I less K plus L less M plus N)
Section E: Losses 4 Losses If total loss is greater than \$100,000,	Tax losses carried forward
complete and attach a Losses schedule 2021.	Net capital losses carried forward to later income years
Net capital losses brought forward from prior years Non-Collectables Collectables	Net capital losses carried forward to later income years

2ht

Section F / Section G: Member Information In Section F / G report all current members in the fund at 30 June. Use Section F / G to report any former members or deceased members who held an interest in the fund at any time during the income year. See the Privacy note in the Declaration. Member Number Mr Member'sTFN Title Family name McNamara Account status Robert 0 First given name Code Frederick Other given names If deceased, 08/08/1958 Date of birth date of death 678,716.93 OPENING ACCOUNT BALANCE Contributions Proceeds from primary residence disposal Refer to instructions for completing these labels H Employer contributions Receipt date 5,238.13 A Assessable foreign superannuation fund amount ABN of principal employer A1 Personal contributions Non-assessable foreign superannuation fund amount 1,447.28 В CGT small business retirement exemption Transfer from reserve: C assessable amount CGT small business 15-year exemption amount Transfer from reserve: non-assessable amount Personal injury election Contributions from non-complying funds and previously non-complying funds Spouse and child contributions Any other contributions (including Super Co-contributions and low Other third party contributions Income Super Contributions) G M 6,685.41 **TOTAL CONTRIBUTIONS** N (Sum of labels A to M) Other transactions Accumulation phase account balance 65,830.45 Allocated earnings or losses 0 2,279.11 **S1** Inward rollovers and transfers Retirement phase account balance - Non CDBIS Outward rollovers and transfers 622,493.56 Code Lump Sum payment R1 Retirement phase account balance - CDBIS 126,460.12 0.00 Income stream payment R2 **S3** 624,772.67 CLOSING ACCOUNT BALANCE **TRIS Count** S1 plus S2 plus S3 Accumulation phase value

Outstanding limited recourse borrowing arrangement amount

Retirement phase value

X2

				Fund's tax file n	umber (TFN)
			See the Privacy note in	the Declaration.	Member Number
Title	Mrs		Member'sTFN		2
Family name	McNamara				Account status
First given name	Andrea	Naci vir ti di di di di			OCode
ther given names	Maree				
	Date of birth 13/03/1	1960	If deceased, date of death		
Contributions		OPEN	ING ACCOUNT BALAN		0.00
Refer to instruction	ns for completing these lal	bels		Proceeds from primary	residence disposal
Employer contrib	utions			Receipt date	
A				H1	
ABN of principal	employer			Assessable foreign sup fund amount	perannuation
A1				Tana amount	
Personal contribu	utions			Non-assessable foreign	 ı superannuation
В				fund amount	
	ess retirement exemption			Transfer from reserve:	
С				assessable amount	
CGT small busin exemption amou	ness 15-year	8		K	
D D				Transfer from reserve: non-assessable amoun	nt
Personal injury e	lection			L	
E				Contributions from non-	complying funds
Spouse and child	1 contributions			and previously non-con	nplying tunas
F	Contributions			Any other contributions	
Other third party	contributions			Any other contributions Super Co-contributions Income Super Contributi	and low
G	Contributions			M	10113)
	TOTAL CONT	RIBUTIONS	V	0.00	
			(Sum of labels A to	о M)	
ther transaction	ns				
	nase account balance	Allo	cated earnings or losses	0	Loss
S1	0.00	Inward	d rollovers and transfers	Р	
- Non CDBIS	e account balance	Outword	d rollovers and transfers	Q	
S2	0.00	Outwart			Code
Retirement phase	e account balance		Lump Sum paymen	t K1	Cada
S3	0.00		Income stream payment	R2	Code
0 TF	RIS Count	CLOSIN	IG ACCOUNT BALANCE	S	0.00
				S1 plus S2 plus S3	3
		A	ccumulation phase value	X1	
			Retirement phase value	X2	
		Outs	standing limited recourse	V	
		borrow	ring arrangement amount	Υ	

Sec	tion H: Assets and liabilities ASSETS		
15a	Australian managed investments	Listed trusts A	67,787
		Unlisted trusts B	
		Insurance policy C	
		Other managed investments	
15b	Australian direct investments	Cash and term deposits	2,319
		Debt securities F	
	Limited recourse borrowing arrangements	Loans G	
	Australian residential real property J1	Listed shares	136,866
	Australian non-residential real property J2	Unlisted shares	
	Overseas real property J3	Limited recourse borrowing arrangements	0
	Australian shares	Non-residential real property	
	J4 Overseas shares	Residential real property	
	J5	Collectables and personal use assets	-
	Other J6	Other assets O	417,798
	Property count J7		
15c	Other investments	Crypto-Currency N	
15d	Overseas direct investments	Overseas shares	
		Overseas non-residential real property	
32		Overseas residential real property	
		Overseas managed investments	
		Other overseas assets	
		TOTAL AUSTRALIAN AND OVERSEAS ASSETS (Sum of labels A to T)	624,770
15e	In-house assets		
	related parties (o, lease to or investment in, (known as in-house assets) the end of the income year	
15f	Limited recourse borrowing arrangement	ts	
		ad an LRBA were the LRBA borrowings from a licensed financial institution? A Print Y for yes or N for no.	
	Did the memb fund use po	pers or related parties of the ersonal guarantees or other security for the LRBA? B Print Y for yes or N for no.	

16 LIABILITIES

Borrowings for limited recourse borrowing arrangements V1 Permissible temporary borrowings V2 Other borrowings		
V3	Borrowings V	
(total of all C	Total member closing account balances LOSING ACCOUNT BALANCEs from Sections F and G) Reserve accounts Other liabilities	2
	TOTAL LIABILITIES Z 624,772	2
Section I: Taxation of financial arra	ngements	
17 Taxation of financial arrangements (TC	FA)	
17 Taxation of financial arrangements (TC	Total TOFA gains	
17 Taxation of financial arrangements (TC	·	
17 Taxation of financial arrangements (TO Section J: Other information Family trust election status	Total TOFA gains	
Section J: Other information Family trust election status If the trust or fund has made, or is making the state of the st	Total TOFA gains	
Section J: Other information Family trust election status If the trust or fund has made, or is maki specified of the election	Total TOFA gains Total TOFA losses I Ing, a family trust election, write the four-digit income year	,

Section K: Declarations

Penalties may be imposed for false or misleading information in addition to penalties relating to any tax shortfalls.

Important

Before making this declaration check to ensure that all income has been disclosed and the annual return, all attached schedules and any additional documents are true and correct in every detail. If you leave labels blank, you will have specified a zero amount or the label was not applicable to you. If you are in doubt about any aspect of the annual return, place all the facts before the ATO.

Privacy
The ATO is authorised by the Taxation Administration Act 1953 to request the provision of tax file numbers (TFNs). We will use the TFN to identify the entity in our records. It is not an offence not to provide the TFN. However if you do not provide the TFN, the processing of this form may be delayed.

Taxation law authorises the ATO to collect information and disclose it to other government agencies. For information about your privacy go to ato.gov.au/privacy.

TRUSTEE'S OR DIRECTOR'S DECLARATION:

I declare that, the current trustees and directors have authorised this annual return and it is documented as such in the SMSF's records. I have received a copy of the audit report (if required) and are aware of any matters raised therein. The information on this annual return, including any attached schedules and additional documentation is true and correct.

Authorised trustee's, director's or public	c officer's si	ignature				
,	2	li Me	_		Date	Day Month Year 18/01/2022
Preferred trustee or director contact details:						
referred trustee of director com	Title	Mr.				
Fa	mily name	McNamara		•		
First gi	iven name	Robert		e e e e e e e e e e e e e e e e e e e		91
Other giv	en names	Frederick				
-		Area code	Number 32635200			
	ne number	0,	32033200			
Ema	il address					
Non-individual trustee name (if a	applicable)					
ABN of non-individu	ual trustee				3	
					4111-1-1-1-1	Hrs
		Time taken to	orepare and co	mplete this annual retu	rn	
The Commissioner of Taxation, as R						
provide on this annual return to main	ntain the int	egrity of the regist	ter. For further	nformation, refer to the	instruction	IS.
TAX AGENT'S DECLARATION:			***************************************			
, SAM GRECO & CO						
declare that the Self-managed sup by the trustees, that the trustees ha	ave given m	ne a declaration st				
the trustees have authorised me to	loage this	annuai return.				Day Month Year
Tax agent's signature					Date	18/01/2022
Tax agent's contact details					ı	
Title	Mr					
Family name	Greco					
First given name	Sam	1 II				
Other given names						
Tax agent's practice	SAM GR	ECO & CO				
Tax agent's phone number	Area code	Number 3263520	00		2	
Tax agent number	748560	04	7	Reference number	TRAM000	01
		ome over	I .			

Page 12 of 13

Tax file number (TFN)

Taxpayer's name

Capital gains tax (CGT) schedule

Use in conjunction with company, trust, fund or self-managed superannuation fund annual return.

For instructions on how to complete this schedule refer to the publication Guide to capital gains tax.

Tramayes Superannuation Fund

	Australian Business 37 800 832 Number (ABN)	2 082				
1	Current year capital gains and ca	apita	ıl Iosses Capital gain			Capital loss
	Shares in companies listed on an Australian securities exchange	Α	\$ 20,021	K	\$	
	Other shares	В	\$	L,	\$	
	Units in unit trusts listed on an Australian securities exchange	С	\$ 37	, M	I \$	
	Other units	D	\$	N	\$	
	Real estate situated in Australia	E	\$	0	\$	
	Other real estate	F	\$	P	\$	
	Amount of capital gains from a trust (including a managed fund)	G	\$			
	Collectables	Н	\$	Q	\$	
	Other CGT assets and any other CGT events	1	\$	R	\$	
	Amount of capital gain previously deferred under transitional CGT relief for superannuation funds	S	\$	th	e to	the amounts at labels K to R and write otal in item 2 label A - Total current year al losses.
	Total current year capital gains	J	\$ 20,058			
2	Capital losses		Total current year capital losses	Α	\$	
	To	otal c	urrent year net capital losses applied	В	\$	
		Tota	Il prior year net capital losses applied	С	\$	
		olving	Il capital losses transferred in applied g a foreign bank branch or permanent olishment of a foreign financial entity)	D	\$	
		oota	Total capital losses applied	E	\$	
				A	dd	amounts at B, C and D.
3	Unapplied net capital losses car	ried	forward			
	Net capital losses from collecta	ables	carried forward to later income years	Α	\$	
	Other net capital lo	sses	carried forward to later income years	В	\$	
				to	la	amounts at A and B and transfer the total bel V - Net capital losses carried forward ter income years on your tax return.
4	CGT discount				-	1
	•		Total CGT discount applied	A	\$	12

Tramayes Su	perannuation	Fund
-------------	--------------	------

6 Net capital gain

Net capital gain

20,046

1J less 2E less 4A less 5D (cannot be less than zero). Transfer the amount at A to label A - Net capital gain on your tax return.

TFN:

Page 13 of 13

Taxpayer's declaration

I declare that the information on this form is true and correct.

If the schedule is not lodged with the income tax return you are required to sign and date the schedule.

Important

Before making this declaration check to ensure that all the information required has been provided on this form and any attachments to this form, and that the information provided is true and correct in every detail. If you are in doubt about any aspect of the tax return, place all the facts before the ATO. The income tax law imposes heavy penalties for false or misleading statements.

Privacy

Taxation law authorises the ATO to collect information and disclose it to other government agencies. This includes personal information of the person authorised to sign the declaration. For information about your privacy go to ato.gov.au/privacy

Signature

Date

Contact person

Daytime contact number (include area code)

TRAMAYES Superannuation Fund 2021 Investment Strategy

INVESTMENT OBJECTIVES:

To maximise returns and minimise the risks of investment of the fund's assets in managing and providing superannuation benefits to members and their dependants in meeting their retirement needs. To ensure all investments are consistent with the appropriate Superannuation Legislations and the fund's investment strategy.

RISK, RETURN AND DIVERSIFICATION

Each investment decision will be made with due regard to the associated, risk and expected return. The trustees(s) will seek financial advice where necessary. To maximise overall returns of the fund's investments and minimise the exposure of risk from any particular investment, the fund will maintain a diversified portfolio. The fund's investment will include but not limited to Cash and cash equivalents, Equities (both Australian and International), Debt securities, direct and indirect property, trusts and managed funds, Indicative asset classes are as set out below:

ASSET CLASS	INDICATIVE RANGES
Cash & Money Market Securities	1% to 100%
Australian Fixed Interest	0% to 90%
Australian Managed Funds	0% to 80%
Direct and Indirect Property	0% to 95%
Australian Shares	0% to 95%
International Shares	0% to 95%
Other Assets	0% to 95%

Additionally, the trustees may use derivatives where appropriate as a

2. hit

means of hedging investment risks and maximising investment return. The trustees reserve the right to make any investment that is permitted under the superannuation rules, the fund's trust deed and may amend this investment strategy to ensure such an investment is consistent with the investment strategy of the fund.

LIQUIDITY

Each investment decision will be made with due regard to the cash flow requirements of the fund. The trustees will consider the liabilities (current and prospective) of the fund and ensure adequate cash is maintained by the fund to meet its liabilities as they fall due. The fund's liquidity needs will be considered at the time of each investment and also during the regular review of the fund's portfolio and investment strategy. The trustees may borrow money to finance the acquisition of investments as appropriate in accordance with the superannuation laws.

INSURANCE COVER:

The trustees will assess the need of insurance for all members and will seek insurance advice where necessary to ensure all members are adequately insured. Insurance policies may be held by the fund or by members personally.

REVIEW:

The investment strategy will be reviewed regularly and at least once a year at the end of financial year. The investment strategy may be revised as appropriate where the trustees' investment objectives change or to include a particular class or type of investment. The fund's investment portfolio will be reviewed at least quarterly.

Robert McNamara

Date: 1 July 2021

Andrea McNamara

Tramayes Superannuation Fund 93 Thomson Valley Road VALDORA QLD 4561

Mr Anthony Boys Super Audits Pty Ltd PO Box 3376 Rundle Mall SA 5000

Dear Sir,

Tramayes Superannuation Fund

Superannuation Fund Management/Trustee Representation Letter

In connection with your audit examination of the financial report of Tramayes Superannuation Fund for the year ended 30 June 2021, hereby confirm, at your request that to best of our knowledge and belief, the following representation relating to the accounts are correct.

Financial Report

We have fulfilled our responsibilities, as set out in the terms of the audit engagement letter, for the preparation of the financial report.

The management/trustee have determined that the fund is not a reporting entity for the year ended 30 June 2021 and that the requirement to apply Australian Accounting Standards and other mandatory reporting requirements do not apply to the fund. Accordingly, the financial report prepared is a special purpose financial report, which is for distribution to members of the fund and to satisfy the requirement of the SISA and the SISR, and to confirm that the financial report is free of material misstatements, including omissions.

Sole Purpose

The fund has been maintained for the sole purpose of providing superannuation benefits to its members and their dependents.

Superannuation Fund Books/Records/Minutes

- (a) We have made available to you all financial records and related data, other information, explanations and assistance necessary for the conduct of the audit.
- (a) We have made available to you Minutes of all trustee(s)' meetings and the Trust Deed.
- (b) We have established and maintained an adequate internal control structure to facilitate the preparation of reliable financial statements, and adequate financial records have been maintained. There are no material transactions that have not been properly recorded in the accounting records underlying the financial statements.
- (c) We have no plans or intentions that may materially affect the carrying values, or classification, of assets and liabilities.
- (d) Records maintained during the period were in accordance with the Australian Taxation Office requirements.

2 hit

Asset Form

The assets of the superannuation fund are being held in a form suitable for the benefit of the members of the fund, and have been held in accordance with the fund's investment strategy.

Ownership and Pledging of Assets

The superannuation fund has satisfactory title to all assets disclosed in the Statement of Financial Position. Investments are registered in the name of the trustee(s).

No assets of the superannuation fund have been pledged to secure liabilities of the superannuation fund or of others.

Investments

- (e) We have considered the requirement of generally accepted accounting standards in regards to impairment of assets when assessing the impairment of assets and in ensuring that no assets are stated in excess of their recoverable amount.
- (f) There are no commitments, fixed or contingent, for the purchase or sale of long-term investments that have not been disclosed in the financial statements.
- (g) The investment strategy has been determined with due regard to risk, return, liquidity, diversity and the insurance needs of fund members, and the assets of the fund are in line with this strategy.
- (h) All investments are acquired, maintained and disposed of on an arm's length basis.

Trust Deed

The superannuation fund is being conducted in accordance with its Trust Deed.

Superannuation Industry (Supervision) Act and Regulations

- (i) The fund meets the definition of a self-managed superannuation fund under the SISA.
- (j) The fund has been conducted in accordance with the SISA, the SISR and its governing rules at all times during the year. Also there were no amendments to the governing rules during the year, except as notified to you.
- (k) The fund is being conducted in accordance with the SISA and the SISR, in particular the relevant requirements of the following provisions:
 - Sections: 17A, 35AE, 35B, 35C(2), 62, 65, 66, 67,67A, 67B, 82-85, 103, 104, 104A, 105, 109, 126K
 - Regulations: 1.06(9A), 4.09, 4.09A, 5.03, 5.08, 6.17, 7.04, 8.02B, 13.12, 13.13, 13.14, 13.18AA
- (I) The trustee(s) have been nominated and may only be removed in such manner and circumstances as are allowed in the Trust Deed.
- (m) The trustees are not disqualified persons under s126K of the SISA.
- (n) Any vacancy among the trustee(s) is filled in accordance with the Trust Deed.
- (o) The trustee(s) have complied with all trustee standards set out in SISR and the covenant prescribed by section 52 of the SISA.

2. Mit

- (p) The trustee(s) have complied with all investment standards set out in the SISA and the SISR.
- (q) Information retention obligations have been complied with.
- (r) All contributions accepted and benefits paid have been in accordance with the governing rules of the fund and relevant provisions of the SISA and the SISR.

There are no breaches or possible breaches of the SIS legislation whose effects should be considered for disclosure in the financial report or to the Australian Taxation Office.

Commitments

- (s) There are no material commitments for construction or acquisition of property, plant and equipment to acquire other non-current assets, such as investments or intangibles, other than those disclosed in the financial report.
- (t) There were no commitments for purchase or sale of securities or assets or any options given by the fund including options over share capital.

Taxation

- (u) We have calculated income tax expense, current tax liability, deferred tax liability and deferred tax asset according to the definitions of taxable income and allowable deductions. We have calculated and recognised all other applicable taxes according to the relevant tax legislation.
- (v) There are no activities that invoke the anti-avoidance provisions of any applicable tax legislation.

Borrowings

The trustees have not borrowed money on behalf of the superannuation fund with the exception of borrowings which were allowable under the SIS Act and the SIS Regulations.

Related Parties

- (w) The fund has not made any loans to, or provided financial assistance to members of the fund or their relatives.
- (x) No asset has been acquired from a member or related party other than as permitted under the SISA and the SISR.
- (y) Related party transactions and related amounts receivable or payable have been properly disclosed in the financial statements.
- (z) All related party transactions have been conducted on commercial terms as if the transaction was undertaken on an arms length basis in accordance with section 109 of the SIS Act.

Accounting Misstatement Detected by Audit

There has been no misstatement noted by audit during the course of the current year audit.

Insurance

The superannuation fund has an established procedure whereby an officer reviews at least annually the adequacy of insurance cover on all assets and insurable risks where relevant. This review has been

2. wit

performed and where it is considered appropriate, assets and insurable risks of the superannuation fund are adequately covered by insurance.

Accounting Estimates

We confirm the significant assumptions used in making accounting estimates are reasonable.

Fair Value Measurements and Disclosures

We confirm that significant assumptions used in fair value measurements and disclosures are reasonable and appropriately reflect our intent and ability to carry out specific courses of action on behalf of the fund.

Going Concern

In the opinion of the trustees there are reasonable grounds to believe that the superannuation fund will be able to:

- Pay its debts as and when they fall due.
- Continue as a going concern for the foreseeable future.

We, therefore, confirm that the going concern basis is appropriate for the financial report.

Events after Balance Sheet Date

We are not aware of any events that have occurred between the financial reporting date to the date of this letter that we need to disclose or recognise in the financial report.

Comparative Information

We confirm that there have been no restatements made to correct a material misstatement in the prior period financial report that affects the comparative information.

Fraud and Error

- (aa) There has been no:
 - (i) Fraud, error, or non-compliance with laws and regulations involving management or employees who have a significant role in the internal control structure.
 - (i) Fraud, error, or non-compliance with laws and regulations that could have a material effect on the financial report.
 - (ii) Communication from regulatory agencies concerning non-compliance with, or deficiencies in, financial reporting practices that could have a material effect on the financial report.
- (bb) The superannuation fund has disclosed to the auditor all significant facts relating to any frauds or suspected frauds known to management that may have affected the superannuation fund.
- (cc) The superannuation fund has disclosed to the auditor the results of its assessment of the risk that the financial report may be materially misstated as a result of fraud.
- (dd) The superannuation fund has disclosed to the auditor the results of its assessment of the risk that the financial report may be materially misstated as a result of fraud.

Legal Matters

We confirm that all matters that may result in legal action against the fund or the trustees in respect of the fund, have been discussed with a solicitor and brought to the attention of the auditor so that a solicitor's representation letter may be obtained.

2 pil

General

- (ee) Neither the superannuation fund nor any Trustees have any plans or intentions that may materially affect the book value or classification of assets and liabilities at balance sheet date.
- (ff) The superannuation fund accepts responsibility for the implementation and operations of accounting and internal control systems that are designed to prevent and detect fraud and error. We have established and maintained adequate internal control to facilitate the preparation of a reliable financial report, and adequate financial records have been maintained. There are no material transactions that have not been properly recorded in the accounting records underlying the financial report.
- (gg) There are no violations or possible violations of laws or regulations whose effects should be considered for disclosure in the financial report or as a basis for recording an expense.
- (hh) The superannuation fund has complied with all aspects of contractual agreements that would have a material effect on the financial report in the event of non-compliance.

We understand that your examination was made in accordance with the Australian Auditing Standards and was, therefore, designed primarily for the purpose of expressing an opinion on the financial report of the fund taken as a whole, and that your tests of the financial records and other auditing procedures were limited to those which you considered necessary for that purpose.

Additional Matters

There are no additional matters.

Signed by the Directors of Robert And Andrea McNamara as Trustee for the Tramayes Superannuation Fund

Director / Trustee

Robert Frederick McNamara

Director / Trustee

Andrea Marie McNamara

Dear Robert

Tramayes Superannuation Fund Audit Engagement Letter

Objectives and Scope of the Audit

You have requested that we audit the financial statements of the SMSF for the year ended 30 June 2021. We are pleased to confirm our acceptance and understanding of this engagement by means of this letter.

Our audit will be performed in accordance with Australian Auditing Standards, the *Superannuation Industry (Supervision) Act 1993* (SISA) and the *Superannuation Industry (Supervision) Regulations* (SISR) with the objective of expressing an opinion on the financial report and the fund's compliance with the specified requirements of the SISA and the SISR.

Our Responsibilities

We will conduct our audit in accordance with Australian Auditing Standards. Those Auditing Standards require that we comply with relevant ethical requirements relating to audit engagements and plan and perform the audit to obtain reasonable assurance as to whether the financial report is free from material misstatement.

An audit involves performing audit procedures to obtain audit evidence about the amounts and disclosures in the financial report. The procedures selected depend on the auditor's judgement, including the assessment of the risks of material misstatement of the financial report, whether due to fraud or error. An audit also includes evaluating the appropriateness of the financial reporting framework, accounting policies used and the implementation and operation of accounting and internal control systems that are designed to prevent and detect fraud and error, as well as evaluating the overall presentation of the financial report.

Because of the inherent limitations of an audit, together with the inherent limitations of internal control, there is an unavoidable risk that some material misstatement may not be detected, even though the audit is properly planned and performed in accordance with Australian Auditing Standards.

In making our risk assessments, we consider internal control relevant to the entity's preparation of the financial report in order to design audit procedures that are appropriate in the circumstances, but not for the purpose of expressing an opinion on the effectiveness of the entity's internal control. We will, however, communicate to you in writing any significant deficiencies in internal control relevant to the audit of the financial report that we have identified during the audit.

Trustees' Responsibilities

Our audit will be conducted on the basis that the trustee(s) acknowledge and understand that they have responsibilities:

- For the preparation of the financial report that gives a true and fair view in accordance with the Australian Auditing Standards, other mandatory reporting requirements and the SIS Act and SIS Regulations is that of the trustee(s);
- For such internal control as the trustee(s) determine is necessary to enable the preparation of the financial report that is free from material misstatement, whether due to fraud or error; and
 - To provide us with: Access to all information of which the trustees are aware that is relevant to the preparation of the financial report such as records, documentation and other matters;

2.2.

- Additional information that we may request from the trustees for the purpose of the audit; and
- Unrestricted access to persons within the entity from whom we determine it necessary to obtain audit evidence.

As part of our audit process, we will request from trustees written confirmation concerning representations made to us in connection with the audit.

Australian Auditing Standards require that we determine whether the financial reporting framework applied in the preparation of this special purpose of financial report is acceptable. If we determine the financial reporting framework to be unacceptable, we will not be able to undertake the audit engagement unless the framework is amended and then determined to be acceptable.

If a qualified audit report is to be issued following the completion of our audit, we will advise the details to you in a timely manner and prior to the issue of our report.

Audit of SIS Compliance

For the year ended 30 June 2021, we are required to form an opinion in respect of compliance with certain aspects of SIS. Our report must refer to the following sections and regulations:

Sections: 17A, 35AE, 35B, 35C(2), 52, 62, 65, 66, 67, 67A, 67B, 82-85, 103, 104, 104A, 105, 109, 126K

Regulations: 1.06(9A), 4.09, 4.09A, 5.03, 5.08, 6.17, 7.04, 8.02B, 13.12, 13.13, 13.14, 13.18AA, 13.22C

Report on Significant Matters

Under section 129 of the SISA we are required to report to you in writing. If during the course of, or in connection with, our audit, we become aware of any contravention of the Act or Regulations which we believe has occurred, is occurring or may occur.

We are also required to report to the ATO, as regulator, any contravention of the SISA and the SISR, where we believe the contravention may affect the interests of the members of beneficiaries of the fund

In addition, we are also required under section 130 to report to you if we believe the superannuation fund may be, or may be about to become, in an unsatisfactory financial position. If we are not satisfied with your response as trustee(s) as to the action taken to rectify the situation or we receive no response, we are obliged to report the matter to the ATO.

A failure on the part of the trustee to rectify these breaches to the satisfaction of the ATO may result in significant penalties to the trustee and the fund itself.

In addition to our report on the financial statements, we will also report to you any material weaknesses in the fund's system of accounting and internal control which come to our notice during the course of our audit.

Quality Control

The conduct of our audit in accordance Australian Auditing Standards means that information acquired by us in the course of our audit is subject to strict confidentiality requirements. Information will not be disclosed by us to other parties except as required or allowed for by law or professional standards, or with your expressed consent.

Zsir /

Our audit files may, however, be subject to review as part of the quality control review program of Regulators and or Professional Bodies which monitors compliance with professional standards by its members.

We advise you that by signing this letter you acknowledge that, if requested, our audit files relating to this audit will be made available under this program. Should this occur, we will advise you. The same strict confidentiality requirements apply under this program as apply to us as your auditor.

Independence/Conflict of Interest

We have established policies and procedures designed to ensure our independence, including policies on holding financial interests in the superannuation fund and other related parties, rotation of audit partners, business relationships, employment relationships, and the provision of non-audit services in accordance with professional statement APES 110 - Code of Ethics for Professional Accountants.

Outsourced Services

We do not use any outsourced services in overseas locations when conducting client assignments.

Data Storage

We use data storage located in the office but it may be replicated to other locations.

Accepting our services as part of this engagement agreement indicates your acceptance of the use of outsourced services, cloud hosted software and outsourced data storage under the conditions outlined above.

Limitation of Liability

Our firm's liability to you or any other user of the audit report is limited by a Scheme approved under Professional Standards Legislation.

Other

We would appreciate acknowledgement of terms and conditions set out in this letter. Please note that this letter will be effective for future years unless the terms of the engagement are altered by future correspondence.

Please sign and return the attached copy of this letter to indicate that it is in accordance with your understanding of the arrangements for our audit of the financial report.

If you have any queries in relation to this please contact me.

To: MR ANTHONY BOYS

I/We hereby confirm your appointment as Auditor under the above terms of engagement.

For and on behalf of Robert And Andrea McNamara as trustee for the Tramayes Superannuation Fund

Signed &

Dated

Yours sincerely

ANTHONY BOYS - REGISTERED COMPANY AUDITOR

4. Willow

Signed document to be returned to P.O. Box 3376 Rundle Mall 5000

B - Permanent Documents

2021 Financial Year

Preparer Louise Barlow Reviewer Sam Greco Status Not Started

Supporting Documents

- Fund Summary Report Report
- o Complying Fund Status.pdf

Standard Checklist

☐ Attach latest copy of ASIC annual company statement (if corporate trustee)
☐ Ensure latest copies of ATO Trustee Declarations and ATO confirmation that the fund is a regulated fund is attached
☐ Ensure latest copies of trustee consents, member consents and registers are attached
☐ Ensure latest copy of trust deed (including amendments) are attached
☐ Use <u>Australian Business Register</u> to ensure details are correct
Use <u>Super Fund Lookup</u> to check the eligibility to receive rollovers and contributions

Tramayes Superannuation Fund Fund Summary Report

As at 30 June 2021

Fund Details

Date Formed: 07/08/2008 Period: 01/07/2020 - 30/06/2021

Tax File Number: Provided Fund Type: SMSF
ABN: 37800832082 GST Registered: No

Postal Address: Physical Address:

93 Thompson Valley Road
Valdora, Queensland 4561
Valdora, Queensland 4561

Members

Number of Members: 2

Name	Age	Member Accounts	Pension Accounts	Tax File Number	Beneficiary Details
McNamara, Robert Frederick	62	2	1	Provided	Provided
McNamara, Andrea Maree	61	1	0	Provided	Not Provided

Fund Relationships

Relationship Type	Contact
Accountant	Sam Greco & Co Chartered Accountants
Accountant/Bookkeeper	Sam Greco & Co Chartered Accountants
Auditor	Super Audits Pty Ltd
Auditor	Boys, Anthony
Fund Contact	Robert and Andrea McNamara
Fund Contact	McNamara, Robert Frederick
Fund Contact	McNamara, Andrea Maree
Tax Agent	Sam Greco & Co Chartered Accountants
Tax Agent	Greco, Sam
Trustee	McNamara, Robert Frederick
Trustee	McNamara, Andrea Maree



Super Fund Lookup

The Trustee for TRAMAYES SUPERANNUATION FUND

ABN:	37 800 832 082
ABN Status:	Active from 07 Aug 2008
Fund type:	ATO Regulated Self-Managed Superannuation Fund
Contact details:	93 THOMSON VALLEY RD VALDORA QLD 4561 AUSTRALIA
Status:	Complying

ABN last updated: 27 Jun 2019 Record extracted: 16 Jan 2020

What does 'Complying' mean?

A 'Complying' SMSF:

- is a regulated fund
- is a resident of Australia, and
- has been issued with a Notice of compliance

APRA Funds

See the <u>guidance</u> Sissued by APRA for further assistance in managing transfers and rollovers to SMSFs. Use the <u>ATO Business Portal</u> Via to verify a person is a member of the SMSF before completing a transfer or rollover.

Superannuation guarantee payments

Contributions made to complying funds can qualify as Superannuation Guarantee (SG) payments. This record extract can be used to confirm this fund has been issued with a *Notice of Compliance* and is currently entitled to receive employer SG payments.

Tax rates

Complying funds that meet <u>Superannuation Industry (Supervision) Act 1993</u> (SISA) standards qualify for <u>concessional tax rates</u>.

Also refer to frequently asked questions.

Disclaimer

This extract is based on information supplied by superannuation entities to the Commissioner of Taxation.

portant Neither the Australian Government nor the ATO endorse or guarantee the performance of super funds.	

C - Other Documents

2021 Financial Year

Preparer Louise Barlow Reviewer Sam Greco Status Ready for Review

Supporting Documents

- o Perminant Retirement.pdf
- o Portfolio Report.pdf
- o 2021 BGL General Ledger.pdf

Standard Checklist

☐ Attach copy of any SOAs issued during the Financial Year
☐ Attach copy of Investment Strategy
Attach signed Engagement Letter
☐ Attach signed Trustee Representation Letter
☐ Attach Trustee Minutes prepared during the year

General Ledger

As at 30 June 2021

Transaction Date	Description	Units	Debit	Credit	Balance \$
Distributions Re	eceived (23800)				
Betashares G	lobal Energy Companies Etf - Currency Hedged (FUEL	.AX)			
30/06/2021	Beta Shares - Distribution Receivable			901.79	901.79 CR
30/06/2021	FUEL.AX - Betashares Global Energy Companies Etf - Currency Hedged - Generate Tax Data - 30/06/2021				901.79 CR
			0.00	901.79	901.79 CR
Goodman Gro	oup (GMG.AX2)				
30/06/2021	Goodman Group - Distribution Receivable			258.90	258.90 CR
30/06/2021	GMG.AX2 - Goodman Group - Generate Tax Data - 30/06/2021				258.90 CR
			0.00	258.90	258.90 CR
Dividends Rece	ived (23900)				
BHP Group Li	mited (BHP.AX)				
22/09/2020	AF382/01257620 BHP Group Div 458106 [System Matched Income Data]			950.75	950.75 CR
23/03/2021	A1383/01242008 BHP GROUP DIV			2,600.40	3,551.15 CR
				3,551.15	3,551.15 CR
Macquarie Gro	oup Limited (MQG.AX)				
03/07/2020	S00118773781 Mqg Dividend 077669 [System Matched Income Data]			565.20	565.20 CR
15/01/2021	001254952248 MQC PAYMENT DIVIDEND			423.90 ————————————————————————————————————	989.10 CR
DIO Tinto Lim	ited (DIO AV)			303.10	303.10 010
RIO Tinto Lim 17/09/2020	Rio Tinto - Dividend Reinvested			1 110 10	1 110 10 00
17/09/2020	Rio Tinto - Dividena Reinvested			1,110.49 1,110.49	1,110.49 CR
Woodside Det				1,110.40	1,110.43 010
	roleum Ltd (WPL.AX)			452.06	452.06.CD
24/03/2021	FIN/20 00702716 WOODSIDE TRAMAYES DIVIDEND			152.96 	152.96 CR
Contributions (2	 24200 <u>)</u>			102.00	102.00 010
(Contributions) Mcnamara, Robert Frederick - Accumulation (MCNRC	DB00001A)			
22/07/2020	ADP202007221818941 Automatic Data P 501203			1,258.78	1,258.78 CR
24/07/2020	ADP202007241820879 Automatic Data P 501203			178.02	1,436.80 CR
21/08/2020	ADP202008211837059 Automatic Data P 501203			1,258.78	2,695.58 CR
27/08/2020	ADP202008271839371 Automatic Data P 501203			204.34	2,899.92 CR
21/09/2020	ADP202009211853252 Automatic Data P 501203			1,788.79	4,688.71 CR
25/09/2020	ADP202009251856166 Automatic Data P 501203			113.78	4,802.49 CR
13/10/2020	ADP202010131867291 Automatic Data P 501203			146.90	4,949.39 CR
27/10/2020	ADP202010271873535 Automatic Data P 501203			288.74	5,238.13 CR
13/12/2020	Bell Potter Transaction - paid from personal account			1,447.28	6,685.41 CR
				6,685.41	6,685.41 CR

Changes in Market Values of Investments (24700)

Changes in Market Values of Investments (24700)

General Ledger

Balance \$	Credit	Debit	Units	Description	Transaction Date
3,746.98 CF	3,746.98			3697433 Bell Potter Secu 218621 (RIO.AX)	07/08/2020
4,413.96 DF		8,160.94		Unrealised Gain writeback as at 07/08/2020 (WPL.AX)	07/08/2020
3,286.55 DR	1,127.41			3726828 Bell Potter Secu 218621 (WPL.AX)	10/09/2020
1,823.02 DF	1,463.53			Unrealised Gain writeback as at 10/09/2020 (ILU.AX)	10/09/2020
1,230.82 DF	592.20			Revaluation - 01/10/2020 @ \$36.290000 (System Price) - 1,260.000000 Units on hand (BHP.AX)	01/10/2020
662.48 DF	568.34			(Bir.:AA) Revaluation - 01/10/2020 @ \$120.410000 (System Price) - 314.000000 Units on hand (MQG.AX)	01/10/2020
2,387.47 DF		1,724.99		(MyL.AX) (WPL.AX)	01/10/2020
7,171.83 DF		4,784.36		Revaluation - 01/10/2020 @ \$95.400000 (System Price) - 524.000000 Units on hand (RIO.AX)	01/10/2020
8,646.03 DF		1,474.20		Revaluation - 02/10/2020 @ \$35.120000 (System Price) - 1,260.000000 Units on hand (BHP.AX)	02/10/2020
9,057.37 DF		411.34		Revaluation - 02/10/2020 @ \$119.100000 (System Price) - 314.000000 Units on hand (MQG.AX)	02/10/2020
9,807.37 DF		750.00		Revaluation - 02/10/2020 @ \$16.800000 (System Price) - 1,000.000000 Units on hand (WPL.AX)	02/10/2020
10,750.57 DF		943.20		Revaluation - 02/10/2020 @ \$93.600000 (System Price) - 524.000000 Units on hand (RIO.AX)	02/10/2020
7,013.40 DF	3,737.17			Bell Potter Transaction - paid from personal account (MQG.AX)	13/12/2020
4,397.08 CF	11,410.48			3876076 BELL POTTER SECU (GMG.AX)	19/03/2021
983.62 CF		3,413.46		Unrealised Gain writeback as at 19/03/2021 (BHP.AX)	19/03/2021
11,452.62 CF	10,469.00			Revaluation - 30/06/2021 @ \$48.570000 (System Price) - 673.000000 Units on hand (BHP.AX)	30/06/2021
26,137.52 CF	14,684.90			Revaluation - 30/06/2021 @ \$156.430000 (System Price) - 524.000000 Units on hand (MQG.AX)	30/06/2021
27,386.51 CF	1,248.99			Revaluation - 30/06/2021 @ \$4.600000 (System Price) - 6,793.000000 Units on hand (FUEL.AX)	30/06/2021
43,384.48 CF	15,997.97			Revaluation - 30/06/2021 @ \$82,711.533420 (Exit) - 5.000000 Units on hand (GLD01)	30/06/2021
48,794.48 CF	5,410.00			Revaluation - 30/06/2021 @ \$22.210000 (System Price) - 1,000.000000 Units on hand (WPL.AX)	30/06/2021
54,522.04 CF	5,727.56			Revaluation - 30/06/2021 @ \$0.000000 - 0.000000 Units on hand (RIO.AX)	30/06/2021
61,046.99 CF	6,524.95			Revaluation - 30/06/2021 @ \$21.170000 (System Price) - 1,726.000000 Units on hand (GMG.AX)	30/06/2021
61,046.99 CR	82,709.48	21,662.49			
				ed (25000)	nterest Receive
				nager Acc:39-321-6485 (NAB383216485)	
5.67 CF	5.67			Interest	31/07/2020
11.37 CF	5.70			Interest	31/08/2020
17.01 CF	5.64			Interest	30/09/2020
22.76 CF	5.75			Interest	30/10/2020

General Ledger

Date	Description	Units Debit	Credit	Balance \$
	_		26.77	26.77 CF
Accountancy Fe	<u>ees (30100)</u>			
Accountancy	Fees (30100)			
05/03/2021	Accountant Fee	1,925.00		1,925.00 DF
	_	1,925.00		1,925.00 DF
ATO Superviso	ry Levy (30400)			
ATO Supervis	sory Levy (30400)			
09/06/2021	2020 Income Tax - Paid Privately	259.00		259.00 DF
	_	259.00		259.00 DF
Auditor's Remu				
	nuneration (30700)			
09/06/2021	Audit Fee	330.00		330.00 DF
03/00/2021	- Additi ee	330.00		330.00 DF
Bank Charges (
•	,			
Bank Charges	,			
13/12/2020	Bell Potter Transaction - paid from personal account	33.00		33.00 DF
	_	33.00		33.00 DR
Pensions Paid ((41600)			
(Pensions Pai	id) McNamara, Robert Frederick - Pension (Accour	nt Based Pension 2) (MCNROB00006P)		
20/11/2020	Withdrawal from fund	126,460.12		126,460.12 DF
	_	126,460.12		126,460.12 DR
ncome Tax Exp				
_				
Income Tay F				
Income Tax E			980 27	980 27 CF
01/10/2020	Create Entries - Franking Credits Adjustment - 01/10/2020		980.27	
	Create Entries - Franking Credits Adjustment - 01/10/2020 Create Entries - Income Tax Expense -	1,095.78	980.27	
01/10/2020	Create Entries - Franking Credits Adjustment - 01/10/2020 Create Entries - Income Tax Expense - 01/10/2020 Create Entries - Franking Credits Adjustment -	1,095.78	980.27 1,252.68	115.51 DF
01/10/2020 01/10/2020 30/06/2021	Create Entries - Franking Credits Adjustment - 01/10/2020 Create Entries - Income Tax Expense - 01/10/2020 Create Entries - Franking Credits Adjustment - 30/06/2021	1,095.78	1,252.68	115.51 DR
01/10/2020 01/10/2020 30/06/2021 30/06/2021	Create Entries - Franking Credits Adjustment - 01/10/2020 Create Entries - Income Tax Expense - 01/10/2020 Create Entries - Franking Credits Adjustment - 30/06/2021 Create Entries - Foreign Credits Adjustment - 30/06/2021			115.51 DR 1,137.17 CR 1,163.82 CR
01/10/2020 01/10/2020 30/06/2021	Create Entries - Franking Credits Adjustment - 01/10/2020 Create Entries - Income Tax Expense - 01/10/2020 Create Entries - Franking Credits Adjustment - 30/06/2021 Create Entries - Foreign Credits Adjustment -	1,095.78 824.52	1,252.68	115.51 DR 1,137.17 CR 1,163.82 CR
01/10/2020 01/10/2020 30/06/2021 30/06/2021	Create Entries - Franking Credits Adjustment - 01/10/2020 Create Entries - Income Tax Expense - 01/10/2020 Create Entries - Franking Credits Adjustment - 30/06/2021 Create Entries - Foreign Credits Adjustment - 30/06/2021 Create Entries - Income Tax Expense -		1,252.68	115.51 DR 1,137.17 CR 1,163.82 CR 339.30 CR
01/10/2020 01/10/2020 30/06/2021 30/06/2021 30/06/2021	Create Entries - Franking Credits Adjustment - 01/10/2020 Create Entries - Income Tax Expense - 01/10/2020 Create Entries - Franking Credits Adjustment - 30/06/2021 Create Entries - Foreign Credits Adjustment - 30/06/2021 Create Entries - Income Tax Expense -	824.52	1,252.68 26.65	115.51 DR 1,137.17 CR 1,163.82 CR 339.30 CR
01/10/2020 01/10/2020 30/06/2021 30/06/2021 30/06/2021 Profit/Loss Allo	Create Entries - Franking Credits Adjustment - 01/10/2020 Create Entries - Income Tax Expense - 01/10/2020 Create Entries - Franking Credits Adjustment - 30/06/2021 Create Entries - Foreign Credits Adjustment - 30/06/2021 Create Entries - Income Tax Expense - 30/06/2021	824.52	1,252.68 26.65	980.27 CR 115.51 DR 1,137.17 CR 1,163.82 CR 339.30 CR 339.30 CR
01/10/2020 01/10/2020 30/06/2021 30/06/2021 30/06/2021 Profit/Loss Allo	Create Entries - Franking Credits Adjustment - 01/10/2020 Create Entries - Income Tax Expense - 01/10/2020 Create Entries - Franking Credits Adjustment - 30/06/2021 Create Entries - Foreign Credits Adjustment - 30/06/2021 Create Entries - Income Tax Expense - 30/06/2021	824.52	1,252.68 26.65	115.51 DR 1,137.17 CR 1,163.82 CR 339.30 CR 339.30 CR
01/10/2020 01/10/2020 30/06/2021 30/06/2021 30/06/2021 Profit/Loss Allo	Create Entries - Franking Credits Adjustment - 01/10/2020 Create Entries - Income Tax Expense - 01/10/2020 Create Entries - Franking Credits Adjustment - 30/06/2021 Create Entries - Foreign Credits Adjustment - 30/06/2021 Create Entries - Income Tax Expense - 30/06/2021	824.52 1, 920.30	1,252.68 26.65	115.51 DR 1,137.17 CR 1,163.82 CR 339.30 CR 339.30 CR
01/10/2020 01/10/2020 30/06/2021 30/06/2021 30/06/2021 Profit/Loss Allo Profit/Loss Allo 22/07/2020	Create Entries - Franking Credits Adjustment - 01/10/2020 Create Entries - Income Tax Expense - 01/10/2020 Create Entries - Franking Credits Adjustment - 30/06/2021 Create Entries - Foreign Credits Adjustment - 30/06/2021 Create Entries - Income Tax Expense - 30/06/2021	824.52 1,920.30	1,252.68 26.65	115.51 DR 1,137.17 CR 1,163.82 CR 339.30 CR 339.30 CR 1,069.96 DR 1,221.28 DR
01/10/2020 01/10/2020 30/06/2021 30/06/2021 30/06/2021 Profit/Loss Allo Profit/Loss Allo 22/07/2020 24/07/2020	Create Entries - Franking Credits Adjustment - 01/10/2020 Create Entries - Income Tax Expense - 01/10/2020 Create Entries - Franking Credits Adjustment - 30/06/2021 Create Entries - Foreign Credits Adjustment - 30/06/2021 Create Entries - Income Tax Expense - 30/06/2021	1,069.96 151.32	1,252.68 26.65	115.51 DR 1,137.17 CR 1,163.82 CR 339.30 CR 339.30 CR 1,069.96 DR 1,221.28 DR 2,291.24 DR
01/10/2020 01/10/2020 30/06/2021 30/06/2021 30/06/2021 Profit/Loss Allo Profit/Loss Allo 22/07/2020 24/07/2020 21/08/2020	Create Entries - Franking Credits Adjustment - 01/10/2020 Create Entries - Income Tax Expense - 01/10/2020 Create Entries - Franking Credits Adjustment - 30/06/2021 Create Entries - Foreign Credits Adjustment - 30/06/2021 Create Entries - Income Tax Expense - 30/06/2021	1,9 20.30 1,069.96 151.32 1,069.96	1,252.68 26.65	115.51 DR 1,137.17 CR 1,163.82 CR 339.30 CR 339.30 CR 1,069.96 DR 1,221.28 DR 2,291.24 DR 2,464.93 DR
01/10/2020 01/10/2020 30/06/2021 30/06/2021 30/06/2021 Profit/Loss Allo Profit/Loss Allo 22/07/2020 24/07/2020 21/08/2020 27/08/2020	Create Entries - Franking Credits Adjustment - 01/10/2020 Create Entries - Income Tax Expense - 01/10/2020 Create Entries - Franking Credits Adjustment - 30/06/2021 Create Entries - Foreign Credits Adjustment - 30/06/2021 Create Entries - Income Tax Expense - 30/06/2021	1,069.96 151.32 1,069.96 173.69	1,252.68 26.65	115.51 DR 1,137.17 CR 1,163.82 CR 339.30 CR 339.30 CR 1,069.96 DR 1,221.28 DR 2,291.24 DR 2,464.93 DR 3,985.40 DR
01/10/2020 01/10/2020 30/06/2021 30/06/2021 30/06/2021 Profit/Loss Allo Profit/Loss Allo 22/07/2020 24/07/2020 21/08/2020 27/08/2020 21/09/2020	Create Entries - Franking Credits Adjustment - 01/10/2020 Create Entries - Income Tax Expense - 01/10/2020 Create Entries - Franking Credits Adjustment - 30/06/2021 Create Entries - Foreign Credits Adjustment - 30/06/2021 Create Entries - Income Tax Expense - 30/06/2021 Create Entries - Income Tax Expense - 30/06/2021	1,069.96 151.32 1,069.96 173.69	1,252.68 26.65	115.51 DR 1,137.17 CR 1,163.82 CR 339.30 CR 339.30 CR 1,069.96 DR 1,221.28 DR 2,291.24 DR 2,464.93 DR 3,985.40 DR 4,082.11 DR
01/10/2020 01/10/2020 30/06/2021 30/06/2021 30/06/2021 Profit/Loss Allo Profit/Loss Allo 22/07/2020 24/07/2020 21/08/2020 27/08/2020 21/09/2020 25/09/2020	Create Entries - Franking Credits Adjustment - 01/10/2020 Create Entries - Income Tax Expense - 01/10/2020 Create Entries - Franking Credits Adjustment - 30/06/2021 Create Entries - Foreign Credits Adjustment - 30/06/2021 Create Entries - Income Tax Expense - 30/06/2021 Create Entries - Income Tax Expense - 30/06/2021 Creation Account (49000) Cocation Account (49000) System Member Journals Create Entries - Profit/Loss Allocation - 01/10/2020 Create Entries - Income Tax Expense	1,069.96 151.32 1,069.96 173.69	1,252.68 26.65 2,259.60	115.51 DR 1,137.17 CR 1,163.82 CR 339.30 CR 339.30 CR 1,069.96 DR 1,221.28 DR 2,291.24 DR 2,464.93 DR 3,985.40 DR 4,082.11 DR 534.00 DR
01/10/2020 01/10/2020 30/06/2021 30/06/2021 30/06/2021 Profit/Loss Allo Profit/Loss Allo 22/07/2020 24/07/2020 21/08/2020 27/08/2020 21/09/2020 25/09/2020 01/10/2020	Create Entries - Franking Credits Adjustment - 01/10/2020 Create Entries - Income Tax Expense - 01/10/2020 Create Entries - Franking Credits Adjustment - 30/06/2021 Create Entries - Foreign Credits Adjustment - 30/06/2021 Create Entries - Income Tax Expense - 30/06/2021 Create Entries - Income Tax Expense - 30/06/2021 Creation Account (49000) Cocation Account (49000) System Member Journals Create Entries - Profit/Loss Allocation - 01/10/2020	1,069.96 151.32 1,069.96 173.69	1,252.68 26.65 2,259.60 3,548.11	1,069.96 DR 1,069.96 DR 1,221.28 DR 2,291.24 DR 2,464.93 DR 3,985.40 DR 4,082.11 DR 534.00 DR
01/10/2020 01/10/2020 30/06/2021 30/06/2021 30/06/2021 Profit/Loss Allo Profit/Loss Allo 22/07/2020 24/07/2020 21/08/2020 21/08/2020 21/09/2020 25/09/2020 01/10/2020 01/10/2020	Create Entries - Franking Credits Adjustment - 01/10/2020 Create Entries - Income Tax Expense - 01/10/2020 Create Entries - Franking Credits Adjustment - 30/06/2021 Create Entries - Foreign Credits Adjustment - 30/06/2021 Create Entries - Income Tax Expense - 30/06/2021 Create Entries - Income Tax Expense - 30/06/2021	1,069.96 151.32 1,069.96 173.69	1,252.68 26.65 2,259.60 3,548.11 375.40	115.51 DR 1,137.17 CR 1,163.82 CR 339.30 CR

General Ledger

Transaction Date	Description	Units	Debit	Credit	Balance \$
13/10/2020	System Member Journals		124.86		3,295.28 CF
27/10/2020	System Member Journals		245.43		3,049.85 CF
20/11/2020	System Member Journals			126,460.12	129,509.97 CF
13/12/2020	System Member Journals		1,447.28		128,062.69 CF
30/06/2021	Create Entries - Profit/Loss Allocation - 30/06/2021		326.05		127,736.64 CF
30/06/2021	Create Entries - Profit/Loss Allocation - 30/06/2021		74,551.55		53,185.09 CF
30/06/2021	Create Entries - Income Tax Expense Allocation - 30/06/2021			759.17	53,944.26 CR
Opening Baland	oo (50010)		80,777.28	134,721.54	53,944.26 CR
	,	(MCNDODO004A)			
, , ,	ance) Mcnamara, Robert Frederick - Accumulation	on (MCNROBUUUTA)			
01/07/2020	Opening Balance				655,342.43 CR
01/07/2020	Close Period Journal			23,374.50 23,374.50	678,716.93 CR 678,716.93 CR
Contributions (<u>52420)</u>			<u> </u>	<u></u>
(Contributions	s) Mcnamara, Robert Frederick - Accumulation (N	MCNROB00001A)			
01/07/2020	Opening Balance				19,607.94 CR
01/07/2020	Close Period Journal		19,607.94		0.00 DR
22/07/2020	System Member Journals			1,258.78	1,258.78 CR
24/07/2020	System Member Journals			178.02	1,436.80 CR
21/08/2020	System Member Journals			1,258.78	2,695.58 CR
27/08/2020	System Member Journals			204.34	2,899.92 CR
21/09/2020	System Member Journals			1,788.79	4,688.71 CR
25/09/2020	System Member Journals			113.78	4,802.49 CR
13/10/2020	System Member Journals			146.90	4,949.39 CR
27/10/2020	System Member Journals			288.74	5,238.13 CR
13/12/2020	System Member Journals			1,447.28	6,685.41 CR
			19,607.94	6,685.41	6,685.41 CR
Share of Profit/((Loss) (53100)				
(Share of Prof	fit/(Loss)) Mcnamara, Robert Frederick - Accumu	ulation (MCNROB00001A)			
01/07/2020	Opening Balance				17,200.56 CR
01/07/2020	Close Period Journal		17,200.56		0.00 DR
01/10/2020	Create Entries - Profit/Loss Allocation - 01/10/2020		3,548.11		3,548.11 DR
02/10/2020	Create Entries - Profit/Loss Allocation - 02/10/2020		4.65		3,552.76 DR
30/06/2021	Create Entries - Profit/Loss Allocation - 30/06/2021			326.05	3,226.71 DR
			20,753.32	326.05	3,226.71 DR
(Share of Prof	fit/(Loss))	n (Account Based Pension 2)) (MCNROB00006P)		
02/10/2020	Create Entries - Profit/Loss Allocation - 02/10/2020		3,574.09		3,574.09 DR
30/06/2021	Create Entries - Profit/Loss Allocation - 30/06/2021			74,551.55	70,977.46 CR
			3,574.09	74,551.55	70,977.46 CR
Income Tax (53	330)				
(Income Tax)	Mcnamara, Robert Frederick - Accumulation (Me	CNROB00001A)			
01/07/2020	Opening Balance				10,492.78 DR

General Ledger

Transaction Date	Description	Units	Debit	Credit	Balance \$
01/07/2020	Close Period Journal			10,492.78	0.00 DR
01/10/2020	Create Entries - Income Tax Expense Allocation - 01/10/2020		375.40		375.40 DR
30/06/2021	Create Entries - Income Tax Expense Allocation - 30/06/2021		759.17		1,134.57 DR
	Allocation - 30/00/2021		1,134.57	10,492.78	1,134.57 DR
Contributions T	ax (53800)				
(Contributions	S Tax) Mcnamara, Robert Frederick - Accumulation	n (MCNROB00001A)			
01/07/2020	Opening Balance				2,941.22 DR
01/07/2020	Close Period Journal			2,941.22	0.00 DR
22/07/2020	System Member Journals		188.82		188.82 DR
24/07/2020	System Member Journals		26.70		215.52 DR
21/08/2020	System Member Journals		188.82		404.34 DR
27/08/2020	System Member Journals		30.65		434.99 DR
21/09/2020	System Member Journals		268.32		703.31 DR
25/09/2020	System Member Journals		17.07		720.38 DR
13/10/2020	System Member Journals		22.04		742.42 DR
27/10/2020	System Member Journals		43.31		785.73 DR
_,,,,,,,,,,,,,,,,,,,,,,,,,,,,,,,,,,,,,,			785.73	2,941.22	785.73 DR
Pensions Paid ((<u>54160)</u>				
(Pensions Pai	id) McNamara, Robert Frederick - Pension (Accor	unt Based Pension 2) (MCN	IROB00006P)		
20/11/2020	System Member Journals	, ,	126,460.12		126,460.12 DR
			126,460.12		126,460.12 DR
Internal Transfe	ers In (56100)				
(Internal Trans	sfers In) Mcnamara, Robert Frederick - Accumula	ation (MCNROB00001A)			
02/10/2020	Commutation	,			0.00 DR
			0.00		0.00 DR
(Internal Trans	sfers In) McNamara, Robert Frederick - Pension	(Account Based Pension 2)	(MCNROB00006P)		
02/10/2020	New Pension Member		,,	677,976.22	677,976.22 CR
02/10/2020	New Ferial of Member			677,976.22	677,976.22 CR
Internal Transfe	ers Out (57100)			<u> </u>	<u> </u>
(Internal Trans	sfers Out) Mcnamara, Robert Frederick - Accumu	ulation (MCNROB00001A)			
02/10/2020	New Pension Member		677,976.22		677,976.22 DR
			677,976.22		677,976.22 DR
(Internal Trans	sfers Out) McNamara, Robert Frederick - Pension	n (Account Based Pension)	(MCNROB00002P)		
02/10/2020	Commutation				0.00 DR
			0.00		0.00 DR
Bank Accounts	(60400)				
NAB Cash Ma	anager Acc:39-321-6485 (NAB383216485)				
01/07/2020	Opening Balance				132,876.87 DR
03/07/2020	S00118773781 Mqg Dividend 077669		565.20		133,442.07 DR
22/07/2020	[System Matched Income Data] ADP202007221818941 Automatic Data P		1,258.78		134,700.85 DR
24/07/2020	501203 ADP202007241820879 Automatic Data P		178.02		134,878.87 DR
28/07/2020	501203 Internet Bpay Tax Office Payments			1,077.00	133,801.87 DR
31/07/2020	378008320823060 Interest		5.67		133,807.54 DR

General Ledger

Transaction Date	Description	Units	Debit	Credit	Balance
07/08/2020	3697433 Bell Potter Secu 218621		69.59		133,877.13 DF
21/08/2020	ADP202008211837059 Automatic Data P 501203		1,258.78		135,135.91 DF
27/08/2020	ADP202008271839371 Automatic Data P 501203		204.34		135,340.25 DR
31/08/2020	Interest		5.70		135,345.95 DF
10/09/2020	3726828 Bell Potter Secu 218621		1,753.81		137,099.76 DF
21/09/2020	ADP202009211853252 Automatic Data P 501203		1,788.79		138,888.55 DF
22/09/2020	AF382/01257620 BHP Group Div 458106 [System Matched Income Data]		950.75		139,839.30 DF
25/09/2020	ADP202009251856166 Automatic Data P 501203		113.78		139,953.08 DF
30/09/2020	Interest		5.64		139,958.72 DR
13/10/2020	ADP202010131867291 Automatic Data P 501203		146.90		140,105.62 DR
27/10/2020	ADP202010271873535 Automatic Data P 501203		288.74		140,394.36 DR
28/10/2020	Internet Bpay Tax Office Payments 378008320823060			912.00	139,482.36 DR
30/10/2020	Interest		5.75		139,488.11 DR
20/11/2020	Interest		4.01		139,492.12 DR
20/11/2020	Withdrawal from fund			139,492.12	0.00 DR
			8,604.25	141,481.12	0.00 DR
NAB Business	Account **5244 (NAB447825244)				
15/01/2021	001254952248 MQC PAYMENT DIVIDEND		423.90		423.90 DR
19/03/2021	3876076 BELL POTTER SECU		54.72		478.62 DR
23/03/2021	A1383/01242008 BHP GROUP DIV		2,600.40		3,079.02 DR
24/03/2021	FIN/20 00702716 WOODSIDE TRAMAYES DIVIDEND		152.96		3,231.98 DR
23/04/2021	INTERNET BPAY TAX OFFICE PAYMENTS		0.004.00	912.00	2,319.98 DR
			3,231.98	912.00	2,319.98 DR
istributions Re	<u>ceivable (61800)</u>				
Betashares Glo	obal Energy Companies Etf - Currency Hedged (FUEL	AX)			
30/06/2021	Beta Shares - Distribution Receivable		901.79		901.79 DR
			901.79		901.79 DR
Goodman Gro	up (GMG.AX2)				
30/06/2021	Goodman Group - Distribution Receivable		258.90		258.90 DR
			258.90		258.90 DR
undry Debtors	(68000)				
Sundry Debtor	s (68000)				
17/09/2020	Rio Tinto - Dividend Reinvested		4.88		4.88 DR
			4.88		4.88 DR
ther Assets (76	<u>6000)</u>				
GOLD BULLIC	<u>ON (GLD01)</u>				
01/07/2020	Opening Balance	5.00			397,559.70 DR
30/06/2021	Revaluation - 30/06/2021 @ \$82,711.533420 (Exit) - 5.000000 Units on hand		15,997.97		413,557.67 DR
		5.00	15,997.97		413,557.67 DR
lant and Equin	ment (at written down value) - Unitised (76550)				

General Ledger

Transaction Date	Description	Units	Debit	Credit	Balance \$
Exhaust Fans/	/Heater/Light - 114 Coolum Yandina Road (TRAM00	001_EXHAUSTFANS)			
01/07/2020	Opening Balance	1.00			0.00 DR
	_	1.00			0.00 DR
Shares in Listed	Companies (Australian) (77600)				
BHP Group Lir	mited (BHP.AX)				
01/07/2020	Opening Balance	1,260.00			45,133.20 DR
01/10/2020	Revaluation - 01/10/2020 @ \$36.290000 (System Price) - 1,260.000000 Units on hand		592.20		45,725.40 DR
02/10/2020	Revaluation - 02/10/2020 @ \$35.120000 (System Price) - 1,260.000000 Units on hand			1,474.20	44,251.20 DR
13/12/2020	Bell Potter Transaction - paid from personal account	723.00	30,038.39		74,289.59 DR
19/03/2021	3876076 BELL POTTER SECU	(1,310.00)		48,657.52	25,632.07 DR
19/03/2021	Unrealised Gain writeback as at 19/03/2021			3,413.46	22,218.61 DR
30/06/2021	Revaluation - 30/06/2021 @ \$48.570000 (System Price) - 673.000000 Units on hand		10,469.00		32,687.61 DR
	_	673.00	41,099.59	53,545.18	32,687.61 DR
lluka Resource	es Limited (ILU.AX)		,	,	,
01/07/2020	Opening Balance	2,159.00			18,437.86 DR
10/09/2020	3726828 Bell Potter Secu 218621	(2,159.00)		19,901.39	1,463.53 CR
10/09/2020	Unrealised Gain writeback as at 10/09/2020	(2,100.00)	1,463.53	10,001.00	0.00 DR
. 0/ 00/ 2020	——————————————————————————————————————	0.00		40 004 20	0.00 DR
		0.00	1,463.53	19,901.39	0.00 DR
•	oup Limited (MQG.AX)				
01/07/2020	Opening Balance	314.00			37,240.40 DR
01/10/2020	Revaluation - 01/10/2020 @ \$120.410000 (System Price) - 314.000000 Units on hand		568.34		37,808.74 DR
02/10/2020	Revaluation - 02/10/2020 @ \$119.100000 (System Price) - 314.000000 Units on hand			411.34	37,397.40 DR
13/12/2020	Bell Potter Transaction - paid from personal account	210.00	29,887.02		67,284.42 DR
30/06/2021	Revaluation - 30/06/2021 @ \$156.430000 (System Price) - 524.000000 Units on hand		14,684.90		81,969.32 DR
	(System Frice) - 324.000000 Offits off fland				
		524.00	45,140.26	411.34	81,969.32 DR
RIO Tinto Limi	ited (RIO.AX)				
07/08/2020	3697433 Bell Potter Secu 218621	513.00	53,668.35		53,668.35 DR
17/09/2020	Rio Tinto - Dividend Reinvested	11.00	1,105.61		54,773.96 DR
01/10/2020	Revaluation - 01/10/2020 @ \$95.400000 (System Price) - 524.000000 Units on hand			4,784.36	49,989.60 DR
02/10/2020	Revaluation - 02/10/2020 @ \$93.600000 (System Price) - 524.000000 Units on hand			943.20	49,046.40 DR
13/12/2020	Bell Potter Transaction - paid from personal account	(524.00)		54,773.96	5,727.56 CR
30/06/2021	Revaluation - 30/06/2021 @ \$0.000000 - 0.000000 Units on hand		5,727.56		0.00 DR
		0.00	60,501.52	60,501.52	0.00 DR
Woodside Peti	roleum Ltd (WPL.AX)				
01/07/2020	Opening Balance	2,686.00			58,151.90 DR
	. •	,			.,

General Ledger

Date	Description	Units	Debit	Credit	Balance \$
07/08/2020	Unrealised Gain writeback as at 07/08/2020			8,160.94	0.00 DR
10/09/2020	3726828 Bell Potter Secu 218621	1,000.00	19,274.99		19,274.99 DR
01/10/2020	Revaluation - 01/10/2020 @ \$17.550000 (System Price) - 1,000.000000 Units on hand			1,724.99	17,550.00 DR
02/10/2020	Revaluation - 02/10/2020 @ \$16.800000 (System Price) - 1,000.000000 Units on hand			750.00	16,800.00 DR
30/06/2021	Revaluation - 30/06/2021 @ \$22.210000 (System Price) - 1,000.000000 Units on hand		5,410.00		22,210.00 DR
		1,000.00	24,684.99	60,626.89	22,210.00 DR
Stapled Securit	ies (78000)				
Goodman Gro	oup (GMG.AX2)				
19/03/2021	3876076 BELL POTTER SECU	1,726.00	30,014.47		30,014.47 DR
30/06/2021	Revaluation - 30/06/2021 @ \$21.170000 (System Price) - 1,726.000000 Units on hand	,	6,524.95		36,539.42 DR
		1,726.00	36,539.42		36,539.42 DR
Inits in Listed	Unit Trusts (Australian) (78200)				
Betashares G	lobal Energy Companies Etf - Currency Hedged (FUEL.AX)			
19/03/2021	3876076 BELL POTTER SECU	6,793.00	29,998.81		29,998.81 DR
30/06/2021	Revaluation - 30/06/2021 @ \$4.600000 (System Price) - 6,793.000000 Units on hand	5,7 55.55	1,248.99		31,247.80 DR
		6,793.00	31,247.80		31,247.80 DR
ncome Tax Pay	/able/Refundable (85000)				
	ayable/Refundable (85000)				
Income Tax P	ayabic/itciailaabic (05000)				
Income Tax P 01/07/2020	Opening Balance				9,606.00 CR
	Opening Balance Create Entries - Franking Credits Adjustment -		980.27		
01/07/2020	Opening Balance Create Entries - Franking Credits Adjustment - 01/10/2020 Create Entries - Income Tax Expense -		980.27	1,095.78	9,606.00 CR 8,625.73 CR 9,721.51 CR
01/07/2020 01/10/2020	Opening Balance Create Entries - Franking Credits Adjustment - 01/10/2020 Create Entries - Income Tax Expense - 01/10/2020 Internet Bpay Tax Office Payments		980.27 912.00	1,095.78	8,625.73 CR
01/07/2020 01/10/2020 01/10/2020	Opening Balance Create Entries - Franking Credits Adjustment - 01/10/2020 Create Entries - Income Tax Expense - 01/10/2020			1,095.78	8,625.73 CR 9,721.51 CR
01/07/2020 01/10/2020 01/10/2020 28/10/2020	Opening Balance Create Entries - Franking Credits Adjustment - 01/10/2020 Create Entries - Income Tax Expense - 01/10/2020 Internet Bpay Tax Office Payments 378008320823060		912.00	1,095.78	8,625.73 CR 9,721.51 CR 8,809.51 CR
01/07/2020 01/10/2020 01/10/2020 28/10/2020 02/03/2021	Opening Balance Create Entries - Franking Credits Adjustment - 01/10/2020 Create Entries - Income Tax Expense - 01/10/2020 Internet Bpay Tax Office Payments 378008320823060 PAYG Instalment		912.00 912.00	1,095.78	8,625.73 CR 9,721.51 CR 8,809.51 CR 7,897.51 CR
01/07/2020 01/10/2020 01/10/2020 28/10/2020 02/03/2021 23/04/2021	Opening Balance Create Entries - Franking Credits Adjustment - 01/10/2020 Create Entries - Income Tax Expense - 01/10/2020 Internet Bpay Tax Office Payments 378008320823060 PAYG Instalment INTERNET BPAY TAX OFFICE PAYMENTS		912.00 912.00 912.00	1,095.78	8,625.73 CR 9,721.51 CR 8,809.51 CR 7,897.51 CR 6,985.51 CR
01/07/2020 01/10/2020 01/10/2020 28/10/2020 02/03/2021 23/04/2021 09/06/2021	Opening Balance Create Entries - Franking Credits Adjustment - 01/10/2020 Create Entries - Income Tax Expense - 01/10/2020 Internet Bpay Tax Office Payments 378008320823060 PAYG Instalment INTERNET BPAY TAX OFFICE PAYMENTS 2020 Income Tax - Paid Privately Create Entries - Franking Credits Adjustment - 30/06/2021 Create Entries - Foreign Credits Adjustment -		912.00 912.00 912.00 9,606.00	1,095.78	8,625.73 CR 9,721.51 CR 8,809.51 CR 7,897.51 CR 6,985.51 CR 2,620.49 DR
01/07/2020 01/10/2020 01/10/2020 28/10/2020 02/03/2021 23/04/2021 09/06/2021 30/06/2021	Opening Balance Create Entries - Franking Credits Adjustment - 01/10/2020 Create Entries - Income Tax Expense - 01/10/2020 Internet Bpay Tax Office Payments 378008320823060 PAYG Instalment INTERNET BPAY TAX OFFICE PAYMENTS 2020 Income Tax - Paid Privately Create Entries - Franking Credits Adjustment - 30/06/2021		912.00 912.00 912.00 9,606.00 1,252.68	1,095.78 824.52	8,625.73 CR 9,721.51 CR 8,809.51 CR 7,897.51 CR 6,985.51 CR 2,620.49 DR 3,873.17 DR
01/07/2020 01/10/2020 01/10/2020 28/10/2020 02/03/2021 23/04/2021 09/06/2021 30/06/2021	Opening Balance Create Entries - Franking Credits Adjustment - 01/10/2020 Create Entries - Income Tax Expense - 01/10/2020 Internet Bpay Tax Office Payments 378008320823060 PAYG Instalment INTERNET BPAY TAX OFFICE PAYMENTS 2020 Income Tax - Paid Privately Create Entries - Franking Credits Adjustment - 30/06/2021 Create Entries - Foreign Credits Adjustment - 30/06/2021 Create Entries - Income Tax Expense -		912.00 912.00 912.00 9,606.00 1,252.68		8,625.73 CR 9,721.51 CR 8,809.51 CR 7,897.51 CR 6,985.51 CR 2,620.49 DR 3,873.17 DR 3,899.82 DR
01/07/2020 01/10/2020 01/10/2020 28/10/2020 02/03/2021 23/04/2021 09/06/2021 30/06/2021 30/06/2021	Opening Balance Create Entries - Franking Credits Adjustment - 01/10/2020 Create Entries - Income Tax Expense - 01/10/2020 Internet Bpay Tax Office Payments 378008320823060 PAYG Instalment INTERNET BPAY TAX OFFICE PAYMENTS 2020 Income Tax - Paid Privately Create Entries - Franking Credits Adjustment - 30/06/2021 Create Entries - Foreign Credits Adjustment - 30/06/2021 Create Entries - Income Tax Expense -		912.00 912.00 912.00 9,606.00 1,252.68 26.65	824.52	8,625.73 CR 9,721.51 CR 8,809.51 CR 7,897.51 CR 6,985.51 CR 2,620.49 DR 3,873.17 DR 3,899.82 DR 3,075.30 DR
01/07/2020 01/10/2020 01/10/2020 28/10/2020 02/03/2021 23/04/2021 09/06/2021 30/06/2021 30/06/2021	Opening Balance Create Entries - Franking Credits Adjustment - 01/10/2020 Create Entries - Income Tax Expense - 01/10/2020 Internet Bpay Tax Office Payments 378008320823060 PAYG Instalment INTERNET BPAY TAX OFFICE PAYMENTS 2020 Income Tax - Paid Privately Create Entries - Franking Credits Adjustment - 30/06/2021 Create Entries - Foreign Credits Adjustment - 30/06/2021 Create Entries - Income Tax Expense - 30/06/2021		912.00 912.00 912.00 9,606.00 1,252.68 26.65	824.52	8,625.73 CR 9,721.51 CR 8,809.51 CR 7,897.51 CR 6,985.51 CR 2,620.49 DR 3,873.17 DR 3,899.82 DR 3,075.30 DR
01/07/2020 01/10/2020 01/10/2020 28/10/2020 02/03/2021 23/04/2021 09/06/2021 30/06/2021 30/06/2021	Opening Balance Create Entries - Franking Credits Adjustment - 01/10/2020 Create Entries - Income Tax Expense - 01/10/2020 Internet Bpay Tax Office Payments 378008320823060 PAYG Instalment INTERNET BPAY TAX OFFICE PAYMENTS 2020 Income Tax - Paid Privately Create Entries - Franking Credits Adjustment - 30/06/2021 Create Entries - Foreign Credits Adjustment - 30/06/2021 Create Entries - Income Tax Expense - 30/06/2021		912.00 912.00 912.00 9,606.00 1,252.68 26.65	824.52	8,625.73 CR 9,721.51 CR 8,809.51 CR 7,897.51 CR 6,985.51 CR 2,620.49 DR 3,873.17 DR 3,899.82 DR 3,075.30 DR
01/07/2020 01/10/2020 01/10/2020 28/10/2020 02/03/2021 23/04/2021 09/06/2021 30/06/2021 30/06/2021 2AYG Instalmer	Opening Balance Create Entries - Franking Credits Adjustment - 01/10/2020 Create Entries - Income Tax Expense - 01/10/2020 Internet Bpay Tax Office Payments 378008320823060 PAYG Instalment INTERNET BPAY TAX OFFICE PAYMENTS 2020 Income Tax - Paid Privately Create Entries - Franking Credits Adjustment - 30/06/2021 Create Entries - Foreign Credits Adjustment - 30/06/2021 Create Entries - Income Tax Expense - 30/06/2021 Create Entries - Income Tax Expense - 30/06/2021		912.00 912.00 912.00 9,606.00 1,252.68 26.65	824.52	8,625.73 CR 9,721.51 CR 8,809.51 CR 7,897.51 CR 6,985.51 CR 2,620.49 DR 3,873.17 DR 3,899.82 DR 3,075.30 DR
01/07/2020 01/10/2020 01/10/2020 01/10/2020 28/10/2020 02/03/2021 23/04/2021 09/06/2021 30/06/2021 30/06/2021 PAYG Instalment	Opening Balance Create Entries - Franking Credits Adjustment - 01/10/2020 Create Entries - Income Tax Expense - 01/10/2020 Internet Bpay Tax Office Payments 378008320823060 PAYG Instalment INTERNET BPAY TAX OFFICE PAYMENTS 2020 Income Tax - Paid Privately Create Entries - Franking Credits Adjustment - 30/06/2021 Create Entries - Foreign Credits Adjustment - 30/06/2021 Create Entries - Income Tax Expense - 30/06/2021 Create Entries - Income Tax Expense - 30/06/2021 Int Payable (86000) Inent Payable (86000) Opening Balance Internet Bpay Tax Office Payments		912.00 912.00 912.00 9,606.00 1,252.68 26.65	824.52	8,625.73 CR 9,721.51 CR 8,809.51 CR 7,897.51 CR 6,985.51 CR 2,620.49 DR 3,873.17 DR 3,899.82 DR 3,075.30 DR 1,077.00 CR
01/07/2020 01/10/2020 01/10/2020 01/10/2020 28/10/2020 02/03/2021 23/04/2021 09/06/2021 30/06/2021 30/06/2021 PAYG Instalment	Opening Balance Create Entries - Franking Credits Adjustment - 01/10/2020 Create Entries - Income Tax Expense - 01/10/2020 Internet Bpay Tax Office Payments 378008320823060 PAYG Instalment INTERNET BPAY TAX OFFICE PAYMENTS 2020 Income Tax - Paid Privately Create Entries - Franking Credits Adjustment - 30/06/2021 Create Entries - Foreign Credits Adjustment - 30/06/2021 Create Entries - Income Tax Expense - 30/06/2021 ont Payable (86000) Internet Bpay Tax Office Payments 378008320823060		912.00 912.00 912.00 9,606.00 1,252.68 26.65 14,601.60	824.52	8,625.73 CR 9,721.51 CR 8,809.51 CR 7,897.51 CR 6,985.51 CR 2,620.49 DR 3,873.17 DR 3,899.82 DR 3,075.30 DR 1,077.00 CR 0.00 DR
01/07/2020 01/10/2020 01/10/2020 28/10/2020 02/03/2021 23/04/2021 09/06/2021 30/06/2021 30/06/2021 2AYG Instalment PAYG Instalment O1/07/2020 28/07/2020	Opening Balance Create Entries - Franking Credits Adjustment - 01/10/2020 Create Entries - Income Tax Expense - 01/10/2020 Internet Bpay Tax Office Payments 378008320823060 PAYG Instalment INTERNET BPAY TAX OFFICE PAYMENTS 2020 Income Tax - Paid Privately Create Entries - Franking Credits Adjustment - 30/06/2021 Create Entries - Foreign Credits Adjustment - 30/06/2021 Create Entries - Income Tax Expense - 30/06/2021 Treate Entries - Income Tax Expense - 30/06/2021 Int Payable (86000) Inent Payable (86000) Opening Balance Internet Bpay Tax Office Payments 378008320823060 Internet (88000)		912.00 912.00 912.00 9,606.00 1,252.68 26.65 14,601.60	824.52	8,625.73 CR 9,721.51 CR 8,809.51 CR 7,897.51 CR 6,985.51 CR 2,620.49 DR 3,873.17 DR 3,899.82 DR 3,075.30 DR 1,077.00 CR 0.00 DR

General Ledger

As at 30 June 2021

Transaction Date	Description	Units	Debit	Credit	Balance \$
02/03/2021	PAYG Instalment			912.00	12,120.00 DR
05/03/2021	Accountant Fee			1,925.00	10,195.00 DR
09/06/2021	Audit Fee			330.00	9,865.00 DR
09/06/2021	2020 Income Tax - Paid Privately			9,865.00	0.00 DR
			13,032.00	13,032.00	0.00 DR

Total Debits: 1,382,046.66

Total Credits: 1,382,046.66

Tramayes Superannuation Fund 93 Thompson Valley Road Valdora QLD 4561

Dear Trustee(s)

Tramayes Superannuation Fund Member Declaration of Permanent Retirement

- I, Robert Frederick McNamara, being a Member of the above mentioned superannuation fund, hereby declare that:
 - I have permanently retired from the workforce on 02/10/2020; and
 - I genuinely intend to never again become gainfully employed, either on a full-time or a part-time basis.

I understand that having declared the above, I have met the definition of 'retirement' under superannuation law and would therefore have unrestricted access to my superannuation benefits.

Yours sincerely

Robert Frederick McNamara

/9-//-2/



2/10/2020

RE: Authority to transfer service to Robert McNamara

To whom it may concern,

I, Dennis Joson authorized representative and IT Manager of Vertiv Australia Pty Ltd, hereby authorize and relinquish mobile service number 0451633775 to Robert McNamara. This is effective from today, October 2, 2020.

If you have any questions, please contact me on 0466793226. Thank you.

Yours sincerely,

Dennis Joson IT Manager

Vertiv (Australia) Pty. Ltd.

MR R F MCNAMARA & MRS A M MCNAMARA <TRAMAYES SUPER FUND A/C> 93 THOMSON VALLEY ROAD VALDORA QLD 4561 AUSTRALIA

PORTFOLIO REPORT

AS AT 30 JUN 2021.

ACCOUNT

587189 - MR R F MCNAMARA & MRS A M MCNAMARA <TRAMAYES SUPER FUND A/C>

ADVISER

TWB - Tim Weber

TOLL FREE NUMBER 1300 0 BELLS (1300 0 23557)

DISCLAIMER


statement, we give no warranty of accuracy of reliability and take no responsibility for any errors or omissions including negligence by any of our officers, employees or agents. These figures are historical - not current estimates. We therefore encourage you that information has been undertaken. If you believe that we have misinterpreted this information or that some relevant information may have been overlooked, please let us know. While every effort has been made to provide you with an accurate portfolio should not be used for tax purposes. to compare the information contained in the portfolio statement with your own records. Where AUD figures are given to reflect international currency holdings, a notional exchange rate has been used, resulting figures are therefore indicative only and This statement contains details of what we understand to be your current holdings. It is based on information derived from our records and on information supplied by you which we have assumed to be correct. No independent verification of the accuracy of



Exchange Traded Funds Trust Securities Domestic Equities Asset Type

PORTFOLIO REPORT 587189 - MR R F MCNAMARA & MRS A M MCNAMARA <TRAMAYES SUPER FUND A/C> AS AT 30/06/2021

Summary.



\$162,826	29,999	30,014	102,813	Cost \$	
126	99	114	113	\$	Domest Trust Se Exchang
\$204,586	31,180	36,539	136,867	Market Value \$	Domestic Equities - 66.9 % Trust Securities - 17.9 % Exchange Traded Funds - 15.2 %
\$41,760	1,181.06	6,524.95	34,053.77	Unrealised +/-\$	
100.00%	15.24	17.86	66.90	Weight %	v.
2.39%	2.59	1.42	2.60	Average Yield %	Sectors
\$4,883	809	518	3,556	Est. Income \$	
\$5,983	809	518	4,656	Est. Total Income \$	Financials - 40.1 % Real Estate - 17.9 % Materials - 16.0 % ETF - 15.2 % Energy - 10.9 %

PORTFOLIO REPORT 587189 - MR R F MCNAMARA & MRS A M MCNAMARA <TRAMAYES SUPER FUND A/C> AS AT 30/06/2021

Domestic Equities.

						The second secon							
66.90%	\$4,656	\$3,556	2.60%			\$34,054	\$136,867		\$102,813				Total
10.86	736	515	2.32	51.5	-549.9	2,935	22,210	22.210	19,275	19.27	1,000	Woodside Petroleum Ltd	WPL
40.07	1,934	1,651	2.01	315.0	842.9	22,190	81,969	156.430	59,780	114.08	524	Macquarie Group Limited	MQG
15.98	1,986	1,390	4.25	206.6	191.2	8,929	32,688	48.570	23,758	35.30	673	BHP Group Limited	BHP
Weight %	Hist Est. Gross Income \$	Hist Est. Income \$	Yield % PA	Hist DPS (cents)	Hist EPS (cents)	Unrealised +/-\$	Market Value \$	Closing Price \$	Purchase Value \$	Average Cost \$	Units	Security Description	Security Code

Exchange Traded Funds.

15.24%	\$809	\$809	2.59%			\$1,181	\$31,180		\$29,999				Total
15.24	809	809	1	11.9	-21.6	1,181	31,180	4.590	29,999	4.42	6,793	Betaenergy Etf Units	FUEL
Weight %	Income \$	Income \$		(cents)	(cents)	+/-\$	Value \$	Price \$	Value \$	Cost \$	Units	Security Description	Code
	Gross	Hist Est.	Yield	DPS	EPS	Unrealised	Market	Closing	Purchase	Average			Security
	Hist Est.			Hist	Hist								

Trust Securities.

Total	GMG Go	Security Code Se
	Goodman Group	Security Description
	1,726	Units
	17.39	Average Cost \$
\$30,014	30,014	Purchase Value \$
	21.170	Closing Price \$
\$36,539	36,539	Market Value \$
\$6,525	6,525	Unrealised +/-\$
	94.6	Hist EPS (cents)
	30.0	Hist DPS (cents)
1.42%	1.42	Yield % PA
\$518	518	Hist Est.
\$518	518	Hist Est. Gross Income \$
17.86%	17.86	Weight %

Portfolio Total.

100.00%	\$5,983	\$4,883	2.39%	\$41,760	\$204,586	\$162.826
Weight	Est. Total Income	Est. Franked Income	Average Yield	Unrealised +/	Market Value	Cost

Non sponsored holdings

^{**} Security has been delisted

^{***} Security has been suspended and delisted

^{##} Partially sponsored holding or unsettled trades

* Security has been suspended

** Security has been delisted

Bell Potter Securities Limited AFSL No. 243480 ABN 25 006 390 772

D - Pension Documentation

2021 Financial Year

Preparer Louise Barlow Reviewer Sam Greco Status Ready for Review

Supporting Documents

- O Pension Summary Report Report
- O Transfer Balance Account Summary Report
- O Actuarial Certificate.pdf

Standard Checklist

Attach Actuarial Certificate
☐ Attach documentation supporting any pensions commenced during the financial year
☐ Attach documentation supporting any pensions commuted during the financial year
☐ Ensure correct Transfer Balance Account Reports have been lodged with the ATO

Pension Summary

As at 30 June 2021

Member Name : McNamara, Robert Frederick **Member Age :** 62* (Date of Birth : Provided)

Member Code	Pension Type	Pension Start Date	Tax Free	Min / PF	Minimum	Maximum	Gross Pension Payments	PAYG	Net Pension Payment	Amount to reach Minimum
MCNROB 00002P	Account Based Pension	02/10/2020	38.30%	2.00%	\$0.00	N/A	\$0.00	\$0.00	\$0.00	NIL
MCNROB 00006P	Account Based Pension	02/10/2020	38.57%	2.00%	\$10,100.00*	N/A	\$126,460.12	\$0.00	\$126,460.12	NIL
*COVID-19 50%	6 reduction has be	een applied to the r	minimum pens	sion amount.					,	
					\$10,100.00	\$0.00	\$126,460.12	\$0.00	\$126,460.12	\$0.00
Total :										
					\$10,100.00	\$0.00	\$126,460.12	\$0.00	\$126,460.12	\$0.00

^{*}Age as at 01/07/2020 or pension start date for new pensions.

Transfer Balance Account Summary

For The Period 01 July 2020 - 30 June 2021

Member	Pension Type	Date	Lodgment Date	Transaction Type	Event Type	Debit	Credit	Balance	Cap Limit	Remaining Cap
Andrea Maree McNamara										
Robert Frederick McNamara	Below Cap									
MCNROB00002P	Account Based	02/10/2020		Pension Commencement	SIS		139,492.12	139,492.12	1,600,000.00	1,460,507.88
MCNROB00002P	Account Based	02/10/2020		Full Commutation	STO	0.00		139,492.12	1,600,000.00	1,460,507.88
MCNROB00003P	Account Based	02/10/2020		Pension Commencement	SIS		544,897.34	684,389.46	1,600,000.00	915,610.54



18 January 2022

The Trustees
Tramayes Superannuation Fund
c/- Sam Greco & Co
PO BOX 354
Aspley QLD 4034

Dear Trustees.

Subject: Actuarial Certificate – Tax Exempt Percentage for the 2020/21 year Tramayes Superannuation Fund

Thank you for requesting this actuarial certificate from Verus SMSF Actuaries.

Results

We calculate that the tax exempt percentage for Tramayes Superannuation Fund in the 2020/21 financial year is **70.94**%.

More Information

Further details regarding this actuarial certificate are contained in the appendices, including:

Appendix 1: Data Summary
Appendix 2: Detailed Results
Appendix 3: Further Information

Note that the results in this certificate are based on the information provided to us. If there are any material changes to the information provided, please contact us, as the results may need to be updated.

If you would like to discuss any aspect of this actuarial certificate, please don't hesitate to contact

Yours sincerely,

Alfred Au, B.Com, LL.B. (Hons), FIAA

Consulting Actuary

Verus Reference Number: ZA13232133018

Appendix 1 - Data Summary

Contact Details

Name	Louise Barlow
Company	Sam Greco & Co
Telephone	07 3263 5200

Fund Details

Fund Name	Tramayes Superannuation Fund
Name of Trustees	Robert Frederick McNamara
	Andrea Maree McNamara
Tax Year for Actuarial Certificate	2020/21
ABN of Fund	37 800 832 082

Member Details

Members' Names	Robert Frederick McNamara
	Andrea Maree McNamara

Financial Details

	Amount (\$)
Opening Balance at 1 July 2020	678,716.93
Concessional Contributions	5,238.13
Non-concessional Contributions	1,447.28
Rollovers-in	0.00
Rollovers-out	0.00
Lump Sum and Pension Benefits Paid	126,460.12
Other Net Income	(18,640.55)
Closing Balance at 30 June 2021	540,301.67

We understand that the Fund's financial statements have not been audited at the time this certificate has been prepared.

Segregation

The Fund did not have any segregated current pension assets during the financial year.

Verus SMSF Actuaries Page 2

Appendix 2 - Detailed Results

Tax Exempt Percentage

This actuarial certificate has been prepared to provide the tax exempt percentage applying to Tramayes Superannuation Fund for the 2020/21 financial year.

During the 2020/21 financial year, the Fund contained only member accounts in accumulation phase and account based pensions. Therefore no assumptions about future inflation, investment returns or discount rates have been required to calculate the tax exempt percentage. Only data regarding the Fund's balances in accumulation phase and the Fund's balances in retirement phase plus details of transactions within, to and from the Fund during the year have been provided for this calculation.

Using the data supplied, we have calculated the tax exempt percentage based on the ratio below:

<u>Average value of current pension liabilities</u> Average value of superannuation liabilities

= \$427,970 / \$603,320

= 70.94%

The values for the current pension liabilities and the superannuation liabilities shown above are time weighted average balances over the financial year. Segregated current pension assets and segregated non-current assets (if any) have been excluded from the values shown above.

Member Breakdown

To assist you, we have also calculated the breakdown of the tax exempt percentage between the Fund's members, as follows:

Member Name	Tax Exempt Percentage	Taxable Percentage
Robert Frederick McNamara	70.94%	29.06%
Andrea Maree McNamara	0.00%	0.00%
Reserve	0.00%	0.00%
Total	70.94%	29.06%

This breakdown between members is not required for the Fund's tax return, but may assist in other ways, for example with allocating the Fund's tax liabilities between members.

Verus SMSF Actuaries Page 3

Appendix 3 - Further Information

Actuarial Standards

This actuarial certificate has been prepared in accordance with Professional Standard 406 of the Institute of Actuaries of Australia.

Other Comments

We have been informed by the trustee and/or their advisors that the relevant pension liabilities meet the requirements to be considered a retirement phase superannuation income stream. We have relied upon this information in preparing this actuarial certificate.

As required under Professional Standard 406, we are satisfied that the value of particular liabilities of the Fund at a particular time as set out in this certificate is the amount of the Fund's assets, together with any future contributions in respect of the benefits concerned and expected earnings on the assets and contributions after that time, that would provide the amount required to discharge those liabilities as they fall due.

Requirement for and Use of Actuarial Certification

This actuarial certificate is required so that the Fund can claim an exemption from tax on the investment income derived from the unsegregated assets supporting members' balances that are in retirement phase. The certificate should be obtained before the Fund submits its tax return. It does not need to be submitted with the Fund's tax return, but should be retained in the Fund's records.

An actuarial certificate is required for a Fund that has been partly in retirement phase and partly in accumulation phase during the year and which is not applying the segregated method throughout the year. Therefore an actuarial certificate is not required if:

- The Fund was entirely in accumulation phase for the whole of the tax year; or
- The Fund was entirely in retirement phase for the whole of the tax year; or
- The Fund's retirement phase assets and accumulation phase assets were fully segregated throughout the tax year.

The tax exempt percentage should be applied to the Fund's assessable income (excluding any non-arm's length income, concessional contributions and any income derived from segregated assets) to determine how much income is exempt from tax.

Verus SMSF Actuaries Page 4

E - Estate Planning

2021 Financial Year

Preparer Louise Barlow	Reviewer Sam Greco	Status Not Started
Supporting Documents		
No supporting documents		
Standard Checklist		
☐ Attach Death Benefit Nomination	ns (if applicable)	
☐ Attach Life Insurance Policies (if	applicable)	
☐ Attach Reversionary Pension do	cumentation (if applicable)	
☐ Attach SMSF Will (if applicable)		
Review current Estate planning	to ensure it matches wishes of members	